

## If there is Anything in Rubber . . .

that you want but cannot procure through your local druggist or instrument dealer, write us. We make many articles that are not catalogued, and give careful attention to the manufacture of special articles in rubber.

#### SOME OF OUR SPECIALTIES

Operating Pads and Aprons,

Invalid Rings and Bed Pans,

Air and Water Bed

Urinals and Catheters.

#### Alpha Rubber Co., Ltd.

An Illustrated Catalogue sent on application.

.. MONTREAL



PHYSICIANS who desire that their patients should use some form of Hamamelis, or Witch Hazel, can be sure of obtaining a preparation which is unvarying in its strength and always to be relied upon for its efficacy and purity by specifying

## POND'S EXTRACT in their prescriptions.

precaution is necessary because

of inferior preparations of witch hazel, frequently recommended by druggists as just as good as POND'S EXTRACT.

POND'S EXTRACT is indicated for pains, bruises, sprains and many troubles of an inflammatory character in which a soothing and healing lotion is desirable. It has also

very valuable properties as a **styptic** and **astringent**, and is, therefore, especially useful in checking **hæmorrhage**. It is besides **antiseptic**, entirely without danger from poisonous effects, and can be used in any quantity without fear of harmful results. It is scientifically prepared and always uniform.

It is, therefore, recommended to the medical profession as a safe and useful preparation. A bottle will be sent free to any physician on application.

Prepared only by POND'S EXTRHCT COMPANY, 76 Fifth Hvenue, New York.

Trade Mark on every Wrapper,

#### ESSENCE OF PEPSINE—Fairchild

Essence of Pepsine, FAIRCHILD, will be found of great value as a remedy for indigestion; as a means of administering drugs that disturb the digestive functions and as a practical remet agent.

### DIASTASIC ESSENCE OF PANCREAS

#### -Fairchild

An especially reliable remedy in deficient salivary and pancreatic digestion of starch.

## PANOPEPTON Bread and Beef Peptone

Panopepton is the entire edible substance of prime, lean beef and best wheat flour, thoroughly cooked, properly digested, sterilised and concentrated in vacuo, and preserved in a sound sherry.

Panopepton is both a grateful stimulant and food.

#### PEPTOGENIC MILK POWDER

For modifying cows' milk to yield a food for infants which in physiological, chemical and physical properties, is almost identical with human milk, and affords a complete substitute therefor during the entire nursing period.

FAIRCHILD BROS. & FOSTER,
NEW YORK.

#### CONTENTS.

Original Articles - Fibroid Tumors. By Dr. Shaw, Clinton, Ont.	PAGE 393		PAGE 429
Ovarian Cyst ending in Suppuration. By A. B Stewart, M.D., C.M., Duck Lake, N.W.T		Factionism	430 431
British Medical Association Column Montreal Meeting, 1897	500	The Ontario Medical Association Experiments in Tuberculosis	
British Columbia—		The Physiolan's Library. Disorders of Digestion in Infancy and Childhoot.—The International Medical Annual	
Dr. Duncan's Appointment		and Practitioner's Index	432 433
Special Selections-		Miscolinny— Obstruction of the Lachrymal Duct in Newborn	
Has the Physician Ever the Hight to Terminate Life? By Clark Bell, Esq., Ll.D The Bacteriology of Baldness	. 401	Children.—The Active Principle of the	433
Chloroform and the HeartFemale Inebriety	411 413	Albuminuria in Gonorrhæa.—The Toxic Action of Acetylene.—Tuberculosis Treated by the	
On Progress in Cathography "Tie Douloureux," Facial Neuralgia and Mi	. 415	Salts of the Blood.—The Cause of Pain in Chronic Appendicitis.	431
graine.—Airol, Dermatol, and Iodoform  A Simple Method of Distinguishing Diabetic from Non-Diabetic Blood		Publishor's List— Supplied Blood "in Extremis." Editorial Comments on the Action of the New	874
The Army Medical Examination Colored	1	York Board of Health in Connection with Tuberculosis	378
Speciacles The United States Pharmacopaia, - Treatment of Acne Rosacea. Thyrcoantitoxin, - Massage and Movements in	l . 419	Urethritis Due to Bacterium Coli Communi Some Unusual Causes of Cough	380 382
Thyrecantitoxin.—Massage and Movements in Treatment of Fractures	, 4XU	Consciousness in Epilepsy.—Rontography The Health Board of Greater New York An Aged Medical Student	394 380 388
Alloxur Bodie. Ad Leukemia.—Etiology of Mastitis.—Guaiacol in Puerperal Edampsis	f	Advance Waiver of Privilege Under New York Law.—The Use of Drugs	
Porro's Supravaginal Amputation of the Uterus for Uncontrollable Hamorrhage.—Puerpera	3 1	Schott's Treatment of Sciatica.—A New Trau- maticin	430
Biliary Colic.—Aural and Nasal Hemorrhage in Bright's Disease	. 423	Premature Menstruation.—For Mental Depres- sion in Pelvic Disease	
Suppositories	424	Expert Testimony in Criminal Trials.—An In- efficient Army	
Stethoscope. — Retention of Chlorides in Uromia.—Meat Extracts	1 . 425	A Rinderpest Serum.—Declarations of Cause of Injury not Evidence	444
Formol.—Non-Ligation of Umbilical Cord Abdominal Section or Perforation in Typhold.		Post-scarlatinal Palsics.—Gonorrhea in Women Army Medical Volunteers for the Plague Dis-	
Treatment of Epilepsy.—Carbonate of Soda The Effects of Small-Calibre Bullets as Used in Military Arms.—Poisonous Effects of Bro	1	tricts.—Method of Preventing Disagreeable After-effects of Ether and Chloroform Nar-	418
mides.—Suprarenal Extract in Addison's		cosis Non-Expert Can Test: Iy as to the Existence of Hymen	

## ESINOL

#### An absolutely reliable

#### Antipruritic, Local Antipyretic,

(B: Unguentum Resinol.)

Emollient and Skin Nutrient.

Resinol, by promptly dissipating capillary hypercmia, has established itself as the best local application in Erysipelas and other forms of Dermatitis, and as the remedy par excellence in all eruptions and irritations of the skin, as Eczema, Herpes, Acue, Psoriasis, Sebornhea, Tinea Capilis, Intertrigo, Sunburn, Eruption of Poison Oak, Burns and Scalds, etc. Stops the itching of Pruritus Ani or Vulve, Itching Piles, Marginal Eczema, etc., instantaneously, and immediately subdues the flery inflammation of Vulvilis, Balanitis, etc.

Resinol is a harmless antisoptic and a true skin ancesthetic, absolutely non-irritant and non-toxic (free from lead, mercury, or eccaino), each be applied to mucous, exceriated or denuded surfaces of any extent at any age without fear of untoward results, and is not contra-indicated by any internal medication that may be deemed advisable.

Q,

#### OPINIONS FROM THE PROFESSION.

From H. S. CUNNINGHAM, M.D., Prof. of Gynæcology and Clin. Dis. of Women. Amer. Med. Col., Indianapolis, Ind.: "I have been dolighted with the action of RESINOL in Pruritus Vulvæ, Tinea Capitis, etc."

From F. G. WELOH, M.D.. New York City:
"For Scnile Eczema, especially with Pruritus, RESINOL is the best application I have found in twenty-five years' practice."

From W. J. BRANDT, M.D., Brooklyn, N.Y.: "Surely in your preparation, RESINOL, you have a most wonderful antipruritic remedy. I have used

it upon myself, and my relief has been complete and absolute."

From E. S. HOYT, M.D.. Specialist, Rectal Diseases, New York City: "RESINOL is one of the best local antiphlogistic remedies I have over used. It subdues the intense inflammation in Strangulated Hæmorrhoids in a very short time."

From H. S. DWIGHT, M.D., Philadelphia, Pa.: "In the various skin affections arising from high temperature in mills where operatives are exposed, I have found RESINOI, admirable. I have also used it with good results in Chafing, Scrotal Eczema, and Vulvitis."

Resinol is put up in one ounce jars at 50 cts. each, and can be obtained at any drug store. Sample sent free on application, or one regular size jar for trial on receipt of 25 cents.

RESINOL CHEMICAL CO., Baltimore, Md.

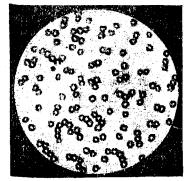
Publishers'	De	ะกล	rí	m	en	t.	PAGE
	~	Pu		,,,,,,,,,,,,,,,,,,,,,,,,,,,,,,,,,,,,,,,			Jackson Sanatorium
							Jones & Moore Electric Co
•		•					
_	_						** * ** * * *
LIST OF A	\Dv	ERT	ISE	ERS.			Kent, B. & H. B
						PAGE	Kenneuy, S. H.
Armour & Company		•	•	•	•	- 392	
Antikamnia Co. • • Authors & Cox • •	•	•	•	:	•	- 375 - 451	Lake Ontario Navigation Co., Ltd
Aikenhead Hardware Co.			•	•	•	• 375	Lambert Pharmacal Co Inside front cover Legiding, Miles & Co 390
Alpha Rubber Co. •						- 369	Lakehurst Sanitarium · · · · · · · · · · · · · · · · · · ·
Alma Sanitarium · ·						• 371	Lyman Sons & Co 386
A., T. and Sante Fe Railro	ad					- 437	Lyman bons & Co.
•							
							Macdonald, A 453
Harrack & Laure Or Hart Ca						900	Manufacturers Guarantee and Accident Co. 418
Bausch & Lomb Optical Co Bennett & Wright Co.	•	•	•	•	•	- 382 - 453	Moor, J. C 452
Bromo Chemical Co	•	:	•	:		• 3S9	McGill University, Montreal 377
Buffalo University .			:			447	McKesson & Robbins Outside back cover
Benger & Co						. 381	
Brown & Hussey · ·						415	
Blachford, II. & C.						• 410	Nassau Health Resort 389
Bovinine Company, The						- 373	New York Condensed Milk Co 375
							New York Polyclinic 417
							New York Pharmaceutical Co 376
Colt, J. B., & Co	_	_	_			• 442	New York Post-Graduate Medical School 438
Columbia Phonograph Co.						- 449	
Columbia Phonograph Co. Carle, John, & Sons						- 391	
Confederation Life Associa	tion					· 455	Od Chem. Co 351, 453
Confederation Life Associa Cumming, W.	•					• 445	Ontario Vaccine Farm 451
Columbus Phaeton Co.	-	-				· 452	
Cincinnati, Hamilton & Da	yton	Ry	•	•	•	· 454	
							Parke, Davis & Co Front cover
							Pond's Extract 369
Detroit College of Medicin						407	Pickering, Mrs. F. L. · · · · · · 378
Dean, Alf. E			•	•	•	- 437 - 446	Plant System
Douglas, J. M., & Co.	-			•	•	- 388	•
Doughus, v. 111, to 00, 1	•	•	•	-	•	• 330	
							Resinol Chemical Co 371
							Riley Bros., New York 383
Elliott Illustrating Co.				•	•	- 453	Robinson, R. · · · · · · · · · · · · · · · · · ·
Everett House, New York				•	•	- 451	Rush Medical College · · · · · 456
Excelsior Springs	-	•	•	•	•	- 385	•
							Scott & Bowne 435
Farwell & Rhines	•	•				- 451	Spalding, A. G., & Bros 145
Fellows' Hypophosphites	•	•					Sutherland, J. A 452
Fairchild Bros. & Foster			•			- 370	
Fletcher, R. A	•	•	•	•	•	- 445	
							Toronto Salt Works 451
							201
Gormully & Jeffery Mfg. C	0.		-			- 453	
Gurd, Chas., & Co	•	•	•	•	-	- 452	111
Globe Manufacturing Co.	•	•	•	•	٠	- 380	Wampole, H. K., & Co 381
•							Wabash Railroad 455 Warner, Wm. R., & Co Red insert
							Warner, Wm. R., & Co Red insert Walter's Sanitarium 379
Harvey, The G. F. Co						- 456	Western Pennsylvania Medical College - 437
Hamill, Dr. W. E.					·	- 387	Wilson, L. A. & Co 412
Honiewood Retreat -				-		- 436	Williams Mfg. Co 450
Howard, A. H						· 451	Willitts, T. A 418
Hotel Chamberlin • •	-	•	-	-	•	- 413	Woolrich & Co 384

### THE CROWNING DEVELOPMENT OF PRACTICAL MEDICINE

IN HÆMATHERAPY, OR BLOOD TREATMENT.

BLOOD, AND BLOOD ALONE, is physiologically ascertained to be the essential and fundamental Principle of Healing, of Defense, and of Repair, in the human system; and this Principle is now proved, by constant clinical experience, to be practically available to the system in all cases, to any extent, and wherever needed, internally or externally.

A FILM OF BOVININE: Showing the Blood-corpuscles Intact.



Micro-photographed by Prof. R. R. Andrews, M.D.

And the same overwhelming clinical demonstrations have also proved that the Vitality and Power of Bovine Blood can be and are PRESERVED, unimpaired, in a portable and durable preparation, sold by all druggists, and known as Microscopic examination of a film of Bovinine will show the LIVING BLOOD CORPUSCLES filling the field, in all their integrity, fullness, and energy; ready for direct transfusion into the system by any and every mode of access known to medical and surgical practice; alimentary, rectal, hypodermical, or topical.

In short, it is now an established fact, that if Nature fails to make good blood, we can introduce it. Nothing of disease, so

far, has seemed to stand before it.

Apart from private considerations, these facts are too momentous to mankind, and now too well established, to allow any further reserve or hesitation in asserting them to the fullest

We have already duly waited, for three years; allowing professional experimentation to go on, far and near, through the disinterested enthusiasm which the subject had awakened in a number of able physicians and surgeons, and these daily reinforced by others, through correspondence, and by comparison and accumulation of their experiences in a

single medical medium adopted for that provisional purpose.

It is now laid upon the conscience of every physician, surgeon, and medical instructor, to ascertain for himself whether these things are so; and if so, to develope, practise and propagate the great medical evangel, without reserve. They may use our Bovinine for their investigations, if they cannot do better, and we will cheerfully afford every assistance, through samples, together with a profusion of authentic clinical precederation. dents, given in detail, for their instruction in the philosophy, methods and technique of the New Treatment of all kinds of disease by Bovine Blood, so far as now or hereafter developed.

Among the formidable diseases overcome by the Blood Treatment, in cases hitherto desperate of cure, may be mentioned: Advanced Consumption; Typhoid Fever; Pernicious Anæmia; Cholera Infantum, In-anition, etc.; Hæmorrhagic Collapse; Ulcers of many years standing, all kinds; Abscesses; Fistulas; Gangrene; Gonorrhæa, etc.; Blood-poisoning; Crushed or Decayed Bones; Mangled Flesh, and great Burns, with

Skin-propagation from 'points' of skin; etc., etc.

N. B. Bovinine is not intended to be, and cannot be made, an article of popular self-prescription. As it is not a stimulant, its extended employment in the past has been, and the universal employment to which it is destined will be, dependent altogether on the express authority of attending physicians. Address

THE BOVININE COMPANY, 495 WEST BROADWAY, NEW YORK.

**从水水水水水水水水水水水水水水水** 

SUPPLIED BLOOD "IN EXTREMIS" -A KILLY" OF SEPTICEMIA, AND OF SYPHILITIC VIRUS.—I. Miss B., age 16, of Lincoln, Neb., was admitted to hospital in Kansas City, Mo., June 9th, 1891. Laparotomy for ovarian cyst was performed on June 12th. She was anamic in the extreme when admitted, and generally in bad condition for an operation, but the case demanded immediate relief and the operation was deemed particularly successful; but the low vitality and extreme nervous irritability of the patient gave no promise of a favorable outcome. Shortly after the operation the stomach became so irritable that all nourishment and even cold water were rejected. The temperature and other grave symptoms indicated sepsis. On June 18th, the date of my first visit to the hospital, the patient's life was despaired of, and the last rites of the church were being administered at the time of my arrival. Dr. G., the surgeon in charge, kindly gave me a history of the case. Rectal feeding had already been tried with unsatisfactory results, beef tea and milk having been used. At my earnest request I was permitted to test the value of the blood treatment, the doctor saying at the time that the patient would not live forty-eight hours. Bovinine, one ounce, sterilized water, one ounce, pancreatine, five grains, raised to a temperature of 100° F., were employed and forced high up into the rectum. This was retained, and the same dose was repeated after an interval of two hours. After eight hours the distress and painful retching subsided, and if food was not alluded to the stomach re-For twelve days mained tranquil. the only nourishment administered was bovinine every three hours day and night, and by this process of nutrition alone, the vitality of the





## HLMA

Alma, Michigan.


#### A SOLID BRICK BUILDING. CPEN ALL THE YEAR.

N institution where the SICK can have the most comforts, the most healthful and enjoyable pleasure, the most skilful medical attendance, and the benefits of *Alma-Bromo*, the strongest Bromide Mineral Water known. A positive remedial agent for relief of Rheumatism, Skin, Kidney and Nervous Diseases.

Luxurious Accommodations.

Beautiful book sent free.

Cases of insanity, infectious diseases and consumption are not received.



## A NOTABLE FACT.



Many thousands of the finest dairy cows supply milk to the condenseries of the

## Gail Borden Eagle Brand

Condensed Milk. They graze in the best dairy sections of America, are allowed only the most wholesome food; therefore, the milk produced is the <sup>19</sup>

Why not use the . . .

## Pasteur

## Germ=Proof Filter?

It is the best and cheapest considering there is

... NO WEAR OUT

#### 0000

Easily cleaned. Absolutely germ-proof. Specially adapted to all requirements.

#### 0000

We should deem it a pleasure to have the medical fraternity give us a call, or if not convenient please write for particulars to

#### AIKENHEAD HARDWARE CO.

8 Adelaide St. E. - - Toronto, Ont.

patient was restored, so that at the end of that period she sat up in bed and, for the first time since the operation, expressed a wish for food. On July 3rd, this moribund girl was pronounced convalescent. II. In St. Louis, a lady had pricked her thumb with some poisonous product, and blood poisoning in its most virulent form supervened, and in spite of the best efforts of several leading surgeons, the case came to a point where amputation at the shoulder seemed the only alternative. The hand and arm were swollen to their fullest capacity, and honey-combed with scores of sloughing ulcers. Upon my advice the hand and arm were dressed six times each day, after having been thoroughly cleansed with pure bovinine; the ulcers being packed with soft lint saturated with the same, and the entire arm and hand dressed with In thirty hours a change was manifest, and in sixty hours healthy granulations began to appear, diseased tissue to slough out, and in twelve days her hand and arm were as good as new. III. A man in St. Joseph, Mo., wounded himself in the hand while dressing dead hogs at the yards. Blood poisoning set in in In six days all dressings, earnest. etc., had failed, and amputation was suggested. I was in the attending surgeon's office when he related the case to me. I suggested wrapping the arm and hand in bovinine blood, changing every four hours. In twelve hours the change was so marked that the doctor sent for me to see the In four days he was well. The doctor thanked me, as did the man, who was about to lose his arm and probably his life. IV. A man in St. Joseph's Hospital, Oneota, had his arm smashed in a railroad accident; the fractures were compound and badly comminuted, and in a few days an erysipelatous condition set up, which threatened his life. I was in the hospital, and the attending

## THE RELIEF OF PAIN H.V.C. Hayden's Viburnum Compound

The Most Powerful and prompt

## **ANTISPASMODIC**

known to the Medical Profession. Free from all Narcotics and Poisons, and perfectly safe in any and all cases. In the

## Ailments of Women and in Obstetric Practice

It is indispensable and without a rival in the MATERIA MEDICA.

Recommended and prescribed by the most eminent physicians in all parts of the Union, for thirty-one years, with the most decided satisfaction. Send your address for our new illustrated Hand-Book, FREE.

New York Pharmaceutical Company

Beware of Substitutors

Bedford Springs, Mass.

#### POST GRADUATE COURSE

## McGILL UNIVERSITY

#### Montreal

#### Faculty of Medicine

A Special Course of Instruction for General Practitioners has been Arranged by the Members of the Faculty of Medicine of McGill University

This Course begins TUESDAY, MAY 4th, and closes about JUNE 19th, 1897. It will consist of:

#### (a) Evening Lectures

Four per week, on the recent advances in Medicine and Surgery by Professors Wm. Osler, Wm. Gardner, Roddick, Stewart, Shepherd, Mills, Bell, Adami, Lafleur Finley, Armstrong, and others.

(Prof. Osler's course will consist of four lectures on Diagnosis of Abdominal Tumors.)

#### (b) Regular General Clinics

Four per week, on groups of cases in the Medical and Surgical Wards of the Montreal General and Royal Victoria Hospitals. These will be conducted by Professors Stewart, Shepherd, 281; Blacakder, Wilkins, Finley and Lafleur.

#### (c) Regular Clinics on Special Departments of Medicine and Surgery

In Ophthalmology, Otology and Gynæcology, two per week. In Dermatology, Genito-Urinary Surgery, Orthopedics, Laryngology and Pediatrics, one per week, conducted by Professors Buller, Wm. Gardner, Shepherd, Birkett, Bell, Alloway, and others.

#### (d) Special Demonstrations

One or more as required, on modern treatment of Diphtheria (Hospital for Infectious Diseases), Pelvimetry and Aseptic Midwifery (at Maternity Hospital), Mental Diseases (at Verdun Asylum), Medico Legal Autopsy Methods, etc., by Drs. J. C. Cameron, Wyatt, Johnston, Burgess, and others.

#### (e) Laboratory Courses

For which a small extra fee will be charged to cover the cost of material, will begin in Operative Surgery, Clinical Bacteriology, Clinical Microscopy of Dojecta and Blood, Clinical Chemistry and Post Mortem Methods, by Professors Armstrong. Adami, Ruttan, Martin, Wyatt Johnston, and others.

#### (f) Laboratory Demonstrations

On the Physiology of the Circulation and the Nervous System, Morbid Anatomy, Medical and Surgical Anatomy, Microscopical Methods, Urinalysis, Serum Therapy Serum Diagnosis of Typhoid, etc., by Drs. Wesley Mills, Ruttan, Wyatt Johnston, Martin, Elder, Morrow, Gunn, and others.

The above Course of Instruction is given wholly apart from the regular Lectures, Clinics, etc., for undergraduates in medicine.

The Fee for the Full Course, Including Hospital Fees, \$50. The Fee for the Course of 24 Lectures Alone (Evening), \$10. For Any Set of Six Lectures, - - - - \$5.

Practitioners who purpose attending this Course may obtain time-tables and fuller details on application to

#### PROF. R. F. RUTTAN, Registrar,

Faculty of Medicine.

surgeon, an old friend of mine, Dr. E. W. Lee, chief surgeon of the B. & M. Railroad, called me to view the case. It was truly desperate. I advised taking off all dressings, put the arm on a pillow, cleanse it thoroughly with hot bichloride, and wrap the entire arm in pure bovinine. After some hesitation it was done, and in four days the condition had so far changed as to allow the arm to be put back into the dressings. Another life saved, and another victory for Blood. V. Soft chancroid involving the glans and prepuce. The soft ulcer had been doing its work for four weeks; appeared almost malignant; various dressings had failed, such as iodoform, etc., etc. This ulcer was packed in pure bovining and soft lint, changed every two hours the first three days, then every four hours. In thirty-six hours the diseased tissue sloughed out, healthy granulations set up, and in ten days he was well.

This, in brief, is my experience along new lines (that is, new to me).— W. H. Parsons, M.D., Omaha, Neb.

EDITORIAL COMMENTS ON ACTION OF THE NEW YORK BOARD OF HEALTH IN CONNECTION WITH TUBERCULOSIS.— Pediatrics says: "We believe that the action of the Board of Health is timely to a degree, and in no way can we subscribe to the criticism that has come from certain quarters of the profession that we are not yet ready for such fin-desiècle legislation. A judicious, temperate, and determined enforcement of the newly-framed rules will enhance the faith and trust that the citizens of this municipality have in its ability to guard their health and their lives. The action marks a step forward in the annals of civilization, and we believe that the example will be promptly followed by health boards of other cities."

"HAPPY RELIEF"

## .. Abdominal • Supporter ..

#### IT HAS NO EQUAL

IS PRONOUNCED BY ALL PHYSICIANS who have examined it, and patients who have used it to be the best and most perfect fitting supporter made. It is self-adjusting and affords instant relief.

Those who have tried the same report that they would not be without it for many times the cost.

To physicians or patients sending measurements, a

perfect fit is guaranteed.

Measure directly around the body at points A, B and C, and always next to skin; also distance from C

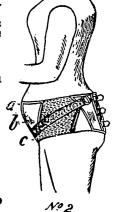
and C, and always next to skin; also distance from C to navel, and from A to C, and from C to waist.


Prompt attention given to all orders. Liberal discount to Physicians and Druggists.

Price List and Circulars sent on application.



Brantford, · · Ontario





## WALTER'S SANITARIUM

Walter's Park, near Reading, Pa.

ffers exceptional advantages for the winter treatment of invalids, as well as for the comfortable entertainment of the valetudinarian traveller. Its Southern Location; its dry, pure bracing Atmosphere, absolutely free at all seasons from malaria, mosquitoes and usually from dew; pure, soft spring Water from granite rock springs; its Climate said to be "the finest in the world"; its Scenery declared by travellers "equal to anything in Europe or America," all contribute to make this a great Sanitarium.

It is not less noteworthy as a Sanatorium where sick people may recover health. The building is of Granite Rock, five stories in height, 300 feet front, the product of Canadian genius and work. It is heated by steam and open grates, lighted by electricity, finished and furnished in excellent style. It has hydraulic elevator and extensive appliances for sanatory treatments.

BATHS, MASSAGE, SWEDISH MOVEMENTS (mechanical and manual), ELECTRICITY (Static, Galvanic, Faradaic).

Regularly educated physicians with 25 years' experience with sanatory methods.

We have U. S. money order post office (Walter's Park). Long distance Telephone in connection with Reading, Pa., and all telegraph offices.

Our station is WERNERSVILLE, twenty minutes from the Sanitarium, and two hours from Reading Terminal, Philadelphia.

Terms exceptionally moderate for first-class accommodations.

ILLUSTRATED CATALOGUES FREE.

The value of anything is proved by its imitations. Be sure to address correctly.

#### ROBT. WALTER, M.D.

Walter's Park, Pa.

URETHRITIS DUE TO BACTERIUM COLI COMMUNI. — Josipovice (Centralbl. f. d. Krankh. der Harn- u. Sexualorgane) reports two cases of urethritis in which he found the bacterium coli commune in the urethral discharge. In one of the cases, which he relates in detail, he was able to establish the identity of the micro-organism by cultivation. Three days after sexual intercourse the patient noted a urethral discharge, which he believed to be gonorrheal. There was increased frequency of micturition, with burning, and also constitutional disturbances, with headache and anorexia. There was slight fever and the tongue was heavily quoted. The entrance to the urethra was cedematous and reddened. On pressure a drop of dirty yellow viscid pus escaped. On irrigating the anterior urethra and then receiving the urine in two parts in separate vessels the wash water was found to contain an abundance of flaky pus and threads,

while the urine in both receptacles contained no threads, but was turbid and deposited a considerable sediment on standing. Seven and a half minims of sandal-wood oil in capsules were prescribed thrice daily, with rest in bed, and a diet of milk and other. bland food. On the second day, although the temperature remained high, no complication could be discovered. The discharge continued in abundance, and the increased frequency of micturition was a source of distress. On the third day the patient appeared brighter, with improved appetite and without fever. discharge persisted, but it had lost its dirty color, and the burning in micturition was less. By the fifth day scarcely a drop of pus could be expressed from the urethra. first portion of urine passed now was turbid and contained threads, while the second was practically clear and free from threads. The swelling about the orifice of the urethra having sub-

## The Universal Multi-Nebular Vaporizer

FOR OFFICE USE

In the treatment of all diseases of the

Respiratory Organs and Middle Ear

BY TEN DIFFERENT METHODS


INCLUDING

Vapor Massage of the Tympanum and Forced Pulmonary Dilatation.

Is indispensable in office practice. Write for circulars describing instrument and methods of use.

GLOBE MFG. CO.,

Battle Creek, Mich., U.S.A.



CANADIAN AGENTS:::::
The S. B. CHANDLER, SON & CO., Ltd., Confederation Life Building, TORONTO.

## Women Choose the Family Doctor

The Doctor that relieves the women of their functional disorders Asparoline compound has helped many is the family physician. family physicians to relieve their Dysmenorrhœa and Leucorrhœa patients. We will send enough for one patient, free, to any physician who writes to us at our Toronto branch, 36 and 38 Lombard St., mentioning this journal.

It is a safe and reliable remedy for the relief and cure of Dysmenorrhœa, Amenorrhœa, Leucorrhœa, Menorrhagia and kindred diseases where the Uterine Organs are involved and no organic lesion exists. The formula shows that it is a strictly vegetable compound, and may be used without any reserve, or any injurious tendencies.

<del>THE CONTRACTORY OF THE CONTRACT</del>

FORMULA: Parsley seed
Black Haw (bark of the root)
Asparagus seed
Gum Gualacum To each fluid ounce Prepared solely by

HENRY K. WAMPOLE & CO.

Pharmaceutical Chemists.

PHILADELPHIA, PA.

## BENCER'S FOOD

For Infants, Invalids, And the Aged

Gold Medal Awarded HEALTH EXHIBITION, LONDON

> First Class Award ADELAIDE, 1887, AND MELBOURNE, 1888

The Lancet describes it as "Mr. Benger's admirable preparation."

The London Medical Record says: "It is retained when all other foods are rejected. It is invariable."

The British Medical Journal says: "Benger's Food has by its excellence established a reputation of its own."

The Illustrated Medical News says:—"Infants do remarkably well on it. There is certainly a great future before it.'

Is Sold in Tins by chemists etc. overywhere

Wholesale of all wholesale houses May be obtained of EVANS & SONS, Ltd., Mintroal.

## 'S' WATCHES



The standard of excellences - known throughout the province-throughout the Dominion - for their superior timekeeping qualities.

Every watch sold here carries our personal guarantee as to goodness, as to reliability.

SIGN OF THE BIG CLOCK

Dealers in Watches and Diamonds.

sided, injections of zinc chloride (one grain to six drachms) were begun and the disease soon came to an end. Microscopic examination of the secretion on the first day of observation disclosed the presence of bacilli coli commune but not gonococci. The examination was repeated on the following day and with similar results. Cultivation of the bacilli confirmed their identity.

Some Unusual Causes of Cough.—Dr. Emil Mayer, of New York, says that, according to Thomson, there were fourteen varieties of useless cough. A persistent, dry, hollow, cough, coming on without the usual antecedents of acute disease, not associated with the physical signs of pulmonary disorder, and obstinate to treatment, was undoubtedly of reflex origin. Five cases illustrative of different varie-

ties of cough were reported as follows: Cough due to the presence of adenoids and hypertrophied tonsils; cough due to follicular pharyngitis and decidedly relieved by the curette; cough due to adenoids and follicular pharyngitis; cough due to hypertrophy of the lingual tonsils, immediately relieved by cauterization; and cough due to the Leptothrix pharyngealis. Cough might be considered to be reflex when it was spasmodic, practically constant, and without expectoration or elevation of temperature; when there were no physical signs of pulmonary disease; when it was persistently resistant to all medication; and when the general health was hardly disturbed.

THINK, when you treat a child, and give no medicine unless you have good reasons for it, and above all things rest its body and its mind.

# ATTACHABLE MECHANICAL STAGE

RAPID .

ATTACH

. . IT . .

**ACCURATE** 

. AND . .

YOURSELF

#### **OUR NEW CATALOGUE**

Explains It and Describes Upwards of 3,500 Articles of Laboratory Use.

Bausch MD

LOMB OPTICAL Co.,

Rochester, N.Y.

New York City.

## RILEY BROTHERS

AND Bradford, England

16 Beekman St., New York

recommend.

hours or more.

workmanship.

#### PRIZE MEDALISTS CHICAGO EXPOSITION

Having branches in Boston, Chicago, Chattanooga, Kansas City, Minneapolis, San Francisco, and at Dunedin, New Zealand, are prepared to prove that they are the

#### LARGEST LANTERN OUTFITTERS IN THE WORLD

and can therefore supply goods better and cheaper than any other house for the same quality. Their wonderfui

#### "Praestantia Lantern," oil, at \$40.00

cannot be equalled by any other lantern at the price. Thousands have been sold all over the world, and there is no country in which it is not used. The lanterns can be used with jets of all kinds, the acetylene gas, electric light, or the Lawson "Ether" saturator, which we specially



It gives a wonderful


light, only one gas being required, viz., "Oxygen." Besides this, it is safe, efficient, and cleanly in use, and is a great saving, only using three feet of oxygen gas per hour. A charge of four ounces of methylated ether will run two

Price, complete, \$55.00. The "Monarch" Bi-unial is a fine lantern, and has become justly

popular in this country on account

of its beauty and excellence of

When exhibited



in store windows it always attracts attention; the work done by it upon the screen cannot be excelled; those who want a really high-class instrument should buy the "Monarch." We guarantee it in every respect.

#### Price, complete, \$196.00.

25,000 to 30,000 slides always in stock in New York at one uniform price of 40 cents, plain; \$1.00, finely colored.

Lantern accessories of all kinds kept in stock, and any American dealer's slides obtained to order at lowest price. We sell on the instalment plan to misters and institutions. Large stock of scientific subjects—Astronomy, The Heart and How it Roots Posterio and him he had been presented by the latest process.

and How it Beats, Bacteria and kindred subjects. Send for Catalogue, mailed you for 20 cents, abridged lists free, to

16 BEEKMAN STREET

The Trade Supplied

NEW YORK, U.S.A.

CONSCIOUSNESS IN EPILEPSY .-Prof. E. Siemerling (Berliner klin. Wochenschrift, Nos. 42 and 43, 1895), in a paper on "The Transitory Disturbances of Consciousness in Epileptics in their Forensic Relations," draws the following conclusions: 1. In the epileptic psychoses a dreamlike altered condition of consciousness is probable, and not by any means total or partial amnesia. The most various transition forms occur between the different forms of so-called acute and chronic epileptic psychoses. Epileptic and epileptoid conditions and psychoses must alike be reckoned as symptoms of cerebral 3. The transitory, dreamy states are characterized by the rapidly recurring, apparently orderly, different, and inconspicuous manifestations, and by unusual, unexpected, often violent acts. 4. There is no epileptic or epileptoid psychosis without epileptic or epileptoid antecedents. Epileptoid conditions are more frequent than is commonly supposed, especially vertiginous attacks. 5. With the lack of epileptic or epileptoid manifestations, all other symptoms, such as amnesia, similarity of attacks, peculiarity of action, sensory hallucinations, will serve to make the diagnosis of epilepsy most probable.

RONTOGRAPHY.—A writer in the Lancet suggests that the pictures obtained by means of the Roentgen rays be called, as a tribute to the discoverer, rontographs, and the process rontography.

#### THE BABY'S DIGESTION

Is the source of most of its troubles. A little baby is mainly a small machine for the transformation of food into flesh. If the food is of the right sort there is usually no trouble. A doctor's chief concern is in getting a palatable food that will digest easily. It's easy to get if you start right. Start with

## RIDGE'S FOOD

It is a complete diet in itself. It does not derend on milk to make it nutritious. It has to be prepared, but the results are always good. It has no effect on the bowels—neither laxative nor astringent. It is merely a food, but it is the best food. It digests easily, is readily assimilable and makes sound, healthy flesh. If you are not familiar with it we will be glad to send you a sample can with some literature.

WOOLRICH & CO., Palmer, Mass.

## SANMETTO GENITO-URINARY DISEASES.

A Scientific Blending of True Santal and Saw Palmetto in a Pleasant Aromatic Vehicle.

A Vitalizing Tonic to the Reproductive System.

SPECIALLY VALUABLE IN
PROSTATIC TROUBLES OF OLD MEN-IRRITABLE BLADDERCYSTITIS-URETHRITIS-PRE-SENILITY.

rate de la contrata d

DOSE:-One Teaspoonful Four Times a Day.

OD CHEM. CO., NEW YORK.

# Excelsion Springs

The Marvelous Waters

**®** 









ARE NATURE'S GREAT SOLVENT, AND ARE AN UNFAILING REMEDY FOR

AND ALL
DISEASES
COMMON TO
FEMALES

The waters contain iron in that most rare and valuable form for ready absorption and rapid medication, namely, a solution of the protoxide in carbonic acid. In addition to the Iron Waters, there has been obtained from an artesian well a flow of Salt Sulphur water of great value as a stomach water and gentle laxative, and for bathing.

#### 2

## THE ELMS @ @ @

Is open the year round, and has a capacity of 500 guests. It is one of the Fine Hotels of the World.

All modern conveniences : Cuisine Unsurpassed Location Healthy : No Malaria : Climate Mild.



#### GEO. H. HEAFFORD,

Or, H. C. FISH,

General Passenger and Ticket Agent, Chicago, Ill.

G. M. Excelsior Springs Co., Excelsior Springs, Mo.


THE HEALTH BOARD OF GREATER NEW YORK .-- In commenting upon the provisions of the new charter with reference to the Health Board, Dr. Stephen Smith says: "It is especially provided that of the three commissioners appointed two shall be physicians and onea layman, and that the layman shall be president of the Board. Under no consideration can a physician hold that office. Thus a lawyer, grocer, cobbler, pedlar, or any tramp, just so he has no medical knowledge, is declared qualified for the position, and the only disqualification is being a physician. In defence of this the superannuated theory is set up that a physician has no executive or business ability; but experience has proved that this is a fallacy. The president of the National Board of Health is a physician, and the report submitted by him to Congress was declared a model of accuracy and conciseness."

As a remedy for these evils, Dr. Smith suggests that the charter be so amended as to provide for the representation of the three essential requisites, namely, medical science, sanitary engineering, and law, in the Health Department, and to that end he advocates the appointment of three physicians, one lawyer, and one sanitary engineer, all of ripe experience and residents of the boroughs of Manhattan, Brooklyn, Bronx, and Ouccus as commissioners, with the health officer and the President of the Police Department as ex-officio members of the Board, so as to provide a restricting power, the president of the board to be elected by the commissioners themselves.

FOR colic in infants, Dr. Holton recommends putting one drop of tincture lobelia in an ounce of water and giving a half teaspoonful warm.

## SURGICAL SPECIALTIES

Chloride Silver Batteries, Chloride Silver Current Controllers, Rotters Sterilizers, Arnold Sterilizers, Phonetoscopes, Microscopes, Aluminum Ether Cones, Stethophones.



LYMAN SONS & CO., 380-386 ST. PAUL ST., MONTREAL.

## CANADIAN MEDICAL PRACTICE OFFICE.

Conducted for the Convenience and Protection of the Profession, for the purchase and sale of practices, the arrangement of partnerships, securing eligible openings, etc. All transactions and communications strictly confidential.

#### PRACTICES FOR SALE

This list of practices, revised and corrected, appears also each month in "Canadian Journal of Medicine and Surgery," and the "Canadian Medical Review."

#### Intimate by number those you wish details of.

No. 132.—An unusually inviting opportunity for a Catholic, in village of 700; without opposition; in finest part of Western Ontario; large and rich territory. The doctor offers good will and chattels for \$700 to make speedy sale. Ninety per cent, of population are Catholics.

No. 131.—\$2.5.0 protective in County of Sincee, population 2,500; two opposition; fine opening, as the doctor wishes to educate his children. Price \$400. Investigate at once. Would suit Catholic, Methodist or Presbyterian.

to take charge of my practice for a year or two. He can have all he makes during my absence. Price \$200, with the privilege of folining him in partnership on my return if I care to do so. Practice is worth about \$2,000 per year ; population 1,500; on Lake Erle.

No. 129.—\$3.000 practice in village of 500, County of Lambton. Chattels, property and full introduction for \$2,000. Terms, half cash. A big bargain, as will be seen upon investigation.

No. 1.000 is an absolutely new 18 cell Galvanic Battery, with Faradic Coil, complete, \$30, and a 3-valve Air Compressor, complete, for \$25.

- No. 128. Dear Dr. Hamill I am anxious to get an assistant for help in my practice and drug store; will pay \$50 per month and furnished apartments for first year and increase it afterwards if satisfactory; will also advance \$25 towards his trip up here, Alberta District, N.W.T. (This is still open. W.E.H.)
- No. 127.—Doar Dr. Hamili What chance would there be for obtaining a supply for the summer months? I wish to visit the N. W. and desire a qualified man, not too young, to begin work say 1st of June. He can make about \$160 per month and have use of my office and stable outfit free. (This is still open.—W.E.H.)
- still open.—W.E.H.)

  No. 125.—Is an unusual opportunity for anyone to make some money. The present incumbent, who has been there only three and a half years, has saved \$\xi(500\) from the practice. No operation in the village, and the nearest outside opposition is 13 miles. Population about 250, over 90 per cent. good pay. The Doctor who desires to go to Europa offers his stable outfit and office chattels and drugs, with a month's introduction, for \$1,000. Terms, \$500 cash, balance on time with approved security. Location, Northern Ontario. This cannot be too strongly recommended as a sure money maker and certain success. and certain success.
- No. 123—Is a practice of \$4.500 in a village of 300, with one weak opposition. Rich country.
  Offered with chattels \$600, or without chattels \$200.
- No. 122 An unapposed practice in village of 200 population, 30 miles east of Toronto. This place has always given a good practice, and is in the richest agricultural district. Price for introduction and good will, \$300 cash.

- No. 121.—Is a practice over \$3,000 and a fine home in small rural village of 500 population; without opposition, and large territory, about 40 miles east of Toronto. An established business, extending transferable. One of the best country practices in Ontario. Price \$4,000 (less than cost of house). Terms, \$1,500 cash.

  No. 110.—Is a practice of over \$2,000 in Western Ontario village of 800 population with one opposition. Collections are excellent, over 90 per cent. The practice, four weeks introduction, oilled contents (which is instellass), is offered. A very include offered for present market value of house.

  No. 117.—Is the property and good—will of an elderly physician in Western town which is offered for present market value of house.

  No. 112.—Is a practice of over \$3,000 per

- No. 112.—18 it practice of over \$3,000 per year in Western Ontario town of over 3,000 population. The practice and the doctor's lovely home recently built and stable outfit, is offered at cost of house, \$3,700. Terms, \$1,600 cash. This is an excelent chance for a Presbyterian.
- No. 105.—Practice of from \$3,500 to \$4,000 per year, with one month's introduction; office contents, stable and road outfit, is offered. Terms, half cash. The doctor is in very bad health and must get out. The biggest money maker on my list and is positively transferable to successor. Don't miss this. Town of over 4,000, with three opposition. Alguma District.
- No. 104.—County of Leeds: practice from \$2,000 to \$3,000; population 700; one opposition; established many years; four weeks' introduction; eight roomed house, with good stable and sheds. Thie whole offer for \$1,300. Terms, \$600 cash, balance on easy time. A great opening for either a Meth odist or an Anglican.
- No. 100.—\$2,000 practice and residence, with office contents, read outfit, household furniture, etc., with full introduction, in a village of 700, in eastern country, without opposition. Price, \$2,600. Terms, half cash. A decided bagain for Methodist.
- No. 97.—Is a practice and property in village of 800 rear Toronto. Finest country and pay, with one weak apposition, which is a great opening fer any Methodist physician. He can do from \$1,500 to \$2,500 per year; cash, sure. Price of property only asked, which is \$1,500. Terms, \$050 cash; balance on margage. County of York.
- No. 94.—\$2,500 practice and levely home. Population 2,000 and weak opposition; full introduction. Price \$4,000, which is less than cost of house; \$1,500 cash; balance on time. An inviting opening.
- . 87.—Is a big practice in Hamilton which the doctor will hand over to purchaser of his home at really a bargain. Price \$5,000; easy terms.

#### SEND FOR FULL LIST OF PRACTICES.

Physicians intending to sell should place their practices in our hands at as early a date as possible, for spring is general moving time, and many enquiries will present during the next few weeks. At present I can place at least six more good effect than I have.

We try to secure reliable openings for obysicians and will offer nothing which will not stand a thorough investigation. We obtain from prospective buyers, their age, qualifications, religious persuasion, financial ability, etc., etc., and a pledge as to secreey and honorable dealings. Practices offered independently of this office are generally those which we have

rejected as unworthy and undesirable.

We court the patronage of the profession and promise honest effort to secure your wishes, which raccumulated experience in these matters ought to enable us to do.

LET Letters must be direct from medical practitioners interested, and must enclose stamp for reply, otherwise they will remain unnoticed. Address-

Room 11, Janes Building, N. E. Cor. King and Yonge Sts., Toronto.

DR. W. E. HAMILL.

TO RESINOL CHEMICAL Co., BALTI-MORE, MD.

SIRS,—Pruritis vulva and ani, as itching piles, in my practice of fortyeight years, were formerly considered as terrors to physicians as well as patients. Since resinol has made its appearance they have lost their terror, and to it belongs the blue ribbon. Three cases of the first, two of the second, and one of the third ailments. yielded readily by the use of resinol to my own and patients' astonishment after other remedies had been used in vain for some time. With it I have also cured two cases of scrotal eczema, that were exceedingly obstinate before under other treatment. Lastly, I used it on scabies (five cases in one family) and all were sound and well in a very short time, after two other physicians had tried in vain for some time before. I am adverse to the recommendation business, but must give praises in this instance, as it has given me in my practice much better results than solutions of carbolic acid, corrosive sublimate, etc., and ought to be, I think, in every physician's medicine case. It has no caustic properties, but is certainly the "Fitz" amongst germ killers.

WM. CASPARI, M.D. Mitchellsburg, Ky., March 31st, 1897.

AN AGED MEDICAL STUDENT.— The Maine Medical School of Portland, Me., boasts the oldest medical student in the country. He has just entered upon the three-years' course, and when he receives his degree of M.D., will have passed his sixtieth milestone He is described as a gracious old-school gentleman with a kindly face. He is an ex-minister of the Baptist persuasion.

## DEWAR'S PERTH WHISKY.

#### OPINIONS OF MEDICAL AND OTHER PAPERS.

The Lancet .- "This is a good, pure and wholesome spirit."

The Scotsman.-"Singularly mellow, thoroughly matured, and of the most delicate flavor."

The Practitioner .- "It has all the marks of a pure and well-matured spirit."

The London Medical Recor er. -"It is an excellent spirit, and we can with confidence recommend it as a choice spirit for medicinal purposes."

Medical Press.—"A well-matured spirit, with a captivating flavor and a bland taste."

The Hospital .- "Well matured, free from fusil oil and exceedingly wholesome."

The Saultary Record.—"It is an excellent sgirit of fine flavor, is free from all deleterious compounds, and can be safely recommended."

The Cou try Brewers' Gazette .- "Is of the best we have over tasted."

Porthshire Constitutional.—"Of exceptionally good quality; a long way ahead of any of its rivals."
Scarborough Post.—"Remarkable for aroma, purity and the mellowness which age alone can give."
Eastern Australian and South African Journal of Commerce.—"An exceedingly fine Old Highland Whisky."

The Colonies and India.—"Old, soft and mellow, pleasant to the palate and invigorating to the system."

Appointed by Special Royal Warrant Purveyors to Her Majesty the Queen.

Awarded 50 Gold and Prize Medals.

#### TO BE HAD EVERYWHERE.

J. M. DOUGLAS & CO., - Agents, - MONTREAL.

# ROMO CHLORALUM NON-POISONOUS, SAFE, ODORLESS.



#### A Powerful, Concentrated Deodorizer. Disinfectant, Germicide, Saline Antiseptic, Alterative and Styptic.

Arrests and Prevents Putrefication and Contagion.

Bromo Chloralum is an ideal prophylactic in threatened epidemics of contagious or infectious

In its neutralizing effects on all germs of disease it diseases. surpasses all other preparations of its kind.

Employed internal, and externally as a remedial agent in the treatment of diseases, and as a deodorizer and disinfectant, is, under all circumstances, absolutely safe.

One Bottle, diluted with water will make 12 pints of proper strength for use. Sond for Full Descriptive Pamphlet.

241 & 243 West Brot.dway Bromo Chemical Co. NEW YORK.

The Most Famous

# ASSAU

## HEALTH and PLEASURE RESORT

in the West Indies

#### NASSAU

It is a less distance from New York than Chicago. It has the most even climate in the world, 68 to 78 deg. in the winter months. It has perfect roads, is the rendezvous of the yachtmen, and justly celebrated for its fishing and cycling facilities.

#### Royal Victoria

BAHAMAS A magnificent building, is noted the world over for its cleanliness and cuisine. There are other good Hotels and Boarding Houses within the reach of all. Cable communication with all the world.

AT Reached in 70 hours by the SUPERB STEAMERS of the

#### Ward Line

Leaving New York, every other Thursday.

All illustrated matter sent on application.

113 WALL STREET, NEW YORK JAMES E. WARD & CO.,

ADVANCE WAIVER OF PRIVILEGE UNDER NEW YORK LAW.—The New York law providing that information acquired by a physician while attending a patient in his professional capacity, and which was necessary to enable him to act in such capacity, shall not be disclosed by him, was amended, in 1891, making the excepwhere such provisions "expressly waived upon the trial or examination" by the patient. An application for insurance made in 1893 stated that the provisions of the New York law, and of similar provisions in the laws of other States, were thereby waived, and that it was expressly consented and stipulated that, in any suit on the policy applied for, any physician who had attended, or might thereafter attend, theinsured, might disclose any information acquired by him in any wise affecting

the declarations and warranties made in such application. This the appellate division of the Supreme Court of New York holds, in Holden v. Metropolitan Life Insurance Company, December 2, 1896, was a good waiver of the patient's privilege, which would pre-cludehislegal representatives from afterward objecting to the admission of the testimony of his attending physician as to his having previously had bronchitis.

THE USE OF DRUGS.—"What drugs are most useful in general practice?" was recently answered by every member of Willesden Medical Society, and from the list the following are selected: Potassium iodide, Fowler's solution, tincture digitalis, solution of strychnine, calomel, and opium.—The Lancet (London).





IS EARNESTLY RECOMMENDED as a most reliable FOOD for INFANTS, CHILDREN and Nursing-Mothers;—for INVALIDS and Convalescents;—for Delicate and Aged persons. It is not a stimulant nor a chemical preparation; but a PURE, unsweetened FOOD carefully prepared from the finest growths of wheat, ON WHICH PHYSICIANS CAN DEPEND in FEVERS and in all gastric and enteric diseases. It is easily digested, nourishing and strengthening, assists nature, never interferes with the action of the medicines prescribed, and IS OFTEN THE ONLY FOOD THE STOMACH CAN RETAIN.

SEEMS TO HOLD FIRST PLACE IN THE ESTIMATION OF MEDICAL OBSERVERS.—"The Feeding of Infants," in the New York Medical Record.

A good and well made powder of pleasant flavour. CONTAINS NO TRACE OF ANY IMPURITY.—The Lancet, London, Eng.

A valuable aid to the physician in the treatment of all the graver forms of gastric and enteric diseases.—The Prescription.

As a food for patients recovering from shock aitending surgical operations IMPERIAL GRANUM stands pre-eminent.—The International Journal of Surgery, New York.

Not only palatable, but very easily assimilated.—The Trained Nurse, New York.

IMPERIAL GRANUM is acceptable to the palate and also to the most delicate stomach at all periods of life.—Annual of the Universal Medical Sciences, Philadelphia, Penna.

Highly recommended and endorsed by the best medical authorities in this country.—North American Practitioner, Chicago, Ills.

It has acquired a high reputation, and is adapted to children as well as adults—in fact, we have used it successfully with children from birth.—The Post Graduate Journal.

The results attending its use have been very satisfactory.— \* \* \* M.D., in New York State Medical Reporter.

Especially valuable in fevers, and often the only food the stomach will tolerate in many gastric and enteric diseases.—Dominion Medical Monthly, Toronto.

IMPERIAL GRANUM has stood the test of many years, while many competing foods have come and gone, and have been missed by lew or none. But it will have satisfactory results in nutrition far into the future, because it is based on merit and proven success in the past.—The Pharmaceutical Record, N. Y.

<sup>\*</sup>Physician's-samples' sent free, post-paid, to any physician—or as ne may direct. \*JOHN CARLE & SONS, Wholesale Drugg'sts, 153 Water Street, NEW YORK CITY, N. Y.

# Defective Hemogenesis

yields more readily to the marrow treatment than to any other. Most patients suffering from anæmia, chlorosis and similar diseases improve rapidly after being put upon a reliable marrow product.

ARMOUR'S GLYCERINE EXTRACT OF RED BONE MARROW contains all the essential ingredients of fresh marrow.

Trade supplied by Mr. James Allen, 5 Place Royale, Montreal.

Prepared at the laboratory of

Armour & Company Chicago.

## Ontario • Medical • Journal

Vol. VIII.

TORONTO, MAY, 1897.

No. 5

#### ORIGINAL ARTICLES.

No paper published or to be published elsewhere as original, will be accepted in this department.

#### FIBROID TUMORS.\*

By Dr. SHAW, Clinton, Ont.

MR. PRESIDENT AND GENTLEMEN,—The case which I wish to report to-day accidentally came to my notice while being called upon to treat a case of herpes zoster, and while making an examination discovered the tumor.

History—Miss H., aged forty-five; of a nervous temperament; thin, pale woman; has for three years been a grumbler, growing more irritable; has had some discomfort with bladder, necessitating her getting up several times during the night, becoming more aggravating recently; her bowels were very much constipated, often only one evacuation in four or five days; her sleepwas very much disturbed, not getting to sleep before three or four o'clock in the morning; indigestion, rarely relishing her meals. these symptoms were supposed to be caused by the menopause, as her women friends had told her these things accompanied the change of life, and she had never consulted a physician for twenty years except for nasal catarrh—so, of course, had not the advice of a physician to direct her. She had felt this hard lump there for the past six months, and thought it was growing, but attributed it to the state of her bowels. She had to enlarge the bands of her skirts for comfort. On December 14th had the herpes, and on the 21st, discovered the tumor. Next day I called Dr. Gunn as counsel, when a thorough examination was made. By external examination a large, rounded, hard mass, lying toward the right side, was distinctly felt and a smaller body on the left, not so inelastic. By vaginal examination, discovered the fact that the masses were connected, also attached to the uterus, also that the divisions could be felt between the large and smaller tumors, also divisions between the smaller again. The feel of the left tumor was elastic, resembling a cystic; but a clear diagnosis of the right portion could not be made as to the nature of the tumor. We informed the patient of her She asked if an operation would be necessary. We advised

<sup>\*</sup>Read at meeting of Huron Medical Association.

her of the risks of the tumor, and of the risks of the operation, and recommended an operation in order to relieve her condition and improve her future health.

#### INDICATIONS FOR OPERATION FOR FIBROIDS.

Mortality is the first thing that attracts the surgeon's eye in performing an operation. In the hands of properly qualified surgeons, I find proceeding, from the point of mortality, is as justifiable as any other major operation.

Grigg Smith, the most modern and universally recognized writer on abdominal surgery, says: "Some surgeons urge that uterine fibroids is not a fatal disease, that palliative measures will always tide the patient over periods of danger; others, that they are often fatal; in many cases medicinal treatment is futile, and often they go on growing long after the menopause,

causing danger."

The indications are the aggregate amount of evil that a tumor produces; the summing up of various symptoms must be taken into account in coming to a definite conclusion: The patient's desire for relief; if growth be rapid; the size of the tumor. In all cases where cysts develop, they grow more rapidly, and when cysts appear it is a clear indication for operation. Their occurrence is the beginning of a pathological change that spreads through the tumor. So it is wise to seize the first opportunity for removal after the diagnosis of cyst formation,—pressure on viscera, obstruction of bowels, pressure on bladder.

Dr. Price, of Philadelphia, says no operation in the whole range of surgery requires more endurance, more courage, surgical nerve and skill in its right and successful performance, than hysterectomy. He also says, "No method of operation for the removal of the hard tumors of the uterus, primary or final, has given the pleasing results as by the extra peritoneal method of

operating."

Dr. E. C. Lewis, of New Orleans, says, in a paper on "Hysterectomy for Fibroids" (when Dr. Howard Kelly, of Baltimore, was present, and concurred with the remarks of the paper), says: "Hysterectomy for fibroids is now a justifiable and recognized operation for the preservation of health, the prolongation and saving of life. The element of risk is now minimized, and has reached the present enviable position." He uses the Koeterlic clamp because he thinks he can do the operation much quicker.

Dr. Cullingworth, President of the Obstetrical Society, London, England, in discussing a paper on "Hysterectomy," March, 1896, says there is a gradual change being effected in the attitute of the profession towards operations for

fibroids of the uterus.

There could be no doubt that these operations were more frequently due to diminution in mortality consequent upon antiseptic methods. There are cases on record in which, so far from the tumors ceasing to be a source of trouble and inconvenience at the menopause, as is usually considered to be the case, dangerous complications, such as extensive cedema, malignant changes and even gangrene, have set in many years later, with consequences fatal to the patient. He himself considers surjical interference necessary. In weak patients the wire clamp operation gave best results. It has yielded the greatest number of final recoveries, and is safer than the Baer method for the inexperienced.

Dr. Penrose says: "Hysterectomy is advisable in the vast majority of cases of fibroid tumors of the uterus. (1) In all cases where there are urgent symptoms from pressure, or in which there are urgent subjective symptoms referable to the uterus. (2) In all fibrocystic, edematous and myomatous

tumors. (3) In all tumors of intraligamentous or subperitoneal growth.

(4) In all large tumors which have become decidual abdominal."

Now, in reference to the patient, the herpes zoster, no doubt, had a connection with the tumor, for not until its removal did it subside, as often pressure on the ganglia of the pelvis will cause such neuralgias as this. The size of the tumor being so noticeable and solely abdominal, the obstruction of bowels, the bladder symptoms, the uncertainty of diagnosis as to cystic portion, the patient's desire for relief from her symptoms, we deemed it advisable that an operation was necessary.

I hope this Association will pardon me for going into so much detail in regard to the history of this case—the diagnosis, the operation and treatment, as there is a difference of opinion as regards performing the operation where it was not justifiable; then in doing an old-fashioned and out-of-date operation—as I have gone into particulars and descriptions that are usually omitted in such cases, in order that you can judge for yourselves whether our diagnosis justified interference, and whether the conditions found rendered such an operation suitable, and whether the operation was not only justifiable but necessary.

#### THE OPERATION.

Dr. Gunn performed the operation, assisted by Drs. Elliot, of Detroit, Dr. Freeborn and myself, while Dr. McKay administered the anæsthetic. The usual median line incision was made, and on making an examination in the abdomen there were found very few adhesions—a few with the bladder. The portion on the left side was composed of very friable tissue, so much so that in removing it some hæmorrhage occurred in several places. After the removal of the tumor in the ordinary way the cervix of uterus was cauterized with carbolic acid.

#### TREATMENT OF PEDICLE.

It has been said that the extraperitoneal treatment of the pedicle is old-

fashioned and unsurgical.

÷

چې

Dr. Grigg Smith says: "To this I would answer that as the end of surgery is the saving of life, the best surgery is that which saves most lives. That it creates sloughing is an incident but not an objection from the surgeon's point of view, if more lives are saved thereby. The great error that has prejudiced some surgeons is in comparing the pedicle in ovariotomy and that in hysterectomy for fibroids they are far from being identical and equally amenable to ligation. The whole difficulty rests in the nature of the pedicle, its physical and physiological character. If hæmostasis were the only difficulty to be met with, every pedicle might safely be cast loose into the cavity, but the chief dangers begin when the hæmorrhage is over—softening and sloughing, with loosening of discharges into the peritoneal cavity, are what we have to dread."

The mortality, according to Vantrin, with the intraperitoneal method, is 52.2 per cent., and with the extraperitoneal 33.3 per cent. His figures have not been disputed—almost twice as great—and Grigg Smith says he has definitely come to this conclusion, that after amputation no pedicle which contains myomatous tissue should be left inside the abdominal cavity. The condition of the patient often decides which method to use.

Dr. Meredith, of Obstetrical Society, London, England, says the question of extra- or intraperitoneal treatment of pedicle must be decided for the present on the grounds of relative mortality. If the clamps still give the best results it could not be justly described as an obsolete operation. The choice,

must be made on the grounds of safety, for each one of us would prefer to have his life saved by a "barbarous proceeding" to being killed by the most advanced surgical triumph.

Treatment of pedicle, extraperitoneally.—1. This involves attention to constriction of pedicle; 2. Arrangement of parts around it; 3. Subsequent

treatment of necrosing tissues.

The method adopted in this case was the wire constrictor. We tried aluminum wire first, but it would not stand the strain of the serre-nœud, so had to resort to the steel piano wire. The pouches or loose folds of peritoneum were arranged so that none would be behind or in front. nœud rested upon and over the pubes, the shaft in the bottom of incision. The wire was tightened as tight as could be short of cutting, so that complete anamia of tissues above wire would result. The screw was not tightened much afterwards, as this would have a tendency to cause necrosis to extend downward too far. The serre-nœud was removed on the fifth day. pedicle skewers were now placed parallel, just above the wire, to prevent slipping downwards. They are so placed that the wire is well within the wound, so that the parietal layer of peritoneum will be below the downward The pedicle was now trimmed with scissors close to wound. The pedicle was packed with little squares of sublimate gauze. The wire was left for ten days, so as not to disturb the new adhesions. Drainage tube was The parietal incision was closed in the usual way, only the stitches included the peritoneum with the rest of the tissues. The lowest stitches were drawn close, but not tight around the pedicle, and dressed with iodoform and sublimate lint with the usual strapping.

#### AFTER-TREATMENT OF PEDICLE.

The drainage tube was taken out on the third day, having been drained daily from the time of operation. The dressing was changed on the fifth day, then daily from this out. The patient did well, temperature averaging 99° all through convalescence; pulse, 72 to 80, and respirations 18 to 24. The vomiting was only slight from the beginning. The stitches were left in for two and a half weeks. On the eighth day the wound was healed up with the exception of a round pedicle; not a drop of pus found in the wound. The patient could sit up in a chair at the end of the fourth week, and is still doing well.

#### OVARIAN CYST ENDING IN SUPPURATION.

By A. B STEWART, M.D., C.M., Duck Lake, N.W.T.

Patient, Betsy B., a half-breed aged 29, unmarried. Visited May 26th, 1896; found her suffering severe pain over region of left ovary; no appreciable enlargement; temperature normal, pulse 90; bowels constipated, micturition difficult and painful, also suffering from painful hæmorrhoids. Anodynes were given to relieve pain and an enema to clear out the bowels; nothing gained on examination per vaginam, except that there was pain and tenderness. June 1st, she called at my office for further treatment; she felt better but still had painful micturition. July 16th I was again called to see her. She had been brought in a distance of ten miles and was living in a tent with her mother. She stated that she had not suffered much for three weeks after I last saw her. Now I found her greatly emaciated and suffering a good deal of pain; on

examination I found a very large fluctuating swelling in the abdomen resembling pregnancy at full term, which she stated had commenced three weeks ago, and three weeks after I last saw her. Her moral status was hazy and she had had two children. As they were very poor I had her removed to an old house where she could be made more comfortable. Temperature normal, pulse 90. On examination I concluded there was no fear of pregnancy this time, but found a large hard tumor pressing down between rectum and vagina, almost occluding both, and it was with difficulty that a finger could be introduced into either, and defecation was infrequent and painful. There was no soft spot or evidence of suppuration. After ascertaining the contents of the swelling in the abdomen with a hypodermic needle, I aspirated and drew off two hundred and forty ounces of serous fluid which, under the microscope, contained no pus. This greatly relieved her, but a large hard mass could now be felt through the abdominal walls, low down and larger to left of median line. July 20th, swelling was almost as large as ever and she begged me to draw off fluid again, which I did, aspirating over one hundred ounces. July 22nd, pulse 110, temperature 100°. July 23rd, pulse 100, temperature normal and she felt easier. July 24th, abdominal swelling diminishing but increasing below and distending perineum; large hot poultices, to be frequently applied, were ordered. August 2nd, temperature normal, pulse 85. August 8th, felt fairly well but appetite poor, and sore from lying on hard bed on the floor. August 11th, called in a hurry to see her, found temperature 103°, pulse 120; pains very severe over region of tumor; she had sent for a priest, as she thought she was going to die; 1/3 grain morphia was given hypodermatically, also quinine and stimulants, as pulse was small and wiry. August 12th, temperature 104°, pulse 125, and again suffering severe pain; 10 grains antipyrin reduced the temperature and relieved pain in the head. August 13th, temperature 103%, pulse 110. August 16th, temperature 100, pulse 100. August 18th, in severe pain, temperature 100°, pulse 110. August 20th, severe pain and rectal tenesmus from pressure of tumor; temperature 100°, pulse 1 ro. August 23rd, pains severe, she looks bad; temperature 101°, pulse 120. August 24th, condition much the same, poultices kept up regularly. August 25th, fluctuation detected in vagina and opened at once, when there was a great flow of putrid and offensive pus; syringe was used with hot permanganate of potash solution and a piece of bichloride gauze inserted for drainage. August 26th, syringed with permanganate; patient much improved. August 29th, temperature up to 102°; pus still coming away, after irrigation; temperature lowered towards evening. August 30th, still doing well, able to eat a little. September 3rd, swelling almost gone. September 5th, she went home ten miles in a waggon. October 26th, saw her at her home; she looked well and strong, and was nursing her mother, who had pneumonia.

It might be mentioned that this case had very little care in the way of nursing during the summer, and it shows how some cases pull along under

the most unfavorable circumstances.

Ø :

#### British Medical Association Column.

#### MONTREAL MEETING, 1897.

Since our last issue, the list of officers for the Montreal meeting of the British Medical Association has been completed, Dr. Herman M. Biggs, of New York, having accepted the invitation of the Council to deliver the address in Public Medicine. Dr. Biggs, the scientific head of the New York City Health Department, physician to Bellevue Hospital, has done much to advance his subject. His address will be one of the features of the meeting.

By an order in council the Provincial Government has subscribed \$2,000 for the purposes of the Association. Altogether, therefore, through the public spirit of the Dominion Government, Provincial Government and Montreal City Council, \$10,000 has been granted towards the expenses of the meeting. These, with a guarantee fund which is being obtained from members of the profession in Montreal, and with private acts of hospitality on the part of the citizens, should be ample.

Sir Donald Smith, the High Commissioner, has invited the members of the Association and its guests to a reception at 1157 Dorchester Street, upon the Wednesday evening of the meeting. Other leading citizens are offering afternoon er tertainments. The Montreal Golf Club has also thrown open its links to members during the meeting, and in very many directions generous help is being offered by those unconnected with the profession.

All this activity in Montreal is, we are glad to learn, being met by a very promising condition of affairs upon the other side of the Atlantic. We learn that several steamship companies already have their best berths engaged by members, while some have already a full complement of prospective travellers. The invitations to the leading members of the profession in the United States have already been forwarded, and now the various sections are busy preparing their programmes.

We herewith print the provisional programme corrected up to date, it being understood that this is provisional and liable to further modification:

#### PROVISIONAL PROGRAMME.

Wednesday, August 18th, to Thursday, August 26th.-Meeting of the British Association for the Advancement of Science at Toronto.

Thursday, August 26th, to Monday, August 30th.—Excursion for members and guests of the British Association, from Toronto via Niagara, Kingston, the Thousand Islands, Ottawa, etc., to Montreal.

Monday, August 30th.—Meeting of the Canadian Medical Association at Montreal.

#### BRITISH MEDICAL ASSOCIATION.

Tuesday, August 31st.—12 a.m., Service in the English Cathedral; 2.30 p.m., Windsor Hall: Opening ceremonies and addresses of welcome; 3 p.m., Address by the Presidentelect, T. G. Roddick, M.D., M.P.; 4 p.m., Garden parties, excursions around the mountain, etc.; 9 p.m., Soiree at Laval University.

Wednesday, September 1st.—10 a.m., McGill University: Opening of sections; 3 p.m., Windsor Hall. Address in Medicine, by Dr. Wm. Osler; 4 p.m., Excursion down the St. Lawrence, etc.; 9 p.m., Reception by the Hon. Sir D. A. Smith, K.C.M.G.

Thursday, September 2nd.—9.30 a.m., McGill University: Sectional meetings; 1.30 p.m., Lunch on the mountain; 3.30 p.m., Windsor Hall: Address in Surgery, by Mr. T. Mitchell Banks; 4.30 p.m., Excursion across the Island, etc.; 7.45 p.m., Annual dinner of the Association, Windsor Hall.

Friday, September 3rd.—9.30 a.m., McGill University: Sectional meetings; 3 p.m., Windsor Hall: Address

in Public Medicine, by Dr. Herman M. Biggs, and concluding General Meeting; 4.15 p.m., Excursion to St. Anne's and down the Lachine Rapids; 9 p.m., Soiree at McGill University.

Saturday, September 4th.—Excursions to Ottawa, Quebec, Kingston,

Lake Memphremagog, etc.

## British Columbia.

Under control of the Medical Council of the Province of British Columbia. Dr. McGuigan, Associate Editor for British Columbia.

#### DR. DUNCAN'S APPOINTMENT.

The appointment of Dr. George H. Duncan to be Secretary of the Provincial Board of Health, vice Dr. Watt, resigned, meets with general approval. Dr. Duncan was made City Health Officer in the fall of 1892, just as the small-pox scourge was passing away, and the manner in which he discharged his duties met with the highest endorsement on all hands. His handling of the cases which occurred after the first stage of the epidemic was passed was so skilful that, when the number of cases treated by him was made known, the public was surprised that so much had been accomplished without alarming anyone. Believing that the pestilence had its origin in Chinatown, Dr. Duncan devoted a long time to the sanitation of that portion of the city with very great success. After this he directed his attention to the sanitary concerns of the city generally with such excellent results that small-pox and other infectious diseases have since given very little trouble and absolutely no public anxiety. Mayor Beaven and Mayor Teague, who had every opportunity of observing Dr. Duncan's method and the success attending his work, have privately and officially borne testimony to his efficiency. The press of the city, without exception, united in pronouncing him a capable and reliable health officer. His removal from the control of the William Head

station, for political reasons, was regretted, and it is a matter for general congratulation that the public will have the benefit of his services in a field of wider usefulness.

It is more than strange that the *Times* of this city, which until less than a year ago had nothing but warm praise for Dr. Duncan, has felt called upon to attack him personally, and to assail the Provincial Government because of this appointment. The motive and manner of the attack are alike despicable. It says:

"The Provincial Government possibly believes that it will have use for Dr. Duncan in one capacity or another. At all events Mr. Turner has shown that he disapproves of the course taken by the Dominion Government in dismissing Dr. Duncan."

It is perhaps sufficient to say that this remark is worthy of the source from which it emanated; but since the Times invites a reference to the course pursued by the Dominion Government we would suggest that it might with advantage examine into the results which have followed from To make the examinthat course. ation complete it would be necessary to send to Port Townsend and Tacoma in order to ascertain how the disinfecting at William Head worked in one recent case of a small-pox infested vessel. We do not desire to press the matter any further and shall not do so at present. As for the insinuation that the appointment of Dr. Doncan was made so that his official position might be used to political advantage by the Government, it is not worth any reply. the appointment were made expressly to show that the Dominion Government had not done Dr. Duncan justice, it would be defensible on that ground alone, seeing that his fitness for the office is known to everyone.— Victoria Daily Friday, • Colonist. March 5, 1897.

The people of British Columbia are to be congratulated on the appointment of Dr. George H. Duncan, of

Victoria, as Secretary of the Provincial Board of Health. Dr. Duncan has had great experience in sanitary affairs, having been for several years Health Officer of Victoria, and late Medical Superintendent of the William Head Quarantine Station. couple of years or so ago the doctor visited China and Japan, and had an opportunity while in those countries of seeing for himself the condition of health matters as they exist in these Oriental climes. At that time the bubonic plague was raging in Hong Kong and Canton, and in the former city the troops had to be cailed out to enforce the regulations of the Board of Health in consequence of the resistance of the Chinese population thereto. Dr. Duncan accompanied the authorities on their rounds and saw some appalling cases in the filthy quarters of that tropical city. The experiences he acquired then will be of eminent service to him now in his new position; for though we depend largely on our quarantine protection, if disease should break the first line of defence the real struggle then begins when the officials on shore grapple with a deadly Even if bubonic plague epidemic. does not imminently threaten us, still there is always a possibility of it doing so on this coast; but leaving it out of the question there still remains other forms of disease that are not to be despised, and one of them is smallpox. Dr. Duncan found during his investigations in Hong Kong that small-pox is always more or less prevalent in that city amongst the Chinese, and on his return he sounded a note of alarm which put both Dominion and Provincial authorities on the qui vive. The population of British Columbia at the present time is rapidly growing, especially in the vast interior, but health regulations • are not improving pari passu with the increase of inhabitants, and from the accounts one reads in the papers there is great need for occasional vigilance on the part of the health officers, especially those on the Provincial boundary, and an active Secretary is the great desideratum under such circumstates; and just such an officer is ideally represented in the person of Dr. Duncan. We trust that the medical practitioners everywhere in the Province will give him their cordial support in all his efforts to enforce sanitary regulations throughout its broad boundaries; and we feel assured that with his tact, experience and activity, he will if he gets fair play make British Columbia in its hygienic conditioncoual to any of the sister Provinces of the Dominion.

Dr. J. M. Lesevre, after more than two years absence in Europe, has returned to Vancouver and resumed While in practice. England doctor passed successfully the examinations for M.R.C.S., and continued his clinical studies in the great hospitals of Paris, Berlin and Vienna. He is looking well, though he has all the appearance of a student who has just graduated from his alma mater, his avoirdupois having been considerably reduced since his departure from Vancouver. We are glad to see the doctor back again and congratulate him on his success.

#### Reports of Societies.

#### HURON MEDICAL ASSOCIA-TION.

The regular meeting of Huron Medical Association was held in the House of Refuge, Clinton, on Tuesday, April 27th. There was a very large attendance. The president, Dr. Mackay, presided, and in his opening remarks thanked the members for the honor conferred upon him, and expressed his pleasure at the large attendance. He explained the benefit to be derived from such meetings.

Dr. Shaw then gave a paper on "Fibroid Tumors" (page 393). The

paper was ab'y discussed by Drs. Sloan, McKenzie, Bethune, Campbell, Burrows and Turnbull.

After this, several interesting cases, inmates of house, were presented to the members, among them being congenital dislocation of hip, in two members of one family. Some disputed the dislocation, while others held that view. All agreed that there must be something hereuitary, as all the family were more or less affected Hernia was another. Dr. Gunn oper-

ated; operation successful.

Dr. Sloan gave an interesting dison "Appendicitis." scrtation thought operation in many cases He had could be dispensed with. had several cases in his experience that subsided without operation. treated several cases with I grain of calomel every hour till 10 or 12 grains had been given. Also enemas every six hours with rectal tube three feet long; morphia for pain. He says the commencement of the trouble is a loaded colon; relieve that and the trouble subsides. The discussion was participated in by Drs. Agnew, Campbell, Burrows, Turnbull, Shaw, Taylor and Bethune, all agreeing that operation in many cases could be dispensed with.

Dr. Shaw then read an address to Dr. Graham, late of Brussels, expressing regret at the loss the Association was sustaining by his removal.

It was decided to hold all further meetings in the House of Refuge, at

Clinton.

THE MIGNONETTE AS A VERMI-FUGE.—The Journal de Medécine de Paris states that in Russia the mignonette (reseda luteola) has long been held in high popular esteem as a remedy against tapeworm, and tells of a woman who, fasting, took a very strong decoction of the flowers and then a huge dose of castor oil, and three hours afterward voided the tapeworm in the form of a ball.—New York Medical Journal.

#### Special Selections.

#### HAS THE PHYSICIAN EVER THE TO TERMINATE RIGHT LIFE?

BY CLARK BELL, ESQ., LL.D. President Medico-Legal Congress.

Perhaps no part of the proceedings of the late Medico-Legal Congress held in the Federal Court rooms in the city of New York, September, 1895, gave rise to more criticism than the comments upon this subject introtroduced by Mr. Albert Bach, of the bar of New York city, and one of the officers of that congress, in the discussion of the papers of Mr. Gustave Boehme, and of Dr. L. Forbes Winslow, on the subject of suicide, in the author, Mr. Gustave which Boehme, had asserted the right of every human being to end his life under certain conditions.

As it is in such cases better to go by the record, I quote from the language used by Mr. Bach in that discussion, from advance sheets of the bulletin of the Medico-Legal Con-

The question of the right of a human being to end his own terrestrial life has been frequently mosted. There is opened up, by the mere putting of the question, a broad field of argument-and there have been and are able advocates of both the affirmative and negative sides of the propositions involved. In behalf of the negative side, it has been asserted that God's given life is too sacred to be terminated by the willful act of man; that the duty we owe not only to our dependents but to our fellowbeings in general, is too imperative to be shirked by the so-called cowardly act of suicide; that the commandment "Thou shalt not kill"

<sup>\*</sup>Read before the Medico-Legal Society, Indiana. Read before the Medico-Legal Society, New York.

applies as well to the act of self destruction as to the wrongful slaying of another; that the welfare of humanity at large demands that the continuance of human life should in no way be interfered with by man, unless under sanction of law; and that our laws not only neither permit self-killing nor recognize any justification therefor, but specifically prohibit it, and provide a punishment for attempted suicide. Those holding the affirmative side of the question contend that under certain circumstances and conditions suicide is justifiable, and in support of their contention they paint and present to us pictures of human suffering so agonizing, so irretrievably hopeless and irremediable in the light of experience, as to make many waver in their opinion that earthly pains and woes should be forever evidenced, no matter howsoever excruciating, rather than be ended by suicide. The advocates of self-killing cite history to prove that the act in the past, and among certain people at present, has been considered the only honorable, manly and respectable way to meet defeat or disgrace, and they ridicule those who enact laws providing punishment for attempted suicide, and scoff at such laws as stupid and ineffectual. There is not sufficient time afforded me to make a comprehensive statement of my views on this subject. will merely say that I deem our statute law appertaining to attempted suicide absurd and farcical, for the reason that it will not deter anyone from attempting suicide, and, furthermore, it induces would-be-suicides to see to it that their efforts in that direction are entirely successful.

Personally I can conceive of conditions that would justify a person in ending his life, and in some instances I am convinced that such self-inflicted death would be beneficial to the community at large. There is considerable cant and hypocrisy connected with the discussion of this subject, but before a scientific body such as

this is, we should express our views fearlessly. I admit that the advocacy of advanced and progressive doctrine before weak-minded persons may do harm, but feel that I will not particularly shock any one here present by stating that I believe that there are cases in which suicide is morally justifiable, and that there are also cases in which the ending of human life : by physicians is not only morally right, but an act of humanity. I refer to cases of absolutely known incurable, fatal, and agonizing disease or condition, where death is certain and necessarily attended by excruciating pain, when it is the wish of the victim that a deadly drug should be administered to end his life and terminate his irremediable suffering. And I may add that I know physicians do so end life, although they term it "producing euthanasia." those very physicians were to use English words rather than their Greek equivalent, we would find them producing an easy, painless death, instead of euthanasia.

These sentiments were met then by Dr. Isaac N. Quinby, of New Jer-

sey, who said:

I must disagree entirely with the learned jurist in his statement regarding the right of any human being under any circumstances to take his own life—and there are no culmination of circumstances that would justify a physician in taking the life of his patient. The agony of the sufferer, or even his consent, in no wise alters the case; neither does the certain fatality of the disease change the matter. Human life is sacred, and no law, human or divine, can be found that would justify a physician terminating the life of a patient, and I must protest and dissent in behalf of my profession from the statements made by Mr. Bach.

The physician who errs in a fatal case or where agonizing pain is endured by the sufferer, must not do so to end life, and he would be amenable both to the law of God and the State if he attempted to do so. No self-respecting physician would even consider such a murderous proposition.

Judge Abram H. Daily took part in the discussion thusly: "I ask Dr. Quimby this question: Is it right to prolong the agony of a patient if the physician knows positively that death is inevitable in a short time?"

Dr. Isaac M. Quimby (with great emphasis) replied: "To the bitter end. A physician has no right to terminate the life of a patient, even when to prolong that life is to cause the most agonizing tortures."

Dr. Forbes Winslow added: "I quite agree with Dr. Quimby in the views he expresses as to such a case."

The sentiments avowed by Mr. Bach were denounced in vigorous terms by the New York Sun, editorially, and that branch of the discussion was continued in the Sun newspaper, between the editor of that journal and Mr. Bach. And on both sides of the Atlantic the views of Mr. Bach met with general disapproval from medical men.

Among many medical criticisms that have fallen under my eye, one of the most interesting, to me, was the views of Sir Benjamin Ward Richardson, giving an incident of his own practice, in No. 44 of Vol. xi. of his journal the *Asclepiad*—which will form an interesting part of the discussion here, under the heading of "Lethal Death in Painful Diseases," and from which I quote:

#### OPUSCULA PRACTICA.

"There are mites in science as well as in charity."

BENJAMIN RUSH.

Lethal Death in Painful Diseases.— The New York Medical Journal for Septembe 21, 1895, has a paragraph on what it calls "Euthanasia by Homicide," and in which it says, that at the Medico-Legal Congress lately held in New York, itwas implied, if not directly stated, that physicians often killed patients deliberately in some merciful way, when they were suffering from inevitable fatal disease or injury. One speaker found no fault with this alleged practice, but rather commended it, as well as the destruction of new-born monsters, which was also said to be resorted to by Such practices, it was physicians. stated, especially that of taking the life of monsters, had occasionally found advocates among members of the medical profession, but had never been sanctioned by any representative body of medical men; indeed, they had been utterly condemned by the great body of the profession, and physicians all over the world would resent any statement to the contrary, no matter if it were made approvingly. The writer supposed, "That there are conceivable instances under which it would be justifiable to kill a person for his own sake; but these are no more apt to involve physicians than persons of other occupations. cal men aim to prolong life; they do not destroy it because it is painful to such a degree that the sufferer thinks he would prefer death."

This paragraph brings to my mind a case which occurred to myself, in which the facts were of singular im-The late Mr. Jervis asked me to go to an hotel, not far from here, where he was attending a patient, in conjunction with the late Mr. Cæsar Hawkins. He wished me to go without him or Mr. Hawkins, but I declined until Mr. Hawkins himself sent me a short letter to the same effect, and in which he pressed me earnestly to concede. I was informed that the patient was suffering from malignant disease of the throat, and had taught himself to administer chloroform to himself with the intention of relieving pain, or, if it so happened, of destroying life. felt that if he destroyed life he would be guilty of suicide, and that not only would the feelings of the family be harrowed, but that there might be a dispute about property in administration of the estate.

patient had read my addition to Dr. Snow's work on "Chloroform and Anæsthesia," a work that was then attracting a good deal of notice, and he wished to see me, hoping that I would ratify his treatment, while the others, including both practitioners, trusted that I should have influence enough to stop him. On my visit I found a deep, wide, malignant ulcer at the back of the pharynx of the sick man, involving a pulsating vessel, which could be seen pulsating. The patient inquired of me how long he should be likely to live, and if an operation were possible. I was obliged to confirm what my predecessors had said-namely, that an operation was impossible, and that death might be imminent from the rupture of the vessel, whilst, unfortunately, it was certain under any circumstances. He, then, lying down in bed, took up an inhaler which he had primed with chloroform, and put himself to sleep, on which the inhaler fell from his hands. seemed a very happy sleep, and I watched him for half an hour or more. On his recovering consciousness, he explained that he had no other mode of relief; that he could not swallow properly; that he spoke with difficulty, but was soothed at once by the chloroform when he inhaled it, whilst any kind of medicine, administered by the mouth, produced such intense pain, that he would rather die than bear it. I explained to him all the difficulties in the proposed hypodermic injection, which was not very well known at that time, and injected him twice with morphia, but without affording the same relief as he had obtained by the chloroform. He said that he had used the chloroform for seventeen days, and that, according to his own judgment, the ulcerous surface had contracted, and was much less painful, so that he could swallow better. I went several times, and myself administered the chloroform, but, in spite of everything, he not infrequently got it for himself, and slept under it for the greater part of day and night. This went on for three weeks, with a skilled attendant. and, I am bound to say, as a matter of precise fact, that he improved I have no doubt that contraction of a the open surface occurred; that the pulsation was not so marked; that he spoke better and more cheerfully; and that he swallowed better, more freely and with less pain. I should ? have been content to go on with the treatment, being deeply interested a in seeing how prolonged sleep would act in such a case. Also, I lost my dread that death would follow the application, and I was given to feel that if I were exactly in that man's state of hopeless misery, I should like to be treated precisely in the same way. He was removed, however, from our care, taken to some health resort, was there peremptorily refused the chloroform, and in about four weeks died from pain, sleeplessness, inability to swallow food, and the consequent exhaustion, with wide extension of the malignant mischief.

The question is: "What is the right thing to do in an extreme case of this kind? I hold tenaciously to the general opinion of the profession, that it is best not to recognize what may be considered slow suicidal attempts, but I think the plan carried out by this patient was justifiable. It was so on all grounds, and it was, perhaps, consistent to attend to the wishes of a patient in such a dilemma. But what was most important was. the circumstance that the method seemed useful, and straightforwardly was useful, as a mode of cure: Menader said that all diseases were curable by sleep—a broad statement, in which, nevertheless, there may be something that is true, for good sleepers are ever, as I think, the most curable patients; and I would always rather hear that a sick person had slept, than had taken regularly the prescribed medicine during sleeping hours.

There has always been a popular impression that a physician had the right to prevent the birth of monstrosities or monsters, when they occur. Such has been the popular belief, and, so far as I know, none such are permitted to live by medical attendants. Medical men can best state what their own practice would be in such cases. If the cord was not tied, it would usually prove fatal.

Neglect to tie the cord properly would result in death. Some physicians may neglect to tie a cord when they are unwilling to kill, knowing that death would probably ensue.

This has been he'd to be manslaughter in the mother, and would be so held as to the physician who acted from intentional design. (Reg. v. Conde 10 Cox C. C. 547; Reg. v. Bubb, 4 Cox C. C. 455; Reg. v. Mabbitt, 4 Cox C. C. 239; Reg. v. Edmds. 8 C. & P. 611).

The English law, however, does not allow the destruction of life in monstrous births. (*Tay:er's Medical Jurisprudence*, 566 601, 11th Bell's American edition.)

Though a monster could not inherit under English law and tenancy by the curtesy would not vest.—Id. 598.

But able medical men have insisted that the Cæsarian operation, hysterotomy, is legally justifiable when the life of the mother is in danger.

It was by an ancient view in England, however, usually supposed to be performed only after the death of the mother, but cases have occurred where it has been successfully performed, and the life of the mother and child both saved: but the act could not be classed as criminal, even though the death of the living child had to be sacrificed to save the mother's life.

The courts have sustained the right of a physician to destroy a living unborn child, in order to save the life of the mother, as in a case of deformity of the pelvis in the mother, where normal delivery of the child was impossible. As this rests upon judgment and opinion as to the physical ability of the mother, it should be exercised with great caution, and only on full consultation; and even then, not if any doubt exists, because:

a. The Cæsarian operation in such a case might save the mother and

the child.

b. Because, in many cases, after experienced physicians have decided that natural birth was impossible, by reason of pelvic malformation, and the Cæsarian operation decided upon, natural birth has followed before the operation was performed. (Cases cited by Tayler in a French hospital, p. 507, 12th Am. edition, Tayler's Medical Jurisprudence.)

c. The operation of symphyseotomy, or enlargement of the pelvis by separating the bones by which an enlargement of the pelvis, at the brim, is made of more than an inch, is effected without serious risk, and even larger temporary expansion in

the pressure of delivery.

Also a case in Scotland in 1847 is reported in *Edinburgh Monthly Journal*, 1847, ii. p. 30, and is quoted by Tayler.

#### MEDICAL RESPONSIBILITY.

Medical responsibility in this class of cases arises, usually, at an earlier stage than at the full period where the Cæsarian operation would be possible. It is usually performed by what is called among medical men "inducing premature labor."

It is regarded as justifiable by physicians in three classes of cases:

- I. Certain cases of disease.
- 2. Deformity of pelvis preventing natural normal delivery, and
- 3. Excessive vomiting in pregnancy, which threatens the mother's life.

Casuists have denounced this as both immoral and illegal, but high medical authorities justify its morality and its legality. (Ramsbotham's Obstetrical Med., p. 328, 5th ed.)

Tayler's Medical Jurisprudence (12th ed., p. 529) fully justifies this practice, on both moral and legal grounds, because medical men claim that when it is bona fide applied and with the hope of benefiting the mother, and not with a criminal design, it can not be held to be unlawful.

And this view is maintained under English law, notwithstanding the fact that no statute law in England makes any exception in favor of medical men in such cases, nor is there any exception in the statute regarding wounding as to surgical operations.

And this even when the death of the child is actually intended and accomplished, but fully believed to be necessary.

The Roman Catholic Church forbids the sacrifice of the child, even though the life of the mother might in all probability be saved thereby.

This would doubtless control or affect the action of a surgeon of that faith, but medical authorities in England and America justify the destruction of even a seven-months child to save the mother of the child. (Vide Dr. A. F. Currier, Vol. II., Hamlin's Work, p. 460-1.)

The question raised by Mr. Bach as to the right of a physician to terminate the life of a patient suffering from an agonizing and fatal disease, on the request and even entreaty of the patient to end his agony and terminate his sufferings, presents some peculiar ethical questions.

Take the case of a man suffering from cancer of the throat, near the fatal moment, when the disease will eat into the carotid artery and the act is demanded as one of humanity and friendship to the afflicted sufferer—as substantially that presented by Mr. Bach in his remarks at the Medico-Legal Congress.

Dr. Edward P. Thwing, one of the most charming of men, and a highly esteemed physician, and also a clergyman who recently passed to his reward in China, read a paper on this subject before the Medico-Legal Society in 1888, entitled "Euthanasia in Articulo Mortis," from which I will read a few selections as indicating the conduct, motives and action of one medical man of the highest standing and purity of life. (Medico-Legal Journal, Vol. VI., p. 282):

Death is ordinarily painless. The phenomena which precede it often indicate extreme suffering, but the final juncture of dissolution measured by moments or hours is generally one of physical or mental placidity. And yet we have in medical nomenclature the word "euthanasia." It expresses a fact. Some deaths are agonizing. The spectacle is harrowing to survivors, even if assured that the convulsive movements are partly or wholly automatic or intelligent. The propriety of an anæsthetic in such cases is naturally suggested.

Now the question arises just here, Has a dying man a right to demand euthanasia thus induced? Or has his family this privilege? How far can a medical man extend relief to the dying? Is a coup de grant allowable? Clearly enough he cannot, morally or legally, abridge life by an hour.

Common law guards this point by the most sacred sanctions. It rests on the Divine precept, "Thou shall not kill." The character of the patient's sufferings, whether resulting from some terrific casuality or from hopeless disease, their intensity and probable duration are matters not relevant to the issue in a legal point of view.

The patient's prayer to be put out of misery must be disregarded. Galens, dictum, "Dolor dolentibus inutilus est," we admit. Equity, which is good sense used in the interpretation of law on the part of its administrators, will regard the intent of the physician who humanely assists the patient in or out of his sufferings; still the letter of the statute stands. We may not give the mercy stroke

Hence the cynic phrase of long ago, "Durum sed ita lex scripta est."

On the other hand, while a criminal suit might be brought against a practitioner for hastening death, a civil suit for damages might be brought for professional neglect if he does not do for his patient all that he should do, even in the article of death.

The following case presents no novel features in its medical aspects, but it is cited to elicit a discussion, here and elsewhere, of its forensic relations:

Last June a telegram called me to a distant city to a person stricken with apoplexy and hemiplegia. age of the patient, a widow of sixtysix years, the severity of the attack and her plethoric habits promised a fatal issue within a day or two. lingered, however, five days, speechless from the first and comatose. · Her vigorous constitution yielded but Automatic movements like pulling of the clothes, lifting the hand to the head and other signs of restlessness, continued until near the The head and eyes were turned "

dend. to the paralyzed side-which is unusual—the pupils were equal, the face flushed and livid, pulse dicrotic and loud rhonchial, stertorous, respiration twenty-seven, extremities cold, and the bruit humorique in the precordial region marked. Signs of suffocation appeared.

The attendant physician had left the case in my hands forty-eight hours before, believing that life would soon be extinct. The reality of suffering I could not admit, but the appearance of its actions purely reflected was painful to me. As her surviving kinsman, I took the responsibility of administering a mild anæsthetic, moistening a handkerchief at intervals from a vial containing two drachms of chloroform and drachms of sulphuric ether. handkerchief happened to be one just saturated freely with cologne by the nurse, so that the substance inhaled, as well as the method of inhalation, produced a bland, anodyne effect.

Essential oils have sometimes been used, in foreign practice, to cover the repulsive odor of ether. The hand-kerchief was not held so near the nostrils as to prevent the free admixture of atmospheric air, and the facial expression of the unconscious sufferer was carefully studied. In two or three minutes the stertor ceased. The spasmodic actions of the arms were arrested. Respiration became easy and a general quietude secured. Euthanasia was gained and apparently painful dissolution avoided.

Fifteen minutes after drawing the anæsthetic, the final breath came, without the slightest spasm of the glottis or respiratory muscles, without any other physical struggle or At the autopsy was revealed excessive sanguineous effusion, red softening and clot in the interior, ascending convolution, calcic and fibrous degeneration, thrombosis of the basilar vein, and other vascular obstructions. One of the five physicians present gave a case where he had, at the request of the parents, administered ether to a child suffocating in membranous croup, and produced euthanasia, not less to the relief of the parents than to that of the patient.

The queries therefore again return. Has the dying man a right to ask of us this or some other form of assistance? If he is speechless, may his family demand it? How far may the medical man extend this boon to the dying?

This paper created as much remark as did the view of Mr. Bach at the Medico-Legal Congress, and Mr. Leslie Stephens assailed the author of the paper and the Medico-Legal Society for allowing it to be presented, by a very strong denunciatory article entitled "Murder According to Law."

I am of those who regard it as be-

yond the right of the physician at law to intentionally destroy life in cases of this character.

And I believe that the advance of scientific knowledge has been so great in the use of anæsthetics and remedies to allay human suffering, that it is now in the power of the intelligent physician to relieve suffering and pain in all stages of disease, however agonizing, and it is the right not alone of the physician, but his bounden duty, not to terminate human life, but to extend the relief of well-known remedies to assuage pain in all stages of disease; but that this right and this duty exists even in alleviating the agonies of death itself, not as a cause of death, but of robbing it of its terrors and its agonies.

An old doctrine has recently been brought forward as to the hopeless and incurable insane and some others of the defective classes of humanity, and the power and right of society in its own interest and defence to consider the propriety of arresting life in the interest and for the welfare of the living.

The savage regards it a sacred duty to end the life of any member of the tribe who becomes incurably mad, and I recall a tragic description of the method employed among, an aboriginal tribe of American Indians, witnessed by a lady long a resident and teacher among them, where, from a high sense of public duty, all the men became the ministers of a rite that ended a life, no longer of value to its possessor, or of the slightest use in the tribe, in the chase or in war.

The doctrine of Malthus rests on a lower plane than the ethics of the aborigines, and it is difficult for us, with our training and environment, to pass judgment upon it.

If a great man is smitten with paresis, and he commences that living death, "that dying at the top," as Dean Swift died, who shall say that philanthropy, humanity or the sacreu teachings of religion demand the

extension of a life past consciousness, past even suffering, and that duty makes its prolongation a necessity higher than the humanity which kills our beast when it has suffered irrecoverable injury?

We shoot a favorite, highly prized and loved horse which has broken a leg, or met with such an accident as can not be cured, to, as we say, "end its misery"; but we do not thus reason of the man or woman, who, stricken with a suspension of all the faculties of consciousness, lives on unconscious of suffering or the value of life.

Under our civilization no power is given by the law to end even such a life; but the inherent right of society to regulate its affairs in its own best interests must be conceded to be broad enough to justify any legal enactment, passed under the forms of and not inconsistent with the organic law of any community, authorizing the terminating of human life in such This would require legislation in England, and, indeed, in all English-speaking countries where the principle of the common law was the basis of the organic law of the land.—From advance sheets of the Medico-Legal Journal.

# THE BACTERIOLOGY OF BALDNESS.

Sabouraud's discovery that there are varieties of ringworm caused by a plurality of fungi was only recently made, and before we have had time thoroughly to grasp the bearing of this important gain to our knowledge, another discovery by this indefatigable investigator is brought before the scientific world. That seborrhœa is invariably associated with a specific microbe is a fact which is not only new to us, but which was probably That this miscarcely suspected. crobe should not only be found in seborrhoea but that it should also be

found in alopecia areata adds to the surprise with which these annuancements must be received.

The facts on which they are founded are explained in some detail in

a paper by Dr. Wickham.

M. Sabouraud tells us that if we scrape from the skin the oily exudation obtained by pressure from a part affected by seborrhæa, and spread it on a coverglass, after dissolving the fat by ether and coloring for five minutes in gentian violet, and then discolorizing by Gram's solution, alcohol and aniline oil, we can detect myriads of a special microbe which is a very fine bacillus. This bacillus when young is punctiform and almost resembles a coccus, having, after coloration by Gram's method, a length of less than I  $\mu$ . The adult forms are 1  $\mu$  long by 0.5  $\mu$  in diameter. The sigmoid forms, which are in short chains, are rare in the exuda-They may reach the length of the tubercle bacillus. This microbe is the bacillus of seborrhœa, and it is found, as Dr. Wickham explains, in rounded masses in the upper third of When the hair follicle. to this bacillus of seborrhæa are added other organisms, which is often the case, we get secondary affections of the hair follicles-various forms of The same bacillus affects the sebaceous glands of the scalp, where it produces depilation or baldness. The hair of the affected follicle dies, and it is seen, when examined under the microscope, to be normal in its oldest part and atrophied in its The scales and crusts youngest. that are formed on a seborrhœal head are due to the superposition of other microbes, but here they do not as a rule cause acne.

The mechanism by which the seborrhæa bacillus produces baldness is not understood. Anatomically it leads to progressive hypertrophy of the sebaceous glands and an exudation of leucocytes around the papilla of the hair. After this condition is established the hair falls, and each

new hair that takes the place of one that is lost is weaker and smaller than its predecessor.

Inoculations in animals with this microbe present great difficulties. That is why Sabouraud states in his paper, in the Annales de l'Institut Pasteur, "I have been able to state that the micro-bacillus of seborrhea, unique in kind and innumerable in amount in the lesions, is the constant microbic feature of this affection, without nevertheless being able to prove that it is its cause, since I have not been able to reproduce with it at will the type of the disease in which it is met."

From seborrhœa to alopecia areata there is, clinically, a wide gulf, which is, however, apparently bridged by Sabouraud's investigations. The essential difference between the hair affected with ringworm and the hair affected by the disease which causes alopecia areata is this: In ringworm the hair papillæ manufacture the hair in the ordinary fashion, but as soon as it is made the ringworm fungus destroys it, while in alopecia areata the fall of the hair is caused by a suspension of the formative power of the hair papilla. A similar state of things is the cause of the loss of hair in seborrhœal baldness. The atrophied hairs of alopecia areata differ very slightly to the naked eye from those which are killed by seborrhæa. The process is essentially identical, there being a difference only "in time and in place and in degree." seborrhæa the depilation is chronic, incomplete and diffuse, and its seat of predilection is the vertex. alopecia areata the baldness is complete, localized, and may occur at any part. A patch of alopecia areata is an acute local affection of seborrhæa. This is proved by the fact that if a section is made through the skin affected by alopecia areata in an early stage, the hair follicles, without exception, are found to be infected by the micro-bacillus of seborrhæa. whilst around the affected surfaces

the scalp is healthy and the follicles are not affected. Sabouraud has found this condition present in all the cases he has examined, sections of no fewer than thirty-two portions of skin having been investigated, and a whole year given up to that special Up to the present time, he tells us in a footnote, he has obtained in the sheep, the guinea-pig, and the rabbit, characteristic patches of alopecia areata by using cultures of its microbe. For him, therefore, seborrhœa and alopecia areata are "essentially identical." The patch of alopecia areata is only an attack of acute circinated seborrhæa, and inversely the bald only become bald by a diffused process of chronic alopecia areata. "I understand well," he remarks, "how much this opinion will appear anarchic and monstrous to dermatologists, and I believe will be received by them with incredulity, but so did the statement that a boil and osteomyelitis are caused by the same organism meet with incredulity. The statement of every new fact is thus met."

It has not been our object, in giving this brief summary of Sabouraud's researches, to enter at all into the question of previous investigations regarding the nature of seborrhæa and alopecia areata, but it is interesting to observe that Unna had, as Sabouraud himself states, seen in seborrhæa of the scalp the micro-bacillus which he has described. He had also seen it in comedones and described it: therefore it appears as the balllus of acne, an affection which is due, according to Sabouraud, to another micro-organism which is associated with it, the acne being in fact an epiphenomenon. Fourteen years ago Dr. Thin stated in our pages\* that in the roots of hairs extracted from the margins of patches of alopecia areata and between the root sheaths and the hair shafts he had found bodies coinciding in appearance with bacteria, and he believed that alopecia areata was caused by the development in the hairs of a minute organism or bacterium; carrying this belief into practice, he showed that sulphur ointment thoroughly rubbed into the margins of the patches in many cascarrested the disease. The same observer had described what he believed to be an organism that caused alopecia areata. He describes this organism in the following words:

"The difficulty of distinguishing . . granules from micrococci or from the spore forms of rod bacteria is so great that it was only when the characteristic appearances of elongating spheroids, or small rod-shaped bodies containing spheroidal elements arranged linearly, or rod bacteria were observed, that the evidence of the presence of organisms was deemed conclusive. . . . The result of the examination of a large number of hairs prepared by these methods has been to satisfy me that minute objects can be detected in them similar in size and form to those which I have recognized as organisms on the borders of freshly-extracted hairs, and preparations were obtained in which these objects were found in positions, and so arranged as to show that they were distinct from the rows and aggregations of minute granules which are found in healthy hairs. The objects referred to were seen either as round or as elongated rounded bodies."

The objects described by Dr. Thin as organisms do not seem to have been situated exactly in the same position as the micro-bacillus so carefully studied by Sabouraud. He considered that the bacterium described by him as "decalvans," penetrated downwards between the internal root sheath and the shaft towards the root of the hair. It then penetrated the hair substance, and as it

<sup>\*</sup> British Medical Journal, 1882, ii., pp. 783 and 828.

<sup>+ &</sup>quot;On Bacterium Decalvans: an Organism associated with the Destruction of the Hair in Alopecia Areata," by George Thin, M.D. Proceedings of the Royal Society, 1881, p. 217.

multiplied it ascended upwards in the substance of the hair. Dr. Thin does not state that he had made any sections of the scalp, and did not succeed in staining the organisms, which renders an accurate comparison with such complete researches as Sabouraud's very difficult.—British Medical Journal.

# CHLOROFORM AND THE HEART.

In an address delivered before the Society Anæsthetists on February 18th, which was published in the British Medical Journal of April 17th, Mr. Leonard Hill brought forward additional evidence of the incorrectness of the doctrine, promulgated by the Hyderabad Chloroform Commission, that chloroform has no direct action on the heart. This new evidence is the outcome of his researches into the influence of the force of gravity on the circulation of the blood, which were communicated to the Royal Society in November, 1894, and published in detail in the Journal of Physiology in the following year. When an animal is turned from the horizontal to the feet-down position, the cannula in the artery being ingeniously placed in the axis of rotation there is a fall of blood pressure in the carotid and a fall of intracranial pressure. The fall of blood pressure is not great, and in a normal animal under morphine it soon rises to but a little short of the pressure recorded in the horizontal position. The mechanism of this recovery or compensation has been carefully investigated by Mr. Leonard Hill, and he has shown that it depends upon the integrity of the vasomotor and respiratory systems, together with the efficiency of the heart. the feet-down position the blood accumulates in the vessels of the abdominal viscera, and it is "lifted" on to the heart by an increase of tonic constriction of the splanchnic vessels, aided by an increase of abdominal pressure brought about by contraction of the muscles of the abdominal wall. Previous section of the splanchnic nerves, or division of the dorsal spinal cord, by removing the tone of the splanchnic vessels, leads to a much greater fall, and does away with the power of compensation, although the animal endeavors to drive on the blood by powerful contractions of the expiratory abdominal muscles. When these are also divided the blood pressure falls still lower. If the chest is opened the heart is seen to be bloodless and empty, but can be immediately filled by pressure on the abdomen. creased activity on the vasomotor centre is the main factor in bringing about the recovery of pressure.

It is interesting to note that in an "upright" animal, such as the monkey, the compensating mechanism is very efficient and prompt, and, in fact, there is frequently over-compensation, so that the carotid blood pressure is higher in the upright than in the horizontal position. The same is the case in man, and this has been clearly shown by Dr. George Oliver with his ingenious instrument, the arteriometer. This instrument gives an indication of the pressure in an artery by measurement of its diameter, and shows that the diameter of the radial artery of a healthy man is greater in the sitting than in the recumbent position. In the upright position the heart beats faster, for it has more work to do in sending the same quantity of blood through the brain and through the abdominal viscera back to the heart again. The increased work of the heart is the third factor in bringing about compensation on change of position. As long as the heart is able to do this very small increased amount of work the pressure recovers; but if it is not able to do it, only an incomplete and poorly-sustained compensation is brought about.

Now, Mr. Leonard Hill finds that chloroform is a most powerful agent in doing away with the power of compensation. With moderate anæsthetization the fall of blood pressure on turning the animal into the feetdown position is very considerable, and that the blood largely accumulates in the splanchnic vessels is shown by the considerable recovery of pressure, though short of normal compensation, brought about by compression of the abdomen. This compression drives blood on to the heart, and the heart forces some of it on into the arterial system. Very different is the result when the anæsthetic is pushed; a very great fall of pressure is produced, and compression\* of the abdomen, or even turning the animal feet up, leads to no adequate rise of pressure. The feet-up position does not restore the pressure to as high a level as that which was maintained in the feet-down position before the chloroform was pushed. is no use squeezing blood on to the heart, for it is incapable of dealing A heart under the influence of chloroform is not able to do the small additional work required to maintain anything like the same pressure when the animal is turned from the horizontal to the vertical position.

The experiments show the essential difference between a low pressure produced by vasomotor paralysis and one produced by chloroform, and leave no doubt whatever that the dangerous fall produced by the drug is due to direct action on the heart. So that from an entirely different standpoint the work of MacWilliam, Ringer and others, and the results obtained by the elaborate cross-circulation method of Gaskell and Shore are completely confirmed. Mr. Leonard Hill points out that the tracings of the Hyderabad Commission also show that failure of the circulation is really the cause of death. For the respiration stops, not because the centre is paralyzed but because the blood pressure has fallen to a certain amount, and it recommences when this is by any means raised to that amount again, although the centre is thereby supplied with as much chloroform as before. In fact the tracings of the Commission, as Dr. Gaskell and Dr. Shore have pointed out, are, so far as they go, as good as any others; they are infallible records made by the animals themselves, and when read by competent physiologists tell the same tale as all others do.

Mr. Leonard Hill has not omitted to point out the practical bearing of his experiments on the treatment of that commonest cause of death from chloroform — syncope in an early In one year, out of forty-one deaths from chloroform syncope, thirty-nine occurred in the primary stage before the patient had been touched by the knife. The sudden application of concentrated chloroform vapor causes struggling and holding of the breath, the glottis is closed, and intrathoracic pressure is raised; the lungs are thereby compressed and largely emptied of blood; this leads to engorgement of the right heart and congestion of the venous system, until at last two or three very deep respirations are taken and there is a sudden rush to the left heart of a mass of blood surcharged with chloroform. The heart, already dilated, is then paralyzed. Holding strong chloroform vapor to the nostrils of a struggling patient is to court disaster.

When syncope has occurred the chief thing to do is to relieve the heart of blood and not to drive blood to it, as is so often done by inversion or flagellation. Artificial respiration is to be applied in the horizontal position by forcibly compressing the chest rhythmically, with the object of bringing pressure to bear on the heart. If this is not immediately successful the same manœuvre must be carried out in the vertical feet-down position, and under no circum-

stances must the abdomen be compressed or the patient inverted. only a little blood can be forced through the heart and the pressure on the right side be sufficiently relieved spontaneous contraction will soon occur, and as the blood pressure rises respiration will begin again. Mr. Leonard Hill's experiments afford additional proof of the difference in action of ether and chloroform. With ether the fall of pressure is much more gradual, and when the animal is placed in the feet-down position the drop of pressure is comparatively small; but even when the other is pushed and a low pressure produced it can be at once raised by compression of the abdomen or by the resumption of the horizontal position. The heart is comparatively little affected, and as the blood is brought to it, it can pass it on, but the chloroformed heart cannot. As to the physiological action of chloroform and to the comparative safety of ether, recent experiments on animals are, we are glad to see, in complete accord with clinical experience.— British Medical Journal.

#### FEMALE INEBRIETY.

In these days of sceptical criticism and unbiased investigation, not a few of our most cherished traditional beliefs have been unable to stand the tests of truth and fact. To those exploded traditions must, we fear, now be added the faith in the superiority of Continental over British people as regards sobriety, at least if we are to accept statements made by high medical authorities at a meeting of the Society of Public Medicine in The increase of inebriety has of recent years been the despair of the thinking members of the profession as well as of the judicial, philanthropic and governing classes in the principal European countries. this moment drastic special legisla-

tion for the involuntary therapeutic detention and care of habitual drunkards is occupying the attention of the Austrian and other governments on the continent of Europe. discussion to which we refer arose on the report of a scientific commission, with Dr. Duclaux as president, which had set forth that, beyond a certain dose, alcohol of whatever origin, and whether in wine, beer, cider or spirits, is a poison of which the effects are deadly on the physical and moral health of the population. Subsidiarily, drinking caused the growing expenses of hospitals and asylums for . the insane. The commission pointed out that the injurious effects produced by alcohol were heightened by the imperfect rectification of alcohol and by the addition of toxic essences; while they strongly recommended the reduction of the number of places for the sale of liquor, and the enlightenment of the people on the perils involved in the abuse of alcohol, and in the special toxicity of some beverages consumed, by courses of instruction to all from the period of school onwards.

One of the most remarkable features of the discussion was Dr. F. de Grandmaison's statements as to the extent of female inebricty, of which few except those who have given special attention to the subject could have any suspicion. He characterized as an illusion the tradition that ethylism was confined to the stronger sex, which he at one time believed, till painful experience had disillusioned him. Of the first 500 women who had presented themselves to him for treatment at the externe department of the Laënnec Hospital, 156 showed undoubted signs of chronic alcoholism (31 per cent.), while of the men 70 per cent. were similarly affected. These patients did not all confess to alcoholism, but the symptoms were unmistakable tremors of the hands or of the tongue, muscular cramps, morning phlegm,

business dreams and nightmare, with dyspeptic troubles. Of the objective symptoms the hand trembling was the oftener observed. Of the subjective, the general identity of the professional dreams was most strik-The dreams of non-alcoholized nervous women were differentiated from those of the alcoholized, by the former subjects seeing themselves pursued by animals—generally small animals, like cats or rats—and by the latter dreaming of falling down precipices, drowning in water, or throwing themselves from heights. The muscular cramps and the paresis of the limbs, which were less frequently seen, were indicative of a peripheral neuritis, a late as well as very gradual manifestation of alcoholic poisoning. Fifty-one per cent. of these women were between twenty and forty years of age, the active period of existence. though there were five cases below twenty (three at eighteen and two at nineteen), or 3 per cent. sixty, 7 per cent. were met with. the 118 female cooks attended, sixty were inebriates (in round numbers 50 per cent.), thus not belying their reputation. Of the twenty-seven laundresses, nine were alcoholics or one-third. Of the seventy charwomen, thirty-four were drundards (48 per cent.). Of nine itinerant dealers (costermongers), all were chronic alcoholists; and among seventy-two seamstresses, six (or 8 per cent.) were excessive drinkers. Of the 156 treated, only four had phthisis; twentytwo were either hysterical or neuropathics, confirming the opinion that female hysteria is often of alcoholic origin. Of six suffering from arteriosclerosis, in two (cooks) the symptoms seemed to have arisen from alcohol; three had gastric ulcer, apparently due to spirits. In nine of the 150, alcohol had appeared to predispose to influenza.

Dr. Bourneville stated that of 1,000 children at Bicêtre (1880-1895), in 471 only the father had been a drunk-

ard, in eighty-four only the mother; but in sixty-five both parents were intemperate. Alcoholism was not known to have been present in the parents of 200 children, while there was no family history in 171 cases. In fifty-seven instances conception had taken place during the intoxication of the father, and in ewenty-four other cases there was a strong probability, but no certainty, of this having occurred.

M. Yvon, who maintains that even the most highly rectified and unsophisticated alcohol is always hurtful, -the more hurtful the greater the quantity taken—has calculated the daily quantity of absolute alcohol consumed in the form of beverages by a drinker whose consumption "was not exaggerated." The daily allowance comprised one bottle of wine (half a bottle at each of the two meals) containing 10 per cent. of alcohol; one bottle of beer between meals (ditto); and one petit verre of cognac (at 50 per cent.). The wine contained 66 c.cm. of alcohol, the beer 40 c.cm., and the cognac 12 c.cm., making a total of 118 c.cm. This quantity of alcohol represented 237 c.cm. of brandy, which, with an alcoholic strength of 50 (one-half), would be equivalent to about a quarter of a litre.

The information thus elicited points to a grave state of matters in France, but these efforts of the medical profession to arrive at truth and enlighten public opinion are a hopeful augury of success in what Dr. Laborde calls "the struggle against the true enemy." Already it is understood that the Supreme Council on Education for France will approve the proposal that the dangers of alcoholism should form part of the teaching in schools of all grades. The teaching is to be given by means of dictation, composition exercises, and arithmetical problems on the material losses caused by intemperance.—British Medical Journal.

Ê

### ON PROGRESS IN CATHOG-RAPHY.

Nikola Tesla, in the Optician, says: In my opinion, no experimenter need be deterred from carrying on an investigation of the Rontgen rays for fear of poisonous or generally deleterious action, for it seems reasonable to conclude that it would take centuries to accumulate enough of such matter to interfere seriously with the processes of life. But I look confidently to the demonstration of actions of a purely qualitative nature. For instance, despite of the danger of such an assertion (by encouragement which might be given to quacks), I would say that I expect with confidence the demonstration of a germicidal action. addition to the physiological effects, to which I have early drawn attention, I have more recently observed with powerful tubes that a sensation of pain is produced in the forehead above the eyes just as soon as the current is turned on. sensation is very similar to that one frequently experiences when stepping from a dark room into the glare of bright sunlight, or when walking for some time over fields of fresh-fallen snow.

As to the hurtful actions on the skin, which have been variously reported, I note that they are misinterpreted. These effects have been known to me for some time, but I have been unable, on account of pressing matters, to write on the subject. They are not due to Ræntgen rays, but merely to ozone generated in contact with the skin. Nitrous acid may also be responsible to a small extent. Ozone, when abundantly produced, attacks the skin and many organic substances most energetically, the action being no doubt heightened by the heat and moisture of the skin. After exposing the hand, for instance, for some time, the skin loses its elasticity, which causes a tension and pain, and subsequently an inflammation and blistering. Owing to this, I have always taken the precaution, when getting impressions with the rays, to guard the person by a screen made of aluminum wire which is connected with the ground, preferably through a condenser. The radical means, however, of preventing such actions is to make impossible the access of the air to the skin while exposing, as, for instance, by immersing in oil.

The action of the ozone on some substances, when placed near the bulb in such a way that the gas is generated on their surfaces, is so powerful that the substances are practically de royed in a few minutes. When a will heavily insulated with rubber is connected to the terminai of a high-frequency coil, sometimes an exposure of barely a minute is sufficient to completely wreck the rubber insulation. There are certain commercial insulating pounds which are even quickly destroyed, but which I will not enumerate, because of a possible injury to the manufacturers. Guttapercha, beeswax and paraffin stand the attack very well, and wires insulated thereby should be used with high-frequency coils.

This powerful action of the ozone was observed by me first about two years ago, when performing an experiment which was shown to many persons in my laboratory. The experiment consisted of charging a person standing on an insulated stand, with a potential approximating one and one-half million volts, which was alternated several hundred thousand Under such conditimes a second. tions luminous streams break out on all parts of the body, especially abundantly on the feet, hands, hair, nose and ears. I subjected myself a number of times to the experiment. then noted on myself and others after effects resembling those attributed to the Roentgen rays.

"TIC Douloureux," FACIAL NEURALGIA, AND MIGRAINE.—Gilles de la Tourette (Sem. Med.), describes some typical cases. (1) Tic douloureux and neuralgia. From a therapeutic point of view it is most important to distinguish two classes of facial neuralgia: the first transitory and usually due to cold and peripheral irritation, the second refractory and perhaps incurable. First form: The pain during attacks is less intense, but is seldom entirely absent between them. onset is sudden, then there is an acme and a decline. Second: Tic douloureux is completely paroxysmal, pain being entirely absent in intervals; its maximum intensity is reached quickly. and it ceases as suddenly as it came, the whole attack being of short dura-There may be ten to one hundred attacks in the day, which are often brought on by physiological acts, such as blowing the nose, laughing, mastication, etc., or come on spontaneously. The patients compress the painful spot, and the face is contorted. Secondary vasomotor symptoms are injection of the eye, ædema of eyelids, discharge from one nostril, etc. If the lingual nerve is affected the mouth fills with a copious secretion. Herpes along the nerve is Most often the neuralgia lasts some time (weeks or months), and then vanishes completely for a However, as age advances these intervals tend to become shorter and the painful periods longer until the disease is permanent. A hysterical form can be distinguished from the true by the irregular occurrence of the attacks, perhaps one a day and then no more for some time, by the actual duration being longer, by the usual presence of an aura, and by terminating frequently with hysterical convulsions which latter are never provoked by true tic, though hysteria and tic may coexist. Hysterical neuralgia is curable by suggestive treatment. Treatment: The first form of neuralgia is always benefited by analgesics (antipyrin, phenacetin, hydro-

bromate or valerianate of quinine): the second, or true tic, is quite uninfluenced by them. The only drug which can be relied on in the latter is opium in large doses. The author gives it in pills containing 2 centigrammes of the thebaic extract of the French pharmacopœia, made freshly and not too hard. Three a day are given at first, and the effect being carefully watched one pill is added every other day until the desired effect is produced. Trousseau gave in one case 14 and 15 g. a day. This dose is continued for a few days, and then diminished by one pill every other day. Prognosis: The attacks cured for a time almost always recur, and intolerance of opium is usually more marked during a second than in the first course. Still it is the best drug unless syphilis is present, when antisyphilitic treatment is indicated. (2) Migraine differs radically from trigeminal neuralgia; the two may coexist in the same person and be The treatment quite distinguishable. of severe cases, accompanied aphasia, etc., used by the author succeeds where antipyrin and even opium fail. Bromides are given as follows: Starting with 2 g. a day for a week, the daily dose is raised by 1 g. every week, and after a time reduced progressively by the same amount, when it is again increased. Up to 7 g. a day may be tolerated. By this means migraine of years standing may be completely cured, but the treatment must be absolutely continuous, and may extend over more than a year. Thus it is not suitable for slight cases, owing to the inconveniences attendant upon a long course of bromides, and is useless during the attack. aid to treatment alcohol is forbidden. The treatment is the same as for epilepsy, and the author considers migraine to be a neurosis.

AIROL, DERMATOL, AND IODO-FORM.—Haegler (reprint from Beitrage zur klinischen Chirurgie) reports the results of a comparative chemical, physiological, bacteriological, and clinical

study of these antiseptic powders. The replacement of antisepsis by asepsis has lessened the field of usefulness of iodoform, the most particular indication for which is found in the case of tuberculous abscesses. Dermatol, a compound of bismuth with gallic acid, is more valuable for its astringent than for its antiseptic qualities. Ludy conceived the idea of forming a compound of dermatol with iodine, and thus airol was produced as a tasteless and odorless powder, unaffected by light, and containing 44.5 per cent. B2 C3 and 24.8 per cent. of iodine; its.color is greygreen, but moist air, or the discharge from a wound, rapidly converts it into a red substance, with liberation of iodine. It is insoluble in ordinary reagents, but readily dissolves in strong caustic soda or weak mineral acids. Haegler's first experiments related to the toxic effects of these antiseptics, weighed quantities of which were injected under the skin or into the peritoneal cavity of animals. The lethal subcutaneous dose of dermatol was 5 to 6 g. per kilog. of body weight, of airol 3 to 5 g., of iodoform 1 g.; intraperitoneally the respective doses were 1.2 to 2 g., 1.2 to 2 g., and 1 g. Airol and dermatol both killed by chronic bismuth poisoning; nevertheless, out of over two thousand patients treated with airol by the author, not one showed a single sign of bismuth intoxication. The three drugs were next administered to animals in food, and here again it was found that iodoform was by far the most toxic, although the amount taken was the smallest owing to the subjects being repelled by the smell. With regard to dermatol and airol, the latter was the less poisonous, and it was noticed that both were better borne by carnivora than herbivora. In fatal cases of dermatol poisoning perforation of the stomach was frequently observed; this was not seen in animals killed by the administration of airol. Haegler finds that the delay in the growth of organisms produced

by airol is slightly greater than that resulting from iodoform, and infinitely more than the effect of dermatol. is found that the influence of antiseptic powders is greater the earlier their use is commenced; in acute phlegmonous processes, however, they do but little good, while themore chronic the inflammation the better the results obtained, whence their special indication in tuberculosis. The two great advantages in this respect which airol has over iodoform are, first, the fact that a small quantity of its iodine is liberated immediately contact with the comes in tissues, and, secondly, that the presence of bismuth exercises a powerful desiccating influence upon the secretion, thereby greatly aiding antisepsis. With regard to the preparation to be used, both iodoform and airol are disintegrated by attempted sterilization, but the powder is a perfectly safe form if dust is carefully excluded. The author also uses airol gauze (20 per cent.) as a dry dressing, and describes its effect in producing a small, hard scab in one to two days as marvellous; its value is particularly striking in superficial lesions, such as ulcers and burns. In tuberculous abscesses the form employed is a 10 per cent. emulsion in equal parts of glycerine and water. A final point in favor of airol is that it is extremely bulky, being four times as light as iodoform, and twice as light as dermatol.

A SIMPLE METHOD OF DISTINGUISHING DIABETIC FROM NON-DIABETIC BLOOD.—R. T. Williamson, M.D., London, medical registrar, Manchester Royal Infirmary (Medical Press), describes a simple method of distinguishing diabetic from non-diabetic blood. He has found that diabetic blood is much more powerful than non-diabetic blood in removing the blue color from a solution of methyl blue. The reaction is so sensitive that the difference can be

detected by the examination of a drop of blood obtained by pricking the finger. When certain proportions of blood and a warm alkaline solution of methyl blue are mixed together, the blue color is removed in the case of diabetic blood, but remains when non-diabetic blood is used. lowing is the exact method employed: In a narrow test-tube are placed forty cubic millimetres of water (the capillary tube of a Gowers hæmoglobinometer, which is marked for twenty centimetres, may be used for measuring thefluid), twenty cubic millimetres of blood are added, and then one cubic centimetre of a 1 in 6,000 watery solution of methyl blue and afterward forty cubic millimetres of liquor potassæ. The tube is then placed in a capsule or vessel containing water which is kept boiling. At the end of four minutes the blue color disappears and the fluid becomes yellow if diabetic blood has been used; but in the place of non-diabetic blood the blue color remains. In over thirty examinations of diabetic blood (from five cases of diabetes mellitus), the methylblue solution was always decolorized; while normal blood, and the blood from one hundred patients suffering from the most varied diseases never decolorized methyl blue when mixed in the above proportions. Hence, by this simple method, a drop of blood from a well-marked case of diabetes mellitus may be readily distinguished from non-diabetic blood.

THE ARMY MEDICAL EXAMINATION.—Mr. Brodrick's reply to Sir Walter Foster confirms the rumor that unsuccessful candidates at the army medical examination, hitherto limited to two trials, are now to be allowed three. We must regard this—whether acquiesced in by the medical authorities or not—as a virtual lowering of the examination; even although the present minimum qualifying number of marks, which is certainly not too high, be maintained. For while in a genuine competition a

really good man may, through accident, once fail, he is not likely to repeat the failure on a second trial; but this examination having lost all semblance of competition, and become merely qualifying, two failures should clearly stamp a candidate as at least undesirable for the service. But the relaxation of the rule was probably forced on the department by military authorities, seemingly deaf, as they certainly are dumb, to suggested army medical reforms. The object of the change on the eve of an examination is all too obvious; by admitting past double failures a better show of candidates versus vacancies will be made, and so prevent a so-called competition from appearing a complete fiasco. bably the next step will be to reduce the minimum qualifying standard anything to stave of such concessions as good candidates will alone accept. The army was never more in want of "good doctors," but how are they to be got, if, by the obstinate refusal of reasonable reforms, "good candidates" are deterred from coming forward?—British Medical Journal.

COLORED SPECTACLES.—Pergens (Klin. Monatsbl. f. Augen.) finds that smoked or neutral glasses allow red rays to pass through more easily than other rays, and for that reason they are not to be recommended as protecting glasses, the red rays causing most irritation of the retina. the same reason, ordinary blue glasses are also faulty; whereas a combination of a dark blue-green glass with a Number 6 blue glass, excludes red. and is to be recommended. measuring smoked and blue glasses he takes as unity the weakest glass which at one metre does not transmit the light of a Hefner amylacetate candle. Contrasting glass and rockcrystal, he remarks that glass absorbs much more of the ultra-violet rays and is therfore to be preferred for cataract glasses.

THE UNITED STATES PHARMA-COPŒIA.-Dr. Eli H. Long, of Buffalo, read a paper before the Medical Society of the State of New York, in which he recalled the fact that in 1818 the Medical Society of the State of New York, at the suggestion of Dr. Lyman Spaulding, of New York, had issued a call to other State societies, looking toward the adoption of a national pharmacopæia. Although the pharmacopæia originated with the medical profession, to-day pharmacal institutions and societies predominated in the work of its revision. For instance, in the Pharmacopæial Convention of 1840 there were twenty physicians; in 1870 there were sixty delegates, representing eight colleges of pharmacy; in 1890 there were one hundred and ninety delegates, eightyfive of whom were medical and one hundred and five pharmacal. It would seem right and proper that the representation of the two professions should be equal. Recently the question had been raised as to the expediency of indicating doses in the pharmacopæia and of introducing pharmacal preparations of known value and purity, irrespective of any proprietary rights connected there-In the author's opinion it with. would be better to omit doses from the body of the work in any case. If their introduction was demanded, they should be placed in a list where they would not be recognized as setting a standard. Regarding the other question, it should be said that foreign pharmacopæias admitted proprietary remedies, and inadvertently salol had been allowed to creep into the present edition of our pharmacopæia. At the present time our knowledge of new drugs had to be obtained from the circulars of the manufacturing chemists and pharmacists. These preparations should, he thought, be treated of officially in the pharmacopæia, and in this respect our pharmacopæia did not keep pace with practical medicine. He suggested that a section should be devoted to furnishing

reliable information regarding new drugs that had been tried. This could be supplemented by annually issuing an appendix. He suggested also the appointment of a committee on pharmacopæia, so that these and other matters of moment might receive due consideration before the society was called upon to send delegates to the new pharmacopæial convention.

TREATMENT OF ACNE ROSACEA -Ohmann-Dumesnil (Tri-State Med. *Journ.*) says that treatment directed to the removal of any underlying constitutional factor and careful regulation of the diet are generally essential. Among local remedies are the reducing agents, or such as have a tendency to contract the capillaries, and thus reduce the supply of blood to the Sulphur and its various combinations are among the most valu-The best form in which this can be used, in the author's opinion, is the following lotion: B. Calcis vivæ, 3 ss; sulphuris sublimate, 3 j; aquæ, 3 x; M. Coque ad 3 vj, divide et filtra. The boiling must be carefully done over a water bath in a graduated vessel. The filtration must also be carefully looked after, and the filtrate should be perfectly clear. it is not clear, the boiling has not been thorough, or the process of filtration has been imperfect. The color should be ruby red. This should be applied thin at night, and be followed in the morning by an ointment. preferred, an ointment may be applied both night and morning. The ointments may contain any of the following reducing agents in varying proportions: Sulphur, ichthyol, resorcin, or salicylic acid, either alone or in combination. The following formulæ are given as types: R. Sulphuris precipit., 3 ss to 3 j; ung. aquæ rosæ 3 j, M. B. Sulphuris precipit., 3 ss resorcin, gr. xv; ung. aquæ rosæ, \( \) j, B. Ichthyol, 3j; lanolini puriss.; ung. aquæ rosæ, āā 3 ss, M. R. Acidi salicylici, Dj; ichthyol, 3ss; ung. aquæ rosæ, 3j, M. The amount of active agent employed must be governed entirely by the susceptibility of the skin to its irritating influence, for every one is an irritant. On this account the factitious redness produced by the remedy must not be confounded with the color due to the In more advanced cases disease. electrolysis, linear and quadrilled scarifications, by means of Vidal's scarifier or Unna's microbrenner, an instrument constructed on the plan of the Paquelin thermocautery, whose point, however, is practically a needle, may be useful. In the most advanced stage or rhinophyma the hypertrophied mass can be dealt with only by the knife.

THYREOANTITOXIN.—Grünfeld (Wien. med. Blütter) has investigated the action of thyreoantitoxin in three cases of exophthalmic goitre, four of obesity (one complicated with eczema and one with psoriasis), two of bronchocele, and one of simple psoriasis. In seven of the cases the drug induced a marked diminution of the body weight, usually in a few days, and after the administration of quite small doses; the subsequent decrease in weight was not proportional to the increased dosage. In one of the cases of exophthalmic goitre, however, the body weight rapidly increased, while in another it remained practically stationary; it increased also in one of the bronchocele patients, who, however, suffered from bulimia. The author reserves his judgment as to the value of thyreoantitoxin in exophthalmic goitre. In one case there was rapid improvement at first, followed by a severe relapse; the patient then left off the drug, the causal relation of which to the symptomatic variations consequently remains undetermined. other two cases improved markedly under the drug, but in both of them there was already slight amelioration when the treatment commenced. The action of the thyreoantitoxin on the enlarged gland was in all cases the same, namely, a distinct softening of the lobes without any marked diminution in size. Its influence on the skin in eczema and psoriasis remains doubtful, as in the author's cases, in order to bring about a rapid improvement, the ordinary standard remedies were used at the same time; in two of the exophthalmic cases, however, it produced a marked inhibition of the sweat secretion, in one of them also considerable decrease in the pigmentation. With the exception of the relapse in one of the exophthalmic cases no unpleasant after-effects were noticed, though doses of 2 grains per day were in some instances administered. Grünfeld considers that his results show that thyreoantitoxin has considerable therapeutic importance, and that Baumann's view that iodothyrin is the only thyroid preparation of medicinal efficacy is thereby disproved.

Massage and Movements in TREATMENT OF FRACTURES. — Davis (Annals of Surgery) discusses these adjuncts to treatment in some varieties of fractures, and summarizes as follows: (1) Massage and passive movements are not used to their proper extent in the treatment of fractures. (2) Immobility of the fractured ends favors good union with little deformity. (3) There are some cases in which, owing either to peculiarities of the fracture or to impaired constitution of the individual, the tendency to callus formation is increased. Motion in these tends to form exuberant callus and causes deformity. (4) There are others in which bony union is unduly delayed; disturbance in these hinders union. (5) It is wise to wait till fractured parts are glued together, usually in eight or ten days, before attempting any except the lightest massage, and any extensive passive motion after that time should be used carefully but diligently. (6) Passive motion and massage when

first attempted should be of the most gentle character, and not so violent as to disturb the relations of the broken bones. (7) Any marked pain or inflammatory reaction following passive motion and massage is evidence of too great violence. (8) The limb should receive massage and manipulation at each inspection or change of dressing, often daily. (9) In some cases such massage as is possible should be administered without removing splints. (10) Persistent stiffness, particularly in fracture or iniuries of the wrist, is often due to a rheumatoid affection locating itself in Massage is valuthe injured region. able in the treatment of this. Massage should be given to that part of a limb beyond the seat of fracture to preserve it in a normal condition. (12) Such dressing and methods of treatment should be adopted as will allow of the greatest use of massage movements consistent proper retention of fragments position.

THE PLAGUE.—Up to February 4th, according to the official returns, there had been in Bombay 2,098 cases of the plague, with 3,841 deaths. Several of the European governments are sending commissions to India to study the disease. It was announced that Koch was to head the one sent by Gerniany, but a dispatch from Berlin says that he has telegraphed from South Africa his refusal to go to Bombay. Yersin is now on his way there, having been invited by the government to make a trial of his antiplague serum which was found so effectual in Amoy last year. A sanitary conference has been called to meet in Venice on February 12th. is announced that the British delegates will refuse to sanction the adoption of stringent quarantine restrictions, urging rather upon the delegates from southern Europe the prophylactic virtues of cleanliness, both personal and municipal. It is announced by the governor of the Transcaspian territories that the bubonic plague has appeared at Candahar, Afghanistan. A force of Cossacks has been sent to the Amu Dara River to prevent, if possible, the introduction of the disease into Russian territory.

CEREBRO-SPINAL MENINGITIS.— A discussion recently took place on this disease (Munch. med. Woch.,) at Vienna Medical Society. Schlesinger showed two cases which had recovered. The disease generally began in this epidemic suddenly, with temperature and vomiting. high Herpes soon appeared. Ptosis, oculomotor paralysis, or other ocular palsy or facial paralysis supervened. There was passing paralysis of the bladder and rectum. Rigidity of the neck was very marked, and appeared early. Once spinal puncture was practised. The fluid contained pus cells, but revealed no characteristic microorganism. The puncture was not repeated, because there was no improvement after it. Convalescence was protracted. Schlesinger emphasized the value of hot packs. The hot cloths are applied for three-quarters to one hour. The rigidity of the neck and hyperæsthesia particularly diminished under this treatment. The ₹ 3ufffever was not influenced by it. mann spoke of the relation of meningitis to deafness. Berdach saw two cases in the same family, both fatal. In two other cases the disease was preceded by sore throat. The cause of the disease was Weichselbaum's meningococcus. The symptoms were variable. In one case improvement occurred, but on the nineteenth day there was a relapse, which proved fatal in twenty-four hours. In one case the patient first had pneumonia, then general furunculosis, and then meningitis. Schlesinger, in conclusion, said that this meningitis had been more common in Vienna recently, and had no doubt been introduced from without. He had not seen sore throat precede it. In early cases the diagnosis was difficult, and perhaps spinal puncture might be useful here. The prognosis was serious, the number of fatal cases being considerable. Hot packs were more easily carried out than hot baths.

ALLOXUR BODIESAND LEUKÆMIA. -Gumprecht (Centraiblatt fur allgemeine Pathologie und Anatomie), taking the term "alloxur bodies" in Kossel and Kruger's sense as meaning those bodies which have an alloxan and a urea nucleus and therefore as meaning beside uric acid, also xanthin or nucleus bases (xanthin guanin, hypoxanthin adenin, or their derivatives) found that in leukæmia in the cases where uric acid excretion is normal or diminished (it is generally increased) the alloxur bodies are increased, and that their amount varies directly with the amount of leucocytosis. He gives one case of his own in which this is shown very clearly, and points out that it forms an additional support to Horbaczewski's view that uric acid comes from degeneration of leucocytes, being formed The "alloxan from their nuclei. nucleus" or erythric acid, is a substance obtained from uric acid by the action of nascent chlorin or nitric acid, in the form of colorless crystals, large and small, that impart a red This substance color to the skin. has been found in the intestinal mucus of catarrhalenteritis.—British Medical Tournal.

ETIOLOGY OF MASTITIS.—Rudolf Köstlin (Arch. f. Gynak.) discusses the question of the relation between the germs contained in human milk and the production of mastitis. He has investigated bacteriologically the milk from the breasts of 100 pregnant women, of 137 patients in the puerperium, and of 60 children. Micro-organisms were found in the milk in these groups of cases in the proportion of 86, 91 and 75 per cent. With few exceptions

these were of the nature of staphylococci, and especially the staphylococcus albus. The immigration of bacteria takes place from the outside from the mammary areola; their entrance along the line of the blood current has not yet been satisfactorily established. The entering germs are relatively innocuous; they injure neither the mother nor the infant. Mastitis without micro-organisms does not occur. The infection in mastitis takes place from the outside along the line of the lymphatic vessels from injuries in the skin. The result is the development either of the ordinary form of mastitis due to the invasion of staphylococci, especially the staphylococcus aureus, or of the much rarer form of pseudo-erysipelas and of retromammary abscesses caused by streptococci. These conclusions are supported by bacteriological, clinical, and pathologico-anatomical evidence. Mixed infections are, of course, quise possible. A metastatic mastitis developed along the line of the blood current has not yet been certainly established. The paper closes with a useful bibliography of eighty references.

GUAIACOL IN PUERPERAL ECLAMPSIA .- J. F. R. Appleby (Boston Med. and Surg. Jour.) prefers guaiacol in the treatment of puerperal eclampsia. He has used it in two cases with "surprising and happy" results. Forty or fifty drops were poured upon the abdomen and gently rubbed in. In a few minutes the pulse became soft, free diaphoresis set in, and the convulsions died away. In both instances there was albuminuria and cedema, and in both the recovery was good. Guaiacol possesses the advantages of ease of application, certainty of action, and speedy relief of urgent symptoms. Its physiological effect is to cause rapid and marked lessening of arterial blood pressure, lowering of temperature, and free diaphoresis.

PORRO'S SUPRAVAGINAL AMPU-TATION OF THE UTERUS FOR UN-Hæmorrhage. — CONTROLLABLE Taendler (Munch. med. Woch.) records the case of a woman, aged thirty years, who in both her confinements lost much blood. On the fifteenth day of the puerperism following the second labor, when making a slight exertion, she had a severe flooding. This recurred twice, and when Taendler saw her (about six weeks after confinement) the pulse was weak and quick, the temperature subnormal, the fundus uteri midway between the symphysis and the navel, the uterus formed a fluctuating elastic swelling, and the os uteri internum was closed. The finger passed into the uterus allowed a large quantity of blood to escape, and discovered one large and a number of small placental polypi on the uterine mucous surface. These were removed by the fingers and curette, and during the process there was much bleeding. The uterus was washed out with hot water and plugged. Next morning the plug was removed, when another hæmorrhage took place, and the uterus refused to contract notwitstanding active measures of various kinds. The patient was so anæmic that it was determined to remove the uterus by laparotomy. This was done, and the left ovary, which was cystic and fixed by adhesions, was also taken away. patient's recovery was interrupted by a pneumonia on the sixth day. weeks after the operation the woman was in the best of health. The uterus showed signs of endometritis decidualis and chronic metritis. The cause of the want of contraction of the uterine musculature was not clear.

PUERPERAL BILIARY COLIC.— Eiermann (Munch. med. Woch.) says that the records of cases of biliary colic occurring after labor are few. He relates a case occurring in a primipara, aged twenty-nine, who suffered from albuminuria and cedema of the legs during pregnancy. Delivery had to be completed by forceps. There was a rupture of the perineum almost into the rectum, which had to be stitched up. During the first four days the temperature ranged about 38.7° C., and only fell when the bronchitis from which the patient suffered improved. In five days' time the cedema of the legs disappeared, but now the author was suddenly summoned by the patient, owing to shivering and severe pain in the upper part of the abdomen. On the next day there was distinct jaundice, which disappeared in two or three days. After this the patient had thrombosis in the veins of the legs, but ultimately made a good recovery. In this case there had been no previous history of gall-stones. The author would attribute the colic to the suddenly-altered pressure relations in the abdomen after labor. It is not possible to speak very definitely about the frequency of gall-stone colic in the puerperal state, but it is not so rare as has been supposed. Gottschalk has seen nine or ten cases in ten years. In one case the colic reappeared after a subsequent pregnancy, the patient having been free from it in the meantime. The diagnosis may be difficult if there is no jaundice. Kraus has recently stated that the first attack of colic occurs in a large number of cases during pregnancy or after parturition. Freund has seen undoubted cases of gall-stone colic after the removal of large pelvic tumors.

AURALAND NASAL HÆMORRHAGE IN BRIGHT'S DISEASE. — Haug (Deut. med. Woch.) after referring to the literature of the subject, relates a case occurring in an alcoholic aged thirty-nine. During the previous eighteen months he had suffered from cardiac weakness and arrhythmia. Three-quarters of a year ago he had a profuse epistaxis. The urine was then free from albumin. Quite recently he had a still more severe nasal hæmorrhage, which could be

stopped only by plugging the nares from the front. The plugs had to be continued for a week. The urine now contained both albumin and casts. There now occurred very severe pain in both ears, together with tinnitus and some deafness. Hæmorrhage was found to have taken place in the tympanic cavities and membrane tympani. An albuminuric retinitis with hæmorrhages was also noted. In three weeks' time the blood in the ears was absorbed without the hæmorrhagic otitis having become purulent. In this case epistaxis along with cardiac symptoms were among the earliest indications of Bright's disease. These hæmorrhagic manifestations were all more pronounced on the left than on the right side. They must have been brought about The prognosis by vascular disease. of these local manifestations in themselves is not so unfavorable, but when such hæmorrhages occur they usually indicate an early unfavorable termination of the kidney disease. The occurrence of such hæmorrhages should at once draw attention to the possibility of Bright's disease. author thinks that these hæmorrhages are the result of diapedesis rather than the outcome of rupture of vessels. It is thus correct to speak of an albuminuric tympanitis or myringitis. The apparent rarity of this affection is to be explained by insufficient examination of the patient's ears; often the patient does not complain about these aural symptoms, so that it is easy to overlook their real cause.

THE INFECTIOUS CHARACTER OF RHEUMATISM.—In a clinical lecture on this subject (Journ. de Med.) Jaccoud pointed out that in very many cases of rheumatism some preceding local process has been observed which may serve as a point of invasion to the organism, whatever it may be, which is the cause of acute rheumatism. Among these by far the most important is tonsillitis, and a striking fact is that the organ-

isms found are exactly the same as those found in the tissues which are the seat of the lesion. For this reason the pharvnx, the tonsils, in fact any tissue showing a lesion, may allow the organism to enter, and a case has been quoted in which a wound of the foot seemed to be the lesion to blame. Although nothing definite is known of concerning the origin rheumatism, there is such a series of circumstances connected with the disease that its bacterial origin is rendered practically certain. Jaccoud looks upon the infectious nature of rheumatism as beyond doubt when its mode of evolution, its diffuse character, and the fact that there is intrauterine transmission from mother to the fœtus are taken into consideration. One such case is recorded by Jaccoud himself in which a mother suffering from a severe attack of rheumatism gave birth to a child who in twelve hours developed pyrexia with pain and swelling of the joints, all of which gave way to salicylate of soda This evidence by the end of a week. the author looks upon as strongly showing the infectious nature of this disease.

SUPPOSITORIES.—Lewin and Eschbaum (Deut. Med. Woch.) describe a new method of preparing supposi-The objects to be obtained are(I) that the drug should be equally distributed through the basis; (2) that it is easily liberated from it; (3) that the suppository should be sterile and easy to introduce; and (4) that it must admit of being accurately prepared as regards the dose of the drug. (a) Cacoa butter suppositories. These fulfil the above indications the least of any. Experiments show that the drug is unequally distributed through the mass. An improvement is effected by adding a little fat or oil to the cacoa butter so as to form a plastic mass. (b) Glycerine gelatine supposi-These are mostly not sterile. and owing to the uncertain source of the gelatine, they often contain basic and other products which are not harmless to the individual. amount of glycerine present may also produce irritating effects upon the intestine. (c) The authors have used agar as the basis for suppositories for nearly two years, with good results. One part of agar is heated in a water bath with twenty-nine parts of water until it can be easily poured out; it soon solidifies again on cooling. Agaragar is acid, and thus I g. of sodic bicarbonate is added to 10 g. of agar. It is best to make the agar as required. If it is desired to make a o.1 g. potassic iodide suppository, 1 g. of neutral agar and 1 g. of the iodide are placed in a flask with 29 g. of water. whole is then shaken up to dissolve the iodide and heated in a water bath. When fluid, the mass is poured out into ten paper moulds of suitable shape. Directions are also given for the making of antipyrin, tannic acid, and other suppositories. An examination of the suppository shows that the medicament is even distributed in Agar-agar is also a better vehicle for suppositories containing insoluble powders (such as bismuth subnitrate) than cacoa butter.

DIRECT INSUFFLATION OF THE NEWBORN WITH THE STETHOSCOPE. -G. Fieux (Rev. Obstét. Internat.) proposes the ordinary stethoscope as a means of resuscitating stillborn infants. Insufflating tubes, such as that of Ribemont-Dessaignes, are not always at hand, and, even when available, are not easy of introduction, but all medical men and midwives carry a stethoscope. Further, the stethoscope can be easily applied, and has been proved to give satisfactory The broad, bell-shaped end of the instrument is placed over the mouth and nose of the infant, fitting closely thereto like a mask. Through the other end, held in the left hand, the accoucheur blows air into the lungs, whilst he aids expiration by compressing the chest with the right hand after each insufflation. The

head of the infant is kept in an extended position. It is difficult to understand wherein this method excels the ordinary methods of establishing respiration in cases of stillbirth, some of which—for example, Schultze's method—require no apparatus at all.

RETENTION OF CHLORIDES IN UR.EMIA.—Bohne (Fortschr. der Medicin) has studied the results of retention of chlorides in the animal organism by experiments on mice and guinea-pigs. A concentrated solution of sodium chloride was injected under the skin of the abdomen, and it was found that a very small dose—for example, 2.8 g. per kilog. of body weight, produced more or less violent clonic and tonic spasms alternating with a semicomatose condition, as in uræmia, and in some cases death resulted. Clinically, a marked diminution of the output of chlorides was observed in cases of acute and chronic nephritis, and in some other conditions in which uramia occurred. Analysis of the liver in a case where uræmia had preceded death showed marked excess of chlorides in its substance, as if the diminution of chlorides in the urine during life were due to their accumulation in the liver. The writer considers that retention of chlorides probably plays an important part in the causation of uramia, and that estimation of the amount secreted may give valuable assistance in prognosis.

MEAT EXTRACTS.—Voit (Munch. med. Woch.) discusses the value of meat extract as a nutritive and flavoring or appetizing agent. Meat extract is nothing more than concentrated broth of the consistency of honey. It contains all the constituents of meat which are soluble in water. One kilogramme of pure meat yields 31 g. of extract, and 241 g. dried meat 25.2 g. Meat extract in the market contains 19 per cent. water, 58 organic matter, and 23

3,

mineral salts. It thus contains very little nutritive material, and is chiefly an appetizing agent. These flavoring agents form, however, an important factor in feeding, and meat extract is one of the best of them. Recently some have attributed a not inconsiderable nutritive value to the soluble albuminous products present in meat extract, but the most important auestion lies in how much nutritive material is contained in such extracts. In 10 g. meat extract, which represents a considerable dose, there is at most 2 g. of soluble albuminous products, and this amount is extremely small when compared with the 118 g. required by the healthy individual. Albumin, fat, meal flour, etc., have been added to meat extract in order to increase the nutritive value. No direct addition of nutritive agents to meat extract is desirable. healthy individual should not take the meat extract for its own value. but should take it in addition to other food stuffs which contain a sufficiency of nutritive products. An individual who cannot tolerate ordinary diet should take meat peptones or other peptone preparations in which albumin is already dissolved. It is better to employ meat extract alone as an appetizing agent, without directly adding to it other nutritive constituents.

FORMOL.—Its synonyms are formaldehyde, formic aldehyde, formyl hydrid, mehanal. Preparation (Trillat process): Vapors of methyl alcohol are passed through coke or retort charcoal, heated red hot, in a copper This results in the production of formol in an aqueous solution, mixed with methyl alcohol with possibly traces of formic acid. alcoholic and other products are expelled by distillation. The formol solution is then concentrated to 40 per cent, and in this form is commonly called formalin. Formic aldehyde is gaseous. It is usually employed in the 40 per cent solution. It can not be concentrated beyond 50 per cent., as it undergoes in that case a polymerization which transforms it into a solid substance, trioxy-methylene or triformol. In the 40 per cent. solution it is a colorless liquid with a strong, pungent odor, resembling that of the mouse, and a peppery taste. Reaction neutral. Formol dissolves readily in water. It is a powerful antiseptic, preventing fermentations and putrefaction of the urine. It is not toxic. It is used in surgery in a solution of 0.25 to 1 gram per 1,000. As a disinfectant it is evaporated in the infected rooms in shallow dishes containing a litre of formol diluted Traces of formol cause one-tenth. a characteristic white cloudy disturbance in diluted solutions of aniline. It is incompatible with ammonia. alkaline bisulphates, silver and copper solutions and gelatine. Formol deodorizes the hydro-sulpho combinations.—From the Annales de la Soc. Méd.-Chir de Liège.

Non-Ligation of UMBILICAL CORD.—Kellar (Pacific Med. Jour.) advocates non-ligation of the cord; he has practised it in more than two thousand cases, and after careful observation of these and other cases summarizes as his views: (1) Ligation in man is unnecessary, because (a) it is not required at birth of any other animal; (b) the imagined necessity to prevent hæmorrhage does not exist; (c) to tie for cleanliness is superfluous; (d) it is unreasonable to consider such an imperfection as need of ligature exists. (2) Ligation is in many cases injurious, (a) because it may justly be considered the cause of secondary hæmorrhage; (b) by interfering with desiccation, and thus preventing separation, it gives rise to ulceration with not infrequent consequences of erysipelas, fungoid excrescence, etc.; (c) it causes inflammation of funicular vessels by keeping them distended with unnaturally retained blood, hindering their normal obliteration, and laying foundation

for phlebitis, jaundice, pyæmia, etc.; (d) by preventing normal escape of blood and thus causing hyperæmia and congestion of portal circulation, it may lay the foundation of numerous infantile affections apparently originating in congestion of these vessels. (3) Certainly in some, and probably in not a few, cases, ligature has been directly fatal; (a) numerous fatal cases attributed to ligation have been recorded by the highest authorities; (b) it can be seen in the newborn that the ligature maintains the right ventricle in a state of distension, otherwise relieved by bleeding from the hypogastric arteries, and this prevents renewal of action if the heart has stopped, or hastens its stoppage if it is failing: (c) in many instances removal of the ligature has saved life when other remedies have failed.

-0/m

ABDOMINAL SECTION FOR PER-TYPHOID. — Price FORATION  $N_{I}$ (Philadelphia Policlinic) reports three cases of perforation, sutured, with He states that surgery recovery. holds out the only chance in these cases, and that interference must be early, rapid, but thorough; the best needle is a round one from an ordinary sewing case. Monod, at the Société de Chirurgie, referring to a fatal case, says that he had found thirty-two operations recorded, with five recoveries, of which two are absolutely incontestable, but three are incompletely reported; these results amply justify interference in every case where the patient's general condition allows it. Routier had oper-. ated on the eighth or ninth day, basing the procedure on pain localized at a point in the right iliac fossa, finding and suturing two perforations and draining the abdomen; the patient died from subsequent perforations. Brum operated on a child that lived for seven days, when five other perforations were found; the ligature had held perfectly. Lejars had operated on two cases, both ending fatally;

the second lived for two days, and apparently died from the course of the fever, the operation preventing the use of cold.

TREATMENT OF EPILEPSY. Flechsig (Neurol. Centralblatt) reviews the unfavorable results of the Flechsig treatment of epilepsy with a combination of opium and bromides, as reported by several writers recently; he considers that in the fatal cases recorded no causal relation to the treatment has been shown, and points out that a fatal result is common enough in status epilepticus without any opium treatment. A careful watch should be kept by the physician for any untoward symptoms, which would indicate withdrawal of the drug; and Flechsig is more inclined to blame the physician than the drug for the fatal results. own experience of his treatment by increasing doses of opium has been most satisfactory, six cases out of fifty treated thus have had no recurrence for two and one-quarter years, and all the cases treated were severe cases of many years' duration, which had resisted all previous treatment. He begins with simple bromide treatment, and later, if there is no improvement, adds opium in increasing If, however, the opium be used, the patient must be treated as one who is seriously ill; skilled nursing and the most careful medical attendance are essential to the treatment.

CARBONATE OF SODA.—Thubert (Thèse de Paris) points out that, much in the same way as calomel is changed in corrosive sublimate, so the bicarbonate of soda is in the system converted into the carbonate; it is, therefore, better to administer the latter than the former; the whole amount ingested is utilized in the stomach, a smallar dose is required, and less sodium is introduced into the body.

THE EFFECTS OF SMALL-CALIBRE BULLETS AS USED IN MILITARY ARMS.—From a study of the effects produced by small-calibre bullets as used in military arms, Dr. G. G. Davis (Annals of Surgery) reaches the conclusion that the initial force of a bullet is an onward or penetrative one; that when penetration is impeded the onward force becomes transformed into a lateral one; that explosive effect is only another name for lateral action, .z.e., outside the track of the bullet; that lateral action is most marked in hard bones (the fragments being carried onward) and in organs containing water (bladder, brain, liver, etc.); that practically the rotation of the bullet on its axis does not materially affect the character of the injury; that the effect of gunshot wounds is not so severe upon the living body as upon the dead; that the destructive power of the small-calibre arm has been overestimated; that its stopping or -disabling power is less than that of larger calibres; that wounds in future -conflicts will be, as a rule, less severe and will heal more rapidly, with fewer complications than has been the case in the past; that less radical treatment will be required and conservation will be followed by most brilliant results.

Poisonous Effects of Bro-MIDES.—At the annual of the Association of American Physicians, Dr. Weir Mitchell read a paper on this subject. It has long been recognized that the bromides may increase the unpleasant after-effects of epileptic. fits, especially the irritability of tem-This will in some cases be accompanied by ptosis and feebleness of the limbs, not rarely more marked on one side than upon the other—just like some drunkards who can recognize that they are distinctly "drunker in one leg than in the other" feebleness and dulness so marked at times as to amount to partial imbecility. This was the condition in a

girl of seventeen, whose father, an apothecary, on the principle "if a little helps much will cure," had been giving her 150 grains of potassium bromide a day. The fits stopped, the child nearly did the same, lying for days in a state of imbecile collapse, but recovered rapidly when the drug was stopped. In two children, to each of whom 100 grains of lithium bromide was given by mistake, a similar though milder condition developed. There were curious disturbances of memory, and they were quite unable to walk, the left leg being worse than the right. In many cases the author had seen melancholia and mental depression, even to suicide, produced by the continued use of bromides.—Medical Times.

Suprarenal Extract in Addi-SON'S DISEASE.—Osler (Johns Hopkins Hospital Bulletin) recently had under his care a girl, aged twenty-one, with well-marked Addison's disease. pigmentation began months before admission, on the face, and spread over the body; weakness, loss of weight and itching of the skin followed. About twenty black spots, like moles, were eventually seen on the skin. She was put on a glycerine adrenal extract, and took the equivalent of half a gland per diem. the ninth day of this treatment the girl became delirious and died of col-At the necropsy the suprarenal bodies were found to be all caseous, and in parts calcareous; but the solar plexus and the splanchnic nerves were normal. Osler discusses the question whether the toxic symptoms, of which the patient died, were due to the administration of the extract; but seeing, first, that cases of Addison's disease often die in this manner quite apart from this form of treatment, and, secondly, that the dose was not excessive, he came to the conclusion that the treatment could not be held responsible for the fatal result.

#### EDITOR

#### BEATTIE NESBITT, B.A., M.D., F.C.S. (LOND.)

#### TERRITORIAL EDITORS:

No. 1.—Dr. J. Duncan, Chatham.
10. 2.—Dr. M. F. Lucas, Ingersoll.
11. 2.—Dr. W. J. Weekes, London.
12.—Dr. W. J. Weekes, London.
13.—Dr. W. J. S. Sprager, Stirling.
14.—Dr. J. S. Sprager, Stirling.
15. No. 14.—Dr. J. S. Cheason, Toronto.
16. No. 14.—Dr. J. S. Cheason, Toronto.

Address all communications to the Publishers, THE NESBITT PUBLISHING CO., LIMITED, Rooms 97, 98, 99, Confederation Life Building, Toronto, Canada.

Vol. VIII.

TORONTO, MAY, 1897.

No. 5.

#### THE CASE OF DR. HAMILTON.

The daily press has contained very full and accurate details of this case. It will be remembered that the policeman who originally brought the girl to Dr. Hamilton was a medical student and class-mate of Dr. Hamilton's. The doctor alleged in his trial that he had no intention of procuring an abortion, that the girl was not pregnant. Absence of pregnancy was vouched for by other medical witnesses. The girl went to the doctor accompanied by her rather, and states that he had attempted to procure an abortion on her, that she proposed to expose him, but would take \$30.00 and keep quiet. Had the doctor taken the only correct course in such a case, and handed the young lady over to the police, he would have saved himself much trouble. However, as is usually the case, the testimony of the girl sas taken, and the result was that, he doctor was sentenced for two and a half years. Whether the physician was crimin-

ally implicated and was liable to the full extent of the law, there were strong doubts as to the full extent of his implication, and he received, what the Judge was pleased to term, a very light sentence. We believe in cases of this kind, of patients attacking physicians, that if there is any doubt at all, the physician should be given the full benefit of that doubt, and the moral character of the patient should certainly be taken strongly into account. In this case it can hardly be said that the young lady was entirely above reproach, yet her evidence sends a young physician, at the outset of his career, hitherto with an unblemished reputation, to the penitentiary. Setting aside this case altogether, there can be no doubt, as the Evening Star expresses it, that in cases of this kind both parties should be liable to prosecution. don't matter how low a man may have fallen in his profession, or how willing he is to commit this crime for

money, he would have considerable difficulty in either receiving his fee or becoming a criminal without the active co-operation of the lady in the case. If the lady has already fallen, and some physician is fool enough, outside of the moral aspect of the case altogether, to full with her, they should both be punished. doubtless been the experience of all physicians at some time in the course of an active practice, to have requests for "very early instrumental delivery" and they have had to withstand the tears and entreaties of the lady herself with often the strong pressure of friends, all seeming to forget the position in which the physician is placed, only thinking of some means of escape from the punishment which in due course would fall upon them for this evasion of the social code. because the greatest crime one can inflict upon society is not to conceal your crime. The easiest way to conceal the crime is to try and induce the family physician to take the burden off the fair one's shoulders, and run chances of putting a felon's coat on his own. Again, aside from the moral aspect, it would be better for any young physician, if appealed to to save a friend from the consequence of his own sinning, to remember that in this he risks the life of both the born and the unborn, and that the cord, which nature will in due course develop, is altogether a handsomer article than the one which his interference may provide for himself.

#### FACTIONISM.

There is possibly no profession which seems to be so split up into factions and sections as the profession of medicine, and especially is this the case in large cities where doctors most do congregate. There is no doubt that the modern extension of competition in all branches, which is felt also in medicine, is

responsible for much of this. The profession is greatly overcrowded, the schools are turning out many more physicians than either the population or the death rate in the profession demands, and as the supply becomes plentiful, as is the case with all commodities, the goods become cheap. It is all very well for those who are at the top of the profession, earning a good remuneration, having rich patients, lucrative professorships, to uphold the dignity and ethics of the profession, to impress upon the young graduate that he should never advertise, that he should never give his services at less than the regular tariff; but when the graduate procures his sign and fastens it on the wall, for the first few days the glitter of the golden letters pleases him and charms his eye but fails to attract a livelihood, and he soon discovers that the time he thought his troubles ended was the time his troubles began. He finds that in lodge practice-in which first he has to go through the undignified canvass and then the elections to serve as lodge officer, all of which must be revolting to a man of fine feelings—that he receives \$70 a year if the lodge has that many members, and long before the year is out he discovers that he has sacrificed his standing in his profession to become a poor slave of a lot of men who will, at the next elections, cheerfully turn him down if he is not sufficiently popular with the boys; or he attaches himself to some local clique, some little swim, in the hopes of occasionally being called in to give chloroform to the surgeon of the clique, because we know these cliques or factions all have their surgeon, their physician and their gynæcologist, and Smith the surgeon and Brown the physician both unite in lauding the ability of Jones the gynæcologist, assisted by a chorus of lesser satellites; and Jones the gynæcologist, and Brown the physician unit in upholding the greatness of Smith the surgeon and the satellites

join in; Jones the gynæcologist, and Smith the surgeon unite in lauding the ability of Brown the physician, chorus the same. In fact the whole thing smacks of the departmental store. And then the young physician must not advertise, and the country is flooded with the announcements of medical colleges wherein are contained descriptions of the various specialists, and so we sometimes wonder where we are getting to or where the farce will end.

#### UNIVERSITY REORGAN-IZATION.

Contract to the second subject of the second subject of the second second second subject of the second seco

Again we have war and rumors of From the inception of the University faculty, factions have often stood in the way of its efficiency. In the early days the junior members of the faculty, full of ambition and thirsting for glory, acquainted with the experience of the French schools, where it is an old saying that "the professors seldom die and never resign," endeavored to hasten the natural course of events by providing a professorial demise for those in whom nature seemed disposed to play the sluggard. It must be admitted that in some cases nature was improved upon, in others quite the reverse, but this is only to be expected of human interference with the ways of the gods. The professional factions became adjuncts to party factions, while the star of one political leader was in the ascendant, a new star arose and became bright, and some members of the other faction, as in the days of old, drifted starwards, and so we are to have another reorganization, in which it seems that political experience is to dominate the domain of medicine, and the faculty is to be considerably enlarged, thus after the manner of the Canadian Senate, giving the present dominating party permanent control. To the profession at large, and

especially the great majority of the profession who live outside of the city of Toronto, and not on the immediate streets which contain our local fathers of medicine, these dickerings are extremely amusing, free from the heart burnings and jealousy of the question as to whether Smith or Jones is to be the assistant demonstrator of the assistant demonstrator in the administration of calomel, they await in patience the results of the mountain's confinement. Let us hope, in the interests of medicine and the future of the University faculty, that history will not repeat itself.

# THE ONTARIO MEDICAL ASSOCIATION.

We wish to urge all our readers on no account to miss the annual meeting of our home Association, Ontario Association now numbers nearly eight hundred members, and is one of the largest and most influential bodies of the kind on the continent. While there are many contra attractions this year, there can be nothing so important as our own annual re-union. The Committee have spared no pains to make all arrangements more complete than The list of papers ever before. already promised shows that in this respect the meeting will not fall behind, if it does not exceed all previous ones. The members in the city will extend the usual courtesies of lunch and excursion to the visiting Many distinguished foreigners will be present. Do not fail to be on hand yourself.

AGRICULTURAL COLLEGE, Mich., March 27.—Among other experiments conducted by the bacteriological department in tuberculosis, one has recently been concluded that gives some very interesting results. Last August Dr. Grange was called

to conduct a tuberculin test upon a herd of cattle. Several cows were found to be infected with the disease, and upon further examination it was found that the milk glands were the parts affected. Dr. Grange brought several gallons of the milk from these cows back to the College for experimental work. The milk was separated, and then the cream and skim milk examined, both of which were found to contain germs in abundance. · After the cream was churned the butter was examined, and that, too, was badly infected with the disease The skim milk was then fed to three hogs for four days. Two of these hogs were killed one day last week, and examined for the disease. It was found to be prevalent in a well advanced stage in the digestive tract, and in various glands throughout the body. At the same time work began with these three, other hogs were placed under the same conditions, except that none of the diseased milk was fed to them, These, upon being killed this week, showed no signs of tuberculosis. third member of the first lot will be kept for some time yet, that some results as to the influence of the disease in its more advanced stage might be obtained. A singular feature about the case is that those hogs affected with the disease seemed to suffer no inconvenience as a result of The hogs when killed were nine months old, and weighed about three hundred and fifty pounds.—Exiract from Sunday Free Press, March 28th, 1897.

### The Physician's Library.

Disorders of Digestion in Infancy and Childhood. 377 pages octavo. Price 10s. 6d. London: H. K. Lewis, 136 Gower Street, W.C., publisher.

Dr. Fenwick in this work has given us a very valuable insight into a class of disorders that are little understood and yet most prevalent. This is, in fact, a second of a series of monographs upon diseases of the stomach, the first being "The Dyspepsia of Phthisis." The work before us goes very thoroughly into the subject, commencing first with the physiology of digestion in early life, and the diseases which are liable to arise from interference with those laws which should regulate the diet at this time. Various diseases are then taken up, their whole course and clinical picture carefully described, and full rules of treatment laid down. The book throughout shows that strong clinical backing which we have mentioned ! fore is characteristic of English This could not fail to be the case, as the work, as the author states in the preface, is the outcome of over five thousand cases of disorders of digestion, which came under his notice at the Evelina Hospital. The pathological work was carried out in the Royal College of Physicians during the time that the author held the appointment of Research Scholar to the British Medical Association. This is a work that every physician cannot have too early in his hands, as the season of the year is rapidly approaching in which the best authorities will often be found not too good.

The International Medical Annual and Practitioner's Index. A Work of Reference for Medical Practitioners. 1897. Fifteenth Year. New York: E. B. Treat. Cloth, \$2.75.

The International Annual comes in an enlarged form this year and constitutes a very valuable and thorough epitome of the medical literature of the past twelve months. More illustrations have been introduced than formerly, some of which, however, are not well executed. As a book of ready reference to things that are new and valuable, it can be fully endorsed.

The Practice of Medicine. By HOR-ATIO C. WOOD, A.M., M.D., LL.D. (Yale), Professor of Therapeutics and Clinical Professor of Nervous Diseases in the University of Pennsylvania; Member of the National Academy of Sciences, and REGI-NALD H. FITZ, A.M., M.D., Hersey Professor of the Theory and Practice of Physic in Harvard University; Visiting Physician to the Massachusetts General Hospital; formerly Shattuck Professor of Pathological Anatomy in Harvard Philadelphia: J. B. University. Lippincott Company. London: 10 Henrietta Street, Covent Garden. Pages—X—1086. Price \$6.00. 1897. .

This timely work from the pens of Drs. H. C. Wood and R. H. Fitz is the outcome, as stated by the authors, of an attempt to view the practice of medicine simultaneously from the pathologic and therapeutic points of view. While the subjects have been discussed with constant reference to the best that has been furnished by modern therapeutics and pathologic research, there is no lack of symmetry in their presentation. Definition, etiology, morbid anatomy, symptoms, diagnosis, prognosis and treatment, have received respectively what seems to us a wise allotment of space, and the careful joint consideration of the two eminent authors, although each author wrote certain determinate portions of the work. H. C. Wood prepared the section on nervous diseases (246 pages), including insanity, the articles on diseases of the muscles, the eruptive fevers, typhoid, typhus, relapsing fevers, influenza (grippe), and dengue, the chapter on acute and chronic poisoning, and all the therapeutics of the book. remainder of the volume, namely, the articles on diphtheria, dysentery, tuberculosis, leprosy and syphilis, the chapter on diseases of the blood and of the ductless glands, the chapter on parasites, and the sections on diseases of the circulatory, respiratory, digestive and urinary systems, except the therapy, are from the pen of R. H. Fitz. The work is a gem on general practice, admirably written and exceptionally free from typographical errors. It will prove, we believe, to be a standard text-book and a most remarkable work of reference for busy practitioners.

#### Miscellany.

OBSTRUCTION OF THE LACHRY-MAL DUCT IN NEWBORN CHILDREN. -Landolt (Annales de Gynéc. et d' Obstéi.) finds that this condition is not rare, and is often overlooked till much harm is done. The affection should be inspected whenever there appears to be conjunctivitis in one eye only a day or two after birth. conjunctiva itself is not infrequently cured, so to speak, by appropriate lotions. The obstetrician, mistaking a complication or result for a primary disease, finds to his surprise that the eye continues to water, the lids becoming glued together, and a drop of pus often exudes from the inner canthus. This condition is yet more alarming in certain cases where noconjunctivitis has been observed. It looks like the beginning of purulent ophthalmia. Landolt lays down as a rule that obstinate unilateral lachrymation in a newborn child usually signifies obstruction of the tear duct. As an ophthalmic surgeon he advocates sounding of the duct with a fine probe; on no account should the canaliculus be slit up. Afterwards weak antiseptic lotions must be injected into the duct by means of an Anel's syringe; the infant must be turned on its face directly afterwards lest any of the lotion be swallowed.

THE ACTIVE PRINCIPLE OF THE THYROID.—Spoto (Giorn. dell' Assoc. Napol. di Medici e Naturalisti) believes the chief function of the thyroid is antitoxic, for, as the result

of his experiments on dogs, he found that after removal of the thy rold the urotoxic co-efficient rose to nearly The toxicity of the blood serum also increased after thyroidectomy. The thyroidin of Baumann, when given to athyroidized dogs, caused the urotoxic co-officient to return almost to the normal, and relieved most of the nervous symp-Glycerine extracts of the gland were, however, much more effectual in treatment, especially with regard to the wasting, over which symptom thyroidin had very little effect. Hence the author concludes that although thyroidin is doubtless one of the active antitoxic principles in the thyroid, there are probably other derivatives of therapeutic value which have not yet been isolated.

Albuminuria in Gonorrhæa.— Colombini (Suppl. al Policlinico) has made a study of this subject in 372 patients suffering from acute gonorrhœa, seventy-two being complicated by epididymitis. In none of the cases had any drug been administered, and there was no evidence of cystitis or any disease likely to cause albumin-The pus was carefully filtered off and five different tests for albumin were applied to the filtered urine. Out of the 372 cases, albuminuria lasting from four to thirty days was found in sixty-six, and of these forty-two had epididymitis, twenty-ion conorrhoea. The author believes that an ascending nephritis could be excluded in his cases as also the influence of any drug, and on the whole he considers that the albuminuria was due to a process of general blenorrhagic infection, comparable to that which occurs in other infectious fevers.

THE TOXIC ACTION OF ACETY-LENE.—Mosso and Ottolenghi (Rif. Med.) give the results of experiments with this gas on dogs, guinea-pigs, and other animals. They found that acetylene has considerable toxic power. Small quantities of the gas sufficed to endanger the lives of the animals. Half a litre of the pure gas caused severe symptoms of poisoning in dogs, and even when mixed with air (20 per cent.) it proved fatal after an hour. If the gas was administered rapidly, the animals recovered when placed in free air, but if given slowly this did not occur, and the animals died. Large doses act chiefly by paralyzing the respiratory function, and throughout paralytic phenomena preponderate.

TUBERCULOSIS TREATED BY THE SALTS OF THE BLOOD.—Stadelmann has suggested in the Therapeutic Gazette that in a certain number of cases of tuberculosis there is a decrease in the normal saline constituents of the body, and he therefore suggests that it will be of advantage to give to patients suffering from this disease an increased quantity of saline Thus, he recommends that material. the phosphate of sodium shall be given in the dose of thirty grains three times a day and that subcutaneous injections of six to seven grains of chloride of sodium be used. asserts that after the treatment there is decrease in expectoration and the objective signs of disease.

THE CAUSE OF PAIN IN CHRONIC APPENDICITIS. — Byron Robinson. (Annals of Surgery) believes that the occurrence of pain in chronic cases of appendicitis depends on whether the appendix is or is not fixed to the underlying psoas muscle. If the appendix is adherent to the psoas, any movement of the muscle irritates it and sets up appendicular colic. This pain is not accompanied by any degree of fever or other disturbance. If the appendix is out of the line of activity of the psoas, the patient can walk or ride without pain. The author finds that in 70 per cent. of bodies examined by him there are signs of past peritonitis around the cæcum and appendix.

# Druggiete

tell us that 80 per cent. of all the codliver oil used is taken in the form of an emulsion. Why? Because

"An Emulsified Oil is a Digested Oil"

# Scott's Emulsion

## "The Standard of the World"

contains the oil in this digested condition. Hence delicate stomachs, sensitive patients, and marked debility do not prevent its use. Notice that the Emulsion does not separate, has but very little odor or taste, and that young children do not object to it.

In Prescribing—Specify "Scott's" Emulsion, otherwise your patients may get some of the "Ready-made" emulsions which druggists purchase in bulk or have bottled for them.

Who Knows About These Emulsions?—How much oil do they contain? Is it the best oil? Are there any other ingredients? Is the emulsion permanent? Who is responsible?

For convenience in prescribing in unbroken packages we have 50c. and \$1.00 sizes.

## SCOTT & BOWNE

Manufacturing Chemists, Belleville, Ont.

AN ACROSTIC—LA GRIPPE.—
A-ll the nerves gone on a bender,
N-ot an organ is exempt,
T-eeth and scalp and muscles tender,
I-cy chills, the bones pre-empt;
K-aleidoscopic are the symptoms
legion,


A-s they overrun the system, M-aking life a weary region, N-o one able to resist them, I-s there nothing that will cure? A-ntikamnia will, I'm sure.

FREDERIC B. SUTTON, M.D. Atlanta, Ga.

SCHOTT'S TREATMENT OF SCI-ATICA.—Borischpolski (Neurol. Centrabl.), adopting the view that sciatica is due to the disturbance of the circulation followed by accumulation of the products of metabolism in the affected nerve, has applied the Schott douches to thirty-two cases of sciatica.

Of these cases, twenty-three were cured, seven were improved, and two remained in statu quo. The writer concludes that these douches are of real value in sciatica, a conclusion supported by Bechterew, who says that they are particularly useful in long-standing cases of sciatica.

A NEW TRAUMATICIN.—According to the Revue Internationale de Medecine et de Chirurge, a form of traumaticin that is used in the dermatological clinic in Berne, is made by Ducommun's method—that is, by mixing a watery solution of soap with a solution of alum. A magma, consisting of a compound of aluminum and fatty acids, is formed. The excess of water is squeezed out of this mass with the fingers, and the residue, while still moist, is dissolved in ether.



DIRECTORS.

J. W. LANGMUIR, Esq., Ex-Inspector of Asylums, etc., for Ontario, President.

E. A. MEREDITH, Esq., LL.D., Ex-Chairman of the Board of Inspectors of Asylums for Canada.

Vice-President.

ROBERT JAFFRAY, Esq., Vice-President of the Land Security Company, Toronto.

JAMES A. HEDLEY, Esq., Editor Monetary Times, Toronto.

MEDICAL SUPERINTENDENT.

DR. STEPHEN LETT, who has had 25 years' experience in this special line of practice.

For terms and other information, address

BR. STEPHEN LETT, Homewood Retreat, QUELPH, OFF.

# DETROIT COLLEGE OF MEDICINE.

SEPARATE DEPARTMENTS OF

Medicine, Pharmacy, Dentistry, Veterinary Surgery.

Thorough Courses and complete equipments in all departments. Excellent corps of teachers. Hospital and clinical facilities unsurpassed.

Send for Catalogues to

## H. O. WALKER, M.D., SECY, - Detroit, Mich.

## Western Pennsylvania Medical College —

PITTSBURG, PENN., 1896-97.

Medical Department of the Western University of Pennsylvania.

The Regular Session begins on the third Tuesday of September, 1896, and continues six months. During this session, in addition to four didactic lectures, two or three hours are daily allotted to clinical instruction. Attendance upon four regular courses of lectures is requisite for graduation. A four years' graded course is provided. Four years required from Oct. 1896. The Spring Session embraces recitations, clinical lectures and exercises, and didactic lectures on special subjects. This Session begins the Second Tuesday in April, 1897, and continues ten weeks.

The laboratories are open during the Collegiate year for instruction in Chemistry, Microscopy, practical demonstrations in Medical and Surgical Pathology, and lessons in Normal Histology. Special importance attaches to "the superior clinical advantages possessed by this College."

For particulars see Annual Announcement and Catalogue, for which address the Secretary of Faculty, The Regular Session begins on the third Tuesday

Faculty,

PROF. T. M. T. MOKENNAN,

810 Penn Ave.

Business Correspondence should be addressed to PROF. W. J. ASDALE,

Ellsworth Ave., Pittsburg.

# for Health

Salt River Valley of Arizona and the various health resorts in New Mexico

are unrivalled for the cure of chronic lung and throat diseases. Pure, dry air; an equable temperature; the right altitude; constant sunshine.

Descriptive ramphlets issued by Passenger Department of Santa Fo Route, contain such complete information relative to these regions as invalids need. The items of altitude, temperature, humidity, hotsprings, sanatoriums, cost of living, medical attendance, social advantages, etc., are concisely treated.

vantages, etc., are concisely treated.
Physicians are respectfully asked to
place this literature in the hands of
patients whoseek a change of climate.

- Address G. T. Nicholson,

CHICAGO

G. P. A., A., T. & S. F. Ry.

**%525252525252525252525** 

PREMATURE MENSTRUATION. — E. Seuvre (Union Med. du Nord-Est) records the case of a girl, aged four years and nine months, who had a sero-sanguinolent vaginal discharge, well-marked mammæ (like those of a girl of fifteen or sixteen years), enlarged labia majora covered with scanty hairs and a broad pelvis. About a year previously the broadening of the pelvis and the mammary enlargement had been noted, and the child had become graver and more affectionate. There was no history of premature sexual development.

SANMETTO IN DIABETES MELLITUS.—R. A. Miller, M.D., of Atchison, Kansas, writing, says: "I used Sanmetto in a severe case of diabetes mellitus in a gentleman fifty-four years of age, in which there was an excessive flow of urine, patient having

to arise some four or five times during the night; severe irritation at neck of bladder and enlargement of the prostate gland; dry, hot skin with considerable emaciation. After using Sanmetto for three or four days the trouble was greatly improved, patient not having to arise more than once during the night, and has since, by the use of one more bottle of Sanmetto, almost recovered. I think Sanmetto a most excellent remedy."


FOR MENTAL DEPRESSION IN PEL-VIC DISEASE—

B. Strychn. sulph..... 24 gr.
 Quinin. sulph..... 1½ gr.
 Ext. hyoscyamus .... 1½ gr.
 Ferri redactum ..... gr. j.

M. For one pill. Dose, one pill thrice daily.—Dr. Talley.

# New York Post-Graduate Medical School and Hospital

FIFTEENTH YEAR-SESSIONS OF 1896-97.



The Post-Graduate Medical School and Hospital is now permanently located in its new building, which has been erected to fill all the modern requirements for a hospital and medical school. It is an eight-story fire pro-f structure, contaming an commodations for 175 patients. The bathies wards, formerly in the adja cent building, are now an integral part of the institution under its war oof. The classes in the school have been so large in the last few years, and facilities for attending them so-cramped, that this building has been created, not puly for the classes of practitioners, but also that more patients might be received, in order to form a great teaching hospital. This has now been accomplished, and every opportunity, bothin the dispensary and hospital, is afforded in all departments of medicine and surgery. The great major operations are performed in the amphitheatre of the institution, which is fitted up in the very best manner to secure best surgical results. Pathological and Histological Laboratories are also a part of the school. The Faculty are also-connected with most of the great hospitals and dispensaries in the city, where other clinics are held for the benefit of the matriculates of the great the protectioners may enter at any time.

Members of the profession who are visiting New York for a day or two, will be heartily welcomed at the Post Graduate School, and if they desire to attend the clinics, a visitors' ticket good for two days will be furnished them on application to the Superintendent.

#### D. B. ST. JOHN ROOSA, M.D., LL.D., President,

CHARLES B. KELSEY, M.D., Secretary of the Faculty.

ALEXANDER H. CANDLISH, Superintendent.

Physicians coming to the School will please ask for the Superintendent.

THE···

# JACKSON SANATORIUM

## Dansville · Livingston Co. · New York



ESTABLISHED IN 1858

THE attention of Physicians is called to this Institution as one that offers exceptional advantages and attractions. It is under the personal care of a resident staff of regularly educated and experienced physicians, assisted by trained attendants.

Location, 1,200 feet above sea level, in a hillside park, overlooking charming upland and valley views of Genesee region. spring water from rocky heights, nearly identical in mineral properties with the noted springs of Contrexéville, in France. Clear, dry atmosphere, free from fogs

malaria. Thorough drainage and sewerage systems. Delightful walks and drives. Elegant (brick and iron) fire-proof main building and twelve cottages, steam heated and designed to meet every requirement of invalids or seekers of rest and

Extensive apartments for treatment arranged for individual privacy. All forms of fresh and salt water baths, Electricity, Massage, Swedish Movements, Inunction, etc., scientifically administered.

### SUPERIOR CUISINE UNDER SUPERVISION OF MRS. EMMA P. EWING, OF CHAUTAUQUA COOKING SCHOOL

Especial provision for quiet and rest, also for recreation, amusement and regular out-door life.

Freedom from the taxations of fashionable life, and from the excitements and temptations of popular resorts.

Electric Bells, Safety Elevator, Open Fires, Library, Daily Papers, and every appliance for comfort, health and good cheer.

On line of Del Lack. & Western R.R., between New York and Buffalo without

For Illustrated Pamphlet and other information address,

J. ARTHUR JACKSON, Secretary

RED Bone Marrow has been used by the medical profession only a short time, but long enough to prove itself to be a most satisfactory remedy in treating anæmia, chlorosis and all diseases resulting from defective hæmogenesis. Clinical reports prove that thousands of cases that resisted iron, arsenic and other drugs formerly prescribed by physicians in such troubles, yielded promptly after being put upon a reliable marrow preparation. Armour & Co. are preparing an Extract of Red Bone Marrow and offer samples to physicians who are not acquainted with their product. Their facilities for obtaining the fresh medulla are unequalled.

DOCTORS' BILLS MUST BE PAID.— The New York Legislature has under consideration a bill providing for the payment of debts, as follows: "Every executor and administrator must proceed with diligence to pay the debts of the deceased according to the following order: (1) Debts entitled to a preference under the laws of the United States; (2) Taxes assessed on the property of the deceased previous to his death. (3) Debts of the de ceased because of services rendered and materials furnished by physicians, pharmacists, nurses, and under takers. (4) Judgments docketed, and decrees entered against the deceased according to the priority thereof res pectively. (5) All recognizances, bonds, sealed instruments, notes, bills, and unliquidated demands and accounts. Preference shall not be given in the payment of a debt over other debts of the same class, except those specified in the same class. All debts specified in the third class shall be come due upon the death of the deceased and shall be paid within ninety days thereafter.



## DRESSY MEN

## H. & C. BLACHFORD.

83 to 89 King St. E., STORONTO

## LAKEHURST

#### SANITARIUM

‱Oakville

The attention of the medical profession is respectfully drawn to the uniform cess attending the treatment of Alcoholism and Morphine addiction at Oakville A prominent medical man in Toronto within the last few weeks, paid a glowing tribute to its efficacy in the case of one of his patients who had long since lost his susceptibility to the ordinary form of treatment employed, and whose seemed to hang in the balance. Many come to Oakella and who was a lady, to Oakville in the last stages of the malady, yet of these but two cases in four years have proved to be beyond reach of our treatment treatment, a record well deserving the thoughtful consideration of the profession,

For terms, etc., apply to

# MEDICAL SUPERINTENDENT,

Oakville, Ont.



MOTHERS will find a blessing in Pond's Extract during the warm weather. Put a little in a bowl of water and sponge off the little ones' bodies with this mixture. It will cool the heated skin, sooth and quiet their cries. It is healing too, and of great benefit for prickly heat, and improves the kin in every way. Be sure and get the genuine, put up in bottles only, (evclosed in buff wrappers,) by the Pond's Extract Co., New York and London. Note landscape Trade Mark.

EXPERT TESTIMONY IN CRIMINAL TRIALS.—The New York Times, in commenting upon this subject, wisely says: "If public provision is made for expert testimony, it should be in behalf of the court, and for the purpose of getting independent and unbiased evidence for the enlightenment of both judge and jury, and not for the purpose of supporting one side of a case.

Where it is necessary to establish scientific facts, hiring opposing experts to dispute over them is a tedious and costly as well as an unsatisfactory way of accomplishing it. What is needed is entirely competent and disinterested experts to tell the court and jury what the facts are, regardless of their effect upon one side or the other of the trial."

AN INEFFICIENT ARMY.—Venereal diseases keep over three thousand soldiers from performing duty in the English army in India, according to the recent report of the sanitary commissioner to that government. In 1894 sixty-two thousand admissions for venereal disease occurred, or 5.342 total admissions for each one thousand of strength of the whole English army. Thus a small army in itself is constantly incapacitated by diseases which for the most part are preventable.

Advisable always to have a supply in the house.

## VIN MARIANI

THE IDEAL TONIC.

Fortifies

**BODY** AND

Stimulates

BRAIN

Refreshes

Nourishes

Endorsed by eminent physicians everywhere Used in Hospitals, Public and Religious Institutions. Sold by Druggists and Fancy Grocers. Mailed Free, album of autographs of celebrities, by

#### LAWRENCE A. WILSON & CO.

28 and 30 Hospital Street

... MONTREAL

Sole Agents in Canada for

Gold Lack Sec Champagne Wilson's Old Empire Rye Doctor's Special Brandy

Bottled in Cognac by Boutelleau & Co., and prescribed by the medical profession for invalids' use.



## HOTEL CHAMBERLIN

(ACCOMMODATES 700)

Old Point Comfort, Fortress Monroe,

YIRGINIA.

### Headquarters for Army and Navy.



Hot and Cold, Fresh and Salt Water Baths.

Sanitary arrangements and plumbing supervised by Government Engineers.

Cuisine and appointments unexcelled by any hotel in the South.

Sun Parlors on every floor. Winter Palm Garden.

Music every evening, and Entertainments weekly in the large Ball Room.

Canadian people seeking a comfortable home for the Winter months would do well to correspond with the Manager.

#### GEORGE W. SWETT, Manager,

Winter Rates, \$4.00 per day and upwards.

Formerly of Windsor Hotel, Montreal, Canada and Brur-wick Hotel, New York City.

IMPERIAL GRANUM.—A prominent Vermont physician writing to thank the Imperial Granum Company for copies of their famous clinical record, adds the following convincing words as to the merits of their product as a food for children: "I can show a baby that has been reared on-imperial granum-after trying numerous other foods until he was reduced to a mere skeleton—that is now as tough and strong a boy of fourteen months as can be found anywhere."

A RINDERPEST SERUM.—Koch has completed his studies of the rinderpest in South Africa, and has sent word that he is about to return to Berlin with a newly discovered serum which will lessen the force of the disease. In the meantime, he is unable to say whether or not he will be able to prevent animals from being infected with the disease. He has

demonstrated that sheep and horned cattle are the most liable of all animals to contract the disease, and that dogs, monkeys and rodents enjoy complete immunity from it.

Declarations of Cause of In-JURY NOT EVIDENCE.—Whatever the rule may be in other jurisdictions, the Supreme Court of Illinois holds, in Globe Accident Insurance Co. v. Gerisch, November 23, 1896, that the declarations of an insured person, as to the cause of his injury, made to his physicians at different times from several hours to three days after the supposed accident, are not proper or competent evidence in an action brought to recover upon a policy of accident insurance for his death, though had his statements related only to the part of his person that was hurt, his sufferings, symptoms, and the like, it would have been competent evidence.



CAUTION.—Be sure the name S. H. Kennedy, Migr., Johnstown, N.Y., is printed at the bottom of labels. All others are SPURIOUS.

S. H. Kennedy's Concentrated Extract of

#### OAK BARK (QUERCUS ALBA).

"WHITE AND DARK."

Most Valuable Aqueous Astringent known to the medical profession, and superior to anything of its kind made. Dr. J. Marion Sims wrote of it in a personal letter under date of August 12th, 1871, in which he said, "I have used the Extract of White Oak Bark, Q. Alba,' to my entire satisfaction. I gave to one of my professional brethren some of it to test in his practice. After using it, he agreed with me that it was superior as a medicinal to the 'Hemlock Extract Pinus Canadensis.' I bespeak for this new 'Oak Extract, Q. Alba,' a cordial reception by the profession."

S. H. KENNEDY, Mfgr., Johnstown, N.Y.

LYMAN BROS. & CO., Wholesale Agents, TORONTO, ONT.

Corner Queen and Sherbourne Sts. . .

= = Toronto = =

Telephone

...824...

## SON

CHEMIST and DRUGGIST

P.S.—I wish to draw the attention of all Medical men to the fact that I am Making a Specialty of Dispensing Doctors' Prescriptions, and that I use only the Purest Drugs. I can be reached any hour, day or night, by door bell for telephone, when prescriptions can be dispensed and sent out promptly.



Shows the pelvis as it rests on the ordinary saddle.

#### EVERY PHYSICIAN

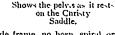
is aware of the danger in riding the ordinary bicycle saddle. Sensitive tissue subject to pressure and rritation causes ure-thritis, prostatitis, prostatic abscess, cistiti, and many other evils well-known to the medical profession.

RIDE AND RECOMMEND THE

#### ANATOMICAL Bicycle Saddle

MARKS CYCLING A PLEASURE. Metal frame, custions for the pelvis bones, sustaining the weight of the body. No ridge to irritate the sensitive parts. Cool and comfortable Endorsed by the leading physicians throughout the U.S.

Price, \$5.00.



MEN'S MODELS,—Two widths, spiral or flat springs, and well padded cushions.

| LADIES' MODELS.—Wide frame, no horn, spiral or and well padded cushions. Our Saddle Booklet, "Bicycle Saddles; From a Physician's Standpoint," sent free.

A. G. SPALDING & BROS.,

New York,

Chicago,

Philadelphia.

#### THE MERCHANT CIGAR STORE\_\_

I am very anxious to have the Medical Profession call upon me and make a trial of my Goods. I keep only the best and most fluely matured goods, in fact my stock is the choicest in the city. I will be pleased to give a Special Discount to Students. I have the finest 5 cent cigar in the Dominion-the "Fletcher's Merchant" Havana Cigar, \$4.50 a box of 100; or, \$2.25 box of 50.

R. A. FLETCHER, 18 King Street East,

Toronto.

## Special Notice to Physicians!


I contract for all kinds of CRUSHED GRANITE and PORTLAND. CEMENT CONGRETE SIDEWALKS and FLOORS.

Drains Repaired on Sanitary Principles.

Estimates Furnished.

- TERMS MODERATE -

W. CUMMING, 739 Gerrard St. East.



Cosy Corners our Specialty

#### BROWN & HUSSEY

Practical Upholsterers Carpet Cleaners Hair Mattresses Renovated

703 YONGE STREET, - - TORONTO

Telephone 3623

I AM well pleased with Resinol as an anti-pruritic, having tested its merits in an obstinate case of pruritus ani and also case of eczema of penis and scrotum. In both cases Resinol gave more prompt relief than any remedy heretofore used.—J. S. Dodge, M.D., Pittsburgh, Pa.

Post-scarlatinal Palsies.—Alekssjeff (*Vratch*) says that palsies are rare sequels of scarlatina; only seven cases, which the author has collected and analyzed, have hitherto been recorded. To these he adds two cases of his own, and on the basis of these nine cases he endeavors to frame a clinical picture of this form of paralysis. The affection appears either as an early or late manifestation. The former occurs almost at the very commencement of the scarlet fever, and is characterized by a great tendency to involve at the same time

both the upper and lower extremities, and is sometimes followed by aphasia. The latter forms do not appear till the end of the third week of illness, and only one-half of the body is affected. In such cases nephritis and endocarditis are usually met with. The prognosis of post-scarlatinal palsies is good, complete recovery generally taking place. Tonics combined with the use of electricity and massage are useful in promoting recovery.

GONORRHIEA IN WOMEN.—In gonorrhoea urethral and vesical irrigation should be made with a solution of potassium permanganate, I per 1,000 to I per 2,000, according to the case. The quantity at each irrigation should be at least one litre. The irrigation should be practised every day, the usual duration of treatment being from ten days to two weeks or thereabout.—Cumston, Med. Record.

#### Exactitude, Excellence and Economy

#### ENGLISH CLINICAL THERMOMETERS

\$4.00

Direct from the Maker

Post Free

. In the Dominion .

\$4.00

Every Thermometer is Tested, and Bears the Maker's Name and Warranty . . . . . .

ALFRED E. DEAN, JR., Thermometer :: Maker ::

To the principal British and Foreign Institutions

73 HATTON GARDEN, LONDON, and 55 Faub'g Poissoniere, Paris

Obtainable of the maker at above addresses, or through the NESB Publishing Co., Ltd., Toronto.



For further particulars see last month's issu



#### UNIVERSITY OF BUFFALO.

MEDICAL DEPARTMENT.

The Fifty-first Regular Session commences September 14, 1896,

AND CONTINUES THIRTY WEEKS.

The lectures will be held in the large, new, three-story building, containing three amphitneatres, and rooms for dispensary patients. Chemical, Pathological, Histological, and Pharmaceutical Laboratories thoroughly equipped with modera conveniences. Instruction by Lectures, Recitations, Laboratory work, and Clinics. Four years' graded course. Clinical advantages unexcelled.

For further particulars and Announcement, address

DR. JOHN PARMENTER, SECRETARY,
University of Buffalo, Buffalo, N.Y.

#### New York Polyclinic and Hospital

HE NEW YORK POLYCLINIC is the oldest post-graduate medical school in America, and was founded with the object of giving physicians who desire to keep abreast of an advancing science opportunities of studying clinically, and according to the latest scientific methods, Medicine and Surgery in all Departments. The school is for graduates only, and practical instruction is given in every branch of the subject. The Clinical Material for every subject is abundant, and Canadian physicians will find the opportunities for either general or special study far superior to those of London. An excellent hospital, filled with interesting cases only, is in connection with the school and in addition the professors are connected with almost all the principal hospitals in the city, thus giving unlimited opportunities to students.

Practical Obstetrics, Clinical Microscopy, Pathology and Bacteriology, are also taught. The regular session lasts from Sept. 25th to June 15th, and physicians can enter at any time.

#### · · · FACULTY · · ·

Surgery-John A. Wyeth, M.D., R. H. M. Dawbarn, M.D., Wm. F. Fluhrer, M.D., G. R. Fowler, M.D., W. W. Van Arsdale, M.D.

Medicine-R. C. M. Page, M.D., W. H. Katzenbach, M.D., J. Adler, M.D.

Gynwcology-W. Gill Wylie, M.D., Paul F. Munde, M.D., Henry C. Coe, M.D., Florian Krug, M.D., J. Riddle Goffe, M.D., W. R. Pryor, M.D.

Eye-David Webster, M.D., W. B. Marple, M.D. Rectum-J. P. Tuttle, M.D.

Orthopædic Surgery—W. R. Townsend, M.D. Diseases of Digestive System—W. W. Van Valzah, M.D.

For Catalogue or information, address

Ear-Oren D. Pomeroy, M.D., J. E. Sheppard, M.D. R. C. Myles, M.D.

Throat and Nose-D. Bryson Delavan, M.D., Jos. W. Gleitsmann, M.D., Morris J. Asch, M.D.

Diseases of Children-L. Emmett Holt, M.D., August Seibert, M.D.

Diseases of the Skin-A. R. Robinson, M.D., Edward B. Bronson, M.D.

Nervous Diseases-Landon Carter Gray, M.D., B. Sachs, M.D.

Obstetrics—Edward A. Ayers, M.D. Intubation—Dillon Brown, M.D.

JOHN GUNN, Superintendent, or, J. RIDDLE GOFFE, M.D., Sccretary,

ARMY MEDICAL VOLUNTEERS FOR THE PLAGUE DISTRICTS .- Many people are surprised to learn that volunteers from the Army Medical Staff are desired for employment in the plague stricken districts in India. They naturally reason: Surely, in the present dearth of army medical candidates, and the seriously undermanned state of the department, so that even strictly military duties have to be thrown into the hands of civil practitioners, it cannot be proposed further to disorganize the Medical Staff by drafting its members away for purely civil duties? Army medical officers may, of course, be ordered to India in any available numbers, and regardless of the efficiency of our army corps at home; but they could hardly be compelled to do purely civil work in combating the plague. Hence, we presume, the call for The present grave emervolunteers. gency in India should bring home to the authorities in the War Office the great risk involved, and the serious responsibility incurred, in allowing the present inefficient and shrunken condition of the Army Medical Service to continue.

METHOD OF PREVENTING DIS-AGREEABLE AFTER - EFFECTS OF ETHER AND CHLOROFORM NARCO-SIS.—Fraenkel uses the following mixture as a hypodermic injection a few moments preceding the administration of an anæsthetic to prevent disagreeable after-effects:

M. Dose, 1½ c. c. Patients then become very sensible to the action of an anæsthetic. In cases of heart lesion this mixture should not be used. —Zeit. fur Prak. Aerste.

#### It is a.....

difficult matter in Accident Insurance to define the term "Total Disability." The

## Double Liability Schedule Policy

issued by the Manufacturers' Guarantee and Accident Co. shows at a glance the indemnity for injuries received, which is payable as soon as the claim is passed, under ordinary circumstances not more than a week elapsing from

## Date of Accident to Issue of Cheque

For further information write to the head office, Toronto, Canada, or apply to your local agent.

# THE TORONTO INCUBATORS AND BROODERS

Awarded SILVER. MEDAL, Toronto Industrial Exhibition, 1895; Also SILVER and BRONZE MEDALS.

米

Are the best machines manufactured for

#### **ARTIFICIALLY**

And rearing all kinds of Domestic Poultry.

HATCHING

Send for descriptive circular and mention this paper. Address the manufacturer,

T. A. WILLITTS,

542 Manning Ave., - TORONTO, CAN.

## For Home and Public Entertainment

—The new "COLUMBIA" GRA-PHOPHONE is without a peer. There is no limit to its versatility. Any sound, musical or otherwise, can be faithfully recorded by the



<sup>6</sup>66666666666666666666666666666

possessor of this marvellous machine, and reproduced indefinitely. The volume of sound can be regulated for drawing room or public entertainments. The "COLUMBIA," fitted with clock-work motor of new design costs only::::::: \$25.

Write to-day for new catalogue.

#### COLUMBIA PHONOGRAPH CO.,

1165, 1167 & 1169 Broadway, New York. DEPT. T. 110 East Balto. St., Baltimore, Md. 919 Penna. Ave., Washington, D.C. 120-722 Olive St., St. Louis, Mo.

The Medical Profession all over Canada are directed to our ABSOLUTELY PERFECT

#### STORAGE BATTERY

We are aware that in the past Storage Batteries have proved almost a fizzle, and have been to the practitioner the cause of much annoyance owing to their having to be constantly recharged. The  $\,\bullet\,$ 

#### JONES & MOORE STORAGE BATTERY

however, is so put together that the more it is used the better the current becomes. We want every doctor in Toronto to call at our premises and see this battery, where it will be found in operation. The price is right, and we know that every physician seeing the instrument will at once purchase.


Jones & Moore Electric Co.

146 YORK STREET, TORONTO, ONT.

NON-EXPERT CAN TESTIFY AS TO THE EXISTENCE OF HYMEN.-The objection was made, in a prosecution for an attempt to commit rape, that a female witness who was asked as to whether, when she made an examination of the child on the Friday after the offence was alleged to have been committed, there was any hymen there, was not competent to testify in relation to a matter of this kind; that it was a matter connected with the anatomy of a human being and that, to be competent, a witness should possess the same intelligence and knowledge that a physician or professor of anatomy does. The witness testified that she thought she knew what the hymen was, and that, if it was what she thought it to be, it was The overruling of the obnot there. jection, the Supreme Court of California holds, in People v. Barney, October 20th, 1896, was an error. Certainly, it says, it cannot be necessary that a witness should be a physician or a skilled physiologist in order to be competent to testify as to the existence or non-existence of any part of the human body, when the matter ban be determined by ocular inspection.—American Med. Jour.

ONE COW'S MILK.—"You must let the baby have one cow's milk to drink every day," said the doctor. "Very well, if you say so, doctor," said the perplexed young mother, "but I really don't see how he is going to hold it all."—Indianapolis Journal.

MIRROR-WRITING.—Professor Richet states in the *Progrès Méd.* that the great genius, Leonardo da Vinci, was accustomed to write in this way. His notes and letters were absolutely illegible until they were held before a mirror.



#### THE "EMPIRE"

Medical or Ordinary Key-board as desired

VISIBLE WRITING, PERMANENT ALIGNMENT

#### MINIMISED KEY-BOARD

28 Keys. 84 Chars.

-)(-

SIMPLICITY . . .

One-third the parts found in others. DURABILITY . . .

Steel parts hardened.
PORTABILITY, only weighs 15 lbs.

#### READ THE FOLLOWING:

126 Mansfield Street, Montreal, Oct. 7th, 1896.

The Williams M'fg Co.

Gentlemen,—I have been using the Empire Typewriter now for nearly a year. It has given me entire satisfaction and I have pleasure in recommending it.

F. R. ENGLAND, M.D.

Montreal, Oct. 23rd, 1896. The Williams M'f'g Co.

DEAR SIRS,—In reference to the "Empire" Typewriting machine sold to me sometime ago, I beg to say that it has proved quite satisfactory.

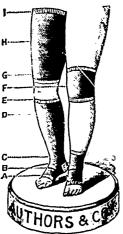
Yours truly,

J. Anderson Springer, M.D.

ONLY \$55.00.

We will send a machine to any Physician upon receipt of the cash, and if, after using it for ten days, it is not found as we represent, return it and we will refund the money.

THE WILLIAMS MANUFACTURING CO., Ltd., MONTREAL.



IF WA TRE-FIRST APPEARANCE of trouble in either the spine, hip or knee joint, or any trouble that can be treated with surgical appliances, the patient were advised to apply to a firm with experience and a reputation for fair, square dealing, it would

be a lasting benefit to the patient, and add to the doctor's success. We have 35 years' experience as manufacturers of surgical appliances, artificial limbs, trusses, etc. Elastic stockings made to order. Crutches, etc.

#### **AUTHORS & COX,**

135 Church Street - -

TORONTO.

#### THE DOCTOR'S ADVICE

is all the more valuable when he recommends the use of the purest and best articles obtainable. Sea Salt bathing is very often recommended, and the best results can only be had by using the purest salt.

## Surf Seasalt

analyzes 99 98/100 per cent. of pure salt, the crystals are as clear as glass, easily dissolved and much more convenient to use than any other brand. All druggists sell it. 5lb. package 15c., 60lb. box \$1.50. TOENTO SALT WORES, 128 Adolaide Strot Eart, 2croto—Importers.



#### Physicians

When you visit New York this summer be sure and stay at the

## EVERETT HOUSE

(B. L. M. Bates, Proprietor)

UNION SQUARE,

New York



Strictly first-class at moderate rates. European plan. New plumbing throughout. This hotel is most convenient to the shopping district of New York.

## Vaccine Farm.

ESTABLISHED 1885.

Pure and Reliable Vaccine Matter always on hand. Orders by mail or otherwise promptly filled.

10 Ivory Points, \$1.00; 5 Ivory Points, 65 cts.; single Points, 20 cts.

Address all orders: VACCINE FARM,
A. STEWART, M.D. Palmerston, Ont.

## BARLEY CRYSTALS

New Diurctic, Renegating Tonic Cereal; also Gluten Dyspepsia Theory, and Diabetes Flour.

Pamphlet and Cooking Camples Free.
Unrivated in America of Europe Ask Dealers, or
Write Farwell & Rhip's, Watertone, N.Y., U.S.A.

## JOSH C. MOOR,

DIRECT ...

#### Wine and Spirit Merchant

#### VERY OLD

Malaga and Marsala Wines. Highly recommended for invalids.

#### SPECIALLY

Old and fully matured **Port** and **Sherry Wines.** (Vintage, 1860.) Sir R. Burnett's world-renown **Orange Bitters**.

#### PURE OLD BRANDIES AND WHISKIES

#### N. JOHNSTON & SONS

Celebrated Clarets and Sauternes, the most reliable and popular. bottled by themselves in the best condition, in Bordeaux, and imported direct at first cost. A full assortment in quarts and pints.

#### CHABLIS', BEAUNE AND MACON BURGUNDIES

All orders from the country promptly attended to.

#### BOTT'S MALT STOUT

TELEPHONE 625

433 Yonge St., Toronto. Ont.

For a PALATABLE
NATURAL

SALINE

APERIENT

## Duncan & Water

Is positively not approached by any other water sold

Procurable from best dealers everywhere, or address proprietors......

#### CALEDONIA SPRINGS,

ONTARIO.

Analysis, etc., on application.

#### J. A. Sutherland,

MANUPACTURER OF

## CABINETS, MANTELS, AND ALL LINES IN ARTISTIC FURNITURE.

Medicine Cases and Office Furniture
Made to Order.

Repairing Promptly Attended to.

#### 409 Spadina Ave., Toronto.

#### The Columbus Phaeton Co.



BUILDERS OF PHAETONS

FOR

Physicians

AT

lower than any other factory in the world. The above cut illustrates our

No. 21, a handsome, practical, inexpensive vehicle. Ball-bearing axles, with rubber or pacumatic tires, when desired. Send for our art catalogue showing other styles also.

The Columbus Phaeton Co., Columbus, Ohio.

#### SANMETTO GENITO-URINARY DISEASES.

A Scientific Blending of True Santal and Saw Palmetto in a Pleasant Aromatic Vehicle.

A Vitalizing Tonic to the Reproductive System.

SPECIALLY VALUABLE IN PROSTATIC TROUBLES OF OLD MEN-IRRITABLE BLADDER-CYSTITIS-URETHRITIS-PRE-SENILITY.

DOSE:-One Yeaspoonful Four Times a Day.

OD CHEM. CO., NEW YORK.

and a stranger of a stranger of a stranger of a stranger of the stranger of the stranger of the stranger of the



Commends itself especially to physicians because it is scientifically constructed upon nature's own lices. Exact impressions of the human anatomy have been obtained in modelling-clay by riders actually propelling a wheel, and from these impressions the models have been constructed, each sions the models have been constructed, each model being a composite type representing the average physical conformation of a large number of people of about the same proportions. The base of people of about the same proportions. The base over with leather, a layer of the best wool felt under the pelvic bones, these openings are bridged over with leather, a layer of the best wool felt being placed over and the whole covered with soft Goat, Kangaroo or Pigskin leather. All paris guaranteed. Special discount given to physicians for saddles for their own use.

PRICE, \$5.00 EACH.

GORMULLY & JEFFERY MFG. CO., 939-945 Eighth Avenue, NEW YORK

#### THE Bennett & Wright Co., Limited

CONTRACTORS FOR

Steam and Hot Water Heating, Sanitary Plumbing, Gas and Electric Fixtures\_

72 QUEEN STREET EAST

TORONTO

#### Elliott Illustrating Co.

Satisfaction Guaranteed. 25 Years' Experience.

PHOTOGRAPHERS, PHOTO-ENGRAVERS, DESIGNERS, WOOD-ENGRAVERS, ETC.

If you require anything in our line write for prices and suggestions, which will be cheerfully given. Best methods. Low Prices.

Illustrations of all kinds for advertising purposes.

31 KING STREET EAST, TORONTO.

CUSTOM WORK A SPECIALTY.

355 YONGE STREET TORONTO

### ACDONALD.

N.B.-I have in the past done a large trade with the medical men, and will be most pleased to have them call upon me in the future. They will find my prices right :::::::

Merchant Tailor.

## STR. EMPRESS OF INDIA AND GRAND TRUNK RY. SYSTEM

Daily from Geddes' Wharf, foot of Yonge Si., at 7.40 c.m. and 3.20 p.m. for

Family Book Tickets for sale at low rates. Lowest rates quoted to excursion committees. Tickets at principal outces and at office on wharf & & &

TELEPHONE 260.

## St. Catharines Niagara Falls Buffalo

AND ALL POINTS EAST AND WEST.

7.40 a.m. trip commences June 19th.

LAKE ONTARIO NAVIGATION Co., LTD.,

A. W. HEPBURN, MANAGER, PICTON, ONT.

## The Best Medicine

Is a pleasant trip over



#### CINCINNATI, HAMILTON & DAYTON RY.

0000

DETROIT AND TOLEDO

To Cincinnati, Dayton, Indianapolis.

THE GREAT SOUTH-BOUND SHORT LINE.

NEW ORLEANS, THE CAROLINAS, FLORIDA.

We are a Half a Day the Shortest Line.

0000

For information write to

D. S. WAGSTAFF, General Northern Agent, DETROIT, MICH.

C. G. WALTO, General Hanager.

D. G. EDWARDS, Pass. Traffic Clanager CINCINNATI. O.

#### THE WABASH RAILROAD

With its superb and magnificent through car service, is now acknowledged to be the most perfect railway system in the world. It is the great winter tourist route to the south and west, including the famous

Hot Springs of Arkansas, Old Mexico, the Egypt of the New World, Texas and California, the land of sunshine and flowers.

Passengers going by the Wabash reach their destination hours in advance of other lines.

The Wabash Santa Fe Special, leaving Chicago every Wednesday and Saturday at 6 p.m. and St. Louis same evening at 9 p.m., reaching Los Angeles in just three days. This the best California service in existence.

Full particulars from any railroad agent, or

J. A. RICHARDSON, Canadian Passenger Agent,

North-east corner King and Yonge Streets, TORONTO.

## Confederation



### Life Association

HEAD OFFICE, TORONTO

YOU will feel better off in every way if you have underneath you the all-sustaining arms of Life Insurance. A Policy not only affords the best security, but actually dispels care, and so by lessening friction increases the length of life. The Unconditional Accumulative Policy issued by the Confederation Life Association provides for extended insurance, paid-up policies and cash surrender values, and is in fact a model contract. For full particulars send to the Head Office, or to any of the Company's Agents.

W. C. MACDONALD,

Actuary.

J. K. MACDONALD,

Managing Director.

## **Antitoxins**:

#### GIBIER'S

#### Diphtheria, Streptococcus, Tuberculosis, Tetanus. Venomous.

The following is the testimony as to the efficiency of the Antitoxin manufactured by the New York Pasteur Institute, from the records of the Health Board of Sheboygan, Wis., for the year ending October 1, 1896:

"Total number of cases of diphtheria, 111.

Treated without Antitoxin, 51.

Of these died, 12. Percentage of mortality without Antitoxin, 23.53.

Treated with Antitoxin, 60. Of these died, 7. Percentage of mortality with Antitoxin, 11.66.

"This record gives the results of cases treated by the different physicians of Sheboygan in private practice, Gibier's Antitoxin being used exclusively."

No Antiseptics are Used in these Serums.

#### Manufacturing Chemists,

Sole Agents for United States and Canada. Literature and Prices upon Application.

Saratoga Springs, N.Y.

Branch Laboratory, Mille Roches, Ont., Kezar & Bennett, Agents.

#### MEDICAL COLLEGE. RUSH

Medical Department of Lake Forest University.

#### FACULTY.

EPHRAIM INGALS, M.D., Emeritus Professor of Materia Medica and Medical Jurisprudence.

Dalaskie Miller, Ph.D., M.D. Emeritus Professor of Obstetrics and Diseases of Ohildren.

EDWARD L. HOLMES, A.M., M.D., Pres't. Professor of Diseases of the Eye and Ear, 31 Washington Street.

HENRY M. LYMAN, A.M., M.D.
Professor of the Principles and Practice of Medicine, 200 Ashland Roulevard.

JAMES H. ETHERIDGE, A.M., M.D., Secretary. Professor of Obstetrics and Gynecology, 31 Washington Street.

WALTER S. HAINES, A.M., M.D.
Professor of Chemistry, Pharmacy and Toxicology,
Rush Medical College.

J. NEVINS HYDE, A.M., M.D. Professor of Skin and Venereal Diseases, 240 Wabash Avenue.

NORMAN BRIDGE, A.M., M.D.
Professor of Clinical Medicine and Physical Diagnosia, Los Angeles, Cal.

ARTHUR DEAN BEVAN, M.D.
Professor of Anatomy, Rush Medical College.

NICHOLAS SENN, M.D., Pn.D.
Professor of the Practice of Surgery and Clinical
Surgery Rush Medical College.

JOHN B. HAMILTON, M.D., LL.D. Professor of the Principles of Surgery and Clinical Surgery, Rush Medical College.

DANIEL R. BROWER, M.D.
Professor of Mental Diseases, Materica Medica and Therapeutics, 34 Washington Street.

TRUMAN W. BROPHY, M.D. D.D.S.
Professor of Dental Pathology and Surgery, 96 State Street.

E. FLETCHER INGALS, A.M., M.D. Professor of Laryngology, 34 Washington Street.

The Regular Annual Session of Lectures will begin the last of September yearly, and will continue eight months. The requirements for entering the College and for obtaining the degree are fully described in the annual announce teach, which will be sent to any address upon application.

The Clinical and Hospital facilities for instruction are unusually large.

For further information address the Secretary,

#### DR. J. H. ETHERIDGE,

1634 Michigan Ave., CHICAGO, ILL