# **Pages Missing**

# DOMINION MEDICAL MONTHLY

AND

# ONTARIO MEDICAL JOURNAL

BEATTIE NESBITT, B.A., M.D., F.C.S., LOND.

VOLUMES VIII AND IX.

TORONTO:

OFFICE OF THE DOMINION MEDICAL MONTHLY.

CONFEDERATION LIFE BUILDING.

# CONTENTS FOR VOLS. VIII AND IX.

ORIGINAL ARTICLES.	ran
Etiology and Treatment of Asthma • • • 808	Ontario Medical Association, The 431, 519
	Pharmacy in Germany 167 Pork Packers' Pepsin 167
Chronic Inflammation of the Bladder and its Treat-	
ment	Pharmacologist, The 693
Colles Fracture 123	Prescription, The 830
Chloroform Amesthesia 314	l'erforating of Typhoid Ulcer
Diphtheria and its Treatment 29	•
Difficult Labors • • • • • 481	Quite Correct • • • • • • • • • • • • • • • • • • •
Fibroid Tumors 393	Rusty Nalls and Lockjaw 60
Hydrophobia rersus Common Sense 885	Salicylate of Methyl 01
Nasai Polypi 305	Substitution • • • • • • • • 163
	Smallpox Scare, Tho 690
Ostcosarcoma 121	Salicylate of Soda and Nursing 838
Ovanian Cyst Ending in Suppuration · 296	Use of the Stomach and Rectal Tube in Children . 59
Relation of the Physician to the Public, The 217	University Reorganization, Tue 43
Radical Cure of Inguinal Hernia in Child Five and	Urates of Organic Basis, The Soluble in Water • • 876
a Half Months Old 224	Word to Medical Students, A 877
Rational Treatment of Post Partum Homorrhage . 311	
Relationship of the Medical Man to the State 804	SPECIAL SELECTIONS.
Some of the Untoward Effects Produced by the Ad-	Acne Rosacea, The Treatment of 416
ministration of the Bromide Compounds 569	Acroparasthesia · · · · · · · 153
Some Remarks regarding Climate · · · 297	Asthma, A Prescription for 907
Surgical Treatment of Obstruction of the Bowels,	After-pains 101
The • • • • • • 841	Against Illegal Practitioners 255
Some Interesting Surgical Cases 845	Appendicitis, Lumbollise Incision in the Treatment
Vaginal Section 657	of Suppurative 869
Vaginal Section (Clinical Report) 812	An Address on the Value of Pathological Research - 320 Alimentary Albumosurin - 338
	Alimentary Albumosurin 338 Airol, Dermatol and Iodoform 416
EDITORIAL.	Army Medical Examination, The
Absorption and Elimination of Drugs, The - 834	Arthritis Deformans, Cause of Deformity in 310
Absorption and Elimination of Drugs, The - 834 Asthma 833	Alloxur Bodies and Leukomia 423
	Abortion, etc., Steaming of the Uterus in Septic Con-
British Medical Association, The 007	ditions Following
Business of Medicine, The 924	Aural and Nasal Humorrhage in Bright's Disease - 423
Combatant and Non-Combatant Staff, The 252	Abdominal Section for Perforation in Typhoid - 427
County Health Officer, The 342	Antitoxine, New Method for Preparing 338
Case of Dr. Hamilton, The 429	Arecoline as a Troniacide 823
Choice of an Amasthetic, The · · · · 923	Anæsthesia, A Research upon 800
Death of Dr. Strange, The 520	Aortic Aneurysın 870
Dangers of Chlorate of Potassium, The 856	Atresia Vaginz, Operation for 58  Action of the Bacterium Coli Commune on the En-
	donotrium 870
Experiments in Tuberculosis 431	Adhesive Plaster for a "Stitch in the Side" 870
Editorial Notes 62, 253, 603, 837 880	
For and Against the Bicycle 168	Bicycle "Caveats" 53
Factionism 430	Blennostasine, Preliminary Note on 156
	Battle of the Clubs, The 143 Bacteriology of Baldness 408
Municipal Public Health Laboratory, A 251	Bacteriology of Baldness 408 Bicycle, Woman and the 138
Medical Experts · · · · · 60	Burns on the Evolution of the Modern Treatment of
Military Medical Service, The 166	Goitre 59
Medical Societies 925	Babies Deserted
New Health Regulations 341	Bites, Treatment for Insects
Nutritive Value of the Different Pertones, On the - 835	Bromides, Poisonous Effects of 42:

SPECIAL SELECTIONS(CONTO.)	mi tot de Manda Name Basenes for Oblaining on
PAGR	Diphtheria Toxin, New Process for Obtaining an Extra Toxic - 500
Bronchitis, The Treatment of Chronic	Dispensing Calomel with Sugar and Milk • • • 16
Billary Colic, Puerperal 423	Diagnosis of Typhoid Fover and Wulal's Test, The . 33
Behaviour of Human Milk to Diphtheria Toxin - 807	Direct Insufflation of the Newborn with the Steth-
Blood, A Simple Method of Distinguishing Disbetic	oscope · · · · · · · · · · · · · · · · · · ·
from Non-Diabetic 417	Diarrhera in Prognancy, Nervous 873
Brewer's Yeast in the Treatment of Diabetes Mellitus 869	Disinfection 40
man and the state of the state	Dilatation of the Stomach
Changes in the Cord in Pernicious Anamia 46	Dismal Swamp, The 829
Cough (Pharyngeal) In Children 152 Contra Indications of Salicylic Treatment in Acute	Dover's Powder, Value of S5
Itheumatism 53	Decomposition of Chloroform and sickness, Note on - Io
Cocaine Amesthesia	Dilated Stomach, Treatment of
Contribution to the Physiology and Therapeutics of	Deformity in Arthritis Deformans, Cause of 34
the Kidneys · · · · · · · · 57	Disinfection of Typhoid Exercts
	Diphtherite Affections of the Heart 86
Certain Features in the Prognosis of Pneumonia - 148 Case of Tetanus Treated with Antitetanic Scrum-	Dovelopment of Fruit Flavors · · · · · 87
Recovery 160	De la compositione de l'acceptance de la compositione de la compositio
•	Eclampsia, Treatment of · · · · · · 15.
Chloroform and Sickness, A Note on Decomposition of 586 Chemistry of the Respiration in Diagnosis and Thera-	Etiology of Alimentary, Olycosuria and Diabetes - 150
peaties	Eucame as a Sustitute for Cocaine · · · · 15
Cordinization 161	Emetics
Cancer and High Feeding 161	Expediency of the Change from Municipal to County
Case of Very Extensive Skin Grafting after the	Medical Health Officers for Promoting Efficiency and Economy in the Public Health Service, The - 22
Method of Thierscha 242	Experimental Eclampsia 33
Conjunctive, Mycosis of the	Epilepsy, Surgical Treatment of Traumatic Jacksonian 5
Cocoa Wine and Its Dangers 247	Priology of Mastiria
Case of Marked Intolerance of Salicylate of Sodium, A	Etiology of Mastitis 42 Etiology of Asthma 60
Cocaine Debauchery 219	Effects of Small Calibre Bullets as used in Military
Clinical and Bacteriological Diagnosis of Diphtheria - 329	Arms, The · · · · · · 42
Cardiae Disease, Practical Conclusions Based on Five	Ethics and Economics of Proprietary Preparations, The 49
Hundred Cases of 256	Erect Posture and the Pre-eminence of Man - 82
Cause of Deformity in Arthritis Deformans - 310	Etiology of Lead Poisoning 86
Cocaine Anaethesia 340 Chloroform and the Heart 411	Eclampsia (Puerperal), Its Itiology and Treatment - 24
Colored Spectacles - · · · · · · · · · · · · · · · · · ·	Epilepsy, The Treatment of 42  Endometritis, On Senile 69
Cerebro-Spinal Meningitis 421	Endometritis, On Senile 69
Carbonate of Soda 421	Flatulence, Treatment of 15
Chronic Bronchitis, The Treatment of 509	Feeding of Young Infants During the First Year, The
Condensed Milk, Its Use and Limitations in Infant	Fresh Air for Consumptive Children 14
Feeding 512	Female Inebriety 41 Formal 42
Causation of Chloroform Syncope, The · · · 675	Formol 42
Chlorosis, The Treatment of · · · · - 876	Formaldehyde 50
Chloroform, Paralysis after 860	Future of the Army Medical Service, The 85
Cholera, A Summary of Dr. Waldmar Hoffkin's Work	Formaldehyde for the Disinfection of Apartments, etc. 87
Against	Fractures, Massage and Movements in Treatment of - 42
Cerebral Hamorrhage, The Treatment of 903 Crime, Treatment of 918	Gout, The Treatment of
Cases of Anamia Following Diarrhoa 685	Gonococcus and Meningococcus 16
Congenital Transverse Division of the Glans Penis - 687	Gualacol in Puerperal Eclampsia 42
Carbolle Acid Gangrene · · · · · 822	Gonorrhea in Women from a Medico-Legal Standpoint 60
Cold Drinks 824	Gastro-Intestinal and Hepatic Relations of Gout - 67
Causation of the Presystolic Murmur, The 826	General Paralysis of Diabetes Origin 82
Chlorosis - · · · · · · · · S23	Goat's Milk as a Food for Children 87
Caffetannic Acid • • • • • 832	
Charity Abuse, The · · · · · · 854	Human Breast-milk 57
Coryza, Treatment of · · · · · · S02	Heart, Radiography of the
Cut Throat, Remarks on the Treatment of · · · - 518	Hydrocele with Carbolic Acid Water, Treatment of 87
Chloroform vs. Ether 908	Hour of Death, The 3
Cirrhosis of the Liver · · · · · · · · · · · · · S63	Hadriatic Treatment of Typhoid Fever, The - 33
Diphtheria Antitoxin 35	Has the Physician Ever the Right to Terminate Life? 40
Diphtheria Antitoxin 35 Diphtheria Toxin, Behaviour of Human Milk to - 867	Hamorrhage, The Treatment of Cerebral 90 Hernia, The Treament of Umbilical 33
Diabetes Mellitus 48	Hygiene of the Barber's Shop 51
Diabetes and Cirrhosis of the Liver 51	Healthfulness of Orying for Infants, 83
Deduction, A Plausible 159	Hydramnion and One Yelk Twins, 87
Dangers of Scorehing · · · · · 58	Hiematuria in Chronic Nephritis 92

SPECIA , SELECTIONS, -(CONT'D.)	rag
PAGE	Observations on the Anticipation of Post-Partum
Intubation in Children, Technics of, Some Remarks	Hemorrhago with Remarks on the Action of the
on the Time for Operation and After Treatment - 53	Ergot on Pregnant Women
Infectious Disease at 2 Shellfish • • • • 41	Oxysontonin
Insufficiency of the Bacteriological Diagnosis of	Oxidising Power of Animal Charcoal
Diphtheria 157	December of the New
Insect Bites, Treatment for	Psychology, The New
Injections of Iodine in Surgical T berculosis - 102	Progress in Cathography, On 41
Infentious Character of Rheumatism, The 424	Physician of the Near Future, The
Iritis and Its Treatment	Peritonitis in Typhoid Faver Puerperal Infection, Premonitory Symptoms of 86
Influenza, Nervous Complications of	
Infantile Paralysis, Treatment of	
Infantile Dyspepsia, Its Prophylaxis, Results and	Pharyngeal Cough in Children 15 Preliminary Note on Blennostasine 15
Treatment	Plausible Deduction, A
Immunity of Poisons 694 Infantile Diarrhea 690	Practical Treatment for Typhold Fever . 10
Indigestion of Breast-fed Infants	Prevention of Tuberculosis, The
Intestinal Antisopsis	Puerperal Eclampsia, Its Etiology and Treatment - 24
Interprovincial Registration, On	Practical Conclusions Based on Five Hundred Cases
Intubation in the Treatment of Diphtheria in Children 873	of Cardine Disease
Internal Medicine as a Vocation · · · · - 897	Puerperal Convulsions, Prevention of
Incontinence of Urine in Children	Plague, Tho
on the control of the	Plague in India
Juglans Bark	Porro's Supravaginal Amputation of the Uterus for
****	Uncontrollable Hamorringe
Lithia Water 164	Puerperal Biliary Colio 423
Lathyrism	Poisonous Effects of Bromides
Lesions Produced by Thyrold Extract 826	Precedence of Departmental Officers
Lumbar Puncture	Peculiarities of the Surgical Diseases and Injuries of
Lumboiliae Incision in the Treatment of Suppurative	the Posterior Region of the Neck
Appendicitie S68	Preparations of Iron in the Treatment of Chlorosis
Viscosia of the Continuation	and Anomia 688
Mycosis of the Conjunctive	Prophylactic Injection of Behring's Serum 820
Midwives Registration Bill	Pathological Research, An Address on the Value of - 300
Municipal Supervision of Tuberculous Disease in New	Pregnancy and Fibroids
York	Paralysis after Chloroform 860
York	Premonitory Symptoms of Puerperal Infection 866
Massage and Movements in Treatment of Fractures - 420	Plague, The · · · · · · 867
Meat Extraces	Prescription for Asthma, A - · · · · · · 007
Middle Ear, Operative Treatment of Chronic Inflam-	Dadlermanha Asha Wara
mation of · · · · - · S69	Radiography of the Heart
Microbe of Yellow Fever, The	Renapuncture in the Treatment of Albuminuria . 43
Methylene Blue in the Diagnosis of Renal Permea-	Roentgen Rays
bility 857	Rhus Toxicodendron in Muscular Rheumatism - 61 Rigors in Children
Medical Men and their Health	
Microbe of Ambergris	
Necessity of New Methods of Early Diagnosis in	7
Tubercular Disease	
New Tuberculin, The	Results of One Hundred and Forty Seven Operations
Nihilism, Therapeutic	for Retroversion of the Uterus 603
Notes on the Treatment of Diphtheria 138	Review of Recent Experiences in Thyroid Treat-
New Treatment for Sprained Ankles 148	
Necessity for Strict Dieting in Skin Diseases 102	Domentes on the March of the control
New Method of Preparing Diphtheria Antitoxine - 338	Reports of Committee on the Serum Diagnosis of
Non-Ligation of Umbilical Cord 426	Thurst als France
New Process for Obtaining an Extra-Toxic Diphtheria	Detained Manage Manage
Toxin 500	0 1 4 4 4 4
Veuritis, Puerperal 691	Descend and the state of the st
Note on Decomposition of Chloroform and Sickness, A 506	Research upon Anasthesia, A 860
right Sweats 691	Senile Endometricis, On
Servous Complications of Influenza 868	Summary of Dr. Waldmar Hoffkin's Work Against
Vervous Diarrhœa in Pregnancy 875	Cholera, A
Jeuron, The 913	Strangulated Hernia in Infancy or Early Childhood,
Sumber of Physicians and Medical Schools in the	Six Cases of 603
United States 919	Surgeon's Company in 1798, The
phthalmia, Purulent 682	Sciatica by Compression, Treatment of 103
	Serum Treetmans of Symbilia and Considering Miles

SPECIAL SELECTIONS(CONT'D.)	TUAT
PAGE	Treatment of Crime · · · · · · 918
Surgical Treatment of Traumatic Jacksonian Epi-	Typhon: Fever, Practical Treatment for 161
lepsy 55	•
Social Purity and Marriage 146	Ulcerative Endocarditis Successfully Treated by
Sprained Ankles, New Treatment for	Antistreptococcic Serum · · · 40
Study of the Renal Circulation with the Roentgen - 256	Umbilical Hernia, The Treatment of · · · · 330
Scrum Diagnosis, Two Hundred Cases of 872	Umbilical Cord, Non-Ligation · · · 420
Suppositories 424	Uncontrollable Vomiting of Pregnancy, The Treat-
Supraranel Extract in Addison's Disease 428	ment of 694
Surgery of the Lung 507	Use of Diphtheria Antitoxin, The 163
Stomach, On the Treatment of Dilated - 910	United States Pharmacoposia 419
Steaming of the Uterus in Septic Conditions Follow-	Vaccine Verus in Liquid Form 50
Ing Abortion, Etc 686	Vaccine Verus in Liquid Form 50 Vinegar as an Antidote to Carl olic Acid 55
Serum, Prophylactic Injection of Behring's - \$20	
Suppressing the Dispensary Abuse 689	Venescetion 130 Ventrofixation 600
Soldering Aluminum	Value of Dover's Powder
Swelling of the Parotids in Uramia, 828	Victorian Order of Nurses, The 914
Serum Treatment of Diphtheria	Victorian Order of Nurses Discussed 917
Some Points of Preventive Treatment in the Diseases	
of Women S66	Vomiting os Pregnancy, Treatment of the Uncontrollable
Somatose in the Treatment of Persistent Vomiting of	
Pregnancy after Anæsthesia 874	Vomiting of Pregnancy After Anasthesia, Somatose in the Treatment of Persistent
<b>-</b>	in the Treatment of Persistent S74
Skin Diseases, Necessity for Strict Dieting in 138	Women and the Bicycle 134
Should Ministers Pay Doctors? 915	Wrinkles in Through-and-Through Drainage - 688
	The state of the s
Typhoid Fever 250	X-Ray Method of Examining the Heart 147
Tuberculin, The New 827	X-Ray Tubes
Therapy of Veratum Viride 32	
Treatment of Retained Menses 52	Yellow Fever, The Microbe of · · · - 831
Techniques of Intubation in Children, Some Remarks	
on the time for Operation and After Treatment - 55	MISCELLANEOUS.
Thyroid Extract, Lesions Produced by 826	
Treatment of Flatulence 56	Albuminuria in Gonorrhœa 434
Therapeutic Nihilism 151	A Case of Leprosy in Baltimore 614
Tetany following Scarlatina 156	A Respiratory Symptom of Tobacco Poisonir 600
Treatment of Eclampsia 158	Emotional Dyspepsia 698
Tuberculosis, Prevention of 145	Dinononar Dyspepsia
Temperature as an Element in Prognosis 150	Nansen and the Prevention of Scurvy 525
Treatment of Sciatica by Compression, The 163	
Treatment of Umbilical Hernia, The 336	Obstruction of the Lachrymal Duct in Newborn
"Tic Douloureux," Facial Neuralgia and Migraine - 416	Children 433
Tetanus Antitoxine 694	Overstudy in Young Girls 699
Treatment of the Uncontrollable Vomiting of Preg-	
nancy 694	Pathogeny of Relapsing Appendicitis 92
Treatment of Acne Rosacea 419	Syphilis of the Heart 697
Thyreoantitoxin 420	Serum Treatment of the Plague 52:
Typhoid Fever, Peritonitis in 53	Scientific Treatment for Sick People 34
Treatment of Epilepsy 427	Scientific Treatment for Sick Leopie
Tetanus Treated with Antitetanic Serum Recovery,	The Active Principal of the Thyroid 433
Case of 150	The Toxic Action of Acetylene 43
Taka-Diastase, Its uses in Certain Forms of Dyspep-	Tuberculosis Treated by the Salts of the Blood 43
sia and Gout 499	The Cause of Pain in Chronic Appendicitis - 43
Treatment of Chronic Bronchitis, The 509	The "Scrofulous" Kidney 610
Treatment of Gout 673	The Influence of the Thyrcoid Gland, and that of
Toxins and Antitoxins 692	the Testicles on the Stature 92
Treatment for Insects' Bites S31	The Spitting Nuisance 92
Typhoid Fever, Report of Committee on the Serum	The spioning transance
Diagnosis of 819	
	THE PHYSICIAN'S LIBRARY.
Treatment of Coryza	A Vest-Pocket Call List and Record 6
Treatment of Infantile Paralysis 864	
Testing Egg Albumin 872	Anomalies and Curiosities of Mediciae
	Anomalies and Curiosities of Medicine 6  A Manual of Symbilis and the Veneral Diseases - 25
Two Hundred Cases of Serum Diagnosis 872	A Manual of Syphilis and the Venercal Diseases - 25
Treatment of Hydrocile with Carbolic-acid Water - S74	A Manual of Syphilis and the Venereal Diseases - 25 An International Encyclopedia of Modern Medical
Treatment of Hydrocile with Carbolic acid Water - S74 Treatment of Chlorosis, The	A Manual of Syphilis and the Venereal Diseases - 25 An International Encyclopedia of Modern Medical Science 16
Treatment of Hydrocile with Carbolic acid Water . S74 Treatment of Chlorosis, The	A Manual of Syphilis and the Venereal Diseases - 25 An International Encyclopedia of Modern Medical Science 16 A System of Medicine 25
Treatment of Hydrocile with Carbolic acid Water - S74 Treatment of Chlorosis, The	A Manual of Syphilis and the Venereal Diseases - 25 An International Encyclopedia of Modern Medical Science 16

THE RHYSICIANS LIBRARY,-(CONT D.)	REPORTS OF SOCIETIES.
Appleton's Popular Science Monthly	British Association, The fora, 492 Bruce and Grey Medical Association 502 Bay of Quinte Association Meeting 853
Cutaneous Medicine, A Systematic Treatise on Dis-	Chatham Medical and Surgical Society 133, 810, 486, 817 Canadian Medical Association 814
eases of the Skin · · · · · · · · · · · · · · · · · · ·	Huron Medical Association · · · 319, 400, 660, 852
Disorders of Digestion in Infancy and Childhood 402	Lampton County Association 226, 849
Deformities, a Treatise on Orthopædic Surgery - 63  Lectures on Malarial Fevers - 881	Medical Council Confer
Lectures on Majariai Fevers 881	Mississippi Medical Association •
Military Cycling in the Rocky Mountains - 255	Niagara District Medical Association 600, 897
Reference Book of Practical Therapeutics by Various	Ontario Medical Association, Annual Meeting 480
Authors	Toronto Medical Society
Rontgen and Phenomena of the Anode and Cathode 64	•
Spinal Caries 925	Waterloo and Wellington Counties Medical Associa- tion - 810
Twentieth Century Practice, Vol. VII 63	COLLEGE NOTES.
The Physician's Perfect Call List and Record 63	Trinity · · · · · · · · · · · · · · · · · · ·
Twentieth Century Practice, Vol. X	Medical Faculty—Toronto University - SS3
The American Year Book of Medicine and Surgery,	OBITUARY.
1896 254	Dr. S. S. Murray
The Physician's Vest-Pocket Formula Book - 255 The International Medical Annual and Practitioner's Index - 432	CORRESPONDENCE · · · · 521, 600
The Practice of Medicine 433	BRITISH MEDICAL ASSOCIATION
Twentieth Century Practice, Vol. IX 522 The Action of Medicines 839	COLUMN - 31, 132, 225, 317, 398, 485, 579 (Whole Number September).
Twentieth Centuary Practice, Vol. XI SSO Twentieth Century Practice, Vol. XII 926	PERSONALS

# LIST OF CONTRIBUTORS

TO

# Vols. VIII AND IX.

- J. F. W. Ross, M.D., Toronto, Ont.
- ALEX. TAYLOR, M.D., Goderich, Ont.
- C. R. CHARTERIS, M.D., Chatham, Ont.
- C. M. STOCKWELL, M.D., Walkerville, Ont.
- A. MACLEAN, M.D., Sarnia, Ont.
- ERNEST HALL, M.D., Victoria, B.C.
- G. ARCHIE STOCKWELL, M.D., Walkerville, Ont.
- JOHN R. HAMILTON, M.D., Port Dover, Ont.
- J. DUNCAN, M.D., Chatham, Ont.
- J. W. SHAW, M.D., Clinton, Ont.
- A. B. STEWART, M.D., Duck Lake, N.W.T.
- D. G. FLEMING, M.D., Chatham, Ont.
- F. H. S. AMES, M.D., Denver, Col.
- J. E. HETT, M.D., Berlin, Ont.
- HAL. C. WYMAN, M.D., Detroit, Mich.
- JAMES NEWELL, M.D., Watford, Ont.



# If there is Anything in Rubber . . .

that you want but cannot procure through your local druggist or instrument dealer, write us. We make many articles that are not catalogued, and give careful attention to the manufacture of special articles in rubber.

### SOME OF OUR SPECIALTIES

Operating Pads and Aprons,

Invalid Rings and Bed Pans,

Air and Water Bed

Urinals and Catheters.

# Alpha Rubber Co., Ltd.

An Illustrated Catalogue sent on application.

. . MONTREAL

# A Superior Antiseptic Dressing for Wounds.

SANTA BARBARA, CAL., NOV. 27TH, 1894.

POND'S EXTRACT CO.:

Gentlemen:—I have been using Pond's Extract in my practice for twenty years and I frequently have the experience you mention in the The apeutic Gazette of druggists insisting that they can put up as good as yours. Well, I don't believe it and I want you to send me a bottle so I can test it to my own satisfaction. I use it almost entirely as an antiseptic dressing in all kinds of wounds. I combine it as follows:

Si, —Use it with absorbent cotton on any wound that you can get at and it makes .he cleanest, most soothing and most effective cicatrisant I ever used, and I have had a great deal of railroad surgery and in the army and mining camps. I think it far superior to Listerine or any antiseptic known. You get the antiseptic effect from the Pond's Extract and Carbolic Acid and the affinity glycerine has for water relieves all inflammation, suppuration and pain. After saturating absorbent cotton with the mixture and carefully applying to the wound you exclude the air entirely and almost hermetically seal the wound. Get some of your medical friends to try this. Pond's Extract is very good in second stage of gonorrhœa as an injection.

Respectfully,

F. G. FLOURNOY, M.D.

# PANOPEPTON as a nutrient in surgical operations.

PATINT, MALE, AGE 61 YEARS.

- "Collapse following operation for strangulated hernia. For
- "three weeks following the operation, there was complete
- "collapse, the man knowing nothing for fifteen days. Under
- "the care of two skilled nurses, Mr. B. was bathed every two
- "hours with alcohol and for sole nutriment for three weeks
- "took Panopepton in tablespoonful doses. Most of the
- "time every hour and the rest of the time every two hours.
- "Recovery was excellent and the patient is now at his usual

"occupation as Principal of Schools."

JULY 24TH, 1896.

### PANOPEPTON

Bread and Beef Peptone made by

FAIRCHILD BROS & FOSTER,

NEW YORK.

# JOSH C. MOOR,

DIRECT . .

# Wine and Spirit Merchant

# VERY OLD

Malaga and Marsala Wines. Highly recommended for invalids.

# SPECIALLY

Old and fully matured **Port** and **Sherry Wines.** (Vintago, 1860.) Sir R. Burnett's world-renown **Orange Bitters**.

# PURE OLD BRANDIES AND WHISKIES

# N. JOHNSTON & SONS

Celebrated Clarets and Sauternes, the most reliable and popular. bottled by themselves in the best condition, in Bordeaux, and imported direct at first cost. A full assortment in quarts and pints.

# CHABLIS', BEAUNE AND MACON BURGUNDIES

All orders from the country promptly attended to.

### BOTT'S MALT STOUT

433 Yonge St., Toronto, Ont.

TELEPHONE 625

# CONTENTS.

Original Articles— Practical Notes.—Chronic Inflammation of the Bladder and its Treatment. By J. F. W. Ross, M.D., Toronto, Ont.	i	Special Soloctions (Continued) -  Dangers of "Scorohing" - Operation for Afresia Vaging, - Vinegar as an Antidoto to Carbolic Acid	3.61 2.61
Diphtheria and its Treatment. By Alex. Taylor, M.D., Goderich, Out.  British Modical Association Column— Montreal Meeting.  Special Selections— Therapy of Veratrum Viride. By John M.	29 31	Editorial— Use of the Stomach and Rectal Tube in Children., Rusty Nails and Lock Jaw. Medical Experts	Silver La
Batten, M.D. Pitteburgh, Pa. A Summary of Dr. Waldemar Haffkine's Work against Cholera Diphtheria Auttosin The Surgeons' Company in 1796.	32 33 35	Salicylate of Methyl Quite Correct Editorial Notes The Doctor Illensolf	6) 6) 6)
The Hour of Death Radiography and the Heart Ulcerative Endocarditis Successfully Treated by Antistreptococcic Scrum	35 39 40	The Physician's Library— Twentieth Century Practice,—Deformities; a Treatise on Orthopodic Surgery,—The Physician's Perfect Call List and Record	ti:
Infectious Disease and Shellish. The Feeding of Young Infants During the First Year Renipuncture in the Treatment of Albuminuria, Roentgen Rays	42 43 44	A Vest-Pocket Medical Inctionary.—Anomalies and Curiosities of Medicine.—Roentgen Rays and Phenomena of the Anode and Cathode. Publishor's List—	ų.
The Serum Treatment of Syphilis and Carrhoma. Changes in the Cord in Pernicious Anomia The Physician of the Near Future Diabetes Mellitus Vaccine Virus in Liquid Form	45 46 47 48	Fistuke of the Frontal Sinus The Abortive Treatment of Acute Suppurative Adentits of the Groin Chemical Treatment of Morphinism Vancasta	11 1:
Rhus Toxicodendron in Muscular Rheumatism, Treatment of Retained Menses. Bicycle "Caveats." Contra-indications of Salicytic Treatment in Acute Rheumatism—Peritonitis in Typhoid	51 52 53	Venesection New Results of Palparion of the Shoulder The Prone Position for Version The Poultice a Hot-bed of Hacteria Laryngeal Congestion of Nasal Origin Ectopic Pregnancy of Old Date,—Advantage of	15 20 20 70
Fever Diabetes and Cirrhosis of the Liver The Techniques of intubation in Children; Some Remarks on the Time for Operation and After Treatment.—The Surgical Treatment	53 54 1	Using Warm Solutions of Cocaine The Pulse in the Smallest Vess-Is Death in Hysteria Chronic Sulphonal Poisoning A New Abdominal Suture	7: 7: 8: 8:
of Traumatic Jacksonian Epilepsy	55 56	Resection of the Vasa Deferentia for Prostatic Hypertrophy of the Prostate Treated by Ex- cision and Torsion of the Vas Deferens	8



# G.R. RENFREW & CO.

Furriers to Her Majesty The Queen

Carry a complete

**FURS** 

stock of

AND HATS

0000

### LADIES' SEAL SKIN JACKETS

and Fur-Lined Garments a specialty

0000

LADIES' FURS Repaired and Remodelled into the Latest Styles

0000

5 KING STREET EAST - TORONTO 35-37 Buade Street, Quebec

Publishers'	D	ans	r	+ 1111	9171	ŀ			Pagi
			LI	CIII		L.		Keen, Rebinson & Co	- 11
								Kent, B. & H. B	- 13
List of	A		•••	en.				Kennedy, S. H.	. 8
						t	AO8		
Antikamnia Co							7		
Authors & Cox · ·	•	•		•	:	•	17	Lambert Pharmacal Co Inside front	cover
Aikenhead Hardware Co.	•	•	•	•	•	•	7	Leeming, Miles & Co	• 90
Alaba Pathan Ca	•	•	•	-	•	•		Lozier, H. A., & Co.	• 71
Alpha Rubber Co.  Alma Sanitarium	•	•	•	•	•	•		Lakehurst Sanitarium Lyman Sons & Co.	• 74
A., T. and Sante Fe Railre	1	•	•	•	•	·	75	Lyman Sons & Co.	- 19
A., I. and same re facto	<i>i</i> aca	•	•	-	•	•	10		
Bausch & Loute Ontical Co	•	_					11	Mardonald, A. · · · · · ·	. 81
Bausch & Lomb Optical Co Bennett & Wright Co. •		-					81	Moor, J. C	• ;
Bromo Chemical Co.  Buffalo University  Benger & Co.	-		_				91		
Buffalo I niversity	-	_	-				85	McKesson & Robbins Outside back	cover
Bangar & Co		·					13	Mullin & Muir	• 114
Brown & Hussey · ·					•		17	Sittlera, 11, 11, 18, 10,	• 14
Blachford, H. & C.							74		
Diacinoral III to OI							• •	Nassau Health Resort	01
								New York Condensed Milk Co.	. 21
Colt, J. B., & Co Columbia Phonograph Co.							88	New York Polyclinic	
Columbia Phonograph Co.							87	New York Pharmaceutical Co.	. 0.
Carle, John, & Sons .							23	New York Post Graduate Medical School -	
Confederation Life Associ	ation						95	New York Post-Arminate medical School -	• •
Cumming, W			٠				83		
Columbus Phaeton Co.							92	Od Chem. Co. · · · · · ·	
Cincinnati, Hamilton & Da	syton	Ry			•		94	Ontario Vaccine Farm	. 10
	•	•						Ontario Grape Growing Co	. 5.
								Ontario Grape Growing Co	• 30
Detroit College of Medicin Duncan, Flockhart & Co.	10	•	•	•	•	•	76		
Duncan, Flockhart & Co.	•	•	٠	•	•	10,	, 24	•	
Dietz, R. E., & Co.	•	•	٠	•	•	•	82	Parke, Davis & Co Front C	lover
Dean Alf. E							96	Pember's Turkish Baths	• 82
Douglas, J. M., & Co	•	•	٠	•	•	•	20	Pond's Extract Pickering, Mrs. F. L	- 1
								Pickering, Mrs. F. L.	- 72
Empire Manufacturing Co.		•	٠	•	•	•	91	Renfrew, G. R., & Co Riley Bros., New York	
Evans and Sons	-	•	•	•	•	-	12	Renfrew, G. R., & Co.	• 3
Elliott Blustrating Co.	•	•	•	•				Riley Bros., New York	• 15
Everett House, New York	•	•	٠	•	٠	•	17	Robinson, R. · · · · · · · · · · · · · · · · · ·	. 21
Excelsior Springs	٠	•	٠	•	•	٠	87	Rush Medical College · · · · · ·	- 110
Forwall & Phinas	_	_	_				0.0	See 44 & Danier	Cu
Farwell & Rhines Federal Life Assurance Co. Feick Bros	•	•	•	•	•	•	00	Scott & Bowne Stearns, F., & Co. Shorey, H., & Co. Sharp & Dohme Sharp &	- 63
Point Brog	•	•	-	•	•	•	20	Stearns, F., & Co.	• 0
Fell 1 C & Co	•	•	·	•	•	•	20	Shorey, 11., & Co.	. 24
Fell, 1. O., & Co Fellows' Hypophosphites Forbes, Mr. and Mrs	-	·		Incida	land.	-	00	Scott & MacMillan	. 0
Forbes Mr and Mrs -	_	-		1110120			96	Scott & MacMillan	دان رن. دان
Fairchild Bros. & Foster	-	-	Ĭ	-		Ī	9	Spalding, A. G., & Bros Sutherland, J. A	. 59
Fletcher, R. A				-			80	autherana, J. A	• 02
1 10001101, 11, 111	•	•	•	·	•	•	02		
								Toronto Nursing Home and Cottage Hospital	. 73
Gormully & Jeffery Mig. C	•		_	_	_		93		· \$3
Gurd, Chas., & Co		•	•	•	•	•			· 85
Geneva Mineral Water Co.			:	•	•	:	92	Turner, II.	. 0.,
deneva minerar mater Co.	•	•	•	•	•	•	83		
								Wampole, H. K., & Co.	. 1.
Hamill, Dr. W. E.							10	• •	- 11
Homewood Retreat -	•	•	•	•	•	•		Wabash Railroad	• 95
Howard, A. H	•	•	•	•	•	•	78		- 93
	•	•	•	•	•	•	90	Warner, Wm. R., & Co Red in	
									. 81
Inaksan Canatasium							~~		- 17
Jackson Sanatorium -	•	•	•	•	•	•	77		- 73
Jahn, Franz Jones & Moore Electric Co.	•	•	•	•	•	•	87		• 75
ANTICO IN MICORD PROCESSION CO.	. •	•	•	•	•	•	87	Williams Mfg. Co	- 90

give the nauscous fat of cod livers when the alterative principles of the oil can be isolated and administered separately?

poes it seem right to subject the patient to the disagreeable associations of cod liver oil administration when better results can be obtained from the active principles?

GOD LIVER OIL is admittedly a valuable medicine. It differs in effect from all other fats, animal or vegetable. Lard oil, olive oil, whale oil, or any other oil, will not

ACT like Cod Liver Oil. Cod Liver Oil is an alterative, No other fat has an alterative effect.

AS Cod Liver Oil produces effects differing from all other fats, does it not seem reasonable to suppose that it contains something that can not be found in other fats? Not until the celebrated French chemists, MM. Gautier and Mourgues, found a process for properly analyzing it were the alterative principles discovered. Cod Liver Oil acts as

AN alterative because it contains certain leucomains and basic principles manufactured in the body of the living fish, and dissolved in the oil during its preparation. These principles when given alone (separated from the fat) are preferable, because the fatty matter is not only disgusting to the patient, but impedes the alterative action by hindering cell activity. Stearns' Wine of Cod Liver Oil contains the active principles with the fatty matter left out. It is not only a valuable

ALTERATIVE

but a stimulant to the appetite and digestion, and by its peculiar power in accelerating the activity of cell life, it greatly aids in the elimination of poisonous matter from the system, and in the process of tissue building.

### SEND FOR LITERATURE

# FREDERICK STEARNS & CO.

Manufacturing Pharmacists

Detroit, Mich. London, Eng. New York City.

WINDSOR, ONTARIO

\*\*\*\*\*\*\*\*\*\*\*\*\*\*\*\*\*\*\*\*\*

FISTULE OF THE FRONTAL SINUS. -Raphael Bois (Arch. Gen. de Med.) has collected thirty-six cases of this affection, when he deduces the following conclusions: Fistulæ of the frontal sinus are not rare, and can be divided into traumatic, inflammatory, and post-operative. They form the almost inevitable termination of certain lesions of the sinus, especially trauma, empyema, and cysts. The cause of their persistence depends on two factors, the cavity from which they lead having rigid walls, and at the same time communicating with the nasal fossae. There are a certain number of signs which, taken together, allow us to diagnose that a fistula leads into the frontal sinus, but no one of them is pathognomonic The sign which when taken alone. has been held to be most conclusive, the passage of air by the fistula, must be extremely rare, as it is not re-

corded in one of the accounts mentioned. The diagnosis is not always easy, and the history, together with the results of direct observation, catheterization, and the examination of sequestra, must be taken into account to avoid mistakes, particularly that of confusion with orbital periostitis. Only one treatment, that suggested by the pathology, is efficacious in the cure of these fistulae, and this consists in the complete scraping out of the walls of the sinus in its whole extent as shown by the operation. Frontonasal drainage is also essential to success, and the wound may then be expected to heal by the union of the soft parts by first intention.—British Medical Journal.

Doctor—" Are you feeling very ill? Let me see your tongue, please." Patient—" It's no use, doctor; no tongue can tell how bad I feel."

### APPROVED SANITARIUM,



Consulting Physicians and Surgeons. DOCTORS. GENERAL DISEASE.
WM. E. QUINE
I. N. DANFORTH -Chicago Chicago FRANK BILLINGS
E. L. SHURLY
G. H. FUERBRINGER
J. B. GRISWOLD Chicago Detroit - Saginaw · Grand Rapids SURGERY
JOHN B. HAMILTON D. W. GRAHAM THEODORE A. McGRAW
G. K. JOHNSON - -- Grand Rapids GYNÆCOLOGY. JAMES H. ETHERIDGE HENRY T. BYFORD -H. W. LONGYEAR -Chigago Chicago Detroit EUGENE BOISE Grand Rapids NERVOUS DISEASE, II. M. LYMAN -D. R. BROWER -RICHARD DEWEY W. J. HERDMAN -Chicago Chicago Chicago Ann Arbor EYE AND EA:
BOERNE BETTMAN Chicago NOSE AND THROAT. E. FLETCHER INGALS · Chicago PATHOLOGY. HENEAGE GIBBS Ann Arbor ELMORE S. PETTYJOHN, M.D., Melic 1 Superintendent. An illustrate I booklet mailed free. The ALMA SANITARIUM CO., Alma, Mich.

> **èĕee**ee**eeeee**eee. ◆**è**◆◆◆◆◆◆◆◆◆◆◆◆◆◆◆◆◆

### SEASONABLE THERAPEUTICS ...

# The Treatment of Influenza or La Grippe

It is quite refreshing these days to read of a clearly defined treatment for Influenza or La Grippe. In an article in the Lancet-Clinic, December 28th, 1895, Dr. James Hervey Bell, 251 East 32d Street, New York City, says he is convinced that too much medication is both unnecessary and injurious.

When called to a case of influenza, the patient is usually seen when the fever is present, as the chill, which occasionally ushers in the disease, has generally passed away. Dr. Bell then orders that the bowels be opened freely by some saline draught, as hunyadi water or effervescing citrate of magnesia.

For the high fever, severe headache, pain, and general soreness, the following is ordered:

Antikamnia Tablets (5 gr. each), No. xxx Sig. One tablet every two hours.

If the pain is extremely severe, the dose is doubled until relief is obtained. Often this single dose of ten grains of antikamnia is followed with almost complete relief from the suffering. Antikamnia is preferred to the hypodermic use of morphia because it leaves no bad after-effects; and also because it has such marked power to control pain and reduce fever. The author says that un-less the attack is a very severe one, the above treatment is sufficient.

After the fever has subsided, the pain, muscular soreness and nervousness, generally continue for some time. To relieve these and to meet the indication for a tonic, the following is prescribed:

R Antikamnia & Quinine Tablets, No. xxx Sig. One tablet three times a day.

This tablet contains two and one-half grains of each of the drugs, and answers every purpose until health is restored.

Occasionally the muscular soreness is the most prominent symptom. In such cases the following combination is preferred to antikamnia alone:

Antikamnia & Salol Tablets, No. xxx Sig. One tablet every two hours. This tablet contains two and one-half

grains of each drug.

Then again it occurs that the most prominent symptom is an irritative cough. useful prescription for this is one-fourth of a grain sulphate codeine and four and three-fourths grains antikamnia. Thus:

R Antikamnia & Codeine Tablets, No. xxx Sig. One tablet every four hours.

Dr. Bell also says that in antikamnia alone, we have a remedy sufficient for the treatment of nearly every case, but occasionally one of its combinations meets special conditions. He always instructs patients to crush tablets before taking.



condenseries of the

# Gail Borden Eagle Brand

Condensed Milk. They graze in the best dairy sections of America, are allowed only the most wholesome food; therefore, the milk produced is the very best.

<del>ĬĸĊĸĊĸĊĸĊĸĊĸĊĸĊĸĊĸĊĸĊĸ</del>ĨŢ<mark>ĸĊĸĊĸ</mark>Ĭĸĸĸĸĸĸĸĸĸĸĸĸĸĸĸĸĸĸ

Why not use the  $\dots$ 

# Pasteur

# Germ=Proof Filter?

It is the best and cheapest considering there is

... NO WEAR OUT

### 0000

Easily cleaned. Absolutely germ-proof. Specially adapted to all requirements.

We should deem it a pleasure to have the medical fraternity give us a call, or if not convenient please write for particulars to

# AIKENHEAD HARDWARE CO.

6 Adelaide St. E. - - - Toronto, Ont.

THE APORTIVE TREATMENT OF ACUTE SUPPURATIVE ADENITIS OF THE GROIN.—Gaither (Johns Hopkins Hosp. Bull.), referring to the general opinion of the uselessness of the socalled abortive treatment of suppurative bubo, states that recent and extended experience has led him to advocate the application of a pressure bandage, without any regard to the age of the bubo, if suppuration has not advanced to such a degree as to bring the case practically to the operative stage: a piece of cotton as large as the fist is folded on itself again and again until it has the shape of the bubo, and when placed on it does not completely cover it. This is carefully adjusted, and a wad of tightly compressed cotton as large as a cocoanut placed over it. pieces of cotton are also used on the inner and outer surfaces of the thigh to prevent chafing. A very tight

spica bandage is then put on. Of two ve cases in which a fair trial was made of this plan of treatment, the bubo was aborted in nine, including two which seemed to be too far advanced to leave any chance of success. The bandages were renewed in from four to eight days, and the patients were able to continue work without inconvenience. In favor of this plan of treating acute suppurative adenitis of the groin, the author asserts that it is safe, that pain, as a rule, is diminished after an interval of twentyfour hours, that it does not prevent the patient from pursuing his usual occupation, and that it gives a high percentage of successful cases.—British Medical Journal.

"MEDICO-SURGICAL BULLETIN."
—Dr. Egbert H. Grandin has retired from the associate editorship of the American Medico-Surgical Bulletin.



# It never irritates

if used with a clean needle

Dose: 5 to 20 minims.

# It never nauseates

when given by the mouth.

Dose: 5 to 30 minims.

50 Cents net per Bottle to Physicians.

SHARP & DOHME BALTIMORE

CHICAGO

**NEW YORK** 

Your Druggist has it or can get it for you.

# McGILL UNIVERSITY, MONTREAL

Sixty-Fourth Session, 1896-97. Faculty of Medicine.

OFFICERS AND MEMBERS OF THE PACULTY.

WILLIAM PETERSON, M.A., LL.D., Principal of Uni-

R. F. RUTTAN, B.A., M.D., Registrar.

ROBERT CRAIK, M.D., LL.D., Dean of the Faculty, J. G. ADAMI, M.A., M.D., Director of Museum, F. G. FINLEY, M.D. (Lond.), Librarian.

EMERITUS PROFESSORS,

WILLIAM WRIGHT, M.D., L.R.C.S.; DUNCAN C. MACCALLUM, M.D., M.R.C.S.L.

ROBERT CRAIK, M.D., LL.T., Professor of Hygiene. G. P. GIRDWOOD, M.D., M.R.C S. (Eng.), Professor of Chemistry.

THOMAS G. RODDICK, M.D., Professor of Surgery, WILLIAM GARDNER, M.D., Professor of Gymecology, FRANCIS J. SHEPHERD, M.D., M.R.C.S. (Eng.), Professor of Anatemy.

Frank Buller, M.D., M.R.C.S. (Eng.), Professor of Ophthalmology and Otology.

JAMES STEWART, M.D., Professor of Medicine and Clinical Medicine.

Medicine. GEORGE WILKINS, M.D., M.R.C.S., Professor of Medical Jurisprudence and Lecturer on Histology.

D. P. PENHALLOW, B.Sc., Professor of Botany. WESLEY MILLS, M. A., M. D., L.R O.P., Professor of Physiology.

J. C. CAMERON, M.D., M.R.C.P.I., Professor of Midwifery and Diseases of Infancy.

ALREANURE D. BLACKARRE, B.A., M.D., Professor of Pharmacology and Therapoutics.

R. F. PUTTAN, B.A., M.D., Professor of Practical Chemistry.

JAMES BRIJ., M.D., Professor of Clinical Surgery.

J. G. ADAMI, M.A., M.D., Cantab. Professor of Pathelogy.

H. S. BIRKET, M.D., Professor of Laryngology.

T. JOHNSON ALLOWAY, M.D., Associate Professor of Gynm-cology.

cology.
F. G. Finer, M.D. (Lond.), M.D. (McGill), Assistant Professor of Mcditine and Associate Professor of

Professor of Medicine and Associate Professor of Clinical Medicine.

HENRY A. LAFLEUR, B.A., M.D., Assistant Professor of Medicine and Associate Professor of Clinical Medicine.

GEORGE E. ARMSTRONG, M.D., Associate Professor of Clinical Surgery.

T. J. W. Burgess, M.D., Lecturer in Mental Diseases.
WYATT JOHNSTON, M.D., Lecturer in Bacteriology and
Medico-legal Pathology.
W. S. Morrow, M.D., Lecturer in Physiology.
R. O. Kirkhatok, B.A., M.D., Lecturer in Clinical
Surgery and Demonstrator of Surgery. John M. Elder, B.A., M.D., Lecturer in Medical and Surgical Anatomy and Senior Demonstrator of Anatomy.

C. F. MARTIN, B.A., M.D., Lecturer in Pathology and Demonstrator of Clinical Medicine,

### DEMONSTRATORS AND ASSISTANT DEMONSTRATORS.

J. C. McCartiir, M.D., Demonstrator of Anatomy. D. J. Evans, M.D., Demonstrator of Obstetrics. N. D. Gunne, M.D., Demonstrator of Hist-logy. J. J. Gardykis, M.D., Demonstrator of Ophthalmology.

G. GORDON CAMPERLE, B.Se., M.D., Demonstrator of Clini-col M. Jicine.

COLMAGICINE.
W. F. HANILTON, M. D., Demonstrator of Clinical Medicine.
R. TAITMACK EXZIE, M. A., M. D., Demonstrator of Anatomy.
W. E. Drers, B. A., M. D., Demonstrator of Anatomy.
JAMES A. HENDERSON, M. D., Demonstrator of Anatomy.
J. W. SCANE, M. D., Demonstrator of Physiclogy.
KENSEIN CAMERON, B. A., M. D., Demonstrator of Clinic 1

Surgery.

C. G. L. WOLF, B.A., M.D., Demonstrator of Practical Chemistry.
E. J. SEMPLE, B.A., M.D., Assistant Curator.
J. A. SPRINGLE, M.D., Demonstrator of Anatomy.
W. H. JANIESON, M.D., Demonstrator of Pathology.

A. E. GARROW, M.D., Demonstrator of Surgery and Clinical

Surgery.
W. I. Bradler, B.A., M.D., Demonstrator of Pathology. F. M. FRY, B.A., M.D., Assistant Demonstrator of Pharmacology and Therapeutics.
J. D. Oameron, M.D., Assistant Demonstrator Physiology.
F. A. L. Lockmary, M.B., Edin., Assistant Demonstrator of

Gynæcology.

The Collegiate Course of the Faculty of Medicine of McGill University begins, in 1896, on Tuesday, September 22nd,

The Collegiate Course of the Faculty of Medicine of McGill University begins, in 1896, on Tuesday, September 22nd, and will continue until the beginning of June, 1897.

The Primary subjects are taught, as far as possible, practically by individual instruction in the laboratories, and the final work by clinical instruction in the wands of the hospitals. Based on the Edinburgh model the instruction is chiefly bedside, and the student personally investigates and reports the cases under the supervision of the professors of Clinical Medicine and Clinical Surgery. Each student is required for his degree to have acted as Clinical Clerk in the Medical and Surgical wards for a period of six months each, and to have presented reports acceptable to the Professors on at least ten cases in Medicine and ten in Surgery.

About \$10,000 have been expended during the last two years in extending the University buildings and laboratories and equipping the different departments for practical work.

The Faculty provides a Reading-Room for Students in connection with the Medical Library which contains over 15,000 volumes.

15,000 volumes

15,000 volumes.

MATRICULATION.—The Matriculation Examinations for entrance to Arts and Medicine are held in MATRICULATION.—June and September of each year.

The entrance examinations of the various Canadian Medical Boards are accepted.

COURSES.—A Double Course for the Degree of M.D.C.M. is four seedons of about nine months each.

Advanced Courses are given to graduates and others desting to pursue special or research work in the laboratories of the University and in the Clinical and Pathological laboratories of the Royal Victoria and Mentreal General Unevitals.

A Post-Graduate Course is given for Practitioners during May and June of each year. This course consists of daily lectures and clinics as well as demonstrations in the recent advances in Medicine and Surgery and laboratory courses in Clinical Bacteriology, Clinical Chemistry and Microscopy. Hospitals.—The Royal Victoria, the Monreal General Hospital, and the Montreal Maternity Hospital are utilized for purposes of Clinical nstruction. The physicians and surgeons connected with these are the Clinical Professors of the University.

These two general hospitals have a capacity of 250 beds each, and upwards of 30,000 patients received treatment in the out-door department of the Montreal General Hospital alone last year. For information, and the Annual Announcement, apply to-

### R. F. RUTTAN, B.A., M.D., Registrar,

McGill Medical Faculty.

CHEMICAL TREATMENT OF MOR-PHINISM.—Erlenmeyer (Prog. Medical) has for three years abandoned the method of rapidly cutting off morphine which is associated with his name in favor of one which he finds superior in respect of results. He noticed that the sudden deprivation of a morphinomaniac's drug was associated with the symptoms, both direct and remote, of hyperacid dyspepsia; actual investigation showed that when the sufferings caused by its discontinuance were most severe the sound revealed the presence of excess of hydrochloric acid in the stomach. The reason of this can be deduced from Alt's researches, which show that morphine injected under the skin is largely excreted into the stomach, where it must exert a narcotic influence both upon the gastric glands, inhibiting their secretion, and upon the nerves, numbing their sensi-When the source of these

actions is removed exactly the reverse changes take place: an excess of acid is poured forth upon the hypersensitive nerve endings, producing the symptoms of gastric disorder and of reflex nervous disturb-To counteract this effect Hitzig washed out the stomach and introduced an alkaline solution of Carlsbad salts in place of the strongly acid gastric juice, with marked relief. Erlenmeyer aims, on the other hand, at the neutralization of the hydrochloric acid in situ by means of Fachingen water, which contains 0.35 per cent. of bicarbonate of soda. He has treated over thirty cases in this manner, with an entire absence of either gastric or nervous symptoms. It is noteworthy that, although the patients are perfectly well and comfortable without it, the craving for morphine remains unappeased, and they still shriek like maniacs for the To make his treatment abso-

# BLAUD'S PILL CAPSULES——

Equal to 1, 2 or 3 Blaud's Pills, and Capsules of

In boxes of two doz.

# BLAUD'S ——PILL with ARSENIC

These far surpass Blaud's Pills in efficacy, as they neither oxidize nor harden

PREPARED BY.....

# Duncan, Flockhart & Co.,

Agent in Canada

MR. R. L. GIBSON 88 Weilington St. West TORONTO

Samples free on application.

# TO THE MEDICAL PROFESSION.

Robinson's Raten's Groats

WE WILL MAIL LARGE SAMPLE TIN FREE TO YOUR PATIENTS.

Send a postal to F. MAGOR & CO., 16 St John St., MONTREAL.

# Women Choose the Family Doctor

The Doctor that relieves the women of their functional disorders is the family physician. Asparoline compound has helped many family physicians to relieve their Dysmenorrhæa and Leucorrhæa patients. We will send enough for one patient, free, to any physician who writes to us at our Toronto branch, 36 and 38 Lombard St., mentioning this journal.

It is a safe and reliable remedy for the relief and cure of Dysmenorrhœa, Amenorrhœa, Leucorrhœa, Menorrhæja and kindred diseases where the Uterine Organs are involved and no organic lesion exists. The formula shows that it is a strictly vegetable compound, and may be used without any reserve, or any injurious tendencies.

	RMUL				
Par-ley seed -			- (	318.	. 20
Black Haw (bar	k of th	10 10	ot)	••	60
Asparagus seed	٠.	•	-	••	30
Gum Gualacum			-	**	30
Henbane leaves		•	-	••	6
Aromatics					
	To e	ach 1	hluf	0211	nca

YEARS' REPUTATION.

Prepared solely by

HENRY K. WAMPOLE & CO

Pharmaceutical Chemists,

PHILADELPHIA, PA.

70 YEARS REPUTATION

lutely systematic the author intends to administer hydrochloric acid during the morphine-taking period, so as to avoid the subacidity of the stomach, and to retain the natural relations of the nerves to the acid.-British Medical Journal.

VENESECTION.—Kronig(Berl. klin. Woch,) begins a study of this subject. He refers to the authorities who have recently advocated venesection in -certain cases, and first discusses its use in acute pneumonia. The effect of ædema of the lung, or a very massive exudation compressing the capillaries, is such as to cause an insufficient exchange -of gases, thence a co-intoxication. With this is associated a mechanical difficulty. a time the reserve force of the right ventricle can overcome these difficulties, but when exhaustion sets in there is dilatation, and then commences the danger to the patient. The blood is driven into the left auricle with difficulty, and the heart muscle is insufficiently nourished. The pressure in the pulmonary circulation increases, and that in the aorta diminishes. To overcome these dangers two expedients are had recourse to, namely, (1) to increase the power of the right ventricle by stimulants and cardiac tonics, and (2) if this does not succeed, to reduce the mass of the blood by venesection. venesection then produces a diminution of the cyanosis and of the dyspnœa, and the pulse gains in strength. The author believes that the best time for venesection is near the time of the crisis. It should be repeated if necessary. He refers to three apparently hopeless cases in which venesection was followed by recovery. Again, in non-febrile affections of the heart and lungs the pulmonary circumay become overloaded. lation Here venesection may give even bet-



# SAVARESSE'S SANDAL CAPSUL WOOD

# THEY ARE NOT MADE OF CELATINE THEY ARE MADE OF MEMBRANE

In consequence of the membraneous coating they are

### FREE FROM THE OBJECTIONS TO ALL CELATINE CAPSULES.

They do not dissolve until they have passed the stomach, entered the bowel, hence, avoiding all sausea, cructations, and repeating from the stomach. Savaresse's Capsules have been

PRESCRIBED BY THE FACULTY IN ENGLAND FOR 50 YEARS.

Other copies of Testimonials on application

12 College Square East, Belfast, 25th Feb., 1890.

I have prescribed your Savaresse's Cansules of Copaiba, also of Sandal Wood, and find them most satisfactory. I have given them an extended trial, and am quite pleased in overy case with the result. I shall continue to prescribe them for my patients, as they neither disturb the functions

of the stomach, bowels or kidneys.

THOMAS BALL, L.R.C.P., L.S.A.

Savaresse's Capsules are undoubtedly the best forms in which the oil can be prescribed. The Capsules do not burst until they have passed out of the stomach, and consequently the nauscous cructations, common to all other methods of administrations. istration, are entirely avoided.

J. H. SCOTT, F.R.C.S.I., Surgeon to the Adelaide Hospital, Dublin,

One Box Free for a trial on application to

# AND

Wholesale Druggists.

Agents for the Sole Proprietors. EVANS, LESCHER & WEBB, London.



# This space has been purchased by the well-known MANUFACTURERS PHARE:

# SCOTT & MACMILLAN

14 and 16 Mincing Lane, Toronto

See their announcement on page 93 of this issue.

# BENCER'S FOOD

For Infants, Invalids, And the Aged

Gold-Medal Awarded **HEALTH EXHIBITION, LONDON** 

> First Class Award ADELAIDE, 1887, AND MELBOURNE, 1888

The Lancet describes it as "Mr. Benger's admirable preparation.

The London Medical Record says: "It is retained when all other foods are rejected. It is invaluable."

The British Medical Journal says: "Benger's Food has by its excellence established a reputation of its own."

The Illustrated Medical News says:-" Infants do remarkably well on it. There is certainly a great future before it."

Is Sold in Tins by chemists etc. everywhere

Wholesale of all wholesale houses May be obtained of EVANS & SONS, Ltd., Montreal.

# S' WATCHES



The standard of excellences - known throughout the province-throughout the Dominion - for their superior timekeeping qualities.

Every watch sold here carries our personal guarantee as to goodness, as to reliability.

SIGN OF THE

Dealers in Watches and Diamonds.

ter results than in acute pneumonia. Occasionally in heart disease sudden exhaustion may occur in a heart hitherto acting relatively well. Cyanosis, smallness of the pulse, intermitting respiration, may lead quickly to death. By a venesection the right heart is relieved. The author refers to two such cases. The one occurred in a man, aged 58, who was seized with sudden and most severe dyspnœa. After a bleeding to 200 c.cm. the cyanosis rapidly disappeared. In the other case a girl, aged 16, with heart disease, was suddenly seized with great cyanosis. The radial pulse could not be felt, and there was Cheyne-Stokes breathing; 380 c.cm. of blood was withdrawn, camphor injections given, and artificial respiration practised. On the following morning there was no trace of the severe symptoms of the day before. There is a group of cases in which the cardiac tonics do not act satisfactorily.

The author refers to one case in which the patient appeared almost moribund. Digitalis failed to relieve him until venesection had been performed, when it yielded the best results, and the patient lived for two years.—British Medical Journal.

### INFANTILE DIARRHEA—

B.	Bism. subgal	3 i.
	Sodii bicarb	
	Cret. prep	3 ss.
	Creosoti	
	Syr. cinnam	
	Aq. destq. s. ad	

M. Sig.: Teaspoonful after each movement.—Griffin.

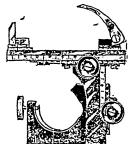
### ABSORBENT POWDER-

R. Alum, finely pulverized...
5. Carbonate of lime, pulv...
4. Starch, pulverized .....
50. —Sigmund.

# ATTACHABLE MECHANICAL STAGE

RAPID .

. . AND . .



ATTACH

. . IT . .

# YOURSELF

# ACCURATE

# OUR NEW CATALOGUE

Explains It and Describes Upwards of 3,500 Articles of Laboratory Use.

Bausch AND Rochester, N.Y.

LOMB OPTICAL Co.,

New York City.

# RILEY BROTHERS

AND Bradford, England

# 16 Beekman St., New York

### PRIZE MEDALISTS CHICAGO EXPOSITION

Having branches in Boston, Chicago, Chattanooga, Kansas City, Minneapolis, San Francisco, and at Dunedin, New Zealand, are prepared to prove that they are the


# LARGEST LANTERN OUTFITTERS IN THE WORLD

and can therefore supply goods better and cheaper than any other house for the same quality. Their wonderful

### "Praestantia Lantern," oil, at \$40.00

cannot be equalled by any other lantern at the price. Thousands have been sold all over the world, and there is no country in which it is not used. The lanterns can be used with jets of all kinds, the acetylene gas, electric light, or the Lawson "Ether" saturator, which we specially





in store windows it always attracts attention; the work done by it upon the screen cannot be excelled; those who want a really high-class instrument should buy the "Monarch." We guarantee it in every respect.

### Price, complete, \$196.00.

25,000 to 30,000 slides always in stock in New York at one uniform price of 40 cents, plain; \$1.00, finely colored.


Lantern accessories of all kinds kept in stock, and any American dealer's slides obtained to order at lowest price. We sell on the instalment plan to ministers and institutions. Large stock of scientific subjects—Astronomy, The Heart

and How it Beats, Bacteria and kindred subjects. Send for Catalogue, mailed you for 20 cents, abridged lists free, to

recommend. It gives a wonderful light, only one gas being required, viz., "Oxygen." B sides this, it is safe, efficient, and cleanly in use, and is a great saving, only using three feet of oxygen gas per hour. A charge of four ounces of methylated ether will run two hours or more.

### Price, complete, \$55.00.

The "Monarch" Bi-unial is a fine lantern, and has become justly popular in this country on account of its beauty and excellence of workmanship. When exhibited



16 BEEKMAN STREET

The Trade Supplied

NEW YORK, U.S.A.

IT was late on Sunday night; I was sitting in my office alone. I became aware of a stillness, unusual for even that quiet hour. I turned to the old grandfather's clock in the corner of the room, an heirloom and highly prized, by the way. On opening the panel door in the case, I found the pendulum still swaying regularly from side to side, but not with its full range. The second hand on the face rocked to and fro with perfect regularity, but it did not advance over its usual circular course. The great weights had sunken as far as the fully unwound cord would admit. I had neglected to wind the clock the night before, the accustomed time for performing that weekly duty, and the faithful old servant had exhausted-almost exhausted—the last vestige of force stored there more than a week before. The food material had been all used up. I thought, will the winding restore the swing of the pendulum to its full degree? Will it bring

back the tick and movement of the works and hands? I tried it and waited. The pendulum and second hand continued their weak, purposeless movements, but they gained no power. They became even fainter, There was the force, ready to act, in the suspended weights—enough of it to run the machinery for eight days. The weak, dying patient had been fed to repletion, but nothing had been gained. I gave the pendulum a slight push; the familiar tick was heard, the oscillating hand advanced; the clock was off for a week's run. I had given a stimu'us. - Samuel Wolfe, M.D., Med. and Surg. Reporter.

### TOOTHACHE-

R. Chloral hydrate,
Camphor,
Carbolic acid,
Glycerine......āā 3 iss.

Introduce into tooth cavity a ball of cotton moistened with this mixture.



"STANDARD" No. 1—500 Unite (5 oc.) \$1.00 Units to each cc, No. 2—1000 Units (10 cc.) 1.75 No. 2—1000 Units (20 cc.) 3.25 "POPENT" No. 4—500 Units (20 cc.) \$1.25 Cach cc. No. 3-2000 Units (4 cc.) 2.25 Cach cc. No. 3-2000 Units (8 cc.) 4.00

"EXTRA-POTENT" No. 1—503 Units (1 en)
500 Units to Ro. 2-4000 Units (2 ec)
cosh cc. No. 3-2000 Units 4 cc.)

Improved Antitox.n Syr.nge, No. 1, 10 cc. \$3.00 No. 2, 5 co. 3.00 P. oper Dosage, 1000 Units In Ordinary Cases

4 cc.) 5.00 Metal Case

# The First Step



in the treatment of Diphtheria should be the administration of

### **ANTITOXIN**

It "should be administered as early as possible on a clinical diagnosis, not waiting for a bactericlogical culture," says the

### Report of the American Pedriatic Society

The society also recommends "the most concentrated strength of an absolutely reliable preparation."

# Mulford's Antitoxin

as stated in the report of the Bacteriologists of the Pennsylvania and Massachusetts State Boards of Health, meets all requirements.

# H. K. MULFORD COMPANY PHILADELPHIA

Chicago: 112 and 114 Dearborn St.

Most Recent Brochure on Antitoxin Treatment Sent Free if You Mention this Journal.


### THE BABY'S DIGESTION

Is the source of most of its troubles. A little baby is mainly a small machine for the transformation of food into flesh. If the food is of the right sort there is usually no trouble. A doctor's chief concern is in getting a palatable food that will digest easily. It's easy to get if you start right. Start with

# RIDGE'S FOOD

It is a complete diet in itself. It does not derend on milk to make it nutritious. It has to be prepared, but the results are a ways good. It has no effect on the bowels—neither laxative nor astringent. It is merely a food, but it is the best food. It digests easily, is readily assimilable and makes sound, healthy flesh. If you are not familiar with it we will be glad to send you a sample can with some literature.

WOOLRICH & CO., Palmer, Mass.



Cosy Corners our Specialty

# **BROWN & HUSSEY**

Practical Upholsterers
Carpet Cleaners
Hair Mattresses Renovated

703 YONGE STREET, - - TORONTO

Telephone 3623

# Physicians

When you visit New York this summer be sure and stay at the

# EVERETT HOUSE

(B. L. M. Bates, Proprietor)

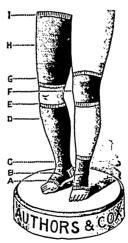
UNION SQUARE,

New York



Strictly first-class at moderate rates. European plan. New plumbing throughout. This hotel is most convenient to the shopping district of New York.

::



IF ON THE\_ FIRST APPEARANCE of troublein either the spine, hip or knee joint, or any trouble that can be treated with surgical appliances, the patient were advised to apply to a firm with experience and a reputation for fair, square dealing, it would

be a lasting benefit to the patient, and add to the doctor's success. We have 35 years' experience as manufacturers of surgical appliances, artificial limbs, trusses, etc. Elastic stockings made to order. Crutches, etc.

**AUTHORS & COX,** 

135 Church Street - - TORONTO.

NEW RESULTS OF PALPATION OF THE SHOULDER.—Fabre (BObsietrique) has studied the relation of the anterior shoulder to the changing positions of the fætus during pregnancy. He says first that it can be found with rare exceptions. In 130 patients examined with reference to this point, he failed to recognize the shoulder in five only, and in these by reason of hydramnios or multiple One thing which aids in fætation. locating the shoulder is the fact that it is found at the level of the fœtal By the situation of the anterior shoulder the examiner can determine the degree of engagement, of rotation, and of inclination of the Supposing, for example, that the head is normally flexed and is not laterally inclined on the trunk; the distance from the oiparietal diameter to the top of the head is 5 cm.; from the biparietal diameter to the bisacromial diameter is (since no lateral

inclination of the head is admitted) 8 cm. If it be found by mensuration with the calipers that the height of the shoulders above the symphysis is 13 cm., then the vertex lies at the level of the pelvic brim, and if the shoulder is 8 cm. above the pubic bone, the equator of the head is the superior at Again, owing to torsion of the neck of the fœtus the anterior shoulder lies on the same side of the mother with the occiput. In a left anterior position, the shoulder is at the left of the median line and conversely. observations have shown that at the end of the eighth month the fœtus lies in posterior more frequently than in anterior position. During the ninth month the occiput gradually glides forward toward one of the anterior quadrants of the pelvis. Fabre has demonstrated the fact that the head descends synclitically by finding the same distance between the centre

# LYMAN SONS & CO.'S SPECIALTIES

Adeps hanæ "N. W. K."

A pure natural Anhydrous Woolfat and perfect Ointment Base. Better and cheaper than any other. Write for sample and pamphlet free.



# SURGICAL INSTRUMENTS

Our exhibit of Surgical Specialties at the Medical Convention recently held in Montreal, was highly commended. We have every requisite for the Physician and Surgeon.

MICROSCOPES, BATTERIES, CLINICAL THERMOMETERS, STERILIZERS, Etc.

Also a full line of Hospital Glassware. Write for our large Illustrated Catalogue of Surgical Instruments with supplement.



Lyman Sons & Co.
380 TO 386 ST. PAUL STREET

MONTREAL, P.O.



FOLDING POCKET

# CANADIAN MEDICAL PRACTICE OFFICE.

### PRACTICES FOR SALE.

### Intimate by number those you wish details of.

- . 108.—A dwelling. S rooms, on premi-nent Yonge street corner, over and behind a drug store, for rent at \$16.00 per month; has been occupied by well known medical men for ten years. A choice location for physician.
- No. 106 is the drug stock of physician who has left the city; nice case, with drawers and shelves, and a large quantity of drugs and bottles. It is worth \$50, and is offered for \$20. The case alone is worth what is asked for all.
- No. 107.—An elderly physician in one of the best western towns of Ontario desires a young medical unmarried associate, capable of undertaking any surgical work which may present; one with a foreign degree preferred; no bonus asked. Require-ments and full data sent on application.
- No. 105. The netual cush in this practice for the last three months is \$925. This practice is worth every month from \$300 to \$500, is located in the extreme northwestern part of Ontario, in town of over 3,030, fully established, and positively transferable. The good will, chattels and introduction for sale at a price which will be accepted by the first man who personally investigates. The doctor is in poor health, and must secure a successor. This is a rare and whoice opening. and choice opening.
- No. 104.—County of Leeds; practice from \$2,000 to \$3,000; population 700; one opposition; established many years; four weeks' introduction; eight roomed house, with good stable and sheds. The whole offer for \$1,700. Terms, \$600 cash, balance on easy time. A great opening for either a Meth odist or an Anglican.
- No. 101.—E. Kootenay, B.C., practice of \$2,000, inclusive of Government Grant of \$800, with office contents. Price \$400.

- No. 100.—\$2.000 practice and residence, with office contents, road outfit, household furniture, etc., with full introduction, in a village of 70, in Eastern County, without opposition. Price, \$2,00.

  Terms, half cash. A deaded bargain for Methodist.
- No. 97.—18 a practice and property in village of 800 near Teronto. Finest country and pay, with one weak opposition, which is a great opening for any Methodist physician. He can do from \$1,600 to \$2,500 per year; cash, sure. Price of property only asked, which is \$1,500. Terms, \$050 cash; balance on mortgage. County of York.
- No. 96. \$2,000 to \$3,000 practice in village of 300 in C anty of Leeds, with introduction; road, stable, bed-room and office outfit; one apposition; very long drives; rich country; good pay. Price, \$1,000. Terms, 7500 cash; balance on time.
- No. 94.—\$2,500 practice and lovely home in County of Bruce; population 2,300 and weak opposition; full introduction. Price \$4,000, which i-less than cost of house; \$2,000 cash; balance on time. An inviting opening.
- . 87.—Is a big practice in Ham!!ton which the Doctor will hand over to purchaser of his home at really a bargain. Price \$6,000; easy terms.
- o. 75.—Is one of the choice rural practices in the Province. Fine rich country, and a practice which pays at least \$3,000 cash per year—County of Durham. The Doctor's home to very desirable and well worth price asked for all.
- No. 67.—Is a ractice—tounty of Durham— in its richest part—village of about 300. A nice home and practice of \$2,000 for less than price of house-ill health the cause.

A number of good instruments and books have been left at this Office on sale at very low prices. If you want any enquire for them. No charge is made for disposing of the books or instruments of deceased physicians.

Dr. Fraser, of Orangeville, wishes to exchange an Improved Harvard Surgical Chair for a Microscope. Communicate direct with him.

### DO YOU WANT A LOCATION?

We try to learn of reliable openings for physicians where they may at once locate and have plenty of work to do. These openings are furnished by men who are tired of hard work and are seeking less arduous fields to take it easy on a well-carned competency. Other openings are furnished by the death of the former physicians, new towns which require medical mea, assistantships, partnerships, etc., etc., thus affording physicians who use this office a ready means of supplying their wants with the greatest facility and security. We can pilot prospective buyers with money and those without money. Those available for locum tenens will please so intimate.

### DO YOU WANT TO SELL?

If so, there is no way you can obtain the names of so many reliable buyers as that furnished by us. We make at a point to secure every information of our registered prospective buyers, e.g., age, qualifications, experience, religious persuasion, financial ability, etc., and obtain a pledge from each as to secrecy and honorable dealings.

Possessing all necessary data relating to the practice for sale, and also of the buyer, enables us to bring together men who are likely to close a bargain very quickly.

The following have secured locations through the agency of this office: Dr. McCrimmon, Ripley; Dr. McBr'de, Cataraqui; Dr. McDowell, Norway; Dr. Shaw, Springfield; Dr. Proctor, Port Perry; Dr. Hutchinson, Richmond Hill; Dr. Brown, Heatheote; Dr. Karn, Picton, Dr. Shaw, East Toronto; Dr. Fetherstone, Prescott; Dr. Eastwood, Peterborough; Dr. Darragh, Chippewa; Dr McTavish, Haukestone; Dr. Watson, Arkona; Dr. Siton, Comber; Dr. Kalbfleisch, Brussels; Dr. Rykert, St. Catharines; Dr. Stutt, London; Dr. Clarke, Thedford, and more to follow in next issue. follow in next issue.

AT Letters must be direct from medical practitioners interested, and must enclose stamp for reply, otherwise they will remain unnoticed.

### Address- DR. W. E. HAMILL,

Room 11, Janes Building, N. E. Corner King and Yonge Streets, TORONTO. of the sagittal suture and the anterior shoulder during the labor as after the birth. In contracted pelves, on the other hand, the measurements have shown asynclitism.

THE PRONE POSITION FOR VER-SION.—Mesigna (Centralb'. f. Gyn.) advocates the prone position for ver-His reasons are that the operator has more room, and his arm being prone his sense of touch and muscular feeling is much more acute than in the supine position of the operating The uterus is shortened and the os pressed into the pelvis; the vagina is shortened and more dilatable, and the introduction of the hand thereby facilitated; the os uteri is more easily passed. The patient lies at full length with a pillow below her thorax and her head turned to one side; the operator sits on a stool by the bedside. Such accidents as separation of the uterus from the vagina or embolism from the introduction of air into the womb are prevented. The operation is less painful; the less the opposition the less the force required, and the less the force the more delicate the sense of touch. Chloroform is not necessary. An injection of morphine may be given if The perincum is under ocular inspection, though it cannot invariably be saved. M. has used this method for the past eight years with increasing satisfaction.

CUTANEOUS IRRITATION OF MEAS-LES-

B.	Lanolini puris	ξi.
	Vaselini	Ž iij.
	Ol. ricini	m ij.
	Aq. dest	

Ft. ung. Sig.: Apply as required. -Practitioner.

# DEWAR'S PERTH WHISKY.

# OPINIONS OF MEDICAL AND OTHER PAPERS.

The Lancet .- "This is a good pure and wholesome spirit"

The Scotsman .- "Singularly mellow, thoroughly matured, and of the most delicate flavor."

The Practitioner.—"It has all the marks of a pure and well-matured spirit."

The London Medical Recor ter.—"It is an excellent spirit, and we can with confidence recommend it as a choice spirit for medicinal purposes."

Medical Press.—"A well-r atured spirit, with a captivating flavor and a bland taste." The Hospital.—"Well matured, free from fusil oil and exceedingly wholesome."

The Sanitary Record.—"It is an excellent sgirit of fine flavor, is free from all deleterious compounds, and can be safely recommended."

The Country Brewers' Gazette .- "Is of the best we have ever tasted."

Perthshire Constitutional.-"Of exceptionally good quality; a long way ahead of any of its rivals." Searborough Post.—"Remarkable for aroma, purity and the mellowness which age alone can give." Eastern Australian and South African Journal of Commerce.-"An exceedingly fine Old Highland Whisky."

The Colonies and India .- "Old, soft and mellow, pleasant to the palate and invigorating to the system."

Appointed by Special Royal Warrant Purveyors to Her Majesty the Queen. Awarded 50 Gold and Prize Medals.

### TO BE HAD EVERYWHERE.

J. M. DOUGLAS & CO., Agents. MONTREAL.

# ROMO CHLORALUM NON-POISONOUS, SAFE, ODORLESS.



# A Powerful, Concentrated Deodorizer, Disinfectant, Germicide, Saline Antiseptic, Alterative and Styptic.

Arrests and Prevents Putrefication and Contagion.

Bromo Chloralum is an ideal prophylactic in threatened epidemics of contagious or infectious

In its neutralizing effects on all germs of disease it surpasses all other preparations of its kind.

Employed internally and externally as a remedial agent in the treatment of diseases, and as a deodorizer and disinfectant, is, under all circumstances, absolutely safe.

One Bottle, diluted with water will make 12 pints of proper strength for use. Send for Full Descriptive Pamphlet.

BROMO CHEMICAL CO.

241 & 243 West Broadway NEW YORK.

ASAU

The Most Famous

# HEALTH and PLEASURE RESORT

in the West Indies

# NASSAU

It is a less distance from New York than Chicago. It has the most even climate in the world. 68 to 78 deg. in the winter months. It has perfect roads, is the rendezvous of the yachtmen, and justly celebrated for its fishing and cycling facilities.

### Royal Victoria The

BAHAMAS A magnificent building, is noted the world over for its cleanliness and cuisine. There are other good Hotels and Boarding Houses within the reach of all. Caule communication with all the world.

27 Reached in 70 hours by the SUPERB STEAMERS of the

### Ward Line

Leaving New York, every other Thursday.

All illustrated matter sent on application.

JAMES E. WARD & CO., 113 WALL STREET, NEW YORK.

THE POULTICE A HOT-BED OF BACTERIA.-Dr. J. C. Biddle, in the Lehigh Valley Medical Magazine, calls attention to the abuse of poultices, and says that he knows of many cases where the application of a poultice has done irreparable damage. He has seen many cases where poultices were applied to abrasions, contusions, sprains, simple and compound fractures, until the skin and underlying tissues were water-soaked. "Should this be done," he asks, "with our present advanced knowledge of medicine and surgery?" Most certainly not. The ordinary poultice has no longer a place among the resources of the aseptic surgeon or the practitioner who has any knowledge of bacteriology.

The poultice is a hot-bed for bacteria, and, such being the case, should not be used, especially where the circulation or tissues have been destroyed, as in an injury of any kind. For this reason I teach that we should cease applying the culture medium of the streptoccocci and their congeners. As a general rule uninjured epidermis is impervious to organisms but when we soften it, as with a poultice, we open the sweat ducts and give the micro-organisms easy access to the tissues beneath.—American Therapist.

### OBESITY-

- 1. Ex. fucus vesiculosus.. 8 fl. ozs-Sig.: Tablespoonful three times a day.—Chapman.
  - 2 Potass. permanganat.. 4-16 grs. Aquæ .......... 4 fl. oz.
- M. Sig.: Dessertspoonful three times daily.—Bartholow.
  - 3. Ammon. brom...... 2 drs.
    Aquæ ......... 8 fl. ozs.
    M. Sig.: Dessertspoonful three

times a day, well diluted.—Tanner.

# Military Orders From Ottawa

The Canadian Government has given orders that Protection shall be INFANTRY afforded to our volunteers, by ordering all of their overcoats to be Waterproofed by the Rigby Process.

A soldier may now march in the rain or sleet with comparative comfort, his overcoat will shed the rain as water runs from a duck's back.

When you buy an overcoat or out of door garment see that you get it made from

# Rigby Proofed material

Rigby does not change the color, appearance or feeling of the cloth, it simply keeps out the wet and costs no more than the unproofed goods.

# THE FEDERAL LIFE ASSURANCE CO.

HEAD OFFICE: HAMILTON, ONT.

Guarantee Capital,

\$700,000.00.

AMOUNT ASSURED -

\$11,000,000.00

Surplus Security to Policy-holders -

\$704,141.26

Returned to Policy-holders over

750,000.00

Most Liberal Policies. Age having been admitted, there is NO CONDITION but payment of Premiums after the First Year. Inquire for the "Accumulation Policy," the "Compound Investment Policy," or the "Guaranteed Four-per-cent. Insurance Bond."

JAS. H. BEATTY,

(North-West Transportation Line) President.

DAVID DEXTER. Managing Director.



"IS WELL-PREPARED! NUTRITIOUS! EASILY DIGESTED!"'-The World's Columbian Commission. SEEMS TO HOLD FIRST PLACE IN THE ESTIMATION OF MEDICAL OBSER-VERS.—"The Feeding of Infants," in the New York Medical Record.

A good and well made powder of pleasant flavour. CONTAINS NO TRACE OF ANY IMPURITY.—The Lancet, London, Eng.

A valuable aid to the physician in the treatment of all the graver forms of gastric and enteric diseases.—The Prescription.

As a food for patients recovering from shock attending surgical operations IMPERIAL GRANUM stands pre-eminent.—The International Journal of Surgery, New York.

Inot only palatable, but very easily assimilated.—The Trained Nurse, New York.

IMPERIAL GRANUM is acceptable to the palate and also to the most delicate stomach at all periods of life.—Annual of the Universal Medical Sciences, Philadelphia, Penna.

Highly recommended and endorsed by the best medical authorities in this country.—North Inerican Practitioner, Chicago, Ills.

It has acquired a high reputation, and is adapted to children as well as adults—in fact, we have used it successfully with children from birth.—The Post Graduate Journal.

The results attending its use have been very satisfactory.— \* \* \* M.D., in New York State Medical Reporter.

Especially valuable in fevers, and often the only food the stomach will tolerate in many gastric and enteric diseases.—Dominion Medical Monthly, Toronto.

★ ? 'Physician's-samples' sent free, post-paid, to any physician—or as he may direct. ★ JOHN CARLE & SONS, Wholesale Druggists, 153 Water Street, NEW YORK CITY, N. Y.

# CHLOROFORM

(DUNCAN'S, S.G. 1497).

From Pure Alcohol ....
From Methylated Alcohol

ABSOLUTELY PURE.

# CHLOROFORM

(DUNCAN'S, S.G. 1490.)

Containing about one per cent. of Alcohol.

We now supply Chloroform containing about 1 per cent. of Alcohol, and having a specific gravity of 1490. While this minute addition of Alcohol has of course no effect in diminishing the anæsthetic power, it renders the chloroform

PRACTICALLY NON-DECCMPOSABLE UNDER ANY CIRCUMSTANCES.

In ordering this variety please say:— Chloroform Pure (Duncan's, S.G. 1420).
Chloroform Meth. (Duncan's, S.G. 1420).

N.B.—We can only guarantee Chloroform to be of our manufacture when it is supplied in bottles bearing our label, and having the stoppers sealed with one of our trade-mark Straps. Our Chloroform is put up in

1 Oz., 2 Oz., ½, ½, 1, 3, 4 and 7 lb. Bottles, and may be ordered through any Wholesale Drug House in Canada.

Duncan, Flockhart & Co.,

EDINBURGH.

# THE RELIEF OF PAIN H.V.C. Hayden's Viburnum Compound

The Most Powerful and prompt

# **ANTISPASMODIC**

known to the Medical Profession. Free from all Narcotics and Poisons, and perfectly safe in any and all cases. In the

# Ailments of Women and in Obstetric Practice

It is indispensable and without a rival in the MATERIA MEDICA.

Recommended and prescribed by the most eminent physicians in all parts of the Union, for thirty-one years, with the most decided satisfaction. Send your address for our new illustrated Hand-Book, FREE.

New York Pharmaceutical Company

Beware of Substitutors.

Belford Springs, Mass.

Vol. VIII.

TORONTO, JANUARY, 1897.

No. 1

### ORIGINAL ARTICLES.

[No paper published or to be published elsewhere as original, will be accepted in this department.]

# PRACTICAL NOTES.—CHRONIC INFLAMMATION OF THE BLADDER AND ITS TREATMENT.\*

By J. F. W. Ross, M.D., Toronto, Ont.

Chronic inflammation of the bladder in women is a disease that is not very frequently met with. Subacute cystitis is quite common. In some cases, however, in spite of treatment the subacute variety of the disease runs into chronic. When this happens the patient becomes a very great sufferer and begs for relief. The urine is at times horribly offensive; the pain after passing it is excruciating. The frequency with which the bladder is called upon to empty itself becomes a bar to sleep, and the patient is in a condition of endless torture. In such cases ulceration of the bladder is frequently present. The finger, when introduced, feels as if it was entering a cavity lined with chalk or covered with plush. In the former cases the phosphate of lime is deposited on the surface of the thickened mucous membrane, and in the latter the mucous membrane is soft, thickened, velvety, and liable to bleed at the least touch.

When examining by the bimanual method the finger in the vagina detects a globular mass, giving to the finger much the sensation of a child's rubber ball; that is, one of the balls inflated with air. Examination per vaginam and pressure on the bladder may give rise to either a great deal of pain or be scarcely felt. In cases of tubercular cystitis the tubercular nodules can frequently be felt by the finger introduced into the bladder, and in one or two cases I have found the interior of the bladder divided, as it were, into crypts into which the finger could be readily introduced. In such cases the bladder

feels almost as if filled with a malignant growth, but the cystoscope and the progress of the disease generally eliminate the presence of a neoplasm.

Tubercular disease of the bladder is frequently found as an accompaniment of tubercular disease elsewhere. I have seen it accompany tubercular peritonitis. It is more frequently met with in early life, and, as a consequence, most cases of persistent cystitis in youth are considered to be of tubercular origin. I have one case to report in which tubercular disease was suspected, but the diagnosis was not borne out by the subsequent history of the case.

Two years and six months ago a young woman, wasted and thin with disease, was placed under my care. She had already seen the seven doctors living in her immediate vicinity, and had had a variety of opinions given. A surgeon in the west then explored the bladder with the finger, advised a certain line of treatment, eliminated the presence of stone, and sent the patient home. Various solutions were used for the purpose of washing out the bladder, but without giving any relief. The patient then consulted several other doctors, went to two sanitariums and became somewhat addicted to the use of morphine. She was told by one physician that she was hysterical and nervous and that she had no actual disease.

As she was unable to obtain relief from the regulars, the quacks were called in. Various nostrums were used, but without avail. One lady, pushing the virtues of a certain treatment that is taking hundreds of dollars out of the country every month, found some hair that was passed in the urine—at least she said it was passed in the urine. A sample was brought to me for examination. The hairs were mixed in color, some being bright carroty red and others pure black. The supposition was that these hairs were passed from some dermoid tumor that opened into the bladder. I felt satisfied that this was not so

I never saw anyone suffer more. She emaciated until nothing was left but skin and bone. Temperature at times was elevated to 102° and 103°, urine loaded with pus and mucus, and could only be retained for a few minutes at a time. Patient was tired out for want of sleep, as the vesical tenesmus kept her awake.

I undertook the charge of the case on one condition, namely, that I was to be allowed to do what I thought was best without any question, and that the patient was to be left under my care for a prolonged period of time. I endeavored to examine the bladder with the electrical cystoscope, but the mucous membrane bled so profusely that this was impossible. This attempt was made with the patient under chloroform. The bladder was explored with the finger, and its interior felt like velvet. An incision was made through the vagina into the bladder, the edges of the opening were cauterized to prevent healing by first intention in order to allow the bladder to drain. Profuse hæmorrhage kept up from the mucous membrane and not from the walls of the incision, as this was entirely checked by the action of the actual cautery. This oozing continued for two or three days after the opening was made. For a long time I was forced to visit her twice a day and then daily, to wash out the bladder. She could not bear to allow a nurse to touch her and screamed with pain even during the gentlest manipulations.

For nine months she remained under treatment and then left for home with a nurse who had been instructed how to wash out the bladder. The nurse remained for some time and the patient was removed to the hospital in the town. The bladder was opened in June, 1894. On the 24th of February, 1896, at the urgent request of her friends and the doctor in attendance, I went up to the town in which she resided and opened the abdomen. Since the discovery of the hairs there had been many conflicting

opinions regarding the causation of the cystitis. The urine had been examined on different occasions and no tubercle bacilli were found. They are frequently absent from the urine even when tubercular disease of the

bladder and kidneys is present.

I opened the abdomen to explore. The ovaries were drawn up and found healthy, without a single adhesion. The uterus was perfectly normal; right and left kidney were felt in position and normal. The intestines were freely movable in the cavity of the abdomen. The omentum was normal. No tubercular deposit could be found anywhere and the wound was closed. Patient made an uninterrupted recovery. The bladder by this time had reduced in thickness so that it was now not much thicker than normal. After the bladder had drained for two years and three months and the urine had been for a long time normal, I closed the opening with silver wire sutures. Before this was done the patient had regained perfect health. She has been the marvel of the town.

In the middle period of her illness I gave a certificate under oath to be used in the Court of Chancery, that I believed the case to be incurable. My experience in a previous case assisted me very much in conducting the

progress of the case just related.

A poor miserable looking woman, sallow, thin, cachectic, and pinched with pain, consulted me. I found her suffering from chronic inflammation of the bladder. The urine was extremely offensive. Concretions were from time to time passed and now and then smart hæmorrhages would occur. The

patient was a physical wreck from continual pain and want of sleep.

I drained the bladder by vaginal incision about three weeks after the menstrual period. Her next period did not come on, and, much to our amazement, we found that she was pregnant. She had just conceived about a week or ten days before the bladder was opened. She went through the confinement. The bladder was washed out by a visiting nurse twice a day for a long period of time, and then once a day until finally the washing out was omitted. The finger was passed from time to time through the vaginal opening into the bladder to insure free drainage. After eighteen months I closed the fistulous opening and to-day the patient is in perfect health.

When the friends of the first case related were in doubt and were losing confidence, I advised them to see case No. 2. They did so, and confidence was restored. I have drained a number of other cases of chronic cystitis and

have had every reason to be well pleased with the treatment.

Before undertaking such a case it is wise to insist that absolute control over the patient will be given; that no time limit must be placed. If this is done and all interference from outside sources prevented, the surgeon will succeed in curing the disease in a large proportion of the cases.

He must refuse to close the opening until he has satisfied himself that the proper time has arrived. The patients are all anxious to be relieved from the discomfort accompanying continual drainage, and a great deal of care is re-

quired to prevent excoriation to the external genitals.

Solutions that are used should be well diluted. In my cases I have used four. First, nitrate of silver twice a week, of the strength of one to two grains to the ounce; secondly, peroxide of hydrogen 1-4; thirdly, boracic acid, two grains to the ounce; fourthly, biborate of soda, three or four grains to the ounce. In the commencement of some obstinate cases I use a solution of nitrate of silver, thirty grains to the ounce, after applying a two per cent. solution of cocaine. This is applied as follows:

The patient lying on her back, gum elastic catheter is fastened to the end of a small glass funnel or to a large sized urethral syringe from which the

piston has been removed. The urine is then drawn off. A solution of warm water is washed in and out of the bladder several times in order to dilute the urine. The two per cent. solution of cocaine is introduced and allowed to remain for three or four minutes; this is then drawn off. The bladder is again washed with plain water to remove the excess of cocaine solution and prevent the precipitation of the silver. The silver solution is used, and after its introduction the bladder is pressed on with the finger in the vagina to bring every portion of its surface into contact with the solution. The solution of silver is then allowed to run off and it comes away looking milky white from the formation of the chloride which is insoluble. The bladder is thoroughly washed out with water to remove all excess of the solution, and a dram or two of the two per cent. cocaine solution introduced and allowed to remain. If the pain is excessive a hypodermic of morphine may be required. I have never found it necessary to apply such a strong solution of nitrate of silver more than four or five times at intervals of a week.

After progress has been made and the disease has begun to subside, one must be careful not to use solutions that will keep up irritation. The best solution that can be used during the latter months of treatment is No. 4, biborate of soda, three or four grains to the ounce.

After an opening has been made into the bladder it may be difficult to secure complete drainage during the first few months. The mucous membrane is swollen and tends to bulge into the opening. I have found it necessary in such cases to use for a time one of Skene's self-retaining catheters. These require to be frequently removed and cleansed. They should be cleansed by dipping into a dilute solution of nitric or hydrochloric acid to remove the incrustation of salts.

After a time it is advisable to give up the use of the catheter and introduce the finger through the vaginal opening, at least once a week, to keep it continually torn open. Vaginal drainage is useless unless the bladder is drained. Vaginal drainage does not mean the puncture of the bladder from the vagina. Such a puncture will tend to close and the urine will only escape when the intra vesical pressure becomes great enough to force it out through the opening. After the vaginal opening has been made the bladder should be thoroughly washed out once or twice a day with a large quantity of water by placing the patient on a waterproof sheet and allowing the water to run from a douche bag through the bladder down into a foot bath.

Washing the bladder as it is ordinarily carried out is of little service. A quart or two quarts of water should be run through at a time. When a vaginal opening exists this can be readily done, mucus is washed out and the

bladder is left in a thoroughly cleansed condition.

#### DIPHTHERIA AND ITS TREATMENT.\*

By ALEX. TAYLOR, M.D., Goderich, Ont.

You see my name is down on the programme to read a paper on "Diphtheria and its Treatment." I was not aware of it until ten days ago, when I received the notice. Well, gentlemen, I have not had the time, and I am sorry to say I have not the ability, even if the time was much longer, to give you as good a one as I would like to, but will do the best I can from memory. Unfortunately the record I had was burned amongst other papers when they were renovating the house where I had the last cases of diphtheria, Since I started to practice medicine I have had considerable experience in the treatment of diphtheria. I do not think there has been a year but that I have had one or more patients with diphtheria, and unfortunately I have seen whole families wiped out, and as many as four in one family, three and two in others, and was commencing to feel as if I was of very little, if any, use in the treatment of a malignant case of diphtheria; but I am pleased to state that my opinion has changed very much as to its treatment within the last two years, or since the introduction of antitoxin. The first patient in which I saw this treatment used was one in which I was called in consultation with Dr. Hunter. There were two in the family ill with it, and they had the malignant type indeed. The eldest child was lying in a semiconscious state with rapid and very labored breathing which could be heard in any part of the house-the larynx was not affected. When the child opened his mouth there was no difficulty in seeing the membrane, for the pharynx, the tonsils, uvula, the soft and a considerable portion of the hard palate were covered with it; the pulse was fast and weak. It was difficult to get the little patient to take even water, let alone food, stimulants or medicine. I gave a very unfavorable prognosis, and as I knew there was some antitoxin in town I advised its administration. As neither Dr. Hunter nor myself ever thought of the child recovering under the old treatment, we decided to give him the full maximum dose of the antitoxin, which we did about two o'clock at night, again at nine in the morning, and when we saw him again about two in the afternoon the child was not only holding his own, but we thought if anything slightly better. At six in the evening, although the change was very slight, still we thought if there was any change it was for the better, and after giving another injection we advised them to continue the old treatment and stimulants. Upon our return on the following morning there was a decided improvement in all the symptoms, the membrane became spongy looking and the edges commenced to roll up and separate from the mucous membrane. We gave him another injection. Neither of us having any experience in the antitoxin treatment, we decided to give him another dose. From this on the little patient continued to improve steadily until he got quite well. Some months after, his little sister, a child about five years old, was nearly as bad; the diphtheritic membrane was fully as extensive, except that it did not extend down the palate as far, and the antitoxin was given much earlier in the disease, and she made a quicker and better recovery.

<sup>\*</sup> Read at meeting of the County of Huron Medical Society.

The next patient that I had worth reporting was in a family some miles out in the country. I was sent for in the evening of one day, but the roads were so badly drifted with snow that I could not possibly reach him until the afternoon of the next. When I arrived I found that he had been ill for five days. There were ten in the family. The weather was so stormy that it was impossible to isolate them except keeping the well ones as far away from the sick as we possibly could. The tonsils, uvula and palate were covered with the membrane. He was delirious, could not get him to take any medicine except the antitoxin hypodermatically. In a short time four others contracted the disease, and as I was attending daily I gave them the antitoxin soon after they contracted the disease, and they recovered rapidly. For some cause I did not visit the family for three days, and on my return I found the eldest daughter, about sixteen years old, as bad as either of the first two cases reported, or her father who had been ill for five days before I I gave her a full dose of the antitoxin, and a second one in the evening, and continued the same until the third day, when there were marked symptoms of improvement. The other treatment that I used in all the cases was a mixture of iron and chlorate of potash, stimulants, and as much nourishing food as I could get them to take. I also sprayed the parts alternately with bichloride and peroxide of hydrogen. Some of you may ask why I did not give it as a preventive. Well, one reason was that I had only one both of the antitoxin, and the weather was so stormy that I did not know when I could get a fresh supply; the other was that it was a remedy that I had very little experience with, and that I had read of two sudden deaths immediately after its administration.

Drs. Seibert and Schwyzer, after a number of experiments, claim that antitoxin, even if administered in large quantities, would not cause sudden death, neither would the carbolic acid which is used in small quantities to preserve it, but they think that small quantities of air getting into the circuation might cause sudden death. I do not claim that antitoxin is a specific in all cases of diphtheria, but I do believe that it is the most useful remedy we have at present. I have no doubt but that a number of failures were caused by the quality of the antitoxin. It is a new remedy, and I do not know of any means by which we can tell when it is a proper strength or quality. Fortunately, the larynx was not affected in any of my patients, but if it acts there similar to what it does in the throat, I think the physician should always be prepared to either intubate or perform tracheotomy, for when the membrane commences to separate it becomes spongy and so much larger that I can easily understand how it might choke the little patient. What I want particularly to draw your attention to is the necessity of administering the antitoxin early in the disease. Not only is the death rate very much diminished according to statistics, but the recoveries are shorter and more satisfactory in every way as far as my experience goes. In all in which its administration was delayed the recoveries were prolonged, and some had the sequelæ of the disease. I am only referring to the malignant cases, and some of you may say that they were not so bad to commence with, but I truly believe that all the members of the last family would have been equally bad if it had not been administered early in the disease. believe that the antitoxin should be kept in the country. It is too far to send to Toronto for it, and I move that this Association appoint a committee to wait on the members of the County Council at its next meeting to induce them to keep it in Clinton or some other central place in the county.

#### **British Medical Association** Column.

#### MONTREAL MEETING.

While the local branch has been busy organizing the meeting in Montreal, it would seem that the authorities of the British Medical Association in London have also been very active. We learn that they have addressed circulars and forms of application for membership to every practitioner in Canada, inviting membership of the nearest local branch. If there are any who have not received this prospectus, the local branches, at Montreal, 2,204 St. Catherine Street; at Toronto, Dr. W. B. Thistle, McCaul Street; at Halifax, Dr. G. C. Jones, 136 Hollis Street; at Victoria, B.C., Dr. G. L. Milne; and at Ottawa, Dr. C. P. Dewar, will be glad to forward all information and forms of application.

The branch of the Association at Ottawa was established on the 15th ult., and we heartily congratulate our confreres for the enthusiasm they displayed in thus uniting together. Dr. Roddick, president-elect, was present and addressed about forty out of fifty practitioners in the city, and of these over thirty applied for membership. Dr. C. R. Church was elected President; Dr. L. C. Prevost, Vice-President; Dr. W. C. Cousens, Hon. Treasurer; Dr. C. P. Dewar, Hon. Secretary; and the Council of five includes the well-known names of Sir James Grant, H. P. Wright, W. R. Bell, A. J. Horsey and P. A. Mac-Dougall.

At the annual meeting of the Montreal branch, thirty-one new members were added, and in the short time that has elapsed since then, close upon forty further applications have been received by the Secretaries in Montreal.

We may again point out that members may be transferred from the

Montreal and other local branches to other branches which may be formed in their neighborhood during the ensuing few months. It is in all respects advisable that members belong to the branch in their immediate neighborhood. By resolution a passed at the last meeting of the Montreal branch, it was determined that the subscription, including the delivery of the Journal, should be reduced to \$5.25 for all members living outside Montreal and suburbs.

The British Medical Journal of December 5th may almost be called a Canadian number. It contains a very full article upon Montreal, its medical institutions, ways of reaching Canada, and the proposed excursions, as well as papers by Dr. G. E. Armstrong, Dr. Wyatt Johnston and Dr. McTaggart, Dr. C. F. Martin and Dr. G. H. Mathewson. We learn that the authorities in London were anxious to make this an even more distinctly Canadian number, and that articles were invited from leaders of the profession outside Montreal, but that the time given for preparation was alto-

gether too short.

The Toronto branch of the Association was established during the past month with Dr. I. H. Cameron as President; Dr. W. J. Wilson, Vice-President; Dr. Machell, Hon. Treasurer; Dr. W. B. Thistle, Hon. Secretary; and with the following members of Council: Drs. Allen Baines, John Caven, Chas. Sheard, A. McPhedran and R. A. Reeve. Drs. Wilson, Baines and Caven are Presidents of the Medical, Clinical and Pathological Societies of Toronto, respectively. With so active and influential a list of officers, it is evident that Toronto is joining most cordially in the attempt to make the meeting a success.

That the Montreal City Council is most anxious to render help is evidenced by the fact that \$3,000, to this end, has been inserted among the items of the loan for which the city seeks authorization from the Quebec

Government.

Among the local entertainments to be given to the members of the Association and its guests at the meetwill be the excursion to Ste. Agathe and Monte Tremblante in the lovely country fifty miles north of Montreal; an afternoon excursion down the river in one of the finest boats of the Richelieu and Ontario Navigation Company: a similar excursion to Ste. Anne and down the Lachine rapids, and an entertainment upon the mountain. These will be given by the local branch. It is as yet too early to make any statement with regard to private acts of hospitality.

The museum, devoted to the exhibition of foods, apparatus, medical preparations, books, and everything of special interest to physicians, promises to be an important feature of the meeting. The Museum Committee are authorized to spend \$1,000 in fitting up and arranging the Victoria skating rink, the largest and most convenient building which could be obtained for this purpose, and the exhibition will be made attractive to the general public as well as to the profession.

Already leading manufacturers of medical specialties, both in England and in the States, are making active enquiries about the museum, which promises to assume an international character, the leading firms in England and France desiring to introduce their goods into America; the American firms being anxious to familiarize the visiting members of the Association with the qualities of American products, there will thus be much competition shown and the exhibition promises to be a remarkable one.

CREMATION. — It is proposed to establish a crematory in connection with the Mount Royal Cemetery in Montreal, but the measure has not yet been decided upon by the directors, and vigorcus opposition to it is expected from the conservative members of the board.

#### Special Selections.

### THERAPY OF VERATRUM VIRIDE.\*

By JOHN M. BATTEN, M. D., Pittsburgh, Pa.

Veratrum viride slows the heart's action and makes it more feeble. was first used by Magendie and Andral in physiological experiments in 1821. Meisner first discovered it in the seeds of veratrum sabadilla in 1818. Bardsley first used it in rheumatism and dropsy in 1826. curative effect of veratrum viride lies in its influence on the heart to retard its action in acute inflammatory diseases wherein the pulsation is very much accelerated. I have been able to produce the physiological effects of the drug in cases of inflammatory diseases with a dose of Norwood's tincture not larger than three drops every three hours. By this dose I have been enabled to reduce the pulse beat twenty or thirty in a minute, especially when the high pulse rate has been caused by inflammation. In inflammatory rheumatism I have had good results with this drug by keeping the pulse at or near normal until convalescence began. early stages of measles, scarlet fever, and in some cases of smallpox, it acts favorably in governing the heart's action. In typhoid fever where the heart's action is irregular, I have thought that this drug in one drop doses aided in steadying it. purpose I have in the treatment of typhoid fever continued the drug in one drop doses till convalescence set In all acute inflammatory diseases of the chest it is an excellent remedy; in acute pneumonia, pleuropneumonia and pleurisy. If in acute pneumonia the pulse can be kept at or near normal by this drug in the

<sup>\*</sup> Read before the Pennsylvania State Medical Society, 1895.

stage of congestion, we may often be able to jugulate it or prevent it from entering upon the hepatized stage. Even in a sthenic case in the second stage veratrum viride acts well. The heart's action is lessened without loss of blood as in venesection.

"Should we Bleed or not Bleed in Acute Pneumonia?" was the title of a paper read by a gentleman before the American Medical Association at its session held in Milwaukee, Wis., in 1893. In the discussions of the paper opinions were diverse. gentleman advocated veratrum viride in the treatment of acute pneumonia. He had such entire confidence in the treatment of the disease with this drug by keeping the pulse at or near normal, that he made the bold assertion that all cases could be jugulated, or cut short, by this mode of treatment.

February, 27th, 1896, I attended William McC., male, aged forty-six. The disease (pneumonia) was about entering the second stage, both lungs were involved. The pulse was 82, temperature 102 degrees, respiration The expectoration bloody mu-32. I prescribed veratrum viride, cus. three drops every three hours. ruary 28th, expectoration rusty, mixed with blood, temperature 101.5 degrees, respiration 30, pulse 80. I prescribed in addition to veratrum viride, gr. 1-40 of nitrate of strychnia every eight February 29th, temperature hours. 99 degrees, respiration 28, pulse 79. Sputa less rusty. March 1st, pulse 78, temperature, 99.5 degrees, expectoration rusty. After this, during the course of disease, etc., neither the pulse nor temperature rose above On March 5th the rusty sputa disappeared. On the 16th patient was sitting up in bed, and made rapid convalescence.

In the same house, on March 12th, I attended a male aged sixty-six, entering the second stage of typhoid pneumonia; both lungs were involved. Tongue thickly covered with a brown coat, red around the border; deliri-

ous; temperature 103 degrees, respiration 30, pulse 109; rusty sputa. treated him in the same manner as the former patient till the evening of March 15th, when he had an attack of heart failure. I withdrew the veratrum viride and substituted whiskey, continuing the strychnia. From this time, during the course of the disease, the pulse did not rise above 90. The respirations for four days after that of my first visit were 36, 35, 35 and 38 respectively, then receded gradually. March 20th it was 30, and in a few days down to 19. The pulse became gradually slower, and March 22nd it was below normal. The patient had convalesced April бth.

The heart failure of the second case was caused by the cumulative effect of the veratrum viride. It is my opinion that the failure of the heart acted favorably on the course of the disease, as the turning point seemed to be established at this time. In both of the cases I enveloped the chest in oil silk jackets.—Journal of the American Medical Association.

#### A SUMMARY OF DR. WALDE-MAR HAFFK!!NE'S WORK AGAINST CHOLERA.

The following sketch of the life of the distinguished cholera expert has been compiled by Mr. Ernest Hart, editor of the *British Medical Journal*:

Waldemar Mordecai Wolff Haff-kine comes of a respectable Jewish family, and was born at Odessa, in South Russia, on March 15th, 1860. At the age of twelve he entered the Gymnase of Berdiansk, and from the very first the bent of his mind was in the direction of science, and rested on a firm foundation of fact that could be tested by direct experiment. This determined Haffkine's career. In 1879 he entered the University of New Russia, which has its

local habitation at Odessa, as a student in the Faculty of Science. In 1883 he took his degree of Doctor of Science. The path of academic glory was, however, closed to him on account of his Jewish birth. But although he could not hope for a professor's chair he remained in the university for five years working in a laboratory fitted up for his special use in connection with the Zoological Museum of the University of Odessa. Haffkine fully justified the liberality of his patrons by the truthfulness of his work. He grappled with difficult problems of the fundamental phenomena of organic life, and he opened up new and highly promising lines of original research.

At the beginning of 1888 Haffkine was appointed assistant to Dr. Schiff, professor of physiology in the University of Geneva, and about the middle of 1889 he found his true sphere of work in the Pasteur Institute of Paris. In 1891 he had so far progressed that when Prince Damrouy, brother of the King of Siam, called on M. Pasteur and asked him to supply a remedy for cholera, the illustrious scientist turned to Haffkine for aid. A few month's later Haffkine's first paper on the subject was given to the world.

In 1892 M. Pasteur applied to the Russian Government for leave to test the method in the dominions of the Czar, where cholera was then raging, but the request was not acceded to. M. Pasteur next asked permission of the King of Siam, where no year passes without the whole country being invaded with the disease. In the meantime, however, Lord Dufferin, the British Ambassador in Paris, had suggested that the place where the experiment could best be tried was the so-called endemic area of Bengal. Lord Dufferin, who during his brilliant career as Viceroy of India had always shown himself alive to the importance of what Carlyle called "the condition of the people question," took the liveliest interest in the mat-

ter, and urged it on the attention of the Secretary of State for India. the same time the Russian Ambassador to France and others recom-Haffkine to the British mended Government. He began his operations in India in April, 1893, and continued vaccinating all sorts and conditions of men and women till the end of July, 1895, a period of twenty-nine months. During that time he vaccinated 294 British officers, 3,206 British soldiers, 6,629 native soldiers, 869 European civilians, and 125 Eurasians. The vaccinations were not in any way forced upon the people; no official pressure was brought to bear upon them; only those were inoculated who expressed a wish to be so. Mr. Haffkine's work was greatly facilitated by the fact that the principle of pretective inoculation against infectious disease is claimed by the natives of India as a discovery of their own. At Calcutta, up to July 15th, 1895, Mr. Haffkine vaccinated 4,397 persons. Opportunities for comparing liability of cholera of vaccinated as compared with unvaccinated persons, living under precisely similar conditions, presented themselves in thirtysix houses. In these thirty-six the total number of inmates was 521; of this number 181 were vaccinated and 340 were not. Among the nonvaccinated persons there were altogether 45 cases of cholera, of which 39 ended in death; among the vaccinated there were only 4 cases, all These figures show that the non-vaccinated persons were, roughly speaking, six times more liable to death than the vaccinated. In thes. cases no allowance has been made for the time that has elapsed since the vaccination. It is found, however, that the full protective power of the vaccination does not manifest itself until about a week after the materia. has been introduced into the system. If the figures are corrected in accordance with the fact, it is found that vaccinated persons are twenty times.

safer from attack and eighteen times securer from death than the unvaccinated. One instance which particularly struck Dr. W. J. Simpson, the distinguished health officer of Calcutta, was the following: About the end of March, 1894, two cases of cholera and two cases of choleric diarrhœa occurred in Kantan Bagan Bustee, in a population grouped around two tanks. This outbreak led to the vaccination of 116 out of 200 persons in the Bustee. After the performance of the vaccinations nine cases of cholera, of which seven were fatal, and one of choleric diarrhæa, occurred in the Bustee. All these cases occurred among the unvaccinated portion of the inhabitants, which formed the minority in the Bustee; only one of the vaccinated was Then, take the case of affected. Gaya jail. M. Haffkine was invited to go there in 1894, and at a time when cholera had already broken out; six cases, five of them fatal, had occurred. During the epidemic, which lasted a fortnight after his arrival, there were on an average of 400 prisoners in the jail; of this number 207 were vaccinated and 202 were Among the latter there were twenty cases of cholera with ten deaths; among the former there were eight, with five deaths. Here again making the proper correction for lapse of time after the vaccinations, we find that during the last six days of the outbreak there were eight cases, with two deaths among the non-vaccinated, and not a single case among the vaccinated.

Enough has been said to show that there is already good evidence that Haffkine's vaccinations afford a very distinct measure of protection against cholera. More than this, it would not be wise to say at present. Haffkine himself, with that admirable reserve of judgment which is characteristic of the Pasteur school of investigation, does not claim that the efficacy of the method has been fully proved. In the opinion of Professor

Koch, however, the demonstration is already complete, and Dr Simpson is almost equally convinced. One thing may certainly be taken as fully proved, and that is the absolute harmlessness of the vaccinations.

#### DIPHTHERIA ANTITOXIN.

The report of the committee appointed by the American Pediatric Association, to collect and arrange statistics on the use of the serum. contains an account of over six hundred cases from the private practice of physicians, showing treatment of 3.628 cases. Some of these cases were not included in the report, for the reason that the diagnosis might be regarded as doubtful. In about two-thirds of the whole number of cases the diagnosis was confirmed by culture tests. The object was to restrict the report to undoubted cases of diphtheria. The result was that there were left for analysis 3.384 cases, which had occurred in the practice of 613 physicians, in 114 cities and towns, and fifteen different States of the Union, the District of Columbia and the Dominion of Canada. It was the general opinion of those who furnished reports that the cases were. to say the least, of average severity. In 1,256 cases the larynx was affected, either alone or with other parts. addition to the cases furnished by the correspondents, the committee had also placed at its disposal the facts relative to 942 cases, treated by the New York Health Board in their tenement homes, and 1,468 cases treated in their homes by the Health Board of Chicago. The total number of cases is thus swollen to 5,794 cases. Of this number, including every case returned, 713 died, equal to a mortality of 12.3 per cent. As, however, 218 patients were moribund at the time of injection, or died within twenty four hours after the first injection, the percentage of deaths in the cases where the serum might be

said to have a chance is reduced to 8.8 per cent. The earlier in the course of the disease the injections were made the lower was the proportion of deaths. In those injected in the first three days the mortality was 7.3 per cent., and if from these we deduct those which were practically moribund at the time of injection the mortality was only 4.8 per cent. After the third day the mortality rises rapidly and does not differ materially from ordinary diphtheria statistics. Nevertheless, in certain cases striking improvement is said to have taken place even when the serum was injected as late as the fifth or sixth day.

As regards the age of patients, the highest mortality occurred before the second year. After that age there was a steady decline in mortality up to adult life. Contrary to what has been asserted by some observers, evident improvement was seen in adult cases treated by the scrum. Of 359 patients, over fifteen years of age, but thirteen died. Four of these were moribund at the time of injection; two, both sixty years old, suffered from preceding organic disease, one of the heart and the other of the kid-Others were injected late. neys. Omitting the moribund cases the mortality of 355 adult cases, treated with the serum, was 2.5 per cent. does not appear that the serum has a notable power of preventing the development of diphtheritic paralysis unless it be used early in the disease. Even then, in severe cases, nerve cells and fibres may be so greatly damaged that paralysis will follow.

The most decided evidence of the value of this method was observed in laryngeal diphtheria. Every one knows the danger of this localization where mechanical obstruction to respiration is superadded to the depression produced by a specific intoxication. The number of laryngeal cases reported was 1,256, and yet of these, 563 recovered without operation. Of 565 operative cases, sixty-six were

either moribund at the time, or died within twenty-four hours after injection; if these be deducted, the mortality of those operated upon by intuhation or tracheotomy is 16.9 per cent. The best result in operative cases, prior to the introduction of the serum treatment, was a mortality of 51.6 per cent.

After the report had been read and accepted, the society agreed that for a child over two years old the dosage of antitoxin should be in all laryngeal cases with stenosis, and in all other severe cases 1,500 to 2,000 units for the first injection, to be repeated in from eighteen to twenty-four hours if there is no improvement; a third dose after a similar interval if neces-For severe cases in children under two years, and for mild cases over that age, the initial dose should be 1,000 units, to be repeated as above if necessary; a second dose is not usually required. The dosage should always be estimated in antitoxin units, and not the amount of serum. Antitoxin should be administered as early as possible on a clinical diagnosis, not waiting for a bacteriological culture. However late the first observation is made, an injection should be given unless the progress of the case is favorable and satisfactory.

From the reports obtained, it appears that in the great majority of cases but one injection was made. In very severe cases two and three were given.—The Medical Bulletin.

### THE SURGEONS' COMPANY IN 1796.

So many jubilees and centenaries have been celebrated this year that most people appear to have lost sight of the important events which were happening to the Corporation of Surgeons a hundred years ago. The surgeons left the barbers in 1745, and with the assistance of John Ranby,

the kings' sergeant-surgeon, were incorporated as "The Masters, Governors, and Commonalty of the Art and Science of Surgery," a body which was known familiarly as the Surgeons' Company. The company led a struggling and inglorious existence for half a century, and then died by The circumstauces attending its dissolution are thus described by Mr. South: "On July 7th, 1796, Mr. Cline, junior, Surgeon to St. Thomas's Hospital, was elected a member of the Court of Assistants of the Surgeons' Company in place of William Walker, who had died whilst one of the two governors or wardens of the corporation. This election was a very remarkable one, as the meeting of the court at which it was made put an end to the legal existence of the Corporation of Surgeons. This originated from the following circumstances. By the Act of Incorporation, 18 George II., the Court of Assistants of the Company was to consist of a Master or Chief Governor and two Governors or Wardens, with other members, of whom it was enacted that the Master and one Governor, together with one or two ordinary members, should form a Court for the despatch of business. It happened that William Walker, one of the Governors, died in May of this year (1796), the other Governor, John Wyatt, was lying blind and paralytic in Warwickshire, and though his son was sent down at great expense to bring him up to town, he was so ill that it was impossible to move him. Therefore, when the Court met there was only the Master, William Cooper, and some of the members of the assistancy present, but not one of the Governors or Wardens, as ordained by the Act, consequently the meeting was not a court legally. The persons present, however, determined on proceeding to business, and, as just mentioned, they elected Mr. Cline into the Court. They soon found that they had got into a very serious scrape, and, on laying the case before

the counsel, there was no doubt that their corporation was destroyed by the illegal construction of the last Court."

A bill was therefore brought into Parliament to legalize these Acts of the Corporation and to give the Corporation greater power over the profession. Violent opposition was offered by those who, like old Army and Navy surgeons, were practising without the diploma of the Company, as well as by those who, like Saumarez, saw but too clearly the many points in which the Company had failed in its duty to the profession. It is probable that these opponents would have been overcome, for the bill had passed through the Commons and got into committee in the Lords, where it was lost by the influence of Lord Thurlow owing, it is believed, to the hatred he bore to Surgeon-General Gunning, who, in ply to that nobleman's observation, "There's no more science in surgery than in butchery," had promptly replied, "Then, my lord, I heartily pray that your lordship may break your leg and have only a butcher to set it."

The loss of the bill exposed the Company to great mortification, and not a few insults. Many of the members of the Company declined to pay their quarterages, and the routine of business came to a standstill, for neither assistants nor examiners could be elected.

The examination of Navy surgeons, which had long been a lucrative branch of the Company's business, was undertaken by "The Sick and Hurt Office," which was not tender to the feelings of the old Company, for "Mr. Lucas informed the Court on October 5th, 1797, that a gentleman who had been examined at a Court of Examiners on September 7th last, and had been passed for a second mate of the third rate, had called upon him and informed him that the day following, on his going to 'The Sick and Hurt Office,' for his qualification, he had been required to

undergo, and had undergone, another long examination in surgery there, and that the Commissioners of that office had certified him to be qualified for a first mate at any rate, and that he had actually gone to sea in that capacity." The Court of the Company continued to meet ut it was not until March 22nd, 1800, that the Royal College of Surgeons in London was established by a charter from George III. The Company was then reinstated in its former position on condition that it resigned its municipal privileges. The titles of Master and Governors—which had been used by the Barber-Surgeons from time immemorial-were still retained, for it was not until February 13th, 1822, when the College received a supplemental charter from George IV., that the chief officers acquired the right to be called the President and Vice-The present style of Presidents. "The Royal College of Surgeons of England" only dates from the Charter of 1843, which established the higher order of members known as the Fellows.—Brit. Med. Jour.

#### THE HOUR OF DEATH.

As this subject has lately been discussed in the press, it may be useful to draw attention to the attempts which have been made by competent observers to compile reliable statistics to throw light on the question. It is very difficult in comparing these statistics to come to any definite conclusions, as the tables have not been prepared with any uniformity. some understanding were come to beforehand as to the exact form in which such tables should be compiled, it would be well worth while to get a series of observations from different parts of the country, and see how far the curves represented by such tables would coincide. One of the best papers in English is that published by Dr. Finlayson (Glasgow Medical Journal, New Series, vi., 171). The statistics used in this paper were put together by Mr. West Watson, the City Chamberlain in Glasgow, and consisted of the 13,000 deaths which occurred in that city during the year 1865. Taking the deaths as a whole, it is found that the greatest number occurred between the hours of 4 and 10 a.m. This agrees roughly with the results of a very elaborate calculation by Dr. C. F. Schneider (Virchow's Archiv. xvi., 95) based on 57,000 deaths in Berlin. Dr. Finlayson's curve reaches its highest point between the hours of 5 and 6 a.m., and Dr. Schneider gives his greatest mortality as occurring between 4 and 7 a.m. This is again corroborated by Berens (Philadelphia Medical Times, v., p. 420), who found that in 1,000 deaths in Philadelphia the most fatal hour was from 6 to 7 a.m. It is interesting to compare the conclusions of Dr. Finlayson and Dr. Schneider in the following table:

Proportion of Deaths per 1,000.

Watson
(Finlayson). Schneider.

Deaths	13,854	57,984
A.M., 12—4	159	169
11 4 <del></del> 8	180	191
11 8—12	174	. 169
P.M., 12-4	162	152
11 4 <del></del> 8	166	163
ıı 8—12	159	157

The figures of both Dr. Finlayson and Dr. Schneider show a peculiarity as regards the hours 11 and 12 p.m., and 12 midnight to 1 a.m. In Glasgow the deaths between 12 and 1 were 474, and in the previous hour, 11 to 12 p.m., 611. The Berlin figures for the same periods are 1,867 and 2,629. Dr Finlayson thinks that this incongruity is accounted for by the fact "that the public might incline to to put cases occurring at this doubtful time within the day on which they had been watching for the fatal It is quite obvious that. taking all the circumstances into consideration, very little reliance can be placed on the returns as to the exact

hour of death. The same incongruity appears from a series of deaths at the Glasgow Town Hospital, but, curiously enough, the balance is on the opposite Finlayson's explanation Dr. for this is "that the officials at a workhouse might be supposed to prefer to return such ambiguous cases for the fresh day on which, as night nurses, they were entering." difference between hospital statistics and those of deaths in private houses is borne out by some figures of Dr. Steele (Journal of Statistical Society, 1861, p. 395), in an article on patients treated at Guy's Hospital, 1854-61. There he shows that between 11.30 and 12.30 there were 58 deaths, and between 12.30 and 1.30 111 deaths. It is pretty plain that these discrepancies are due to some extraneous cause, and that they would be rectified by a uniform system of registration. In any future attempts to investigate this subject it will be necessary carefully to consider the source of the statistics. Experience shows that the hours of death in acute diseases differ considerably from those in chronic diseases, and it would be misleading to treat these two sets of cases as though there were no difference between them.—Brit. Med. Jour.

### RADIOGRAPHY AND THE HEART.

Dr. Bezley Thorne writes to us: The reinforcement which radiography has brought to the resources of surgery, has naturally prompted the inquiry whether the new art may not lend itself in an equal degree to the service of medicine. I will not attempt to offer a reply to the general question, but I venture to say that, unless the new process should undergo a very remarkable evolution, expectation with regard to observation of the heart should not be pitched very high.

In the first place, whether the rays

approach the heart from before or behind, they encounter in the spinal column an impenetrable obstacle. which conceals some of the parts which are of the greatest interest and clinical importance to the physician. Then it has to be borne in mind that, in different parts of the organ they meet with tissues differing from each other in density. Thus the double ventricular walls present a mass of material and effectual density, while those of the auricles, and especially those of the left, where they appear in the upper profile of the heart, may, in some cases, be so easily penetrated as to impose no definite image on the receptive plate. Such was found to be the case in an adipose subject of great chest girth, with the result that the left auricular appendix was altogether omitted from the contour of the heart. That particular difficulty is one which may possibly be overcome by practice and experience; but there remains at least one other which nothing short of instantaneous radiography can overcome, namely, that arising from the movements of the heart itself. It is inevitable that they should impart to the margin of the image a nebulous character which is incompatible with accurate observa-The unrest of the heart may, however, not be the only cause of the indefinite outline.

In two cases which I recently had the advantage of observing in conjunction with Mr. Harris, M.R.C.S., L.R.C.P., of Cranbrook, in the laboratory of Mr. Wilson Noble, the area of dulness was defined with all possible care and precaution before and after an exposure of thirty minutes. During that interval the long axis of the heart had been reduced in one case by about an inch and a half, and in another by about two inches, while in both cases there was evidently a consistent concentric shrinkage of the entire contour. It remains to be ascertained whether such a change is of constant occurrence; whether it is

the result of some physiological influence with which the rays are endowed, and whether such influence, should its reality be established, is of a therapeutic or of an injurious character. However that might be, such shrinkage would oppose an additional obstacle to accurate observation; and if, in addition, the differences of actual size and of relative position which are liable to arise through the influence of parallax are taken into consideration, it would appear that the diagnostic value of the X rays in affectations of the heart is not likely to be considerable

It remains, nevertheless, to be said that the results of radiography support the contention of those who believe that the reduction of percussion areas observed to follow recourse to the now well-known Schott methods bears a definite relation to the shrinkage of a dilated heart. Nebulous though the outline of the image may be, diminution of axis and recession of contour are so obvious that they cannot be mistaken for incidental errors. On the other hand, the lack of a definite outline and the errors which are liable to arise through the influence of parallax, forbid the attempt to make any accurate measurement of the changes. It would therefore appear that, as regards the heart, radiography is likely to yield results of academic interest rather than of clinical value.—Brit. Med. Jour.

# ULCERATIVE ENDOCARDITIS SUCCESSFULLY TREATED BY ANTISTREPTOCOCCIC SERUM.

The serum-treatment of disease is being constantly extended and with steadily increasing confidence in its efficacy.

Dr. Sainsbury, at the Royal Free Hospital, London, had the case

of a lad, aged thirteen years, who had both renal and cardiac disease with febrile and other symptoms confirmatory of the diagnosis of malignant endocarditis. A treatment by injection of an antistreptococcic serum, beginning with a dose of 20 c.c., and continuing at half that dose, 70 c.c. in all being administered, was adopted. The disease, in the opinion of Dr. Sainsbury, as reported in the Lancet, London, October 17th, responded so promptly and satisfactorily to the serum-treatment that no apology is needed for recording it. Before the injections were commenced the patient had lapsed into a condition of marked cachexia; within two or three days the improvement in the aspect and bearing of the boy was unmistakable-he was clearer-looking, brighter, and the desquamating skin cleaned rapidly. Neither local reaction at the site of the puncture, nor any general reaction was observed except on September 1st, the time of the last injection, when the sudden rise in temperature, the general appearance of illness, and the pain at the site of the injection, followed so speedily upon the treatment, that there seemed no other explanation for the symptoms than the dose of The boy, however, soon rallied, and then, curiously, took a fresh start; his temperature for the first time became normal, and his advance was then so rapid and uninterrupted that there was no excuse for another injection. Thus all the injections were markedly effective, but most so this last injection, which produced definite local and general symptoms. Was this reaction an unnecessary concomitant-the result of a by-product, or was it to be regarded as of the nature of a curative reaction?

In a recent case of ulcerative endocarditis at the Victoria Park Hospital for Chest Diseases, the antistreptococcic serum failed to arrest the disease, and seemed to have no beneficial effects; in this case, however,

there was, in addition to the endocarditis, grave kidney-disease with cortical destruction, which may account for the failure; the disease was, moreover, in a more advanced stage, and of more virulent type.

### INFECTIOUS DISEASE AND SHELLFISH.

Conclusions from Special Report to the British Medical Journal, by G. E. CARTWRIGHT WOOD.

From the experiments recorded in this report it must be accepted that the disease germs (cholera and typhoid fever bacilli) with which we have here to deal can probably exist in sea water for at least two months, and that these would possibly, or even probably, still remain more or less virulent and infective in their charac-The laboratory experiments carried out with infected oysters have shown that the cholera germs do not disappear rapidly, as stated by Giaxa, and we have every reason to believe from comparative experiments that other pathogenic microbes would persist in a similar fashion. Although these results, as already stated, are not directly applicable in a quantitive sense to what may occur in the oyster beds, yet they indicate sufficiently clearly in a general way what we hold to take place in the oyster beds. We are accordingly forced to conclude that the contamination of sea water in the neighborhood of oyster beds may undoubtedly lead to the molluscs becoming infected with pathogenic organisms. The nature of the risk incurred by those who partake of such oysters is accordingly obvious; the degree of risk, however, we cannot pretend to estimate. The probability of the oysters becoming infected would vary no doubt from time to time in the same locality, as has been pointed out by Professor Conn, who

states in his report on a typhoid epidemic traced to oysters, quoted at the earlier part of this report, "that it would only be an exceptional condition that would produce the result." It is, however, unnecessary to consider further those conditions in special cases which probably would be requisite to favor contamination, as we could never rely upon the absence of that fortuitous concourse of circumstances not taking place at certain periods. The only principle which can be applied with safety to this question is to judge the sea water as we would a drinking water, and condemn all oysters which originate from beds subject to more or less recent contamination.

It is, however, obviously impossible leave the public themselves to judge as to whether the oysters in question have originated from a desirable or undesirable locality, since it would be usually quite impossible for them to ascertain their true origin. It must also be pointed out that on this question we cannot rely to the same extent upon the local authorities endeavoring to improve the hygienic condition their oyster beds as they would in the case of other insanitary conditions which affected their own inhabitants. As a rule, very few of the oysters are consumed in the locality in which they are reared, so that the results of any contamination are not felt locally; but the oysters being distributed through the general market may give rise to numerous foci of infective disease whose origin cannot be traced, but which may determine local epidemics. As these oyster beds are usually an important source of revenue for the locality, there would be the strongest opposition to their being given up should they prove insanitary, while the diversion of the Lewage elsewhere, which would be necessary to render them free from danger, would, also on the ground of expense, be subject to equal opposition. It is evident,

accordingly, that we cannot trust the local authorities in this matter to protect the general public from being supplied with dangerous oysters. On the other hand, it is hardly possible, now that the danger is recognized, for the central authorities to allow oysters which are subject to this risk to be put upon the market and passed off upon the public, who have no means of distinguishing the good from the bad. The only way out of the difficulty would seem to be that the central sanitary authority should permit oysters to be taken only from those places which are free from contamination, and that all others should be closed until the objectionable conditions have been obviated.

#### THE FEEDING OF YOUNG IN-FANTS DURING THE FIRST YEAR.

About one-fifth of all deaths in New York city occur before the end of the first year of life. The most frequent cause of this early infantile mortality is due to gastro-intestinal disease. Three-quarters of all deaths from such complaints under two years are met with before the termination of the first year.

Why do we have such an appalling death-rate from one cause alone? Simply because of the ignorance prevalent in regard to the proper method of feeding these young infants. There is really no perfect substitute for mother's milk. It very rarely happens that an infant brought up exclusively on breast-milk dies of disturbances of the digestive tract. It is the effort to add extraneous articles or their complete substitution which gives rise to these troubles.

Immature children are the most difficult to feed. The "couveuse," or "incubator," or "brooder," has done good work in retaining the body-heat of these weaklings. Still

they usually succumb from inappropriate nourishment in spite of the most zealous care. These babies have not the power to nurse, and hence the impossibility of putting them to the breast. Recourse must then be had to diluted preparations of cow's milk given through special feeders shaped like medicine droppers.

For children normal at birth but deprived of mother's milk, the first and best substitute will always be the milk of a healthy wet-nurse. various reasons this is not always practicable, and then we are driven to artificial substitutes. Mixed cow's milk gives us the next best choice. chemical examination of the mother's milk at the time of bottling the baby will suggest the proper composition of the substituted milk. a study of the average composition of milk at the various nursing periods in large numbers of nursing women will give a fairly reliable standard for all practicable purposes. These ends are now achieved in New York and Boston by the establishment of the Gordon-Walker laboratories, devised and sustained by their able projector, Dr. Rotch, of Boston. The chief objection to milk thus prepared—so-called "modified milk,"—is the cost, which makes it unapproachable to the largest proportion of cases which occur amongst the poor.

We must then, as a rule, fall back upon good cow's milk, boiled in winter or sterilized in summer, and diluted according to the age of the child with the different cereals—oatmeal, rice or barley-water. These latter are given according as the bowels tend respectively toward constipation or diarrhæa. At the age of seven or eight months soups or meat-juice may be added. Cornstarch in milk, or a soft boiled egg, makes a pleasant semi-solid food for such children. A zwieback or crust of white bread may be put in the baby's hand about this time.

Although the process of dentition is actively going on at this period, it must be remembered that seldom does it cause disturbances. It is always a good rule to first examine into the baby's dietary before examining the gums.

In times of emergency, when the milk supply to a large city is cut off—as during severe snow-blockades in winter—condensed milk will be of service. The degree of condensation varying among the different specimens, and the proportions of sugar being unstable, it will be well, as a rule, to rather select freshly obtained cow's milk.

The artificial foods rank last on the list of desirable foods for such young infants. No two preparations are exactly alike. The addition of foreign substances, such as malt, etc., deviates from the natural mother's milk, and the fact that these foods are often kept for long periods in the shops does not free them from the suspicion of having begun to undergo chemical decomposition at the time they are prepared for the baby's stomach.—American Therapist.

## RENIPUNCTURE IN THE TREATMENT OF ALBUMINURIA.

Mr. Reginald Harrison in the London Lancet, October 17, is reported as having addressed the London Medical Society on the above subject. He said that certain cases of albuminuria had come under his notice in which he had performed an operation for the relief of some morbid condition which was supposed to exist, but was not found when the kidney was exposed; the symptoms, however, were relieved and the condition of the urine improved. This had led him to think that in certain cases of albuminuria good might result from puncture of the kidney.

He related three cases in which he had so exposed the kidney: (1) A boy aged eighteen years was suspected of having suppuration around the kid-

ney following scarlet fever. There was lumbar pain, and the urine was albuminous and contained casts. small lumbar-incision was made and the kidney found to be tense and en-An incision was made through the capsule, and there was a full discharge of blood and urine: the wound healed the tenth day. The urine now became abundant, the albumin lessened, and then disappeared altogether, the boy making a good recovery. (2) That of a man aged fifty years who worked under-ground. He had presented symptoms of renal calculus for some time. Three months after being first seen his urine was constantly albuminous, and he had pain in the right lumbar region. The kidney was exposed, but no stone was found. The condition of the patient improved, the urine became normal, and the patient remained in good health. (3) That of a woman aged forty-four years, who had had hæmaturia for one year and pain on pressure over the left kidney with albuminous urine at times. There was some history of her having passed a calculus at one time. lumbar incision was made and the kidney was found to be swollen and This was incised and free drainage of urine and blood ensued. The woman recovered, the urine becoming normal. The first of these cases he considered to be scarlatinal nephritis, the second to be due to cold, and the third a subacute attack following influenza. He then referred to two cases of movable kidney (published by Dr. Newman of Glasgow, in the Medical Week, Jan. 6, 1896, p. 29) in which the albumin and casts which were present before the operation disappeared entirely after the kidney was fixed, and also to another case under the care of Dr. Hoeber, of Hamburg, in which relief had followed incision into the right kidney. Having referred to the views of Sir Thomas Grainger Stewart and Sir Thomas Watson on the consequence of hyperæmia in the

initial stage of nephritis, he pointed out the disastrous effects which increase of tension produced in the eye and other organs, and the relief which resulted from operative interference. The editorial comment on Mr. Harrison's address will be especially interesting to those wide-awake surgeons who allow even a surprise to serve as an experience.

The editor says of the subject that it is a happy instance of the benefit which may be obtained from the careful consideration of unexpected results. Many times have surgeons cut down on the kidney in a patient with severe lumbar pain, albuminuria and other renal symptoms, in the expectation of finding a renal calculus or some other gross lesion, and have been disappointed, and yet when the wound has healed the symptoms of which the patient has complained have completely disappeared. The explanation that was usually given was that some constricting band had been divided, or that the result was due to the effect of the operation on the mind of the patient; but there is much to be said in favor of the view put forward by Mr. Harrison that the result in some cases at least is due to the relief of tension. That increased pressure in the renal veins will lead to alluminuria and to a diminished secretion of urine has long been known. The explanation is less certain, though numerous theories are not wanting; but whatever theory we may adopt to explain the presence of the albumin, or even if we consider none of those advanced to be satisfactory, yet we can not doubt that the venous congestion does give rise somehow to the albuminuria, and in active hyperæmia of the kidney albuminuria is no less certain. parts of the body more accessible than the kidney we can diminish congestion, whether arterial or venous in origin, by local blood-letting, so we have good a priori reasons for thinking that it is possible to relieve a congestion of the kidneys by punctures or incisions, and if this were done it can not be doubted that at least in some cases the albumin in the urine would disappear and the amount of urine excreted would increase. So many conditions that used to be considered wholly within the province of the physician have now come under surgical treatment that we can hardly be surprised at a farther advance in the same direction. but no one anticipated that the aid of the surgeon would ever be invoked in acute nephritis and other allied pathologic conditions. The matter is, of course, not yet one on which a decided opinion can be expressed, for the cases are too few, but the unsatisfactory results of the treatment ordinarily pursued in albuminuria and in suppression of urine from nephritis are amply sufficient to justify a method of procedure which promises so much.

#### ROENTGEN RAYS.

Mr. John Carbutt, at a meeting of the Philadelphia County Medical Society, spoke only on the practical side of radiography. In the use of the plates, a great deal of success lies in the development. The plate on which most of the subjects shown were made is prepared with a fluorescent substance in the emulsion which causes it to absorb X-rays and prevents their passing through the plate. It was early observed in the use of the dry plate in X-ray work that on the ordinary plate the developed image showed almost as soon on the back as on the front. It was at once concluded that the X-rays had such penetrability that a greater part of the rays must be lost. This loss was attributable to the prolonged exposure in the early part of this year, some of the plates being exposed from one to one and one-half hours by Prof. Goodspeed. In the second or third week in February, Mr. Car-

butt took at the Maternity Hospital, for Prof. Magie, of Princeton, a radiograph of a woman's hand, and with one of his most sensitive plates, with an exposure of twenty minutes, got merely a silhouette of the hand without showing bone-formation. He then employed the special or X-rays plate, giving the same exposure, and got full delineation of the bones of the hand. Dr. Goodspeed made an exposure of one the same day in twentyfive minutes and good negatives were secured from that time to the present. Mr. Carbutt said that a good deal of the best work had been done by Prof. Goodspeed, and good results have been obtained in from four to seven The average time for those seconds. who make radiographs is from two to three minues for the hand; thicker parts of the body, the elbow or arm, require from ten to fifteen minutes.

In the use of the Crookes' tube, one has to study the color of the rays that are produced inside the tube. When it has been working for some time, the cathode rays will be greenish-yellow, and these are best for observation with the fluoroscope, but when the rays are of an apple-green color, they give the best photographic The development of a plate effect. made especially for this purpose should be continued from six to twenty minutes, because the film, being of double thickness, requires a longer time for the developer to penetrate. On developing such plates, rarely will any image be visible on the back even after ten minutes in the devel-Mr. Carbutt has placed two of them together, and the upper one yielded a fine negative and the lower had a mere ghost of an image. experimenting on the penetration of celluloid films, Mr. Carbutt has put eight films together and they have yielded six very good negatives, showing that glass is a greater preventive of the rays passing through. He has under way now experiments with an entirely different sort of soluble haloid, with the hope that a

silver haloid can be obtained which will be more sensitive to the X-rays.

Comparing the action of the rays on a plate to that of daylight through the lens, he found that the longer the plate is exposed to the rays, the more dense the result on the margin, which is just the reverse of what takes place with daylight; as, if an overexposure in the camera takes place, only a thin flat image results, and the exposure may be continued so that a reversal of the image is secured; but with the X-rays, the longer the exposure, the greater the density, the silver haloid being so acted on where the rays have had full action as to give a thicker, heavier deposit so opaque that light cannot pass through A radiograph of a rat was exposed fifteen minutes, yet the margin of the background is so dense that it remains white when the image is fully printed, and that without intensification of the negative.

### THE SERUM TREATMENT OF SYPHILIS AND CARCINOMA.

The Deutsche Medizinal-Zeitung for November 12th contains abstracts of two articles, one of which, by Prof. Tarnowsky, of St. Petersburg, deals with the serum treatment of syphilis alone. It appeared in the Archiv fur Dermatologie und Syphilis. Reflecting upon the absence of positive results from employing the normal serum of animals, that of animals inoculated with syphilitic products, or that of persons affected with constitutional syphilis, Tarnowsky thought it most rational to use serum obtained by a process as nearly as possible the same as the one employed in the preparation of antidiphtheritic serum, but the practical difficulty presented itself of finding an animal susceptible to syphilis. However, he thinks he has found such an animal in the foal. Although, on inoculation, the foal does not show any outward signs of

syphilis, changes extraordinarily like those due to that disease are found in different internal organs and in the blood-vessels and the lymphatic glands in the course of two or three months. Accordingly, he has endeavored to syphilize two foals with moist syphilitic papules by implanting them in incisions into the skin, by applying them to a blistered surface, and by injecting an emulsion of them subcutaneously.

After these inoculations had been many times repeated, blood was drawn from the animals and the serum was administered subcutaneously to six patients, usually in doses of from ten to twenty cubic centimetres. In five of the patients the disease was quite recent and had not been treated before; the remaining one had tertiary manifestations. The therapeutic result was nil, even after long persistence in the treatment; the cases followed their course precisely as if no treatment had been practised. Moreover, the injections seemed to have a detrimental effect. Three of the patients lost flesh, their general health grew worse, and they had transitory albuminuria. In four cases an itching ervthema appeared, with pains in the muscles and joints, also purpura in two instances. When large doses were used the temperature was decidedly raised.

The other article, by Dr. Ludwik Rekowski, appeared in the Gazeta lekarska. It relates to the serum treatment of both syphilis and carcinoma. This author conceived the ingenious idea of subjecting the serumyielding animal to a course of injections of antisyphilitic or anticarcinomatous drugs, as the case might be -mercury salicylate to generate an antisyphilitic serum and arsenite to render the serum effective against cancer. In the antisyphilitic serum thus produced traces of mercury could be detected by means of chemical tests. It was injected into patients with tertiary syphilis in doses of ten cubic centimetres every third day,

and the results are represented as astonishing; as soon as after the third or fourth injection the gummatous lesions began to disappear and soon vanished completely.

Traces of arsenic were found in the anticarcinomatous serum. It was used on two patients with cancer of the face, ten cubic centimetres being injected subcutaneously twice a week for six weeks, and at the end of that time the author was satisfied that the patients' general condition had improved notably. What the ultimate results were is not stated. On the whole, it can hardly be said that these two communications are very encouraging; they both show, however, that no stone is to be left unturned to perfect the serum treatment of disease and to extend the field of its application.—N. Y. Medical Journal.

### CHANGES IN THE CORD IN PERNICIOUS ANÆMIA.

The Lancet for September 19th. has the following extract from a paper on the above subject by Dr. K. Petren, of Stockholm, in a recent issue of the Nordiskt Medicinskt Arkiv, from which it would appear that the cord changes are far from uniform in this diseased condition. Petren has examined the cords in nine cases of pernicious anæmia. two of these cases there was clinic evidence of cord affection. In four of the cases the vessels were found be affected with hvalin generation; in five were found scattered throughout the cord small hæmorrhages or patches of sclerosis which had been caused by hæmorrhages. In two cases in which no spinal symptoms were detected there was chronic degeneration of the posterior columns. In the first of the two cases with spinal symptoms, that of a woman aged thirty-six years, these consisted in impairment of

sensibility, ataxy and paresis of all extremities, especially the lower, loss of knee-jerks and incontinence of urine. Throughout the cord, except in the sacral region, there was degeneration of the posterior columns extending as high up as the medulla. In the cervical and upper part of the dorsal cord there was complete degeneration of Goll's columns; in Burdach's columns there were patches of sclerosis more or less confluent, while in the lumbar region the whole posterior columns were similarly degenerated. The second case was that of a man forty-two years of age, who had been troubled with weakness in the legs three years before. Under treatment this passed off. But two years later the weakness came on again and increased so that the patient was unable to walk, and before death there was evidence of pernicious anæmia and of severe spastic paraplegia in the legs. After death there was found marked degeneration of the posterior columns of the cord. most marked in the upper part and gradually lessening toward the lower end of the cord. The lymph spaces round the vessels also were swollen and filled with granular bodies and According to Petren there are usually in the cord in the case of pernicious anæmia small hæmorrhages which may lead to some sclerosis without clinic manifestations. The vessels also not uncommonly have thickened walls. In many cases, however, of pernicious anæmia there is a true spinal cord affection which is not to be regarded as merely coincident. From the anatomic view no doubt differences are found in the affection of the spinal cord in different cases, but these differences are to be explained by the manner in which the process develops in different cases. Petren is of the opinion that those cases, as regards the affection of the spinal cord, make up a special group, and that probably a toxic process underlies the affection of the spinal cord as well as of the blood.

### THE PHYSICIAN OF THE NEAR FUTURE.

Unwilling to combine in any manner with his fellow-workers for his own protection, giving the best of his early energy to work in institutions which take the very bread from his mouth by treating and caring for those who are not poor, his work competed with on every hand by an ever increasing host of special fads and frauds, what will be the doctor's source of income in the near future unless a change is worked?

A crusade, organized to reclaim the holy shrines in Palestine, incidentally booms the sale of Jerusalem drops and other remedies supposed to originate with the Franciscan friars. The Kneipp curists do not walk long in dewy grass before the discovery is made that Kneipp remedies for all known ills should be placed on sale in every city of the world.

Park commissioners are asked to extend the courtesies of the grass to the early morning sockless perambulator with the sole object of advertising the Kneipp company's wares.

Faith, hope and charity healers, mind, brain and thought curers, hypnotic, hydropathic, magnetic, electric, eclectic, spiritualistic, human and divine workers of miraculous cures increase and flourish. The reputable physician walks to his dispensary class and treats many who should be going to his own or to his brother's office, and will to-morrow run off to "a divine healer" and leave a bank bill on his table in return for the benefit they hope will come from the laying on of hands. There are many things the self-respecting physician cannot fight against, but how some men can put up with the indignities placed upon them by hospital authorities and continue to respect themselves is more than we can explain. -Medical Record.

#### DIABETES MELLITUS.

Dr. R. C. M. Page, in New York Polyclinic, says, in summarizing an able article on this subject: "The diagnosis of the disease depends on the finding of sugar in the urine. Polyuria is not present in every case. The rising at night to urinate should always excite suspicion, even if there be no polyuria, as it may result from irritation of the genito-urinary tract. Itching about the vulva in women. especially at the menopause, should always lead to a careful examination of the urine. In the same way balanitis and swelling of the prepuce in men is often due to irritation produced by sugar in the urine. Double sciatica, pains in the calves of the legs, and cramps, with disturbance of vision and muscular weakness, should always excite suspicion.

The prognosis will depend greatly upon the age of the patient. Occurring in a patient under forty-five years old, it is almost sure to be inherited, and hence of the malignant type. Especially is this true in men from twenty to thirty-five. For such cases there is only one outlook, and that is death in about four years, on the average. Sometimes it is deferred longer, and sometimes it occurs within a few weeks. On the other hand, glycosuria among well-to-do elderly people, or women at the menopause, is not only highly amenable to treatment, but many such cases are permanently cured. occurrence of sugar in the urine, even in slight quantity, must always, however, be regarded as a serious matter. Neglected glycosuria soon becomes malignant diabetes. It is easy, therefore, to see that early recognition of the existence of the disease is an important factor in the prognosis. occurrence of tubular nephritis, or phthisis, severely complicates the disease, and the appearance of carbuncle, as Brunton truly says, is of evil omen. It is a good sign if the patient perspires freely and is inclined to be corpulent, rather than thin with a harsh, dry skin. The outlook is bad if under strict anti-diabetic diet the amount of sugar in the urine is not markedly diminished, and the symptoms in general are not ameliorated.

The treatment may be divided into (1) hygienic, including climate, diet, and exercise; and (2) medicinal, which is chiefly symptomatic.

First, then, regarding the hygiene of diabetic patients. They should be sent to a warm, dry climate, just as in the case of phthisis. Cough, which is often troublesome, and lung complications, so liable to occur, are treated more successfully and guarded against more effectually in such a climate. Moreover, the patient can better take out-of-door exercise, which is the first importance, owing to the muscular debility. The skin can be better made to act vicariously for the sorely tried kidneys. This should be encouraged by daily baths; for keeping the skin in good condition not only aids the kidneys, but lessens the liability to the occurrence of furuncles and carbuncles. The exercise should be varied and moderate -never going to the point of exhausting the patient. Massage is of the first importance. The bowels should be regular and constipation avoided. It is in this way that the Carlsbad water acts so beneficially in diabetic patients—it stimulates the hepatic function and relieves or obviates constipation. The alkalinity of the water also tends to lessen irritation and inflammation of delicate mucous membranes, notably in the kidneys and lungs.

The diet is of the utmost importance. Various lists have been printed by authors; but that of Seegen, first published in 1861, and still used as a guide at Carlsbad, is about as good as any. It is as follows:

#### I. ALLOWED.

(a) Dishes-Meats of every kind, beef, veal, mutton, game, fowl, brain,

pancreas, calves' feet, calves' head (sour), smoked meat, tongue, ham, sausage, tripe, kidneys, all fish, oysters, clams, snails, caviar, sardines, anchovies, crabs, lobsters, calves' feet jelly, butter, cheese, fat, bacon, eggs in any form.

Soups—Bouillon, beef-tea, egg-soup, turtle and mock-turtle soup.

Vegetables—All green vegetables, e.g., spinach, lettuce, endives, cabbage, sauerkraut, asparagus stalks, cress, artichoke, radishes, string beans, mushrooms, nuts, almonds.

In moderate quantity—cauliflower, asparagus tops, strawberries, currants,

sour apples, American compot.

(b) Liquids—water, soda-water, simple acidulous water (gieshubler, apollinaris) tea, coffee, (without sugar or milk), Bordeaux wines, light Austrian, Hungarian and Moselle wines.

In moderate quantity — cream, brandy, whiskey, rum, lemonade and milk of almonds (not sweetened), Pilsner bitter beer.

#### II. FORBIDDEN.

(a) Dishes—liver, flour of any kind, (bread, rolls, zwieback, in small quantity, according to the physician's instructions), sugar, molasses, honey, potatoes, rice, sago, hominy, beans, beets, peas, tomatoes, carrots, celery, parsnips, chestnuts, and all sweet fruits, whether unce ked or as compot.

(b) Liquids—mice, champagne, beer, cider, sweet-but wines liqueurs, fruit essences, ice events cocoa,

chocolate.

There appears to be good reason why liver should not be used. It is true that it may contain a little sugar, but how much liver would it take, when cooked, to make any appreciable amount of sugar? One author goes so far as to say that oysters may be eaten if their livers be cut out, yet he allows chocolate to be drunk? Tomatoes and onions may be allowed, and cucumbers are certainly not objectionable. Sacharin may be used instead of sugar if tea and coffee must be sweetened, and instead of

ordinary wheaten bread, the Watertown or other diabetic flour may be used. They all, however, contain more or less starch. Li bad cases aleurinate (vegetable albumin) may be used. It contains an infinitesimal amount of starch and resembles bread. Regarding vegetables in general, it may be said that all green vegetables growing above ground may be used, while all roots and the like that grow under ground are to be avoided on account of the starch or sugar they contain.

As carbohydrates are forbidden, the hydrocarbons may be used instead; hence fats, oils and butter are

indicated.

In all cases, however, the tolerance of any given patient for carbohydrates is to be ascertained. about two months of strict antidiabetic diet, sugar will have entirely disappeared from the urine or been reduced to a minimum. We now begin cautiously to feed the patient on starchy food, gradually increasing until we find the urine voided about two hours after the principal meal (the bladder should be emptied just before such a meal) shows a slight increase of sugar. If there be no increase we allow daily three or four ounces of ordinary wheat flour, or its equivalent, alternating, perhaps, with the special diabetic food. In this way the patient will eat the greatest amount of carbohydrates without increaring the amount of sugar. This point is insisted on since not only will the general condition be improved by a moderate amount of carbohydrates, but it becomes necessary for sustaining life. So far as thirst is concerned, the patient should be allowed to drink freely of pure water. It not only does no harm, but it does great good by diluting the glucose in the blood and tissues. It is, therefore, unnecessary and cruel to deprive diabetics of pure water. Alcohol in moderate quantities does no harm. A little claret and water with meals helps to strengthen the

patient and promotes digestion, but great care should be taken to avoid champagne, liqueurs, sweet, wines and cider, and such like.

We now come to medicines. drug that has most control over diabetes is opium in some form. Carlsbad codeine is largely used, but it is expensive and I believe morphine is as good. Lawson Tait, Saunby, and others, recommend the watery extract of opium. It is truly a great boon to diabetics, for it promotes sleep and prevents rising in the night to urinate. It allavs neuralgic pains which sometimes are excruciating, and in some way not known it does actually lessen the amount of urine excreted in many cases. Further than opium no medicine is worth talking about.

What about alkaline mineral waters? Willis, about 1676, first introduced the use of these waters in diabetes under the supposition that they increased the combustion of sugar in the blood by setting the oxygen free. It is needless to say that this theory has been exploded. The only beneficent ... tion they have is counteracting the irritant action of the glucose, stimulating the hepatic function, and preventing constipation as already stated. For these reasons the Carlsbad waters stand at the head and front of all mineral waters in the treatment of diabetes.

Should diabetic coma be threatened, as evidenced by the premonitory symptoms already described and the presence of diacetic acid in the urine, no time must be lost, but a brisk purgative is to be given. matter how regular the bowels have appeared to be, one is astonished at the amount of fæcal matter brought away by croton oil, for instance. Diaphoresis may also be tried, but generally the coma comes on so rapidly that the brisk purge is our chief reliance. Should this not succeed in climinating the poison, the patien: usually dies.

Complications are to be treated as

they arise. In all cases the patient should forever avoid imprudence in diet and exercise, and especially mental worry, as otherwise the glycosuria will appear or rapidly increase and then it has all to be gone over again.

In conclusion we observe (1) That there is no specific remedy, including mineral waters, for the treatment of diabetes mellitus, but that opium or some of its preparations, notably codeine, can be used to great advantage. (2) That the skin is to be kept in good order by the moderate use of baths and proper clothing. That moderate exercise is to be insisted on to prevent atrophy of the muscles and to promote digestion. (4) A generous allowance of pure water with the addition of such moderate stimulation as the physician (5) The diet may deem proper. should be strictly anti-diabetic with just so much starchy food as the patient will be found to tolerate in any given case, by experiment, the average being about an ounce and a half of American wheat flour or its equivalent in the twenty-four hours.

### VACCINE VIRUS IN LIQUID FORM.

Formerly the vaccine virus employed by the health department of New York was the serum which issued from the base of a vaccine pock, dried on quills or ivory points. determine the most valuable part of a vaccine vesicle, the following experiment was made: A typical vesicle was chosen, and the crust, the underlying pulp and base, and the serum exuding after the former were removed, were collected separately. Each was mixed with glycerine in the proportion of sixty per cent. vaccine matter and forty per cent. glycerine, then thoroughly comminuted in a mortar, and the products were used in the multiple vaccination

of children. The pulp showed by far the best, the crust the next, and the serum the poorest results, as determined by the percentage of successful vaccinations. Other similar experiments confirmed these results, and it was concluded that the largest proportion of the active virus is contained in the pulp. Therefore the virus now issued is in the form of a glycerinated vaccine pulp, Before using the virus derived from an animal, first, the animal from which it was obtained is sent to autopsy and the organs are examined for any evidences of disease; second, two samples of the virus are given, one to the bacteriologist and the other to the medical tester of virus, and no virus is issued unless the reports of the pathologist, bacteriologist and clinical tester are all satisfactory. The clinical test consists in the inoculation of the virus after scarification in three places on each of five children who have never been previously vaccin-There is thus a case test of five and an insertion test of fifteen The results from the new method with this rigid system of tests are shown in the records of the last three months. Since July 1st, 1896, there have been vaccinated in the routine way thirty calves from which virus has been collected and tested as above described. All this virus gave one hundred per cent. case and one hundred per cent. insertion success at the original test, and the same percentages of success at the last re-test made about October 1st, 1896. There can therefore be no doubt that the durability of the virus is assured for at least three months from the date of collection. In all the primary vaccinations made during September and October by the department vaccinators in which the results are known, more than seven hundred in number, there was not a single failure. The virus is a syrupy, opaque, brown emulsion of uniform consistency. It is put up in capillary tubes containing each enough for a single

vaccination, and in vials of two sizes, one containing one-fifth of a cubic centimetre for ten vaccinations, and the other containing one cubic centimetre for fifty vaccinations. In using the new virus the skin is scarified in the usual way, and a drop of the liquid virus (discharged from a capillary tube by blowing out the contents with a rubber tube furnished for the purpose) is then thoroughly rubbed into the scarified area with a slip of wood, which accompanies each tube. The new virus, like the other products of the health department laboratories, is furnished free to all public institutions in the city on application. is also supplied to physicians at a moderate price.

### RHUS TOXICODENDRON IN MUSCULAR RHEUMATISM.

Dr. A. L. Benedict, of Buffalo, says in American Therapist, after discussing etiology and pathology of this complaint: From its chronicity, morphine and similar narcotics are contra-indicated, the coal tar sedatives are also liable to affect the heart unfavorably, or, if not distinctly contra-indicated, they are nevertheless apt to lose their efficacy after a few External repetitions. applications are objectionable on account of the trouble and the odor which most of them have. In some instances, patients actually complain that even liniments containing belladonna and chloroform increase the pain. Hot applications are good, if used by patients who can keep indoors for a time, but they rather predispose to fresh colds and exacerbations of the myalgia, if used by persons compelled to go into the open air en cold days immediately after the application. When we recall that the persons most liable to myalgia are the very ones thus limited as to leisure and opportunities to avoid exposure, the contra-indication

becomes a practical one. In all these cases, the writer has for some time been in the habit of prescribing fluid extract of rhus toxico lendron, in cubic centimetre doses, three times dany, either diluted with water or with syrup of sarsaparilla, or in some such combination as the following:

Ŗ.	Potassii bromidi	5
	Ext. rhois toxicodendri fl	20
	Syr. sars. co	50
•	Aquamad	100
S.	Teaspoonful (5 c.c.) P.C.	

My experience has been that rhus toxicodendron is an excellent medicine both for relieving and eradicating this troublesome ailment, though it is not a panacea. I have had no instances of poisoning from the therapeutic use of the fluid extract, though I have heard from a patient who was quite seriously affected with the typical dermatitis, resulting from the external use of a liquid preparation of the plant, prescribed by a homeopath.

### TREATMENT OF RETAINED MENSES.

If the average student were asked the proper treatment for retention of the menses, he would probably answer that the fluid should be aspirated with every precaution through an orifice made ad hoc through the hymen or the structures representing the same. This answer is correct i respect of cases of hematocolpus, properly so-called, viz., cases in which the retention is due to imperforate hymen or to atresia of the vagina low down, but it is very inadequate in the not uncommon instances of complete absence of a vagina, either from congenital deficiency or as the result of acquired In this case the atresia high up. uterus itself is necessarily distended, and there is a real danger of the dilatation extending to and involving the Fallopian tubes, constituting hematosalpinx. Several important facts call for consideration in this class of cases

In the first place, access to the os uteri has to be obtained through a passage artificially dissected out between the bladder in front and the rectum behind. Now this passage. when destitute of a mucous lining, is practically impossible to maintain patent, and reaccumulation of the fluid, with recurrence of the symptoms, sooner or later follows. In the second place, the treatment of cases of hematometra associated with hematosalpinx is somewhat dangerous. owing to the risk of regurgitation of the fluid contained in the dilated tubes, or of their rupture. In view of these two conditions, it has been urged that the proper treatment is really to perform abdominal section, in order to remove the uterine appendages with the object of determining cessation of menstruation. Obviously, no such grave intervention would be justified except in the presence of a formal diagnosis of hematometra, plus total absence of the vagina. When the defect is congenital it not infrequently happens that the uterus and ovaries share in the arrest of development, in which case 10 treatment may be called for. Gynæcologists may consider themselves dispensed from the obligation of setting to work to create a vagina simply because the patient does not happen to be provided therewith, for unless by ingenious plastic devices a mucous lining can be secured their labor will be in vain, the aperture invariably undergoing gradual closure owing to progressive cicatricial contraction. Such cases are not always easy to diagnose, and when diagnosed they often present considerable difficulties in the way of successful treat-Fortunately, they are tolerment. ably rare, though most gynæcological surgeons of much experience have met with a certain number-Medical Press and Circular.

#### BICYCLE "CAVEATS."

There is an evil in the prevalent bicycle craze, which we have not seen mentioned, but is suggested by the observation that in certain cases the power of walking has been seriously impaired. The muscles specially exercised in supporting the weight of the body in walking, are neglected, relatively, by those who put great tours of duty on the other leg muscles in propelling the bicycle. Neglected muscles become weakened and atrophied. Hence, some of those who have substituted extensive bicycleriding far natural locomotion, are beginning to find that they cannot walk a mile without undue fatigue; and others will probably find it so in Whatever benefit may be derived from devotion to any one mode of exercise, will surely be paid for at the expense of other interests of the system, and will thus impair the balance that is necessary for full health and prolonged life.

With respect to the female sex, especially in childhood and youth, there is another danger in the bicycle —the same as in the riding astride of a horse, only aggravated—which is of so delicate a nature that one hesitates to allude to it, although some of our medical contemporaries have very plainly and emphatically denounced it. It certainly behooves the family physician to consider it seriously, and to put parents of daughters on the alert against the unavoidable attrition of organs unnecessary to name, from which the most lamentable physical and moral consequences are liable to There seems to be no possibility of adapting a bicycle saddle to avert the objectionable contact. inexperienced simplicity which will treat this warning with contempt is one of the most enviable of negative endowments personally; but professionally, it would be a deficiency both disqualifying and inconceivable.— The Sanitary Era.

Contra-indications of Sali-CYLIC TREATMENT IN ACUTE RHEU-MATISM.—Jaccoud (Sem. Med.) holds that the beneficial action of salicylate of soda in acute rheumatism is confined to the joint affection, and has no effect on the visceral complications. He never prescribes it where there is endocarditis; in pulmonary complications it increases the dyspnœa, promotes the appearance of albuminuria, and when there is headache, delirium, or other cerebral phenomena, might entail the patient's death. In the more common form of rheumatism in which the visceral complications are of moderate intensity and do not show till the second week, it is not unusual to mect with a sort of alteration in the severity of the arthritis and the cardiac or pleuro-pneumonic affection. Salicylate of soda, he believes, in relieving one aggravates the other, and to a proportionate extent. He quotes statistics of Donald Hood, S. Coupland, G. Smith and Bodt, to show that visceral complications are more common in cases treated by salicylates of soda than in others, and concludes it ought never to be given when such complications exist.

PERITONITIS IN TYPHOID FEVER. -Dieulafoy (Sem. Med.) discusses the varieties of peritonitis in typhoid fever in relation to operative interference. Peritonitis due to perforation usually supervenes at the period of stasis or during recurrence of typhoid fever, and any part of the intestine involved in the typhoid process may be its seat. It is met with in mild as well as in severe cases, and the diagnosis would be a matter of great difficulty but for a constant and often solitary sign, namely, sudden fall of temperature. In three cases of intestinal perforation the temperature fell below 35° C. It would be a mistake to suppose that all such falls in temperature indicate perforation. In many cases the defervescence is as

sudden as in pneumonia, or, again, such falls follow copious hæmorrhages. In the latter case, however, the temperature rises again rapidly, while in perforation it remains low or rises very gradually. Perforation peritonitis lasts from three days to a week, during which time deceptive remissions may occur. The end is almost invariably fatal. In rare cases protective adhesions form, and recovery ensues. In the peritonitis due to the propagation of the infectious process through the ulcerated but not perforated intestine there is a lesion of the vermiform appendix, which may ulcerate and be perforated at the level of its abundant lymphoid The symptoms are the same as those of other typhoid perforations. "Paratyphoid peritonitis" is due to the remnant of a typhoid lesion of the appendix, and is characterized by a rise of temperature. Surgical treatment of this condition should be the same as in ordinary appendicitis. The problem of when to operate in a perforative peritonitis is a much more serious one, owing to the difficulty of determining that perforation has taken place, the necessity of speedy and opportune intervention, and the fact that there may be several coincident perforations. Operation, however, holds out some hope of success, and in spite of the ulceration suture may bring about healing.pritish Medical Journal.

DIABETES AND CIRRHOSIS OF THE LIVER.—Pusinelli (Berl. klin. Woch.) records the case of a man, aged 48, who in 1887 had a slight attack of jaundice, and in the following year 1½ to 2 per cent. of sugar was present in the urine. The sugar subsequently disappeared, but was present again after 1892. In 1893 there was much ascites with ædema of the legs. Both the liver and spleen were enlarged. Ten litres of fluid were drawn off, and subsequently the tapping was twice repeated. The punc-

ture then remained open, and after its spontaneous closure there was no further accumulation of fluid. unevenness of the surface of the liver was ever made out. The amount of fluids taken by the mouth was at first greater than that eliminated; but eight weeks after the last tapping the order was reversed, and the ascites and cedema disappeared. patient improved so much that he was able to resume his business; the jaundice also disappeared, and the liver became less in size. Later albuminuria supervened, and now and then ædemå of the legs. The sugar disappeared from the urine while the ascites was present, coming back again as soon as the ascites was gone. This fact is difficult of explanation. As regards the treatment, perhaps the last tapping with a large trocar and the escape of fluid for several days afterwards m. , have been of importance, but this alone hardly accounted for the great improvement. Perhaps the large doses of cream of tartar taken produced this beneficial result. This remedy has been recommended by Sasaki in daily doses of 8 to 40 g.; if the patient's general condition is unsatisfactory, iron, quinine, etc., are given in addition. author discusses the relation of the liver affection to the diabetes. cirrhosis was certainly first in point of time, jaundice appearing a year before t. e glycosuria. As regards the form of the cirrhosis, syphilis, alcohol, and gall stones could with certainty be excluded. The course of the case differed in many respects both from Laennec's atrophic and Hanot's hypertrophic cirrhosis. haps it is a special form of cirrhosis associated with diabetes; the liver and spleen are enlarged, there is periodical jaundice and considerable ascites, the course is prolonged with a tendency to recover, and there are no gastiointestinal symptoms. author, among other conclusions, points out that attention should be given to the liver in diabetes and to

the presence of glycosuria in cirrhosis. After two years and a-half of fairly good health the patient died. There was an evenly distributed cirrhosis of the liver with some shrinking. The pancreas was atrophied to half its size. There were recent tubercles in the peritoneum and pleura. Under the microscope the cirrhosis was found to be of a mixed type, with hyperplasia of the minute bile ducts.

The Techniques of Intubation IN CHILDREN; SOME REMARKS ON THE TIME FOR OPERATION AND AFTER-TREATMENT.—Dr. Thomas J. Hillis, of New York County, read a a paper with this title before the New York State Medical Association. He recommended that the child should be prepared for intubation by wrapping it in strong muslin, the arms hanging by the sides and the forearms and hands crossed on the abdomen. This position, and the use of muslin instead of a blanket, secured to the operator more room for the necessary manipulations. Instead of keeping the tube and introducer vertical and in the median line during the whole process of intubation, as was usually done, space could be economized, and in some instances the operation facilitated, by tilting the introducer and tube during the first part of the introduction, so that the tube would lie transversely across the tongue. course, as soon as the tube touched the guiding finger, the instrument should be quickly restored to the vertical position in the median line of the body, and inserted into the larynx. Among the various methods that had been proposed for extraction of the tube there was one simple procedure which was applicable to infants under a year old, in whom the cartilaginous rings of the trachea were soft and yielding. This consisted in placing the infant on its back, with a small pillow under the neck, and the head thrown well back, and, by means of the thumb and fingers, "expressing" or forcing the tube upward and backward into the mouth, where it could be seized with the thumb and index finger of the disengaged hand. The speaker highly commended the ingenious contrivance for extraction which was invented by Mr. Dillon Brown. He said that no hard-andfast rule could be laid down as to the number of days the tube should be allowed to remain in the larynx, but it was always well to err on the side of leaving it in a little longer than was absolutely demanded. would be slight obstruction present for a short time after the removal of the tube; but if this was not very great, it need cause the physician no special uneasiness. It was well known that considerable difficulty was often experienced in feeding children while the tube was still in the larynx. The difficulty was commonly overcome by placing the child on the nurse's lap, on its back, with the head hanging down over the edge of the lap. Personally, he preferred to have the little one lie on the stomach, face down, as this gave greater command over the constrictors.—The New York Medical Journal.

THE SURGICAL TREATMENT OF TRAUMATIC JACKSONIAN EPILEPSY. —Braun (Centralbl. fur Chir.) at the recent meeting of German scientists and medical practitioners, reported a successful case of trephining for traumatic epilepsy, the patient having remained quite free from recurrence during a period of six years since the date of the operation. An analysis was given of twenty-two cases treated by removal of the motor centre from which the epileptic attacks in each instance had started. In fourteen of these cases the treatment had been completely successful, but in five patients only had the interval from the date of operation and the date of the last report exceeded one year. The author has come to the conclusion that, as in many cases of traumatic Jacksonian epilepsy, cure may be effected by removal of the injured portion of the skull or of degenerated and adherent meningeal structure, extirpation of the affected motor centre is not indicated until after failure of the former operation. case of traumatic epilepsy originating in a motor centre which is not in direct communication with the injury, should removal of diseased bone and cerebral membrane give no good result, it would be necessary, after having determined the affected centre by electrical stimulation, to resort to its extirpation.—British Medical Journal.

TREATMENT OF FLATULENCE.— Dr. Stephen McKenzie states that a certain amount of air is swallowed in the process of mastication and deglutition, but this has never produced any of the phenomena associated with flatulence. This condition is also attributed to fermentation occurring in the stomach, but he does not believe the gas of flatulence is the result of food fermentation, for fermentative processes are too slow for the rapid development of the flatulence observed in dyspepsia. William Roberts has shown that a certain amount of flatulence may occur in acid dyspensia through the action of an acid mucus upon the alkaline saliva swallowed with the food; but this is certainly a rare and minor cause in the production of gas. The regurgitation of carbonic-acid gas from the duodenum may sometimes occur and cause a flatulent distension of the stomach, but this is also a rare phenomenon and occurs only when the gastric juice is hyperacid. The writer, after discussing other theories, concludes that flatulent dyspepsia is due to a lack of gastric tonicity. In other words, the wall of the stomach being weak, flabby and lacking in tone, suddenly dilates, and a volume of gas which

was before somewhat compressed expands and fills out the enlarged viscus. The gas does not increase in quantity in the stomach, but only in volume. Associated with this gastric atony and perhaps dilatation, there is often a slight catarrhal condition of the stomach which lessens the power of normal gastric digestion and helps also to weaken the walls of the stomach. The most important thing in the treatment of flatulent dyspepsia is to use remedies which will increase the nervous vigor; hence tonics, and especially nerve tonics, are of the greatest importance. vomica and strychnine should be placed at the head of the list. there is gastritis associated with flatulent dyspepsia, with a coated tongue, the author gives bicarbonate of soda, strychnine and spirit of chloroform, dissolved in a bitter infusion of calumba or gentian, two ounces three times a day, between meals. If pain is associated with the flatulence, bismuth is added to the mixture, or a pill containing carbolic acid, valerianate of zinc and alum is given. The compound asafætida pill and the extract of belladonna are sometimes useful. In cases in which pain is located lower in the bowels, Indian hemp in doses of one-third of a grain often answers better than any other remedy. For the violent spasmodic attacks which these sufferers often have, associated with distension of the stomach and intestines, a mixture is given composed of equal parts of spirit of cajuput, aromatic spirit of ammonia and spirit of chloroform; a teaspoonful in a wineglassful of water every half or quarter of an hour. The writer does not believe in the use of charcoal in flatulence, nor does he place great stress on the value of bismuth. The purpose of his paper is, he says, to urge the importance of tonics and antispasmodics as the rational and effective treatment of flatulence by improving the muscular tone of the stomach.—Practitioner.

ANASTHESIA.-In an COCAINE address commemorating the introduction of ether, delivered by Dr. Roswell Park at the University of Buffalo, the following tribute was made to the discoverer of cocaine, which is worthy of reproduction: "I will spend no further time upon the subject, save to do justice to modern anæsthesia by a very different method and by means of a very different drug, which is to-day in so common use that we almost forget to mention the man to whom we owe it. I allude to cocaine and its discoverer, Koller. Cocaine is now such a universally recognized local anæsthetic that there is the best of reason for referring to it here—the more so because it affords another opportunity to do honor to a discoverer, who has rendered a most important service to not only our profession, but to the world in general. The principal active constituent of coca leaves was discovered about 1860 by Niemann, and called by him cocaine. It is an alkaloid which combines with various acids in the formation of salts. It has the quality of benumbing raw and mucous surfaces, for which purpose it was applied first in 1862 by Schroff, and in 1868 by Moreno. 1880 Van Aurap hinted that this property might some day be utilized. Karl Koller logically concluded from what was known about it that this anæsthetic property could be taken advantage of for work about the eye, and made a serious of experiments upon the lower animals, by which he established its efficiency and made a brilliant discovery. He reported his experiments to the congress of German oculists at Heidelberg, in 1884. News of this was transmitted with great rapidity, and within a few weeks the substance was used all over the world. Its use spread rapidly to other branches of surgery, and cocaine local anasthesia became quickly an acomplished fact. More time was required to point out its disagreeable possibilities, its toxic properties, and the like; but it now has an ass red and

most important place among anæsthetic agents, and has been of the greatest use to probably ten per cent. of the civilized world. To Koller is entirely due the credit of establishing its remarkable properties. patented his discovery he would have been vastly richer in pocket, though poorer in fame, than at present. He is now established in New York, where he enjoys a modest competency, but is by no means in receipt of the income which is properly his due from the world at large. To a man who has been the means of relieving so much pain as Karl Koller, no amount of pecuniary return is too great."

CONTRIBUTION TO THE PHYSI-OLOGY AND THERAPEUTICS OF THE KIDNEYS.—Several explanations have been offered for the fact that the xanthin series, caffein (trimethylxanthin), theobromin (dimethylxanthin) and monomethylxanthin, produce diuretic effects on some animals and not on others. It has been ascribed to the composition of the blood, to the diet, etc., but an. extensive series of experiments by Corin, described in the Annales are la-Soc. Mé 1. Chir. de Liége, for September, with a review of the subject in all its phases, demonstrates that the: diuretic effect of caffein on the rabbit and its absence in the dog, is the result of a vagus tonus possessed by the dog and absent in the rabbit. Hence to place the two animals on a level in this respect, it is necessary to render the vagus inactive in the dog by sectioning it or paralyzing it with atropin. When this is done the caffein produces exactly the same decided diuretic effect on both ani-Corin has established the fact mals. that excitation of the vagus itself, excluding the ramifications that extend to the heart, directly diminishes the urinary secretion. This excitation is without results if the animal has previously been intoxicated with atropin, which demonstrates that atropin paralyzes the vascular or

other terminals of the pneumogastric in the kidneys, just as it paralyzes its terminals in the heart. It is therefore to be assumed that the rabbit is without this vagus tonus for the kidneys, as we know it is without it for the He closes with the remark that if there is a renal vagus tonus in man, as there is in dogs, which everything tends to establish, then chloral is not to be considered the best adjuvant for caffein, but atropin or the belladonna preparations are indicated. He is now experimenting on man, to confirm this assertion.—Jour. Amer. Med. Assoc.

DANGERS OF "SCORCHING."—A patient whose case illustrates the subjective dangers of "scorching" was recently under the treatment of Dr. Hansell in the hospital. A young man, who had imperfectly convalesced from a severe attack of typhoid fever, exercised violently on his bicycle for two or three successive days in direct opposition to the advice of his phy-After his last run, he noticed a defect in his visual field. found that he had sustained a circumscribed local detachment of the retina from hæmorrhage into the choroid. A somewhat similar case was recently reported by an English ophthalmic surgeon. In this patient the hæmorrhage was due to the rupture of a retinal vessel. Another accident, occurring in the person of the writer, is thus far unique in the literature of After a hard and hilly bicycling. ride over stones and ruts the contents of the bladder were found to be, in large measure, blood. In the next micturition but little difference was noted and in twelve hours the urine had regained its normal color. Exof urine subsequently amination passed showed the presence of large numbers of blood cells and some bladder epithelium. The hæmorrhage was therefore probably from a small vein in the bladder wall. Accidents of this and like nature should be widely reported, in order that bicyclers, who constitute so large a proportion of the young and middle-aged, may regulate their exercise according to their physical powers and endurance, and they should accept these instances of threatened blindness as warnings against immoderation.—

Philadelphia Polyclinic.

OPERATION FOR ATRESIA VAG-IN Æ --- Mackenrodt (Centralbl. f. Gyn.) points out that attempts to keep the artificial vagina open by tampons after operations for this condition are seldom permanently, if even temporarily, successful, and states that he has recently in two cases successfully substituted a vaginal wall by transplantation of flaps obtained in operafor prolapse on otherwise tions healthy women. The new canal is prepared and plugged with iodoform gauze till its inner surface is covered with healthy granulations, and is then lined either by several single flaps, which are kept in position by a tampon, or a lining is formed by sewing a number of flaps together around a Cusco speculum and introduced with its wounded surface external into the granulating canal, and fixed by a tampon, which in either case is not removed for eight or ten days.—St. Louis Medical Journal.

Vinegar as an Antidote to CARFOLIC ACID.—Applied to the skin or mucous membrane burnt by carbolic acid, vinegar causes a rapid disappearance of the characteristic whiteness as well as the numbness produced by the acid; it also prevents the formation of a slough. Vinegar also neutralizes carbolic acid introduced into the stomach. In cases where carbolic acid has been swallowed, therefore, Professor Carleton suggests, the patient should be made to drink vinegar diluted with an equal quantity of water, and the stomach should then be washed out.—Practitioner.

### EDITOR: BEATTIE NESBITT, B.A., M.D., F.C.S. (LOND.)

#### TERRITORIAL EDITORS:

No. 7.—Dr. J. Duncan, Chatham.

10. 2.—Dr. M. F. Lucas, Ingersoll.

11. 3.—Dr. W. J. Weekes, London.

12. 4.—Dr. J. S. Sprague, Stirling.

13. 14.—Dr. J. S. Sprague, Stirling.

14. 2.—Dr. M. F. Lucas, Ingersoll.

15. 2.—Dr. M. F. Lucas, Ingersoll.

16. 4.—Dr. Gillies, Teeswater.

17. 4.—Dr. H. J. Hamilton, Toronto.

18. 4.—Dr. H. R. Frank, Brantford.

19. 10.—Dr. J. A. Creasor, Toronto.

19. 10.—Dr. J. A. Creasor, Toronto.

19. 10.—Dr. C. J. Chipman, Ottawa.

Address all communications to the Publishers THE NESBITT PUBLISHING Co., LIMITED, Rooms 97, 98, 99, Confederation Life Building, Toronto, Canada.

Vol. VIII.

TORONTO, JANUARY, 1897.

No. 1.

### USE OF THE STOMACH AND RECTAL TUBE IN CHILDREN.

Dr. W. Jay Bell read a paper on this subject before the pediatric section of the American Medical Association, which is reported in the Journal of November 7th. He impresses upon the profession the great value of this method in those cases of gastro-enteritis and ileo-colitis so often fatal and of such frequent occurrence. In the first of these, a child which has been progressing favorably in every way is suddenly attacked with vomiting. The child takes food greedily, but each time quickly vomits what has been taken. The vomicæ are sour and give every evidence of fermentation. The rational treatment is to completely wash out the stomach and thus remove the cause. washing, resort may be had to gavage for nourishing the system. After the food has been administered, care must be exercised in withdrawing the tube and the mouth held open for a

moment or two until the irritation of the fauces has disappeared.

In ileo-colitis, he lays particular stress on the necessity of introducing the tube as high as possible. By remembering the direction of the rectum through the curve of the sacrum onward over promontory to the left, the tube can be introduced by slight rotary motion up into the colon and as high as the transverse colon. The bowels are then thoroughly irrigated. In persistent dysentery he has often found good results follow the introduction of flax-seed water with a little tincture of opium after irrigation.

As regards the apparatus, he uses for lavage of the stomach a funnel with rubber tube connected by a short piece of glass tubing with a large, soft rubber catheter. We think for this purpose the modification suggested by Dr. Beattie Nesbitt, and reported with cases in the Archives of Pediatrics, has the merit of being both simple and convenient. This consists in replacing the glass tube by a Y shaped tube of glass. The catheter is attached to the

long limb of the Y, and to one of the other limbs the tube from the foun-The other limb has attached a piece of rubber tube, which empties into a basin or other receptacle. By holding the tubes, one from the fountain, the other to the basin, over the forefinger, it is possible to regulate the entrance and discharge of the fluid at will by pressure on either tube by the thumb. The tube passing down to the basin has also a greater siphonage action owing to its length. other point we drew attention to was the advisability of withdrawing the tube at the end of the operation while the stomach was full of water and causing vomiting. This expels large masses of curd which, often of a quite tough consistency, are entirely unaffected by the washing, and if allowed to remain serve as a nidus for fresh trouble.

#### RUSTY NAILS AND LOCK-JAW.

This is an age of great progress, and nowhere possibly is this more apparent than in our own domain of medicine. Yet when we consider, in the light of modern science, much of the empirical knowledge of the fathers of medicine, we cannot too highly praise the closeness of their observations and the logic of their deduc-One of the first of the bacilli to be studied in connection with the modern science of disease was the bacillus of tetanus, the principal work being done by Nicolaier, and the bacillus was named after him. bacillus is club-shaped, or, as expressed by Bonome, a fine bristle-shaped pin-headed bacillus. There was much difficulty at first in cultivating this bacillus, as has been the case with many other pathogenic forms, but Mr R. T. Hewlett, in London Lancet, described how this could be successfully and readily done. The bacillus of tetanus had always been noticed

associated with putrefactive bacteria. The reason for this appears from Mr. Hewlett's method. This bacillus is anærobic, but, as he points out, is readily cultivated in an atmosphere of hydrogen. With a better laboratory knowledge of every form comes a better knowledge of its life habits, and so of this one.

Prof. Welch, of Johns Hopkins, says that of all pathogenic bacteria which appear in the soil the most frequent are those of malignant ædema and tetanus. It is a fact well known that after certain battles the wounded were very liable to be afflicted with tatanus. This would be explained, as pointed out by J. Lewis Smith, by the presence of the bacilli in the soil of the battle field. also mentions cases occurring in hospital practice where patients coming to the surgical wards from certain districts developed tetanus. It seems to be now well settled that the tetanus bacillus thrives in the soil, and more especially in those soils where putrefaction is going on, as around houses where refuse matter is thrown. This brings us back to our first paragraph. We are all acquainted with the supposed popular connection between an injury to the foot by a rusty nail and lock-jaw. Here we have that extremity which is always nearest the ground injured by the most common object, for the purpose, likely to be in the putrefactive area of civilization. In other words, you have a most successful inoculation of the bacillus nicolaier.

#### MEDICAL EXPERTS.

We have, ever since the commencement of this publication, advocated that in the interests of science, justice and professional dignity, the present system of expert witnesses should be abolished; that it should be in the power of the judge to select three physicians of repute who should act upon the evidence presented to them, and upon examination made by themselves as an advisory board to the court. We do not need to go over the cases in this country (for they are legion) where a number of physicians for the prosecution swore directly contrary to a similar number for the defence, not to mention a recent disgraceful case in which there appeared the financial expert. We all know the extent to which jury manipulation has prevailed on the other side, and it would seem that when the legal talent from over the border appears here medical expert manipulation follows. In a recent case, de-October, 1896, before the Supreme Court of Illinois, the judge administered a proper rebuke to the medical experts. Here was a case of what might be called expert evidence gone mad. A woman had had a severe sprain of the ankle with rupture of some of the ligaments. She entered an action for damages, and the experts on one side swore that at a point six inches above the ankle the injured limb measured one-sixteenth of an inch more than the The other experts swore that it was the same size. The judge fittingly pointed out that some one was lying.

What disgraceful positions are these for professional men to place themselves in, or he associated with, when the whole thing can be avoided by the simple suggeston we have made

The remedy seemingly must come from the profession. Ontario contains, we believe, on the average the best trained and most advanced physicians in the world. Let the reform start here.

#### SALICYLATE OF METHYL.

An item has been going the rounds of the medical press to the effect that two French discoverers, Lannois and Ginossier, have recommended the local application of salicylate of

methyl in the treatment of subacute and chronic rheumatism, and state that during painful paroxysms it acts at times as well as when salicylates are given by the mouth. Such is the rage for anything French, German or Central African in therapeutics that we may well say, Can any good thing come out of America? To see an item like this travelling around at this late date with these gentlemen as originators and first users speaks poorly for the medical press; but when it is noted in the columns of our friend Little Thunder, then it has the Hall mark.

If th: New York Medical Record will turn to its own files, year 1882, page 505, it will there find a report of twelve cases of rheumatism having been treated by the local application of oleum gaultheria, with the following results: complete absence of pain in three days, duration of fever 3½ days, average stay in hospital 24⅓ days. Gottheil reports, same journal, 1883, page 256, four cases, and found it reduced local swelling and relieved the pain.

The use of oleum gaultheria as an application to the joints combined with olive oil, is further recommended in *British Medical Journal*, 1889, page 347; *Lancet*, vol. 2, 1890, page 444; *Therapeutic Gazette*, 1891, page 429; *Edinburgh Medical Journal*, 1891, page 268. So much for the Frenchmen's claim and the *Record's* information.

#### QUITE CORRECT.

The New York Medical Record says in its issue of December 5th that a "cycle saddle has been introduced in England which provides complete bifurcation with an adjustable interval to suit individual requirements, and takes all pressure from the perineum. A really good saddle is

greatly to be desired, and physicians will welcome one which obviates the danger of undue pressure." — [Italics are ours. D.M.M.]

#### EDITORIAL NOTES.

SPREAD OF THE PLAGUE IN INDIA.

—The bubonic plague is still spreading in Bombay, and is now attacking Europeans, two of whom have died.

A COLLECTION OF BRAINS.—Dr. Luys of the Salpetrière Hospital, Paris, has presented the Faculty of Medicine with his collection of 2,200 brains.

ANTITOXIN IN LOUISIANA.—The Louisiana State Board of Health has announced that it will supply antitoxin free of charge to poor diphtheritic patients.

HUCKLEBERRY WINE.--Wine made from huckleberries is now sold in large quantities in Austria and Germany. It is cheap, and Professor Pettenkofer, a hygienic authority, says it is much better than the average table-wine made of grapes.

TO LENGTHEN THE GERMAN CURRICULUM.—To stem the over-crowded condition of the profession in Germany, it is proposed to add a sixth year to the medical student's curriculum. This is to be spent in practice in hospitals or specially recognized clinics.

MR. TESLA ON THE X-RAY.—Regarding some sensational reports that have found their way into newspapers recently, in which it was stated that blind eyes were made to see through the mysterious agency of the Roentgen-ray, Mr. Tesla very properly considers them groundless. He further deplores the cruelty of raising vain hopes in the minds of the unfortunate.

BURNS CAUSED BY THE X-RAY.— A case is reported from Chicago in which the back of the patient was seriously burned in an endeavor to locate a bullet in his back by the X-ray. This is one of the many reported cases of burn produced in this way. Such wounds heal more slowly than ordinary burns. Nikola Tesla states that these effects are not due directly to the rays, or Roentgen streams, but to the ozone generated by the rays in contact with the skin. He recommends a coating of oil on the skin as a preventive measure.

A CRIME AGAINST HUMANITY. — Iudge Gordon, of Philadelphia, with the able assistance of Drs. Weir Mitchell, Morton, and Mills, is now conducting an investigation of the practice of unlawfully (?) detaining insane persons in the Eastern Penitentiary of Pennsylvania. already developed that there are quite a number of these unfortunate cases, and it is stated publicly by Judge Gordon that there is an element in the administration of this institution which tends to promote insanity among its inmates. He also believes that for certain reasons those in charge are indisposed to give these facts publicity or assist in the removal of these prisoners to more suitable environments. It is disgraceful negligence on the part of any State, especially one maintaining advanced ideas of statutory justice and philanthropy as does Pennsylvania, to be without separate provisions for the care of insane criminals.

#### The Doctor Himself.

The Publishers will be pleased to receive at any time, local or personal items from physicians which will prove of interest to the profession generally.

DR. W. L. COULTHARD, formerly of Avenue Road. Toronto, has commenced practice in Rossland, B.C.

DR. ERNEST HALL, of Victoria, who has contributed to our columns has also moved to the gold centre, as he directs the DOMINION MEDICAL MONTHLY to be sent to him at Rossland, B.C.

#### The Physician's Library.

Twentieth Century Practice. An international encyclopædia of modern medical science. By leading authorities of Europe and America. Edited by THOMAS L. STEDMAN, M.D., New York City. In twenty volumes. Volume VII. "Diseases of the Respiratory Organs and Blood, and Functional Sexual Disorders." New York: Wm. Wood

and Company. 1896. The publication of this volume makes the series of this great work complete up to Vol. VIII., which was issued before this. One needs to have done some publishing to fully appreciate the magnitude of the undertaking in getting out these volumes at such regular intervals in such complete form. The preceding volumes have been reviewed in these columns as they appeared, so that what we have said in a complimentary way in the past fully applies here. It is complained that systems of medicine such as this are apt to become somewhat behind the times in their first volumes ere the last are As far as this criticism may issued. apply, and it is the only serious one we have seen on such systems, it can scarcely apply to this as the whole of this immense work is to be issued in five years, and if the healing art has advanced at such a rate as to make the first volume of this work obsolete by the time the last is published, we do not think in the general rejoicing at such a consummation any one will regret the money spent. The volume before us contains the work in various sections of well known clinicians, and there is full evidence of painstaking eff rt on the part of each author to bring his work fully abreast of the times, and each has Diseases of the achieved success. pleura have been dealt with by Herbert Whitney, of Denver; asthma, by Franz Riegel, of Giessen; hayfever, by E. Fletcher Ingalls, of Chicago; diseases of the mediastinum, by S. Main, of Paris; a very complete and able section on diseases of the blood, by Alfred Stengel, of Philadelphia; rachitis, by Jules Cornby, Paris. The portion devoted to sexual disorders in the male is by Charles W. Allen, of New York; in the female by Charles Cumston and Ernest Cushing, of Boston. All those sections are replete with information brought up to date, and are just what they claim to be, a system of medicine.

Defermities: a Treatise on Orthopedic Surgery, intended for practitioners and advanced students. By A. H. Tubby, M.S. London, F.R.C.S. Eng. Illustrated with 15 plates and 202 figures, of which 200 are original, and by notes of 100 cases. Price 17s. London: Macmillan & Co., Ltd. Toronto: Copp, Clark Co.

The imprint of Macmillan & Co., that double M, is to a book what the Hall mark is to plate, a guarantee of excellence, and as we read the pages of this volume we find, as in Albutt's "System" and all their other books, that the author is a recognized authority and knows whereof he speaks. The large number of clinical cases illustrated with careful drawings and photo engravings are almost a hospital experience in themselves. There is nothing that is of so much value to the practitioner and student as carefully selected clinical cases, and when these are so fully helped out by the facilities of modern illustrating, we envy the students of to-day. other feature about a work such as this, with its wealth of clinical material, is, that it makes a volume of standard worth, as distinct from the many pot-boilers of to-day as day is from night.

The Physician's Perfect Call List and Record. By DOCTOR G. ARCHIE STOCKWELL, F.Z.S. Flexible morocco; long 16mo; pp. 200. Price, \$1.50. Detroit: George S. Davis.

The fact that this work has reached its eleventh edition, with a constantly increasing sale, is evidence of both its popularity and great usefulness among medical men. It is of size and shape that render it convenient for the pocket, and it will not break down at the top or corners, as most books of this kind are especially prone to do.

It is universal in application—that is, it is equally available for any year, or any week or month in the year. It is free from advertisements of all kinds, the insides of covers and colored fly-leaves being taken up with such information as the medical man is apt to desire to consult hurriedly-thus the Obstetric Table (in two colors), Key to Metric Prescription Writing, Differential Diagnosis of Eruptive Fevers, Emergencies, and Poisons and Antidotes, are available upon the instant.

The Posological Information, and Tables of Doses, are entirely new, having been rewritten and brought

up to October 1st, 1896.

As a whole, the work is the simplest, most complete, and most convenient ever issued, a marked improvement upon call lists generally, and the price (\$1.50) is so reasonable that no medical man can afford to be without so important an aid to the keeping of professional and other accounts and records.

A Vest-Pocket Medical Dictionary, embracing those terms and abbreviations which are commonly found in the medical literature of the day, but excluding the names of drugs and of many special anatomical terms. By Albert H. Buck, M.D. New York: Wm. Wood & Co. 1896.

There are certainly many occasions when a physician would find it most useful to be able to refer to a medical dictionary without resorting to a more cumbrous volume on his library Dr. Buck's Vest-Pocket Medical Dictionary certainly fills the bill.

Anomalies and Curiosities of Medicine, being an encyclopædic collection of rare and extraordinary

cases, and of the most striking instances of abhormality in all branches of medicine and surgery. derived from an exhaustive research of medical literature from its origin to the present day, abstracted, classified, annotated, and indexed. By George M. Gould. A.M., M.D., and WALTER L. PYLE, A.M., M.D. Forming one handsome imperial octavo volume of 968 pages, with 295 illustrations in the text, and twelve half-tone and colored plates. Prices, cloth, \$6.00 net; half morocco, \$7 00 net. Philadelphia: W. B. Saunders, 925 Walnut Street.

The advance sheets of this work are to hand, and if they are at all a guarantee of the work which we fully expect both from the names of the authors and the publisher, it will be one of the notable books of the decade. There are large numbers of curious cases scattered through medical literature, but they have never before We will give a been collected. review of this volume as soon as it appears.

Rantgen Rays and Phenomena of the Anode and Cathode, principles, applications and theories. By ED-WARD P. THOMPSON, M.E., with concluding chapter by Prof. Wm. A. Anthony. Sixty diagrams, fortyfive half-tones Price \$1.50. York: D. Van Nostrand Com-

pany.

There has been much interest aroused, not only in the scientific, but especially in the medical world, over this new discovery. Much matter has been published, but in scattered form in different publications. work fills an especial need in that it has brought together all the information and experiments which have been made to date. Any physician wishing to take up this branch can certainly not afford to be without this work, and to those who wish to be fully abreast of the most recent advances in medical science it is just as valuable.

# **Hlcohol**

is useful in its proper place. But why add a minute quantity of iodine, bromine, etc., to wine and call the mixture a

Wine of Cod-liver Oil

When

There is not a Drop of the Oil Present

# Scott's Emulsion

# "The Standard of the World"

is precisely what it claims to be: the best codliver oil, and the whole of it, with hypophosphites and glycerine. It remains permanently mixed, is not unpleasant to the taste, and can always be relied upon.

In Prescribing—Specify "Scott's" Emulsion, otherwise your patients may get some of the "Ready-made" emulsions which druggists purchase in bulk or have bottled for them.

Who Knows About These Emulsions?—How much oil do they contain? Is it the best oil? Are there any other ingredients? Is the emulsion permanent? Who is responsible?

For convenience in prescribing in unbroken packages we have 50c. and \$1.00 sizes.

SCOTT & BOWNE

Manufacturing Chemists, Belleville, Ont.

LARYNGEAL CONGESTION OF NASAL ORIGIN.—M. Joal writes that the above cases may depend upon the following etiological conditions: (1) More or less complete obstruction of the nose. (2) Propagation of vasomotor attacks beginning in the nose. (3) Reflex action consecutive to erection of the cavernous tissue. (4) Reduction of the respiratory capacity by nasal influence. (5) Functional incapacity of the nasal reasonator. Nasal stenosis acts especially in childhood in subjects who sleep with the mouth open, and gives rise to laryngitis stri-Congestions by extension manifest themselves in arthritic subjects, and are preceded by a nasal fluxion as in beginning coryza. Of patients having congestive attacks of the larynx the author cites five cases in which the nasal origin was established. The hoarseness, the cough and hyperamia of the larynx supervened some minutes after the nasal symptoms. In some cases he was

able to produce experimentally laryngeal fluxion by acting upon the terminations of the trigeminal and olfactory nerves. Finally, cocaine applied to the nose arrests the progress of the laryngeal symptoms. The nasal troubles may come either from direct irritation or an exterior and distant focus. Hypertrophic rhinitis favors the development of these reflex manifestations, but they may be occasioned by any gross alteration of the mucous membrane. Nasal obstructions diminish the respiratory capacity and obscure the vesicular murmur. Excessive muscular action is demanded, and the larynx is strained. Congestive attacks are produced, and these at length constitute a chronic catarrhal condition, with alteration of the voice and serious impairment of the singing voice. The second variety includes congestive attacks associated with an insufficiency of the nasal and nasopharyngeal cavities, considered as

A Vitalizing Tonic to the Reproductive System.

# SANMETTO

---FOR----

# GENITO-URINARY DISEASES.

A Scientific Blending of True Santal and Saw Palmetto in a Pleasant Aromatic Vehicle.

SPECIALLY VALUABLE IN

Prostatic Troubles of Old Men—Pre-Senility,
Difficult Micturition—Urethral Inflammation.
Ovarian Pains—Irritable Bladder.

# POSITIVE MERIT AS A REBUILDER.

DOSE:-One teaspoonful four times a day.

OD CHEM. CO., NEW YORK.

# THE TORONTO NURSING HOME

AND

#### COTTAGE HOSPITAL.

27 AND 29 MONTAGUE PLACE (fazing Homewood Avenue), TORONTO.

RECOGNIZING the demand which exists for some Institution, other than a public hospital, where the advantage of trained nursing can be obtained under the direction of the medical attendant of the patient, it has been decided to establish

#### THE TORONTO NURSING HOME AND COTTAGE HOSPITAL

under the following regulations:

Patients admitted to the "Home" may be attended by their own doctor, or by the Medical Superintendent of the Institution, as they may desire.

Where patients are treated by their own physician, his directions will be carried out by trained nurses, and the latter will be entirely responsible to the doctor in charge of the patient for the proper performance of his instructions.

Patients will be admitted for Surgical Operations, Confinements, Massage, Electrical Treatment, and all non-infectious diseases.

Massage, etc., may be obtained at the Home without residence if so wished.

Both male and female patients will be received.

The Institution will be made as comfortable and home-like as possible, and is pleasantly situated close to the Horticultural Gardens, and easily reached by the Carlton Street or Belt Line Cars.

Particulars can be obtained from Dr. Lowe, Medical Superintendent, or Miss Dover, Graduate of Toronto Training School, at the "Home."

Medical men and others interested are cordially invited to call and see the Institution.

The charges for Rooms, Nursing, and Medical Attendance, will be \$25.00 per week in advance.

For Rooms, Nursing, etc., without Medical Attendance, the charge will be \$6.00, \$10.00 and \$12.00 in advance.

For Massage, Electrical Treatment, etc., without residence, the fee will be \$1.00 per treatment.

References given when required.

TORONTO. September 4, 1893.

chambers to secure resonance and strength of tones. In this class, again, the larynx is forced to over-exertion in order to overcome this impedi-The author cites two cases in singers who had almost lost their voices. The removal of small vegetations will free the naso-pharynx and restore the voice. The same effect resection of a spur, the follows straightening of a septum, ablation of a mucous polyp and the treatment of a hypertrophic rhinitis or a dry rhino-pharyngitis. — Revue Internationale Rhinologie, etc.

ECTOPIC PREGNANCY OF OLD DATE—Fort (L'Abeille Med.) relates that a woman who ten years previously had thought herself pregnant, and had applied for the help of a midwife at her expected term, had latterly suffered a great deal from the troubles caused by a hard tumor which had existed ever since her sup-

posed pregnancy. His dagnosis was fibroma of the ovary, instead of which he found a fœtus. Denis (ibid., No. 25), in a laparotomy done on account of vesical and intestinal troubles, found a fœtus that had been twelve years in the abdominal cavity without showing signs of maceration or forming a lithopædion. The death of the fœtus had not caused any particular symptoms, not even labor pains.— British Medical Journal.

ADVANTAGE OF USING WARM SOLUTIONS OF COCAINE.—Costa has found that the local anæsthetic effect obtained with cocaine is more rapid, more intense, and more lasting, if the solution is warm. The dangers of intoxication are thus much diminished, as the quantity of cocaine can be very much reduced if it is warmed. A solution at 0.5 or 0.4 per cent. heated will produce a powerful effect. —Jour. Amer. Med. Association.

"HAPPY RELIEF".

# .. Abdominal · Supporter..

#### \_IT HAS NO EQUAL

IS PRONOUNCED BY ALL PHYSICIANS who have examined it, and patients who have used it to be the best and most perfect fitting supporter made. It is self-adjusting and attords instant relief.

Those who have tried the same report that they would not be without it for many times the cost.

To physicians or patients sending measurements, a perfect fit is guaranteed.

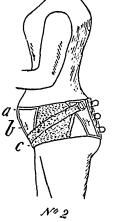
Measure directly around the body at points  $\Lambda$ , B and C, and always next to skin; also distance from C to navel, and from  $\Lambda$  to C, and from C to waist.




Prompt attention given to all orders. Liberal discount to Physicians and Druggists.
Price List and Circulars sent on application.

# MRS. F. L. PICKERING,

Brantford. • • Ontario





# WALTER'S SANITARIUM

Walter's Park, near Reading, Pa.

Offers exceptional advantages for the winter treatment of invalids, as well as for the comfortable able entertainment of the valetudinarian traveller. Its Southern Location; its dry, pure bracing Atmosphere, absolutely free at all seasons from malaria, mosquitoes and usually from dew; pure, soft spring Water from granite rock springs; its Climate said to be "the finest in the world"; its Scenery declared by travellers "equal to anything in Europe or America," all contribute to make this a great Sanitarium.

It is not less noteworthy as a Sanatorium where sick people may recover health. The building is of Granite Rock, five stories in height, 300 feet front, the product of Canadian genius and work. It is heated by steam and open grates, lighted by electricity, finished and furnished in excellent style. It has hydraulic elevator and extensive appliances for sanatory treatments.

BATHS, MASSAGE, SWEDISH MOVEMENTS (mechanical and manual), ELECTRICITY (Static, Galvanic, Faradaic).

Regularly educated physicians with 25 years' experience with sanatory methods.

We have U. S. money order post office (Walter's Park). Long distance Telephone ir connection with READING, PA., and all telegraph offices.

Our station is WERNERSVILLE, twenty minutes from the Sanitarium, and two hours from READING TERMINAL, PHILADELPHIA.

Terms exceptionally moderate for first-class accommodations.

ILLUSTRATED CATALOGUES FREE.

The value of anything is proved by its imitations. Be sure to address correctly.

ROBT. WALTER, M.D.

Walter's Park, Pa.

THE PULSE IN THE SMALLEST VESSELS.—Herz (Wiener Klinik) has investigated this subject by a new method which he terms "onycho-graphy." It consists of a delicatelypoised sphygmograph, preferably of Jaquet's pattern, the button of which is placed upon the finger-nail and kept there under regulated pressure. The limb being kept steady a curve is traced, which, according to the author, is liable to fewer sources of error than the ordinary sphygmogram. Like the sphygmogram the onychographic curve shows three principal sets of waves, the largest corresponding to the respirations, the intermediate to the heart beats, and the smallest to the secondary waves; but it has also two special varieties of large undulations, due respectively to changes in the width of the arterioles and in the rapidity of the blood flow. Differences in the condition of the pressure within the arteries and

capillaries are expressed by a want of correspondence between the sphygmograms and the onychograms. The onychogram rises during inspiration and falls in expiration, these variations being accentuated by dyspnæa and diminished by valvular disease of the heart, with the exception of tricuspid regurgitation. When the cardiac rhythm is irregular in force the rapidity of the blood flow is affected, and large undulations appear upon the onychogram, though the sphygmogram may appear to be The onychographic waves normal. are diminished in size and rounded off under conditions of psychical strain, such as the performance of elaborate calculations. Heat increases and cold diminishes their volume, but the latter, if prolonged, eventually leads to dilatation. jaundice the waves are very marked, confirming Drasche's view that the capillary walls are paralyzed in chol-

# FINEST PRETTIEST BEST FITTING

Dress Boots, Shoes

and Slippers.....

For ladies and gentlemen, in Patent, Bronze, and Colored Kid and Satin.

Skating Boots, both Black and Tan.

Rubbers and Overshoes, in the best makes only, at lowest possible prices.

#### H. & C. BLACHFORD,

83 to 89 King St. E., - TORONTO.

# **LAKEHURST**

#### SANITARIUM

.......Qakville

The attention of the medical profession is respectfully drawn to the uniform success attending the treatment of Alcoholism and Morphine addiction at Oakville. A prominent medical man in Toronto has, within the last few weeks, paid a glowing tribute to its efficacy in the case of one of his patients who had long since lost his susceptibility to the ordinary form of treatment employed, and whose life seemed to hang in the balance. Many come to Oakville in the last stages of the malady, yet of these but two cases in four years have proved to be beyond reach of our treatment, a record well deserving the thoughtful consideration of the profession.

For terms, etc., apply to

#### MEDICAL SUPERINTENDENT,

• Oakville, Ont.

# DETROIT COLLEGE OF MEDICINE.

SEPARATE DEPARTMENTS OF

# Medicine, Pharmacy, Veterinary Surger

Thorough Courses and complete equipments in all departments. Excellent corps of teachers. Hospital and clinical facilities unsurpassed.

Send for Catalogues to

# H. O. WALKER, M.D., SEC'Y, - Detroit, Mich.

# Western Pennsylvania Medical College —

PITTSBURG, PENN., 1896-97.

Medical Department of the Western University of Pennsylvania.

The Regular Session begins on the third Tuesday of September, 1896, and continues six months. During this session, in addition to four didactic lectures, two or three hours are daily allotted to clinical instruction. Attendance upon four regular courses of lectures is requisite for graduation. A four year's graded course is provided. Four years required from Oct. 1896. The Spring Session embraces recitations, clinical lectures and exercises, and didactic lectures on special subjects. This Session begins the Second Tuesday in April, 1897, and continues ten weeks.

The laboratories are open during the Collegiate year for instruction in Chemistry, Microscopy, practical demonstrations in Medical and Surgical Pathology, and lessons in Normal Histology. Special importance attaches to "the superior clinical advantages possessed by this College."

For particulars see Annual Announcement and Catalogue, for which address the Secretary of Faculty,

Faculty,

PROF. T. M. T. MCKENNAN,

\$10 Penn Ave.

Business Correspondence should be addressed to PROF. W. J. ASDALE.

Ellsworth Ave., Pittsburg.


# Yours for Health The Salt River Valley of Arizona and the various health resorts in New Mexico are unrivalled for the cure of chronic lung and throat diseases. Pure, dry air: an equable temperature; the right altitude: constant sunshine. Descriptive pamphlets issued by Passenger Department of Santa Fe Route, contain such complete information relative to these regions as invalids need. The items of altitude, temperature, humidity, hotsprings, sanato-iums, cost of living, medical attendance, social advantages, etc., are concisely treated. Physicians are respectfully asked to place this literature in the hands of patients who seek a change of climate. Address G. T. Nicholson, CHICAGO G. P. A., A., T. & S. F. Ey.

æmia; the onychogram in this case resembles that in aortic regurgitation. In fever there is a sharp descent from the summit of the curve, which is followed by a plateau; the character of the rise varies, and often tends towards reduplication. The bifid apex is especially marked in inflammatory affections of the respiratory organs, and Herz considers the second peak to be transmitted through the veins from the right heart. Affections of the mitral valve tend to abolish the onychogram, while aortic disease increases the excursions, except when associated with rigidity of the small vessels. In sclerosis of the aorta and larger vessels although the pulse is much smaller than normal, the cardiac and respiratory waves of the onychogram are much increased in size, so that it must be concluded that the smallest vessels, whose walls are not muscular, pulsate more vigorously the greater the rigidity of the tubes connecting them with the heart. The author hence deduces that the endarteritic process cannot commence in the smallest vessels, but must in them be secondary to similar changes in the aorta and larger arteries. Eventually this is associated with obliterative inflammation of the intima of the arterioles; hence these researches are strongly opposed to the Gull and Sutton theory of arteriocapillary fibrosis—British Medical Journal.

OTORRHEA—After cleansing the canal with a tepid 4 per cent. boricacid solution, Lacroix uses the following preparation, applied upon absorbent cotton:

B. Carbolic acid..... gr. xv.
 Glycerin....... 3 v.
 Pure pheno-salyl... gr. xv.
 Water...... 3 iss.—M.

—La Tribune Medicale.



J. W. LANGMUIR, Esq., Ex-Inspector of Asylums, etc., for Ontario, President.
E. A. MEREDITH, Esq., LL.D., Ex-Chairman of the Board of Inspectors of Asylums for Canada.

\*\*ROBERT JAFFRAY, Esq., Vice-President of the Land Security Company, Toronto.

\*\*JAMES A. HEDLEY, Esq., Editor Monetary Times, Toronto.

MEDICAL SUPERINTENDENT.

DR. STEPHEN LETT, who has had 25 years' experience in this special line of practice.


For terms and other information, address

DR. STEPHEN LETT, Hemeweed Retreat, CUELPH, CTP.

# JACKSON SANATORIUM

THE..

# Dansville · Livingston Co. · New York



ESTABLISHED IN 1858

THE attention of Physicians is called to this Institution as one that offers exceptional advantages and attractions. It is under the personal care of a resident staff of regularly educated and experienced physicians, assisted by trained attendants.

Location, 1,200 feet above sea level, in a hillside park, overlooking charming upland and valley views of Genesee region. Pure spring water from rocky heights, nearly identical in mineral properties with the noted springs of Contrexéville, in France. Clear, dry atmosphere, free from fogs

and malaria. Thorough drainage and sewerage systems. Delightful walks and drives.

Elegant (brick and iron) fire-proof main building and twelve cottages, steam heated and designed to meet every requirement of invalids or seekers of rest and

Extensive apartments for treatment arranged for individual privacy. All forms of fresh and salt water baths, Electricity, Massage, Swedish Movements, Inunction, etc., scientifically administered.

SUPERIOR CUISINE UNDER SUPERVISION OF MRS. EMMA P. EWING, OF CHAUTAUQUA COOKING SCHOOL

Especial provision for quiet and rest, also for recreation, amusement and regular out-door life.

Freedom from the taxations of fashionable life, and from the excitements and temptations of popular resorts.

Electric Bells, Safety Elevator, Open Fires, Library, Daily Papers, and every appliance for comfort, health and good cheer.

On line of Del. Lack. & Western R.R., between New York and Buffalo without change.

For Illustrated Pamphlet and other information address,

J. ARTHUR JACKSON, Secretary

DEATH IN HYSTERIA.—Fournier and Sollier draw attention (Journ. de Mcd.) to the fact that a fatal termination may sometimes result from the different effects of hysteria, and that it is quite a mistake to look upon the disease as always having a favorable prognosis so far as life is concerned. One of the authors on a previous occasion pointed out that death may be due to spasm of the glottis so severe as to require tracheotomy. Sollier records an instance of very severe asphyxia in a child aged six, which rapidly gave way to faradism, and Fournier records a case of a girl aged twenty showing a similar condition, being saved from death on one occasion by faradism, but who afterwards died from a similar attack. The authors therefore point out that expectant treatment in hysteria, more particularly when there are laryngeal

manifestations, is anything but safe. They also refer to hysterical angina pectoris, and although they admit that in this affection the prognosis is extremely favorable, they quote a case under Potain's care in which death took place, and in which on post mortem examination absolutely nothing was found. They then refer to hysterical anorexia in which there is sometimes a fatal termination, and even should recourse be had to artificial feeding there seems to be no power of absorption. The wasting continues and the patient dies. They also refer to the danger of forcible feeding in such cases, and one of their patients who presented a marked degree of anorexia expressed a wish for some cheese, and died the same evening that she ate it. The authors point out that sudden death may occur after hysterical vomiting, and

# New York Post-Graduate Medical School and Hospital

FIFTEENTH YEAR-SESSIONS OF 1896-97.



The Post-Graduate Medical School and Hospital is now permanently located in its new building, which has been erected to fill all the modern requirements for a hospital and medical school. It is an eight story fre-proof structure, containing accommodations for 175 patients. The bables' wards, formerly in the adjacent building, are now an integral part of the institution under its own roof. The classes in the school have been so large in the last few years, and facilities for attending them so or imped, that this building has been exceeded, not only for the classes of practitioners, but also that more patients might be received, in order to form a great teaching hospital. This has now been accomplished, and every opportunity, both in the dispensary and hospital, is afforded in all departments of medicine and surgery. The great major operations are performed in the amphitheatre of the institution, which is fitted up in the very best manner to secure best surgical results. Pathological and listological Laboratories are also a part of the school. The Faculty are also connected with most of the great hospitals and dispensaries in the city, where other clinics are held for the benefit of the marticulates of the Post-Graduate Medical School.

Practitioners may enter at any time.

Members of the profession who are visiting New York for a day or two, will be heartly welcomed at the Post-Graduate School, and if they desire to attend the clinics, a visitors there good for two days will be furnished them on application to the Superintendent.

#### D. B. ST. JOHN ROOSA, M.D., LL.D., President,

CHARLES B. KELSEY, M.D., Secretary of the Faculty.

ALEXANDER H. CANDLISH, Superintendent. Cor. Second Ave. & 20th Street, New York City.

Physicians coming to the School will please ask for the Superintendent.



Advances along the line of bicycle mechanism have been rapid, but none more so than "THE CLEVELAND." In the

# '97 Model

There are thirty-one distinct improvements. Purchasers will now reap the benefit of the ripe experience of H. A. Lozier & Co., whose fifteen years in the art of cycle building have been placed to such splendid account.

CORRESPONDENCE INVITED.

H. A. Lozier & Co.,

(~1~100000C?

169 Yonge Street

TORONTO.

they give the notes of one such case, no lesion of any kind being found on post mortem examination. hysterectomy is, according to one of the authors, particularly fatal in hysterical cases.—British Medical Journal.

CHRONIC SULPHONAL POISONING. -Schulz (Neurol. Centralb.,) records a case of chronic sulphonal poisoning with fatal ending. The patient, a woman aged fifty-nine, had been under treatment some years for headaches, constipation, and restlessness, and was extremely hysterical. account of sleeplessness she had recently been taking sulphonal in doses of 15 grains, and had taken altogether about half an ounce within a month. When admitted to hospital for obstinate constipation with vomiting, there was a smell of acetone in the breath, the tongue was dry and fur-

red, there was great thirst, with restlessness and insomnia. organs otherwise were normal; the urine was normal. The next evening sulphonal, gr. xxv, was given, and the following day the urine was scanty, brownish-red in color, but free from albumen. Four days later the gait was unsteady, and five days after this there was weakness of the limbs, and anæsthesia of the legs down to the ankles; knee jerks, previously normal, were now difficult to obtain. Weakness increased, the knee-jerks disappeared, incontinence of urine and fæces occurred, and two days later the patient died suddenly. urine since the single dose of sulphonal mentioned, had continued brownish-red with no albumen, but a rew altered red blood corpuscles. The color was found to be due to hæmato-Schulz considers that porphyrin. the toxic results after only one dose of sulphonal were due to the obstinate

New Aseptic General Surgical and Gynæcological

# **© OPERATING TABLE** DEVISED BY DR. J. J. BUCHANAN A Transmit TRENDELENBURG POSITION

This Table may be folded and carried in a buggy, a marvel of compactness. White enamel finish. It gives all the positions required in modern surgery. Special circular on application.

Price of Table, including boxing, \$20.00 net Don't Ask for Discount

Leg-holders or Footrests for above, per pair, each, \$3.00 extra-

Send for Nev Illustrated Catalogue, 600 pages.

### NEW COMPRESSED AIR ATOMIZER



The receiver is 27 inches high, including gauge, and 101 inches in diameter; tested to 100 lbs. hydraulic pressure, and provided with a gauge registering the maximum pressure of 50 lbs. Both receiver and pump are made of copper and are nickel-plated. Complete outfit consists of improved pump, silk tubing, automatic cutoff, and three Davidson hard-rubber sprays, or glass sprays.

Price only \$22.50 net

Third Edition. Postage, 20 cents in silver. Manufacturers and Importers of

FEICK BROS. SURGICAL INSTRUMENTS and PHYSICIANS' SUPPLIES PITTSBURG, Pa., U. S. A. 215 Sixth Street,

# Bott's Pure Malt Stout

For Invalids and Convalescents, received Highe-t Award at World's Fair, Chicago, 1893. It was found on Government analysis to be the Purest Stout in the World, and was highly recommended for its palatability and general excellence.

# Bott's Extract of Malt

Contains a much larger percentage of Malt Extract in a perfectly liquid form than any other preparation on the market. The best guarantee of its qualities is the fact of its being largely used in most of the Hospitals and Sanitariums through the land, and the best proof of its efficacy is shown by the numerous testimonials received from patients as well as physicians.

Manufactured by

### THE WALKERVILLE BREWING CO. LTD.

WALKERVILLE, ONT. JOHN BOTT, Manager.

# THE Bennett & Wright Co., Limited

CONTRACTORS FOR

Steam and Hot Water Heating, Sanitary Plumbing, Gas and Electric Fixtures\_

72 OUEEN STREET EAST

\*

**₩** 

TORONTO

# Elliott Illustrating Co.

Satisfaction Guaranteed. 25 Years' Experience.

PHOTOGRAPHERS, PHOTO-ENGRAVERS, DESIGNERS, WOOD-ENGRAVERS, ETC.

If you require anything in our line write for prices and suggestions, which will be cheerfully given. Best methods. Low Prices.

Illustrations of all kir.ds for advertising purposes.

31 KING STREET EAST, TORONTO.

CUSTOM WORK A SPECIALTY.

355 YONGE STREET TORONTO

# ACDONALD.

N.B.-I have in the past done a large trade with the medical men, and will be most pleased to have them call upon me in he future. They will find my prices right :::::::

Merchant Tailor.

constipation present, causing the sulphonal to be retained in the body Great caution longer than usual. be exercised in should therefore ordering sulphonal for patients who are constipated, and where it is ordered a careful watch should be kept on the urine for hæmatoporphyrin.—British Medical Journal.

A NEW ABDOMINAL SUTURE.— Hill (Wien. med. Presse) recommends a method of suturing the abdominal wall which he has employed for the past two years, and which he considers to afford a perfect guarantee against the supervention of abdominal The needle carrying the herniæ. suture enters the tissues some little distance away from the wound, passes through skin and subcutaneous fat,

and is brought out in the wound at the junction of fat and muscle. It enters the opposite side of the wound at the corresponding spot, and then passes through muscle and peritoneum, being brought back to the original side within the peritoneal cavity. It passes through the peritoneum and muscle of the original side to reappear in the wound at the junction of fat and muscle; it is carried across again to the corresponding point on the opposite side, whence it passes through the fat and skin of that side to emerge a few centimetres away from the wound. When the suture is drawn tight it forms a double loop, the lower half of which brings the muscle and peritoneum of either side in opposition and the upper half the skin and fat.

TELEPHONE 2275.

BATHS OPEN DAY AND NIGHT.

#### PEMBER'S TURKISH

LADIFS—Tuesday and Friday Mornings, admit from 9.30 till 12.30, and all day Thursday, from 9.30 a.m till 8 p.m., Admittance until 6.30.

GENTLEMEN—Every Day, Afternoon and all Night, except Ladies' Hours. Single Bath, 75c. Day Tickets—Eight for \$5.00, or Seventeen for \$10.00. Evenings (from 6 till 10), Single Baths, 50c.

127 and 129 YONGE STREET, TORONTO.

W. T. PEMBER, PROPRIETOR

JAS. MUNN. MANAGER



#### ...... We Want Agents

everywhere. We give Agents a SAMPLE LAMP FREE under certain conditions. Cut out this advertisement and send it to us for full particulars.

R. E. DIETZ CO., 60 Laight St., Established 1840. New York City. 

# THE MERCHANT CIGAR STORE

I am very anxious to have the Medical Profession call upon me and make a trial of my Goods. I keep only the best and most finely matured goods, in fact my stock is the choicest in the city. I will be pleased to give a Special Discount to Students. I have the finest 5 cent eigar in the Dominion-the "Fletcher's Merchant" Havana Cigar, \$4.50 a box of 100; or, \$2.25 box of 50.

R. A. FLETCHER,

18 King Street East,

# GENEVA LITHIA MINERAL WATER

Strongest in the Market

Recommended by Physicians in the United States for

STOMACH LIVER KIDNEY

AND BLADDER. TROUBLES

0000

Spring at Geneva, N.Y.

Main Office:

20 Court Street, BROOKLYN, N.Y.

0000

Canadian Agents:

#### LYMAN, KNOX & CO.

Montreal: 374 and 376 St. Paul St. Toronto: 43 Colborne St.

#### THE DOCTOR'S ADVICE

is all the more valuable when he recommends the use of the purest and best articles obtainable. Sea Salt bathing is very often recommended, and the best results can only be had by using the purest salt.

analyzes 99 98/100 per cent. of pure salt, the crystals are as clear as glass, easily dissolved and much more convenient to use than any other brand. All druggists sell it. 5lb. package 15c., 60lb. box \$1.50. TOSONTO SALT WORKS, 128 Adolaido Stroet East, 2 oronto—Importors.

# MEDICINAL



We produce them from the pure juice of the grape. Our wines are highly recommended throughout the Dominion by eminent physicians for their medicinal qualities. We can specially recommend our

#### FINE OLD PORT

for the use of convalescing patients, and for those preferring a drier wine, we would recommend our

DRY CONCORD.

Ask for our goods, or write us direct.

The Ontario Grape Growing and ST. CATHARINES, ONT. Wine Mfg. Co.





Shows pelvis as it Ordinary Saddle.

Shows pelvis as trests on Christy Saddle. The only saddle that is built on anatomical principles. Price, \$5.

Endorsed by Everyone. Free to Physicians. Our booklet on the saddle question. A complete treatise from the standpoint of the cyclist and physician.

#### A. G. SPALDING & BROS.

NEW YORK.

PHILADELPHIA.

CHICAGO.

Largest manufacturers in the world of Bicycles, Bicycle Sundries and Bicycle Clothing.

# Special Notice to Physicians!

I contract for all kinds of CRUSHED GRANITE and PORTLAND CEMENT CONGRETE SIDEWALKS and FLOORS.

Drains Repaired on Sanitary Principles.

Estimates Furnished.

TERMS MODERATE

W. CUMMING. 739 Gerrard St. East.

It may be made more secure still by converting the lower loop into a simple knot, and this leads, according to the author, to no extra difficulty in removing the stitches. The suture is strongest if the two knots do not immediately overlie one another, but are separated by a distance of about By this means the half an inch. thread does not pass twice through the junction of fat and muscle at the same spot, an interval of half an inch being left between the perforations. Finally, the slightly longer time occupied in tying the stitches is amply compensated for by the fact that they need only be placed at intervals of 11/2 to 2 inches instead of half to three-quarters of an inch.—British Medical Journal.

RESECTION OF THE VASA DEFER-ENTIA FOR PROSTATIC HYPERTRO-PHY.—Nove-Toperand (Lyon Med.) reports three cases in which resection of the vasa deferentia evidently re-

sulted in a beneficial influence on many of the troubles caused by enlarged prostate. These, together with cases recorded by other surgeons, prove that this operation relieves the pain and reduces the increased frequency of micturition, and, in some patients, results in a complete cessation of pyuria. treatment, however, is rarely followed by appreciable atrophy of the enlarged prostate. Although in some recorded cases no relapse occurred after intervals of several months, it remains to be proved whether this amelioration can, as a rule, be regarded as permanent. Resection of the vasa deferentia acts, the author holds, by causing modifications in the glandular tissue, and by relieving or altogether abolishing the vesicoprostatic congestion which plays so prominent a part in the production of the symptoms of advanced prostat-It is very probable that division of the vas deferens by suppress-



S. H. Kennedy's Concentrated Extract of

# OAK BARK (QUERCUS ALBA).

"WHITE AND DARK."

Most Valuable Aqueous Astringent known to the medical profession, and superior to anything of its kind made. DR. J. MARION SIMS wrote of it in a personal letter under date of August 12th, 1871, in which he said, "I have used the Extract of 'White Oak Bark, Q. Alba,' to my entire satisfac-I gave to one of my professional brethren some of it ton. I gave to the start professional preturen some of a to test in his practice. After using it, he agreed with me that it was superior as a medicinal to the 'Hemlock Extract Pinus Canadensis.' I bespeak for this new Oak Extract Pinus a cordial reception by the profession."

S. H. KENNEDY, Mfgr., Johnstown, N.Y. LYMAN BROS. & CO., Wholesale Agents, TORONTO, ONT.

Corner Queen and Sherbourne Sts. . . Toronto = =

Telephone

...824...

DRUGGIST

P.S.—I wish to draw the attention of all Medical men to the fact that I am Making a Specialty of Dispensing Doctors' Prescriptions, and that I use only the Purest Drugs. Specialty of Dispensing Doctors Leading and I use only the Purest Drugs. I can be reached any hour, day or night, by door bell for telephone, when prescriptions can

#### UNIVERSITY OF BUFFALO.

MEDICAL DEPARTMENT.

## The Fifty-first Regular Session commences September 14, 1896,

AND CONTINUES THIRTY WEEKS.

The lectures will be held in the large, new, three-story building, containing three amphitheatres, and rooms for dispensary patients. Chemical, Pathological, Histological, and Pharmaceutical Laboratories thoroughly equipped with modern conveniences. Instruction by Lectures, Recitations, Laboratory work, and Clinics. Four years' graded course. Clinical advantages unexcelled.

For further particulars and Announcement, address

Dr. JOHN PARMENTER, SECRETARY, University of Buffalo, Buffalo, N.Y.

# New York Polyclinic, and Hospital

HE NEW YORK POLYCLINIC is the oldest post-graduate medical school in America, and was founded with the object of giving physicians who desire to keep abreast of an advancing science opportunities of studying clinically, and according to the latest scientific methods, Medicine and Surgery in all Departments. The school is for graduates only, and practical instruction is given in every branch of the subject. The Clinical Material for every subject is abundant, and Canadian physicians will find the opportunities for either general or special study far superior to those of London. An excellent hospital, filled with interesting cases only, is in connection with the school, and in addition the professors are connected with almost all the principal hospitals in the city, thus giving unlimited opportunities to students.

Practical Obstetrics, Clinical Microscopy, Pathology and Bacteriology, are also taught. The regular session lasts from Sept. 25th to June 15th, and physicians can enter at any time.

#### ··· FACULTY · · ·

Surgery—John A. Wyeth, M.D., R. H. M. Dawbarn, M.D., Wm. F. Fluhrer, M.D., G. R. Fowler, M.D., W. W. Van Arsdale, M.D.

Medicine-R. C. M. Page, M.D., W. H. Katzenpach, M.D., J. Adler, M.D.

Gynœcology—W. Gill Wylie, M.D., Paul F. Munde, M.D., Henry C. Coe, M.D., Florian Krug, M.D., J. Riddle Goffe, M.D., W. R. Pryor, M.D.

Eye-David Webster, M.D., W. B. Marple, M.D. Rectum-J. P. Tuttle, M.D.

Orthopædic Surgery-W. R. Townsend, M.D.

Diseases of Digestive System-W. W. Van Valzah, M.D. For Catalogue or information, address

JOHN GUNN, Superintendent,

Ear-Oren D. Pomeroy, M.D., J. E. Sheppard, M.D. R. C. Myles, M.D.

Throat and Nose—D. Bryson Delavan, M.D., Jos. W. Gleitsmann, M.D., Monris J. Asch, M.D.

Diseases of Children-L. Emmett Holt, M.D., August Seibert, M.D.

Diseases of the Skin-A. R. Robinson, M.D., Edward B. Bronson, M.D.

Nervous Diseases-Landon Carter Gray, M.D., B. Sachs,

Obstetrics-Edward A. Ayers, M.D.

Intubation-Dillon Brown, M.D.

J. RIDDLE GOFFE, M.D., Secretary,

214-218 E. Thirty-Fourth St., NEW YORK

# MR. and MRS. W. REYNOLDS FORBES

EXPERTS IN THE SCIENTIFIC PRACTICE OF

(LATE OF CHICAGO, ILL.)

#### **TELEPHONE 4242**

MASSAGE AND KINESIPATHY

Residence, 371 HURON ST.

. . . All cases entrusted to our care will be treated entirely TORONTO. under the direction of the attending physician . . . . .

ing the testicular function removes the stimulus of prostatic congestion, and so induces a state of repose in the whole urinary apparatus. operation is particularly indicated in the middle period of prostatism when the patient's troubles—cystitis, hæmaturia, and complete or incomplete retention—are usually the result of congestion. In a later stage, in which the enlargement and deformity of the prostate are due to well-developed structural changes, resection of the vasa deferentia, though it may render service by relieving pain, will necessarily fail to do much good.—British Medical Journal.

HYPERTROPHY OF THE PROSTATE TREATED BY EXCISION AND TORSION OF THE VAS DEFERENS.—Pavone (Il Policlinico) cites thirty-four cases of prostatic hypertrophy where the vasa deferentia were ex-

cised; four of these died of other diseases; in two cases the results were negative; the remaining twentyeight were either cured or improved. The author believes that when good results do not follow this operation it is because complete obliteration of the vas deferens has not been obtained. He therefore advises that, in addition to excision, the ends of the canal should be twisted, so as to ensure complete closure. In the case reported about 3 cm. were excised and the ends twisted; on same day the temperature the frequency of micturition diminished, and the vesical tenesmus ceased. On the fifth day the patient could completely empty his bladder. On the fifteenth day there only remained some slight hypertrophy of median lobe, and after two months the patient kept in the best of health.-Brit. Med. Jour.

Exactitude, Excellence and Economy

# ENGLISH CLINICAL THERMOMETERS

Direct from the Maker

\$4.00

Post Free

\$4.00

. In the Dominion .

Every Thermometer is Tested, and Bears the Maker's Name and Warranty

ALFRED E. DEAN, JR., Thermometer :: Maker ::

To the principal British and Foreign Institutions


73 HATTON GARDEN, LONDON, and 55 Faub'g Poissoniere, Paris

Obtainable of the maker at above addresses, or through the NESBITT PUBLISHING Co., LTD., Toronto.

For further particulars see last month's issue.



CASE A.



# Ideal" GIFT.

The "Columbia" Home Graphophone is the most interesting, amusing and instructive of all gifts. Will delight reproduces them and; talks, sings, whistles, and is the only machine which actually records and reproduces your own song and speech. All others are but toys in comparison to the Graphophone. Send for catalogue and price-list of Graphophones and 5,000 Graphophore and

#### COLUMBIA PHONOGRAPH CO.

Dept. T., Washington, D.C.

Broadway, Cor. 27th St., N. Y. 110 E. Balto. St., Balto., Md. No. 720 and 722 Olive St., St. Louis, Mo.

The Medical Profession all over Canada are directed to our ABSOLUTELY PERFECT

#### STORAGE BATTERY

We are aware that in the past Storage Batteries have proved almost a fizzle, and have been to the practitioner the cause of much annoyance owing to their having to be constantly recharged. The

#### JONES & MOORE STORAGE BATTERY

however, is so put together that the more it is used the better the current becomes. We want every doctor in Toronto to call at our premises and see this battery, where it will be found in operation. The price is right, and we know that every physician seeing the instrument will at once purchase.

Jones & Moore Electric Co.

**'PHONE 2310** 

146 YORK STREET, TORONTO, ONT.

# WIKE 731 King Street West

Toronto

FRANZ JAHN, PROPRIETOR.

The only House in the City with a complete line of Fine Hair Goods imported direct. The only perfectly appointed Hair-dressing Parlors in the City where

SPECIAL ATTENTION IS GIVEN TO DISORDERS OF THE SCALP, ETC.

N.B.-I respectfully solicit the Patronage of the Medical Profession.

ECLAMUSIA .--TREATMENT OF Mangiagalli (Annali di Ostet. e Ginccol.), in a lengthy paper to which is appended a valuable statistical table. deals fully with the various modes of treating eclampsia. Obstetric treatment in his practice occupies the first place, medical means being regarded as preparatory or adjuvant. Preventive therapeutics are very beneficial in removing the conditions which are the expression probably of the autointoxication, and consist in milk and intestinal disinfectants, diurctics, etc. The medical treatment (bleeding, purgation, morphine, chloral, chloroform, veratrum viride, or diaphoretics) is purely symptomatic, but is the only one possible in post-partum eclampsia, and in other conditions is a valuable aid to the obstetric intervention. Bleeding, followed by the subcutaneous or endovenous injection of normal saline solution, has much to re-

commend it, but it has not been employed sufficiently often to enable us to form a just estimate of its value. The speedy evacuation of the uterus constitutes the most important means of treating eclampsia. In intra-partum eclampsia it is a good rule to terminate labor when the conditions permit, and even to anticipate these by means of multiple incisions of the cervix. In eclampsia in pregnancy the induction of labor by the rupture of the membranes is indicated along with the use of morphine, or chloral, or veratrum viride in large doses. If these means fail, then forced dilatation of the cervix is to be preferred to the deep incisions of Duhrssen. In some verv bad cases even Cæsarean section may be a justifiable operation, especially if the fœtus be full time and alive Every operative intervention must take place with the patient deeply anæsthetized.—British Med. Journal.

# ONTARIO Vaccine

ESTABLISHED 1885.

Pure and Reliable Vaccine Matter always on Orders by mail or otherwise promptly filled.

10 Ivory Points, \$1.00; 5 Ivory Points, 65 cts.; single Points, 20 cts.

Address all orders: VACCINE FARM,

A. STEWART, M.D. Palmerston, Ont.





# Excelsior Springs

The Marvelous Waters

**®** 









ARE NATURE'S GREAT SOLVENT, AND ARE AN UNFAILING REMEDY FOR

AND ALL
DISEASES
COMMON TO
FEMALES

The waters contain iron in that most rare and valuable form for ready absortion and rapid medication, namely, a solution of the protoxide in carbonic acid. In addition to the Iron Waters, there has been obtained from an artesian well a flow of Salt Sulphur water of great value as a stomach water and gentle laxative, and for bathing.

24

# THE ELMS & &

Is open the year round, and has a capacity of 500 guests. It is one of the Fine Hotels of the World.

All modern conveniences : Cuisine Unsurpassed Location Healthy : No Malaria : Climate Mild.

EK.

GEO. H. HEAFFORD.

Or, H. C. FISH,


General Passenger and Ticket Agent, Chicago, Ill.

G. M. Excelsior Springs Co., Excelsior Springs, Mo.

IPECAC.—Ipecac is a vaso-motor stimulant in proper doses. The pure root, powdered, in half-grain doses, raises blood-pressure and causes constriction of the systemic arterioles and capillaries, especially of the mucous membranes. It is a noted remedy in catarrh of the stomach, of large and small intestines, of the bronchial tract, and probably of the bile-ducts. This vaso-motor property of the medicament is noted in relieving headaches of the congestive kind, also those that arise from catarrh of the gastro-intestinal mucous membranes and the peculiar condition known as "biliousness." It is a remarkable medicament in all these catarrhal states, and I may here observe that much of the hepatic congestion and engorgement and biliousness are closely related to gastro-intestinal catarrh. No single remedy, administered with skill, is capable of accomplishing so much good results in all these conditions

as ipecac. Rutherford's experiments prove that ipecac is a marked hepatic stimulant; he classed it high as a cholagogue—a liver tonic—that is, it stimulates the liver cells to performance of their physiological function, the secretion of bile and depuration. Possibly ipecac has more or less influence over the glycogenic of the liver; cases are numerous of glycosuria in which small doses of ipecac have reduced the daily excretion of sugar; some have been cured Considered as an alterative using the term in a special sense as indicating control over glandular





# THE "EMPIRE"

Medical or Ordinary Key-board as desired

VISIBLE WRITING, PERMANENT ALIGNMENT

#### MINIMISED KEY-BOARD

28 Keys. 84 Chars.

\*\*

SIMPLICITY . . .

One-third the parts found in others. DURABILITY . . .

Steel parts hardened.

PORTABILITY, only weighs 15 lbs.

#### READ THE FOLLOWING:

126 Mansfield Street, Montreal, Oct. 7th, 1896.

The Williams M'fg Co.

GENTLEMEN,—I have been using the Empire Typewriter now for nearly a year. It has given me entire satisfaction and I have pleasure in recommending it.

F. R. ENGLAND, M.D.

The Williams M'I'g Co. Montreal, Oct. 23rd, 1896.

DEAR SIRS,—In reference to the "Empire" Typewriting machine sold to me sometime ago, I beg to say that it has proved quite satisfactory.

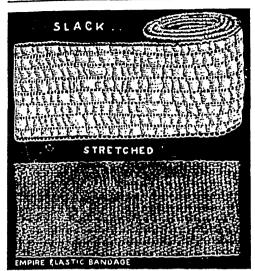
Yours truly,

J. Anderson Springle, M.D.

ONLY \$55.00.

We will send a machine to any Physician upon receipt of the cash, and if, after using it for ton days, it is not found as we represent, return it and we will refund the money.

THE WILLIAMS MANUFACTURING CO., Ltd., MONTREAL.



#### EMPIRE ELASTIC BANDAGE

Specially Adapted for Varicose Veins.

We invite the attention of the Medical and Surgical Profession to the various merits combined irrour Bandages:
1st. ITS POROSITY—the greatest in the "Empire." It never causes itching, rash, or ulceration under the band-

2nd. ITS ELASTICITY, which will enable the surgeon or nurse to put it on at any required tension, and which will follow a swelling up and down, as the case may be, a feature unknown to any other bandage. 3rd. ITS ABSORBENT PROPERTIES—greatest in the

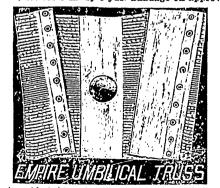
th. ITS EASY APPLICATION to any part of the body, not being necessary to fold over as with other bandages, as it follows itself with equal uniformity around any part of the abdomen

of the donomen.

5th. ITS SELF-HOLDING QUALITIES. No bother
with pins, needle or thread, or string, so thresome to surgeous, as simply tucking the end under the last fold insures its permanent stay until its removal for purposes of cleanliness.

etta. The only Bandage that is SUPERIOR TO THE ELASTIC STOCKING for varicose veins.

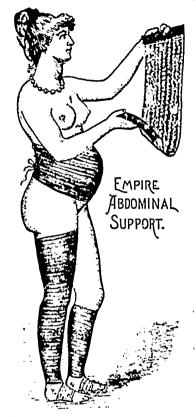
Send \$1.00 for 3 in. by 5 yds. Bandage on approval.



As an abdominal Supporter with Button inserted at the Navel.

Is made of the same material, and possesses the same merits as the Empire Elastic Bandage and Abdominal Supporters, and is pronounced by all who have seen it to be the Best in the world. All of our goods are sent free by mail upon receipt of price, and money refunded if not satisfactors. satisfactory.

Infants, \$1.25. Children, \$2.50. Adults, \$4.00.



#### The Empire-Abdominal Supporter

Is superior to all others for the following reasons::::

1st. It adapts itself to every movement of the

1st. It adapts itself to every movement of the body, giving strong and oven support.
2nd. It produces warmth without irritation or sweating, as it is perfectly ventilated.
3rd. In pregnancy, corpulency, tumors, or other cases of enlargement of abdomen, it supports weight of body from the backbone, relioving the sinews of their overwork.
4th. Its easy appliance (lace and drawn on over head or feet).
5th. It is given; durable. It can be weaked.

oth. It is cheap; durable. It can be washed when soiled, proper care being taken to cleanse it in lukewarm water and dry in the shade.

In ordering give the measure of the abdomen. DDICES.

FRIOLS.		
Six inches wide	\$2	00
Eight inches wide	2	50
Eleven inches wide	3	80
I weive inches while (double rubber)	*	w

Manufactured by

#### THE EMPIRE MANUFACTURING CO'Y.

13 Spring Street, LOCKPORT, N.Y., U.S.A.

function—ipecac has a decided influence over the processes of nutrition. It controls blood-supply, and affects nutritive processes in virtue of its influence on glandular function and on blood-supply, either of which is more or less related to central vasomotor function. It renders mucous membrane anamic when in a catarrhal or hyperæmic condition—this property it shares with ammonium muriate, and thus is explained how these two drugs in combination prove so valuable in catarrhal conditions of the bronchial tract and in so-called "biliousness." I pecac is emphatically a tonic to mucous membranes and to glandular cells. Its good action in dyspepsia is preverbial.—Joseph Adolphus in Medical Age.

Addison's DISEASE TREATED WITH SUPRARENAL TISSUE. - Tonoli (Gass. Med. Limbarda) reports the case of a woman aged 20, who had

suffered from Addison's disease for some fourteen months. When seen she presented all the classical signs and symptoms of the disease. On February 26th 20 gr. of the powdered suprarenal capsule were given daily in pills, the dose being gradually increased to 21/2 gr. On March 6th the patient already felt better; the pains in the stomach and lower limbs had disappeared. March 31st, pigmentation less marked, appetite better, strength increased. April 10th, walks well, strength much better. Menses returned after ten months' absence; weight increased.



For a PALATABLE NATURAL SALINE APERIENT

#### Water Duncan

Is positively not approached by any other water sold.

Procurable from best dealers everywhere, or address proprietors.....

#### CALEDONIA SPRINGS.

ONTARIO.

Analysis, etc., on application.



are a revelation.
Our Art Catalogue explains. Send for it.

"You have saved me \$45, and my phæton is just perfect," writes a well known physician. The Columbus PHAETON Co., Columbus,

## J. A. Sutherland,

MANUPACTURER OF

CABINETS, MANTELS, AND ALL LINES IN ARTISTIC FURNITURE.

Modicine Cases and Office Furniture Made to Order.

Repairing Promptly Attended to.

409 Spadina Ave., Toronto.

#### WHEELER'S TISSUE PHOSPHATES.

Wheolor's Compound Elixir of Phosphates and Callsaya. A Nerve Foxland Nutritive Tonie for the treatment of Consumption, Broughlits, Scrottla, and all forms of Nervous Debility. This elecant preparation combined in an agreeable Arematic Conlini, acceptable to the most irritable conditions of the storach: Say-livie Lime Phosphate, Soda Phosphate, Iron Phosphate, Fronce of Callsaya and Wild

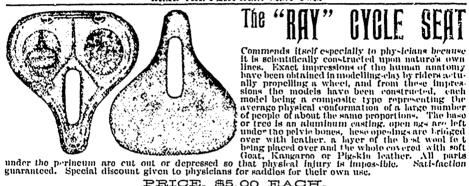
Lime Phosphate, Soda Phosphate, Iron Phosphate, Phosphate A.c.d, and the active Principles of Callaya and Wild Cherry.

The special indication of this combination of Phosphates in Spinal Affections, Carles, Necrosis, Ununited Fractures, Marsamus, Poorly Developed Children, Retarded Dentition, Alcohol, Upitum, Tobacco Habits, Gestation and Lactation, to promote Development, etc., and as a physiological restorative in Sexual Debility, and all used-up corditions of the Nervous System, should receive the careful attention of good therapeutists.

NOTABLE PROPERTIES. As reliable in Dispepsia as Quinino in Ague. Secures the largest percentage of banedi in Consumption and all Wasting Discuses, by determining the perfect digestion and assimilation of food. When using it, Cod Liver Oil may be taken without repurance. It renders success possible in treating chronic discuss of the patient. Being a Tissue Constructive, it is the best general utility compound for Toole Restorative purposes we have, no mischievous effects resulting from exhibiting it in any possible morbid condition of the system.

Dosn.—For an adult, one tablespoonful three times a day, after eating; from seven to twive years of age, one description of the patient. The Complete Compound is the Chemical Labourgeous of the William Labourgeous of the Chemical Labourgeous of the William Labourgeous of the Chemical Labourgeous of the Supremed of the Chemical Labourgeous of the William Labourgeous of the William Labourgeous of the William Labourgeous of the Chemical Labourgeous

Prepared at the Chemical Laboratory of T. B. WHEELER, M.D., Montreal, P.Q. TO PRHYENT SUBSTITUTION, PUT UP IN POUND BOTTLES ONLY AND SOLD BY ALL DRUGGISTS AT ONE DOLLAR READ THE PAMPHLET SENT YOU.



PRICE, \$5.00 EACH.

GORMULLY & JEFFERY MFG. CO., 939-945 Eighth Avenue, NEW YORK

DIPHTHERIA ANTITOXINE

Gibier's is put up in vials of 5 c.c., 10 c c., and 25 c c., and is the best and safest on the market. We also have all the other Antitoxines and Serums made by the Pasteur Institute of New York.

IMPORPANT: Serum therapy does not interfere with the o dinary treatment.

Canadian Depot:

Canadian Depot:

53 St. Sulpice St.,

LEEMING, MILES & CO., MONTREAL.

THE MILK SUPPLY OPEN TO SUSPICION

Tuberculosis in cows is very prevalent. The preparation of infant foods with infected milk is dangerous.

NESTLE'S FOOD

meets this emergency, being prepared for use with water only. It furnishes the safest and most nourishing diet for infants obtainable.

Physicians indicating number of samples desired will be cheerfully supplied gratis, by addressing

LEEMING, MILES & CO., - MONTREAL.

patient then went out and the treatment was suspended. Meantime the temperature had come down to normal, the weight increased by 1,600 kg., the black patches disappeared from the mucous membrane, and the slight signs which had first been noticed at the apices of the lungs had disappeared. The author considers this was a case of cure (as far as it goes), and not a mere spontaneous remission in the course of the disease.

—British Medical Journal.

PREGNANCY AND THE THYROID GLAND. — Bignami (Wiener med. Blatter) reports the case of a patient who passed through her first pregnancy without trouble, but a bronchocele developed during the second, and the thyroid gradually returned to its original size after delivery. During the third pregnancy the swelling reappeared, and there was much constitutional disturbance, dys-

# A GREAT MISTAKE . . .

Anyone who does not see our selections in WALLPAPERS before purchasing, both in regard to price and quality, will make the mistake of his life.

Do not take our word for it—come and see.

#### THE BIG WALLPAPER HOUSE

436 Yonge Street

.... Opposite Carlton

**MULLIN & MUIR** 

# The Best Medicine

Is a pleasant trip



# CINCINNATI, HAMILTON & DAYTON RY.

0000

DETROIT AND TOLEDO

# To Cincinnati, Dayton, Indianapolis. THE CREAT SOUTH-BOUND SHORT LINE.

NEW ORLEANS, THE CAROLINAS, FLORIDA.

We are a Half a Day the Shortest Line.

0000

For information write to

D. S. WAGSTAFF, General Northern Agent, DETROIT, MICH.

C. G. WALDO, General Manager.

D. G. EDWARDS, Pass. Traffic Manager
CINCINNATI. O.

# THE WABASH RAILROAD

With its superb and magnificent through car service, is now acknowledged to be the most perfect railway system in the world. It is the great winter tourist route to the south and west, including the famous

Hot Springs of Arkansas,
Old Mexico, the Egypt of the New World,
Texas and California, the land of sunshine and flowers.

Passengers going by the Wabash reach their destination hours in advance of other lines.

The Wabash Santa Fe Special, leaving Chicago every Wednesday and Saturday at 6 p.m. and St. Louis same evening at 9 p.m., reaching Los Angeles in just three days. This the best California service in existence.

Full particulars from any railroad agent, or

J. A. RICHARDSON, Canadian Passenger Agent,

North-east corner King and Yonge Streets, TORONTO.

# Confederation Life Association

HEAD OFFICE, TORONTO

YOU will feel better off in every way if you have underneath you the all-sustaining arms of Life Insurance. A Policy not only affords the best security, but actually dispels care, and so by lessening friction increases the length of life. The Unconditional Accumulative Policy issued by the Confederation Life Association provides for extended insurance, paid-up policies and cash surrender values, and is in fact a model contract. For full particulars send to the Head Office, or to any of the Company's Agents.

W. C. MACDONALD,

Actuary.

J. K. MACDONALD,

Managing Director.

pnœa, and dysphagia. The patient died suddenly in the eighth month, and neither tracheotomy nor Casarean section could be performed. There was no necropsy. Pregnancy has a bad effect on all bronchoceles, but there is a true or special bronchocele of pregnancy which does not develop until gestation commences, and disappears or diminishes after delivery, to return at the next pregnancy. It is always vascular, and as dangerous symptoms may set in the induction of premature labor is often advisable.—Brit. Med. Jour.

ARISTOL FOR BURNS.—In an Italian journal (Incurabili) Dr. Eriberto Aievoli has recently reported his experience with aristol, and expresses the opinion that in fresh wounds, burns and frost-bites, the remedy is deserving of extensive application, as

it fulfils all the requirements demanded in these conditions. These properties are, essentially, lack of toxicity, rapid relief of pain, and rapid formation of a non-contractile cicatrix. The drug was always employed in a 10 per cent. ointment, which was spread on sterilized gauze and applied to the affected area. Two cases are described in detail, relating to extensive burns of the second and third degree, which healed rapidly under application of aristol ointment, while other remedies had proved inefficient. A special advantage of this treatment was the ease with which this dressing could be removed. Owing to the slight secretion and the formation of healthy granulations, the dressings did not become adherent and could be removed without pain. The superiority of aristol over boric acid was constantly demonstrated.—N. Y. Med. Times.

#### MEDICAL COLLEGE. RUSH

Medical Department of Lake Forest University.

#### FACULTY.

EPHRAIM INGALS, M.D., Emeritus Professor of Materia Medica and Medical Jurisprudence.

DalaSkie Miller, Ph.D., M.D. Emeritus Professor of Obstetrics and Diseases of Children.

EDWARD L. HOLMES, A.M., M.D., Pres't. Professor of Diseases of the Eye and Ear, 31 Washington Street.

HENRY M. LYMAN, A.M., M.D.
Professor of the Principles and Practice of Medicine, 200 Ashland Boulevard.

JAMES H. ETHERIDGE, A.M., M.D., Secretary. Professor of Obstetrics and Gynecology, 31 Washington Street.

WALTER S. HAINES, A.M., M.D.
Professor of Chemistry, Pharmacy and Toxicology, Rush Medical College.

J. NEVINS HYDE, A.M., M.D.
Professor of Skin and Venereal Diseases, 240 Wabash Avenue.

NORMAN BRIDGE, A.M., M.D.
Professor of Clinical Medicine and Physical Diagnosis, Los Angeles, Cal.

ARTHUR DEAN BEVAN, M.D. Professor of Anatomy, Rush Medical College.

NICHOLLS SENN, M.D., Ph.D.
Professor of the Practice of Surgery and Olinical
Surgery Rush Medical College.

JOHN B. HAMILTON, M.D., LL.D.
Professor of the Principles of Surgery and Clinical
Surgery, Rush Medical College.

DANIEL R. BROWER, M.D.
Professor of Mental Diseases, Materica Medica and Therapeutics, 34 Washington Street.

TRUMAN W. BROPHY, M.D. D.D.S.
Professor of Dental Pathology and Surgery, 96 State Street.

E. FLETCHER INGALS, A.M., M.D. Professor of Laryngology, 34 Washington Street.

The Regular Annual Session of Lectures will begin the last of September yearly, and will continue eight months. The requirements for entering the College and for obtaining the degree are fully described in the annual announcement, which will be sent to any address upon application.

The Clinical and Hospital facilities for instruction are unusually large.

For further information address the Constant

For further information address the Secretary,

#### DR. J. H. ETHERIDGE,

1634 Michigan ve., CHICAGO, ILL.