CIHM Microfiche Series (Monographs)

Card

ICMH Collection de microfiches (monographies)



Canadian Institute for Historical Microreproductions / Institut canadien de microreproductions historiques



### Technical and Bibliographic Notes / Notes techniques et bibliographiques

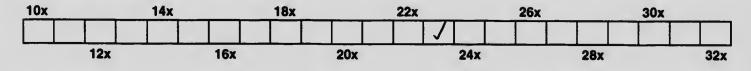
The Institute has attempted to obtain the best original copy available for filming. Features of this copy which may be bibliographically unique, which may alter any of the images in the reproduction, or which may significantly change the usual method of filming are checked below. L'institut a microfilmé le mellleur exemplaire qu'il lui a été possible de se procurer. Les détails de cet exemplaire qui sont peut-être uniques du point de vue bibliographique, qui peuvent modifier une image reproduite, ou qui peuvent exiger une modification dans la méthode normale de filmage sont indiqués ci-dessous.

1	Coioured covers / Couverture de couieur	Coloured pages / Pages de couleur
	Cover democrad /	Pages damaged / Pages endommagées
	Covers damaged /	
J	Couverture endommagée	Pages restored and/or laminated / Pages restaurées et/ou pelliculées
	Covers restored and/or laminated /	
	Couverture restaurée et/ou peiliculée	Pages discoloured, stained or foxed /
	Covortitio missing / Le titre de covuerture monque	Pages décolorées, tachetées ou piquées
	Cover title missing / Le titre de couverture manque	
		Pages detached / Pages détachées
	Coloured maps / Cartes géographiques en couleur	
		Showthrough / Transparence
	Coloured ink (i.e. other than blue or black) /	
	Encre de couleur (i.e. autre que bleue ou noire)	Quality of print varies /
		Qualité inégale de l'impression
	Coloured plates and/or illustrations /	adame megale de l'impression
	Planches et/ou illustrations en couleur	
		Includes supplementary material / Comprend du matériel supplémentaire
	Bound with other material /	
]	Relié avec d'autres documents	Pages wholly or partially obscured by errata slips, tissues, etc., have been refilmed to ensure the best
	Only edition available /	
	Seule édition disponible	possible image / Les pages totalement ou
	Seule edition disponible	partiellement obscurcies par un feuillet d'errata, une
	The second s	pelure, etc., ont été filmées à nouveau de façon à
	Tight binding may cause shadows or distortion along	obtenir la meilleure image possible.
	interior margin / La reliure serrée peut causer de	
	l'ombre ou de la distorsion le long de la marge	Opposing pages with varying colouration or
	intérieure.	discolourations are filmed twice to ensure the best
		possible image / Les pages s'opposant avant des
	Blank leaves added during restorations may appear	colorations variables ou des décolorations sont
	within the text. Whenever possible, these have been	filmées deux fois afin d'obtenir la meilleure image
	omitted from filming / II se peut que certaines pages	possible.
	blanches ajoutées lors d'une restauration	possible.
	apparaissent dans le texte, mais, lorsque cela était	
	possible, ces pages n'ont pas été filmées.	

This item is filmed at the reduction ratio checked below / Ce document est filmé au taux de réduction indiqué cl-dessous.

Additional comments /

Commentaires supplémentaires:



The copy filmed here has been reproduced thanks to the generosity of:

**Hamilton Public Library** 

The images appeering here are the best quality possible considering the condition end legibility of the original copy and in keeping with the filming contract specificatione.

Original copies in printed paper covers are filmed beginning with the front cover and ending on the last page with a printed or illustrated impression, or the back cover when appropriete. All other original copies are filmed beginning on the first page with a printed or illustrated impression, and ending on the last page with a printed or illustrated impression.

The last recorded freme on each microfiche shell contain the symbol  $\longrightarrow$  (meening "CON-TINUED"), or the symbol  $\nabla$  (meening "END"), whichever epplies.

Meps, plates, cherts, etc., mey be filmed et different reduction retios. Those too lerge to be entirely included in one exposure era filmed beginning in the upper left hend corner, left to right and top to bottom, es meny frames es required. The following diegrams illustrete the method: L'exemplaire filmé fut reproduit grâce à la générosité de:

**Hamilton Public Library** 


Les images sulvantes ont été reproduites svec le plus grand soin, compte tenu de la condition at de la netteté de l'exemplaire filmé, at sn conformité avec les conditions du contret de filmage.

Les exemplaires origineux dont le couverture en papier est imprimée sont filmés en commençant par le premier plat et en terminant solt per la dernière page qui comporte une empreinte d'Impression ou d'Illustretion, solt per le second plet, selon le cas. Tous les sutres exempleires origineux sont filmés en commençent per le première page qui comporte une empreinte d'Impression ou d'illustration et an tarminent per la dernière page qui comporte une telle empreinte.

Un des symboles suivents apperaîtrs sur la dernière image de cheque microfiche, selon le ces: le symbole → signifie "A SUIVRE", le symbole ♥ signifie "FIN".

Les cartes, plenches, tableeux, etc., peuvent être filmés à des taux de réduction différents. Lorsque le document est trop grend pour être reproduit en un seul cliché, il est filmé à pertir de l'angle supérieur geuche, de geuche à droite, et de haut en bes, en prenent le nombre d'Imeges nécesseire. Les diegrammes suivants illustrent ia méthode.







1	2	3
4	5	6

### MICROCOPY RESOLUTION TEST CHART

(ANS! ond ISO TEST CHART No. 2)





1653 East Main Street Rachester, New York 14609 USA (716) 482 - 0300 - Phone (716) 288 - 5989 - Fax



÷

### THE PROVINCE

of

### **BRITISH COLUMBIA**

### How It Governs Itself

见

Citizens' Research Institute of Canada Toronto Offices: 189½ Church Street





### THE PROVINCE OF BRITISH COLUMBIA

### How It Governs Itself

Report made by the CITIZENS' RESEARCH INSTITUTE of CANADA 's oronto Offices: 189½ Church Street MARCH 1920

### CONTENTS

	Page.
Letter of Transmittal	8
Organisation of the Government of British Columbia	6
The Annual Budget	9
Provincial Revenues	18
Provincial Expenditures	. 20
The Provincial Debt	23
Separation of Funds	89
Conclusion	89
Appendix	40

copl

2

1

ŕ

### LETTER OF TRANSMITTAL

### To the Citizens of the

Ń

**Province of British Columbia:** 

We submit herewith a discussion of some important features of the governmental organization of your Province, together with a statement of its methods of financial control and analyses of its estimated revenue and expenditure for 1920. The latter are, as far as possible, on a comparative basis. No attempt has been made to make either the report, or the study on which it is based, exhaustiv: The report illustrates, rather, the sort of information which the sizens of British Columbia should have at their disposal. Much of the material used was secured from official reports. This was supplemented by information obtained at first hand for the purpose of amplifying and clarifying documentary statements.

In one section of this report an a<sup>+</sup>tempt is made to compare the expenditures of British Columbia, Saskatchewan and Alberta. Using the present British Columbia classification as a basis, every possible precaution was taken in reducing the figures for the other Provinces to the common denominator, but it must not be assumed that the functions which seem to be comparable, actually coincide.

Inter-provincial standardization of providence, accounting methods and departmental organization are desire within so far as this can be attained without interfering with needs and conditions which are peculiar to the various provinces. Easen after standardization has been carried as far as is desirable, there will remain local differences which will always make rigid comparison misleading. Bearing this in mind much can be gained by general comparisons of one province with others as to actual expenditures and revenues, but more particularly to increases in expenditures and revenues over a term of years.

It should be borne in mind that British Columbia differs from the other provinces with which it is compared, in that it directly administers all its natural resources. How far the province benefits financially by this fact would make an interesting subject of inquiry.

The Institute wishes to express its appreciation of the courtesy and fine spirit of co-operation with which its representatives were received by the various public officials interviewed. Without this co-operation the time required in making the study would have been increased.

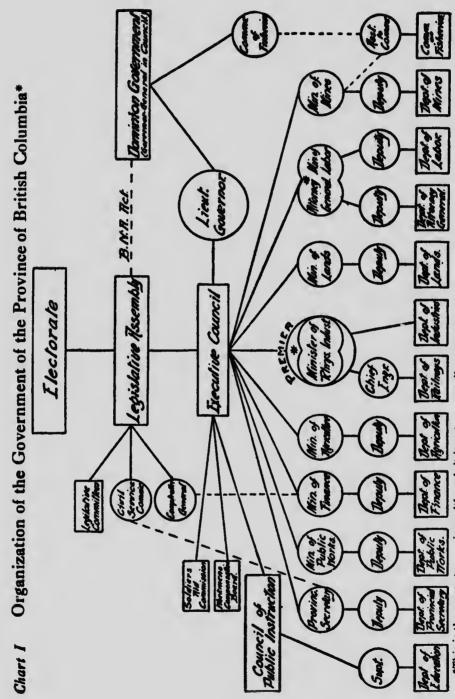
In presenting this report to the citizens of British Columbia, we are desirous that it should be clear in the minds of all that the Citizens' Research Institute of Canada is an organization independent of government, party or special interest and is supported and financed entirely by private citizens. Its purpose is to ascertain the facts with regard to the public business, whether governmental or non-governmental, and to communicate such facts to the citizens in clear, concise form, in the belief that good government and effective public service of all sorts, in the last analysis, depend on informed citizenship. The Institute as a citizen organization, therefore, is not interested in the fortunes of persons or parties, but in the rights and responsibilities of citizens. It is hoped to prepare studies for other provinces along these lines in the near future.

> Respectfully submitted, CITIZENS' RESEARCH INSTITUTE OF CANADA

> > J. E. HOWES, Chief of Survey.

> > HORACE L. BRITTAIN, Director.

Toronto, March 1920.



5

Ń

-

\*This is the present grouping, although it is not necessarily permanent.

### Organization of the Government of British Columbia

### General

The organization of the Government of the Province of British Columbia, as illustrated in Chart I, is similar in its main features to that of the other Provinces in Canada. The Legislative Assembly, which must meet at least once a year, consists of forty-seven members, elected by the people, with a maximum term of office of five years. The Executive Council is appointed from the party in power and has at its head a President, usually the Premier of the Province. This Council is limited by the "B. C. Constitution Act" to eleven members, of whom only eight receive salary as such. The members of the Council act as heads of the various departments of the Government and any member may act as head of more than one department.

### The Comptroller-General

The Comptroller-General, while working in conjunction with the Minister of Finance and the Finance Department, is a permanently appointed official responsible to the Legislative Assembly. It is desirable that this should be so, as it makes the holder of the office, to as great an extent as is possible, independent of the heads of the various departments. This independence is necessary if the duties of such an office are to be carried out effectively. The advantages of the office of Comptroller-General over that of an Auditor, on account of the former's larger powers in connection with the exercise of control over Provincial finances, must be patent to all. The effectiveness of the office is shown conclusively by the great advances which have been made since 1917 in the clearness and arrangement of the official estimates.

### The Civil Service Commissioner

The Civil Service Commissioner is also responsible to the Ligislative Assembly. This position is an important one since it is only by the appointment of employees according to merit, with the proper grading and standardization of salaries, that conditions leading to satisfactory service can be obtained. One person with a comprehensive knowledge of the workings of every department, the number of employees with their positions, etc., should also be able, by assisting in a proper co-ordination of all branches, to eliminate any unnecessary duplication of duties. ÷

ŧ

In working towards this end, a chart of the organization of each Department, such as we have drawn for the Department of Agriculture—Chart II—would be of great assistance. We understand that the Civil Service Commissioner has this in mind, but owing to pressure of reorganization duties has been unable, as yet, to carry it out completely.

We would also suggest that, when all such organization charts are completed, the head of each department be supplied with a chart of his department. This graphic aid would be of assistance to him in exercising departmental control and management.

### Department of Education

We understand that the Department of Education, with the Superintendent of Education as its executive head, is not represented directly in the Government by a Minister of Education, but that the Superintendent is responsible to the Council of Public Instruction, which consists of the members of the Executive Council.

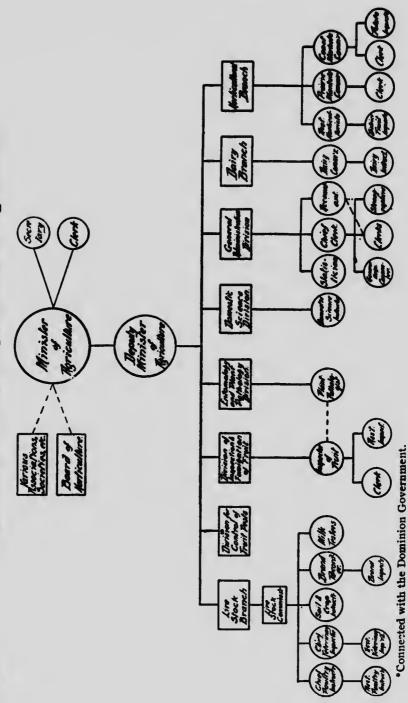
If the Superintendent is granted large powers of initiative and, in the eyes of the public, is looked upon as the actual head of the Department, while at the same time ministerial responsibility for the large expenditures of the Department is fully maintained, the British Columbia method of organization is in many respects an ideal one.

### **Purchasing Agent**

1

÷

Another position in the Provincial Government which, although not shown in Chart I, is an important one from the standpoint of economy in administration, is that of the Furchasing Agent. This officer is in the Comptrolling and Audit Branch. It is his duty to supervise and control the ordering and purchasing of supplies, materials, etc. required, not alone by the departments of the Government, but also by the various institutions under its administration. There is no doubt that the holder of such a position, if given scope and independence of action in the performance of his duties, can, by watching the market and by the purchase of supplies in large quat lities, effect large savings for the Province. While in the limited time at our disposal we were unable to study the methods practised by this officer, we would assume, from the manner in which his duties are set forth, that he has been given sufficient authority to perform the same efficiently. In any event, the creation of the position is comparatively recent and time is required for the complete organization of the service.



•

¢

i

đ

í

-

Organization of the Department of Agriculture

Ckart II

### The Annual Budget

### Preparation

.

6

. .

\*

The method of preparing the Annual Budget in British Columbia follows very closely the British procedure. The various departments of the Government prepare their Estimates of Expenditure for the coming year, on typewritten forms supplied for that purpose. (Formerly no uniform system of presenting estimates by the Departments was practised.) They are then presented to the Comptroller-General, who, after checking them as to their correctness, sends them on to the Executive Council. The Executive Council revise the Estimates in consultation with the Comptroller-General, the Minister of Finance and the various heads of departments concerned. After the final revision has been decided upon the Estimates are compiled in the Comptroller-General's office.

Similarly, the Estimates of the Revenue are prepared by the several department heads and presented to the Minister of Finance, who checks them in detail before submitting them to the Executive Council.

Any changes necessitated in the Tax Laws in order to make proposed Revenues and Expenditures coincide as nearly as possible are also considered at this time.

The Estimates of Revenues and Expenditures are then printed and presented by the Minister of Finance to the Legislative Assembly along with the Budget Speech, as soon after the opening of the Annual Session as possible.

The Budget Speech discusses the working out of the financial policy of the preceding year, and sets forth the financial conditions of the Province generally, with a short forecast of the future.

### Passing of the Budget

The Estimates are considered item by item in the Legis' wre and these are much discussed, regardless of the fact that changes the in are seldom made. Intelligent criticism and discussion is possible in British Columbia on account of the form in which the Estimates are presented. The Estimates of the preceding year are placed in a column parallel to those for the coming year, so that any material changes can be seen immediately. When all items have been voted upon, the Budget is incorporated in and passed as "An Act for granting certain sums of money for the Public Service of the Province of British Columbia."

### Execution, Audit and Control.

After the Budget has been accepted by the Legislature, the next important factor in the control of the finances is the method by which the expenditures of the various departments are made and checked.

British Columbia, by replacing the office of Auditor with that of Comptroller-General, has taken a commendable step in this connection.

The expenditures of the various departments are checked and audited by the Comptroller-General's Office before payment is made and in this way a continuous internal audit takes place, in addition to the annual audit. The Comptroller-General also sees that the expenditures of the various departments do not exceed appropriations.

Any dispute between the Comptroller-General and the departments relating to expenditures is dealt with by the Treasury Board, upon appeal from the Comptroller-General's decision.

The method in vogue in British Columbia under which all disbursements of employees in connection with travelling expenses are supervised, acts as a check upon one large item of expenditure and is worthy of comment. A memorandum of these disbursements must be sent in, in detail, accompanied by a weekly report, to the Department concerned, which files the report and, after approval, passes on the expense voucher to the Comptrolling and Audit Branch for payment.

There is a Public Accounts Committee, composed of representatives of both sides of the House, which deals with such matters as it may see fit in connection with the finances of the Province.

### Form of Budget

(a) The general form in which the Estimates of Revenue and Expenditure are now presented is, we think, an excellent one. The practice of setting up the Revenue and Expenditure under the various departments has many good features. It brings home to the general public the cost of operation of each one and places the responsibilities in connection therewith where they belong, i.e., on the department head. Formerly the classification used meant very little to the average citizen. Items were so divided that it was very difficult, even with a large expenditure of time on the part of any one interested, to glean the exact cost of operation of any one department. Under the present classification this can be ascertained at once.

ŧ

Another innovation which is greatly to be commended is the placing of the estimated Revenues and Expenditures for each item, for the previous year, in a column parallel to the estimate for the current year. The advantages of this are so obvious as to scarcel, · ire mention. It makes intelligent comparison and criticism possible and if there are any large increases in items they can be discerned at once. The ordinary citizen can also understand the statements. This cannot do otherwise than create interest, and it is only through the interest and co-operation of the citizens that democratic government can hope to operate successfully. These itemized and comparative estimates of expenditure should also act as a check on any tendency which may arise toward extravagance on the part of provincial departments.

(b) Placing of Actual Revenue and Expenditure for Previous Year in Parallel Column: If the actual revenue and expenditure for the preceding year were printed in columns parallel to the estimated revenue and expenditure for such year, a further improvement would be effected. We understand this is not practicable at the present time, but suggest that steps be taken to make it so as soon as possible. Statement I, relating to the Attorney-General's Department 1918-19, illustrates what the revenue form would look like with the proposed addition of Actual Revenue. The estimated expenditure form would be similarly arranged.

### Statement I

TROVINGEN	JI DRIIIDI	I GODOMD.	
Estimat	ed Revenue	1918-19	
General's Department			

PROVINCE OF BRITISH COLUMBIA

A	Concerle	Department
A ttora #		LITERING

Estimated Revenue 1917–1918	Actual Revenue 1917–1918	Service	Estimated for Fiscal Year 1918–1919
\$	\$ 1,210.00	Dog Licenses	\$ 1,000
35,000	52,199.00	Fees for Incorporation of Joint	
00,000		Stock Companies	35,000
17,010	17,280.57	Fees from Moving Picture Act	17,360
120,000	193,256.50	Fees under Motor Traffic Regula-	
120,000	170,200.00	tion Act	150,000
20,000	28,065.52	Fines and Fees of Court	20,000
55,000	65,487 50	Game Licenses	60,000
180,000	166.644.48	Land Registry Fees.	150,000
60,000	55,615.35	Law Stamps	50,000
10.000	9,983.69	Reimbursements for Keep of	
10,000	9,900.09	Prisoners	10,000
40.000	20,535.25	Trade Licenses	
40,000	17.199.93	Prohibition Act.	
	- ,	Miscellaneous	1,000
		Mischaneous	
\$537,010	\$627,477.79	TOTAL	\$514,360

This practice is recognized as a sound one by public financiers and has been in vogue in the presentation of estimates of revenue for some years in the Province of Quebec. Some of its advantages are as follows:

1. It supplies a real basis for making accurate estimates, by presonting the experience of the year just closed.

The making of a sound and accurate estimate is of great impolance. Inaccuracies tend, on the one hand, to cause operation ' / deficit, through over-estimating revenues, or under-estimating expenditures, or, on the other hand, to piling up a surplus, by reverse methods. Neither of these conditions is in the public interest. The former throws responsibilities on future years which should be borne by the current year, while the latter extracts from the taxpayer, and piles up in the Treasury, money which the taxpayers should be using in the development of their own businesses for the present and future benefit of the Province. A large surplus also creates a tendency towards over-expansion and extravagance.

2. It gives a better basis for comparison and discussion than the column which shows only the estimated expenditures for the preceding year.

Statement II., which follows, illustrates the degree of accuracy with which Estimates of Revenue and Expenditure have been made during a period of five years. This would lead one to conclude that the basis on which the estimates have been compiled has not been as good as it might be. It is interesting and encouraging to note that the actual expenditure was always less than the estimated.

### Statement II

### **PROVINCE OF BRITISH COLUMBIA** Difference in Estimated and Actual Revenue and Expenditure For the Five-Year Period: 1913-14 to 1917-18 (Incl.)

Year		REVENUE*			Expenditure†	
Ital	Estimated	Actual	Difference	Estimated	Actual	Difference
1913–14 1914–15 1915–16 1916–17 1917–18	6,994,615 5,844,015	\$10,398,381 7,871,375 6,193,560 6,799,958 8,755,885	\$ 152,296 2,092,540 751,055 955,943 1,022,440	10,802,802 10,689,233	11,942,667 9,880,662 9,079,317	\$1,878,658 1,596,653 922,140 1,609,916 695,014

\*These figures do not include Interest on Investment of Sinking Funds. †These figures do not include Sinking Funds chargeable to Investment Account.

### **Provincial Revenues**

At the time of writing this report no Public Accounts giving the actual revenue and expenditure, under the new system, had been published. The 1920 Estimates were, therefore, selected as a basis for this study. When the Public Accounts for 1919 appear they will presumably follow the form of the Estimates.<sup>•</sup> The Estimates are, therefore, as valuable for illustrative purposes and have the advantage of being for a year later.

### Grouping of Revenue According to Source

The Revenue is set up by departments and each item listed under its department. A grouping of the various revenues under each department according to their nature or source should prove of value. Statement III, subdividing the Estimated Revenue of the Department of Finance for the year 1919-20 in this manner, illustrates the point:

### Statement III

4

4

DEPARTMENT OF FINANCE.			
Subsidies, etc., from the Dominic		04	
Interest		00	
Subsidy to Government and		00	
Legislature			
Grant per Capita (392480)			
For Lands Conveyed	100,000		623,135 06
Public Domain-			020,100 00
Coal and Coke Tax	\$ 200,000	00	
Mineral Tax			
Rents			
Rents	30,000		388,000 00
Fees-			100,000 00
Probate Fees	\$ 75,000	00	
Tax Sale Deeds			
THA OBIE Decus	000		75,500 00
Taxes			10,000 00
Amusement Tickets Tax	\$ 220,000	00	
Income Tax			
Personal Property Tax			
Poll Tax			
Real Property Tax			
Succession Duties			
Tax-Wild Lands, Coal and			
Timber Lands		00	
Taxes on Unworked Crown-			
Granted Mineral Claims.		00	
Granted Mineral Contino.			4,930,000 00
Miscellaneous-			
Interest (Misc.)	\$ 75,000	00	
Dykes Assessment Act			
Revenue Service Refunds			
Sale of Government Property.			
Miscellaneous			
			131,580 07
		-	\$6,148,215 13

Statement IV. gives a comparison of the Revenues of the Province under this classification for the period since 1909-10.

\*The Public Accounts for 1918-19 have since come to hand and are in the form expected.

Statement IV

## Comparison of Receipts for Period 1909-16-1919-20. PROVINCE OF BRITISH COLUMBIA

Classified According to Source.

Year	Subsidies from Government	Income, Public Domain†	Feer	Texes	Miscellancous	Totalsx
1909-10	76.	2	969	573.	\$320.645.58	\$ 8,818.596.28
1910-11	76.	5,235,641.72	1,515,871.26	299	495,079.31	10,430,968.42
1912-13	732,489,46	4, 330, 330. 34 5, 393, 885, 27	1.781.801.70	3,234,122.80	723,189,94	10,677,762.71
1913-14	35	4,140,264.57	1.746.127.42	465.	391.388.54	10.398.381.10
1914-15.	135.	2,949,055.86	8	415.	411,368.77	
1915-16.	135.	2,192,076.05	299	۰.	355,949.63	6,193,560.60
1916-17.	135.	2.672.773.37	192.	614.	330.242.76	
1917-18	135.	2,949,826.84	272.	594.	407,055.92	
1918-19 (Est.)	135.	2,339,100.00	750.	000	348,070.07	
1919-20 (Est.)	135.	2,440,600.00	075.	8	445,580.07	9, 795, 390. 13

A great deal of this was not properly revenue, but proceeds from the mile of assets.

x1)ocs not include Interest on Investment of Sinking Funds. \*Includes \$30,000 Grant Dominion Government for Agricultural Education.

•

|

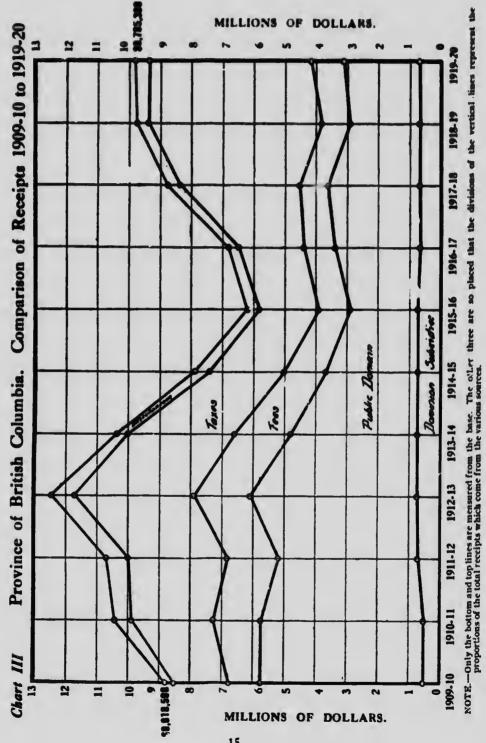
•

1

•••

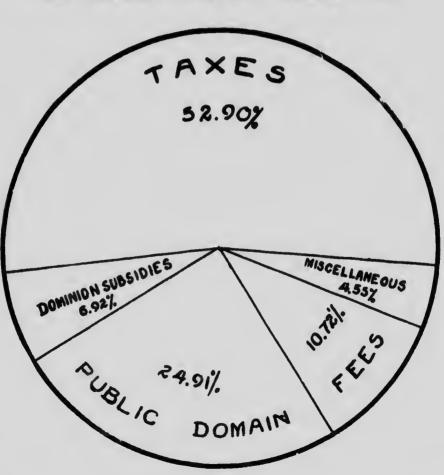
۴

•



Reference to Chart III., which illustrates the variation in amounts raised under these headings in that period, shows that the so-called Revenue from the Public Domain has decreused to a large extent, due mainly to the decrease in receipts from Land Sales which are really not revenue, but proceeds from the sale of assets. The Revenue from Taxes, on the other hand, has largely increased, due to the increased revenue derived from the Income and Poll Tax. Chart IV, "Where It Comes From", illustrates the division of the Estimated Revenue for 1920, according to source.

Chart IV



The Revenue-Where It Comes From

### Income and Poll Tax

CA.

1

)

4 1

5 1

Statement V. shows that while the revenue derived from the Ir ome and Poll Tax in 1909-10 was but 2.2% of the total revenue, it h d risen in 1917-18 to 11.4%, and in 1919-20 was estimated at 16.8%. See Chart V. The amount paid per capita, under this heading, has risen from 48 cents in 1909-10 to an estimated \$4.71 in 1919-20. British Colu. bia is, with one exception, the only Province in Canada obtaining revenue from this source.

Statement V

### PROVINCE OF BRITISH COLUMBIA

### Comparison of Receipts from Income and Poll Tax-With Total Receipts. Period 1909-10 to 1919-20.

	Track Develope	Receipts from 1 Poll Tr	Receipts from Income and Poll Tax	
Year	Total Receipts	Amount	Per Capita	Poll Tax of Total
1909-10	\$ 8,818,596.28	\$ 190,984.16	1 8 48	2.2%
1910-11	10,430,968. 2	192,924.78	49	1.8
1911-12	10.677.762.71	240,731.63	.61	2.2
1912-13	12.436.027.72	280,302.88	72	2.2
1913-14	10.398.381.10	348,452 03	88	3.3
1914-15	7.871.375.10	428,708.25	1 09	5.4
1915-16	6,193,560.60	32, 287.80	84	5.3
1916-17	6,799,958.30	296.801.75	75	4.3
1917-18	8,755,885.00	1,000,1-8.25	2.55	11.4
1918-19 Est.	9.730.055.13	2,515, ( ).00	6.41	25.9
1919-20 Est.		1,850,000.00	4.71	18.8


(Based on Official Reports.)

\*Includes \$20,000 from Dominion Government for Agricultural Education.

NOTR .- No Reiurn from Poll Tax until 19:7-18.

An income tax is a fair method of taxation only when the machinery for levying such a tax is perfected, otherwise it is a burden placed on a limited class of citizens whose incomes are readily ascertainable. The City of Vancouver is now suggesting that it also be permitted to use this source of revenue. In order to prevent such a tax from becomin, intolerable in British Columbia duplication of machinery must be avoided. An arrangement should be made with the Dominion Government for the establishment of joint machinery to collect income taxes, the proceeds of such taxation being divided between the different governmental units according to a prearranged plan.

Chart V



### Ear-marking Revenue Received from the Sale of Capital Assets.

While the Estimates now give a nominal separation of Current and Capital Revenue, this his not been followed to its logical conclusion. It is, we think, in the interests of all that any revenue derived from the sale of Capital Assets should be used only for Capital Expenditures. The following are some of the items listed in the Current Revenues 1919-20 which may be considered in this light:

Coal and Coke Tax. Mineral Tax. Sale of Government Property. Land Sales. Timber Sales.	150,000 3,000 4,000 50,000 150,000	00 00 00 00 00
Timber Licenses	1,150,000	00
Total	1,707,000	00

Inasmuch as it might be contended that timber sold either directly or indirectly through licences, leases, etc. is being replaced to a certain extent by natural growth, it is possible that a portion of the money derived therefrom should be credited to Current Revenue. The balance at least, however, should be car-marked and placed in a fund to be used for Capital Expenditures only. The policy of defraying current expenses out of the revenue derived from the sale of the capital assets, if pursued to any great extent, can only lead to difficulties at a future date.

It may be contended that at the present time sufficient expenditures of a capital nature are made from current revenue to offset such sums as those mentioned above. If so, the clear separation of such items on both sides should cause no embarrassment and would serve to make the matter clear to the general public. A clear separation between capital receipts and payments and revenue receipts and payments is the only safe method, as well as the only method which makes an accurate and clear statement possible.

1

- 5

It might be noted that Manitoba has lately placed a law on the Statute Books making compulsory the separation of such receipts and their use for capital purposes only. A copy of this law is to be found in the Appendix.

### Separation of Item "Interest on Investment of Sinking Funds"

The practice of listing the interest derived from the "Investment of Sinking Funds" under Current Revenue Account is one which should be discontinued. This is offset, in the Capital Expenditures, by an item of equal amoun listed "Investment of Dividends on Loans," but we cannot see that this makes the transaction clear to the ordinary eitizen. While we are informed that this money really remains in the Trustees' hands and that the above is simply the method of journalizing the same, we are of the opinion that "Interest on Investment of Sinking Funds" should not appear under Current Revenue, but should be shown in a separate statement showing the condition of the Sinking Funds.

### Provincial Expenditures

### Form of Presentation

The form in which the Estimated Current Expenditure of the Province is presented follows closely that of the form used in connection with the Revenue. The Expenditure is listed under the department of the Government to which it belongs. It is further subdivided, under the Department, into Salaries and Expenses. Expenses are, in turn, classified under supplies, maintenance and repair of buildings, fuel, light, water, travelling expenses, etc. This subdivision is a good one and, while it has not yet been followed out as closely as might be in all departments, it is well carried out considering the time in which the system has been in operation.

### Division of Expenditures on Current Account According to Objects Purchased

It is possible, from the subdivision given, to make, with a fair degree of accuracy, an sualysis of expenditures according to objects <u>purchased</u>. Statement VI presents the Estimated Expenditure on Current Account for the year 1919-20 on this basis, set out according to departments. See Chart VI—"How it Goes."

Over one-quarter of the total annual current expense of the Province is incurred on account of "PERSONAL SERVICES," i.e. for Salaries and Wages. This illustrates how largely the personal equation enters into the problems of Provincial Government. While the Civil Service Commissioner has by no means control over all employees of the Government, this portion of Statement VI indicates the tremendous importance of the Commissioner's work.

"OTHER SERVICES" amounts to 4.46% of the total. This includes all such items as telephones, telegrams and other communication services, advertising and publicity, and travelling expenses. This latter, according to the Estimates, will amount to about \$300,000 for the year 1919-20.

"SUPPLIES" includes heat, light and power, clothing, provisions and all other supplies, and amounts to 7.23% of the total expenditure. From this some idea can be gleaned as to the importance of the work of the Purchasing Agent.

"UPKEEP AND DEPRECIATION OF STRUCTURE AND EQUIP-MENT" amounts to a little over 17%. An item of \$1,613,879.00 in the Estimates of the Department of Public Works for maintenance and repairs of roads, streets, bridges and wharves, accounts for the major portion of this item. Such items as rent, insurance, and taxes, are included under this heading, as well as ordinary repairs and renewals of equipment. While certain items may be regarded as in lieu of depreciation, apparently no amount covering depreciation is formally written off.

Statement VI.

4

### PROVINCE OF BRITISH COLUMBIA What Is To Be Purchased 1919-1920

4

# An Analysis of the Expenditures on Current Account\* by Objects Purchased.

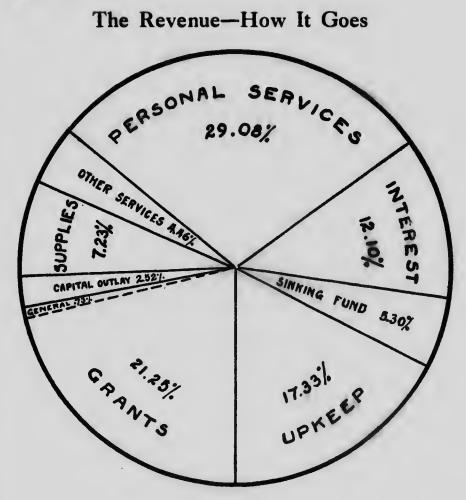
CADITAL	OUTLAY	\$1,000.00 15,000.00 10,400.00	\$295,439.89	
	Unclassi- fied	\$ 500.00 18,220.00 66,265.00	\$84,985.00	
	Grants	\$96,900.00 43,650.00 1,053,500.00 151,500.00 5,000.00 1,131,050.00	\$2,489,600.00	
	Sinking Fund	,393,830 62 \$630,490.00 24,125.00	\$630,490.00	01 021 112 01
SES	Interest	24,125.00	1,417.955.62	
EXPENSES	Upteep and Depre- ciation of Structures and Equipment	250.00 250.00 7,850.00 64,175.00 64,175.00 64,175.00 33,260.00 33,260.00 33,260.00 3,000.00 1,695,220.00 1,695,220.00	50 \$521,839.00 \$846,481.00 \$2,030,188.00 \$1,417.955.62 \$630,490.00 \$2,489,600.00 \$84,985.00 \$295,439.89	
	Supplies	<ul> <li>\$ 5,450.00</li> <li>1,550.00</li> <li>37,500.00</li> <li>37,500.00</li> <li>37,500.00</li> <li>37,500.00</li> <li>3600.00</li> <li>406.00</li> <li>406.00</li> <li>36,465.00</li> <li>38,092.00</li> <li>4,950.00</li> </ul>	\$846,481.00	
	OtherServices main. ly Transportation. Telegraph	<b>5</b> , 7,000,00 <b>5</b> , 1,500,00 <b>36,240,00</b> <b>36,240,00</b> <b>34,100,000</b> <b>34,100,000</b> <b>34,100,000</b> <b>34,100,000</b> <b>19,400,000</b> <b>19,400,000</b> <b>20,150,000</b> <b>37,600,000</b> <b>37,600,000</b> <b>37,600,000</b> <b>37,600,000</b> <b>37,600,000</b> <b>37,600,000</b> <b>37,600,000</b> <b>37,600,000</b> <b>37,600,000</b> <b>37,600,000</b> <b>37,600,000</b> <b>37,600,000</b> <b>37,600,000</b> <b>37,700,000</b> <b>37,700,000</b> <b>37,700,000</b> <b>37,700,000</b> <b>37,700,000</b> <b>37,700,000</b> <b>37,700,000</b> <b>37,700,000</b> <b>37,700,000</b> <b>37,700,000</b> <b>37,700,000</b> <b>37,700,000</b> <b>37,700,000</b> <b>37,700,000</b> <b>37,700,000</b> <b>37,700,000</b> <b>37,700,000</b> <b>37,700,000</b> <b>37,700,000</b> <b>37,700,000</b> <b>37,700,000</b> <b>37,700,000</b> <b>37,700,000</b> <b>37,700,000</b> <b>37,700,000</b> <b>37,700,000</b> <b>37,700,000</b> <b>37,700,000</b> <b>37,700,000</b> <b>37,700,000</b> <b>37,700,000</b> <b>37,700,000</b> <b>37,700,000</b> <b>37,700,000</b> <b>37,700,000</b> <b>37,700,000</b> <b>37,700,000</b> <b>37,700,000</b> <b>37,700,000</b> <b>37,700,000</b> <b>37,700,000</b> <b>37,700,000</b> <b>37,700,000</b> <b>37,700,000</b> <b>37,700,000</b> <b>37,700,000</b> <b>37,700,000</b> <b>37,700,000</b> <b>37,700,000</b> <b>37,700,000</b> <b>37,700,000</b> <b>37,700,000</b> <b>37,700,000</b> <b>37,700,000</b> <b>37,700,000</b> <b>37,700,000</b> <b>37,700,000</b> <b>37,700,000</b> <b>37,700,000</b> <b>37,700,000</b> <b>37,700,000</b> <b>37,700,000</b> <b>37,700,000</b> <b>37,700,000</b> <b>37,700,000</b> <b>37,700,000</b> <b>37,700,000</b> <b>37,700,000</b> <b>37,700,000</b> <b>37,700,000</b> <b>37,700,000</b> <b>37,700,000</b> <b>37,700,000</b> <b>37,700,000</b> <b>37,700,000</b> <b>37,700,000</b> <b>37,700,000</b> <b>37,700,000</b> <b>37,700,000</b> <b>37,700,000</b> <b>37,700,000</b> <b>37,700,000</b> <b>37,700,000</b> <b>37,700,000</b> <b>37,700,000</b> <b>37,700</b> <b>37,700</b> <b>37,700</b> <b>37,700</b> <b>37,700</b> <b>37,700</b> <b>37,700</b> <b>37,700</b> <b>37,700</b> <b>37,700</b> <b>37,700</b> <b>37,700</b> <b>37,700</b> <b>37,700</b> <b>37,700</b> <b>37,700</b> <b>37,700</b> <b>37,700</b> <b>37,700</b> <b>37,700</b> <b>37,700</b> <b>37,700</b> <b>37,700</b> <b>37,700</b> <b>37,700</b> <b>37,700</b> <b>37,700</b> <b>37,700</b> <b>37,700</b> <b>37,700</b> <b>37,700</b> <b>37,700</b> <b>37,700</b> <b>37,700</b> <b>37,700</b> <b>37,700</b> <b>37,700</b> <b>37,700</b> <b>37,700</b> <b>37,700</b> <b>37,700</b> <b>37,700</b> <b>37,700</b> <b>37,700</b> <b>37,700</b> <b>37,700</b> <b>37,700</b> <b>37,700</b> <b>37,700</b> <b>37,700</b> <b>37,700</b> <b>37,700</b>	\$521,839.00	
	Personal Services	<ul> <li>\$ 86,800.00</li> <li>\$ 86,800.00</li> <li>\$ 92,844.00</li> <li>\$ 578,298.00</li> <li>\$ 578,298.00</li> <li>\$ 574,934.00</li> <li>\$ 574,934.00</li> <li>\$ 575,582.00</li> <li>\$ 11,216.00</li> <li>\$ 60,184.00</li> <li>\$ 757,582.00</li> <li>\$ 13,962.00</li> <li>\$ 757,582.00</li> <li>\$ 13,962.00</li> </ul>		RECONCILIATION
	AMOUNT	\$ 100,000.00 2,042,540.62 2,042,540.62 2,71,334.00 977,334.00 16,955.00 866,001.00 103,880.00 2,331,880.00 2,092,874.00 2,092,874.00	\$11,721,603.01 \$3,404,624	R
	DIVISION	Legislation Premier's Office Public Debt Dept. of Agriculture Dept. of Atty. General. Dept. of Education Dept. of Fisheries Dept. of Fisheries Dept. of Labour Dept. of Mines. Dept. of Mines. Dept. of Public Works. Dept. of Public Works.	TOTAL	

The annual payments on account of Sinking Funds, and the instalment on mortgage of the B. C. House, London, are included here as being properly chargeable to Current Account.

Total, as above ....

\$11,071,113.01 620,790.00 9,700.00 20,000.00

Expenditure—Current Account as per Estimates Sinking Fund Charges Instalment, Mortgage, B.C. House Dominion Govt. Grant, Agricultural Education \$11,721,603.01



ł

4

à

Chart VI

9

"INTEREST ON BORROWED CAPITAL" is a large factor in the Annual Budget and is estimated in 1919-20 at about 12.10%. As most of the debt on which this interest is paid has still a considerable term of years to run before it is repaid, this item is likely in the future to increase rather than diminish.

The remarks made concerning "Interest on Borrowed Capital" apply with equal force to "SINKING FUND," which amounts to 5.30% of the Annual Budget in 1919-20. The annual instalment on the mortgage on the British Columbia House, London, amounting to \$9,700, has been included in this amount.

The Province expects to pay out in 1919-20 about \$2,500,000, or 21.25% of its total expenditure, in "JRANTS." Over \$1,000,000 of this amount is made up of Educational Grants. Hospitals and Charities, Grants to the Soldiers' Aid Commission and to the University of British Columbia, all listed under the Provincial Secretary's Department, account for over another \$1,000,000.

"MISCELLANEOUS" is made up from sundry items, such as Exchange, Bank Charges and other expenses which cannot be allocated under more specific headings.

We have estimated that about 2.52% of the total listed under Current Account can be classed as "CAPITAL OUTLAY" made from revenue funds. This is entirely outside of and should not be confused with the Capital Account as shown in the official estimates.

### Listing of Grants to Civil Servants, Bonuses, etc. Under "Department of Provincial Secretary-Miscellaneous"

Under "Department of Provincial Secretary-Miscellaneous," we find the following items:

- (1) Grants to Civil Servants and Employees on Military Duty. \$ 50,000
- (2) Salaries of Civil Servants and Employees Returning from

### \$250,000

We suggest that these items be allocated to the Departments to which such Civil Servants belong. It could be argued that this would not be a fair division as far as items (1) and (2) are concerned, inasmuch as it would be showing increased expenditures for any of the departments which had a large number of employces doing military duty. This argument carnot, however, apply to item (3) and we think that, in order to show correctly the exact expenditure of the various departments, this amount should be properly allocated under the subdivision of "Salaries" as a form of payment for personal services.

### Transference of Annual Payments on Account of Sinking Fund from the Capital Account to the Current Account.

As yet the Province docs not seem to to have established depreciation accounts. At least no depreciation items appear in the statement of Expenditures of the Province. While it is theoretically correct to classify Sinking Fund Expenditures as Capital Expenditures (made out of income) as at present, it would seem desirable to consider Sinking Fund Expenditures as in lieu of depreciation and to classify them, therefore, as current expenditures, at least until such time as complete depreciation accounts have been set up.

### Comparison of Expenditures Over a Period of Years

As previously mentioned, in the year 1918-19 a change was made in the manner of setting up the Provincial Accounts. This renders a comparison of expenditures over a term of years extremely difficult. It was at first thought that it would be possible to allocate the expenditures of the last two years under the divisions previously used. It developed, however, that these divisions were extremely complicated and in reality meant very little. Many salaries which would ordinarily be looked for under the heading of "Civil Government (Salaries)" were given under "Public Institutions (Maintenance)" or under "Miscellaneous." On the other hand, divisions such as Education did not include all expenditures made under that department. Even an approximate comparison under the old division was, therefore, impossible.

The expenditures as listed in the Public Accounts for the years 1911 and 1915 were, however, transferred to correspond with the divisions or departments under which expenditures are now listed. This was done with a great deal of care and while, in all eases, it may not be exact to the dollar, it is as fairly divided as was possible under the eircumstances. Each item was considered separately and allocated to the department and function under which it is at present. For the years 1919 and 1920 the Estimates of Expenditures were used, since at the time of compilation no Public Accounts had deen issued under the new system.\* These figures are set forth in Statement VII. and illustrated in Charts VII. and VIII. This statement follows in every detail the present method of presenting expenditures, so that "Public Debt", as set up, does not include the Annual Sinking Fund Payments. This, however, is not to be taken as a reversal of our position that such Sinking Fund Payments should be included.

It will be seen from Statement VII. and Chart VII. that during this period of 1911-1920 there has been very little change in the cost of "LEGISLATION," or expenditure in the "PREMIER'S OFFICE." Expenditures in the "DEPARTMENT OF FISHERIES" have also shown very little variation. There has been but little increase recently in the expenditures of the "DEPARTMENT OF AGRICULTURE" for, while this shows a percentage of increase of about 75 per cent. during the period, the expenditures for 1920 are less than those for the same Department in 1915. The newly-established "DEPARTMENT OF LABOR" has shown a large increase, due mainly to its expenditure in connection with the various employment bureaus.

The expenditure on "PUBLIC DEBT" shows an increase during the period of 313.47 per cent. While this increase was very rapid until 1919, there is little difference between that year and 1920. The causes

<sup>\*</sup>Since this was written, Public Accounts for 1918-19 have been received. While there are some differences as to the amounts spent by each department from those given in the estimates, this in no way materially affects the percentage in our result.

Statement VII

## PROVINCE OF BRITISH COLUMBIA


A Comparison of Expenditures for the Years Ending March 31st, 1911, 1915, 1919 (Est.), 1920 (Est.)

60
-
-
6
8
-
-
-
4)
-
$\frown$
-
An I

	1161		1915		1919		1920		Percentage
Department	Amount	% of Total	Amount	% of Total	Amount	Total	Amount	% of Total	1920 over 1911
Public, Debt		4.17	\$787,696.83	6.76		13.63	\$1,412,050.62 100 000 00	12.75	313 47 43.34
Legislation	9.534.10	10	11,285.61	60	12,750.00		13,430.00	9	40.87
Dept. of Agriculture	154,865.96	1.89	308,931.71	2.65	240,201.43	2.31	271,334.00	2.45	2.48
Dept. of Atty. General.	985,647.61	12.04	1,955,028.95	16.80	1,780,990.00	17.22	1,844,540.00	16.67	87.14
Dept. of Finance	417,339.10	5.09	641,459.56	5.50		1.38	121,211.50	0.51	5.27+
Dept. of Fisheries	008 035	12.19	1.473,197.81	12.		7.20	866,001.00	7.82	13.23
Dept. of Labour				:		.27	103,880.00	.95	18 00
Jept. of Mines		:	69,015.50		-	18 77	2.331.880.00	21.07	143.92
Jept. of Prov. Secretary	205,998.84	40.21	3 102 486.89	26.64	1.996.840.	19.31	2,092,874.00	18.90	
Sept. of Railways	-	· ·	71,199.81	•		. 39	42,830.00	. 38	.
TOTAL	\$8,194,802.95	100.00	\$11,642,567 00	100.00	<b>\$8,194,802.95 100.00\$11,642,567 00 100.00\$10,337,343.76 100.00\$11,071,113.01 100.00</b>	100.00	\$11,071,113.01	100.00	
								•	-

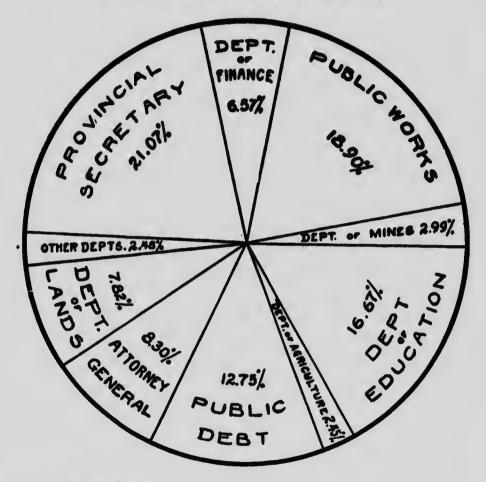
\*Does not include \$300,000 Subsidy to Railways

Chart VII



PROVINCE OF BRITISH COLUMBIA Comparison of Expenditures by Departments 1911-1915-1919 (Est.)-1920 (Est.) Chart VIII





### **\*OTHER DEPARTMENTS:**

Legislation .		.90%
Premier's Office		.10%
Dept. of Fisheries		.15%
Dept. of Labour	•	.95%
Dept. of Railways	•	.38%
		2 48%

for this expansion will be discussed more fully under "The Provincial Debt." "THE DEPARTMENT OF EDUCATION" also shows an increase of 87.14 per cent. for the period. The main reason for the rise is the increase in grants and aids given to schools and school districts by the Province. It should be borne in mind that this does not include the annual grant to the University of British Columbia which, in 1919-20, was estimated at \$285,000. We suggest that this amount should in future be included in educational costs. This expenditure on education is in addition to that made by the various municipalities.

The large increase apparent in the "DEPARTMENT OF MINES" arises mainly through the money which is spent under the "Mineral Development Act" and the "Mineral Survey and Development Act."

"THE PROVINCIAL SECRETARY'S DEPARTMENT" has shown a large and steady increase in its expenditures. These have increased a total of 143.92 per cent. during the period 1911 to 1920. This can be accounted for, to some extent, by the necessary increases in salary to the employees of the various institutions under its super vision. "Grants to Hospitals" have almost doubled in amount during that time. Another factor which must be taken into account is the Annual Grant to the University of British Columbia, which is now allocated to this Department. It also includes various other grants such as salaries to enlisted employees, etc., which were discussed previously.

The great decrease which has occurred in the "DEPARTMENT OF PUBLIC WORKS" current expenditures can be explained, in part, by the fact that until 1917-18 no distinction was made in Public Accounts between Capital and Current Expenditures on Public Works. Capital Expenditures are now separated and not included in the Current Account Statement for the years 1919 and 1920.

Statement VIII. gives the per capita expenditures for the various departments over the same period.

### Statement VIII

### PROVINCE OF BRITISH COLUMBIA Comparison of Per Capita Expenditures by Departments 1911, 1915, 1919 (Est.), 1920 (Est.)

Destroyers	PER CAPITA														
DEPARTMENT	1911	1915	1919 (Est.)	1220 (Est.											
Public Debt	\$ .88	\$2.01	\$3.59	\$3.52											
Legislation	. 17	. 23	. 25	. 26											
Premier's Office	02	. 03	03	. 05											
Dept. of Agriculture	. 39	. 79	. 61	.70											
Dept. of Attorney General	2.29	3.98	2.40	2.35											
Dept. of Education	2.51	4.98	4.54	4.71											
Dept. of Finance	1 07	1 63	1 92	1.87											
Dept. of Fisheries	04	. 06	. 04	.06											
Dept. of Lands	2 55	3 75	1.93	2.23											
Dept. of Labour			08	. 27											
Dept. of Mines.	. 13	. 18	. 85	. 85											
Dept. of Provincial Secretary	2.44	.3, 94	4.93	5.91											
Dept. of Public Works	8.40	7.90	5.06	5.31											
Dept. of Railways		. 17	. 11	. 11											
TOTALS	\$20.89	\$29.65	\$26.34	\$28.20											

### Comparison of Expenditures of British Columbia with Alberta and Saskatchewan.

In Statement IX. the Estimated Expenditures of British Columbia on Current Account for 1918-19 are compared with the Actual Expenditures of Alberta and Saskatchewan on Current Account for a corresponding year, both as to total amount and on a per capita basis. In order to make a comparison possible, the expenditures of Alberta and Saskatchewan have been reduced, in this table, to the division now used in British Columbia. The expenditures of the departments in Alberta and Saskatchewan will not, therefore, be the expenditures of cuch departments as at present Instituted, but appear as if these were fashioned after those of British Columbia. The annual levy for Sinking Funds has been excluded in all, since this is not included at present in British Columbia under Current Account. (In practice, the other Provinces include this in Current Account.)

In Alberta and Saskatchewan the expenditures for the Attorney-General's Department appear high, since the expenditures under the Department of Municipal Affairs are included to correspond with the practice in British Columbia. In reality, in the two former Provinces this is a separate important Department. It will also be noticed that in neither Alberta nor Saskatchewan is there a department corresponding to that of the British Columbia Department of Lands. The former Provinces do not administer all their natural resources as British Columbia does.

This statement shows that on this basis the Estimated Expenditures of British Columbia on Current Account for the year 1918-19 were \$26.34 per capita.<sup>5</sup> The Actual Expenditures of Alberta were \$13.35 per capita, and of Saskatchewan, \$9.92 per capita. If we exclude the expenditure under the Department of Lands in British Columbia (as being attributable to administration of natural resources), amounting to \$1.93 per capita, the per capita expenditure would have been:

British	Col	up	nł	oia					• •							• •					•					•									. 2	24	4	1	
Alberta			• •	• •															•											 						13	3	15	
Saskatel	1ew	an		• •	• •	•	••	•	• •	•	•	•	• •	•	•	• •	•	•	• •	•	•	•	••	•	•	• •	• •	•	•	 •	•			•		9	9	2	

The expenditures caused by the differences in physical features of the Provinces is illustrated by the expenditure under Public Works. This consists to a large extent of expenditure for maintenance and repair of roads, bridges, etc. The per capita for Public Works in British Columbia was \$5.06, compared with \$1.33 in Alberta and \$1.13 in Saskatchewan.

<sup>\*</sup>The Actual Expenditures, since published, give a per capita expenditure on Current Account of \$25.19.

Statement IX

Comparison of Expenditures on Current Account-British Columbia, Alberta and ... atchewan.

Ĵ

Prepared on the basis of the Functions Performed by the Departments of the British Columbia Government.

Division	British Columbia (March 31, 1919)	lumbia , 1919)	Alberta (Dec. 31, 1918)	1918)	Saskatchewan (April 30, 1919)	1919)
	Amount	Per Capita	Amount	Per Capita	Amount	Per Capit
Public Debt	\$1.409.678.08	\$3.59	\$1.060,498.25	\$2.13	\$1,319,209 93	16.12
agielation	101.500.00	25	117.769 32	. 24	141.325.85	~
remier's Office	12.750 00	03	10.547.75	02	11.668.95	05
hat of Acriculture	240 201 43	.61	474,615.07	8	197,004 07	28
Atheney General	941 300 16	2 40	1.333.052.04	2 68	1.375,701.70	1 35
hent of Education	1 780.990 00	+ 25	1.073.037.56	2 16	1,173,290.94	1.70
Dent of Finance	754.035.18	1 92	186,302.90	.38	224,942 47	33
ent of Fisheries	17,175.00	10.				4 9 9
ant of lands	745.218 08	1.93			0 0 0 0 0 0 0 0 0	4
Part of Labour	24.000.00	.08	25,170.31	05	14,723.13	02
lent of Mines	335 504 00	85	51.029.34	. 10		
hant of Provincial Secretary	1 0 1 421 83	4.93	1.613.672.58	3.25	1.596,581.67	2.31
Dest of Public Works	1 940 840 00	5.06	662,111.96	1.33	777.459.95	1.13
Dept. of Railways	41.730.00	.111	24,416.52	.05	25,822.61	. OJ
Total	\$10,337,343.76	\$26.34	\$6,632,223.60	\$13.35	\$6,857,731.27	\$9 92
Population	392.480		496,825		691,000	

30

In order to illustrate clearly how the transferences of expenditures were made in Alberta and Saskatchewan, we have selected the Departments of Agriculture and Education and given the expenditures in detail, according to the functions performed by such departments. These are set out in Statements X. and XI. No special significance attaches to the selection of these departments.

# Statement X

τ.

# Comparison of Expenditures for Agriculture, British Columbia, Alberta and Saskatchewan, 1918-19

Function	British Columbia (Estimated)	Alberta	Saskatchewan
Minister's Office	\$ 11,095.00	\$ 10,916 85	\$ 9,335.87
General Office	46,754.00	37,935 62	40,665 85
Horticultural Branch	49,763.33		
Live Stock Branch	35,680.00	99,842 91	37.548 46
Destruction Noxious Weeds		20,583.79	16,660 64
Agricultural Statistics	3,120,00	4,276.08	15,083 09
Women's Institutes.	6,480.00	7.456.71	
Grants, Agricultural Ass'ns, etc.	39,000.00	143,477 69	73,255 28
Compensation Tubercular Cattle	21,500,00		
Demonstration Farms	25,000 00	76,645.66	
Greater Production Campaign		43.766.68	
Dominion Seed Grain Act		28,680.85	
Miscellaneous	1,809.10	1,032.23	4,454.88
	\$240,201.43	\$474,615.07	\$197,004 07

# Prepared on the basis of the Functions Performed by the British Columbia Department.

# Statement XI

# Comparison of Expenditures for Education British Columbia, Alberta and Saskatchewan, 1918-19.

Function	British Columbia (Estimated)	Alberta	Saskatchewan
General Office	\$ 27,534.00	\$ 87,998.46*	\$ 82.087.42*
Free Text Books	68,556.00	14,964.73	38,171,91
Agricultural Education	9,250.00+	36.585.52	28,798.39
Industrial Education	19,835.00	19.057.62	
Inspection of Schools	44,740.00	80.608.07	130,504.29
Normal Schools	56,875.00	76,833.41	49,395.62
Education, Deaf, Dumb and	0 0,070100	10,000.11	47,575.02
Blind	11,500.00	16,988.91	27,623.76
Grants to Schools	1,395,000.00	667,591.99	736,099.00
Grants to Libraries	500.00		1.470.95
Examinations	13,500.00	39,969.71	35.508.92
School Attendance Act		1,961.99	
Grants, Research.			15,839.37
Educational Survey	• • • • • • • • • • •		13,586.82
Summer Schools	• • • • • • • • • • •	0.150.07	4,606.52
Maintenance and Repairs of	• • • • • • • • • •	9,459.07	
Buildings	135 000 00	-	
Buildings	125,000.00		
Miscellaneous	8,700.00	21,018.08	9,597.97
	\$1,780,990.00	\$1,073,037.56	\$1,173,290.94

Prepared on the basis of the Functions Performed by the British Columbia Department.

\*These amounts contain items for salaries which, in British Columbia, are allocated under the various functions. It was impossible to do this for Alberta and Saskatchewan from the information at hand, so that the amounts are not strictly comparable.

Net expenditure, the grant of \$20,000 from the Dominion Government having been sub-tracted.

# General.

While the Budget Speech of the Minister of Finance discusses at some length the financial policy of the Province, with its past experiences and its future hopes and aims, we would suggest that, as an introduction or appendix to the Public Accounts, explanations of the various aspects of the situation and any changes in methods, etc. during the year, might be set forth by the Comptroller-General or Minister of Finance. Tables on a percentage and per capita basis, along the lines of this report, would, we think, if included in such an introduction or appendix, prove of interest.

# The Provincial Debt

The information given in the Public Accounts in connection with the Provincial Debt is not as full or complete as could be wished for. For instance, an item such as "Loan Act 1917, 5 per cent., due 1st April, 1938 . . . \$200,000," does not convey a great deal to the ordinary citizen. We would suggest that a statement be prepared showing what this money was borrowed for and the use to which it was pit. Something after the nature of Statement XII., which is an attempt to subdivide the Loan Act of 1919 in this manner, might be followed. If this were done for all Loans it would then be possible to allocate the Sinking Fund and Interest Charges according to the use to which the money was put. One would then be able to learn the Gross Debt, Sinking Fund and Net Debt incurred on account of building roads, bridges, etc. This is impossible from the information at present given.

So far as we can learn, no separate statement is published showing in a clear and concise form the Gross Bonded Debt of the Province, the Sinking Funds on hand in connection therewith, and the Net Debt.

Statement XIII. shows the growth of the Bonded Debt of British Columbia from 1912-13 until the present time. This is based on Public Accounts. The amounts given for 1919 and 1920 were taken from the Estimates. The Per Capita Bonded Debt has risen from \$27.40 in 1912-13 to \$70.88 in 1919-20. The greatest annual percentage of increase occurred in 1914-15, although there were large increases in 1915-16, 1916-17 and 1919-20.

The Annual Debt Charges (interest and sinking fund payments) have also increased from \$1.12 per capita to \$4.51 during that time. This is illustrated in Chart IX.

While there is no doubt that a Province with the great and largely undeveloped territory of British Columbia requires large borrowings to assist development, the fact that such amounts must be repaid should also be kept in mind. Posterity should pay its share, but, in effect, posterity to a great extent includes many of us who are here at present. The future always brings its own burdens. British Columbia should, therefore, while having regard for proper expansion, beware of overexpansion. Its ideal should be to pay at least all current expenses out of current funds and, if possible, to keep its Per Capita Net Debt from increasing for a period of years at least.

Added to the Bonded Debt, another feature which costs the British Columbia citizen a substantial amount annually is the "Interest, etc., on Debts on which the Province has Guaranteed Interest or Principal, or Both." This is shown in Statement XIV. The guaranteed debt per capita has risen from \$151.76 in 1912-13 to \$184.10 in 1917-18.

Statemen' XII

# EXAMPLE OF REPORT ON PUBLIC DEBT

	Authoriter. for		Amonte of	Data of	Data of		Annual	Annual Payment	**
	Loan	Purpose of Issue	Debt Issue Maturity Interest Sinking Instal- Total Fund	Issue	Maturity	Interest	Sinking Fund	Instal- ment	Tot
34	B.C. Loan Act, 1919	Trunk Roads, Bridges, Clearing and Improvement of Lands, Better Housing Act	\$1,500,000						
		Land Settlement & Development	1,000,000						-
		Soldiers' Land Act	500,000						
		Water Act	500,000						
		Total	\$3,500,000						

Statement XIII

# PROVINCE OF BRITISH COLUMBIA

•

# Growth of Bonded Debt.<sup>†</sup>

# Based on Public Accounts.

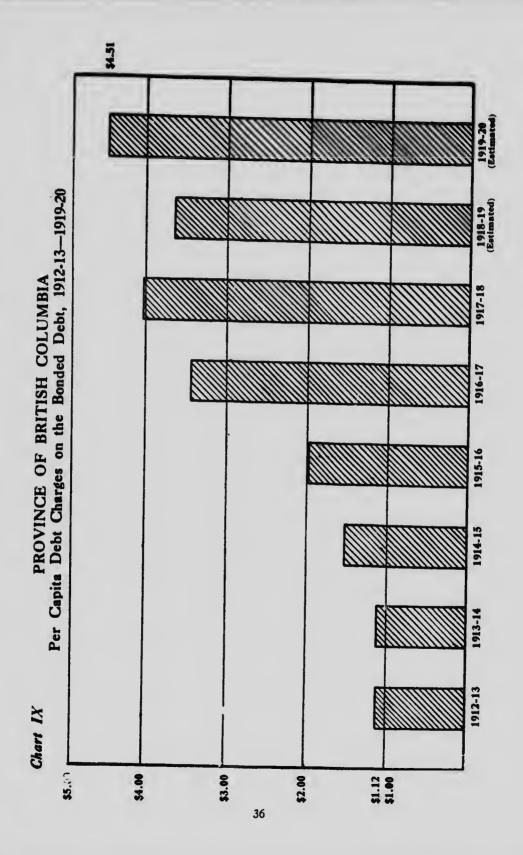
		-			•	INAL TRUNK	CONNUES		
Year	Amount	rer- centage Annual Increase	Per Capita	Interest	Sinking Fund	.Fotal	Annual Increase	Percentage Annual Increase	Per Capita
1912-13	\$10 752 146			\$ 331.335	\$107.796	\$ 439,131			\$1.12
1013-14	10 748 146	04 07.*		330.587	107.796	438,383	748*	. 17	1 12
1014-15	18 023 146	67 69 /0		104.075	107.796	001.871	163,488	37 32	1 54
1015-16	21 153 146	17 37		657,762	107.796	765.558	163,687	27 18	1 95
1016-17	23 427 171	10.75		830.821	508.011	1.338,832	573.274	74.93	3 41
1017-18	23 336 261	30*		880.294	708.472	1.588,766	249,934	18.67	4.05
1918-19 (Fet )	23,526,511	82		908.533x	538,690	1.447.223	141.543*	8 91.	3 69
1919-20 (Est.)	27,816,811	18 24	70.88	1,138,555×	630,490	1,769,045	321,822	22 24	+ 51

T

fIncludes Mortgage on B C. House, London, England, and Dyking Debentures. \*Denotes Decrease.

xIncludes payment a/c of Mortgage, B. C. House.

35



-

ġ,

# Statement XIV

# PROVINCE OF BRITISH COLUMBIA

		Den Carlin	Annual Payments	under Agreeme
Year	Amount	Per Capita	Amount	Per Capita
1912-13	\$59,562,072	\$151.76	\$ 57,321*	\$.15
1913-14	81,882,072	208.63	26,137	.07
1914-15	81.882.072	208.63	20,050	. 07
1915-16	75,207,772	191.62	26,047	. 07
1916-17	74.822.072	190.64	763,665	1.95
1917-18	72,255,405	184.10	907,973	2.32

Showing Debts On Which Interest or Principal, or Both, Have Been Guaranteed, 1913-1918

\*Includes Shuswap and Okanagan.

flu addition to this a Loan was made to the P.G.F for \$1,919,366.

In addition to this amount a Loan was made to the P.G.E. for \$821,222.

Another factor which should be taken into account in connection with the Public Debt is the amount paid annually in "Interest on Account of Temporary Loans." An attempt was made to prepare a table of such sums, but, owing to insufficient information being at hand, it was given up. Such a table, however, if prepared, should prove of interest, since it would illustrate just how much temporary borrowings cost the citizens each year.

In Statement XV. a Comparison of the Gross Bonded Debt of British Columbia, Alberta, Saskatchewan and Quebec, with the Annual Debt Charges of each, is set out. The figure for the Gross Debt of Alberta is not exactly comparable since this includes debentures for Telephones, which are self-supporting. Debt Charges on these are eliminated in that column, however, as is the case with Saskatchewan. This Statement shows British Columbia with Annual Debt Charges of \$3.92 per capita in 1917-18, compared with \$2.19 in Alberta, \$1.61 in Saskatchewan and 94c. in Quebec.

Statement XV

# COMPARISON OF BONDED INDEBTEDNESS

# British Columbia, Alberta, Saskatchewan, Quebec, 1917-1918

-		GROSS BONDED DEBT	DEBT		AMOUNT D	AMOUNT DEBT CHARGES	
Province	Population	Amount	Per Capita	Interest	Sinking Fund	Total	Per Capita
British Columbia Alberta Saskatchewan	392,480 496,825 691,000 2,003,232	\$23,336,261.00 31,500,200.00 26,819,186.56 47,383,366.87	\$59.46 63.47 38.81 23.65	\$ 880,294.00 1,573,866.62	\$ 708,472.00 	\$1,588,766.00 1,087,012.97• 1,171,544.84 1,893,250.33	1

\*If the debt charges borne by the Telephone Account \$448,484.41 were added, the total would be \$1.635,497.38 or \$3.09 per capita.

11f the debt charges borne by the Telephone Department \$310,425.46 were added, the total would be \$1,481,970.30 or \$2.14 per capita.

.

38

# Separation of Funds

The results of the survey lead us to suggest that in place of the present Consolidated Revenue Fund and the Sinking Fund, four separate and distinct funds should be established with separate bank accounts for each fund so as to prevent the possibility of mixing funds intended for one purpose with those intended for other purposes which may conceivably be of an enturely different nature.

These Funds would be as follows:

- 1. A Revenue Fund into which should be received all revenues available for current expenses and out of which should be paid all such expenses together with any capital outlay authorized to be made out of such fund.
- 2. A Capital Fund into which should be received all funds borrowed for capital purposes whether by the issue of debentures or otherwise, together with monies realized from the sale of capital assets and out of which should be made any capital outlay not provided for out of the Revenue Fund.
- 3. A Sinking Fund into which should be received all amounts necessary for the retirement of the debenture debt, such amounts to be invested and eventually used for the retirement of the various issues of debentures.
- 4. A Trust Fund into which should be received any trust monies administered by the Province and out of which payments of such trust monies should be made in accordance with the trust.

The above separation of Funds should be carried into the accounts so that an Annual Balance Sheet may be prepared for each Fund, together with an Income and Expenditure Account and Cash Account for such Funds as may require same. A Consolidated Balance Sheet and Income and Expenditure Account should also be prepared annually, together with other necessary supporting statements.

# Conclusion

If, as pointed out previously, British Columbia makes a point of not spending more on current expenses than can be raised by current revenue, and also sees to it that its Per Capita Net Bonded Debt is not materially increased, there appears to be no real reason, as far as the Institute could discover from this very limited study, why taxation, at least per capita, should be increased. There is no doubt that the real requirement of British Columbia is capital to develop its great natural resources and, of course, the necessary population to work hand-in-hand in such development. Neither of these, however, is likely to be attracted if taxation is extremely high. The importance of this item cannot, therefore, be overlooked.

# APPENDIX.

## CHAPTER 9

# An Act Respecting the Capital Funds of the Province.

HIS MAJESTY, by and with the advice and consent of the Legislative Assembly of the Province of Manitoba, enacts as follows:

1. Whenever, in the future, moneys shall be received by the provincial treasurer from the sale or other disposition of provincial lands, mines, timber or other assets or resources of the province, they shall, except as hereinafter provided, be treated as capital funds of the province, to be invested at interest, or used for strictly capital expenditures, or applied in reduction of the capital debts of the province in such way as may be deemed most advisable by the Lieutenant-Governorin-Council, and no part of such moneys shall be used for ordinary expenditures of the province, or to supplement its ordinary revenue, but all interest upon such capital funds, whether accruing upon deferred payments thereof, or arising from investments thereof, shall, when received, be treated as ordinary revenue, and may be applied in payment of ordinary expenditures.

2. Moneys received for rents of land, grazing leases and timber eutting rights, for grants of fishing and game licenses, and tor all rights of which the exercise by the grantees shall not substantially impair the permanent value of the properties over which they are exercised, shall be dealt with and treated as ordinary revenue of the province.

3. Royalties derived from mineral, gas or oil deposits in the province, when collected from persons or companies extracting the same, under license or permission from the government of the province, shall be deemed to be receipts on capital account within the meaning of this Act.

4. Every person who shall be a party or privy to the wilful application of any of the capital funds of the province, in contravention of the provisions of section 1 of this Act, shall be guilty of an offence against this Act, and liable to the punishment provided for in section 164 of The Criminal Code.

5. This Act shall come into force on the first day of December, 1918.

STATUTES OF MANITOBA, 1918.



