

# ANNUAL REPORT

## OF THE


# CANADIAN PACIFIC RAILWAY COMPANY

# FOR THE

FISCAL YEAR ENDING DECEMBER 31st

1898.

MONTREAL, MARCH, 1899.



# ANNUAL REPORT

#### OF THE

# CANADIAN PACIFIC RAILWAY COMPANY

#### FOR THE

#### FISCAL YEAR ENDING DECEMBER 31st, 1898.

#### NOTICE TO SHAREHOLDERS.

The Eighteenth Annual Meeting of the Shareholders of the Company for the election of Directors, and the transaction of business generally, will be held on WEDNESDAY, the 5th day of April, next, at the principal office of the Company at Montreal, at 12 o'clock noon.

The Common Stock transfer books will close in London at 3 p.m. on Tuesday, February 28th, and in Montreal and New York on Friday, March 10th.

The Preference Stock books will close at 3 p.m. on Friday, March 10th. All books will be reopened on Thursday, April 6th.

By order of the Board,

CHARLES DRINKWATER, Secretary

Montreal, 13th February, 1899.

# BOARD OF DIRECTORS.

RT. HON. LORD STRATHCO	NA A	ND N	IOU	NT R	OYA	L,	MONTREAL.
SIR WM. C. VAN HORNE, K	C. M	I. G.,		-			- do.
MR. RICHARD B. ANGUS,							- do.
" T. G. SHAUGHNESSY,	-			•	-		- do.
" EDMUND B. OSLER, M.	P.,			-			- TORONTO.
SIR SANDFORD FLEMING,	K. C.	M. G.	,	-		-	- OTTAWA.
MR. GEORGE R. HARRIS, o	f Mes	srs. B	lake	Bros.	& C	0., -	- Boston.
" WILMOT D. MATTHEW	S,				• '		- TORONTO.
HON. DONALD MACINNES, S	enato	r,	-				HAMILTON.
SIR GEO. A. KIRKPATRICK	, K.C	M.G					- TORONTO.
MR. THOMAS SKINNER,	-						- LONDON.
GEN. SAMUEL THOMAS,							NEW YORK.
MR. JOHN W. MACKAY,	1						do.

# OFFICERS.

SIR	WM. C. VAN HORNE, K. C. M. G., President, - MONTREAL.
MR	. T. G. SHAUGHNESSY, Vice-President, do.
**	CHAS. DRINKWATER, Secretary, do.
**	GEO. M. CLARK, Q.C., Chief Solicitor, do.
**	I. G. OGDEN, Comptroller, do.
**	W. SUTHERLAND TAYLOR, Treasurer, do.
•4	THOS. TAIT, Manager of Lines East of Fort William do.
• •	W. WHYTE, Manager of Lines West of Fort William WINNIPEG.
••	C. W. SPENCER, Gen. Supt. Eastern Division, MONTREAL.
•	R. MARPOLE, Gen. Supt. Pacific Division, VANCOUVER.
.4	J. W. LEONARD, Gen. Supt. Ontario & Quebec Division, - TORONTO.
**	H. P. TIMMERMAN, Gen. Supt. Atlantic Division, - ST. JOHN, N.B.
**	D. MCNICOLL, Passenger Traffic Manager, MONTREAL.
••	GEO. M. BOSWORTH, Freight Traffic Manager, do.
• •	ROBT. KERR, Traffic Mgr. of Lines West of Fort William, - WINNIPEG.
•4	P. A. PETERSON, Chief Engineer MONTREAL.
**	C. R. HOSMER, Manager of Telegraphs, do.
**	L. A. HAMILTON, Land Commissioner, WINNIPEG.
	HARRY MOODY, {     Deputy Scretary and Registrar of Transfers, 1 Queen Victoria St., LONDON, E.C.
"	ARCHER BAKER, { European Traffic Agent, 67 and 68 King William Street, do.
Ag	ents of the Bank of Montreal, 59 Wall St., Transfer Agents, - NEW YORK.

#### EXECUTIVE COMMITTEE.

SIR WM. C. VAN HORNE, K. C. M. G., MR. T. G. SHAUGHNESSY. Rt. Hon. LORD STRATHCONA AND MOUNT ROYAL. MR. RICHARD B. ANGUS. GENERAL OFFICES. - MONTREAL.

# CANADIAN PACIFIC RAILWAY COMPANY

### EIGHTEENTH ANNUAL REPORT

#### OF THE

# DIRECTORS OF THE CANADIAN PACIFIC RAILWAY COMPANY FOR THE YEAR ENDED DECEMBER 31ST, 1898.

## To the Shareholders.

A balance sheet of the affairs of the Company at 31st December, 1898, together with the usual statements and schedules are herewith submitted.

The gross earnings for the year were The working expenses were	
And the net earnings were Add interest earned on deposits and loans and income from other sources\$ 87,966.8 Add interest due from Duluth, South Shore & Atlantic Ry. Co. on Consolidated bonds held by your Com- pany against Debenture	
Stock issued	
Stock issued 126,400.00	423,366.86

Carried forward...... \$10,898,738.48

\$10,898,738.48 6,774,321.24
\$4,124,417.24
1,535,546.67
\$2,588,870.57
•

2. The working expenses for the year amounted to 59.92 per cent. of the gross earnings, and the net earnings to 40.08 per cent., as compared with 57.16 and 42.84 per cent. respectively in 1897.

3. The earnings per passenger per mile were 1.52 cents and per ton of freight per mile 0.76 cents, as against 1.82, and 0.78 cents respectively in 1897.

4. Although the gross earnings for the year were considerably beyond those of 1897, the net earnings show a comparatively small increase. This was due in part to the rate disturbances which continued during nine months of the year, but in greater part to the long continued rains following the harvest in the North West, which prevented the threshing and harvesting and marketing of grain until within a few weeks of the close of lake navigation, making it necessary to find employment for the Company's rolling stock in other traffic affording little profit. 5. The passenger rate difficulty which prevailed at the date of the last annual report continued until November, when it was terminated with results not unsatisfactory to your Directors. This settlement resulted in a restoration of the North Bay arrangement with the Grand Trunk Company, and in removing all visible causes of friction with that Company.

6. The Company's ocean and lake steamships, and its telegraph, express, sleeping cars and grain elevators, have continued to add largely to your profits, and together show a handsome increase over any past year.

7. Your property has been maintained in excellent condition throughout and has been much improved in the way of permanent structures and station and terminal facilities, and large additions have been made to its equipment. A detailed statement of the expenditures for permanent improvements and new equipment is appended.

8. Two hundred and eighty miles of your principal lines were relaid during the year with steel rails weighing 73 pounds per yard in place of the original 56 and 60 lbs. rails.

9. The application of automatic couplers and air brakes to your freight equipment is well advanced, and the end of this heavy expense will soon be reached.

10. The Crow's Nest Pass line, mentioned in the last annual report, was completed to Kootenay Lake in October, too late in the year to affect your year's results as regards earnings.

11. The acquisition of the Columbia and Western Railway, which was authorized at your last Annual Meeting, has been carried out, and a formal lease has been entered into which you will be asked to approve. That railway is now in the possession of your Company, and its extension westward from Robson to the Boundary Creek Mining District (100 miles), to which your assent was also given, is now well advanced, and is expected to be completed about midsummer. This extension, although unusually expensive in construction, is fully justified by the extensive developments in the districts it is intended to serve, and which are as yet without railway facilities.

12. The Company will acquire, in connection with this line, 1,600,000 acres of land from the Province of British Columbia; but it is probable that this grant will be converted into a cash subsidy.

13. The attractions of the Klondyke drew away many prospectors and miners from Southern British Columbia early in the year, but the development of the mines of the latter district has continued and the shipments of ores have increased as rapidly as the means of transportation would permit. The much desired shipping facilities afforded by the new Crows Nest Pass line and the facilities which will soon be afforded by the Boundary Creek line, will, without doubt, give a great impetus to ore shipments and to business generally in the Kootenay, Rossland and Boundary Creek districts.

14. Two extensions of branch lines in Manitoba were made during the year, one of the Stonewall Branch northward to Foxton,  $19_{16}^{6}$  miles, and one of the Pipestone Branch westward 17 miles; the settlement of the country having made both of these necessary.

15. Your Company expended a considerable amount, about the beginning of the year, in ocean and river steamers

for the expected large movement towards the Yukon (Klondyke) country; but, unfortunately, the steamers could not be got ready in time to take full advantage of such trade as there was; it is however expected that the present season will afford them profitable employment.

16. The Company's hotel at Quebec—the Chateau Frontenac—has been most successful, and a large addition was made to it last year to meet the requirements of the travel it had so largely stimulated. It has not only become profitable in itself, but has from its beginning added materially to your passenger earnings.

17. A final agreement for the sale of the Aylmer Branch (between Hull and Aylmer, 7.5 miles), for \$100,000 has been entered into, subject to your approval.

18. During the year \$919,000 of the 4 per cent. Consolidated Mortgage Bonds of the Minneapolis, St. Paul and Sault Ste. Marie Railway; \$717,500 of the 5 per cent. First Mortgage Bonds of the Montreal and Ottawa Railway, and £120,000 of the 4 per cent. First Mortgage Bonds of the Columbia and Kootenay Railway, in respect of interest upon all of which your Company is liable as guarantor, were purchased with the proceeds of £412,191 four per cent. Consolidated Debenture Stock, your Company thereby effecting a considerable annual saving.

19. During the year  $\pounds 2,285,000$  of 4 per cent. Preference Stock was created and sold, and the proceeds have been applied to the purchase of the Alberta Railway, to the completion of the Crow's Nest Pass Line, and towards the expenditures for additions, improvements and equipment, already authorized by the Shareholders.

20. The purchase price of the Columbia and Western Railway, the amount expended on its extension from Robson to Boundary Creek, and the cost of the extensions of the Stonewall and Pipestone Branches, together with a portion of the amount expended on general improvements and equipment, have been temporarily advanced from the Company's surplus.

21. The Duluth South Shore and Atlantic Railway, although still requiring assistance from your Company, is steadily improving in its earnings. The discovery of extraordinary deposits of cheaply mined iron in adjacent districts, six or seven years ago, forced a heavy reduction in the rates of that railway on iron ore, which had been its chief source of earnings; but this loss is being made good by the development of a diversified traffic, and your Directors are encouraged to believe that this line will soon be selfsustaining.

22. The Minneapolis, St. Paul and Sault Ste. Marie Railway—the so-called "Soo Line "—earned last year \$413,275 above all its interest and other fixed charges, but necessary expenditures for rolling stock and various additions and improvements prevented the repayment to your Company of any part of the advances made prior to 1897. You will be asked to approve measures for placing this important line on a proper financial footing, such as will admit of its healthy development and insure its continued profitable working.

23. You will be asked to approve expenditures for improvements of permanent way aggregating \$1,150,979; for additional station, yard and terminal facilities at Montreal, Vancouver, and other points, \$788,187; for the completion of air brake and automatic coupler equipment \$305,010; for branch lines to mines in connection with the Crows Nest line, \$300,000; and to authorize the purchase of rolling

stock to the extent of \$1,000,000, as the traffic of the Company may require.

24. Your Directors are glad to be able to report a continued and marked improvement in land sales, which for the year were 348,608 acres for \$1,121,744, as against 199,482 acres for \$665,740 in 1897, and 87,878 acres for \$308,928 in 1896.

25. The position of the land grants will be found in schedule "D" appended to this report.

26. The satisfactory progress which has been made in the settlement of the Northwest is evidenced not only in the largely increased land sales of the Company, but in the number of homesteads taken up from Government lands in Manitoba and the Territories beyond, which, according to official returns, were 4,848 in 1898 as against 2,406 in 1897.

27. A much larger amount of grain from the Northwestern crops remains to be moved than ever before at this time of the year, and this, together with the most satisfactory agricultural and industrial conditions now prevailing in Canada, which are due in a great measure to good crops and good prices and to successful mining, gives promise of a large spring and summer traffic.

For the Directors,

WM. C. VAN HORNE,

President.

MONTREAL, 27th February, 1899.

# APPENDIX.

	PARE
Condensed Balance Sheet	11
Fixed Charges	12
Acquired Securities held against Debenture Stock issued	13
Other acquired Securities	14
Miscellaneous Securities and Advances	15
Land Sales	16
Construction-Acquired and Branch Lines	17
Expenditure on Additions and Improvements	18
Expenditure on Leased and Acquired Lines	21
Receipts and Expenditures	23
Statement of Earnings and Expenses	26
Statement of Equipment	26
Comparative Statement of Earnings and Expenses, 1889 to 1898	27
Statement of Freight and Passenger Traffic, Earnings per Mile and	1.2
description of Freight carried	28
Traffic Train Earnings and Expenses per mile	29
Mileage Table	30
General Man of the Canadian Pacific System and Connections.	

BALANERS HUR TIN THWN STERS	11		
Deferred Payments 209,294 73 ADVANCES.	Coupons due Janury 1st, 1899, and including coupons over- due not presented Accrued to date, not due	<sup>-</sup> 1,505,228 40 344,818 30	
To Montreal and Atlantic Ry. secured by \$500,000 lst Mort- DOMINION GOVERNMENT on account work	CASH SUBSIDY FROM DOM- INION GOVERNMENT SUBSIDY EARNED ON Less Cancel-	25,000,000 00	1,850,046_70
on Crow's Nest extension and in British Columbia. (since paid)	lation of M. S. W. C. Ry.	-	
CASH IN BANK 4,147,228 80	sales\$28,181 58 TOWN SITES.	29,365 46	20,072,211 53
	Amount received from sale of Town Sites, not covered by Land Grant Mortgage Less—Expenditure improve- ments, grading, clearing, etc.	3,271,875 35 915,682 90	
	Surplus receipts applied against Advances on Land Bond interest	2,356,192 45 992,967 76	
	ADJUSTMENT OF INTEREST	ON MONT-	1,363,224 69
\$264,031,205 79	REAL & ATLANTIC RY. ADV. SURPLUS EARNINGS ACCOUN	ANCES	75,637 48 6,462,023 12
Norn In addition to the short out of		\$1	264,031,205 79
Norm-In addition to the above assets, the Company owns ,154,179 acres of land.		L G. OGDEN	Comptroller.


# CANADIAN PACIFIC RAILWAY COMPANY.

# CONDENSED BALANCE SHEET-DECEMBER 3ist, 1898.

11

......

COST OF ROAD.		CAPITAL STOCK FOUR PER CENT. PREFERE	NCE STOCK	\$ 65,000,000 00 20,951,000 00
Main Line \$141,421,759 7	7	FOUR PER CENT. CONSOLIDA	ATED DEBEN-	20,001,000 00
Lines acquired and held under		TURE STOCK		48,061,866 5
perpetual leases 27,183,317 83	5	1st Mortgage, bonds,	ľ.	
Branch Lines 15,392,782 6	)	5 per cent£7,191,500 Canada Central 1st	\$34,998,633 33	
Crow's Nest Extension 8,709,806 0	l - \$192,707,666 23	Mortgage, amount		
	•,	of issue, £500,000.\$2,433,333 Sinking Fund de-		
EQUIPMENT.		posited with Gov-		
Rolling Stock \$ 19,113,974 0-	1	ernment 1,500,000		
Lake and Ferry Steamers 1,135,874 23	3	Balance at maturity Canada Central 2nd Mortgage,	850,000 00	1
Shops and Machinery (Mont-		6 per cent	973,333 33	
real, Hochelaga, Perth and Carleton Place)		Due Province of Quebec on		
Carleton Place)	21,683,392 34	Q. M. O. & O. Railway, at $4_{23}^{1}$ per cent	3,500,000 00	
JAPAN AND CHINA STEAMSHIPS AND	) -	Due Province of Quebec on		
APPURTENANCES	3,504,403 01	North Shore Railway, at $4\frac{1}{20}$ per cent	3,500,000 00	and the second
COAST STEAMSHIPS	529,249 62	Algoma Branch, 1st Mortgage,		-
BRITISH COLUMBIA LAKE AND RIVER		5 per cent North Shore Railway, 1st	3,650,000 00	a Carriera
STEAMERS		Mortgage, 5 per cent	616,119 67	
ACQUIRED SECURITIES HELD AGAINST		LAND GRANT BONDS, First		48,088.086 33
DEBENTURE STOCK ISSUED.		Mortgage. -Amount of issue\$25,000,000 00		
Schedule "A"	25,696,681 77	Less-Amount re-		
OTHER ACQUIRED SECURITIES.		deemed & can- celled 20,585,500 00		
Schedule "B"	2,192,161 94		4,414,500 00	. 1
REAL ESTATE, surplus lands		Amount held in trust by Dominion Government, not		
at and near Montreal, avail-		bearing interest	1,000,000 00	
able for sale		L-LOU-ID Lat	3,414,500 00	
Hotels and other buildings at Vancouver, Fort William and		Land Grant Bonds 31 per cent. interest guaranteed by Dom-	· · · · · ·	
Banff Springs Hotel, held by		inion Government	15,000,000 00	5 -1
Trustees for the Company 916,218 30		CURRENT LIABILITIES, incl	uding Crow's	18,414,500 00
	· 1,259 527 28	Nest and Columbia & West	ern extensions	
BALANCES DUE ON LANDS SOLD.		and Vouchers and Pay Rolls INTEREST ON FUNDED		4,566,231 34
Deferred Payments	1,862,051 76	RENTAL OF LEASED LINE		
BALANCES DUE ON TOWN-SITES.		Coupons due Janury 1st, 1899,	1	
Deferred Payments	209,294 73	and including coupons over- due not presented	1,505,228 40	and and a second s
ADVANCES.		Accrued to date, not due	344,813 30	
To Montreal and Atlantic Ry.	•	CASH SUBSIDY FROM DOM-	and the second	1,850,046 70
secured by \$500,000 1st Mort-		INION GOVERNMENT SUBSIDY EARNED ON	25,000,000 00	
gage Bonds		CROW'S NEST EXTENSION.	2,776,190 00	
Interest to Oct. 1st, 1894 19,037 40	- 499,782 28	BONUSES FROM PROVIN. CES AND MUNICIPALITIES.	1,350,188 07	
To Minneapolis, St. Paul and Sault Ste. Marie Railway, car trusts, etc.		LAND GRANT.		29,126,378 07
To Duluth South Shore & Atlantic Railway		3,921,756 acres sold, amounting		
car trusts, etc	236,213 19	to	12,784,846 25	
MATERIAL AND SUPPLIES ON HAND	2,541,410 12	6,793,014 acres taken by Dominion Government	10,189,521 00	
STATION AND TRAFFIC BALANCES AND	C. C		22,974,367 25	
ACCOUNTS RECEIVABLE	3,565,638 38	Less-Expenses, cultivation rebate, and 10 per cent. on		
MISCELLANEOUS SECURITIES AND		Land Grant Bonds taken in		
ADVANCES. Schedule "C"	1,529,895 25	payment	2,872,790 26	
MPERIAL AND DOMINION GOVERN-		Less — Expen- diture Col. &	20,101,576 99	
MENTS, amounts due for mail transportation		Kootenay Ry		
(since paid)	105,781 58	Lands\$ 1,183 88 Less — Cancel-		
OOMINION GOVERNMENT on account work on Crow's Nest extension and in British		lation of M. S.		
Columbia. (since paid)	622,529 66	W. C. Ry. sales\$28,181 58	29,365 46	
CASH IN BANK	4,147,228 80	TOWN SITES.		20,072,211 53
		Amount received from sale of		
		Town Sites, not covered by	0.001.000	
		Land Grant Mortgage Less—Expenditure improve-	3,271,875 35	
		ments, grading, clearing, etc.	915,682 90	
		Annular models 11.5	2,356,192 45	
1		Surplus receipts applied against Advances on Land		
		Bond interest	992,967 76	1.000.000
		ADJUSTMENT OF INTEREST		1,363,224 69
		REAL & ATLANTIC RY. AD SURPLUS EARNINGS ACCOU		75,637 48
	\$264,031,205 79	SUM LUS PARAMOS ACCOU.		6,462,023 12
	and a second sec			264,031,205 79





#### FIXED CHARGES 1898.

£7,191,500 1st Mortgage Bonds 5 p.c.....\$1,749,931.66 Province of Quebec, 41 p.c..... \$7,000,000 283,500.00 £1,100 North Shore 1st Mortgage 5 p.c.':-267.66 Canada Central 2nd Mortgage 6, p.c..... £200,000 58,400.00 .. " 1st Sinking Fund . 51.100.00 ......... St. Lawrence and Ottawa 4 p.c.... £200,000 38.933.34 Man. S. W. Col. Ry. 1st Mortgage 5 p.c... \$2,544,000 127,200.00 Toronto, Grey and Bruce Rental ..... 140.000.00 Ontario and Quebec Debentures 5 p.c.... £4,007,381 15s. 5d. 975,129.56 \$2,000,000 Ontario and Quebec (ordinary) 6 p.c.... 120,000.00 £1,330,000 Atlantic & North West Ry. 1st Mortgage, less Government proportion ..... 136.333.34 £750,000 Algoma Branch 5 p.c..... 182,500.00 Rental, Farnham to Brigham Jct..... 1,400.00 Rental Mattawamkeag to Vanceboro .... 23,800.00 Rental New Brunswick Railway system. 372,829.74 Rental of Terminals at Toronto ..... 34,634.62 Rental of Terminals at Hamilton ...... 30.910.24 Rental Hamilton Junction to Toronto... 40.000.00 Rental St. Stephen and Milltown Ry .... 2.050.00 Interest on Montreal and Western Ry. purchase ...... 21.742.32 Interest on equipment leases ..... 70.076.93 4% DEBENTURE STOCK. Issues for general purposes ..... 3,933,748 Issue for China & Japan Steamers... 720,000 Issue for Souris Branch ..... 1,004,000 £5,657,748 \$1,101,374.95 Issue for acquiring Mortgage Bonds of Roads of which principal or interest is guaranteed by C.P.R.:-1 year on ... £3,915,787 6 mos. on ... 199,630 4,115,417 781.703.87 £9,773,165 1,883,078.82 Interest on Land Grant Bonds..... 697,947.74 Less: Interest on Deferred Pavments on Land Sales and proceeds of Town Sites not covered 267,444.73 by mortgage . . ..... ...... 430,503.01 \$6,774,321.24

# SCHEDULE "A."

# DETAILS OF BALANCE SHEET ITEM

"Acquired Securities Held Against Debenture Stock Issued."

Atlantic & North-West Railway, 5 per cent. Guaranteed Stock	\$ 3,240,000 00
Columbia & Kootenay Railway 4 per cent. First Mort- gage Bonds	1,277,500 00
Manitoba South Western Colonization Railway, 5 per cent. First Mortgage Bonds	72,000 00
North Shore Railway 5 per cent. First Mortgage Bonds.	610,766 34
Duluth, South Shore & Atlantic Reilway	15 107 000 00
4 per cent. Consolidated Mortgage, guaranteed.	15,107,000 00
" Income certificates	3,000,000 00
" Preferred Stock (constituting a majority)	5,100,000 00
" Ordinary Stock (constituting a majority)	6,100,000 00
Minneapolis, St. Paul & Sault Ste. Marie Railway	
4 p. c. Consolidated Mortgage, guaranteed.	3,679,000 00
", Preferred Stock (constituting a majority).	3,533,400 00
" Ordinary Stock (constituting a majority).	7,066,600 00
Souris Branch, First Mortgage Bonds, £400,000	1,946,666 67
Pacific Steamship First Mortgage Bonds, £720,000	3,504,000 00
Montreal and Ottawa Railway Bonds	1,235,750 00

## SCHEDULE "B."

#### DETAILS OF BALANCE SHEET ITEM.

# "OTHER ACQUIRED SECURITIES."

#### MONTREAL & OTTAWA RAILWAY BONDS.

(Acquired from proceeds of Preference Stock issued in 1893,)..... \$400,000.00

#### ATLANTIC & NORTHWEST RAILWAY BONDS,-

#### Eganville Branch.

(Acquired from proceeds of Preference Stock).....

\$302,400.00

--- \$702,400.00

### MONTREAL & ATLANTIC RAILWAY STOCK,

21,600 shares, \$2,160,000.00 (cost).....\$1,489,761.94 (Formerly South Eastern Railway.)

\$2,192,161.94

# SCHEDULE "C."

# DETAILS OF BALANCE SHEET ITEM

# " MISCELLANEOUS SECURITIES AND ADVANCES."

MINNEAPOLIS, ST. PAUL & SAULT STE. MARIE	
RAILWAY COMPANY.—Income certificates, (cost) (Acquired in connection with the controlling interest in the stock of that Company.)	270,000.00
CHATEAU FRONTENAC, (QUEBEC HOTEL), Stock (Undertaken in the general interest of the Company in connection with the acquisition of the North Shore Railway (the Company's line between Montreal and Quebec) and in connection with the cancellation of a contingent liability of \$1,108,626 thereon.)	280,000.00
CANADA NORTHWEST LAND CO., STOCK, (cost) (Taken by this Company in 1882, as one of the terms of the sale of 2,200,000 acres of land to the C. N. W.Ld. Co.)	518,087.27
NIAGARA BRIDGE & REAL ESTATE (Acquired in 1890, with view to extension of line from Woodstock and Hamilton to Niagara Falls.)	96,724.57
DOMINION EXPRESS COMPANY., STOCK	113,750.00

in the Treasury. Amount paid up represents cost of original equipment and organization.)	
INSURANCE PREMIUMS PREPAID (On contract to secure advantageous terms).	69,02 <b>3.</b> 66
SOUTH ONTARIO PACIFIC RAILWAY STOCK (This Company's organization for line, Woodstock, Hamil- ton and Niagara Falls.)	20,000.00
NAKUSP & SLOCAN RAILWAY STOCK	35,000 00
MISCELLANEOUS SECURITIES AND ADVANCES	127.309.75

\$1,529,895.25

# SCHEDULE "D."-LANDS.

SALES-	ACRES.	AMOUNT REALIZED.	AVERAGE PER ACRE.
Canadian Pacific Land Grant, 189	8 242,135	\$757,792	\$3.13
189	7 135,682	431,096	3.18
Man. South Western Grant, 1898		363,982	3.42
1897		234,644	3.68
Total sales	8 348,608	1,121,774	3.22
	7 199,482	665,740	3.33}

POSITION OF LAND GRANTS AT DEC. 31ST, 1898.

CANADIAN PACIFIC—	Acres. 25,000,000	A.ves.
Surrendered to Government under agreement of March 30th, 1886	6,793,014	
Souris Branch Land grants	18,206,986 1,611,520	
	19,818,506	
Sales to Dec. 31st, 1898	3,921,756	
Quantity of land unsold		15,896,750
MANITOBA SOUTH WESTERN— Total Grant Sales to Dec. 31st, 1898		
Quantity of land unsold		1,069,637
COLUMBIA & KOOTENAY- Total Grant Sales to Dec. 31st, 1898		
		187,792
Total land owned by the Company		17,151,179

In addition to the foregoing the Company will receive through the British Columbia Southern Railway about 3,350,000 acres.

.

# SCHEDULE "E."

# CONSTRUCTION-ACQUIRED AND BRANCH LINES.

Souris Branch Extension (Pipestone line)	\$ 94,195.35
Stonewall Branch Extension	129,196.82
Nakusp and Slocan Branch	15,304.79
Lake Temiscamingue Colonization Ry	537.62
Preliminary surveys of projected lines	49,449.79
Total	\$288,684.37

# SCHEDULE "F."

# DETAILS OF EXPENDITURE ON ADDITIONS AND IMPROVEMENTS DURING 1898.

#### MAIN LINE.

#### QUEBEC TO BONFIELD.

Additional sidings	\$ 1,520 78
Additional buildings, stations and yard	s. 13,470.18
Heavy rails and fastenings, less credit f	or
lighter rails removed	
Filling trestles and culverts	39,132.40
Additional fencing	
Improvements, Hochelaga Yards	37,660.00
Improvements, Outremont, Yards	16,619.24
Improvements, Viger Square Yard	
Improvements Mile End Freight Yard	8. 37,451.14
Montreal East Find Station	111,966.79
l'embroke, new station	3,115.78
Diversion of Line, Quebec	3,693.29
Dalhousie Square Freight Sheds, Yard	
etc	

#### BONFIELD TO FORT WILLIAM.

Additional sidings	\$	4,616.57	
Additional buildings, stations and yards.		1,010.41	
Heavy rails and fastenings, less credit for			
lighter rails removed		35,669.01	
Filling trestles and culverts and widening	1		
cuttings and embankments		72,868.15	
Permanent bridges		9,664.78	
Additional fencing		2,228.87	

#### FORT WILLIAM TO DONALD.

Additional sidings	\$ 62,847.60	
Additional buildings, stations and yards.	40,939.68	
Heavy rails and fastenings, less credit for		
lighter rails removed	78,755.69	
Filling trestles and culverts and widening		
cuttings and embankments	139,788.61	
Permanent bridges	70,385.36	
Additional fencing	6,878.70	
Additional water supply	8,955.14	
New elevator and tracks, Fort William	76,318.47	
New station and car shops, Moose Jaw	44,306.35	
Field, new Divisional point	27,138.38	
Calgary, new Divisional point	57,494.83	

\$613,808.81

\$315,184.81

\$126,057.79

Carried forward ..... \$1,055,051.41

19	
Brought Forward	\$1,055,051.41
ALD TO PACIFIC COAST.	
Additional sidings	\$11,311.10
Additional buildings. stations and y	
Heavy rails and fastenings, less c	
for lighter rails removed	
Filling trestles and culverts, and wide	
cuttings and embankments	
Permanent bridges	
Additional fencing	
Additional water supply	3,020.05
Wharves, wharehouses, docks, etc	53,728.97
Extension of Main Line, Vancouver.	89.70
New station, New Westminster	
New Station, Vancouver	
Hotel, Revelstoke	
Diversion of line near Illecillewast .	9,429.91
Permanent bridges, filling	
trestles and other improve-	
mens on Government sec-	01.00
	91.93
Less, amount due from Dom-	00 51
inion Government 6,8	09.51
	127,782.42
	579,726.33
Total on Main Line	e \$1,634,777.74
NCH LINES.	
Buckingham Branch	
Emerson Branch	
Selkirk Branch	3,220.51
Stonewall Branch	
Mission Branch	6,827.16
South Western Branch :	F0 00
	58-60
	20.54
Additional fencing 2,19	99.05
uris Branch :	5,978.19
	F0 00
	50.60
	05.51
	22.10
	20.62
	00.02
Right of way 1	47.05
goma Branch: ·	16,245.90
	61.38
	86.27 .
	20.82
Filling culverts and trestles, widening cuttings and em-	
widening cuttings and em- bankments 25.4	
widening cuttings and em- bankments	
widening cuttings and em- bankments	

Carried forward.....

\$1,708,138.26

Brought Forward	\$1,708,138.26
Revelstoke and Arrow Lake Branch :	
Additional buildings       1,285.42         Additional sidings       133.92         Permanent bridges       8,807.80         Filling trestles, etc.       665.93         Docks and wharves       6,212.44         Right of way       77.75         17,183.26	and the second
Telegraph Extensions and additions	17,183.26 296,961.36
Total for improvements Main Line and branches	.\$2,022,282.88

# SCHEDULE "G."

# DETAILS OF EXPENDITURE ON LEASED AND ACQUIRED LINES DURING 1898.

# ONTARIO & QUEBEC RAILWAY.

Heavy rails and fastenings, less credit for	
	\$ 8,462.04
Permanent bridges	50,803.15
Additional sidings	84,275.15
Additional stations and buildings	20,738.02
Right of way and perfection of title	4,209.48
Filling trestles and culverts, and widening	-,
cuttings, embankments	32,810.20
Water supply	1,734.36
Flowerten Opera Gound	16,144.00
Elevator, Owen Sound	
Terminal facilities, Owen Sound	16,722.96
This Company's proportion of interlocking	
and derailing plant G. T. R. crossing west	
of Woodstock	1,774.11
Improving grades of Galt and Drumbo	16,354.62
Double tracking between Ste. Annes and	
Montreal Jct	49,133.62
	10,100.02
Terminals at Toronto:	
Buildings and yards 11,725.97	
Interlocking appliances Queen's	
Wharf	
	15,602.64
Real Estate Montreal and Toron-	
to, less sale of property at	
London	87,647.86
London	01,011.00
	φ
MI INTO INC NOT TROOM DITION	

#### ATLANTIC AND NORTH-WEST RAILWAY.

Filling trestles and culverts, and widening	0.00
cuttings and embankments\$105,39	8.99
Heavy rails and fastenings, less credit for	
lighter rails removed 23,81	7.42
Permanent Bridges 51,20	3.12
Additional sidings and semaphores 43,99	9 88
Additional stations, buildings and yards 10,66	2.20
	3.79
	9.98
	5.73
Megantic addition to engine house and	
additional tracks 13,71	4.90
Second track-Daly's to Outremont 37,07	
MONTREAL & WESTERN RAILWAY.	
Account purchase of road	\$ 6,150.06

\_\_\_\_\_

406,412.21

Carried forward .....\$ 709,341.53

Brought Forward		\$	709,341.53
MANITOBA SOUTH WESTERN COL. RY.			
Additional Buildings\$	6,997.64		
Additional Fencing	2,841.11		
Right of way and perfection of title Filling trestles and culverts, widening cut-	51.40		
tings and embankments	18,957.32		
Additional sidings	1.652.45		
Divisional point-La Riviere	159.36		
		\$	30,659.25
NEW BRUNSWICK RY.	100.00		
Additional buildings \$	6,905.46		
Permanent bridges	31,158.66		
Additional fencing	17,085.80		
Right of way and perfection of title	442.00		
Heavy rails and fastenings, less credit for			
lighter rails removed	24,667.43		
Filling trestles and culverts	29,326.53		
Additional water supply	3,512.50		
Additional sidings and semaphores	39,266.92		
Improvements, McAdam Jct	19,775.02		
Wharves at St. John	58,371.66		
	115,787.58		
		\$	346 299.56
Total		\$1	.086.300.37

# RECEIPTS AND EXPENDITURES 1898.

#### RECEIPTS.

Treasury Balance, December 31st, 1897.... \$5,352,2 2.68 Surplus revenue, as per statement......\$4,124,417.24

Proceeds of land sales Less expenditures	\$764,480.78 85,056.97	
Less, Land Grant Bonds can- celled	679,423.81 7.000.00	
	672,423.81	
Less, amount remaining in De- ferred Payments	613,988.22	
Collection of Deferred Pay- ments	58,435.59 133,622.56	
Man. S. W. Col. Ry. Lund Grant.		19?,058.15
Proceeds of sales Less expenditures	377,7 <sup>1</sup> 3.77 17,278.27	
Less Interest said Province	360,425.50	
Less, Interest paid Province of Manitoba	38,760.78	
· •	321,674.72	
Less, amount remaining in Deferred Payments	303,241.55	
Collection of Deferred Pay-	18 433 17	
ments	10,3?6.06	28,759.23
Col. & Kootenay Ry. Land Grant.		20,100.20
Collection of Deferred Pay- ments Less expenditures	8,283.52 4,472.48	0.011 0
Town Siles.		3,811.04
Proceeds of sales Less expenditures, improve-	247,010.92	
ments, grading, clearing, etc.	34,366.33	
Collection of Deferred Pay-	212,644.59	
ments		
Loss amount applied and and	221,614.28	
Less, amount applied against advances on lands		8,969.69

\$4,358,015.35

Carried forward .... \$9,710,278.03

Brought forword .....\$ 9,710,278.03

#### MONTREAL & OTTAWA RAILWAY,

From proceeds of sale 1st Mortgage Bonds, refund of amount advanced as per balance sheet December 31st, 1897

277,758.66

Columbia & Kootenay Railway.

From proceeds of sale 1st Mortgage Bonds, refund of amount advanced as per balance sheet December 31st, 1897...... Bonuses.

> Dominion Government subsidy, earned on construction of Crow's Nest Extension...

Consolidated Debenture Stock.

Amount issued for acquiring guaranteed securities £412,191.....

Four per cent. Preference Stock.

Amount realized from sale of £2,285,000 sold to meet Capital Expenditure.....

Add, Increase in Current Liabilities .....

491,080.94

2,322.440.00

2,005,996.20

10,461,267.27

----

25,268,821.10

1,410,397.02

26,679,218.12

Deduct Station and Traffic Balances and accounts receivable Miscellaneous Securities and Advances	3,565,638.38	
Less, Amount at December 31st, 1897	5,095,533.63 4,263,624.77	831,908.86

\$25,847,309.26

25		. 1.
EXPENDITURES.		
Interest on funded debt and rental of leased lines due January 1st, 1898, and accrued to that date		1,851,018.92
Dividends on Preference Stock. 2 per cent. paid April 1st, 1898 2 per cent. paid October 1st, 1898	196,613.33 235,546.67	
	1,625,000.00 1,300,000.00	432,160.00
Construction acquired and branch lines		2,925,000.00
(Schedule E)		288,684.37
Construction Crow's Nest extension		5,501,800.98
Alberta Railway purchase Columbia and Western Railway purchase and		976,590.00
extension		2,520,470.16
Additions and improvements main line and branches (Schedule F) Additions and improvements leased lines		2,022,282.88
(Schedule G)		1,086,300.37
Rolling stock, shops and machinery		2,016,966.68
Hotels and other buildings at Vancouver and other points, held in trust		12,103.60
Coast Steamships. Completion of purchase and equipment		
steamships "Athenian" and "Tartar"		231,913.34
British Columbia Lake and River Steamships. Purchase of steamboats and barges		322,548.50
Real Estate. Purchase of real estate in and near Montreal Less, sale of real estate at Toronto	32,463.17 22,615.70	9,847.47
Guaranteed Securities acquired by sale of 4% Debenture Stock.		3,047.47
Montreal & Ottawa Ry., 1st Mortgage Bonds, \$717,500.00 Columbia & Kootenay Ry., 1st Mortgage Bonds, 6190.000	661,865.74	
Bonds, £120,000 Minneapolis, St. Paul & Sault Ste. Marie	530,815.16	
Ry., 4% Consolidated Bonds, \$919,000	814,727.66	
Increase of material and stores on hand		2,007,408.56 616,720.09
		22,821,815.92
Add, Cash Assets December 31st, 1898		
Add, Amounts due from Imperial and Dominion Governments	728,311.24	
the second s	4,875,540.04	in the second
Less, Amount of accrued fixed charges		
	1,000,010110	3,025,493.34
		25,847,309.26

#### STATEMENT OF EARNINGS FOR THE YEAR 1898.

From	Passengers	\$ 6,538,589.58	
4	Freight	16,231,444.93	
"	Mails	609,974.57	
**	Express	615,631.43	
4	Parlor and Sleeping Cars	455,345.07	
"	Telegraph, Grain Elevators, and Miscel- laneous, including profit on Pacific		
	Steamships	1,687,991 55	
		\$26,138,977.13	

### STATEMENT OF WORKING EXPENSES FOR THE YEAR 1898.

Conducting Transportation	\$4,014,178.20
Maintenance of Way and Structures	3,274,642.90
Motive Power	4,866,253.15
Maintenance of Cars	962,263.83
Parlor and Sleeping Car Expenses	86,197.99
Expenses of Lake and River Steamers	413,195 02
General Expenses	1,589,777.06
Commercial Telegraph	457,097.36

\$15,663,605.51

#### STATEMENT OF EQUIPMENT AT DECEMBER 31ST, 1898.

Locomotives	644
First and second class Passenger cars, Baggage cars, and	
Colonist sleeping cars	622
First class sleeping and dining cars	111
Parlor cars, Official and Paymasters' cars	26
Freight and cattle cars, (all kinds)	16,942
Conductors' vans	348
Board, Tool and Auxiliary Cars and steam shovels	627
Pacific Steamships-Empress of China, Empress of Japan, Empress of India, Athenian, Tartar.	

River Steamers for Yukon Trade-Ogilvie, Duchesnay, Hamlin, McConnell Schwatka, Dalton. Walsh, Dawson.

Lake Steamers-Alberta, Athabasca, Manitoba.

Ferry Steamers—Anderca, Athabasca, Mantoba.
 Ferry Steamers—Ontario, Michigan.
 Kiver Steamers—Kootenay District—Kootenay, Rossland, Lytton, Kokanee.
 Slocan, Illicilliweat, Aberdeen, Trail, Nelson, Moyie, Minto, Wm. Hunter. 707 - 105 (1994).
 Tugs—Columbia, Sandon, Ymir.

# COMPARATIVE STATEMENT OF EARNINGS AND EXPENSES FOR THE YEARS 1889 TO 1898, INCLUSIVE.

	1889.	1890.	1891.	1892.	1893.	1894.	1895.	1896.	1897.	1898.
Passengers	\$ 4,623,474 00	\$ 4,774,713 76	\$ 5,459,789 46	\$5,556,316 40	\$5,656,204 90	\$ 4,840,412 33	\$ 4,683,137 74	\$ 4,820,143 30	\$ 5,796,115 12	\$6.538,589 58
Freight	9,057,719 34	10,106,644 02	12,665,540 26	13,330,540 19	12,673,075 38	11,445,377 78	11,877,851 95	13,187,560 31	15,257,896 94	16,531,444 90
Mails	354,044 32	356,038 61	516,098 45	483,922 58	496,134 49	498,129 16	540,116 18	607,543 98	603,210 49	600 974 57
Express	247,606 70	260,268 43	288,633 25	302,259 34	333,975 39	342,472 29	387,605 93	460,201 90	530,749 65	615,631 43
Parlor and Sleep- ing Cars Telegraph, Grain Elevators & Mis- cellaneous, in-	239,103 14	268,096 76	303,545 09	831,202 73	<b>380,4</b> 70 10	381,719 69	302,637 63	303,688 48	361,777 38	455,315 07
eluding Profits on Pacific Steam- ship		786,767 40	1,007 489 47	1,405,1 0 53	1,422,457 18	1,294,056 46	1,149,687 44	1,302,458 87	1,499,785 07	1,687,-91 55
Total	\$15,369,138 43	\$16,552,528 98	\$20,241,095 98	\$21,409,351 7	\$20,962,317 44	\$18,752,167 71	\$18,941,036 87	\$20,681,596 84	24,049,534 65	\$ 26.1 8,977 13
Expenses	9,241,302 27	10,252,828 47	12,281,436 11	12,989,004 21	13,220,901 39	12,328,858 63	11,460,085 88	12,574,015 10	13,745,758 76	15 648,605 51
Net Earnings	\$6,127 836 16	\$ 6.299,700 51	\$8 009 659 87	\$8,420,347 56	\$7.741.416 05	\$6,423,309 08	\$7.480 950 99	\$8 107.581 74	10 303 775 90	10 475 371 6º

DESCRIPTION.		1896.	1897.	1898.
Flour Grain Live Stock	Bushels. Head.	3,291,299 32,528,256 566,219	2,911,072 37,756,201 663,773	3,292,450 35,443,084 715,018
Lumber Firewood Manufactured Articles. All other Articles	Cords. Tons.	636,128,418 166,831 1,070,675 878,261	831,895,383 185,208 1,310,827 994,813	840,145,338 203,336 1,529,044 1,119,087

# DESCRIPTION OF FREIGHT CARRIED DURING THE YEARS

# FREIGHT' TRAFFIC.

	1896.	1897.	1898.
Number of Tons carried Number of Tons carried one mile.	4,442,055 1,769,958,865	5,174,484 1,955,911,006	5;582,038 2,142,319,887
Estnings per Ton per mile	0.75 cents.	0.78 cents.	0.76 cents.

# PASSENGER TRAFFIC.

	1896.	1897.	1898.
Number of Passengers carried Number of Passengers carried one mile	3,029,887 263,607,453	3,179,589 317,997,951	3,674,502 430,493,139
Earnings per Pass. per mile	1.83 cents.	1.82 cents.	1.52 cents.


## TRAFFIC TRAIN EARNINGS, 1898.

	Mileage.	Earnings.	Earnings per Traffic Train Mile.
Passenger Freight	7,160,734 10,496,129	\$ 7,907,854 97 15,682,335 29	
Total	17,656,893	\$23,590,190 26	\$1.34

The above earnings of traffic trains include earnings from Mails, Express and Sleeping Cars, but do not include Pacific Steamships, Lake Steamers, River Steamers in Yukon trade, British Columbia Lake and River Steamers, Telegraph, Elevators, Rents, &c., the net earnings from which amounted to \$1,678,494.49.

### EXPENSES PER TRAFFIC TRAIN MILE, 1898.

	Expenses.	Expenses per Traffic Train Mile.
Maintenance of way and structures \$	3,274,642 90	0.185
Motive power	4,866,253 15	0.276
Maintenance of cars	962,263 83	0.055
Traffic and general expenses	5,690,153 25	0.322
\$	14,793,313 13	\$0.838



## ONTARIO AND QUEBEC DIVISION :

#### Ontario & Quebec Ry. (leased line) :

Montreal Jct. to South End Lachine Bridge	3.6
Montreal Jct. to Toronto Jct	334.0
St. Luc Jct. to Western Jct	1.7
Toronto Jct. to Strachan Avenue	3.2
Toronto Jet. to St. Thomas	116.8
Toronto Jct. to Owen Sound	116.8
Leaside Jct. to Union Station	5.3
Woodstock to London	26.6

North Portal to Pasqua			
Qu'Appelle, Long Lake & Saskatchewan Ry, (worked	100.5	438,9	-
for account of owners)		253.6	
Calgary & Edmonton Ry. (worked for account of owners).		294.4	
Total mileage of Western Division			3284.6
PACIFIC DIVISION			
Main Line-Donald to Vancouver	458.0		
New Westminster Branch	8.2		
Vancouver to Coal Harbour	1.2		
Mission Description Total mileage (all lines)			7784.6

#### SUMMARY.

----

Mileage included in the C. P. R. Traffic Returns	MILES.
Mileage included in the C. P. R. Traffic Returns	6681.2
Mileage of other lines worked	
Lueage of Lines controlled :	371.0
Minneapolis, St. Paul & Sault St. Marie Railway	
Duluth, South Shore & Atlantic Railway	
	1834.0
	9618.6

# CANADIAN PACIFIC RAILWAY COMPANY

# ILEAGE OF ALL THE COMPANY'S LINES.

Length of Main Line Montreal to Vancouver- $2904\frac{8}{10}$  miles.

## EASTERN DIVISION :

Main Line-Montreal to Fort William	Miles.
Quebec Section—Quebec to St. Martin's Jct	Miles.
Piles Branch-Piles Jct. to Grand Piles 26.9	
Joliette Branch-Joliette Junction to St. Felix 16.8	
Berthier do –Berthier Jct. to Berthier 2.0	
St. Jerome do -St. Therese Jct. to St. Jerome 13.6 St. Lin do -St. Lin Jct. to St. Lin 15.0	
St. Eustache do —St. Therese Jet. to St. Eustache 6.0	
Brockville do -Carleton Jct. to Brockville 45.0	
Algoma do -Sudbury to Sault St. Marie 180.6	
Buckingl am do –Buckingham Station to Village 4.2	
Copper Mines Branches—Sudbury 5.6	179 9
Ontario & Quebec Ry. (leased line):	112.2
Montreal (Windsor St ) to Daly's cut 6.7	
Mile End to Daly's cut 7.4	14.1
Lake Temiscamingue Ry. (acquired line):	19.1
Mattawa to Kippewa	45.8
St. Lawrence & Ottawa Ry. (leased line) ;	
Ottawa to Prescott	
Chaudiere Jct. to Sussex Street, Ottawa	
	58.4
Montreal & Ottawa Ry. : Vandreuil to Junction with C. Atl. Ry	
Rigaud to Point Fortune	
	93.2
Canada Atlantic Ry. (running powers only):	
Montreal & Ottawa Junction to Ottawa	1.5
Lake Maskinonge Ry. (leased line) :	
St. Felix to St. Gabriel	11.0
Montreal & Western Ry. (acquired line) :	
St. Jerome to Labelle.	66.9
Cap de la Magdeleine Ry. (leased line):	
Piles Jct. to Cap de la Magdeleine	3.0
Atlantic & North-West Ry. (leased line):	
A. & N. W. Jct.to Eganville	18.9
Total mileage of Eastern Division	1785.0
Total minuge of Eastern Division	1100.0
ONTARIO AND QUEBEC DIVISION :	
Ontario & Quebec Ry. (leased line):	
Montreal Jct. to South End Lachine Bridge 3.6	
Montreal Jct. to Toronto Jct	
St. Luc Jct. to Western Jct	
Toronto Jet. to Strachan Avenue	
Toronto Jct. to Owen Sound	
Leaside Jct. to Union Station	
Woodstock to London	
London to Windsor	
Orangeville Branch—Streetsville Jct. to Melville Jct. 31.6 Elora do —Cataract to Elora	
Teeswater do —Orangeville Jct. to Teeswater. 69.8	
Wingham do -Glenannan to Wingham 4.5	0.000
Grand Trunk Ry. (running powers only):	853.8
Toronto to Hamilton Jet.	36.2
Toronto, Hamilton & Buffalo Ry. (leased line):	
Hamilton Jet. to Hamilton	2.7

Guelph Jct. Ry. (leased line):

Atlantic & North-West Ry. (leased line): .

Guelph Jct. to Guelph.....

Total mileage of Ontario and Quebec Division...... 1259.2

Lachine Bridge (south end) to Megantic.....

Montreal & Atlantic Ry. (worked for account of owners)

St. John       do       -McAdam Jct. to St. John	50.1 54.5 52.5 17.9 19.6 13.7 01.1		689.3
Vanceboro Section – Vanceboro to McAdam Jct.       6         St. John       do       -McAdam Jct. to St. John.       88         Carleton       do       -Fairville to Carleton.       48         Fredericton       do       -Fredericton Jct. to Fredericton.       22         Southern       do       -McAdam to St. Stephen       33         do       .do       -Watt Jct. to St. Andrews.       27         Northern       do       -McAdam Jct. to Woodstock.       50         Houlton       do       -Debec Jct. to Houlton.       66         Aroostook       do       -Newburg Jct. to Fredericton.       56         Edmundston       do       -Aroostook Jct. to Edmundston.       57         Atlantic & North-West Ry. (leased line):       Megantic to Mattawamkeag.       56         Maine Central Ry. (running powers only):       Mattawamkeag to Vanceboro.       57         Maine Central Ry. (leased line):       Perth Centre to Plaster Rock.       57         St. Stephen to Milltown       Ry. (leased line):       51         St. Stephen to Milltown.       145       55         Emerson Branch-Emerson to Winnipeg Jct.       66         Selkirk       do       -Air Line Jct. to Stonewall.       14         do	8.8 4.0 2.1 3.9 7.5 0.8 8.0 8.6 8.4 7.2 50.1 50.1 54.5 52.5 17.9 19.6 13.7 01.1	159.9 56.1 28.0 4.6	659.3
St. John       do       -McAdam Jet. to St. John	8.8 4.0 2.1 3.9 7.5 0.8 8.0 8.6 8.4 7.2 50.1 50.1 54.5 52.5 17.9 19.6 13.7 01.1	159.9 56.1 28.0 4.6	689.3
Carleton       do       -Fairville to Carleton       4         Fredericton       do       -Fredericton       25         Southern       do       -McAdam to St. Stephen       33         do       .do       -Watt Jct. to St. Andrews.       27         Northern       do       -McAdam Jct. to Woodstock.       56         Houlton       do       -Debee Jct. to Houlton.       46         Aroostook       do       -Woodstock to Presque Isle.       88         Gibson       do       -Newburg Jct. to Fredericton.       56         Edmundston       do       -Newburg Jct. to Fredericton.       56         Maine Central Ry. (running powers only):       Mattawamkeag to Vanceboro.       57         Maine Central Ry. (running powers only):       Mattawamkeag to Vanceboro.       57         Maine Central Ry. (running powers only):       Mattawamkeag to Vanceboro.       56         St. Stephen & Milltown Ry. (leased line):       9       7         St. Stephen & Milltown Ry. (leased line):       7       7         St. Stephen to Milltown       9       6       88         Kistephen to Milltown       9       6       8         VESTERN DIVISION:       6       8       8       6	4.0 2.1 3.9 7.5 0.8 8.0 8.6 8.4 7.2 50.1 50.1 54.5 52.5 17.9 19.6 13.7 01.1	159.9 56.1 28.0 4.6	639.3
Fredericton       do       —Fredericton Jct. to Fredericton.       22         Southern       do       —McAdam to St. Stephen       33         do       .do       —Watt Jct. to St. Andrews.       27         Northern       do       —McAdam Jct. to Woodstock.       50         Houlton       do       —Debec Jct. to Houlton.       52         Aroostook       do       —Woodstock to Presque Isle.       58         Gibson       do       —Newburg Jct. to Fredericton.       55         Edmundston       do       —Newburg Jct. to Edmundston.       57         Atlantic & North-West Ry. (leased line):       Megantic to Mattawamkeag.       56         Maine Central Ry. (running powers only):       Mattawamkeag to Vanceboro.       57         Maine Central Ry. (running powers only):       Mattawamkeag to Vanceboro.       57         Maine Central Ry. (leased line):       Perth Centre to Plaster Rock.       51         Stephen & Milltown Ry. (leased line):       St. Stephen to Milltown.       56         St. Stephen & Milltown Ry. (leased line):       51       51         Stephen & Milltown       10       145         Emerson Branch-Emerson to Winnipeg Jct.       66         Selkirk       do       —Winnipeg to West Selkirk.       22	2.1 3.9 7.5 0.8 8.0 8.6 8.4 7.2 	159.9 56.1 28.0 4.6	639,3
Southern       do       -McAdam to St. Stephen       33         do       .do       -Watt Jet. to St. Andrews,       27         Northern       do       -McAdam Jet. to Woodstock,       50         Houlton       do       -Debec Jet. to Houlton,       56         Aroostook       do       -Woodstock to Presque Isle.       88         Gibson       do       -Newburg Jet. to Fredericton,       56         Edmundston       do       -Aroostook Jet. to Edmundston,       57         Atlantic & North-West Ry, (leased line):       Megantic to Mattawamkeag.       56         Maine Central Ry, (running powers only):       Mattawamkeag to Vanceboro.       76         Mattawamkeag to Vanceboro.       70       70       70         Perth Centre to Plaster Rock.       75       70       70         St. Stephen & Milltown Ry, (leased line):       75       75       75         St. Stephen to Milltown.       Total mileage of Atlantic Division       76         VESTERN DIVISION:       Main Line-Fort William to Donald       145         Emerson Branch-Emerson to Winnipeg Jet.       6       6         Stonewall do       -Air Line Jet. to Stonewall.       1         do       do       -Stonewall to Foxton.       1 <td>7.5 0.8 8.0 8.6 8.4 7.2 50.1 54.5 52.5 17.9 19.6 13.7 01.1</td> <td>159.9 56.1 28.0 4.6</td> <td>689,3</td>	7.5 0.8 8.0 8.6 8.4 7.2 50.1 54.5 52.5 17.9 19.6 13.7 01.1	159.9 56.1 28.0 4.6	689,3
do	0.8 8.0 8.6 8.4 7.2 50.1 54.5 52.5 17.9 19.6 13.7 01.1	159.9 56.1 28.0 4.6	689.1
Northern       do       -McAdam Jct. to Woodstock	8.0 8.6 8.4 7.2 50.1 34.5 522.5 17.9 19.6 13.7	159.9 56.1 28.0 4.6	689.1
Aroostook       do       -Woodstock to Presque Isle	8.6 8.4 7.2 50.1 34.5 22.5 17.9 19.6 13.7	159.9 56.1 28.0 4.6	689.1
Aroostook       do       -Woodstock to Presque Isle	8.4 7.2 50.1 54.5 52.5 17.9 19.6 13.7 01.1	159.9 56.1 28.0 4.6	689.1
Gibson       do       -Newburg Jct. to Fredericton       56         Edmundston       do       -Aroostook Jet. to Edmundston       57         Atlantic & North-West Ry. (leased line):       Megantic to Mattawamkeag.       57         Maine Central Ry. (running powers only):       Matawamkeag.       58         Maine Central Ry. (running powers only):       Matawamkeag.       57         Matawamkeag to Vanceboro.       70       70         Perth Centre to Plaster Rock.       70       70         St. Stephen & Milltown Ry. (leased line):       70       70         St. Stephen to Milltown Ry. (leased line):       70       70         Total mileage of Atlantic Division       70       70         Wain Line-Fort William to Donald       145       70         Emerson Branch-Emerson to Winnipeg Jct	7.2 50.1 54.5 52.5 17.9 19.6 13.7 01.1	159.9 56.1 28.0 4.6	689.1
Edmundston do -Aroostook Jet. to Edmundston.       57         Atlantic & North-West Ry. (leased line):       Megantic to Mattawamkeag	50.1 54.5 22.5 17.9 19.6 13.7 01.1	159.9 56.1 28.0 4.6	689.1
Megantic to Mattawamkeag.         Maine Central Ry. (running powers only):         Mattawamkeag to Vanceboro.         Tobique Valley Ry. (leased line):         Perth Centre to Plaster Rock.         St. Stephen & Milltown Ry. (leased line):         St. Stephen to Milltown Ry. (leased line):         St. Stephen to Milltown Ry. (leased line):         St. Stephen to Milltown Ry.         Total mileage of Atlantic Division         Total mileage of Atlantic Division         ESTERN DIVISION:         Main Line-Fort William to Donald         Selkirk do -Winnipeg to West Selkirk.         2         Stonewall do -Air Line Jct. to Stonewall.         1         do do -Stonewall to Foxton.         1         Gretna do -Rosenfeld to Gretna.         1         Crow's Ness Pass Line:         Dunmore Jct to Lethbridge.	50.1 54.5 52.5 17.9 19.6 13.7 01.1	159.9 56.1 28.0 4.6	689.1
Megantic to Mattawamkeag.         Maine Central Ry. (running powers only):         Mattawamkeag to Vanceboro.         Tobique Valley Ry. (leased line):         Perth Centre to Plaster Rock.         St. Stephen & Milltown Ry. (leased line):         St. Stephen to Milltown Ry. (leased line):         St. Stephen to Milltown Ry. (leased line):         St. Stephen to Milltown Ry.         Total mileage of Atlantic Division         Total mileage of Atlantic Division         ESTERN DIVISION:         Main Line-Fort William to Donald         Selkirk do -Winnipeg to West Selkirk.         2         Stonewall do -Air Line Jct. to Stonewall.         1         do do -Stonewall to Foxton.         1         Gretna do -Rosenfeld to Gretna.         1         Crow's Ness Pass Line:         Dunmore Jct to Lethbridge.	50.1 54.5 52.5 17.9 19.6 13.7 01.1	56.1 28.0 <u>4.6</u>	689.1
Mattawamkeag to Vanceboro.         Tobique Valley Ry. (leased line):         Perth Centre to Plaster Rock.         St. Stephen & Milltown Ry. (leased line):         St. Stephen & Milltown Ry. (leased line):         St. Stephen & Milltown Ry. (leased line):         St. Stephen to Milltown         Total mileage of Atlantic Division         YESTERN DIVISION:         Main Line–Fort William to Donald         Selkirk do –Winnipeg to West Selkirk.         2         Stonewall do –Air Line Jet. to Stonewall.         1         do do –Stonewall to Foxton.         1         Gretna do –Rosenfeld to Gretna.         1         Pembina Mountain Branch–WinnipegJet. to Manitou 10         Crow's Ness Pass Line:         Dunmore Jet to Lethbridge.	50.1 54.5 52.5 17.9 19.6 13.7 01.1	28.0	689.1
Perth Centre to Plaster Rock	50.1 54.5 52.5 17.9 19.6 13.7 01.1	4.6	689.1
St. Stephen to Milltown. Total mileage of Atlantic Division ESTERN DIVISION : Main Line-Fort William to Donald	50.1 54.5 52.5 17.9 19.6 13.7 01.1		689.1
Main Line—Fort William to Donald       145         Emerson Branch—Emerson to Winnipeg Jct.       6         Selkirk       do       —Winnipeg to West Selkirk.       2         Stonewall       do       —Air Line Jct. to Stonewall.       1         do       do       —Stonewall to Foxton.       1         Gretna       do       —Rosenfeld to Gretna.       1         Pembina Mountain Branch—Winnipeg Jct. to Manitou 10       10         Crow's Ness Pass Line :       10         Dunmore Jct to Lethbridge.       10	50.1 54.5 52.5 17.9 19.6 13.7 01.1		689.1
Main Line—Fort William to Donald	94.5 22.5 17.9 19.6 13.7 01.1		
Emerson Branch—Emerson to Winnipeg Jct	94.5 22.5 17.9 19.6 13.7 01.1		
Selkirk       do       -Winnipeg to West Selkirk	22.5 17.9 19.6 13.7 01.1		
Stonewall       do       —Air Line Jct. to Stonewall       1         do       do       —Stonewall to Foxton       1         Gretna       do       —Rosenfeld to Gretna       1         Pembina Mountain Branch—WinnipegJct. to Manitou 10       10         Crow's Ness Pass Line :       —       10         Dunmore Jct to Lethbridge	17.9 19.6 13.7 01.1		
do       do       —Stonewall to Foxton	19.6 13.7 01.1		
Gretna do —Rosenfeld to Gretna 1 Pembina Mountain Branch—Winnipeg Jct. to Manitou 10 Crow's Ness Pass Line : Dunmore Jct to Lethbridge	13.7		
Pembina Mountain Branch–WinnipegJct. to Manitou 10 Crow's Ness Pass Line : Dunmore Jct to Lethbridge	01.1	1000 1	
Crow's Ness Pass Line : Dunmore Jct to Lethbridge	_	1000 1	
Dunmore Jct to Lethbridge 10	05.8		
	10000	1689.4	
Lethbridge to Kootenay Landing			
	_	393.9	
Manitoba South-Western Colonization Ry. (leased line):	1 00		
Manitou to Deloraine			
Winnipeg to Glenboro       10         Elm Creek to Carman.       1	01.9		
		214.4	
Souris Branch and Extensions:			
	56.2		
Glenboro to Souris			
Deloraine to Napinka 1			
Menteith Jct. to Reston			
Reston westward (Pipestone extension)			
North Portal to Pasqua 10	60.3	438.9	
Qu'Appelle, Long Lake & Saskatchewan Ry, (worked		400.9	
for account of owners)		253.6	
Calgary & Edmonton Ry. (worked for account of			
owners)		294,4	
Total mileage of Western Division			3284
ACIFIC DIVISION	-	1.1.1.1.1.1	1
Main Line—Donald to Vancouver 44	58.0		
New Westminster Branch	8.2		
Vancouver to Coal Harbour	1.2		
	10.1		
Arrow Lake Branch, Revelstoke to Arrow Head	27.8		1
Columbia & Kootenay Ry. (leased line):		- 505.3	1
Nelson to Robson	27.7	7	
Spur to mouth of Kootenay River	0.8		
Branch Line-Slocan Jct to Slocan City	32.0		
		60.5	
Columbia & Western Ry. (leased line): Robson to Rossland	33.2	,	
Trail to Smelter Junction.	33.2 2.0		
	2.0 65.5		
		100.7	
Shuswap & Okanagan Ry. (leased line):	*		
Sicamous Jct. to Okanagan Landing		51.0	)
Nakusp & Slocan Ry. (leased line) :			
	36.9		
Three Forks to Sandon (Branch line)	4.5		
" Whitewater " (under construction)	8.		
	-	- 49.1	-
Total mileage of Pacific Division			766

# SUMMARY.

15.0

167.1

184.4

Mileage included in the C. P. R. Traffic Returns. Mileage of other lines worked	MILES. 6681.2 732.4
Mileage under construction, including extension of the Pipestone and Stonewall branches and a portion of the Crow's Nest Pass line, which although practically completed, were not in operation at the end of the year	,
Mileage of Lines controlled :	
Minneapolis, St. Paul & Sault St. Marie Railway       1245.0         Duluth, South Shore & Atlantic Railway       589.0	and the second
	9618.6

