CIHM Microfiche Series (Monographs) ICMH Collection de microfiches (monographies)



Canadian Institute for Historical Microreproductions / Institut canadien de microreproductions historiques



Technical and Bibliographic Notes / Notes techniques et bibliographiques

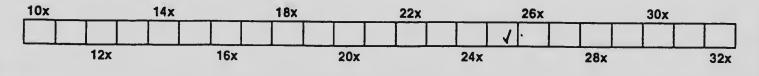
The Institute has attempted to obtain the best original copy available for filming. Features of this copy which may be bibliographically unique, which may alter any of the images in the reproduction, or which may significantly change the usual method of filming are checked below. L'Institut a microfilmé le meilleur exemplaire qu'il lui a été possible de se procurer. Les détails de cet exemplaire qui sont peut-être uniques du point de vue bibliographique, qui peuvent modifier une image reproduite, ou qui peuvent exiger une modification dans la méthode normale de filmage sont indiqués ci-dessous.

	Coloured covers /	Coloured pages / Pages de couleur
	Couverture de couleur	Pages damaged / Pages endommagées
	Covers damaged /	
	Couverture endommagée	Pages restored and/or laminated / Pages restaurées et/ou pelliculées
	Covers restored and/or laminated /	3
	Couverture restaurée et/ou pelliculée	Pages discoloured, stained or foxed / Pages décolorées, tachetées ou piquées
	Cover title missing / Le titre de couverture manque	
_		Pages detached / Pages détachées
	Coloured maps / Cartes géographiques en couleur	· Lyco dolation of / Lyco dolatiloco
		Showthrough / Transparence
	Coloured ink (i.e. other than blue or black) /	
	Encre de couleur (i.e. autre que bleue ou noire)	Quality of print varies /
		Qualité inégale de l'impression
	Coloured plates and/or illustrations /	
	Planches et/ou illustrations en couleur	Includes supplementary material /
		Comprend du matériel supplémentaire
	Bound with other material /	
	Relié avec d'autres documents	Pages wholly or partially obscured by errata slips,
		tissues, etc., have been refilmed to ensure the best
	Only edition available /	possible image / Les pages totalement ou
	Seule édition disponible	partiellement obscurcies par un feuillet d'errata, une
		pelure, etc., ont été filmées à nouveau de facon à
	Tight binding may cause shadows or distortion along	obtenir la meilleure image possible.
	interior margin / La reliure serrée peut causer de	• •
	l'ombre ou de la distorsion le long de la marge	Opposing pages with varying colouration or
	intérieure.	discolourations are filmed twice to ensure the best
_		possible image / Les pages s'opposant ayant des
	Blank leaves added during restorations may appear	colorations variables ou des décolorations sont
	within the text. Whenever possible, these have been	filmées deux fois afin d'obtenir la meilleure image
	omitted from filming / II se peut que certaines pages	possible.
	blanches ajoutées lors d'une restauration	
	apparaissent dans le texte, mais, lorsque cela était	
	possible, ces pages n'ont pas été filmées.	

This item is filmed at the reduction ratio checked below / Ce document est filmé au taux de réduction indiqué ci-dessous.

Additional comments /

Commentaires supplémentaires:



The copy filmed here has been reproduced thanks to the generosity of:

Library Agriculture Canada

The images appearing here are the best quality possible considering the condition and legibility of the original copy and in keeping with the filming contract specifications.

Original copies in printed peper covers are filmed beginning with the front cover and ending on the last page with e printed or illustrated impression, or the back cover when appropriate. Ali other original copies are filmed beginning on the first page with a printed or illustrated impression, and ending on the last page with e printed or illustrated impression.

The last recorded frame on each microfiche shali contain the symbol \longrightarrow (meaning "CON-TINUED"), or the symbol ∇ (meaning "END"), whichever applies.

Maps, plates, charts, etc., may be filmed at different reduction retios. Those too large to be entirely included in one exposure are filmed beginning in the upper left hand corner, left to right end top to bottom, as many frames as required. The following diagrams illustrate the method: L'exemplaire filmé fut reproduit grâce à la générosité de:


Bibliothèque Agriculture Canada

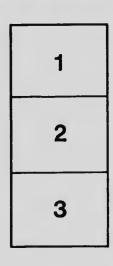
Les Images sulvantes ont été reproduites avec le plus grand soln, compte tenu de la condition et de la netteté de l'exemplaire filmé, et en conformité avec les conditions du contrat de filmage.

Les exemplaires originaux dont la couverture en papler est imprimée sont filmés en commençant par le premier plat et en terminant soit par la dernière page qui comporte une empreinte d'impression ou d'iliustration, soit par le second plat, seion le ces. Tous les eutres exemplaires originaux sont filmés en commençant par la première page qui comporte une empreinte d'impression ou d'iliustration et en terminant par la dernière page qui comporte une telle empreinte.


Un des symboles suivants apparaîtra sur la dernière image de chaque microfiche, selon le cas: le symbole → signifie "A SUIVRE", le symbole ♥ signifie "FiN".

Les cartes, pianches, tabieaux, etc., peuvent être filmés à des taux de réduction différents. Lorsque le document est trop grand pour être reproduit en un seul ciiché, il est filmé à partir de l'angle supérieur gauche, de gauche à droite, et de haut en bas, en preneux le nombre d'images nécessaire. Les diegrammes suivants illustrent la méthode.





1	2	3
4	5	6



DOMINION OF CANADA DEPARTMENT OF AGRICULTURE EXPERIMENTAL FARMS

PLUM CULTURE

AND

DISTRICT LISTS OF PLUMS SUITABLE FOR CANADA

WITH

DESCRIPTIONS OF VARIETIES

BY

W. T. MACOUN,


Dominion Horticulturist, Central Experimental Farm.

BULLETIN No. 43 (REVISED EDITION)

1918

Published by direction of the Hon. MARTIN BURPELL, Minister of Agriculture, Ottawa, O.

b30.4 C212 Exp. Farms Service Bul.



DOMINION OF CANADA DEPARTMENT OF AGRICULTURE EXPERIMENTAL FARMS

PLUM CULTURE

AND

DISTRICT LISTS OF PLUMS SUITABLE FOR CANADA

WITH

DESCRIPTIONS OF VARIETIES

 $\mathbf{B}\mathbf{Y}$

W. T. MACOUN,


Dominion Horticulturist. Central Experimental Farm.

BULLETIN No. 43

(REVISED EDITION)

1913

Published by direction of the Hon. MARTIN BURRELL, Minister of Agriculture, Ottawa, O. 48069--1



To the Honourable

The Minister of Agriculture.

Suc. - I beg to submit for your appreval Bulletin No. 43 of the Experimental Farm series which has been revised under my direction by Mr. W. T. Macoun, Dominion Horticulturist.

The subject treated of is Plum Culture and the information presented has been largely derived from the experience gained in connection with plum growing at the Central Experimental Furm during the past twenty-five years. In this bulletin information is given as to the best methods of preparing the soil for a plum orehard, with particulars also as to the planting and subsequent care of the trees. Instructions are also given as to methods of pruning, grafting and on many other topics relating to this branch of fruit industry. Lists of varieties of plums suitable for plunting in different parts of Canada are given with descriptions as to the character, quality and time of ripening of each sort. Some of the insects and discases to which the plum is subject are also referred to and methods of treatment suggested. A chapter has then plum defined by Mr. F. T. Shutt. Dominion Chemist, on fertilizers for the plum orchard.

It is hoped that the information submitted will be useful to those interested in the cultivation of this fruit in Canada, that it will prove a stimulus to the further planting of i — s and that it may aid in making the growing of this useful fruit more success. and more profitable in this country.

I have the honour to be, sir,

Your obedient servant.

J. H. GRISDALE. Director Dominion Experimental Farms.

Ottawa, August 29, 1910.

48069-11




TABLE OF CONTENTS.

Pae	ie.
Classification of plums	Ŧ
European plums	33
Japanese plums	40
Americana plums	10
Nigra plums,	48
Hybrid plums,	19
Culture in different provinces of Canada	12
Experiments with plums at the Central Experimental Farm	13
Seedling varieties	11
Cross-breeding.	15
Propugation	15
Stoeks	15
Budding	16
Grafting	18
Material needed in grafting and budding	21
Grafting wax	22
The nursery.	22
The orehard	23
Soil and exposure.	23
Preparation of land,	23
Laying out of the orchard	25
Windbreaks	25
Kind of trees to plant	26
Planting	26
Varieties	27
Varieties for the different provinces of Canada,	28
Description of varieties	32
European varieties,	32
Japanese varieties,	10
Americana varieties	10
Nigra varieties	45
llybrid varieties	48
Varieties of plums being tested at the Central Experimental Farm	51
Pollination of plums	53
Season of blooming of Americana and Nigra plums	57

48069 - 2

.

5

	PAGE.
Pruning	. 57
Fertilizers for the plum orchard	. 57
Cultivation	. 59
Cultivation	. 59
Cover crops	. 60
Thissing the fruit.	
Dannos	. 01
Comming and preserving American phuses	
Spraying	. 65
Diseases of the plum	65, 71
Insecticides and fungicides	. 69

PLUM CULTURE

ΒY

W. T. MACOUN,

Dominion Horticulturist.

If every member of every family in Canada had a plentiful supply of plums of the best quality for home use, and if enough of the fruit were exported profitably from Canada to supply the demands of the people of other lands there would be less necessity for publishing a bulletin on Plum Culture; but unfortunately this is far from being the ease. Comparatively few people get good plums to eat, especially in the fresh condition, and the export trade in plums, whatever it may be in the future, is practically nothing at the present time.

Past experience has been that the consumption of fruit increases almost, or quite, as rapidly as the supply, providing the latter is properly distributed, and it is not too much to expect that it will do so in the future, at least for some time. The desire for fruit grows on the consumer, and the better the quality of the fruit supplied the greater will be the desire for it.

The plum has not been as profitable to grow in Canada as some other fruits, but with a eareful selection of varieties and good eare it will be found to give fairly good returns. In those parts of Canada where the European plums do not succeed, the improved native and American varieties have been found very profitable. Some of these ripen before the European plums come on the market and they sell at high prices.

In preparing this bulletin, it has been necessary to correspond with many fruit growers in Canada to obtain accurate information in regard to plum culture in different parts of the Dominion. This, with the knowledge gained from experience at the Central Experimental Farm, has enabled the writer to make this bulletin much more useful than it otherwise would be.

CLASSIFICATION OF PLUMS.

There are five species of plums from which are derived most of the cultivated varieties of to-day, namely, the European, derived from *Prunus domestica*, *Prunus insititia*, and *Prunus carasifera*; the Japanese, from *Prunus triftora*; and the American, from *Prunus americana*, *Prunus nigra*, and *Prunus hortulana*. A Chinese species, *Prunus Simonii*, has given at least one variety and has been used extensively in cross-breeding, and the so-called Western Sand Cherry, *Prunus pumila Besseyi*, a native of North America, has also been used as a parent in plum breeding.

ETROPEAN PLUMS.

This class of plum has reached a higher stage of development than either the Japanese or American, which is due to the fact that they have been under cultivation from very early times and that more systematic and intelligent labour has been spent on their improvement. It is thought by some authorities that the European plums have gradually developed from the Damson, and that the latter originated

 $48069 - 2\frac{1}{2}$

from the European sloe, *Prunus spinosa*. The Damsons, however, are so distinct in tree and fruit from other European plums that other authorities have a separate group of them. There is such a wide difference between the Damson and the Reine Claude or Green Gage groups that it seems reasonable to suppose that the origin of the two was different, and indeed they have been regarded as different types, at least since the Middle Ages. Both the Damsons and the Green Gages come fairly true from seed. The following elassification is the same as that given in the 'Plums of New York' (Hedrick) and 'Plums and Plum Culture' (Waugh):

Yellow Egg type.—This includes some of the largest European plums and is represented by Yellow Egg, Golden Drop, and Grand Duke.

Perdrigon type.—The only variety of this type which is grown in Canada, to the writer's knowledge, is the French Red Perdrigon, introduced by the Trappist Fathers, Oka, Que.

Diamond type.—(Waugh), Imperatrice type (Hedrick).—This includes some of the most productive, firmest and best shipping varieties but usually those of only inedium quality. Varieties of this type are Diamond, Kingston, Quackenboss, Glass, Shipper, Mount Royal, and Arctic. Archduke and Grand Duke, while differing considerably from the type, might be put here.

Bradshaw type.—Under this type, Professor Waugh includes Bradshaw, Victoria, Poud, Field, Duane Purple, Oswego and Giant Prune. These varieties, however, have not as many characteristics in common as those of the previous types. In the 'Plums of New York' they are included in the next.

Lombard type.—Represented by Lombard. Communia, Vorenesh 20 of Budd, Leipsic of Budd, Prince of Wales and Merunka. The early Red Russian and White Nieholas of Budd would also be included in this type.

Prune Group.-Represented by Italian Prune (Fellenberg), German Prune, Raynes, Agen, and Ungarish.

Damson Group .-- In this are the Damson type and Mirabelle type.

Damson type.-The best known varieties of this type are Shropshire, French, Frogmore and Cluster.

Mirabelle type .- The varieties grown in Canada are Mirabelle précoce and Mira-

belle tardive. Reine Claude or Green Gage Group.—There is a large number of the dessert varieties in this group, the principal being Reine Claude, Green Gage, L wrence, Imperial Gage, McLaughlin, Jefferson, Washington, General Hand, Bleeker Peter's Gage and Queen May.

Plums of the European class succeed best in Ontario in the counties bordering on the great waterway southward and eastward from the Georgian Bay to the Thouand Islands. They may be grown very successfully all through south-western Ontario and the Niagara peninsula, and through the central counties to those bordering on Lake Huron. East of Toronto the best varieties are grown within twenty-five or thirty miles of Lake Outario. North and east of these areas, only the hardiest kinds succeed well, and but very few are hardy north of latitude 45°.

In the province of Quebec, a few varieties give fair satisfaction in the Eastern Townships and a few on the Island of Montreal, and along the Ottawa river above Montreal, past the Lake of the Two Mountains. Along the south shore of the St. Lawrence river, below the city of Quebee, in the counties of Levis, Belleehasse, Montmagny, L'Islet, Beauce, Kamouraska and Temiseouata, most of the finest varieties of European riums can be grown with good success, and along the north shore in the counties of Portneuf, Quebec (Island of Orleans, especially), and Charlevoix, some of the hardiest sorts succeed. It is, however, near the river, and where its influence is felt, that these plums succeed best.

On Prince Edward Island, the European plums do well; also in many parts of Nova Scotia, and they do particularly well in the southern part of that province. In New Brunswick, some of the varieties succeed in the warmer parts of the province, particularly along the Lower St. John river and near the south coast.

The European physics do exceptionally well on Vaneouver Island and the Lower Mainland of British Cohumbia, and also in the Okanagan, Kootenay and other valleys, and no do abt in many of the northern valleys of that province with temperate climates, where they have not been fully tested yet, they will be found to succeed.

In the Prairie provinces, the European plums have not been found sufficiently hardy, the trees being winter-killed.

The hardiness of the European plum appears to be governed partly by the moisture of the atmosphere, and partly by the temperature. At Ottawa, very few varieties will fruit at all, and most of these bear a good erop only onee in three or four years. It is not the wood which is killed by winter, although winter-killing of the tips does occur when the temperatures are very low, but the flower buds are destroyed. This killing of the buds appears to be due partly to the dry, cold weather of winter, and partly to spring frosts. Good crops of European plums have been produced at Ottawa after the temperature had been lower than 20° Fahr. below zero the previous winter, showing that temperature alone is not the eause of failure. Along the south shore of the St. Lawrence, below the city of Quebec, where the temperature falls 30 degrees Fahr, below zero, good crops of the best varieties of European plums are regularly produced. The moisture of the air in this case appears favourable to the preservation of the flower buds, even though the temperature is low. There is a great difference, however, in the hardiness of the different varieties, and in time seedlings may be produced which will have flower buds eapable of surviving the coldest temperatures which occur in cold districts in any winter. Sudden changeof temperature are hard on flower buds, but near large bodies of water the temperature does not change suddenly.

JAPANESE PLUMS.

Owing partly to their introduction being comparatively recent, partly to their vigour, productiveness and good shipping qualities, and partly to the way they have been boomed, the Japanese plums have been widely planted on this continent in recent years. Although introduced into America as recently as 1870, this elass of plum is now almost as well known as the European. The origin of the Japanese plum is unknown, but it is thought to be a native of China. The Japanese were not very systematic in their nomenclature, and when the plums were introduced into America there was great confusion of names. They have, however, been fairly well worked out, and the best known and most profitable kinds can now be obtained true to name. Many seedlings have heen grown in the United States and a large number of hybrids originated, some of which have great merit.

The fruit of most of the varieties is only medium in quality: a few, however, are good, and a still smaller number very good. The productiveness, firmness, appearance and good keeping qualities are what make these plums valuable. The majority of the Japanese plums are not as hardy in the flower bud as the European and some are much tenderer. They bloom very early, and on this account are more likely to be injured by spring frosts. The Burbank and Red June are, perhaps, the hardiest.

The Simon or Apricot plum *Prunus Simonii*, Carr., though not a Japanese plum has some of its characteristics and may be classed with the Japanese here. This plum is thought to be a native of Chinn and was introduced into America from France about twenty years ago. It has not been planted to any extent in Canada, nor is it widely grown in the United States. The tree is productive and the fruit is large and handsome, though inferior in quality. The fruit keeps and ships well. It does not appear to be any hardier than the Japanese plums. It has been grown with success in south-western Ontario, but is not a desirable plum to plant. It has been used as a parent in cross-breeding.

AMERICAN PLUMS.

These plums have a wide range on the American continent, being found wild from Mexico north to the province of Manitoba, and from the Atlantie to the Pacific oceans. They are represented over this great area by seven distinct species and six recognized groups or types. Of these, the cultivated varieties originating from the American wild plum *Pranus americana*, Marsh, and the Canadian plum, *P. nigra*, Ait, include nearly all the American plums that are profitably grown in Canada. The more sonthern groups, of which a few varieties are partially successful, are: the Miner group, *Prunus hortulana mineri*, Bailey, which, is closely related to *Prunus americana*, but has some resemblance to the Wildgoose group; and the Wildgoose group, *Prunus hortulana*, Bailey. It is, however, only in the mildest parts of Canada that they are even fairly satisfactory. At Ottawa, the flower buds are injured and the erop light. The varieties of the Wayland and Chicasaw groups of plums,—two other important groups—are too tender for most districts in eastern Canada.

Americana Group.—This group has, up to the present time, furuished the best varieties of American plums. The range of Prunus americana as given by Hedrick in the 'Plums of New York' is as follows:—'The boundary line of its northern range passes through Central New York to Central Michigan, southern Wiseonsin, Minnesota, and South Dakota, extending north westward to Manitoba and reaching its western limits in Utah. It occurs locally southward through Colorado to northern New Mexico. It is rare in Oklahoma and does not occur in Texas, but is represented in Missouri by a pubescent form. East of the Mississippi the typical species occurs in all of the States from Central New York sonthward to northern Florida.'

The tree is a spreading grower, sometimes reaching a height of twenty feet. On account of its spreading habit the trunk and large branches are often split or broken by winds when laden with fruit or by heavy snow storms in winter, and this is a serious drawback to some varieties especially. The varieties of this species bloom later than the Canada plum, P. nigra, and sometimes escapes frost from which the native species suffer, an example of which occurred in Ottawa in 1902 and 1913. The trees are very productive and the fruit is much improved in size by thinning. The fruit varies greatly in size and the colour ranges from yellow to red. The skin is generally tough, and often thick and astringent, but the flesh is moderately firm or firm, very juliey, sweet, and sometimes rich and high flavonred. The stone usually elings, but oceasionally is almost or quite free. When growing wild, this tree is found thriving best in rich and rather moist soil, but under cultivation it succeeds very well even where the soil is comparatively poor and not very moist. It is only about sixty years since the Americana plums were thought worthy of cultivation, but during the past few years the cultivated and named varieties have increased so fast that there are now over two hundred of them. The size, appearance and quality are also very much improved. Indeed, the improvement is remarkable considering the short time in which it has been made, and we may hope for still greater improvement yet. The apparance of the plums is all that could be desired, and the best varieties are almost large enough, but there is great room for improvement in the character of the skin and flavour of the fruit, although the latter is good. Earlier varieties are also wanted. The present fruiting season of the Americana plums at Ottewa is from the fourth week of August until about the last of September. Some varieties of this group are Bixby, Wolf, Hawkeye, Stoddard, Braekett and DeSoto.

Nigra Group .- From this group of plums, of which Prunus nigra is the species, will probably be originated the varieties which will be of greatest value in the northern parts of Ontario, and the coldest parts of the province of Quebee. This is the wild plum of Eastern Canada, having a range from the Maritime Provinces westward to Lake Huron. It is found in Michigan, in northern New York and in the New England States. It is also found in Newfoundland. Although in some places this species ean searcely be distinguished from P. americana, into which it seems to merge in some districts, in the colder parts of the provinces of Ontario and Quebee the tree is very distinct, and for this reason we prefer considering it a separate species although some good authorities n ke it merely a variety of P. americana. It is a more upright grower than P. americana and the wood is darker and tougher. The grent advantage. It blooms tree seldom breaks down like P. americana, which i earlier and has larger flowers than the Americana. ae flowers also have a pinker tinge, especially when opening. The serrations of the leaves are rounded, not acute as with Americana and the leaves are broader than the latter. The fruit ripens early, and on this account is sometimes more profitable, as it can be marketed when there is little competition with other plums. Although the named varieties which are now upon the market are not as high in quality as the best of the Americana group, some of the wild seedlings are fully as good in quality, though not as large. The skin of the Canada plum is thinner than the other species and breaks up easier when cooked. The colour of the fruit varies almost as much as P. americana, but is more often entirely red with little or no bloom. The shape varies, but the fruit is more regularly oblong and oval than P. americana and is not flattened like that species. The Canada plums begin te ripen about August 1 at Ottawa, and the season extends to September. Very little has yet been done either in the United States or Canada to improve P. nigra, but as good results are as likely to be obtained as with P. americana. Some of the varieties of this group are Carstesen, Aitkin, Odegard, Cheney.

HYBRID PLUMS.

During the past ten years a number of hybrid plums have been placed upon the market. Most of the more prominent of these were originated by Luther Burban's, of California, who has devoted much time to this work. Few of his hybrids, however, which are now on the market have proved caluable in Canada. The parents of most of them are varieties which do not prove successful where the climate is severe. The warmer parts of Ontario, Nova Seotia and British Columbia, where the Japanese plums do well, are where they are most likely to succeed. Maynard is one of the most useful. The Omaha, a hybrid originated by Williams of Nebraska, is proving very valuable at Ottawa on account of its earliness. Hansen has originated some hybrid plums which are proving hardy in the colder districts.

There is a wide field for work in plum hybridization. If blood of the European and Japanese varieties can be introduced into the Americanas and Nigras and the hardiness of the latter maintained, plum culture in the north will receive a great ingetus. It is not too much to hope that this will soon be accomplished, and, in the case of the Japanese and Americana, the Omaha is an example of a combination of these two.

PLUM CULTURE IN THE DIFFERENT PROVINCES OF CANADA.

A circular was sent out to leading fruit growers in the different provinces of Canada, in which certain questions were asked relating to plum culture in each province. From the replies, the following summaries have been made, which it is thought may prove useful.

Prince Edward Island.—The European plans succeed well in this province. The Japanese varieties are too tender, and natives are not desired. The quantity of plums grown on the Island is limited as the home market is not large. Plums have been shipped with good success to the mining towns in Cape Breton and Nova Seotia. Late spring frosts sometimes affect the erop. The trees, as a rule, bear heavily every other year, but are not long-lived. Black Knot is the most troublesome disease, and Shot-hole fungus also causes injury. Plum culture is considered profitable.

Nova Scotia.—The climate of the Annapolis and adjacent valleys and pariz of the south coast is admirably suited for the culture of the European plum, and some of the Japanese varieties do well also. Large quantities of plums could be grown, but, owing to the small size of most of the towns, the market is amited at present. Cold, wet weather in spring, especially during blossoming time, and severe winters, affect the crop occasionally. Very early and very late varieties are profitable as they do not come so much into competition with Oatario fruit. Black Knot and Brown Rot are troublesome, but the latter is not so prevalent as in some other paris of Canada.

New Brunswick.--Except near the Lower St. John river and near the coast in Charlotte and some of the other counties, where a few of the hardier European plumdo fairly well, the chief dependence must be in the Native and Americana varieties. Severe winters and late spring frosts are, occasionally, hard on the European plum-Black Knot is the most prevalent disease; and of insects, the Curculio. Local marketare good but they are mainly supplied with plums from other provinces.

Quebec.—With the exception of the south shor of the Lower St. Lawrence river where there is open water in winter as a result of which the European plums succeed admirably, it being possible to grow many more plums than is being done at present, the growing of plums is confined mainly to the Native and Americana valleties. Along the Ottawa Valley, in the vicinity of Montreal, and in the Eastern Township-. European plums give crops occasionally, but the winters are too severe to make them a commercial success except in the most protected places. In L'Islet and Kamouraska counties where most of the European and Domestica plums are grown, the growers are now canning their plums with good success. The season is very late, some varieties keeping into November. Good prices are obtained for native plums in local markets, but the larger cases and towns are supplied with European plums from western Ontario.

Black Knot is the commonest and most injurious disease. There is also some Brown Rot. Seab and Plum Pocket affect the native plums very badly and in some places they rarely mature because of these diseases, unless sprayed. Curculio is often injurious unless the trees are well sprayed.

Ontario.—The elimate of a large part of western Ontario is suited to the enture of both European and Japanese plums and great quantities are grown in the Niagara district especially. Along Lake Huron further north, the European plumdo well. Sometimes low temperatures in winter or spring frosts lessen the crop. In Eastern Ontario, only the hardiest European plums need be tried and it is only in an oceasional year that there is a full crop of these, even in protected places, the winters being too severe. The Native and Americana varieties do well in eastern and north central Ontario and early varieties bring good prices. In northern Ontario, the earliest native varieties should be tried.

In the plum districts, the Brown Rot is the most serious disease, but some varieties are not much affected. Curculio is controlled by spraying.

Where the Native plums are relied upon, the Seab and Plum Pocket make the crop very uncertain unless the trees are thoroughly spraye.i. Taking one year with another, there is a fair profit in plums in Ontario.

Prairie Provinces. In the Prairie Provinces the winters are too severe for any but the Nigra and American, varieties, the Native varieties and the hybrids between the plum and the Sand Cherry. Early varieties are the most desirable as the later Americanas do not ripen. Spring frosts often prevent the rotting of fr it of even the Native sorts. Good prices are given for Native plums when they can be obtained.

British Columbia.—Large quantities of plun's can be grown in British Columbia, as the climate is admirably suited to their culture in many parts. The varieties that ship well are the most profitable. The Italian P une (Fellenberg) is the variety most largely grown. The Japanese varieties succeed in the warmer parts. In the dry districts, there is little injury from disease, but on the lower mainland Brown Rot often causes great loss. Spring frosts sometimes lessen the crop. In the moist districts, moss on trees is sometimes troublesome unless the trees are well sprayed when dormant.

EXPERIMENTS WITH PLUMS AT THE CENTRAL EXPERIMENTAL FARM, OTTAWA.

Experiments with plums were begun at the Central Experimental Farm in 1888 and have been continued ever since. The testing of varieties t determine their hardiness, productiveness, and other qualities has been one of the most important experiments, and a large number of variet.es have been tested. Experiments have also been carried on with various stocks, to learn which was the most satisfactory for the various classes of plums, and different methods of grafting have also been tried. The -praying of the trees with various mixtures and solutions to control fungous diseases and insect pests has also been a important part of the work. Careful records have been kept of the dates of blocming of the different varieties, and the information thus obtained is very useful, as it has been proven by Waugh and others that few varieties of American plums are self-fertile, and it is thus necessary to have, in most eases, some other kind blooming at the same time in order that fruit may set well. A table showing the blossoming period of the different varieties will be found in this bulletin. The yields from each individual plant tree are kept separate, and it is thus possible to tell whether one tree is bearing better than another. Much work has been done in testing and originating seedling plums, especially of the American varieties, and a few very promising sorts have been produced and introduced. More attention is now being paid to the Native species Prunns nigra. Some experimental work in cross-breeding has also been carried on.

The soil in the phun orchard is not as suitable as it might be, being a light, sindy loan but good phuns are raised. The trees were originally 20 by 20 feet apart, but interplanting has been earried on and the trees are now 20 by 10 feet apart and some 20 by 15 feet. There are now 323 trees in the orchard. In addition there is a large number of + dlings planted 10 by 10 feet apart.

Following are one number of varieties of each group or class in the orchard and nursery :---


48069 - 3

		Number of	Varieties.
Group or Class.			24
European.			65
Amonitative sector and the sector secto	•		8
Nigro	•		2
Winer the second s			ĩ
Wawland-like.	•		19
Hybrid	۰.		-
			119
Total varieties	1		

SLEDLING VARIETIES.

While there are many fine named varieties of phims which succeed in the more favourable parts of the provinces of the Dominion, there is always the possibility of getting something better. In the colder parts of the provinces where few of the better plums succeed, there is a tine opportunity for developing hardier and better kinds. One of the easiest and bes, methods of obtaining new varieties is by growing seedlings from the stones of the best plums which havo ripened in the distriet where new kinds are desired, and if no plums have yet been grown these stones should be procured from the nearest place where they can be obtained. The European plums have been improved for so many centuries that it will be difficult to obtain a seedling plum of this class which will be better in quality than the best now in cultivation, but the prospects for obtaining trees with hardier fruit buds are very The native and Americana plums have been, relatively speaking, little bright. improved as yet, and there is a wide field for development here. Stones should be saved from the largest phuns from the most productive tree of the variety of which seedlings are desired. These stones should, when possible, be phinted immediately after the fruit is ripe, as if the stones become dry they will not germinate as well, and sometimes will not grow at nll. If they are planted at the time the fruit is ripe it is not necessary to remove the pulp. If the stones cannot be conveniently planted They may be kept over at this time they should not be allowed to become dry. winter it boxes mixed with sand, which should be moist but not wet. A layer of sand about one inch in thickness is put in the bottom of the box and is merely covered with a layer of stones, the latter are then lightly covered with sand and another layer of stones on top, and so on until the box is filled. This is called stratification. The box should be buried outside where there is good drainage and no danger from small animals, or kept in a cellar. If the stones freeze when they are thus moist in sand they will crack and seedlings grow quicker in the spring, but there is a danger of their drying out when exposed to the frost unless the box is buried. Stones spread outside in the autumn in a well drained place and lightly covered with soil will often come through the winter in fine condition.

The stones should be planted not more than one inch deep (often they are planted too deep) in good loamy soil, in rows three feet apart and dropped from one to two inches apart in the rows. These usually germinate in the spring, but if the stones have become dry before planting few, if any, will germinate the first year but the next year, if they have not been too dry before planting they will germinate well, if not disturbed. The soil should be kept thoroughly enlivated during the summer to induce a thrifty growth. The next spring or the one following, the young trees should be planted out about ten feet apart and left to fruit, which they will do in from three to six years. Scions may then be taken from the promising varieties and grafted. Stones planted from the best of these will be likely to produce something still better. As many of the seedling plums, especially of the Americana and mative varieties are as good as their parents, the ground on which they are growing is not lost as the fruit can be sold to advantage.



European plum top-grafted on Nigra plum three feet from ground.

tree becomes top heavy and if it does not die owing to a poor eirenlation of sap, the graft is liable to be broken off by wind. The tree in the accompanying cut (a European plum top-grafted on *Prunus nigra*) was killed because there was not a free eirenlation of sap. The stock also, if it is tender, may be winter killed, and a tree which may be perfectly hardy above ground is rnined by being grafted on such a stock. Nurserymen find that the scion influences the root system of the stock, but it is not so clear that the scion or graft makes the scion any hardier.

If a tree is planted deep enough, roots may be thrown from the seion and the tree will eventually be on its own roots, but this should not be depended on as a rule, and 48069-31

CROSS-BREEDING.

New varieties of plums may be obtained by cross-breeding, and by this method one is even more likely to obtain the kind of plum desired, but the time for this work is so limited, being only a few days when the flowers are opening, that only specialists can very well undertake it. The method of crossing is explained in Bulletin No. 37 on Apple Culture.

PROPAGATION.

The plum is propagated principally by budding and grafting, although a few varieties will strike more or less readily from euttings, and some kinds when on their own roots are increased from suckers.

STOCKS.

While it has not yet been clearly proven that the stock on which a seion is grafted will materially change the flavour or season of the fruit, it does affect the vigour and fruitfulness of the tree in a greater or less degree. If a seion is grafted on a dwarf stock the tree will be dwarfed and will come into bearing sooner than if grafted on a thrifty stock, as anything which checks the growth of the tree promoteearly fruitfulness. It is possible, however, especially in top grafting, to have such a slow growing stock that the graft outgrows it too much and the a stock should be used that will be hardy, give a good union, and make a thrifty tree. The two main stocks used in grafting and budding the plum are the Myrobolan

and Marianne.

Myrobolan.—This is a European plum, Prunus cerasiferc, and is imported principally from France. It unites readily with the seion and throws few suckers, which makes it a very desirable stock, where the winters are not very severe. It is used very generally in America, but more in the north than in the scuth where the Marianna is chiefly used. The Myrobolan plum is not a satisfactory stock for the colder parts of Ontario and Quebec, as it is liable to winter kill.

Marianna.—The Marianan plum is used largely in the southern States as stock, where it propagates freely from cuttings. It is thought to be a hybrid between the Myrobolan and the Chickasaw plums. This, also, is not a desirable stock for the colder parts of Ontario and Q ebec.

Peach.—The peach unites readily with the plum and is used very largely in the United States as a stock for it. It can be grown cheaply, and strong young stocks are readily obtained for grafting and budding. It has, however, the disadvantage of not being hardy enough in many parts of Canada.

St. Julien.—The St. Julien is a European stock that is used to a limited extent in America for propagating the European plums, but the Myrobolan and Marianna stocks can be obtained so cheaply that it is not used much now. The St. Julien is, however, the safest stock for European plums in the north.

Americana and Native.—Americana and Native plum seedlings furnish the best stocks for the colder parts of Canada. The young trees make strong growth and are very snitable as stocks for grafting and budding. This stock is not usually satisfactory when the European plums are top grafted on it, as the top outgrows the stock and either breaks off from being top heavy or dies from lack of nourishment, as the native varieties, especially, grow much more slowly. No bad results, however, have followed from root grafting the European plums on American stock, and good thrifty trees have been obtained.

Sand Cherry (Prunus pumila).—The Americana plums have been successfully root grafted on the Sand Cherry at the Experimental Farm, and trees which had been grafted nineteen years were still in good condition with a perfect union and bearing well when they had to be removed. The trees are considerably dwarfed by this stock. The Sand Cherry may prove very useful where close planting is adopted, as many more trees could be planted on an nere when dwarfed by this stock. Trees grafted on this stock, however, are not as firm in the ground as we should like, and strong winds have a tendency to loosen them.


BUDDING.

The favourite method of propagating plums is by Shield budding, and the best season for doing the work is in late summer, some time during Angust being the best time in Ontario and Quebec. At Ottawa the trees have been found in good condition during the second week of Angust. In some parts of Canada the time will be earlier and in other parts later. Young stocks one or two years old are the most satisfactory.

Budding is best performed when there is still sufficient sap beneath the bark to permit of the latter being easily raised with a knife. On the other hand, if the work is done when the tree is still growing vigorously the bud is liable to be 'drowned out,' or, in other words, forced out by reason of too much sap and growth of the stock. The stock which is to receive the bud should he at least three-eighths of an ineh in diameter near the ground. The lower leaves are rubbed off to a height of five or six inches to enable the budder to work more freely. A perpendicular cut is now made in the stock as near the ground as possible from an ineh to an ineh and a half long and preferably on the north side of the tree, as the bud will not be so readily dried out by the san on that side. The ent should only extend through the bark. Another cut should now he made across the top of the perpendicular one. The two cuts when made will appear thus: T

The huds are ent from well developed and ripened shoots of the current season's growth of the variety it is desired to propagate. Before the buds are removed the leaves should be cut off the shoots; a piece of the petiole or leaf stem is left, however, by which the bud may be handled after it has been removed. A very sharp, thinbinded knife is necessary in removing the bud. Knives are specially made for this purpose. The bud is cut off the shoot downwards or upwards, whichever is more convenient, the general practice, however, is to cut apwards. The length of the pieceremoved with the bud should be about one inch long, and the cut surface smooth. It should be quite thin, as but little of the wood is taken with the bud. The buds or

twigs should be kept where they will not dry out while the work of budding is going on. The bud is inserted under the burk by raising the latter with the blude of the knife or the part of the budding knife unde for that purpose. The bud is then pushed down and under the bark with the fingers, and finally the piece of leaf stock which was left when it was removed from the twig is pressed with the blade of the knife to bring the bud into the proper position. The bark on each side of the bud, which should now be under the bark of the stock, will hold it in position. In order to bring the bud and stock into close contact and prevent the former



Sample of Shield_budding.

from drying up before the union takes place, they should be tied tightly together with raffia or one soft string, taking care not to cover the bud with it. The bud should unite with the stock in two or three weeks, and after that time the string should be cut, az otherwise the bud may be injured. If the proper season has been chosen for the work the bud should remain dormant until the spring. If it starts in the antumn it may be killed during the winter. In the following spring the stock should be cut off just above the bud which will cause all the strength of the stock to be directed into the bud and produce rapid growth, three to five feet not being an exceptional growth for the first season.

Budding is now a very popular method of propagating plums. The first season's growth is greater than from root-grafted trees and there is a larger proportion of -traight trunked trees by this method. If it is desired also to prevent trees from growing on their own roots, budding is preferable, as trees propagated in this way may be planted so that the stock is just at the surface of the soil and all roots are thrown from it. We have not found root-grafting as successful with plums as with apples and budding is recommended.

Buds may also be inserted in the branches of trees with good results. When the buds have united and grown the top may be shaped up as if top grafted, but this is seldom done with phuns.

GRAFTING.

Scions.—As much of the success in grafting depends on the condition and quality of the scions, too much stress cannot be haid on the importance of having then of the best quality and in the best condition at the time of grafting.

Scions may be cut any time after the wood is well ripened in the autumn and before the buds begin to swell in the spring. The lesst time, however, is in the autumn, as they may then be kept in the condition desired. If they are cut in cold weather, in winter, there is less sup in the seions at that time and thus the chance of their drying up is meater than if they were cut in the autumn. One cannot tell very well, either, in winter whether the young wood has been injured or not. Scions should be cut from healthy, bearing trees. The wood of old trees is liable to be diseased, and if diseased wood is used it is likely to produce a diseased tree when grafted. Seions should also be cut from the most productive trees. Occusionally, one or more trees of a variety will produce more and heavier crops than the others. If seions are taken from these trees, there may be a larger proportion of the grafted trees produce crops like the trees from which the scions were taken than they otherwise would, though this is not yet conclusively proven. The scions should be eut from the wood of the current season's growth, as older wood is not satisfactory. The buds should be well developed and the wood thoroughly ripened. It is not wise to use the water sprouts or young shoots which spring from the main branches or trunk for this purpose. They may not be thoroughly ripened, and it is also possible that sprouting propensities may be thus more developed in the grafted trees. The entire season's growth muy be cut off and packed away until required for grafting, when it should be cut into pieces from four to six inches in length having three well developed buds.


Scions may be kept in good condition in moss, saw-dust, sand, or forest leaves. The last named are found very satisfactory at Ottawn. These materials should be -lightly moist, but not wet; the object being to keep the scions fresh and plump

slightly moist, rat not wet, the without their I ing any danger of their rotting. They should be kept in a cool cellar which is not too dry, and should remain dormant until ready for use.

Root Grafting .- Phuns are propagated successfully by root grafting, although budding is more general and gives, us a better results. much rule. Strong one year old or two year old stocks are heeled ia during the autumu iu a cool cellar in moist sand. Grafting may be done any time during the winter, but it is usually not stated until January or February. Whip or tongue grafting is the method usually employed. As only the root is required, the trunk and brunches are cut c and thrown away. As there is



Example of Root Grafting.



but little advantage in using the whole root, it may be divided into several picces much depending on its size. Each piece should be at least four inches long. A smooth, sloping cut npwards, about two inches long, is made neross the main part of the root most suitable to receive the scion. The scion is prepared by cutting off a piece of the wood procured for this purpose in the autumu from four to six inches long and with about three well developed buds on it; n smooth, sloping eut downwards and aeross it is now made of about the same length as that already made on the stock. Clefts are now made in the sloping surface of both scion and stock, in the former. npwards; and in the latter downwards. They are then joined together by forcing the tongue of the seion into the cleft of the stock. The inner bark, or cambium, of both scion and stock, should be in contact with one another on at least one side of the graft, as it is at this point of contact where the union begins to take place. In order to ensure a speedy and successful union, waxed cotton thread is wound tightly around to hold the parts together. Amateurs are also advised to rub grafting wax all over where the two parts are joined, as with this treatment, success is likely to be more certain.


The operation having been completed, the grafts are packed away in moss or sawdust until spring. They are then planted out in nursery rows about three feet apart and one foot apart in the rows, the point of union being about three inches helow the surface of the soil. The ground should then be kept thoroughly cultivated throughout the season.

Crown Grafting.—Crown grafting is usually done on young stocks in the nursery row in the spring. The trees are cut off at or jut beneath the surface of the soil at the crown or collar. A sloping eleft is then made in the side of the crown and a scion, cut wedge-shape at the lower end, is inserted in the eleft. The same precautions should be observed as in root grafting, of having the inner bark of both stock and scion touching on at least one side. The grafted part should then be well eovered with grafting wax, in order to exclude the air. The trees usually make a strong growth when grafted in this way, but as the work has to be done in April before growth hegins it is often inconvenient to do it at that busy season of the year.

Top Grafting.— Plum trees are not top grafted as frequently as apple trees, but they can be very successfully grafted in this way. When there are trees which produce poor or unprofitable fruit they may be made to bear good fruit by top grafting other varieties upon them. An unsymmetrical top may also be improved by top grafting. European or Japanese varieties should not be top grafted on Americana or Nigra stock. In our experience at the Central Experimental Farm it has been found that although a good union is made, the European will outgrow the Americana so much that the top will die a few years after grafting, the trunk of the stock expanding too slowly. In top grafting plums it is best to have both stock and scion as nearly related betanically as possible. Top grafting is done in the spring before growth begins, and early grafting is more important with the plum than the apple. As the shock to a large tree would be very great if all the branches, on which leaves develop, were cut off the first season, about three years should be devoted to changing the top of the tree. Cleft grafting is 'the method usually adopted in top working plum trees, it being simple and satisfactory.

The branches to be grafted should not exceed one inch and a half or two inches in diameter. If they are larger, it is so long before the stub heals over, that disease may set in. It is possible, however, to graft larger branches by putting in more scions. The top grafting of a large tree should be done with a view to having the new top as symmetrical as possible, and great care should be taken in selecting the branches to be grafted upon. After the branch is sawn off it is eleft by means of a mallet and strong kuife to the depth of an inch and a half to two inches. It is held open to receive the scion by driving a wedge in it. Scions for use in top grafting are cut from dormant wood which has been kept in good condition in the manner already described. They should have about three strong buds, and be cut wedge shapo at the base, one side, however, being a little thicker than the other. Two scions are now inserted in the eleft of the stub, with the wide side of the wedge on the outside, and thrust down until the lowest bud is almost on a line with the edge of the stub. The inner bark of both seion and stub should meet at some point, so that the union will take place readily, and this is more easily effected if the scion is given a slightly outward slope when inserted. When the wedge has been withdrawn from the eleft the advantage of having the wedge-shaped end of the seion thicker on one side will be apparent, as it will be held much more tightly than if both sides were the same. If the scion is not a tight fit all along, there is something wrong in the way it has been cut or the stub has been cleft. The cut parts should now be covered with grafting wax to exclude the air and hold the seion in place. Cotton is also sometimes wrapped around the wax in order to more effectively hold the scion in place. If both of the scions grafted on a stub should grow, the weaker one should be removed after the other is well united and the surface of the stub at least partially healed over.

It is often desirable to top graft young trees, and this may be dono very readily. The main branches are cut back to within a short distance of the trunk, and the



seions grafted on, either by cleft or whip grafting. The closer the grafted part is to the trunk, the better, as the tree will be stronger than if the union occurred further out on the limb, since the growth of graft and scion may not be equal. It is possible to cut off the whole top of the tree and graft successfully on the main trunk, when the tree is young, but unless ono is sure that the union will be perfect and the top not outgrow the stock, it is better not to run tho risk of losing the tree. Furthermore, if the whole top is eut off there will be such a growth the first season that the scients are liable to get broken off. In top grafting a young tree that has been planted from three to five years, it is better to take two seasons to do the work, as the results will be, as a rule, more satisfactory.

It is necessary to examine the grafted trees during the summer and remove any young shoots from the stocks which are interfering with the scions. It is not wise, however, especially when the treo has been cut back severely for grafting, to remove all the shoots until the grafts have grown considerably and furnish a good leaf surface.

MATERIALS NEEDED IN GRAFTING AND BUDDING.

While grafting implements and appliances are numerous, the work can be done with a few, and as it is not often convenient for the farmer or fruit grower to get a large outfit, only the really necessary things are mentioned. These are:—A sharp, time-toothed hand saw, to be used for sawing off large limbs, or for making the stubs on trees to be top-grafted where the limbs are too large to be cut with the pruning knife.

48069 - 4

A strong pruning knife for cutting the smaller limbs; for smoothing the wounds made by the saw or pruning shears; for trimming off torn edges of branches, and for pruning roots of young trees when plauting.

A budding knife, with a thin steel blade, for removing buds, having an ivory handle which is made thin at the end and is used for raising the bark.

A grafting knife, which is used in top-grafting trees. Home-made grafting kuives can be easily made. A strong, sharp blade is the chief requisite.

Pruning shears, which are intermediate in their uses between the saw and the pruning knife. They are used for cutting off branches which are too large for the latter and too small to need the saw; for rough pruning and for cutting seions.

A wedge and mallet are also necessary in top-grafting large trees.

Ruffia, which is one of the best tying materials. It is very strong and very pliable, and is particularly useful for bandaging when budding.

Cotton yarn, which is used for tying root grafts, and is one of the most satisfactory materials for the purpose. The size known as No. 18 knitting cotton is the best. It is bought in balls, which should be soaked io: a few minutes in melted grafting wax before using. The yarn may also be drawn through melted wax, which ensures its all being thoroughly soaked, and is, perhaps, on this necount preferable to soaking the ball.

GRAFTING WAN.

There are many kinds of grafting wax recommended, but it is nunceessary to enumerate them all. One of the cheapest and best is made as follows:---

Formula I.—Resin, 4 lbs.; beeswax, 2 lbs.; tallow, 1 lb. Melt together and pour into a pail of cold water. Then grease the hands and pull the wax until it is nearly white. A good wax for either indoor or outdoor use. This should be heated before using if too hard.

Formula II.—Resin, 2½ lbs.; beeswax, ½ lb.; boiled paint oil, 10 ounces. Make up as in Formula I. This wax is more suitable for outside in cool weather than Formula I, as it remains more pliable.

The principal value of grafting wax is to exclude air from the wound, and thus prevent the wood from drying before a union takes place. A good grafting was should not crack when on the tree, else the air will reach the wound and the wax prove of little value. Many materials may be used instead of grafting wax for this purpose, one of the simplest being a mixture of elay and cow dung, but grafting wax is much to be preferred. Strips of cotton are often used, especially in top-grafting and crowngraiting, for wrapping around the wound after the wax has been applied for the purpose of helping to exclude the air, and also to assist in holding the sciou in position until the union takes place. This eotton is unnecessary if good grafting wax is used; but if a very valuable variety is grafted it is safer to use the cotton. as when the growth of the seion is rapid there is a chance of its getting broken off during the first season before it is thoroughly united with the stock. Large wounds on trees should be covered with some material that will protect the ent surface from the weather, prevent disease from setting in, and which will not peel off easily. A good dressing of white lead paint is probably the best material to use for this purpose. Grafting wax may be used on smaller branches.

THE NURSERY.

Although, as a rule, it will be the most convenient plan to buy trees from the professional nurserymen, yet he who propagates plum trees by root grafting, crown grafting, or budding, for his own use, should have a nursery in which to grow them until they are ready for the orchard. A good sandy loam soil, which does not bake

and is well drained, is best suited for this purpose, and will grow the strong, healthy trees which are desired. The ground should be thoroughly prepared and the young trees planted about 12 inches apart, in rows about 3 feet apart. Cultivation should be thorough up to about the middle of July, when it should cease, as in colder climates, especially, it is very desirable that the wood ripen well, and late cultivation would encourage late growth. It will be necessary the first year the grafted or budded trees are growing in the nursery to go over them earefully and cut out any shoots which may be coming from the stocks, and also to reduce the graft to one stem should more develop. If any side branches grow, however, they should be left intact. In small nurseries it is sometimes advisable to the the young trees to stakes the first season. This will make them straighter and will help to keep them from being broken. These trees may be planted in the orchard the following spring if one-year old trees are to be used. By the end of the second year or the beginning of the third, after the branches have been pruned to the proper height and the tops shaped, the trees will be in the best condition for planting in the orchard.

THE ORCHARD.


Esil and exposure.--Plums will succeed well on a great many kinds of soils, but some appear to succeed better on certain soil than others, the best soil depending somewhat on the climate in which the plums are grown. In those sections of Ontario where the European plums succeed best, well drained elay loam has given the most satisfactory results. Along the south shore of the St. Lawrence, below the eity of Quebec, where the European plums succeed well, these plums do better on sandy loam soils. The Japanese plums on the whole give better results on warm loamy soils than on elay loam. The Americanas and Nigra plums succeed best on elay loam soil, but also do well on sandy loam. All soils should be well drained or success need not be expected. The more severe the climate in which the plums are grown the warmer the soil should be.

If there is danger from spring frosts a northern or north-eastern exposure would be likely to give best results, as the flower buds would not develop as soon as on a southerly exposure. The flower buds of the European and Japanese plums suffer badly in the north, and there is no doubt that a northerly exposure would be best for these plums.

Preparation of the land.—It very often happens that the farmer or fruit grower -udden's decides to plant an orchard. No previous thought had been given to the matter, or if there had, nothing was done to get the land into better condition for the young trees set out to take their chances. No after cultivation will fully make up for neglect of the thorough preparation of the land. Trees should begin to grow thriftily from the time they are planted if they are to obtain a good size before they begin to bear heavily, and if the land is not thoroughly prepared and in good condition when they are planted, growth is likely to be slow. It is much better, if one has no land in good condition, to delay planting a year, and give the soil the necessary attention. The time will not be lost, as the trees will do much better. Land which has been well manured for root erops, ploughed in the autumn, and again ploughed in the spring and thoroughly levelled and pulverized with the harrow should be in good condition for planting the trees. If the subsoil is near the surface the subsoil plough should be used after the ordinary one, loosening the soil from four to six inches deeper than the former.

Sod land ploughed in the autumn, top dressed in the spring with a good coating of barn-yard manure and then ploughed again and thoroughly pulverized with the harrow, should also bring the soil in good condition. A green crop, such as clover

48062--11



ploughed under in the spring and the land thoroughly harrowed, would also be a very good method.

Laying Out of the Orchard.—Plum trees require thorough spraying, and this should be taken into consideration when planting, so that the trees will not be set too close. Trees should also have abundance of sunlight to thrive best and produce fruit of good colour, and they cannot obtain this if they are too crowded. There are several good methods which may be adopted in laying out the orchard.

If the trees are planted the same distance apart each way with a view to leaving them all as permanent trees, they should be planted from 15 to 20 feet apart, depending on the varieties chosen. If, however, the branching and upright growing varieties were mixed as might be necessary for good pollination, 18 feet apart would be a very satisfactory distance to plant.

Another good method is to plant the trees a greater distance apart one way than the other. This is a satisfactory system when properly carried out. By this plan trees may be planted successfully 10 feet apart in the rows with the rows 15 feet apart, the latter distance leaving ample room for spraying. When the trees become crowded, every other one may be taken out, thus leaving the permanent trees 20 by 15 feet apart.

A third method is to plant the trees in an apple orehard with the object of getting some profit from the land before the apple trees come into full bearing.

If the permanent apple trees were 35 by 35 feet apart, a row of plum trees $17\frac{1}{2}$ feet apart in the row could be planted between the rows of apple trees. Plum trees could also be planted between the apple trees in the rows. This would leave the plum and the apple trees $17\frac{1}{2}$ feet apart. Planted in this way, large crops of plums can be produced before it is necessary to cut the trees out. As plum trees require weaker spraying mixtures than apples, planting plums among apples is not recommended.

Windbreaks.--If the orchard is not naturally protected from the wind by trees or by rising ground, a windbreak may be planted with good effect along the nor.h and west sides, or any other side from which the greatest injury comes, the object being not to stop the wind altogether, but simply to check its velocity, as if a windbreak is high and very dense it stops the circulation of air in the orchard to a large extent, and this gives very favourable conditions for the spread of both insect posts and fungous diseases. On the other hand, a proper windbreak lessens the force of the wind and thus protects the trees, which will grow straighter and snapelier; it will also very materially lessen the amount of w difalls, and it will permit of growing varieties which will not succeed under or exposure. Wind is one of the mansing drought. If its force is most important factors in drying out the lanare from the soil will not be so checked by a windbreak the evaporation of us great.

One of the best trees to plant for a windbreak is the Norway spruce (Picca excelsa). It is a rapid growing evergreen and is hardy almost everyw' re where plums can be grown successfully. A single row of these trees planted from to 10 feet apart is quite sufficient. They should grow, if properly cared for, at the rate of from 2 to 3 feet a year until they reach a height of 50 to 60 feet. In very exposed places it may be desirable to plant two rows of trees, the trees forming the second row being planted between and > or 10 feet behind the trees in the first row. The first row may be composed of arbor-vite, which are rather slow growing, and the row behind made of Norway spruce, if desirable. White pine and Enropean larch are rapid growing trees which may be used for this purnose. Scotch pine is inclined - in growth, and is, on this account, sometimes not satisfactory. If to be irr dy mentioned cannot be obtained there are other native trees which the tree satisfaction. The windbreak should not be planted nearer than 49 will giv

fee: from the first row of fruit trees. The trees in the windbreak may be thinned out somewhat later on if desirable.

Kind of Trees to Plant.—Plum trees one or two years of age will give the best satisfaction. If the planter does all the cultivation himself, small trees will be more satisfactory, as they start more readily than larger ones, but if hired help is employed, a good sized tree is important, as small sized trees are liable to be tramped down or otherwise injured. The paragraph on stocks should be read curefully, as the stock of the plum plays an important part in the growth of the tree.

Planting .- The spring is the best time to plant plum trees, and the earlier it is done the hetter, providing the soil is dry enough to work without puddling. Plum trees suffer more from late planting than apple trees. The trees may be planted with success in the autumn if the work is done early, as they will throw out roots before winter, but if planted late they are very likely to be killed by drying out. As it is of the greatest importance to get the trees planted early in the spring, and as when ordered from nurserymen in the spring it is difficult to get them as early as required, a good plan is to order them to be delivered in autumn and when received heel them in well drained soil until spring. After the trees are taken out of the soil great eare should be taken to prevent the roots from becoming dry before planting, as if they do the tree is almost sure to dis. Dipping the roots in a thin mixture of elay loam and water will protect them somewhat, but wet burlap, old bags, or wet straw should also be used. Before exposing the reots of the trees, however, the holes should be made. Many planters seem to have the idea that if they dig a hole barely large enough for the roots to be erowded into they will have good results. Sometimes they do; much oftener they do not. If the whole field has been subsoiled and is in a thorough state of tillage it would not matter so much, as the soil all over would be in the same state of friability, but this is very rarely the ease. So that, as a rule, it is necessary to make the hole somewhat larger than will accommodate the roots, spread out to their full extent. It should be made about 18 inches deep, after which the subsoil should be loosened a few inches more, but not removed. In digging the hole, the surface soil should be kept separate from the subsoil or that of poorer quality. Sufficient surface soil should now be thrown back in the hole to make the tree, when planted, about an inch deeper in the ground than it was before. If a tree is not plauted deep enough, the roots may become exposed and the tree die. On the other hand, it should not be planted too deep. Before it is planted permanently in the hole, the soil which has been thrown in should be raised and rounded off in the centre. If this is done, the roots of the tree can be spread out much more readily and placed more in their natural position. Roots of plum trees have not many filees, and it is necessary to spread what are left on the tree, earefully, in order to get the best results. Broken or hruised roots should be eut off befere . planting the tree.

The tree being now placed upright in the hole and the roots carefully spread out, the surface soil is gently thrown in and worked in among them. by the hand, if necessary. It is very important to have the soil eome in close contact with the root fibres, in order that the best conditions may be afforded the tree to begin growth promptly. When the roots are well covered, more good soil should be thrown in, and when the hole is about half full it should be well tramped with the feet, after which the hole should be filled level with the surface of the soil, tramping being done while it is being filled. The surface of the soil should be left loose, as this will help to prevent evaporation of moisture from the soil which has been thrown in. It is not necessary to water any tree if planting is done at the proper season and the soil fairly moist and well compacted about the roots.

if one year old trees are used all side branches should be removed and the truuk pruned back to a height of two or three feet above the ground, leaving the tree a mere whip. The branches of two year old trees should be pruned back so as to leave only about four buds on each, but from four to six branches are all that are necessury to make a good and symmetrical top, and others should be cut back to the trunk. The Stringfellow method of planting, which consists in cutting back the roots to n stub and the top to about eighteen inches from the ground and planting in a small hole, should be practised with eaution in Canada, and is not recommended.

If the orchard is in an exposed position and the trees large and with high trunks, it will pay to tie stakes to them to keep them from getting loose.

In districts where drought is liable to occur, or even in places where the soil is likely to become rather dry, and thorough cultivation enanot be frequently given, it will be wise to mulch the newly planted trees to a depth of from 4 to 6 inches with manure, straw, sawdust, or anything of that nature which will not become a compact mass. If this is placed about the base of the tree and left during the summer it will keep the surface soil bose and prevent evaporation of moisture, and the growth of the trees will be much more rapid. A good mulch may be the means of preventing a tree from dying if the season is very unfavourable or the tree in poor condition. If the mulch is loose when winter sets in there may be danger from mice, and this should be guarded against.

VARIETIES.

Although a large number of varieties of plums is now offered for sale by nurserymen, the number which can be recommended and suggested as worthy of trial is comparatively limited. Few additions have been made of late years to the list of best European plums, the greatest number of new named varieties having come either from the Japanese and Japanese hybrids or the Americana plums. Much improvement has been made in the Americana and other North American plums, and a great many named varieties have been introduced, no less than 165, exclusive of hybrids, having been tested at the Central Experimental Farm. The total number of named varieties of plums tested is 314.

The plum season extends over a period of about three months, beginning about the 1st of August, and ending late in October or early in November, although along the River St. Lawrence below the city of Quebee some European varieties will keep until December.

By a judicious selection, varieties may be planted which will give an unbroken succession of ripe fruit during this period. The market to which the plums are to be sent should also be enrefully considered, as if they are to be sent long distances the firmer varieties will be the most satisfactory.

Although the varieties recommended are likely to be the most suitable, the intending planter should learn what varieties are proving the most profitable in his vicinity. This is important, as the districts are large and conditions will vary somewhat from one end of a district to the other. The lines dividing the districts are not arbitrary. It is not possible to make an exact dividing line on one side of which a variety will do well and on the other side of which it will prove a failure. The boundary lines are suggestive only. It is often the case that there will be especially unfavourable locations for orchards in a milder district in which it would be safer to plant the varieties recommended for a colder one. The planter should use his judgment in the matter.

The varieties recommended in the following list are arranged, as far as possible, in order of ripening, beginning with the earliest. It was only through the kindness of a large number of Canadian fruit growers that it has been possible to prepare a list of the best varieties for the different districts. These men have given the results of their experience most willingly, and I take this opportunity of again thanking them publicly for their assistance.

PRINCE EDWARD ISLAND.

Commercial.—Arctic, Bradshaw, Lombard, Field, Quaekenboss or Glass, Yellow Egg, Grand Duke, Monarch, Shropshire Damson.

Additional Varieties Suggested for Home Use .-- Washington, Imperial Gage, Victoria and Reine Chude.

Japanese plums are not reliable.

NOVA SCOTIA.

Counties of Cumberland, Colchester, Pictou, Antigonish, Inverness, Vietoria, Cape Breton, Richmond, Guysborough, Halifax:--

Commercial and Domestic.-Arctic, Bradshaw, Imperial Gage, Gueii, Shipper's Pride, Yellow Egg, Quackenboss or Glass, Shropshire Damson.

Burbank plums succeed in the protected and most favoured localities.

Counties of Hants, Kings, Annapolis, Digby, Yarmouth, Shelbourne. Queens, Lunenburg:--

Commercial.--Bradshaw, Diamond, Yellow Egg, Archduke, Grand Duke, Monarch, Golden Drop (Coes), Shropshire Damson.

Additional Varieties Suggested for Home Use.-Bradshaw, Washington. Imperial Gage, Reine Claude.

Some of the most desirable Japanese and hybrid plums are Red June, Abundanee, Burbank, Shiro, and Apple, but these are not so reliable as the European plum.

NEW BRUNSWICK.

Lower St. John Valley, Charlotte, and Albert Counties near the coast:---

Commercial and Domestic.-Aretic, Lombard, Green Gage, Yellow Egg. Quackenbors, Glass, Mount Royal, Raynes.

Remainder of New Brunswick :---

Americana and Nigra.-Aitkin, Bixby, Mankato, Omaha, Cheney, Wolf, Schley, Brackett, Hawkeye, Stoddard.

ONTARIO.

Counties of Essex, Kent, Bothwell, Elgin, Norfolk, Haldimand, Welland and Lincoln, and the southern part of the counties of Lambton, Middlesex, Oxford and Wentworth.

Varieties Recommended for Market:-

European.—Bradshaw, Imperial Gage, Shipper's Pride, Lombard, Yellow Ecz. Reine Claude (Bavay), Golden Drop (Coes), Italian Prune, Graud Duke, Shropshire Damson, Monarch.

Japanese .- Red June, Abundance, Burbank, Chabot.

Additional Varieties Suggested :- Shiro (Hybrid.)

European Varieties Recommended for Home Use.-Washington, Burbank, Bradshaw, Imperial Gage, Reine (Taude (Bavay), Italian Prune.

Counties of Wellington, Dufferin, Waterloo, Halton, Peel and Brant and the custern part of Oxford, the northern part of Wentworth, the western part of York and the southern part of Simeoe.

Varieties Recommended for Market:-

European.—Bradshaw, Gueii, Imperial Gage, Shipper's Pride, Lombard, Pond. Yellow Egg, Glass, Reine Claude (Bavay).

Additional Varieties .- Mount Royal, Raynes.

Varieties Recommended for Home Use.-Washington, Burbank, Bradshaw. Imperial Gage. Lombard, Reine Claude (Bavay).

The northern part of Lambton, Middlesex and Oxford; the counties of Perth, Huron, Bruce and Grey and the county of Simcoe, with the exception of the extreme southern portion.

Varieties Recommended for Market:-

European.—Bradshaw, Purple Egg, Imperial Gage, Lombard, Quackenboss or Glass, Yellow Egg, Reine Claude (Bavay), Monarch, Grand Duke.

Japanese.-Burbank.

Varieties Recommended for Home Use:-

Washington, Burbank, Bradshaw, Imperial Gage, McLaughlin, Monarch, Reine Claude (Bavay).

The county of York, with the exception of the extreme western portion, and the counties of Ontario, Durham, Northumberland, Prince Edward, Lennox. Frontenae, to Kingston, and Hastings and Addington, within thirty miles of the St. Lawrence River; also the southern portion of Victoria and Peterborough.

Varieties Recommended for Market:

European.-Bradshaw, Gueii, Imperial Gage, Lombard, Quaekenboss or Glass. Yellow Egg, Reine Claude (Bavay), Monarch.

Japanese.-Burbank.

Varieties Recommended for Home Use:---

Washington, McLaughlin, Burbauk, Bradshaw, Imperial Gage, Monarch. Reine Claude (Bayay), Shropshire Damson.

Counties of Leeds, Grenville, Dundas, Stormont.

Varieties Recommended for Market and Home Use:-

Americana and Nigra.—Aitkin, Bixby, Mankato, Omaha, Cheney, Wolf, Schley, Brackett, Hawkeye, Stoddard.

European, for trial in most favourable locations:—Early Red Russian, Lunn, Mount Royal, Raynes, Richland, Gueii, Glass, Aretie, Lombard, White Nicholas. Yellow Egg.

None of the European plums are very satisfactory in this district, as the fruit buds of most varieties are usually killed by winter.

Japanese Varieties .- Not hardy.

The counties of Victoria, Peterborough, Hastings and Addington, except the southern portions; Manitoulin and St. Joseph Islands, and the counties of Renfrew. Lauark, Carleton, Russell, Prescott, Glengarry.

Varieties Recommended for Market and Home Use:-

Americana and Nigra.—Earliest and best native seedlings, Aitkin, Bixby, Mankato, Omaha, Cheney, Wolf, Schley, Brackett, Hawkeye, Stoddard.

29

15009-5

European, Suggested for Trial in Most Favourable Locations.-Early Red Russian, Rowley, Lunn, Monat Reyal, Raynes, Riehland, Glass, Montmorency, White Nicholas, Yellow Egg, Perdrigon, Ungarish. None of the European plana are very satisfactory in this district, as the fruit buds of most varieties are assully killed by winter.

Japanese Varieties. Not Imrdy.

MOST NORTHERLY DISTRICTS.

Nigro.- Best early native seedlings, Aitkin, Cheney.

QUEBEC.

Connties of Pontiac, Wright, and Ottawa, south of latitude 46°, also the counties or Argentenil, Two Monutains, Terrebonne, L'Assomption, and Montealm, Johiette, Berthier, Muskinonge, and St. Maurice, within 25 miles of the St. Lawrence River.

Varieties Recommended for Market and Home Use:---

Imericana and Nigra.-Earliest and best native seedlings, Aitkin, Bixby, Mankato, Omaha, Cheney, Wolf, Schley, Brackett, Hawkeye, Stoddard.

European, Suggested for Trial in Most Favourable Locations :--

Early Red Russian, Rowley, Lann, Mount Royal, Raynes, Richmond, Glass, Montmorency White Nicholas, Yellow Egg. Perdrigon, Ungarish.

None of the European plums are very satisfactory in this district, as the fruit buds of most varieties are usually killed by winter.

Japanese Varieties .-- Not hardy.

Counties of Huntingdon, Beanharnois, Chateaugnay, Jucques Curtier, Laval. Hochelaga, Chambly, Laprairie, Napierville, St. Johns, and the western part of Iberville and Missisquoi.

Varieties Recommended for Market and Home Use :---

Americana and Nigra .-- Earliest and best native seedings, Aitkin, Bixby, Mankato, Omaha, Cheney, Wolf, Schley, Brackett, Hawkeye, Stoddard.

For Trial or Home Use in Most Favourable Locations :---

European. Queen May, Brodie, Perdrigon, Ungarish, Lunn, Monnt Royal, Raynes, Montmorency, Aretic, Glass, Yellew Egg, Richland, Early Red Russian, White Nicholas, Lombard, Damson.

Japanese Varieties .-- Not hardy, except in most fuvourable places.

Counties of Vercheres, Richelieu, Yamaska, St. Hyacinthe, Rouville, Bagot, Drummond, Richmond, Shefford, Sherbrooke, Brome, Stanstead, and the eastern part of Iberville and Missisquoi, and the western part of Compton.

Varieties Recommended for Market and Home Use :---

Americana and Nigra.-Best early native seedlings, Bixby, Mankato, Omaha, Cheney, Wolf, Schley, Hawkeye, Stoddard, Brackett.

European, for Trial and Home Use in Most Favourable Districts- Mount Royal, Raynes, Montmorency Glass, Richland, Early Red Russian, White Nicholas. Yellow Egg. Damson.

Japanese Varieties .-- Not hardy.

Counties of Nicolet, Arthabaska, Wolfe, the eastern part of Compton, and the counties of Beauce, Megantic, Dorchester, Lotbiniere, Levis and Belleehasse. Varieties Recommended for Market and Home Use:--

Americana and Nigra.—Best early native seedlings, Aitkin. Bixby, Mankato, Onnahu, Cheney, Wolf, Schley, Brackett, Hawkeye, Stoddard.

European, Suggested for Trial and Home Use in Most Favourable Locations.---Mount Royal, Raynes, Montmorency, Lunn, Queen May, Early Red Russian, White Nicholas, Yellow Egg, Arctic, Ungarish.

Japanese Varieties .- Not hardy.

Counties of Montmagny, L'Islet, Kamonraska, most of Temiscounta, Bonaventure, and Gaspe, on Pay of Chaleur side of Gaspe Basin.

Varieties Recommended for Growing near the St. Lawrence River:-

European.—Arctic, Washington, Bradshaw, Green Gage, Montmorency, Lombard, French Damson, Quackenboss, Grand Duke.

Additional Varieties Suggested.-Mount Royal, Raynes.

Varieties Recommended for Home Use:-

Mirabelle prècoce, Washington, Imperial Gage, Green Gage, Montmorency, Arevie, Lombard, French Damson.

Varieties Recommended for Growing Inland:-

.1 mericana ana Nigra.-Best early native seedlings, Aitkin, Bixby, Mankato, Omaha, Cheney, Wolf, Schley, Brackett.

Counties of Champlain, Portneuf, Quebec, Montmorency, Charlevoix, and Chicoutimi, east of the St. Maurice River, and southwest of Lake St. John and the St. Lawrence River.

Varieties Recommended.-Best early native seedlings, Aitkin, Omaha, Cheney, Bixby, Mankato, Braekett.

Near the St. Lawrence River, especially in the vicinity of Quebec and below and on the Island of Orleans, the following European varieties would give more or less satisfaction:-Washington, Green Gage, Arctie, Montmorency, Mount Royal, Raynes, Lombard, Damson.

North of latitude 46° as far as plums will grow; also the northeastern part of Temisconata, Rimouski, and Matane.

Varieties Suggested.-Best early native seedlings, Aitkin, Odegard, Bixby, Mankato, Cheney, Omaha.

MANITOBA.

Varieties Recommended.-Cheney, Aitkin, Odegard, Assiniboine, and best seedlings of Manitoba native plum.

SOUTHERN MANITOBA.

Varietics Recommended.—Cheney, Aitkin, Odegard, Assiniboine, and best native seedlings; also Sand Cherry and Compass Cherries, which are more like plums than cherries. There are a number of promising varieties among Hansen's hybrid plums, such as Etopa, Hanska, Opata, Sapa, Kaga, and Owanka.

SASKATCHEWAN.

Varieties Recommended.-Cheney, Aitkin, Odegard, Assiniboine, and best seedlings of Manitoba native plum.

4 .969-51

ALBERTA.

Varieties Recommended.-Best seedlings of Manitoba native plum, Cheney, Aitkin, Odegard, and Assiniboine.

PRITIGH COLUMBIA: VANCOUVER ISLAND-SOUTHERN PART.

Commercial.-Most profitable: Englebert, Italian Prune. Others: Dimmond. Pond, Golden Drop (Coo's), Grand Duke.

Additional Varieties for Domestic Use .- Peach, Washington.

LOWER MAINLAND.

Additional Varieties for Home Use.-Peach, Green Gage, Imperial Gage, Washington.

DRV DISTRICTS, including Lytton, Lilloort, Spence's Bridge, Kamloops, Okanagan Lake, Kettle River Valley.

Commercial.-Most profitable: Italian Prune, Others: Bradshaw, Pond, Diamond, Gueii, Monarch, Grand Duke, Golden Drop (Coe's).

Additional varieties for Home Use .- Peach, Victoria, Yellow Egg.

WEST KOOTENAY.

Commercial.-Bradshaw, Pond, Diamond, Monarch, Grand Duke, Italian Prune, one of the most profitable.

Additional Varieties for Home Use Especially .- Peach, Washington, Victoria, and Reine Claude.

Japanese varieties succeed.

SHUSWAP LAKE DISTRICT.

Commerc - Bradshaw, Yellow Egg. Gneii, Lombard, Pond. Italian Prune.

Addition of for Home Use Especially.-Peach, Washington, Victoria, Reine Claude.

NEWER AND COLDER DISTRICTS.


Hordiest Varieties for Trial.-Arctic, Bradshaw, Gneii, Lombard, Yellow Egg, Quackenboss or Glass.

DESCRIPTIONS OF VARIETIES.

The following descriptions were, most of them, made by the author from specimens either grown at the Central Experimental Farm or in other parts of Canada. In some cases, however, especially among the European plums, the descriptions were obtained from other sources which are considered reliable. Where these descriptions are used the author's name is given. The varieties which are described are divided into the various groups to which they belong. They are limited to those mentioned in the district lists, with the exception of a few new kinds considered promising, but which have not been tested long enough to recommend, and a few of the older varieties.

EUROPEAN VARIETIES.

Abequeit. Plum seedling from Henry E. Wright, Summerside, P.E.I.—Form round oval; size large; eavity medium depth and width; suture distinct, slightly depressed; apex slightly depressed; colour yellow, well covered with deep red; dots obscure; bloom, none on specimeus received; skin moderately thin, rather tough; flesh yellow, juicy; stone medium to below, oval, flattened, eling; sweet, rich flavour, quality very good. A handsome plum and one worth testing. Raised from stone of a plum from California. Bore first time in 1903. Tree a fast grower. Ripeus a few



Showing variations in stones of varieties of Americana plums: (1) Wolf, (2) Van Buren,
(3) Voronesh Scedling, (4) Wyant, (5) Yosemite Yellow. (6) Yosemite Purple,
(7) De Soto, (8) Rollingstone, (9) Hawkeye.

days later than Moore's Arctic and earlier than Lombard. Tree 6 to 7 years old from seed in 1903. Domestica group.

Agen .- A very old French variety of unknown origin.

'Fruit late, season short; one and one-half inches hy one and one-eight inches in size, obovate, the base necked, halves equal, eavity shallow, narrow, flaring; suture very shallow, indistinet; apex roundish or finttened; color, reddish or violet-purple, oversprend with thin bloom; dots numerons small, hrown, obscure, elustered about the apex and interspersed between russet flecks; stem thick, seven-eighths inch long, glabrons, adhering well to the fruit; skin thin, tough; flesh greenish yellow, tender, sweet, aromatic; very good to best; stone semi-free or free, seven-eighths inch by one-half inch in size, oval, flattened, with pitted surfaces, rather abrupt at the base and apex; ventral suture somewhat narrow, furrowed, with distinct wing; dorsal suture widely grooved.' (Plnms of New York.)

The tree is an upright, spreading variety, and very productive, and one of the best for prunes though the fruit is rather small in some places.

Amaryllis (Seedling of Mirabelle).—Fruit above medium to large, roundish to heart-shaped; cavity medium depth and width, abrupt; stem medium to long, moderately stout; suture distinct, slightly depressed; apex rounded; colour greenish yellow; dots moderately numerous, indistinct; skin moderately thick, moderately tender; flesh yellow, juiey; stone medium size, oval, ching; sweet, rich flavour, quality very good. Grown from seed of Mirabelle in 1890. Began to bear in 1896. Tested September 30, 1912. Originated by Aug. Dupnis, Village des Auhaies, P.Q.

Arctic (Moore's Arctic).—Frnit medium to below medium in size, roundish or somewhat oval; colour, dark purple, almost black; bloom thin, blue; suture indistinet; flesh greenish yellow, jnicy, moderately sweet; quality medium; season early September. Tree vigorons and a good eropper. Hardier than some European phuns, but not desirable where the best varieties succeed, as it is too small and not good enough in quality.

Bradshaw (Niagara?).—Fruit above medium to large, obovate; dark purplish red with a '-'sh bloom; dots few; cavity narrow, shallow; stem medium length moderately ature distinct but shallow; apex rounded; skin rather thick, tough; flesh gellow, jnicy, moderately firm, sweet, with a rich flavour; stone semicling; g good. Season middle of August to first week of September. Tree a strong up oght grower, and very productive.

Brodie.--Fruit below medium size, almost round; colour, dark purple with a blue bloom; dots obscure; suture merely a distinct line; skin thin, tender, flesh greenish yellow, juiey, moderately firm, sweet, rich flavour; stone small, roundish, semi-eling; quality good to very good; season second and third weeks of September. A good dessert ph.m, but rather small for market. Specimens received from R. Brodie. Montreal, Que. Tree has been on Mr. Brodie's place since his grandfather's time. Thought to be a seedling.

Diamond.—Fruit medium to large, oval; colour, dark blue, and a heavy blue bloom; dots obscure; eavity narrow, abrupt; stem short to medium, rather stont; suture merely a distinct line, not depressesd; flesh yellow, moderately juicy; quality medium. Season medium. Tree a strong grower and very productive.

Early Red Russian.—Fruit medium size oval; cavity narrow, shallow, abrupt; stem medium length slender; suture an indistinct line, no depression; apex rounded; colour dull purplish red; dots moderately numerous, yellow, distinct; bloom thin, blue; skin fairly thick, moderately tender; flesh yellowish green, juicy; stone medium size, long, oval, eling; moderately sweet with an acid aftertaste; quality medium Season late September. Of the Lombard type. Imported from Russia by Prof. Budd from Dr. Regel, St. Petersburg, during the winter of 1881-2. Prof. Budd, writing in 1890, said of this plum: 'This was sent out quite extensively eight years ago marked "Mixed Arab." The sorts mixed were Early Red, White Nicholas and Black Arab.' Most of the trees proved to be Early Red Russian No. 3. There is still some doubt regarding this plum, which may be the variety sent ont by Prof. Budd as White Nicholas. Another variety, called Late Red, somewhat like this one, which may be the true Early Red, ripens at Ottawa during the last week of August.

Emerald.--Fruit above medium size, oval; colour yellow; suture distinct; flesh **yellow**, jniey, sweet, good, rich flavour; stone free; quality good to very good. Speeimens received on Angust 4th. from E. D. Smith, Winona, Ont. Said to ripen by the

end of July. Originated by the late Warren Holton, Hamilton, Ont. Has not succeeded well.

Engelbert .-- A seedling of the 'Date Prune,' originating in Belgium, and of the prune type.

'Fruit mid-season, ripening period short; one and five-eighths inches by one and three-eighths inches in cost: oval, swollen on the suture side, halves equal: eavity shallow, narrow, abrient: subare a line: apex bluntly pointed or roundish; color dark purplish black, ove pread with thick bloom; dots numerous, russet; stem threequarters inch long, subseent, adh ring well to the fruit; skin thin, sonrish, separating readily; flesh golden-v. llow, juley, coarse, rather firm, sweet, pleasant-flavoured, sprightly; good; steley are not ene-eighth inches by five-inches in size, oval or broadly ovate, strongly flattened, with roughed and deeply pitted surfaces, blunt at the base and apex; ventral suture narrow strongly grooved, not prominent; dorsal suture acute, with a shallow, often indistinct groove.' (Plums of New York.)

Tree productive. A good shipping plum, and doing well in Western Canada.

Field. -A seedling of Bradshaw grown in Schoharie County, New York.

. Fruit mid-season, period of ripening short; one and seven-eighths inches by one and five-eighths inches in size; oblong-oval, compressed, halves equal; cavity shallow, narrow, abrupt; suture shallow, broad; apex roundish; color dark purplishred, overspread with a very thick bloom; dots numerous, small, russet, clustered about the apex; stem three-quarters inch long, sparingly pubescent, adhering well to the fruit; skin thin, slightly sour separating readily; flesh greenish-yellow, medium juicy, sweetish, mild; of fair quality; stone clinging, one inch by five-eighths inches in size, ovate, with roughened and deeply pitted surfaces, blunt at the apex and base; ventral suture broad, distinctly furrowed; dorsal suture acute.' (Plums of New York.)

This variety has done well on Prince Edward Island, and appears hardier in flower bud than some other Enropean varieties. The tree is of an upright-spreading habit and quite productive.

German Prune .- ' Fruit small to medium; long oval: eavity very shallow; stem rather slender, medium long; suture hardly more than a line; apex somewhat pointed; colour blue; dots few, scattered; bloom blue; flesh greenish or slightly yellow; stone small, oval, pointed, moderately flattened, very free, quality hardly more than fair: season medium; tree strong, tall grower, productive." (Waugh). This has long been a popular plum.

Glass (Glass seedling). Fruit large roundish, deep purple with a blue bloom; suture very shallow, indistinct; stem medium length, slender; flesh yellow with a shade of green, julicy, moderately sweet: skin medium in thickness, tender: stone medium size, eling; quality medium. Season, second and third weeks of September. Tree a strong grower and productive where it succeeds well. Very similar, if not identical with Quackenboss.

Golden Drop (Coe's Golden Drop) .--- Fruit large to very large: oval with a short neck, the two halves unequal; cavity very shallow and abrupt: stem medium length. stont, suture deep; apex somewhat depressed; colour golden yellow; dots very many, yellow; bloom yellow; flesh firm, meaty; stone medium large, long, pointed, somewhat flattened, ribbed at the edge, half free; quality good; season medium late. Tree a good grower with large, coarse, rough foliage.' (Waugh).

Grand Duke .- ' Fruit large to very large obovate; cavity narrow, shallow; stem an inch long: suture rather deep: colour very dark blue; bloom heavy, blue; flesh

yellow, firm; stone oval, hardly flattened cling; quality good; season late. Tree moderately vigorous with a sprcading open head. Regarded by many as one of the very best late shipping plums.' (Waugh). This is a favourite plum in some parts of the best plum districts of Ontario.

Greenfield (scedling No. 1, from Samuel Greenfield, Ottawa East, Ont.).— Form roundish oval (broad); size large; cavity shallow; suture indistinct, no depression: apex rounded; colour dark purplish red; dots numerous, small, yellow: skin thin, tough; flesh greenish yellow, juicy, sweet; stone large, oval, eling; sweet, good flavour; quality good to very good. A plum of the Bradshaw type. Promising. Dometica group.

Gueii.—'Fruit medium size; oval, cordate; cavity shallow; stem an inch long, pubescent; suture shallow; apex somewhat pointed; colour blue; dots not visible; bloom blue; fiesh greenish yellow; stone medium size, round oval, oblique pointed. cling; quality fair; season medium.' (Waugh).

Imperial Gage.—Fruit medium to above medium in size, roundish; colour yellowish green; dots indistinct; cavity narrow, medium depth: stem medium to long, moderstely stout; suture distinct but very slightly depressed; skin fairly thick, rather tough; flesh yellowish green, firm, juicy, sweet, rich flavour; stone medium size, oval, semi-cling to almost free; quality very good. Season early Soptember. Tree a strong grower and very productive.

Itahan Prune (Fellenberg).—'Fruit medium to large, elliptical, straighter on one side and longer on the other; cavity very shallow; stem nearly as long as the fruit; suture shallow; colour dark blue; dots not many, dull yellow; bloom blue; skin thin; flesh greenish yellow; stone medium size, oval, pointed, rough, ridged at edge, quite free; quality good to extra; season late; tree rather spreading.' (Waugh).

This is one of the most satisfactory European plums hoth for home use and for market.

Jefferson.—' Fruit medium to large, round or round oval; cavity very shallow; stem medium short; suture, hardly any; apex very slightly depressed; colour greenish yellow; dota many, greenish; bloom white; skin thin and tender: flesh yellow; stone medium size. blunt, with a short neck, slightly flattened, rough, free; flavour, rich and sugary; quality good to best; scason medium late; a good tree.' (Waugh), One of the finest varieties for home use.

Kingston Sugar, from R. A. Marrison, Cataraqui, Out.--Heart-shaped; above medium size, 1½ by 1½ inches; eavity shallow, medium width; stem medium length; moderately stout; suture a distinct line, very slightly depressed; apex rounded; green with traces of yellow; dots indistinct; bloom moderate, blnish skin moderately thick, moderately tough; flesh yellowish-green, juicy; stone medium size, oval, cling; flavour sweet, good; quality very good.

Said to be hardier than Lombard and some other sorts. A promising plum. Reine Claude group.

Lombard.—Fruit medium size, oval, slightly flattened at ends; colour purplish red with a thin blue bloom; dots fairly numerous, yellowish, distinct; stem short, slender; suture shallow, indistinct; skin rather thin, tender; flesh yellow, juiev, sweet, but not rich, firm; stone medium size, cling; quality medium; season second and third weeks of September. Tree vigorous and a very heavy bearer. One of the hardiest of the European plums.

Lunn (Montreal No. 60).—Fruit received from W. W. Dunlop, Outremont Que.). —Fruit large, oval, broad (round oval); cavity shallow, medium width, slightly flaring; stem medium length, 4-inch, stout; suture a distinct line, very little if any depression apex rounded, very slightly flattened; colour dark purple; dots fairly numerous, irregular, indistinct, brownish; bloom moderate, blue; skin moderately thick, tough; flesh yellowish green, very juicy, fairly firm; stone large, oval, eling; sweet, rich; quality very good. Scason early to middle of September. A fine dessert plum.

Monarch.—' Fruit large, roundish oval; cavity deep, broad rounded; stem short and stout; suture hardly visible; colour dark purplish; bloom heavy bluish; flesh yellowish; stone free; quality good; season late. An English variety lately introduced into this country, and thought to be a valuable late shipping plum.' (Waugh). This plum is well worthy of trial.

Montmorency (Reine (laude de Montmorency).-Fruit medium size, almost round; cavity narrow, abrupt, rather shallow; stem short to medium, moderately stout; suture indistinct, sometimes very slightly depressed; apex rounded or slightly flattened; colour yellow and greenish yellow before quite ripe with a light orange blush or dots of orange on sunny side; dots obscure; bloom thin, white; skin moderately thick, tough; flesh yellow, very juicy, moderately firm, sweet, rich; stone small, oval, almost free; quality very good.

Moantain.—Fruit received from W. W. Dunlop. Outremont, Que.—Fruit medium to above medium size, roundish, flattened slightly at ends; cavity medium deptb and width, slightly flaring; stem medium to long, moderately stout; suture distinct, usually slightly depressed; apex slightly flattened; colour greenish yellow, more or less oversprend with dull coppery red; dots numerous, yellow, distinct; bloom thin, bluish; skin moderately thick, tough; flesh yellowish green; stone above medium, broad, roundish, cling; sweet, rich; quality very good. Season early to middle September. An excellent dessert plum. Well worth propagating.

Mount Royal (Dunlop 54).—Fruit received from W. W. Dunlop, Outremont, Que. Fruit medium size, roundish flattened at stem end; cavity medium to open, medium depth, somewhat flaring; stem short to medium, moderately stout; suture distinct, very sligh (pressed; apex rounded, slightly flattened; colour dark purple; dots numerous, 1 distinct; bloom blue, moderate; skin moderately thick, fairly tender; fles h yellow, juicy, firm, sweet, moderately rich flavour; stone below medium, ro. asa, cling; quality good. Season early to mid-September. Should be a good shipping plum.

McLaughlin.--Fruit medium size, round or even oblate; cavity shallow, with a ridge around the stem; stem strong, rather long; suture very shallow; apex very slightly depressed; colour greenish yellow with a pink blush; dots many, greenish; bloom white; skin thin; flesh yellow; stone medium size, oblique oval, slightly flattened, rough, eling; flavour rich, sugary; quality extra. Season medium. Tree hardy and a fairly good grower. (Waugh.)

One of the best varieties for home use, the quality being exceptionally good. It is of the Green Gage type.

Peach.—' Frint early; thick-set, without a neck; one and seven-eights inches in diameter; roundish, slightly angular, halves equal; cavity deep, wide, compressed; suture shallow, distinct; apex flattened or depressed, color dark purplish-red; overspread with thin bloom; dots nomerous, large, conspienous; stem eleven-sixteenths inch long, glabrous, adhering well to the fruit; skin tough, adhering; flesh golden yellow, medium juiey, firm, sub-acid, mild; good; stone free, one inch by threequarters inch in size, roundish oval, flattened, with rough and pitted surfaces, blunt at the base and apex; ventral suture wide, prominent, often distinctly winged; dorsal suture with a wide, deep grove.' (Plums of New York.)

The Peach is an old variety of unknown origin. In Canada it is grown mainly on Vancouver Island and the Lower Mainland of British Columbia, where, though very susceptible to rot, it succeeds very well. The tree is a very vigorous grower and moderately productive.

Peters (Peters' Yellow Gsge).—Fruit medium to large; round oval; eavity medium, shallow, abrupt; stem long, pubescent; suture shullow; apex slightly depressed; colour greenish yellow, sometimes with a slight blush; dots many, yellow; bloom white; skin thin; flesh greenish yellow; stone medium, oval, pointed, hardly flattened; eling; quality good to best. Season early. Tree moderately vigorons and upright. A good amateur variety of the Green Gage t be. (Wangh.)

This has succeeded well in District No. 3.

Pond (Pond's Seedling).--Fruit very large; nearly oval, but tapers slightly towards envity; colour purplish red; bloom purplish; dots numerous, dull yellow, distinct but not prominent; eavity narrow, shallow; stem medium length, fairly stout; suture distinct and but slightly depressed; skin thick, rather tough; flesh yellow, juley, sweet, good flavour; stone large, rough, eling; quality good. Season early September. Tree a strong grower and quite productive.

Quackenboss.—Fruit mediam size or larger; round oval; eavity shallow, flaring; -tem rather long; suture a line; colour blue; dots blue; bloom blue; skin thin; flesh greenish; stone oval, pointed, flattened, eling; quality fair to good. Season n.edinm. A good rapid growing tree and fairly productive. (Waugh.)

Ripens in Ontario in second and third weeks of September.

Queen May.—Fruit large, roundish, almost perfectly round; colour greenish yellow splashed with pale green when not ripe; bloom thin, pale bluish; dots small, pale, indistinct; eavity narrow, medium depth; stem medium length to rather long, fairly stont; suture indis et; apex rounded; skin moderately thick, tongh; flesh greenish yellow, very juicy, moderately firm, sweet, rich flavour; stone medium size, almost oval, eling; quality very good; season September. Tree a strong, moderately -preading grower, fruiting heavily when young, but does not live very long. A very promising dessert plum. Specimens received from N. E. Jack, Chateanguay Basin, Que., who is growing trees received from Thos. Clark, Chateanguay. Thought to be a seedling.

Ragnes (Dunlop 53).—Fruit eccived from W. W. Dunlop, Outremont, Que.— Fruit above medium to large; oval, long, flattened on side of suture; eavity medium depth and width, abrupt; seen medium length, moderately stout; suture distine slightly depressed; apex rounded; colour dark reddish purple; dots small, munerous, indistinet; bloom moderate, blue; skin thin, tender; flesh yellowish green, firm, fairly juicy; stone above medium to large, long, oval, free; moderately sweet; quality above medium. Season early to middle of September. A prolific bearer and should be a good shipper. A prune plum.

Reine Claude (Bavay).- Fruit large, roundish, slightly flattened at ends; colour greenish yellow with green splashes; bloom thin, pale; suture medium depth; stem short, stout; flesh yellow, jniey, melting, sweet, zich, very good flavon;; stone free; quality very good; season late Septe due to early October. Tree vigorous, very productive. One of the best both for home use and for market.

Richland.—Fruit medium to above medium size, oval; cavity narrow, medium depth, abrupt; stem medium length, 3-inch, slender; suture a distinct line, no depression; apex rounded; colour deep purplish red; dots fairly numerous, yellow, indistinet; bloom moderate, blue; skin thick, fairly tender; flesh greenish yellow, juicy, moderately firm; stone medium size, oval, tlat, eling; sweet but not rich; quality above medium. Season middle of September. Hardier than most European sorts. Originated on the farm of Randall Elden, Richland, Penn-ylvania. Rowley.—Fruit abs \sim medium size, round, dark purplish red with a bluish bloom; dots obscure; suture a., adistinct line; apex rounded; skin thin, moderately tongh; flesh yellow, moderately jnicy, firm, sweet rich flavour; stone medium size, oval, slightly flattened, cling; quality good to very good. Senson end of August and first week of September. A promising seedling originated by Jos. Rowley, Cummings Bridge, Ont. (near Ottawa). Said to fruit well nearly every year.

Shropshire (Damson).—Fruit small, oval, cavity, hurdly any; stem about onehalf inch long; suture none; colour dark blue; dots, none visible; bloom blue; skin firm; flesh greenish, sonr; steme small, oval, turgid, eling; quality fair. Tree a good grower and enormously productive. (Waugh.)

This is a popular dumson in Canada.

Splendor.— Was originated by Luther Burbank in 1886 from a cross between Pond and Agen. In 1893 it was sold under the name Cross-bred Prune A.P.-318, to Stark Brothers, Lonisiana, Missouri, who introduced it the following year under its present name. The fruit is twice the size of Agen, ovoid, compressed: dark purple: bloom heavy; flesh yellow, rich, sweet; freestone; hangs well to the tree, and ripens its crop all together.' (Phuns of New York.)

Sugar.--A seedling of the Agen plum originating with Luther Burbank, Santa Rosa, Calif. 'Fruit intern-diate in time and length of ripening season: small, ovate or oval, halves equal: envity shallow, narrow, abrupt: suture shallow, often a line: apex roundish or pointed: codour dark reddish-purple changing to purplish-black, covered with thick bloom: dots numerous, small, light russet, inconspicuous; stem slender, long pubescent, adhering; skin thin, tender, separating readily: flesh golden yellow, juicy, coarse, fibrons, tender, sweet, mild, good to very good; stone light coloured, with a tinge of red, thin, of medium size, ovate, flattened, rough and pitted surfaces, bluat at the base, acute at the apex: ventral suture rather narrow, distinctly furrowed, slightly winged; dorsal suture with a wide, deep groove. (Phums of New York.)

Tree a vigorous, spreading grower and productive where it succeeds well. It is used quite extensively in prune making in the Pacific States, and has been planted to a limited extent in British Columbia.

Unparish.—Fruit above medium to large; long oval; cavity narrow, shallow, abrupt, suture distinct, very slightly if at all depressed; apex round; colour dark purple; dots moderately numerous, indistinct, brown; bloom moderate, blue; skin fairly thick, tender; flesh greenish yellow, firm, fairly juicy; stone large, long, oval, free; moderately sweet; quality above medium. Season middle of September Introduced by Prof. Budd from C. H. Wagner, Riga, Russia.

This plum is somewhat like the Raynes (Dunlop 53). A prune plum. Promising on account of hardiness,

Washington.—Fruit large, roundish, slightly flattened at ends; colour, greenish yellow with a pink blush on sumy side; dots obscure; cavity narrow, shallow; stem short, stont; suture distinct and slightly depressed; skin tough; flesh greenish yellow, firm, jniey, sweet, rich; stone medium size, roundish, almost or quite free; quality very good. Season early to mid-September. Tree a strong grower with a roundish top.

Vellow Egg. Fruit large to very large, oval; colour deep yellow; bloom white: dots smail, numerous, indistin 't; eavity shallow, ridged; stem long, moderately stont, suture distinct, slightly depressed; skin thick, rather tough; flesh yellow, juley, sweet; stone large, oval, eling; quality good. Season end of August to early September. Tree vigorous and productive.

JAPANESE VARIETIES.

Abundance.—Fruit large, roundish; bright to deep red with a yellow ground; dots numerous, yellow, prominent; cavity narrow, abrupt; stem medium length, rather stont; suture distinct; apex pointed; skin thin, moderately tender; flesh yellow, juicy, firm, sweet, rich; stone oval, eling. Quality good to very good. Season August 10 to 25. Tree a strong upright grower, an early bearer and productive.

Burbank.—Fruit large to very large, roundish; colour deep red with dark red on sunny side and about cavity, on a yellow ground; dots numerous, small, distinct, yellow; stem medium length; suture merely a distinct line: apex sometimes pointed; skin thin, moderately tender; flesh yellow, firm, juicy, sweet, good flavour; stone roundish, cling; quality good. Season latter part of August, a few days after Abundance. Tree an exceptionally vigorous grower, very branching, and hear- early and heavily. One of the most, if not the most, satisfactory of the Japanese plums. The flower buds appear hardier than most European varieties.

Chabot.—Fruit medium to large, roundish, heart-shaped; colour deep, rather dull red; dots numerons, small, yellow; eavity narrow; stem short, stont; summer fairly distinct; apex usually rounded; skin moderntely thick, tough; flesh yellow, jniey, firm, sweet; stone below medium size, oval, cling; quality good. Senson late. Tree a strong upright grower and bears well. This variety is one of the later introductions and has proven one of the best of the Japanese plums.

Ovama (seedling of Red June).—Form roundish to broad oval; size medium; cavity narrow, medium depth, abrupt; suture a distinct line, not depressed; apex rounded; colour deep red all over; dots obscure: bloom thin, pale bluish; skin moderately thick, moderately tender, bitter; flesh yellow, firm, juiey; stone small, oval, eling; sweet, not of rich flavour; quality, medium to above medium. May be useful on account of hardiness of fruit buds. Triflora group. Originated at the Central Experimental Farm.

Red June,—Fruit medium to below in size, roundish, somewhat flattened; colour deep to dark red; dots small, yellow, numerous; cavity deep; stem short, moderately stout; snure distinct but shallow; skin thin, tender; flesh pale vellow, firm, juley, briskly sub-acid with little richness; stone small, roundish, eling; quality medium. Season last week of July to first week of August. The moderately spreading. A medium bearer. This plum is valuable on account of its extreme earliness. This variety was received at the Central Experimental Farm under the name of Botan and Shiro-smono. The flower buds are hardier than most European varieties, but elthough there is usually much bloom comparatively little fruit sets, probably because blossoms are self-sterile.

Togo (seedling of Red June).—Form roundish, somewhat heart-shaped; size above medium; cavity narrow, medium depth, abrupt; suture an indistinct, sometimes distinct, line, no depression; noex slightly flattened; colour deep red; dots numerous, small, indistinct; bloom moderate, bluish; skin moderately thick, tough; flesh yellow, firm, jnicy; stone medium size, oval, slightly flattened, eling; sweet, acid next skin; quality good. A promising plum. Larger than Red June and better in quality. Hand-ome. Named Togo August 31, 1904, in honour of Admiral Togo. Triffora group. Ori, inated at the Central Experimental Farm.

AMERICANA VARIETIES.

Alma (Caro seedling).-Oval; large, 13 x 12 ins.; eavity narrow, abrupt, medium depth; stem slender, medium length, 2 in.; suture a distinct line, not depressed; apex rounded; yellow, thinly washed nearly all over with bright red; dots few, small, yellow; bloom thin, bluish; skin thick, tough; flesh vellow, juicy; stone above medium size, oval, flattened, eling; flavour sweet, rich, but skin slightly astringent and acid; quality good. Americana group. A handsome plum. American Eagle.—Fruit above medium size, roundish; eavity narrow, medium depth; suture a fairly distinct line; apex rounded; colour deep pur lish red; dots numerous. small, yellow; bloom moderate, pale blue; skin thick and tough: flesh deep yellow. juicy; stone medium size, oval, slightly flattened, eling; sweet, rich flavour; quality good. Season mid-September. Would be more promising if colour were brighter.

Assiniboin (seedling of Wild Plum of Manitoba, originating at the South Dakota Exporimental Station).—An early, large fruited variety. Fruited and ripened at Indian Head, Sask., 1912.

Bender.—Fruit large, oval, slightly compressed; colour dark red; dots, very many, dull yellow; bloom thick, blue cavity shallow; suture obsolete; skin thick, tough: flesh yellow; stone large, oval, flat, quite free; quality good; season rather early; tree very vigorous, with very large, fine healthy foliage; very productive. (Wangh.)

Planted at the Central Experimental Farm in 1900. Has been highly praised by some growers.

Bixby.—Fruit above medium to large, roundish; cavity narrow, medium depth; suture rather indistinct, slightly depressed; apex rounded; colour yellow, more or less covered with bright red; dots numerous, small, yellow; bloom fairly heavy; skin moderately thick, rather tender; flesh deep yellow. juicy; stone medium size, oval in outline, considerably flattened, eling; sweet but not rich in flavour, no astringeney; quality good; season late August to early September.

A very handsome, early plum. Chief fault is unevenness of ripening. Makes good preserves.

Bomberger.—Form roundish to broad oval; size very large; eavity shallow. narrow; suture a distinct liue; apex rounded; colour yellow, more or less covered with deep lively red; dots few, small, yellow, distinct; bloom medium; skin thick. tough; flesh deep yellow, juiey; stone medium size, oval, flat; sweet and rich; quality very good. A very handsome plum. More attractive than Hawkeye. Promising. Americana group.

Houncer.—Fruit very large to large, roundish, somewhat heart-shaped: cavity medium width, shallow; suture a distinct line; apex pointed; colour uniformly deep, purplish red all over; dots numerous, yellow, distinct; bloom moderate; skin thick, tough, flesh deep yellow, juicy; stone large, flat, oval, eling; sweet, rich, very good flavour; quality very good; season mid to late September.

A seedling of Yosemite Purple, originated at the Central Experimental Farm. A rather late variety.

Brackett.—Form roundish, flattened at ends; large to very large; eavity medium width, shallow; stem ½ inch. slender; suture a distinct line, no depression; apex flattened, indented; colour yellow almost entirely overspread with deep purplish red; dots numerous, yellow, distinct; bloom moderate, bluish; skin thick, tough; flesh deep yellow, meaty, juicy; stone above medium, roundish, flattened, eling; sweet, rich, good flavour; quality good.

Of the same character as Oren and Bouncer, but is better than either of them.

Caro.—Fruit large, roundish; eavity narrow. medium depth; suture fairly distinct; colour bright red, showing yellow in patches; dots numerous, yellow, distinct; bloom light; skin thick, moderately tender; desh deep yellow, juiey; stene large, outline oval, considerably flattened; sweet, rich, good flavour; quality good; season early to mid-September.

A seedling of Wolf, originated at the Central Experimental Farm.

A promising seedling. More attractive than Wolf and better in quality.

City.—Frnit ubov. medium width, deeper yellow, almost covered moderate; skin thick sweet; stone mediu Season mid-Septembedium size, roundish, somewhat heart-shaped; cavity most; suture a distinal line, slightly compressed; colour a deep red; dots numerons, small, yellow, distinct; bloom rately tender, slightly astringent; flesh deep yellow, juiey, c, oval, considerably flattened, semi-cling; quality good. Among the good kinds, but quite a number are better.

Comfort.—Fruit inclum size, roundish; cavity narrow, shallow: suture merely a distinct line; apex rounded; colour uniformly deep red all over; dots indistinct; bloom moderate; skin very thick, tough; flesh deep yellow, juicy; stone medium size, oval, considerably flattened, eling: sweet, good flavonr; quality good. Season mid-September ** October. A firm plum, but not large enough to be one of the best. Keeps better than most.

Consul.—Form large, roundish: eavity narrow, medium depth; suture a distinct line; apex rounded; colour deep red; dots moderately numerons, yellow, distinct; bloom light; skin rather thick, tough; flesh deep yellow, juicy, sweet; stone medium size, oval, considerably flattened, almost free; quality good. Season late September to early October. A seedling of Wolf originated at the Central Experimental Farm. Will probably prove a useful late plum.

Corona (Caro scelling).—Large; oval, lopsided; envity medium size, shullow; suture slightly depressed, lopsided apex knobbed, irregular; greenish yellow overspread with bright red; predominant colour red; dots indistinct; bloom moderate; skin thick, tough, slightly bitter; flesh yellow to greenish yellow, firm, juicy, meaty, sweet, sprightly flavour; quality good; stone large, flattened, cling. Season late September. Originated at the Central Experimental Farm.

A very promising phan, large, of attractive appearance, of firm texture. Should prove to be a good shipper.

Cottrel¹. Fruit above medium to large, oblong and roundish to heart-shaped; eavity narrow, medium depth; suture a distinct line; apex rounded; colour yellow, almost covered with bright red; dots rather numerons, small, yellow; bloom medium; skin moderately thick, tender; flesh pale yellow, jniey; stone medium size, oval, much flattened, eling; sweet, good flavour; quality good. Season early to mid-September. Promising, makes a good preserving plum and as attractive-looking.

One of the most promising seedling plums that fruited of those originated at Ottawa is a seedling of the Carp, which is a seedling of the Wolf; a description of this follows:--

Dara (Caro seedling).--Roundish to oval; large; eavity open, medium depth; suture a distinct line, very slightly depressed; apex rounded; colour, yellow, mottled and thinly washed with red; dots obscure; skin thick, moderately tender; flesh yellow, juicy; stone medium size, oval, almost free; sweet, pleasant flavour, skin acid; good quality. A good late plum. Originated at the Central Experimental Farm.

De Sola.—Fruit medium to above medium in size, roundish, somewhat heartshaped, slightly flattened; eavity narrow, medium depth; suture a distinct line; eolour deep yellow, well washed with deep red or dark red; dots obsenre; bloom slight; skin moderately thick, fairly tender; flesh deep yellow, juicy; stone medium size, oval, considerably flattened, eling; sweet, good flavour; quality good. Season mid to late September. A good plum on account of its quality and great productiveness, but is not as large as it should be to be one of the best.

Don.—Fruit large, roundish: eavity narrow, medium depth; suture a distinct line; eolour uniformly deep, lively red all over: dots numerous, small, distinct; bloom moderate; skin thick, tough; flesh deep yellow, juicy, firm; stone medium size, oval, somewhat flattened, eling; sweet, rich, good flavour; quality very good. Season late September to October. A seedling of Wolf, originated at the Experimental Farm. A very promising plum. One of the best late plums fruited here. Dr. Dennis.—Fruit above medium to large, somewhat heart-shaped, flattened; envity narrow, medium depth; suture a distinct line; apex rounded; colour deep red; dots small, numerous, distinct; bloom moderate; skin thick, rather tough, flesh deep yellow, juicy; stone large, flat, broad, cling; moderately sweet, slightly astringent; quality above medium. Season mid to late September. A good variety but not as promising as some.

Firmana (Consul seedling).- Large; ovul, wedge, slightly lopsided; cavity medium to large, medium depth; suture indistinct; npex flattened, yellow, mottled and washed with carmine-red; predominant colour carmine-red; dots few, medium size, around upex; bloom moderate; skin medium thick; flesh yellow, firm, somewhat dry; sweet to insipid flavour; quality medium; stone large, bean-shaped, flattened. 'ree; season late September. Originated at the Central Experimental Farm.

A plum possessing pre-eminently the characteristics of a good shipping fruit. Ten fruits weighed ten onnces,

Filzroy (Rollingstone seedling)—Form roundish, slightly heart-shaped, flattened: size above medium to large; cavity narrow, shallow, abrupt; suture a distinct line, no depression; apex rounded; colour yellow, well washed with deep red; dots numerons, small, yellow, distinct; bloom moderate; skin thick, moderately tender; flesh rather pale, yellow, juicy; stone above medium size, flattened, roundish to oval, practically free; sweet; quality good. A good plum, but cracks some, which may be against it. Freeness of stone a good point. Americana group. Originated at the Central Experimental Farm.

Forest Garden.--Frnit medium size, roundish; eavity narrow, medium depth; suture a distinct line: apex rounded; colour yellow, almost entirely covered with,dark purplish red; dots small, numerons, yellow; bloom moderate; skin thick, tough; flesh deep yellow, juicy, sweet; stone medium size to small, oval, considerably flattened, eling; quality good. Season early to mid September. Plum not attractive enough to be promising.

Gaylord.—Fruit above medium to large, roundish, somewhat heart-shaped; eavity narrow, shallow: suture a distinct line, very slightly depressed; npex pointed; colour deep, dull red on yellow ground; dots obscure; bloom moderate; skin thick, rather tough, slightly astringent; flesh deep yellow, juley; stone medium size, oval, considerably flattened, semi-cling; sweet, good flavour; quality good. Season mid-September. Would be promising if colour were more attractive.

Gloria (Wolf secting).—Form ovid to oblong, somewhat flattened; size large: eavity narrow, shullow, abrupt; suture a distinct line; apex rounded; eolour uniformly bright red all over, or yellow mottled with red; dots few, yellow, small, distinct; bloom thin, blnish; skin thick, tough; flesh deep ellow, juicy; stone large, almost or quite free, oblong, considerably flattened; sweet quality good. Owing to its large size and the almost freeness of stone, this is a pr_aising variety. Americana group. Originated at the Central Experimental Farm.

Hammer.—Fruit large, roundish to ovnl; eavity narrow, medium depth; suture a line, rather indistinct; colour uniformly deep red all over; dots numerous, yellow, distinct, prominent; bloom heavy; skin thick and tough; flesh deep yellow, juicy, meaty, sweet; stone below medium size, oval, considerably flattened, eling; quality good. Season late September. A very handsome plum having more the flavour of Miner than Americana. This variety emeks badly on the trees, otherwise it would be one of the most promising.

Hawkeye. Fruit large, roundish; cavity shallow, narrow; suture merely a distinet line; npex rounded; colour yellow, more or less covered with purplish red; dots, small, indistinet; bloom medium; skin thick, moderately tough; flesh deep yellow, juiey; stone large, broad, much flattened, eling; sweet, good flavour. Quality good. Season mid to late September. One of the best. Hazel (Gloris seedling).—Large; rounded ovate; eavity shallow, medium; suture indistinct, fairly clearly lined; apex rounded; yellow, generally entirely overspread with a dull, rich red; predominant colour dull, rich red; dots medium to large, distinct, yellow; bloom moderate; skin thick, tough, hut agreeable; flesh golden yellow, juicy, moderately firm; sweet flavour; good quality; stone large, elongated ovate, duttened. Season : id-September. Originated at the Central Experimental Farm

A very attractive plum of considerable promise.

Joseph (seedling from Joseph Rowley, Sr., Cummings Bridge, Ont.).-Form oval, flattened; very large; eavity £.nallow, medium width; suture a distinct line, not depressed; apex rounded, almost pointed; yellow more or less washed and mottled with attractive red; dots numerous, yellow, distinct; bloom medium; skin moderately thick, moderately tender; flesh yellow, juicy; stone above medium size, oval, almost free; flavour sweet, rich, good; quality very good for an americana plum.

An American plum of the largest size. Attractive in appearance and one of the best in quality. Very promising.

Came up in Mr. Rowley's garden in 1904. Bore in 1907 one plum. In 1908 two dozen plums. Measures 12 inches around base 1908. No American plum trees near. but may have grown from a pit of American plum. September 24, 1908.

Kieth.—Form oval, somewhat heart-shaped; size above medium to large; cavity narrow, shallow; suture a distinct line, not depressed; apex rounded, almost pointed; colour yellow almost entirely 'overed with deep red; dota obscure; hloom light, lilac; akin thick, tough; flesh deep yellow, juicy; stone medium size, roundish, cling; flavour sweet, rich; quality good. Not as good as some others.

Kilmore (Yosemite Purple seedling).—Size large; form roundish, slightly flattened; eavity medium depressed width; suture a distinct line; colour hright purplish red; dots mo'erately date and stypellow, distinct; hloom moderate; skin moderately thick, moderately tough; flesh deep yellow, juley; stone above medium, oval, considerably flattened, almost free; sweet, rich, good flavour; quality good. Promising Season medium late. Originated at the Central Experimental Farm.

Lester (De Soto seedling).- Roundish, one side a little longer than other; medium to above medium in size; cavity narrow, shallow; suture a distinct line only: spex rounded; yellow more or less covered with bright red; dots moderately numerous. small, yellow, rather indistinct; hloom moderate, bluish; skin moderately thick, rather tough; flesh deep yellow, juicy; stone below medium size, semi-eling, roundish, considerably flattened; sweet, good flavour; quality good. Season mid-September. Worth keenping on necount of quality and productiveness. A promising plum. Originated at the Central Experimental Farm.

Lottie.—Form roundish; size large; eavity shallow, narrow; suture an indistinct line: apex slightly flattened; colour yellow, mottled and washed with red; dots obscure; bloom slight; skin thick, tough; flesh sweet, jnicy; stone medium size, roundish, semicling; sweet, rich; quality good. A handsome plum of good quality. Prepagate. Americana group.

Major.--Seedling of Wild Plum of Manitoba, originated at the Experimental Farm, Brandon. Man. A very early variety of good quality, though rather small in size.

Mankato.-Fruit above medium to large. roundish: eavity narrow, medium depth; suture a distinct line; apex rounded; colour deep. dull red with a moderately heavy bloom; dots numerous. small, yellow; bloom rather heavy; skin thick, tough: flesh deep yellow, juicy, sweet, good flavour, not astringent; stone large, ttat, semicling; quality good. Season late August to early September. Better in quality than Bixby, but not as handsome. A good early plum. Promising. Marler (Caro seedling).—Roundish to oval; large for Americana. $1\frac{1}{2} \ge 1\frac{1}{2}$ ir : eavity shallow, medium width; stem medium length, moderately stout; suture a distinct line, not depressed; stem more persistent than with most varieties; apex slightly depressed; yellow, covered with bright erimson; dots numerous, yellow, conspicuons; bloom pinkish; skin thick, but moderately tender; flesh yellow, firm, jniey; stone medium size, oval, eling; flavour sweet, rich, good, acid next skin; quality good. Americana group. Originated at the Central Experimental Farm.

A handsome plant, and on account of firminess and good quality should be useful. Hangs on tree well.

Milton.—Fruit medium to large, eval, bright to rather deep red; dots numerous, small, yellow, prominent; suture merely a distinct line; skin thin but tough; flesh yellow, juiey, sweet; stone medium size, cling; quality medium to good. Season last week of August. Tree a strong grower and very productive where fruit buds are not injured by winter. Wildgoose group.

New Ulm.—Fruit large, roundish, pointed or somewhat heart-shaped; cavity narrow, shallow; suture merely a distinct line; apex rounded, almost pointed; colour yellow, more or less covered with bright purp ish red; dots numerous, small, yellow; bloom moderate; skin thick, tough; flesh de p yellow, juley, sweet; stone medium size, oval, considerably flattened, cling; quality good. Season early to mid-September. A firm plum, and should make a good shipper. Too thick and tough in the skin for home use.

Ochecda.—Fruit medium to above medium size, roundish to heart-shaped; eavity narrow, shallow; suture a distinct line; apex almost pointed; colour, deep red all over; dots numerous, small, yellow; bloom rather heavy; skin thick, moderately tender; flesh deep yellow, juicy; stone medium size, roundish, considerably flattened, cling; sweet, good flav..ur; quality good. Season early to mid-September. A firm plum and should ship well.

Queen (Golden Queen).—Fruit very large, roundish, oblong, bright golden yellow and of the most delicions flavour: quite unexcelled for canning, and very fine for eating out of hand or for slicing and serving with sugar and cream, as for peaches. Ripens latter part of Angust to September 10. Tree is remarkable for its unusually fine, npright growth. (Introducer's description.) Originated with H. A. Terry. Crescent, In. Has given good satisfaction eisewhere.

Schley, (Admiral).—Form roundish; size very large; eavity narrow, shallow; suture a distinct line; apex rounded; colour yellow, well washed with deep bronzy red; dots numerous, small, yellow, distinct; bloom thin, bluish; skin moderately thick, tough; flesh deep yellow, juley; stone large, oval, flat, eling; sweet, of a rich flavour; quality very good. One of the best Americana plums yet tested. An improvement over Hawkeye. Americana group.

Silas Wilson.—Fruit large, roundish; eavity nerrow, shallow; suture an it listinct line: apex rounded; colour yellow, more or less mottled with purplish red; dots very small, yellow, sparse; blo to medium; skin rather thick, moderately tender; flesh deep yellow, jnicy; stone medium to above, roundish, broad, considerably flattened, semi-eling; sweet, rich, good flavour; quality very good. Season mid to late September. One of the best Americana plums.

Smith.—Form roundish to broad eval: size large: eavity narrow, shallow; suture a distinct line; apex rounded; colour yellow, mottled and washed with red; dots obscure; bloom light; skin thick, moderately tough; flesh yellow, juicy; stone rather large, oval, nearly free; sweet, rich; quality good to very good. A good plum. Promising. Americana group. Stoddard.--Fruit large to very large, roundish; eavity narrow, shallow; suture a distinct line; apex rounded; colour deep yellow, almost entirely covered with deep purplish red; dots fairly numerous, small, yellow; bloom light; skin thick, tough, slightly astringent; flesh deep yellow, jniey; stone medium size, broad, flat, cling; sweet, good rich flavour; quality very good. Season hat September. One of the largest and best flavoured Americana plams.

Sunrise. -Frnit large, oval; eavity mirrow, shallow; suture a distinct line, not depressed; apex rounded; colour yellow, more or less covered with bright red; dots few, yellow, distinet; bloom medium, skin thick, moderately tough; flesh deep yellow, juley, sweet; stone large, flat, oval; practically free; quality good. Season mid-September. A seedling of De Soto, originated at Central Experimental Farm. Promising owing to freeness of stone.

Swift (De Soto seedling).—Form broad oval, much flattened; size large; cavity narrow, shullow; suture merely an indistinct line; apex slightly flattened, colour yellow, mottled and washed with deep red; dots obscure; bloom slight; skin thick, moderately tough; flesh rather pale yellow, juiey; stone above medium, oval, semicling, almost free; flavour sweet, pleasant. A good plann and worth propagating. Americana group. Originated at the Central Experimental Farm.

Terry (Free Silver).- Fruit large, regular, oval; surface smooth but not shiny; colour a clear dark red; dots small, grey; bloom thin, lihe; eavity small, shallow; stem, $\frac{3}{4}$ to $\frac{1}{2}$ inch; suture indistinct; apex rounded; skin thin, tough, acid but not astringent; flesh firm but melting; stone large, ovate, pointed; flattened, acid next to stone, adherent; flavour a mingling of Americana and Augustifolia; quality good. Season end of August. One of the largest and handsomest mitive plums yet prodneed. A very promising plum. (Craig.) Planted at Central Experimental Farm in 1902.

U.S.—Form roundish; large; envity shallow, medium width; suture a distinct line; apex rounded; yellow almost entirely covered with deep purplish red; dots numerous, yellow, distinct; bloom moderate, bluish; skin thick, tough; flesh yellow, juley; stone medium size, oval, cling; sweet, good flavour; quality good.

Of the same type as Oren and Bonneer, but not us good as either.

Van Buren,—Fruit medium to above medium size, almost round; cavity narrow, shallow; suture only a fairly distinct line; apex rounded; colour yellow, more or less mottled and washed with bright red; dots numerous, small, yellow; bloom light; skin thick, tough; flesh deep yellow, juicy, firm; stone above medium size, roundish, broad, much flattened, cling; sweet, good flavonr; quality good. Season mid-September to October

A handsome plum. One of the latest and best keepers.

Vesta (Gloria seedling).—Large to very large; oval; cavity medium to large, shallow; suture slightly depressed, fairly clearly luned; apex swollen opposite suture; yellow overspread by bright pink to dark, carmine red; predominant colour light, carmine red; dots medium to large, distinct, yellowish; bloom moderate; skin thick, slightly bitter; flesh yellow, juicy, firm, meaty; sweet, distinctive flavour; good quality; stone large, flattened, oval, nearly free. Season late September. Originated at the Central Experimental Farm.

One of the best. Ten fruits weighed 12 onnees. Attractive, large, firm, of good quality: skin somewhat tough.

Weaver.—Fruit above medium size, roundish, somewhat heart-shaped; cavity narrow, medium depth; suture a distinct line; colour yellow, nearly entirely overspread with bright red; dots numerous, small, purple; blocm light; skin moderately thick, tough; flesh deep yellow, juicy, sweet; stone medium size, oval, considerably flattened, almost free; quality good. Season mid-September.

An attractive plum, but not large enough to be promising.

If eleome (seedling of De Soto).—Fruit above medium size, oval, flattened considerably: cavity narrow, shallow; colour rich yellow more or less washed with red; dots very small, yellow, indistinct; bloom thin; skin moderately thick, fairly tough; flesh yellow, juiey, sweet, a pleasant bat not rich flavour; quality good; season mid-September. A very hundsome plana. Tree vigorous and productive. Originated at the Central Experimental Farm.

Whitaker.—Fruit large, oval, somewhat heart-shaped; colour bright red; suture merely a distinct line; dots numerons, yellow prominent; bloom thin, bluish; skin thin, tough; flesh yellow, juicy, moderately firm, sweet, good flavour; stone medium size, long oval, cling; quality good. Season first and second week in September, does not ripen evenly. A handsome plana. Tree vigorous, spreading and productive where fruit bads are not i dured by winter. Wildgoose group.

Wolf.--Frnit 1 undish; eavity narrow, shallow; suture shallow, fairly distinet, not depresses stronged; colour deep red; dots fairly numerons, small, yellow, distinet; 1 or moderate; skin thick, tough; flesh deep yellow, jnicy, sweet, rich, good thavour; stone above medium size, outline oval, considerably flattened, eling; quality good. Season early to mid-September. One of the best. This does not answer the description of Wolf given by some authorities. Both, however, are good plums.

Wyarst. - Frnit large, oblong, flattened; eavity narrow, deep; suture a distinct line; apex almost pointed; colour deep red; dots numerous, small purple; bloom medium; skin rather thick, somewhat tough, astringent; flesh deep yellow, moderately juicy, fairly sweet; stone large, much flattened, oval, semi-cling, almost free; quality medium. Senson mid-September. Quality not goed enough. This plan is highly recommended in the Western States, but has not proven as good as some others here.

Cosmite Purple—Frnit Forge, roundish, somewhat flattened; eavity medium depth and width; sature an indistinct line; colour deep, dull purplish red; dots numerous, small, yellow, distinct; bloom moderate; skin thick, but tender; flesh deep yellow, juicy; stone medium size, oval, considerably flattened, semi-eling; sweet, rich flavour, but somewhat astringent; quality above medium. Season mid to late September.

Yuteca (seedling of P. Americana) .- Originated by N. E. Hansen, Brookings, S.D.

Tree hardy and a strong grower. Fruit roundish, large; eavity medium width, shallow; stem long, slender; suture a distinct line, not depressed; apex rounded; yellow, almost covered with lively crimson; dots numerous, yellow, distinct; bloom moderate, bluish; skin thick, moderately tongh; flesh yellow, firm, juicy; stone medium size, roundish, semi-cling; flavour sweet, rich; quality good. Americana group.

An attractive-looking plum of good quality. Rather promising.

NIGRA VARIETIES.

Aitkin.—Fruit large, oval; eavity narrow, medium depth; suture obscure; apex pointed; colour uniformly deep red all over; dots none; bloom none; skin thin; flesh deep yellow, juiey, moderately sweet, not rich or high flavoured; stone large, tlat, oval, semi-cling, no astringeney; quality medium to above. Season, last week of August. Tree only fairly productive. Nigra group. The earliness of this plum is the principal point for recommendation. Cheney.—Fruit large, round to somewhat oval, uneven; eavity narrow, medium depth; suture merely an indistinct line; apex rounded; colour uniformly deep red all over, sometimes paler on one side; dots none; bloom none; skin moderately thick. tough, not astringent; flesh deep yellow, juicy; stone medium size, flat, oval, cling; sweet, moderately rich flavour; quality good. Season late August to early September. One of the best. It soon gets soft, however, after ripening. Tree a strong grower, moderately productive. Nigra group.

Carstesen.--Fruit medium size, roundish, somewhat uneven; eavity narrow, medium depth; suture obseure; apex rounded; colour yellow, nearly covered with deep red; dots obscure; bloom none; skin thin, tender; flesh yellow, juicy, sweet, good flavour; stone flat, roundish, semi-cling, almost free; quality good; season early to mid-Angust. Tree vigorous, productive. The earliest native plum tested, and valuable on this account. A Nigra seedling, originated by II. P. Curstesen, Billings Bridge, Ont. (near Ottawn).

Rhoda (Cheney seedling).—Large; oval (regular); eavity broad, moderately deep to shallow; suture slightly depressed, faintly lined; apex rounded; dark red; predominant colour dark red; dots small, numerous, indistinet; bloom none to slight; skin fairly thin, tough, peels when ripe; flesh rich orange-yellow, firm, juicy; sweet, rich, pleasant flavour; good quality; stone broadly oval, dark colour, semi-free. Season mid-September. A good plum. Originated at the Central Experimental Farm.

Troy (Cheney seedling).-Roundish, large; eavity narrow, shallow; suture a fairly distinct line very slightly depressed; apex rounded; yellowish, well washed with deep red; dots numerous, small, yellow, distinct; bloom moderate, bluish; skin rather thick, moderately tender; flesh deep yellow, juicy; stone above medium, oval, flatered; sweet, good flavour; quality good to very good. Season mid September.

A promissing seedling, better in quality than Cheney. Originated at the Central Experimental Farm.

HYBRID VARIETIES.

America (Prunus Munsoniana x P. triflora).-Originated by Luther Burbank, Santa Rose, Calif.

'Fruit early, senson of medium length; one and three-eighths inches in diameter, roundish oval, halves equal; cavity shallow, flaring; suture shallow, a distinct line; avex roundish; color clear, dark, currant-red over golden-yellow, mottled, with thin bloom; dots numerous, small, whitish, inconspicuous; stem slender, one-half inch long, glabrous, adhering to the fruit; skin thin, litterish, separating readily from the pulp; flesh yellow, jnicy, fibrous, somewhat tender, sweet, not high in flavour; fair in quality; stone clinging, seven-eighths inch by one-half inch in size, oval, pointed, with pitted surfaces, broadly ridged along the ventral suture; dorsal suture grooved.' (Plums of New York.)

Tree strong, spreading grower and very productive. Has been found comparatively free from rot in New York State. Would be hardy only in the warmest parts of Canada.

Climar (Prunus triflora x Prunus Simonii) .- Originated by Luther Burbank, Santa Rosa, Calif.

'Fruit very early, season short; one and three-quarter inches in diameter, cordate or roundish slightly compressed, halves unequal; cavity deep, abrupt, regular, marked with faint, reddish, radiating streaks; suture deep, broad; apex pointed; color dark red, mottled; bloom of medium thickness; dots numerous, variable in size, russet, conspienous, elustered about the base; etem thick, nine-sixteenths inch long, glabrous, parting readily from the fruit; skin taick, bitter, with a tendency to erack, separating easily from the pulp only when fully ripe; flesh yellowish, very juiey, somewhat fibrous. tender and melting, sweet, pleasant flavoured, aromatic; good; stone adhering, seveneighths inch by five-eighths inch in size, somewhat long-oval, pointed, roughish, conspicuously winged and grooved on the ventral suture; dorsal suture slightly grooved. (Plums of New York.)

A very handsome plum. It is succeeding well in Southwestern Ontario, but is not as productive as some others. The tree is a strong grower, but somewhat straggling in habit. Would be hardy only in the warmest parts of Canada.

Inpka (Prunus americana x Prunus Simonii, Hansen).-Globular, flattened; size medium, 175 x 11 ins.; eavity large, wide, fairly deep; suture distinct, depressed; spex slight, depressed; dark plum colour (i.e., dark erimson maroon); dots numerous. very distinct. whitish; bloom slight; skin thick, tough, but not astringent or bitter; flesh buff colour to whitish; stone small, cling; very rich, velvety, pear flavour, sweet and pleusant; quality goed.

A very distinctive flavour which might be objected to by some people, otherwise a good plum for both dessert and culinary purposes.

Kaga (Prunus americana x Prunus Simonii, Hansen).—Somewhat heart-shaped, about size ef Lombard or larger, $1\frac{1}{2} \times 1\frac{3}{4}$ ins.; eavity deep, abrupt, medium width: suture a distinct line, very slightly depressed; apex rounded; yellow, entirely oversprend with deep erimson; dots numerous, yellow, distinet; bloom bluish; skin thiek. tough; flesh greenish yellow, firm, juiey; stone below medium size, roundish, eling; quality above medium to good; sweet subacid, acid next stone and skin, spicey, pearlike flavour.

An attractive-looking plum with many Japanese characteristics. It is highly perfumed. Appears hardier in flower bud than most European plums. Should make a good shipping plum.

Mancheno (Cheney x Manitoba Plum).—Oval; size 13 x 14 ins.; eavity narrow medium depth, abrupt; stem medium length, 4 inch, slender; suture indistinct; apex rounded; yellow, almost entirely eovered with deep red; dots obscure; skin moderately thick, moderately tough; flesh yellow, juiey; stone large, flat, cling; briskly subacid, somewhat astringent, little flavour; quality medium.

An attractive-looking plum, and earlier than Cheney. May be useful on this account. Cross by Dr. Wm. Saunders.

Omaha (P. americana x P. triflora).-Originated by Theodore Williams, Benson, Nebraska.

Tree hardy, a strong grower and productive. Fruit buds hardy. Fruit roundish, almost round; as large as largest Americana, 1½ by 1½ inches; eavity narrow, medium depth; stem short, §-ins., moderately stout; suture an indistinct line, little, if any, depressed; apex rounded; yellow, entirely or almost entirely covered with attractive red; dots numerous, small, distinct; bloom bluish; skin moderately thick, tough; flesh yellow, juicy, bender; stone medium size, oval, eling; flavour sweet, good except next stone and skin, where aeid; quality good except next skin.

Appears to be a blend of Americana and Japanese. Fruit has perfume of Japanese. Foliage of tree somewhat like Japanese.

Sapa (Prunus Besseyi x Sultan, Hansen).—Roundish somewhat heart-shaped; size 14 x 1 in.; eavity open, deep, abrupt; stem slender, \$ in. long; suture a distinct line; apex rounded or very slightly flattened; purple, washed with dark purple; dots aumerous, very small, yellow, indistinct; bloom bluish, thin; skin thin, moderately tough; flesh dark purple, very juicy; stone medium size. oval, eling; flavour briskly subacid, sprightly, acid next skin, slightly ustringent; quality above medium.

Tustes a good deal like the better sand cherries, but is larger. Fruit buds evidently hardier than most Japan varieties.

Shiro (Prunus Simonii x P. triflora x P. cerasifera x P. Munsoniana).—Originated by Luther Burbank, Santa Rosa, Calif., and said to have in it the blood of the Robinson, Myrobolan, Apricot and Wickson plums.

[']Fruit very carly, senson short; one and one-half inches in diameter, roundishconie, with halves equal; cavity intermediate in depth and width, flaring, regular; suture an indistinet line; apex roundish; color light yellow becoming deeper yellow as the season advances, occasionally with a blush of pink, with thin bloom; dots numerous, very minute, whitish, inconspicuous; stem three-eighths inch long, adhering to the frait; skin thin, tough, sour, occasionally eracking, separating readily although a thin coating of flesh is left elinging to the skin; flesh light yellow, semi-transparent, the stone being faintly visible, very juicy, fibrous, somewhat melting, sweet, mild, lacks character in flavour; good; stone clinging, seven-eighths inch by five-eighths inch in size, brondly oval, flattened, slightly clongated at the base, with rough surfaces; ventral suture faintly ridged and furrowed; dorsal suture very slightly grooved.' (Plums of New York.)

The tree is a strong grower of an upright, spreading habit and productive where it succeeds well, but it is too tender except for the warmest parts of Canada.

Toka (Prunus americana x P. Simonii, Hansen).—Fruit roundish to heart-shaped; below medium in size $(1 \times 1\frac{1}{3} \text{ inches})$; eavity mirrow, medium depth, abrupt; stem medium length, slender; suture an indistinet line, very slightly depressed; apex rounded; colour yellow entirely covered with deep red; dots very small, indistinet; bloom thin, pinkish; skin moderately thick, tongh; flesh yellow, jniey, moderately firm; stone medium size, oval cling; sweet with a peculiar aromatic, pleasant flavour, acid next skin and pit. Quality good. Season mid-September. A decided and rather unusual flavour. Not large enough to be very promising unless very hardy.

Tokega (Sand Cherry x Chinese Apricols, Hansen).—Roundish, almost oblate, flattened at ends; size 1 x 14 ins.; cavity deep, medium width; stem moderately stout, 4-inch long; suture an indistinct line, slightly depressed; apex flattened; dark red; dots indistinct; bloom thin, blnish; skin thin, moderately tender; flesh greenish, juiey; stone medium size, roundish, eling; acid, bitter flavour; quality below medium. Hybrid group.

Not at all agreeable to eat on account of bitterness.

Wickson (Pranus triflora x P. Simonii).—Originated by Luther Burbank, Santa ¹¹ sa. Calif. He considered it a cross between Kelsey and Burbank, but it is thought others to have the blood of Primis Simonii.

⁴ Fruit early mid-season, period of ripening long; variable in size, the larger fruits about two at lone-eighth inches in diameter, obliquely cordate, halves inequal; cavity deep, abrupt, with yellowish concentric rings; suture often prominent and deep, with a prolonged tip at the apex; colour dark red over a yellow ground, indistinctly splashed with darker red, mottled with thin bloom; dots numerous, small, yellow, inconspicuous, density clustered about the apex; stem thick, eleven-sixteenths inch long, glabrous; skin thin, tender, separating easily; flesh amber-yellow, juicy, coarse, somewhat fibrons, firm, sweet, pleasant but not high in flavour; good; stone elinging, one inch by five-eighths in size, oval or ovate, pointed, with pitted surface; ventral suture winged; dorsal suture grooved.' (Phuns of New York.) Varieties of Plums which are being tested at the Central Experimental Farm. Ottawa.

List of Varieties.

Names of Varieties. Date of Planting Oldest Trees.

EUROPEAN PLUMS.

Abegweit	1007
Amaryllis.	1905
Abegweit Amaryllis Arab. Arctic (Moore's Arctic)	1902
Anotio (Moone's Anotic)	1898
Arctic (Moore's Arctic) Baker Prine. Bennty of Naples = Naples. Benedict. Boheminn. Bonne Ste. Anne. Bradshaw. Brodie. Canada Orleans. Chatanqua.	1899
Based of M. S.	1899
Deanty of Naples = Naples.	
Benedict	1906
Bejonnieres.	1901
Bohemian.	1893
Bonne Ste. Anne.	1895
Bradshaw.	1899
Brodie	1899
Canada Orlaana	1903
Chatanana	1898
Columbia	1899
Carbon Mart is in the second second second second	1898
Cocher pere.	1901
Communia	1906
Czar	1900
Denniston Superb.	1902
Diamond	1900
Duane (Duane's Purple)	1895
Early Red Russian.	1005
Emerald.	1895
Brodie Canada Orleans Chatauqua. Columbia. Cochet père. Communia. Cara. Denniston Superb. Diamond. Duane (Duane's Purple) Enrly Red Russian. Emergld. Emergld. Emergld. Enclebert (Prince Englebert). Fallowite Hative. Fellowite Hative. Fellowite Hative. Fellowite Hative. General Hand = Hand. German Prune. Glass (Glass Seedling). Greenfield. Green Gage. Gueii. Hand (General Hand)	1903
Euglobert (Prince Englation)	1900
Kuvorito Hotizo	1898
Followhere Test 7	1908
Fordenote a = Italian Prine	
riela.	1900
General Hand = Hand	
German Prune	1895
Glass (Glass Seedling).	1898
Grand Dake.	1898
Greenfield.	1005
Green Gage	1905
Green Gage. Gueii. Hand (Geveral Hand). Haoszwetsche. Horrigan. Hokworth (Ickworth Imperatrice) Imperial Gage. Halian Prune (Fellenberg). Jaune tres hative de Babond. John A.	1899
Hund (Concerd Hand)	1898
Haoven studie	1100
Hauszwetsche.	1900
here a state of the state of th	1903
lekworth (lekworth Imperatrice)	1901
Imperial Gage.	1900
Italian Prune (Fellenberg).	1898
Janoe très hative de Babond.	1908
John A.,	1895
July Green Gage (Reine Claude bating)	1908
Kingston.	1908
Krikao	
Lachipe	1913
Lachipe.	1903
Lachipe. Latchford.	1903 1907
Lachipe. Latebford. Leipsie.	1903 1907 1893
Lachipe. Lachipe. Latebford. Liorola.	1903 1907 1893 1900
Lachipe Lathford Leipsic Liorota Looptard	1903 1907 1893 1900 1900
Lachipe Lachipe Leipsic Liocola. Loobard	1903 1907 1893 1900 1900
Lachipe Lathford Leinsie Liocola Loothard John MeLaoghlin	1903 1907 1893 1900 1900 1900
Lachipe Lachipe Lachford Leipsic Liorota Loothard Louthard Louthard MeLaughlin Mallard	1903 1907 1893 1900 1900 1903 1903
Lachipe. Lachipe. Lachipe. Liocola. Liocola. Locolard. Locolard. Loon. McLaoghlin. Mallard. Mirabelle précoce de Floton.	1903 1907 1893 1900 1900 1903 1903 1903
Lachipe Lachipe Lachford Leinsie Liocola Louhard Loun McLaoghlin Mallard Mirabelle précoce de Ploton. Moldarka (Blue Moldarka).	1903 1907 1893 1900 1900 1903 1900 1903 1903 1908
Lachipe Lachipe Lachipe Liocola Liocola Loothard Loun MeLaughlin Mallard Mirabelle précoce de Floton Moldavka (<i>Blue Moldarka</i>) Moldavka (<i>Vellou Moldarka</i>)	1903 1907 1893 1900 1900 1900 1903 1903 1903 1908 1895
Lachine. Lachine. Lachine. Liochard. Liochard. Louinard. McLaughlin. Mallard. Mirabelle précoce de Floton. Moldavka (Blue Moldarka). Moldavka (Vellow Moldarka, Voronesh) Monarch.	1903 1907 1893 1900 1900 1903 1903 1903 1908 1895 1897
Lachipe Lachipe Lachipe Liocola Liocola Loobard Loophard Loophard McLaughlin Maldarka Mirabelle précoce de Floton. Moldarka (Blue Moldarka). Moldarka (Vellow Moldarka, Voronesh) Monarch.	1903 1907 1893 1900 1900 1900 1903 1900 1903 1908 1895 1895 1897 1900
Lachipe Lachipe Lachipe Liocobard Liocobard Loun MeLaughlin Mallard Mirabelle précoce de Floton. Moldavka (Blue Moldarka). Moldavka (Vellow Moldarka, Voronesh) Monarch. Montoe	1903 1907 1893 1900 1900 1903 1903 1903 1908 1895 1897
Lachipe Lachipe Lachipe Lachipe Liocola Liocola Loonard John McLaoghlin Mallard Mirabolle préroce de Floton. Moldavka (Blue Moldarka). Moldavka (Blue Moldarka, Voronesh) Monarch. Monroe. Monroe. Monroe. Monroe.	1903 1907 1893 1900 1900 1900 1903 1903 1903 1903 1903 1903 1903 1903 1903 1903 1904 1905 1895 1897 1900 1901
Lachipe Lachipe Lachipe Liocola Liocola Loubard Loun McLaughlin Mallard. Moldavka (Blue Moldarka) Moldavka (Vellow Moldarka, Voronesh) Moldavka (Vellow Moldarka, Voronesh) Monarch. Montworeney (Reine Claude de Mont- moreney).	1903 1907 1893 1900 1900 1900 1903 1900 1903 1908 1895 1895 1897 1900
Lachipe Lachipe Lachipe Liocola Liocola Loothard Loun MeLaughlin Mallard Moldavka (Blue Moldarka) Moldavka (Vellow Moldarka, Voronesh) Moldavka (Vellow Moldarka, Voronesh) Monarch. Monroe Montworeney (Reine Claude de Mont- moreney), Monre's Aretic = Arctic.	1903 1907 1893 1900 1900 1900 1903 1903 1903 1895 1897 1901 1899
Lachipe Lachipe Lachipe Leinsie Liorola Louhard Loun Molavka (Blue Moldarka). Moldarka (Blue Moldarka). Moldarka (Vellow Moldarka, Voronesh) Monarch. Mouroe Mouroeney (Reine Claude de Mont- morency). Moore's Aretic = Arctic.	1903 1907 1893 1907 1893 1900 1903 1903 1903 1903 1903 1903 1903 1903 1903 1904 1895 1897 1901 1899 1903
Lachipe Lachipe Lachipe Lachipe Liocola Liocola Loobard Loun McLaughlin Mallard Moldarka (Blue Moldarka, Voronesh) Moldarka (Vellov Moldarka, Voronesh) Monarch Montaoreney (Reine Claude de Mont- moreney), Montarche Arctie = Arctie Monta Royal.	1903 1907 1907 1893 1900 1900 1900 1903 1903 1903 1903 1895 1897 1900 1901 1895 1895 1900 1901 1893 1893 1903 1903 1903
Lachipe Lachipe Lachipe Lachipe Lachipe Liocola Loona Moldavka Mirabolle précoce de Floton. Moldavka (Blue Moldarka). Moldavka (Blue Moldarka, Voronesh) Monarch. Montree Monroe. Mouro. Mouro. M	1903 1907 1907 1893 1900 1900 1900 1900 1903 1903 1908 1895 1897 1900 1901 1897 1893 1900 1903 1903 1900 1903 1903 1903 1903 1903 1903 1903
Latchford. Latchford. Leinsie. Liocola. Loobard. Loun. McLaoghlin. Mirabelle précoce de Floton. Moldavka (Blue Moldarka). Moldavka (Vellow Moldarka, Voronesh) Moldavka (Vellow Moldarka, Voronesh) Monarch. Montworeney (Reine Claude de Mont- moreney). Moore's Aretic = Arctic. Mont Royal. Moonte's Control of Soules).	1903 1907 1907 1893 1900 1900 1900 1903 1903 1903 1903 1895 1897 1900 1901 1895 1895 1900 1901 1893 1893 1903 1903 1903

Date of Planting Oldest Trees.

Names of Varieties-Continued.

EUROPEAN PLUMS-Continued.

Outremont.	1903
Perdrigon. Pond (Pond's Seedling)	190t
Pond (Pond's Seedling)	1903
Prince Englebert = Englebert.	1900
Quackenboss.	
Ulleen May	1000
Quebec	1903
Raynes	1902
Red For	1903
Reine Clunde de Mart	1898
Quebec. Raynes. Rei Ege. Reine Claude de Montmoreney = Mont- moreney	
Reine Claude dorée.	
Richard Trotton	1906
Richard Trotter.	1895
Richland.	1888
Rowley.	1903
Saratoga. Shropshire (Shropshire Damson).	1901
Smith's Fasts	1898
Smith's Early.	1897
Spanish King.	1906
Smith's Octobe	1897
Tatge.	1903
Ungarish.	1888
	1903
	1893
	190'
r cuou m ouurka = Mounrka	
Victoria	1895
T	
JAPANESE PLUMS.	
Abundance	
Abundance	1200
Burbank.	1900

Dercaman S.		1000
Botan = Red June.		
Burhank	• ••	
Burbank.		1900
Chabot.		1903
TRUCT TO THE TAXAGE STREET		1000
CALOUCE (UCLODER PHILIDA)		1000
Red June.	•••	124673
Satanmo	• ••	1654
Satsuma.		1903
$r_{\rm cont} = r_{\rm cont} = r_{\rm cont}$		
Willard.		1000

AMERICANA PLYMS.

Admiral Demon	
Admiral Dewey.	1901
CHINELICAL LAPPIN.	
FREINING S	
FFRENCH TRACEN DATA AND AND AND AND AND AND AND AND AND AN	1000
Bomherger.	Toul
Bouncer.	1 (1114
Brackett.	1605
Brittlewood No. 1.	1901
Brooklyn	1903

List of Varieties .- Concluded.

Date of Plauting Oldest Trees.

Names of Varieties-Continued.

AMERICANA PLUMS-Continued.

Date of Pla	nting Oldest	Trees.
-------------	--------------	--------

Names of Varieties-Continued.

AMERICANA PLUMS-Concluded.

Bryan (W. J.)	
	. 1903
Budd (Prof.)	. 1903
Caro	. 1895
Cit-	. 1895
Coinage	. 1895
Colorado (Calarado Queen)	1903
Colman.	1901
Comfort.	1893
Consul	1895
Cook Choice	. 1906
Согопа	. 1907
Cottrell.	. 1895
Craig (Proj.)	. 1903
Dara	. 1901
Deepcreek	1913
Denuis (Dr.).	1895
De Soto	1888
Diana	. 1901
Don	. 1895
Dunlap (Dunlap's No. 1)	. 1895
Eldorado	. 1901
Emma.	. 1901
Firmana.	1007
Fitzror.	1907
Fores: Garden.	1890
Freestone.	1901
Free Silver = Terry	
Galena	1895
	1895
Golden	1907
Golden Queen = Oneen	190
Hammer.	1995
Hauson.	1901
** .	
Hawkeye	1898
Hawkeye	1898 1909
Hawkeye Ilazel. Holt.	1898 1909 1901
Hawkeye Ilazel Nolt Ilunt.	1896 1909 1901 1893
Hawkeye Ilazel Holt Ilunt Irene	1898 1909 1901 1893 1895
Hawkeye Ilazel Holt Ilunt Irene Ironelad Jessia	1898 1909 1901 1893 1895 1895
Hawkeye. Hazel. Holt. Ifunt. Irene. Ironelad. Jewile.	1898 1909 1901 1893 1895 1895 1895 1894 1919
Hawkeye Hazel. Holt Ifunt. Irene Ironclad. Jessie. Jewell. Joseph	1896 1909 1901 1893 1895 1895 1895 1894 1913 1913
Hawkeye Hazel. Haolt Ifunt. Irene Ironchad. Jessie Jewell. Joseph. Jola	1896 1909 1901 1893 1895 1895 1895 1894 1913 1913 1901
Hawkeye Ilazel. Holt Ifunt. Ironelad. Jessie Jewell. Joseph. Julia Kennedy Red	1898 1909 1901 1893 1895 1895 1895 1894 1913 1913 1901 1897
Hawkeye. Hazel. Holt. Hunt. Irene. Ironelad. Jewell. Joseph. Julia. Kennedy Red. Kirkapoo.	1898 1909 1901 1893 1895 1895 1895 1895 1895 1895 1895 1913 1901 1897 1900
Hawkeye. Hazel. Holt. Hunt. Irene. Ironclad. Jeweil. Joweph. Julia. Kennedy Red. Kickapoo. Kieth.	1898 1909 1901 1893 1895 1895 1895 1894 1913 1913 1901 1897 1900 1903
Hawkeye. Hazel. Holt. Ilunt. Irene. Ironclad. Jessie. Jessie. Jessie. Jessie. Joseph. Julia. Kennedy Red. Kickapoo. Kickapoo. Kichnore. Lambart (Lambart's Red)	1836 1909 1901 1895 1895 1895 1895 1895 1895 1913 1913 1901 1897 1900 1903 1909
Hawkeye. Hazel. Holt. II unt. Irene. Ironclad. Jessie. Jessie. Jewell. Joseph. Julia. Kennedy Red. Kickapoo. Kickapoo. Kickapoo. Kich. Kilmore. Lambert's Red). Large Red Spreet = Plunk	1896 1909 1901 1893 1895 1895 1895 1895 1895 1895 1895 1913 1913 1901 1897 1900 1903 1909 1897
Hawkeye. Hazel. Holt. Hunt. Hronelad. Jewell. Joseph. Julia. Kennedy Red. Kickapoo. Kickapoo. Kich. Lamhert (Lambert's Red). Large Red Sweet = Plunk. Large Red Sweet = Plunk.	1896 1909 1901 1803 1895 1895 1895 1894 1913 1913 1901 1897 1900 1903 1909 1897
Hawkeye. Hazel. Holt. Hunt. Hronelad. Jewell. Jowell. Jowell. Jowell. Jowell. Joseph. Julia. Kennedy Red. Kickapoo. Kieth. Kilmore. Lamhert (Lambert's Red). Large Red Sureet = Plunk. Legal Lender.	1896 1909 1901 1803 1895 1895 1895 1895 1895 1895 1913 1913 1901 1901 1897 1900 1897
Hawkeye. Hazel. Holt. Holt. Ifunt. Irene. Ironclad. Jewell. Joseph. Julia. Kennedy Red. Kickapoo. Kieth. Kinkapoo. Kieth. Lamhert (Lamhert's Red). Large Red Sureet = Plunk. Legal Tender. Leonard.	1896 1909 1901 1893 1895 1895 1895 1895 1895 1895 1913 1901 1897 1900 1903 1909 1897
Hawkeye. Hazel. Holt. Holt. Irene. Ironclad. Jessie. Lambert (Lambert's Red). Leage Red Sweet = Plunk. Leage Tender. Leonard. Lessie. L	1896 1909 1901 1803 1895 1895 1895 1895 1895 1913 1913 1901 1897 1900 1903 1909 1897 1907 1907 1909
Hawkeye. Hazel. Holt. Hunt. Hronelad. Jeweile. Joseph. Joseph. Julia. Kennedy Red. Kickapoo. Kickapoo. Kich. Lamhert (Lambert's Red). Large Red Sweet = Plunk. Leagle Tender. Leagla Tender. Leonard. Lester skin.	1898 1909 1901 1803 1895 1895 1895 1895 1895 1895 1895 1901 1901 1897 1900 1897 1900 1897 1901 1897 1909 1901
Hawkeye. Hazel. Holt. Hunt. Hrone. Ironelad. Jeweil. Jowell	1898 1909 1901 1803 1895 1895 1895 1895 1895 1905 1901 1909 1897 1900 1897 1901 1897 1901 1897
Hawkeye. Hazel. Holt. Ilunt. Irene. Irene. Jewell. Joseph. Julia. Kennedy Red. Kickapoo. Kieth. Kinkapoo. Kieth. Lamhert (Lambert's Red). Large Red Sureet = Plunk. Leagal Tender. Leagal Tender. Leagal Tender. Leagal Chemical Sureet = Course. Leagal Course. Louisa. Mankato	1898 1909 1901 1893 1895 1895 1895 1894 1894 1894 1897 1903 1909 1897 1909 1897 1901 1897 1909 1901 1901 1901
Hawkeye. Hazel. Holt. IIunt. Irene. Ironclad. Jeweil. Joseph. Julia. Kennedy Red. Kickapoo. Kieth. Lamhert (Lambert's Red). Large Red Sureet = Plunk. Legal Tender. Leonard. Lewter. Lillie. Lottie. Jouisa. Mankato. Marcellus	1898 1909 1901 1803 1895 1895 1895 1894 1913 1903 1903 1909 1897 1907 1907 1907 1907 1907 1907 1909 1897
Hawkeye. Hazel. Holt. Hunt. Hronelad. Jeweile. Joseph. Joseph. Julia. Kennedy Red. Kickapoo. Kickapoo. Kickapoo. Kichone. Lamhert (Lambert's Red). Large Bed Sweet = Plunk. Leagle Tender. Leagl Tender. Leonard. Leweter. Lillie. Louisa. Mankato. Marcellus.	1898 1909 1901 1803 1895 1895 1894 1913 1901 1897 1900 1903 1909 1897 1907 1901 1897 1901 1897 1901 1901 1901 1901 1901 1901 1901 19
Hawkeye. Hazel. Holt. Hunt. Hronelad. Jeweil. Joeeph. Jouina. Kennedy Red. Kickapoo. Kieth. Kilmore. Lamhert (Lambert's Red). Large Red Sweet = Plunk. Legal Lender. Legal Lender. Leonard. Lester. Lillie. Lottie. Lottie. Markato. Marcellus. Marcellus.	1898 1909 1901 1893 1895 1895 1894 1913 1913 1901 1897 1900 1897 1901 1897 1901 1897 1901 1901 1901 1901 1901 1901 1901 19
Hawkeye. Hazel. Holt. IIunt. Irene. Irene. Jewell. Joseph. Julia. Kennedy Red. Kickapoo. Kieth. Lamhert (Lambert's Red). Large Red Sureet = Plunk. Leagal Tender. Leagal Tender. Leagal Tender. Leagal Chemical Sureet = Course. Leagal Course. Louisa. Mankato. Marcellus. Mather. Mather. Mather. Mary S.	1898 1909 1901 1893 1895 1895 1895 1895 1895 1903 1903 1909 1897 1909 1897 1901 1897 1901 1897 1901 1901 1891 1901 1901 1901 1901 1901
Hawkeye. Hazel. Holt. Hunt. Hronelad. Jeweile. Joseph. Joseph. Joseph. Joseph. Joseph. Joseph. Joseph. Joseph. Joseph. Joseph. Joseph. Joseph. Joseph. Joseph. Julia. Kennedy Red. Kickapoo	1898 1909 1901 1803 1895 1895 1895 1895 1895 1913 1903 1909 1897 1907 1907 1907 1907 1907 1907 1907 19
Hawkeye. Hazel. Holt. Hunt. Hunt. Hronelad. Jeweil. Joseph. Julia. Kennedy Red. Kickapoo. Kichth. Kickapoo. Kieth. Kinore. Lamhert (Lambert's Red). Large Bed Sweet = Plunk. Leagle Tender. Leagl Tender. Leanter skin. Leagl Tender. Leonard. Leweter. Lillie. Louisa. Mankato. Mariorie. Matter.	1898 1909 1901 1803 1895 1895 1894 1913 1901 1897 1900 1903 1909 1897 1901 1897 1901 1897 1901 1897 1901 1901 1901 1901 1901 1901 1901 19
Bryan (W. J.). Budd (Prof.). Caro. Champion. City Colurado (Colorado Queen). Colorado (Colorado Queen). Colorado (Colorado Queen). Comun. Comun. Consul Consul Coasul Coasul Coasul Coasul Coasul Coasul Coasul Cotrell Craig (Prof.). Cyclone. Dara De Soto Diana. Don De Soto Diana. Don Dunlap (Dunlap's No. 1). Eldorado. Emma Etta Fitzroy Fores: Garden Freestone. Freestone. Freestone. Freestone. Freestone. Freestone. Golden. Golden. Golden. Golden. Golden. Golden. Hammer. Hamson. Hawkeye. Hazel. Holt. Inrene. Ironelad. Jessie. Jessell. Joseph. Julia. Kennedy Red. Kickapoo. Kieth. Kilmore. Lamhert (Lambert's Red). Large Red Sureet = Plunk. Leagal Tender. Leagal Tender. Leagal Tender. Leagal Tender. Leagal Tender. Leagal Tender. Leagal Tender. Lamhert (Lambert's Red). Large Red Sureet = Plunk. Leagal Tender. Leagal Tender. Lea	1898 1909 1901 1893 1895 1895 1895 1894 1913 1901 1897 1900 1897 1900 1897 1901 1897 1901 1897 1901 1901 1901 1901 1901 1901 1901 19

1

)

Nellie.	1895
Nellie Blanche.	1901
	1597
New Ulm.	
New Ulm.	1895
Ocheeda	1895
Old Gold	1897
Omega.	1901
Pearl.	1901
Peffor Premium. Plunk (Large Red Sweet). Purple Yosemite (Yosemite Purple)	1895
Plunk (Large Red Sweet).	1897
Purple Yosemite (Yosemite Purple)	
	1895
Queen (Golden Queen).	1901
Keel.	1901
Kockford.	1692
Rollingstone	1888
Kuby	1903
Sada	1901
Silas Wilson.	1895
	1901
	1888
	1903
Suprise	1891
Sunrise.	1895
The second secon	1907
Terrys De Soto.	1903
	1902
U. S. (Drittlewood No. 2)	1901
	1903
Van Buren	1890
van Deman.	1895
Vesta	1909
Warren.	1901
Weaver.	1895
Welcome.	1907
wolf	1888
Wyant.	1890
Tellow Americana	1907
Yellow Sweet.	1895
Yellow Sweet. Yosemite Purple = Purple Yosemite	1000
Yuteca	1907
	1901

NIGRA PLUMS.

AltE10			1897
August.	•••	•••	1900
Brand Ruby.	••	•••	1000
Cansteren (Fauliest)	••	••	1903
Carstesen (Earliest)	••		1906
Chelley			1898
Gopon.			1907
Manitoba No. 4	•••	••	1005
Manitoha No. 5	••	••	1999
Manitoha No. 5.	••	••	1895
atthe Seeding.			1890
Ouegard.			1901
Rhoda.	•••	•••	1007
Smith Red	••	• •	124:1
Smith Red.		• •	1500
Snelling.		• •	1891
victor.			1907
Whyte	•••	••	1009

MINER-LIKE PLUMS.

Bestovall	• •	• •				• •					1906
Carver.											1605
C.IIIIIION .											1895
Col. Wilder	-	11 1	lae	r	••	••	••	••	••		
Esther Forest Rose	•••	••	•••	•••	••	•••	••	••	••	••	1895

List of Varieties-Co. tinued.

Date of Planting Oldest Trees.

Names of Varieties-Continued.

MINET-LIKE PLI'MS-Concluded,

Idall (Idol)						
Idall (Idol).	•••••	•••••	•••••		1895	
Nebraska				•••••	1000	
Oren	•• ••	•••••	•••••		1895	
Oren. Proinio Elono	• • • • •	•• ••		••••••	1900	
France riowe	P				100.0	
Surprise				•••••	1094	
Surprise.	÷ · · ·	· <u>·</u> · · · ·	•••••	•• ••	1900	
Wier (Wier's	Large	Rcd)			1895	

WAYLAND-LIKE PLUMS.

Benson	(Mollie).				 				1901
Goldon	Boonto				•••		•••	•••	1501
meed	•• •• •• •	• • •	• •	•••	 	••	• •		1895

WILDGOOSE PLUMS.

Downing (C) Dunlon (Vo	hai	des	1								
Dunloy (Vo	2			•••	••	••	••	••	••	••	1893
Roulette		•••	•••	••	•••	•••	••	••	••	۰.	1893
Roulette	•••	••	••	• •	••	••	• •	••	• •		1899
Whitaker				••	••	•••	••	••	••	••	1301
Whitaker.	· · ·	••	••	•••	••	••	••	• •	••	• •	1895
Wildgoose									••	••	1000
.,		•••	•••	•••	•••	••	••	••	••	••	1998

HYBRID PLUMS.

America (Batan x Robinson)	100-
Amos (P amonionus - D to ta the	1301
Ames (P. americana x P. triflora).	1901
Bastlott (Dataman Bastlott + + +	180.
Bursoto (Burhank + DeSeta)	1901
Bursoto (Barbank x DeSoto).	1913
Cheresoto (P. Besseyi x DeSoto)	1 200.3
an resold (1 . Dessey) T Desoto)	1911
Combination (P. triffora x 1)	1901
Compose Charge (Dame of	1203
Compose Cherry (Prunus Bessey, r	
JULIEF	
Daris / Daraulary -t	1501
Duke (P Munconique » 2	10(4)
Duke (P. Munsoniana x ?)	1903

Date of Planting Oldest Trees.

Names of Varicties-Concluded.


HYBRID PLUMS-Concluded.

The first second s	
Excelsion (Kelsey x Wildgoose) 19	903
AAADLAD LF. Keeenui m Culland	913
	903
Freeche.	913
	910
Goosedye (Wildgoase x Dychonse cher-	903
	903
Hanska (Parentage unknown) 19	903
Hanska (P. amercana x P. Simonii)	909
Indiana (Reiscy x Lone Star) 19	03
Inkpa (P. americana x P. Simonii) 19	09
Kaga (P. amercana x P. Simonii). 19	09
	03
Kelinyro (Kelscy x Early Cherry) 19	
	£1+3
Nona (P. trifara x P. angustifolia ?) 19 Occident (Parcutage unknown) 19 Omaha (Abundance x Brittlewood) 19 Onaha (P. Bereini & Chittewood) 19	0.9
Occident (Parcutage unknown) 19	
Omaha (Abandance r Brittlawa i)	
	07
Provenues (Kalassi Friday 190	
Pogland (Filingy & Early Red 1) 190	03
Ragiand (Relscy x Yellow Transpar-	
ent)	03
Red Glass (Miner x Quackenhoss), 196	7.6
Red May (Abundance x Wildgnose) 190	13
na)	11
Dansoto (P Ressouri m DeSolu)	
Scarlet (Wildgoose x Chency)	
Shiro (Robinson r Murohalan , With	4
san). (Abundance x Chickasar), 190 Six Weeks (Abundance x Chickasar), 190 Sultan = Occident	
Six Weeks (Abundance r Chickers) 190	
Sultan = Occident (Abunhance x Chickasaw), 190	
Togo (Red June r P gmoning 1 190	
Watson (Kalson m Long Stand 2 190	
Sultan = Occident 190 Sultan = Occident 190 Togo (Red June x P. americana ?	
Wiekson /D Aniferry D Give the 196	
Votos (Kalosu a Law 9. Simonii) 190	
Takes (Reiself & Lone Star ?)	3
Toka (P. americana x P. Simonii) 191	1
Tokeya (P. Besseyi x P. Simonii)	

POLLINATION OF PLUMS.

Until recent years the pollination of fruits was given comparatively little study, but during the past twenty years a number of experimenters have been at work investigating the causes of failure in the setting of fruit and have shown the importance of having the blossoms fertilized by pollen which will ensure the setting of the fruit. The plum has received more careful study in regard to pollination than any other fruit. For five years or more Prof. F. A. Wangh gave this question his special attention, and the results which he obtained and the facts which he published have been of great assistance to fruit growers.

As a result of his experiments he found that of all the varieties of plums of American origin which he studied (and he studied most of those on the market), only one variety, the Robinson, was self-fertile. In other words, if a tree of any other



variety of American origin than the Robinson were planted where its flowers could not be fertilized by the pollen from a tree of another variety no fruit or practically no fruit would set. The Japanese plums were almost as self-sterile as the American but the European plums were more or less self-fertile. It will be seen from the above that many varieties of plums are not fertilized at all or only partly fertilized by their own pollen. It is necessary, therefore, that varieties be so mixed in the orchard that proper pollination and a good setting of the fruit will be ensured. Americana varieties of plums should be planted to pollenize Americana varieties, Nigra to pollenize Nigra, although Americana will do, Japanese to pollenize Japanese and



Americana Plum. (Prunus americana).

European to pollenize European. Varieties should be planted near each other which bloom at the same time. This is very important, as if the varieties do not bloom at the same time pollination eaunot take place. The nurserymen do not as a rule give in their eatalogues the relative time of blooming of the different varieties bought from them, but it is necessary for the fruit grower to know this before planting if he is to obtain the best results. The value of bees and other insects in the orchard for assisting in pollenizing the flowers eannot be over-estimated, and where possible, colonies should be kept for this purpose. The dates of blooming of plums in different parts of Canada were recorded by fruit growers for the Horticultural division of the Central Experimental Farm for five years. These dates have been compiled and the average of each variety thus obtained. The following is a table of varieties of Americana and Nigra plums recommended in this bulletin, giving their season of blooming. This will be of assistance to fruit growers when planting. A table of the European varieties is not given, as the



European Ph.m. (Prunus domestica).

information obtained was not full enough to be perfectly reliable, and furthermore, the intermixing of European kinds is not so important as with American, as most of the varieties appear to be self-fertile. The Japanese varieties described in this bulletin are all extra early and early bloomers, and will thus pollenize one another.

There is ten days' difference between the time of blooming of the earliest and latest varieties in the following table, so that it would be impossible for the early blooming varieties to pollenize the late oncs, but the early might pollenize the medium. und the medium the medium late. The pistils or female organs of the plum blossoms often mature first, often as much as four days before the anthers containing the pollen. The stigmas may remain in condition to receive the pollen for several days. As pollen is not all shed at the same time, the difference in time of maturity of pistil and anthers is not so important as it otherwise would he.

AMERICANA AND NIGHA PLUMS-SEASON OF BLOOMING,

Extra Early .-- Aitkin.

Early .- Cheney, Mankato, Odegard.

Medium .- Bixby, Admiral Schley, Omaha.

Medium Late.-Brackett, Wolf, Hawkeye, Stoddard.

PRUNING.

The pruning of the trees is not nearly as important in the culture of the plum as of the apple, and there is more danger of injury by over-pruning than too little priming. While an apple tree will, as a rule, recover from severe pruning, plum trees often neve. recover from it. In plum culture it is much better to err on the side of under-pruning than over-pruning. The tree should be pruned when young to a -ymmetrical top with the main branches so disposed that there will be no bad erotehes, after which very little pruning is necessary beyond entting out dead and broken branches and thinning out where the top is very thick. Some varieties will require more pruning than others, some of the Japanese being especially rampant growers. There is a difference of opinion and a difference of results in regard to the heading back of plum trees. As a rule, very good results will be obtained without heading back. A iew strong growing varieties, such as Burbank, however, have to be kept ent back to keep them within reasonable limits, and some of the Americana varieties will break down in winter unless headed back. When trees are headed in, the work should be done early in the spring, at which time the ordinary pruning can be done to best advantage. Wounds should be eovered with lead paint or grafting wax,

The following note on useful fertilizers for the plum orchard has been prepared for this bulletin by the Chemist of the Experimental Farm.

FEBTILIZERS FOR THE PLUM ORCHARD.

BY FRANK T. SHUTT, M.A., Dominion Chemist.

In common with other orchard crops, the requirements of the plum tree, as regards plant food, are chiefly nitrogen, phosphoric acid, and potash, and these essential elements must be present not only in fair quantities but in more or less readily available forms if vigorous growth and an abundance of fruit are to be expected. In addition, lime is frequently of value, since all stone fruits make a considerable demand upon the available lime of the soil, and this, owing to natural causes or exhaustive oropping, may he reduced to mere traces.

Further, all rational systems of fertilization must include the renewal, from time to time, of the vegetable organic matter of the soil, and this may best be attained when the supply of barnyard manure is insufficient, by the growth and turning under of green erops. Nitrogen and Organic Matter.—Since these, from an agricultural point of view, are intimately associated the one with the other, the latter being the natural conservator of the former, and economy, as a rule, dictating their use in orchards in such an associated form, we may conveniently consider their application under the same heading.

Barnyard manure undoubtedly stands first on the γ jority of farms of enriching the soil in these constituents and improving its physical condition. In comvosition—and hence in value—it is extremely variable, but good average samples of fresh manure may be considered to contain: nitrogen 0.5%, phosphoric acid 0.25%. potash 0.45%. The organic matter in fresh manure is usually in the neighbourhood of 25%.

With many orchardists, however, the available supply of manure is insufficient and inadequate for the area to be fertilized, and it is for such that the system of green manuring—as by the growth and turning under of a cover crop—is especially valuable. The important role of the cover erop in the modern systems of orchard soil management is set forth in another place in this bulletin and the whole subject of increasing fertility by means of elever has been very fully explained in Bulletin No. 40 of the Experimental Farms series. It will, therefore, only be necessary here to state one or two of the principal reasons why clover or some other of the legumes should be employed for this purpose of enriching and improving the soil.

A vigorous crop of clover will contain at a moderate estimate, in its foliage and roots:-

Nitrogen	• •	from	100	to	150	Ibs, per acre.
r nosphorie acid		6+	30	to	17	
Potash	• •	66	85	to	115	**

It is evident, therefore, that by this use of clover we can with a single crop furnish the soil with as much nitrogen as would be supplied by a dressing of 10 tons of manure per acre. The greater part of this nitrogen is taken hy the clover from the atmosphere, and hence is a distinct addition to the soil. The phosphorie acid, potash and line, it is true, have been obtained from the soil, but have largely been drawn from a considerable depth and hence increase the stores of these elements in the upper layers of the soil. Moreover, the decay of the clover sets free all these important elements of plant food in forms readily utilizable by trees.

One or two words should also be added regarding the value of the organic ∞ tter so supplied. This eventually is converted into humus, the importance of which is a soil constituent it is difficult to over-estimate. It not only liberates slowly $\varepsilon =$ continuously its plant food, but vastly improves the soil texture, whether it be ε day or a sandy loam. It increases the soil's power for absorbing and retaining moisture and it furnishes the best material for the development of microbic life, which, as now known, plays so important a part in increasing a soil's fertility.

There is, of course, a possibility of too great an enrichment with nitrogen by this means; this would be indicated by luxurious and excessive growth, dark-green foliage and poor fruiting. Under such circumstances, the use of organic and nitrogenous fertilizers should be discontinued.

To furnish immediately available nitrogen to young trees showing a deficiency of this element (indicated by a sparse development of foliage of a yellowish-green colour), nitrate of soda may be and as a top dressing, at the rate of 100 to 200 lbs, per aerc.

Phosphoric Acid, Potash and Lime.—There is probably no better medium for supplying these elements to orchard soils than unleached hardwood ashes. These should contain from 5 to 6 per cent of potash, in the neighbourhood of 2 to 3 per cent of phosphoric acid, and from 30 to 35 per cent of lime. Not only are these constituents in wood ashes in a condition that renders them readily assimilable, but in many parts of Canada they are cheaper than in any other form of commercial fertilizer. Fifty to eighty bushels per acro is the usual application.

Bono meal should contain from 3 to 4 per cent of nitrogen, and 20 to 24 per cent of phosphoric acid. Since its plant food is only slowly liberated in the soil, it is considered a 'lasting' fertilizer and one well adapted to orchard use. The application is usually about 300 lbs. per acre. Superphosphate will contain from 15 to 20 per cent of phosphorie acid, the greater portion of which should be in a soluble (available) condition. The application is from 200 to 400 lbs. per acre.

Potash can be obtained in the form of muriate (50 per cent actual potash) or as kainit (12 per cent actual potash); 100 to 150 lbs. of the former and 200 to 500 lbs. of the latter are the limits for ordinary application.

Voorhees, in his work on fertilizers, suggests the following mixtures for orehards: (a) one part, or 100 lbs. each, of ground bone, superphosphate, and muriate of potash; end (b) a mixture of ono and a half parts, or 150 lbs., of ground bone and one part, or 100 lbs., of muriato of potash.

Soils differ so greatly as to their fertility that it is impossible to state definitely the amounts of these fertilizers that could in all cases be used with profit. From 300 to 500 lbs. of such mixtures per acre on fuirly good soils would, no doubt, be ample, but on very poor soils these amounts, according to the experience of many orchardists, might be considerably increased.

Line.—Where lime only is required, by reason of natural deficiency in this element, the excess of humus, soreness, or the refruetory character of the soil, it may be applied at the rate of 1 to 2 tons per acre.

CULTIVATION.

Flum orchards should be kept under a high state of cultivation or otherwise the fruit is likely to be small. The plum requires a large amount of moi. we. The surface soil should be stirred about once a week or after every heavy rain until July in order to conserve moisture and to open the soil so that the air can get in freely and assist in nitrification and help promote a thrifty growth of the trees. Trees sometimes produce good crops of plums when they are growing in sod but this is not the rule. It has been found that there is more than twice as much moisture when the ground is cultivated than where there is sod. Furthermore, the curculio becomes very troublesome in sod orchards, and for this reason, if for no other, the orchard should be kept cultivated. Cultivation should be discontinued towards the middle of July, in order that the wood may ripen in good time and that a good cover crop may be established. Where trees are planted close and cultivation is difficult it will be preferable to muleh the trees with grass or straw than to leave them in sod, as the fruit will be larger and the trees more thrifty.

COVER CROPS.

A cover crop is a crop of some kind the seed for which is planted for the purpose of having a growing crop in the orchard after cultivation has ceased, in order to help uso up plant food which has been made available during the summer and which might leach away if the soil were bare. A more important purpose still of this crop, especially in some localities, is to have a covering which will protect the roots of the trees and help to hold the snow in winter. A third important use of the cover crop is to have some vegetable matter to plough under in the spring to improve the soil both by adding humus and by adding nitrogen where leguminous plants are used.

Experiments with cover crops have been carried on rather extensively at the Central Experimental Farm for the past eighteen years, and it has been found that the most satisfactory plant for this purpose is the common red clover, sown not later than the middle of July at the rate of 10 to 12 ibs, per aere, no nurse crop being used as a rule. The hairy vetch (*Vecu villosa*) has given good satisfaction in some places, especially in the Niagara perinsula, and has the advantage of growing very late in the antum. This may be sover at the rate of 40 or 50 lbs, per aere with good results. The seed of the Summer Vetch or trees is much cheaper, and where it succeeds may be planted instead. Where it is the especially desired to add nitrogen to the soil, rape makes a good cover erection on at the rate of from 4 to 6 ibs, per aere. It is not necessary that the plant used as a cover erop should live over winter.

Sometimes it is not poset the wing to dry weather, to get a good cover erop by sowing about the middle or the half of July. Experiments at the Central Experimental Farm were made to both how satisfactory plants in drills two feet or more apart would prove as cover crops. The object of planting this way is that the seed may be sown early enough to be used a good crop and yet the soil be enlitivated until the usual time. Soja beap the scheepts, and haity vetch were used for this purpose. This method is suid to have given good to be where it has been tried. If the soil suffers from lack of redstore in the time, the cover crop should be ploughed under as early in the spreat product the transpired through the leaves of the growing plants would be conserved.

PICKING, PACKING, STORING AND MARKETING THE FIGURT.

Experience only will teach the fruit grower the proper time to pick each variety of plum for storing or shipping, as some may be picked greener and some riper than others. As a rule, however, the European plums should be picked when they are well coloured but still quite firm. It is particularly desirable to pick those varieties which are subject to rot, a little on the green side. The Americana varieties are so juicy that they also have to be picked before fully ripe if they are to be shipped far. The Japanese varieties may be picked earlier than either of the preceding as the colour and flavour will develop well even though harvested when rather on the green side. Plums should be picked with the stems on when it is possible to do so, and on no account should they be shaken from the tree when intended for shipment. A stepladder to stand on and a strong basket to put the fruit in are necessary. Plums are usually sold in medium sized fruit baskets, the six quart baskets being preferred. It is sometimes advisable when the fruit is especially fine to face the basket, thus giving the fruit a still more attractive appearance, but if this is done the face should represent the kind of fruit to be found lower down. Some varieties of plums will keep for several weeks in cool or cold storage. A temperature of from 36 to 42 degrees Fal renheit has been found the best for storing this fruit.

The marketing of the plums will depend very much on the location of the orchard. The greatest care should be observed to have the fruit reach the market in prime condition, and if it is consigned to a commission merchant he should be one of recognized integrity.

Thinning the Fruit.—Until quite recent years the thinning of plums on the trees had not been practiced very extensively. Plum orchards have increased so much, however, in size and number that the competition has been keener and the priceslower, and in consequence the most advanced growers are now thinning their truit, and find it profitable to do so, as the prices obtained for the larger fruit more than compensate for the labour required in thinning. Furthermore, if part of the fruit is picked when green it does not have to be picked when ripe, so there is little extra handling. Some varieties of plum trees bear very heavily, and this is particularly true of the Americana varieties. In consequence, the fruit when unthinned is much smaller than it would be if there were less of it, and the dram upon the vitality of the tree from the production of so much seed shows itself before long, and it frequently happens, especially in poorly tilled and poorly fertilized orchards, that trees literally bear themselves to death.

The time to thin is after the fruit is well set und when it is fairly certain what the crop is going to be. There is always a dropping of plums during the month of June, caused principally by improper pollination, intural thisning and injury from curculio, and as soon as possible after these have thinned the crop, hand thinning should be done. The Americana plums fruit so heavily, that in an experiment eon ducted at the Wisconsin Experiment Station, it was found that nearly four-fifths of the crop should be removed in order to get really satisfactory results. When Ameri cana plums were thinned as heavily as this the fruit was left about two inches apart. which was found a good distance in the experiment, but a greater distance wasuggested. Experiments in thinning Americana plums at the Central Experimental Farm resulted in the thinned fruit when ripe being considerably larger than that unthinned.

Some varieties of European and Jupunese plums are left as much as -ix incheapart by fruit growers, and at this distance profitable crops are said to be obtained of fruit of the best quality. From one-fourth to one-half the crop should be removed in thinning. The most profitable distance apart to leave the plan, will be largely governed by the variety. Son varie + will not need thinning - all, and ever where trees are hearing heavily, the sourcity and cost of labour may prevent th profitable thenning of t. e fruit.

PRUNES.

While process are not likely to be manufactured commercially on a large scale Canada, it will be of interest to readers of this bulletin to know something of L. they are made.

A prime is a dried plum. Some varieties of plums, owing to the -mall proportie of juice, are especially adapted to be manufactured in) prunes. There are severa e eties, somewhat like one another, known as the Prime group Among these may be mentioned the Italian Prune (Fellenberg), German Prune, Main and Raynes Culifornia and Oregon manufacture most of the prunes and in America. The dry districts of British Columbia are very suitable for the modulation of mune plums. but it has not been found profitable to manufacture ther for several asons. The price of labour and fuel are too high, and there is a large pre-rtion moisture in the plums than in those grown in Caufornia or Oregon. i Caiforn a large proportion of the prunes are 1 ide by 6 ying them in the same and is to dry them in evaporators. The plum- are not harve ted unt y are perchaugh to fall to the ground. They are graded first of all, to ensure an less i curing and then are either dipped in lye for about a minute or priced ly modes in a pricking machine in order to allow the moisture to escape. A+ter thit the retrinsed, and then subjected to a temperature of 12021 to 140 F, at first and the to temperatures ranging from $160\,^\circ F,$ to $180\,^\circ l$, the temperature being lowered -e the prunes are being removed. It requires from one to four days to dry $-m_e$ a pending partly on how large the plums are. If the plums are not thore our they are liable to mould and ferment. Considerable experience is no essentiated a good grade of prunes. After they have gone through the evapor for the are piled in order that they may

CANNING AND PRESERVING MI MS.

All good housewives re familiar with plums, but the American varieties require ______ treatment in order to get the

to ean and preserve European

most satisfactory results. Some varieties are thick in the skin, while others aro more or less astringent, and for these reasons special methods are employed to make the fruit more palatable. The skin of many varieties may be readily removed by pouring boiling water on the fruit and then peeling it. Preserves made from fruit thus treated is very good. The skin of some varieties will not break down in cooking, and peeling is especially desirable in such cases.

American plums are not as good for canning as the European, and, if they are canned, are best for making pies.

The following eight varieties of American plums were preserved, in order to learn what differences thero were in these kinds for this purpose:—Bixby, Cheney, New Ulm, Mankato, Cottrell, Bouncer, American Eagle, Silas Wilson. These were preserved with and without the skin. In nearly every case the peeled fruit made the best preserves. The Bixby, however, cooked with the skin on was the best of all those tested, having a better flavour thm any of the others both peeled and unpeeled. With some varieties 1 lb. of sugar to 1 lb. of fruit was found to make the preserves too thick; on the other hand, ³/₄ lb. sugar to 1 lb. of fruit, in some cases did not make them quite sweet enough. None of the varieties tested were found markedly astringent, though most of those cooked with the skins had a flavour, not unplensant, but peculiar to the American plums. The proper proportions to be used in preserving each variety will have to be learned by experience. The following are some of the notes made on the preserves, arranged in descending order of merit:—

Bixby .-- 1 lb. sugar to 1 lb. fruit, unpeeled; good eolour, good flavour, skin tender.

Cheney.--1 lb. sugar to 1 lb. fruit, peeled; attractive amber colour, good flavour.

Cottrell.-I lb. sugar to 1 lb. fruit, peeled; amber colour, sweet, rich, good.

New Ulm.-1 lb. sugar to 1 lb. fruit, peeled; attractive, pale, good flavour.

Mankato.--1 lb. sugar to 1 lb. fruit, peeled; pale, clear amber, good flavour, but too sweet.

Bouncer.--1 lb. sugar to 1 lb. fruit, peeled; attractive, but too thick, good flavour. Bixby.--1 lb. sugar to 1 lb. fruit, peeled; too sweet, not as good as unpeeled.

Cottrell.— $\frac{3}{2}$ lb. sugar to 1 lb. unpeeled fruit; attractive colour, not as good as

peeled.

Silas Wilson.-1 lb. sugar to 1 lb. fruit, peeled; dull amber colour, good, but too rich.

Mankato.-1 lb. sugar to 1 lb. fruit, unpeeled; fairly attractive colour, but too sweet.

New Ulm.-1 lb. sugar to 1 lb. frnit, unpeeled; uttractive colour, good flavour, but tough skin.

Silas Wilson.---1 lb. sugar to 1 lb. fruit, unpeeled; good fluvour, but skin tough.

American Eagle.— $\frac{3}{4}$ lb. sugar to 1 lb. frnit; deep red, rather tough skin, medium quality.

Cheney.--1 lb. sugar to 1 lb. frnit, nnpeeled; unattractive colour, but skin breaks well.

The following recipes for canning and preserving American plums, published by the late Prof. Goff, of the Wisconsin Experiment Station, were consulted and in part adopted in making the preserves:—

"The native plutas, especially those with firm pulp, after being treated by any of the methods mentioned below, are well adapted to all purposes for which the foreign plums are used. As a rule, more sugar is required for the native plums, but the preparations are rich in proportion. The harshness in the skin and stone of some native plums is readily removed by steaming them in an ordinary cooking steamer until the skin cracks; or pour over them boiling water to which has been added common baking soda in the proportion of half a tenspoonful to a quart. The thicker skinned varieties may be readily peelel by placing them in boiling water two or three minutes. The recipes follow:—

Canning.—Pick the fruit when well coloured but a little hard, steam or cook in a porcelain-lined kettle until tender, put in cans that have first been treated to boiling water, and cover with boiling syrup made of equal parts of granulated sugar and water, filling the can to the top; then run a silver knife around the can inside and let out the air, and seal at once. Plums cooked in the syrup are likely to be tough. Canned plums may be used for pies and for mixing with or flavouring other fruit. Plums are often canned without sugar to be used in winter for making fresh plum butter. The juice of canned plums makes excellent jelly. One lady recommends splitting native plums to the stone on one side before cooking, to avoid erumbling.

Drying.—De Soto, Wyant. and doubtless other varieties, may be pared, pitted and spread on plates, lightly sprinkled with sugar and dried, first in the oven and later in the sun. Cook like dried peaches.

Plum Jelly.-The fruit should be gathered when only part ripe-about half coloured. This point is very essential. Put plums in a large granite or porcelain kettle-the latter is best-with barely enough water to eover them. Cook until tender, but not until they are in a pulpy mass. Having previously covered a large jar with a cloth, strain the fruit in and let the juice drop through, but do not squeeze. When all has drained through, strain once or twice more through another cloth, until the juice is perfectly clear. To one measure of juice provide one measure of granulated sugar, but do not put together at once. A very important point in the making of all jelly is that only a small quantity should be cooked at one time. In a medium sized kettle put, say, four tumblers of juice, let it boil briskly fifteen or twenty minutes, then add the four tumblers of sugar, and in a very short time, usually from three to ten minutes, the jelly will be finished, light, clear and delicious. To test the jelly, dip a spoon into the boiling juice and sugar and hold it up; when the jelly elings to the spoon in thick drops, take it off quickly and put into jelly glasses. The plum pulp which is left can be put through a cullender and used for plum butter.

Another recipe. *Plum Preserves.*—Take equal weights of fruit and sugar, place in stone jar a layer of fruit, then a layer of sugar, alternating thus until quantity desired is reached. Let stand over night; in the morning drain off the syrup that will have formed, into a porcelain kettle, place same over a fire and let syrup come to a boil, then pour it over fruit in jar again; repeat this every day until the fourth heating, when fruit and syrup are both put in kettle and boiled for a few minutes. Place same in glass jars while hot, seal and put away in some cool and preferably dark place.

Still another recipe.—To each pound of plums add a pound of sugar, put the fruit into boiling water until the skins will slip; peel and sprinkle sugar upon each layer of fruit in a bowl, allowing them to stand over night, then pour off the juice, bring quickly to a boil, skim and add the plums, cook very slowly till tender and clear, which will take about one-half hour; take them out earefully and put into a pan, boil the symp for a few minutes longer until it thickens, pour it over the fruit, seal or tie them up.

The following recipe for preserving Cheney plums which would, no doubt, be a good one for other varieties, was furnished the writer by Mrs. Dora M. Robson, Ottawa, Ont., whose jam made from the Nigra or Americana plums was the best we have ever eaten.

"The plums were not quite ripe, being partly red and partly yellow. No ripe or all red plums were used, and to this is attributed part of the success of this formula. The fruit was weighed and put into a preserving kettle at the back of the range, n few of the plums being crushed. The fruit was left here until the slow heat drew the juices out, then the preserving kettle was drawn forward and the plums ecoked slowly until they were thoroughly done. One pound of heated sugar was then added to one pound of the fruit, including stones and skin. The fruit was then left on the range just long enough to be sure all the sugar had melted and boiled up once, probably about three minutes. No water was put with the plums."

The skin of the plums in the jam had apparently dissolved, and one would scareely know but that the skin had been removed before preserving, which was not the ease.

Another good native plum jam was sent to us by Λ . E. Wilson, Clarence, Ont., ubly about three minutes. No water was put with the plums."

SPRAYING.

It should not now be necessary to point out the advantages of spraying to control insect enemies and fungons diseases, as so much has been said and written on thisubject. The beneficial results where spraying has been thoroughly done and the conditions have been favourable have also been so marked that the advantages of spraying need no further proof. It is, however, found necessary to continually advoeate this practice. Fruit growers become discouraged after an unfavourable season for spraying, when the conditions are favourable for the development of fungi and rainy weather prevents the application of mixtures altogether or which if applied are washed off by the rain almost as soon as the work is done. With an experience of this kind fruit growers are often inclined to stop spraying and let Nature take her course. It sometimes happens, however, that the mixtures and solutions have been improperly made or the wrong mixture has been used to destroy a certain insect or disease and the fruit grower wonders why he does not get good results. It is more frequently the case, however, that the spraying is not thoroughly done. The object of spraying is to cover the leaves, fruit and bark with the fungicides and insecticides in order that the latter may destroy the insects or diseases which come in contact with them, and in order that the materials may be distributed evenly over the tree it should be forced out of the pump in a fine mist-like spray, to accomplish which it is necessary to have a good nozzle. If the trees are not covered with the mixtures and solutions at all times when the insects and diseases may be affected by them, the trees and fruit may be injured just in proportion to the thoroughness and continuity with which the work is done. It is, therefore, important that every fruit grower should know the life history of every insect and disease which injures his ees or fruit, in order that he may know the best time to spray for each enemy. A spraying calendar has been published at intervals at the Central Experimental Farm, in which are given full directions for the preparation of the different formulæ recommended and the time when each spraying should be made. These calendars are of great value to frnit growerand should be in the hands of everyone. Although a certain number of applicationare recommended for the prevention and control of the different insects and diseasereferred to, it may be necessary to make more. If, for instance, a heavy rain came on, say, within 24 hours after a spraying had been made, which washed most of the material off, another application should be made as this might be the very time when the disease or insect which it is desirable to control is making the greatest headway It is often too late, also, when a spraying for a certain purpose is made, and labour and material are thus practically lost. Spraying is rather expensive when there is n large orchard to cover. It is, therefore, very important that the right mixtures and solutions are used; that they are prepared properly and applied thoroughly, constantly As the mixtures and solutions may have very injurious effects on the trees if improperly made, and as they may prove of little or no value if not applied at the right time, the formula recommended in this bulletin should be closely followed.

DISEASES OF THE PLUM.

REE ROT. BROWN ROT. Sclerotinia (Monilia) fructigena.—The rip. rot causes serious injury to the plum crop every year in some parts of Canada. Its spread is so rapid that a fine crop of plums is soon rendered almost worthless. The diseaso is usually first noticed on the ripening fruit by a discoloration of the skin, which becomes brown or black and is soon covered by small pustules or clusters of spores, the fruit rotting and falling to the ground. If the weather is damp and sultry the conditions are most favourable to the rotting of the fruit, and a large proportion of the crop will be destroyed in one day. Sometimes the disease does not show when the fruit is picked, and infected fruit is shipped and rots before reaching its destination, causing serious loss to shipper or buyer. This disease is often not recognized in tho spring, at which time it attacks the twigs, fruit spurs and blossoms, causing them to blacken and wither. At this time, also, there is often an exudation of gum from the twigs and spurs, brought about by this disease.

Remedies.—The ripe rot fungus spreads by means of spores which germinate early in the spring and penetrate the twigs from the leaf and flower buds on which they alight. In order to destroy as many of these spores as possible all diseased fruit should be gathered and burned whether it is on the ground or on the tree. This fruit harbours myriads of spores, which endure the winter and are eapable of infecting the trees the following spring.

The trees should be thoroughly sprayed in time to destroy the spores before they cerminate in the spring. The first spraying should be made with poisoned Bordeaux mixture or lime sulphur wash, shortly before the flower buds open. This is an important spraying, and should be very thorough. After the trees have bloomed they should be thoroughly sprayed again with poisoned Bordeaux mixture, and again in about two weeks. The trees should also be sprayed with ammoniacal copper carbonate when the fruit is beginning to ripen. This will destroy the spores which appear in great numbers on the mature plums, and not discolour the fruit. Plurus which touch one another on the tree give very favourable conditions for the spread of the disease from one fruit to another. Being close together, moisture is retained on the skin and the spores which may be on one fruit germinate readily and soon infect the next, and thus the disease spreads rapidly. Thinning the fruit would make the conditions much less favourable for the development of the disease. All discoloured or dead wood should he cut out and burned in the meantime. If spraying is thoroughly done the injury from this disease should be much lessened; but sometimes, unfortunately, the results do not seem to justify the expenditure in endeavouring to control this disease by spraying.

BLACK KNOT (*Plowrightia morbosa*).—The black knot is more feared by some fruit growers than almost any other disease. Its development appears to them mysterious and its control impossible. Many orchards have been completely ruined by the black knot, which spreads very rapidly once it has gained a foothold in the orchard. If trees are treated properly and well looked after from the ontset it may be kept in check and even eradicated altogether, if infection does not take place from neighbouring orchards or from planting trees from infected nurseries.

The black knot is a fungus which spreads by means of spores. A spore is blown through the air and alights in the axil of a leaf, on a spur, or on some other part of

the tree where it can get a resting place. When conditions are favourable the spore germinates, penetrates the tree and grows in it. In the spring yellowish swellings appear on the branches, the first visible indication of the disease, and during the months of May and June become darker in colour with a velvety surface which is caused by inn merable spores which cover the exposed part of the lump or knot. These sports are soon blown away and alight on other branches and trees. These germinate and penetrate the tree as already described and new knots develop in time from them. A second erop of spores is produced in autumn or early winter, but these are not liberated from the knot until the latter part of the winter or early in the spring when they are distributed, and alighting on the trees germinate as the others. The mycelium is not all exhausted by the production of the knots in spring, but is eapable of producing more from the same knot the following year. The disease is also liable to be carried from one orchard to another, which makes it difficult. to control sometimes. To fight a disease which is provided with such sure means of reproduction and dissemination requires watchfulness, thoroughness, and continuous effort until it is eradieated.

Remedy.—If the trees are already badly affected with this disease the best plan is to cut them down and burn them. If moderately affected, the knots should be removed and burned and the orchard thoroughly cultivated and sprayed. Vigorous trees are not so subject to the disease as those making little growth, and vigorous trees will recover more quickly from wormds made by removing the knots.

As the early spores appear in the latter part of spring or early in summer, the knots should be removed as soon as possible after they appear. When they are on small branches these should be eut off three to six inches below the affected part and burned immediately. When this is not practicable without badly injuring the tree the knot should be removed with a sharp pruning knife and the wound given a thorough painting with pure kerosene, after which it should be eovered with grafting wax or lead paint. Great care should be taken to prevent the kerosene running on the branch as it may injure it. Old knots which cannot be removed with the knife should get a good painting with kerosene. By putting some colouring material in the kerosene, one can more readily see when a wound has been painted well. All knots should be burned. The treatment already described is only for the knots. Unless the life history of this disease is known a fruit grower might imagine that if the knots were removed as they appeared that it was all that was necessary. This might be all, if the knots were removed before the stores were formed and distributed, but if one knot were missed it would be capable of producing myriads of spores which would soon re-infect the orchard.

The advantages of spraying with Bordeaux mixture were clearly demonstrated in an experiment conducted at the Cornell Experiment Station, the results of which were published in Bulletin No. 81 of that station. It was found that the number of knots was reduced from 2,000 to 165 by spraying.

A large proportion of the late spores which are exposed in late winter or early spring and are ready to germinate when conditions are favourable, would probably be destroyed by an application of lime sulphur wash or Bordeaux mixture when the trees are still nearly dormant in the spring. A second spraying of poisoned Bordeaux mixture should be made just as or before the buds are breaking, which would also be a good time to spray for other diseases of the plum and for insects, and a third spraying should be made at the time when the knots are at the velvety or spore producing stage in order to destroy these spores. A fourth application would also probably be well worth the expense. Every precaution should be taken to prevent the spread of this disease which has destroyed so many plum trees in Canada.

SPOT OR BLIGHT OF THE NATIVE PLUM (Cladosporium carpophilum, V. Thumen). —The almost complete absence of native plums during recent years in the Ottawa district and elsewhere in eastern Ontario and the province of Quebee, is due in a large measure or almost entirely to the disease known as blight. The fruit forms and reaches more than half its size, but colours prematurely. When affected by the disease it shrivels and falls to the ground without ripening. If the fruit is examined when half grown or later, small pule green or yellow patches will be noticed. These gradually enlarge until finally they are about half an inch in diameter, at which time the blotches are darker in colour, of more irregular outline and are raised in the skin. The Americana plums are not, as a rule, seriously affected with this disease, which is principally confined to the Nigra varieties.

Remedy.—The fungus is nearly related to the apple spot and ean be satisfactorily treated in much the same way. The trees should be sprayed with Bordeaux mixture just after the blossoms fall, again two weeks later, and a third two weeks after the second application. It is also advisable to spray a fourth time with ammonineal copper earbonate just when the fruit is beginning to colour. The native varieties ripen early, and if the ordinary Bordeaux mixture were applied the last time, the fruit might remain stained. The ammoniaeal copper earbonate does not leave a noticeable stain on the fruit. This remedy has been very satisfactorily used by one grower in particular near Ottawa who has thus been able to grow native plums very profitably. The Americana varieties may be top grafted on the native ones with the result that there will be less disease, as the latter are not as much affected as the native. All other plum trees not looked after or bearing poor fruit should be burned; also all fruit which is diseased.

SHOT-HOLE OR LEAF-SFOT (Cylindrosporium padi).—The first indications of this disease are small, yellowish spots with reddish margins, which appear on the young leaves. These spots increase in size and finally reach a diameter averaging about one-eighth to one-sixth of an inch. When fully grown, the central part dries up and drops ont, leaving a clean cut around the margin, very suggestive of a shot-hole, after which the disease is named. When these spots occur in large numbers, as they frequently do so much of the leaf is destroyed that it drops prematurely. The early dropping of the leaves prevents the fruit, twigs and buds reaching their full development, and on this account causes serious injury where the disease is troublesome. To control this disease Bordeanx mixture is recommended, the first spraying to be made about ten days after the blossoms fall; the second, three weeks later, and the third, three or four weeks after the second. At the Central Experimental Farm, Americana and Nigra plums have been thoroughly sprayed with Bordeaux mixture from three to five times, without satisfactory results. Some varieties are more susceptible to the disease than others.

PLUM POCKETS (Exoascus Pruni).-The disease of phum known as 'plum pockets' does not cause widespread injury, but in some places does occasion considerable le ... The mycelium of the fungus which causes the pockets lives year after year in same tree, and thus it is not necessary for a tree to be infected by the spores every year in order to perpetuate the disease. The fruit is affected soon after the trees have blossomed and is indicated by the unnatural swelling and bladder-like appearance of the fruit and by its unusual yellow colour. When the spores of the disease which has been working inside the fruit appear on the surface they give the pockets a gray appearance. Later on, the pockets turn almost black and fall to the ground. The leaves and twigs are also noticeably affected with this disease, the former becoming curled and unhealthy looking and the twigs swelling unnaturally. There is no known effective remedy for this disease, but it will probably be much lessened if the affected parts with the pockets are cut off and burned. At the Central Experimental Farm there is no trouble with this disease where the trees are sprayed with Bordeaux mixture, and we would suggest as the most effective spray, that before the flower buds open the trees be sprayed with Bordeaux mixture or lime-sulphur wash.

GUMMOSIS.-The exudation of gum from plum trees, which is known as gumming or gummosis, is quite common in plum orchards. It has been given eareful study and is not attributed to any one disease. The conclusion reached is that any weakening of the tree by severe pruning, by winter, by injury to the trunk or branches, or by diseases or insects of different kinds will cause gumming. It is often very noticeable when trees are affected with the Ripe Rot fungus. It appears to follow any breaking or injury to the wood tissue.

MICE.—Miee often girdle the trees in the orchard in winter, especially when it is in sod or when there is rubbish lying about in which they like to harbour. Everything in the way of rubbish should, however, be removed before winter. Their depredations may be prevented either by wrapping the trunks with building paper in autumn and banking up the earth about the base to the height of about a foot; by encircling the trunk with fine galvanized iron netting; or by using the veneer protectors used to prevent scalding. Where the latter are used the earth should be banked up a little at the base to prevent the mice from going underneath.

If a tree is girdled by mice it usually dies. If, however, as soon as the injury is noticed, the wound is eleaned and covered with grafting wax and wrapped with cloth -o that the air is excluded and the wood prevented from drying out, the sap which rises through the soft wood will continue to do so and returning through the inner bark, growth will be mude all around the upper part of the wound, and if the latter be not too large there is a chance of its healing over. If, however, the wood becomes dry before the bandage is put on it will almost certainly die. When the wax and bandage are applied the tree should be headed back considerably to lessen the amount of transpiration of moisture, as there will not be as much sap rise as if the tree were uninjured. Girdled trees are sometimes saved by connecting the upper and lower edges of the girdle with scions, which are inserted all around the trunk. Miee may be destroyed in the orehard by using a mixture of one part by weight of arsenic with three parts of eorn meal. To use this safely nail two pieces of board each six feet long and six inches wide together so as to make a trough. Invert this near the trees to be protected and place about a tablespoonful of the poison on a shingle and put it near the middle of the run, renewing the poison as often as is necessary.

INSECTS MOST INJURIOUS TO THE PLUM.

The insects which affect the plum and other fruits may be divided into two classes according to the nature of their mouth parts. Those of the first or larger division. Biting Insects, are furnished with mandibles, or biting jaws, by means of which they consume the substance of their food, as caterpillars, beetles, &c. The second class, Sueking Insects, have, instead of mandibles, a beak or tube, by means of which they suck up their food in a liquid form from beneath the surface, as the true bugs, plant-lice, &c. As regards the insects of the first class, all that it is necessary to do is to place on the food plant some poisonous material which will be eaten with the food. With the second class, however, this would be uscless, for they would push their beaks through the poisonous covering on the outside of the food plant and extract from the interior the juices upon which they live. For this class, therefore, some substance must be used which will kill by mere contact with their bodies.

INSECTICIDES AND FUNGICIDES.

The following are the formulæ of remedies recommended:---

I.-ARSENATE OF LEAD.

For Biting Insects.

Arsenate of	Lead	 	 	 		3 lbs.
						40 gallons.

II.-PARIS GREEN.

For Biling Insects.

Paris	green .													• •				• •		• •		•	1	Ъ.	
Lime	(fresh)																						1	16.	
Water	r							•			•	•	•	•	•	•	•	•	•	•	•	.1(60	gallo	ns.

For dry application.--1 lb. Paris green with 50 lbs. flour, land plaster, slaked lime or any other perfectly dry powder.

III .--- KEROSENE EMULSION.

(RULEY-HUBBARD FORMULA.)

For Scale Insects and Plant-lice.

Kerosene (coal oil)		2 gallens.
Rain water	• • • • • • • • • • •	1 gallon.
Soap		. <u>1</u> 1b.

Dissolve soap in water by boiling; take from fire, and, while hot, turn in kerosene and churn briskly for five minutes. To be dilated before use with nine parts of water.

IV.-WHALE-OIL SOAP.

For scale-insects (young) 1 lb. in 5 gallons water. For aphis 1 lb. in 6 gallons water.

V.-- TOBACCO AND SOAP WASH.

For Plant-lice or Aphis.

Soak in hot water for a few hours 10 lbs. of tobacco leaves (home grown will do): strain off. and add 2 lbs. of whale-oil soap. Stir until all is dissolved, and dilute to 40 gallons. Apply early and two or three times at short intervals.

VI.-BLACK LEAF 40.

VIL-POISONED BORDEAUX MINTURE.

For Fungi and Insects on Plum-trees.

Water (1 barrel)	10 gullons.
Arsenate of Lead (or Paris Green 4 onnees)	3 lbs.
Lime (fresh)	4 lbs.
Copper sulphate (bluestone)	3 lbs.

Dissolve the copper sulphate (by suspending it inside a wooden or earthen vessel containing 4 or 5 or more gallons of water). Slake the line in another vessel. If the line, when slaked, is lumpy or granular, it should be strained through coarse sacking or a fine sieve. Pour the copper sulphate solution into a barrel, or it may be dissolved in this in the first place; half fill the barrel with water, add the slaked lime, fill the barrel with water and stir thoroughly. Add the poison and it is then ready for use.

Stock solutions of dissolved copper sulphate and of lime may be prepared and kept in separate covered barrels throughout the spraying season. The quantities of bluestone, lime and water should be earefully noted.

VIII.-COPPER SULPHATE SOLUTION.

For Fungi.

Copper sulphate (bluestone)	 1 lb.
Water	

As soon as dissolved it is ready for use. For use only before the buds open.

IX.-AMMONIACAL COPPER CARBONATE,

For Fungi.

Copper earbonate	5 oz.
Ammonia	2 quarts.
Water (1 barrel)	40 gallons.

Dissolve the copper earbonate in the annuonia. The ammonia and concentrated solution should be kept in glass or stone jars tightly corked. It is ready for use as soon as diluted with the 40 gallons water. To be used when Bordeaux cannot be applied on account of staining the fruit.

X .--- LIME-SULPHUR WASH.

For San José Scale and Fungous Discuses.

Lime	• •			• •	 • •	• •	••	••		•••		20 lbs.
Sulphur, powdered			••		 •••	• •	• •	••	•••	••	••	15 lbs.
Water to make		••			 		••					40 gallons.

Slake the lime with only enough water to do it thoroughly. Add the sulphur by dusting it over the lime while slaking; stir well and boil for at least an hour, adding only so much hot water as is necessary for easy stirring. When thoroughly cooked, strain through sacking, and apply hot. For use when there is no foliage.

When concentrated line-sulphur wash is used it should be diluted for use, when there are no leaves on the trees, to 1 gallon of the concentrated wash to about 9 gallons of water varying with the density of the wash. For use when there is foliage the line-sulphur should be diluted to 1 gallon of the concentrated wash to 35 to 40 gallons of water. A hydrometer may be used to determine the density of the wash. Arsenate of lead is the best poison to use with the line-sulphur wash. Arsenite of lime will injure foliage.

THE WORST ENVILES OF THE PLUY TREE.

ATTACKING THE FOLIAGE.

1. The EYE-SPOTTED BLD-MOTH (*Thechoera orellana*). Small, dark brown $cb^{+}r$ -pillars, 4 of an inch in length, with black heads and collars, destroying the buds $b^{+}r$ -just unfolding and later attacking the leaves, two or three of which they attack together, feeding inside. They also sometimes bore down the centre of the twight *Remedule*-Spray early with arsenate of lead, 3 lbs. to 40 gallous, or a strong Paris green wash (Paris green 1 pound, fresh lime 1 pound, water 100 gallons).

2. The CIGAR CASE-BEARER (Colcophora fletcherella).—Small orange-coloured caterpillars with black heads, encased in brown leathery cigar-shaped eases, which they carry about with them. They pass the winter as caterpillars on the twigs, and cluster around the opening buds, injuring the foliage and flowers. Remedy:—Spray early with the wash mentioned under No. 1 above, or with kerosene emulsion (Formula III.).

3. TENT CATEMPILLARS (Malacosoma).—Two kinds attack the folinge of the plum as well as many other trees. The Apple Tent Caterpillar forms a tent in the fork of two twigs: the Forest Tent Caterpillar does not make a tent but spins a flat mut of silk on the side of a branch or on the trunk; to these resting places the young eaterpillars resort when not feeding. The mature insects are thick-bodied, reddish-brown moths expanding from 1 to about $1\frac{1}{2}$ inches across the wings, which are crossed obliquely by two bands. These bands are pale in the first named, but dark in the moth of the Forest Tent Caterpillar. During July the females lay rings of about 200 eggs on the twigs of the trees, in which state the insect passes the winter. Remedies:—Collect and destroy the egg clusters during the winter. Spray the trees with poison (Formula I. or VIL), directly the young caterpillars are noticed. All tents should also be ent off and destroyed early before the leaves hide them.

4. PLANT-LEE on APILOES (Aphis pranifolic).—In appearance and habits much the same as the Apple Aphis, clustering on the underside of leaves, sucking out the juices and causing the leaves to become wrinkled and twisted. *Remedies:*—Whaleoil sonp 1 lb, in 6 gallons of water (Formula IV.), or tobacco and soap wash (Formula V.), or kerosene emulsion (Formula III.), or Black Leaf 40 (Formula VI.). Begin to spray when the plant-lice are first noticed. Once the leaves have earled it will be almost impossible to reach them all.

7. THE PEAR-TREE SLUG OR CHERRY-TREE SLUG (Eriocampoides limacina).--In June and August, slimy, greenish-brown, slug-like eaterpillars, ½ inch long, feeding on the npper surface of the leaves, often doing considerable damage to plum trees. Remedice:--Spray with arsenate of lead, a weak solution of Paris green, or dust with freshly slaked lime, or Paris green diluted with 50 times its weight of some dry cowder.

6. PLUM LEAF CATERPILLARS.—There are other kinds of leaf-eating enterpillars which occasionally occur in sufficient numbers on the foliage of plum trees to do serions injury. *Remedy:*—Spraying regularly with Formula VII, will prevent injury from these insects.

ATTACKING THE WOOD.

7. The SHOT-BORER (*Xyleborus dispar*).—Small blackish beetles, which bore into the trupks and limbs, causing serions damage in apple and plum orchards. *Remedy*: —Wash the trees liable to attack three times, early and late in June and once in July, with the following:—Soft soap. 1 gallon: water, 3 gallons; earbolic acid, ½ pint.

OCCURRING ON THE BARK.

S. The SAN JOSÉ SCALE (Aspidiotus peruiciosus).--Minute, almost circular scale-insects, one-thirtieth of an inch wide, shaped like an inverted saucer, with a depressed ring around a central point; inside this ring, black or dark coloured. This very inconspicuous insect when in small numbers is easily overlooked, but when abundant gives to the bark a dirty, scurfy and grayish colour, as though dusted with ashes. Remedy:--Linne-sulphur wash sprayed on the trees when there are no leavein the proportion of about 1 gallon concentrated line sulphur to 9 gallons of water, has proved the best remedy.

9. The NEW YORK PLUM SCALE (Eulecanium cerasifex).—Conspicuous, dark brown, hemispherical scales, about $\frac{1}{2}$ of an inch long by $\frac{1}{8}$ of an inch wide, occurring at all times of the year, clustered along the small branches, particularly along the lower sides. The presence of this enemy upon a plum tree may be detected especially in July and August and also in the spring, by the filthy black condition of the bark due to the growth of a fungus upon the copions deposit of honey-dew which is emitted by the young scale insects during the time of their growth. Remedies:-Spray the trees during the winter with kerosene emulsion (Formula III.) diluted with four parts of water, or with the whale-oil soap solution (Formula IV.).

ATTACKING THE FRUIT.

10. The PLUM CURCULO (Constractedus nenuphar).—Smull, rough, grayish beetles about $\frac{1}{2}$ of an inch long. The females, in the operation of egg-laying, make upon the sides of plums small crescent-shaped marks, with a single hole in the centre of each. An egg is laid in the central spot, from which hatches a white grub; this soon destroys the fruit. *Remedies:*—(1) The mature beetles feed in early spring upon the unopened buds and afterwards upon the young leaves, and may be reached by apraying the trees before the buds open with arsenate of lead (Formula I.) or Paris green (Formula II.), repeating this as soon as the fruit has formed, and spraying ten days later with the poisoned Bordeaux mixture (Formula VH.). (2) The bestles are sluggish in the early morning and drop from the trees if a sudden jar be given to the trunk. This jarring, if repeated every day or two over a sheet or other receptacle, will be the means of greatly lessening the numbers of the mature insects. The bestles drop readily and lie quietly for some time, when they can be easily collected and destroyed.

NOTE.

The operation of 'sprnying' consists of applying liquids by means of a force pump and spraying nozzle, with such force as to break up the liquid so thoroughly that it falls upon the plants treated as an actual mist or spray. The word 'spraying,' however, to many who endenvour to practise this operation, has still little more meaning than doing something in any sort of a way, to fruit trees with a spraying pump. Such terms as 'sprinkling' and 'showering' are inaccurate for the operation here intended. Unfortunately, much of the so-called spraying as usually carried out, could more accurately be designated as sprinkling or showering, which describe a nuch less careful and less even distribution of liquids.

The above information on insects was prepared for the first edition of this bulletin by the late Dr. James Fletcher. Changes in the formulæ recommended have been made where necessary.

