DOCS CA1 EA 86T17 ENG Tariff structures of the USA, EC, Japan and Canada : comparative profiles. --43260823

TARIFF PROFILES

TAB


Dept. of External Affairs Min. des Affaires extérioures

1 CANADA

DEC 4 1991

VETURN TO DEPARTMENTAL LIBRARY VETURNER A LA BIBLIBYHEDUG DU MINISTERE

- 2 USA
- 3 JAPAN
- 4 EC
- 5 ANNEX
 - . Technical Exploratory Note
 - . Allocation of Tariff Items by Sector
 - (a) Canada
 - (b) USA
 - (c) Japan
 - (d) EC



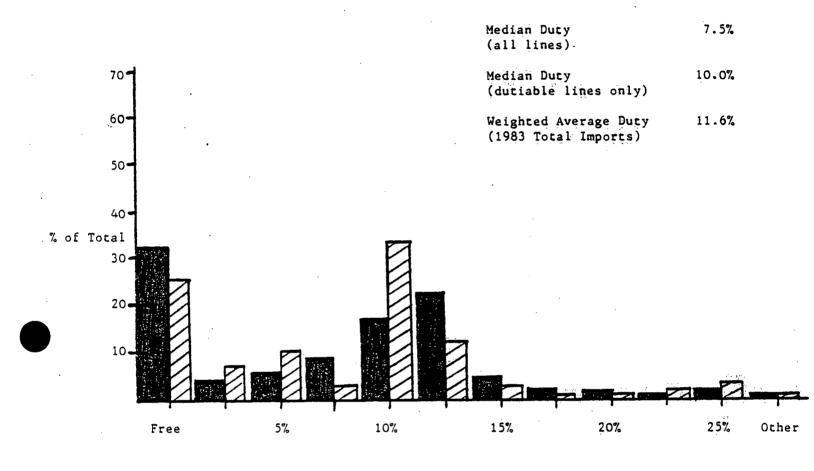
Maria Carlo

1. 1957 1953年 - 新田 1888年 1953年 - 新田 1883年

> > Service :

A REAL PROPERTY OF THE WAR SHAPE TO THE SECOND TO THE SECOND THE S

CANADA: TARIFF PROFILE *



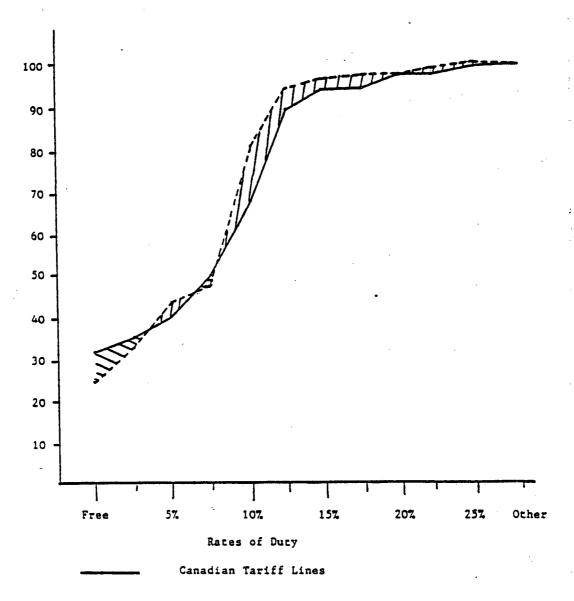


Canadian Tariff Lines



1983 Canadian Imports

* NOTE: Does not include trade under the Canada/USA Automotive Products Agreement.



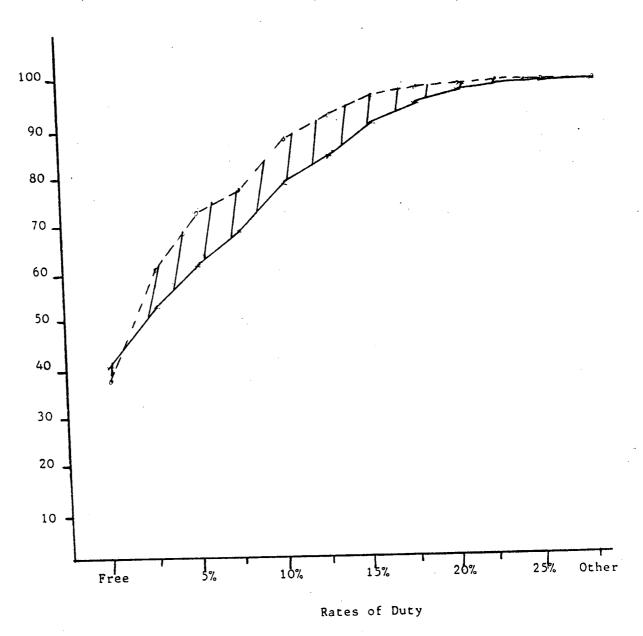
1983 Canadian Imports

% of Total

I - AGRICULTURE AND FOOD PRODUCTS

This section includes bar graphs for the following sectors:

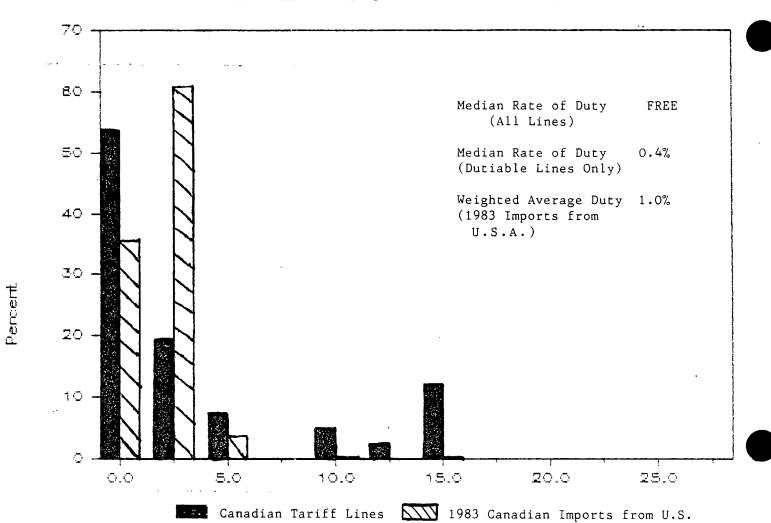
- . Livestock and Meat
- . Dairy Products
- . Poultry and Poultry Products
- . Grains and Oilseeds Products
- . Fruits and Vegetables
- . Seeds for Sowing, Nursery Stock
- . Food Processing, Sugar, etc.
- . Alcoholic Beverages and Tobacco
- . Miscellaneous Animal and Vegetable Products



---- Canadian Tariff Lines
---- 1983 Canadian Imports

% of Total

LIVESTOCK AND MEAT



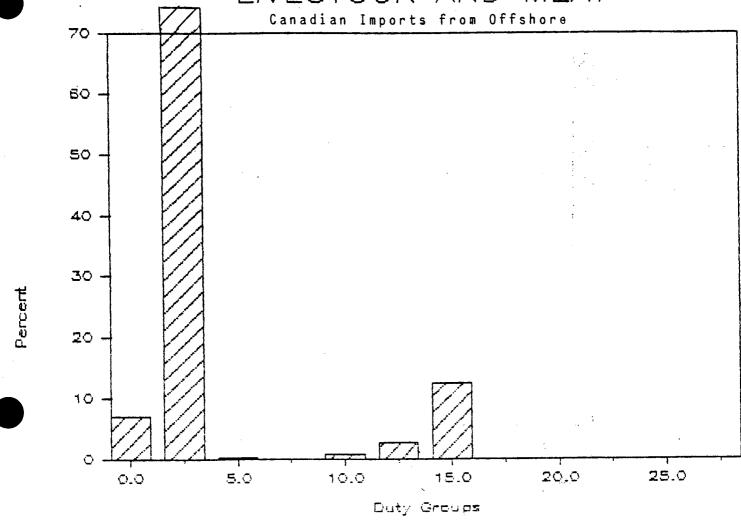
Examp	100
cxamo	res

29

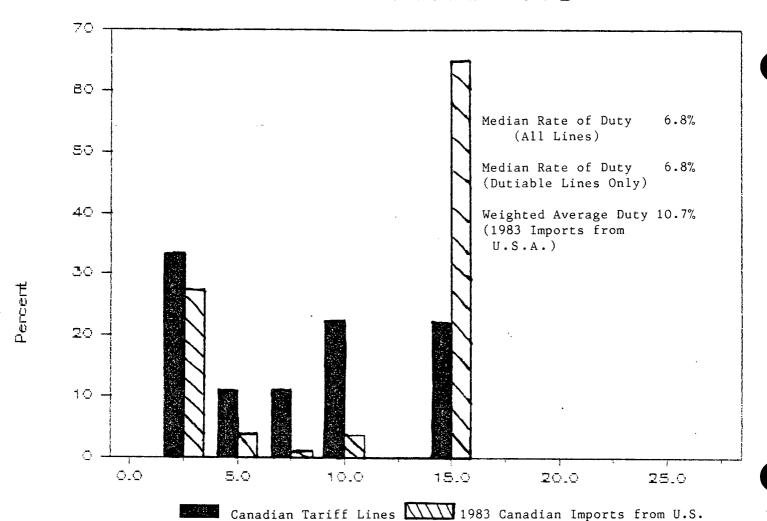
Live hogs	Free	Lard	1¢/lb
Pork	Free	Bacon, ham, etc.	1¢/lb
Meat offal	Free	Live cattle	1¢/lb (1)
Pâtés and liver pastes	Free	Beef and veal	2¢/lb (2)
Tallow	4%	Canned beef	15%
Pork sausages	0.6¢/lb	Canned ham	15%

- (1) Except dairy cattle Free
- (2) The Meat Import Act provides scope for applying import restraints.

LIVESTOCK AND MEAT



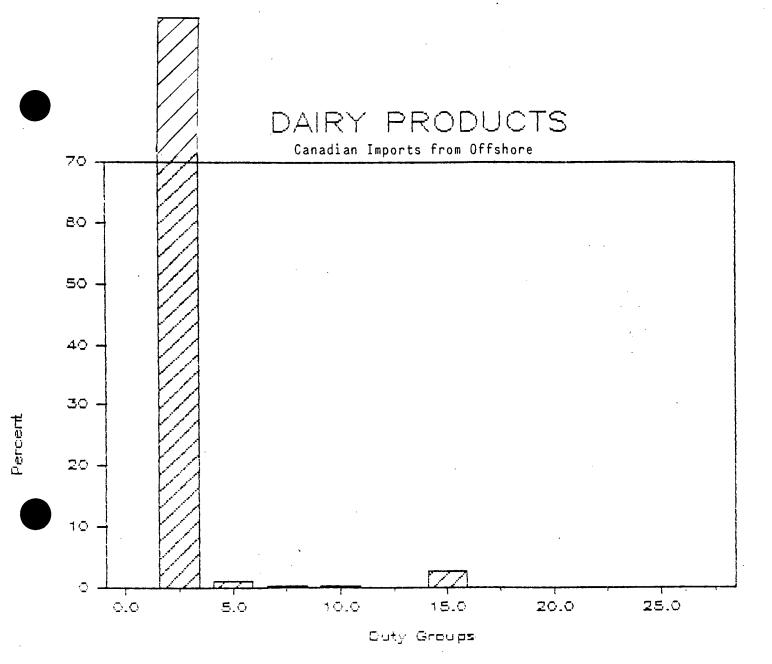
DAIRY PRODUCTS



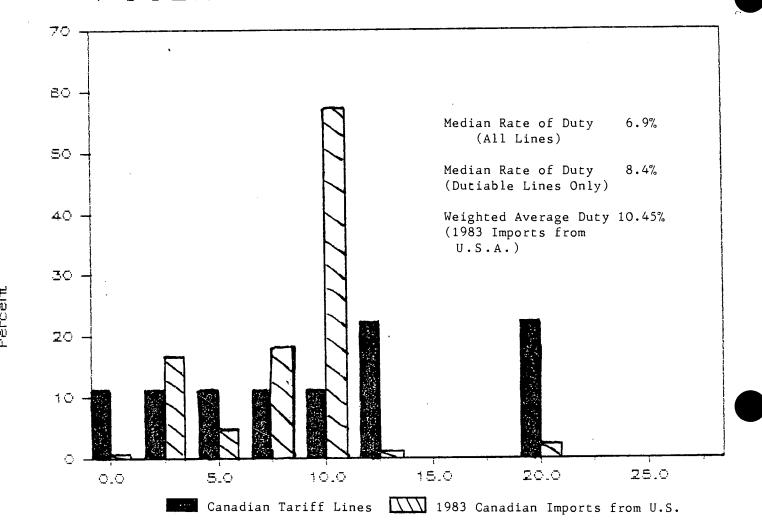
Exar	_{nn} 1	99
LXdi	UU L	es

Powdered milk	3.5¢/1b	Butter	12¢/lb	(2)
Margarine	17.5% (1)	Ice cream, other than chocolate	15%	
Cheese	3.5¢/1b (2)	Chocorace	1 3 %	•

- (1) Subject to import prohibition.
- (2) Subject to import licenses.



POULTRY AND POULTRY PRODUCTS



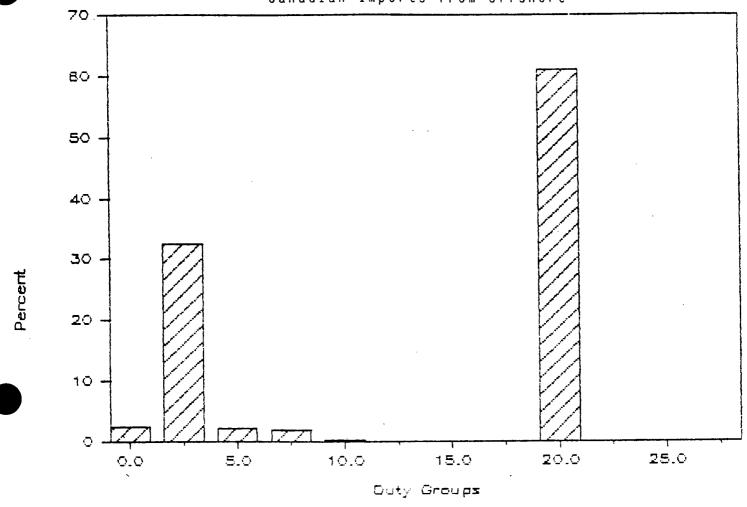
Examples

Chicks pure-bred other baby chicks	Free * 2¢ each	Eviscerated poultry	12.5%, not less than $5\phi/1b$ or more than $10\phi/1b$
Other live poultry, except purebred	2¢/1b	Canned poultry	15%
Eggs	3.5¢/doz	Dried eggs	20%

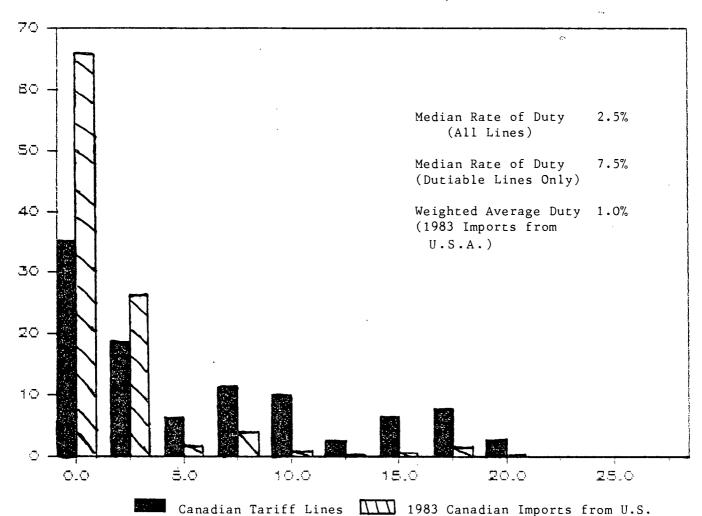
(*) Unbound rate.

NOTE: Poultry and eggs subject to supply management and, therefore, to import and export controls.

POULTRY AND POULTRY PRODUCTS Canadian Imports from Offshore



GRAINS & OILSEEDS, PRODUCTS



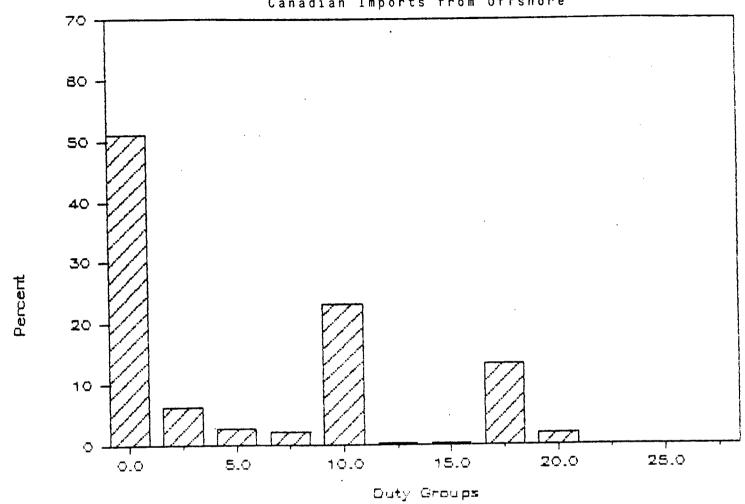
Examples

Mustard seed, rapeseed, sunflower seed, soya beans, flax seed,		Cleaned rice	25¢/cwt
etc.	Free	Wheat	12¢/bushel
Oilseed cake and meal, olive oil	Free	Crude corn, cottonseed, peanut, soya bean and	
Oats, rye; bran, shorts, middlings, hulls, screenings,		sunflower oils	7.5%
brewers' and distillers' grains	Free	Crude rapeseed and other oils (e.g. palm oil)	10.0%
Barley, yellow dent corn	5¢/bushel	, - -	•
		Refined corn, cottonseed, peanut, soya bean and	
		sunflower oils	1 5%
		Hydrogenated oils	17.5%

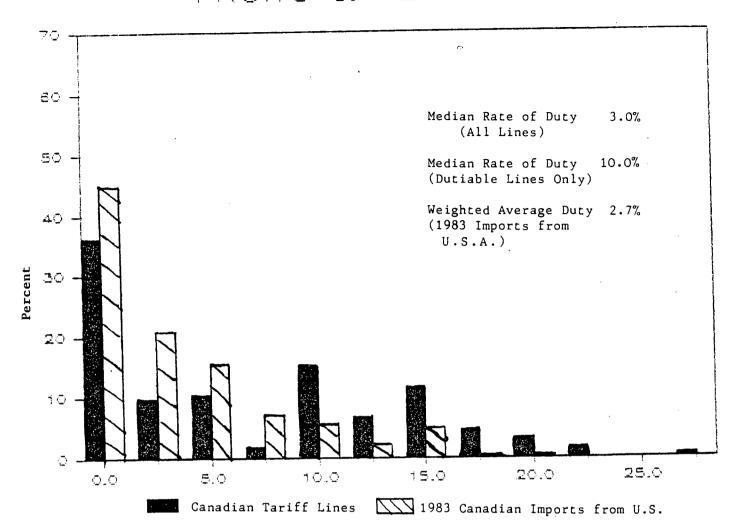
÷.

^{*} Unbound rate.

GRAINS & OILSEEDS, PRODUCTS Canadian Imports from Offshore



FRUITS & VEGETABLES



Exampl	e	S
--------	---	---

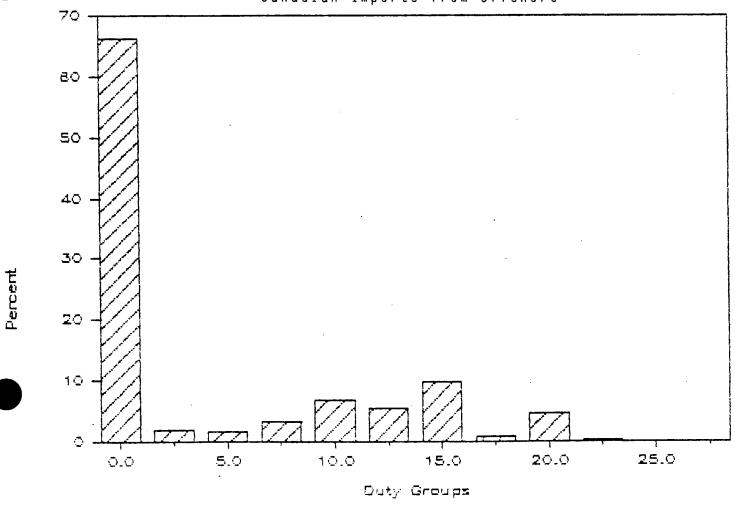
Spinach, turnip, rutabage eggplant	ga, Free	Frozen cranberries	6%
Fresh apples, blueberri	es.	Frozen potato products	10.0%
cranberries, bananas, m raisins, dates, citrus	nelons,	Frozen strawberries, except for processing	15%
Unroasted nuts	Free	Frozen broccoli, cauliflower, brussels sprouts, canned	
Whole or split peas, le	ntils Free	mushrooms	20.0%
Orange, grapefruit	3% (but free for un-	Canned and frozen asparagus	22.5%
juice	sweetened concentrate for juice manufacture)	White pea (navy) beans	1.5¢/lb
Garlic	5%	Potatoes and seed potatoes	35¢/cwt
Apple juice, except cor or reconstituted	ncentrate 5%	Fresh broccoli 2.5¢/lb, bu than 15%, bo	t not less ut free for a

NOTE: Fresh broccoli is representative of the seasonal duty regime applicable to most fresh vegetables.

but 16 weeks/year (max.)

FRUITS & VEGETABLES

Canadian Imports from Offshore





Median Rate of Duty 10.1% (Dutiable Lines Only)

FREE

25.0

Weighted Average Duty (1983 Imports from U.S.A.)

15.0

EDS FOR SOWING, NURSERY STOCK

5.0

Canadian Tariff Lines 1983 Canadian Imports from U.S.

20.0

Examples

0.0

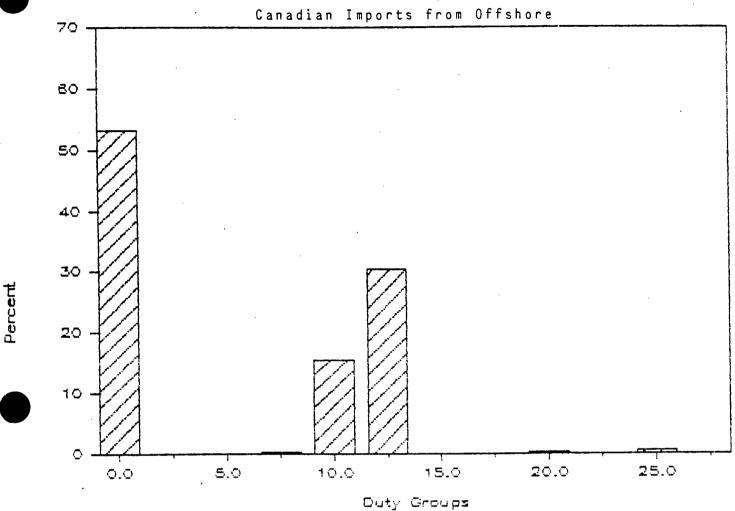
30 -

Clover Seeds	Free	Multiflora rosebushes	10.0%
Grass and other field seeds	Free	Gladiolus corms	12.5%
Miscellaneous trees, shrubs, plants (except blueberry bushes)	Free	Cutflowers, other than orchids	12.5%
Seeds in small package	9%	Orchids	25.0% *

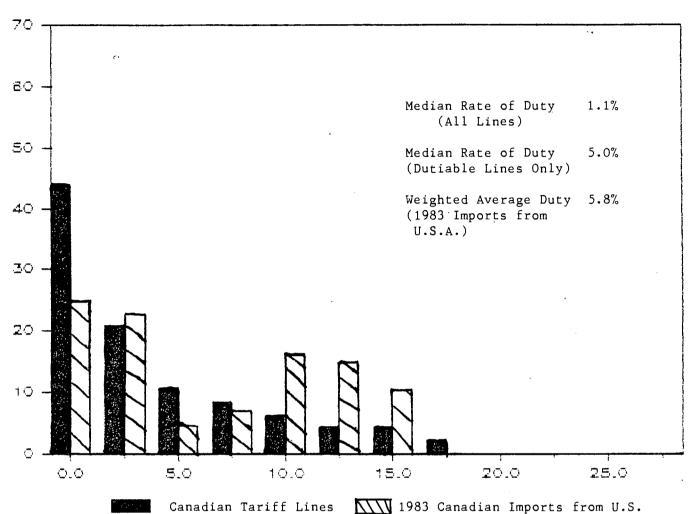
10.0

(*) Unbound rate.

SEEDS FOR SOWING, NURSERY STOCK



FOOD PROCESSING, SUGAR, ETC



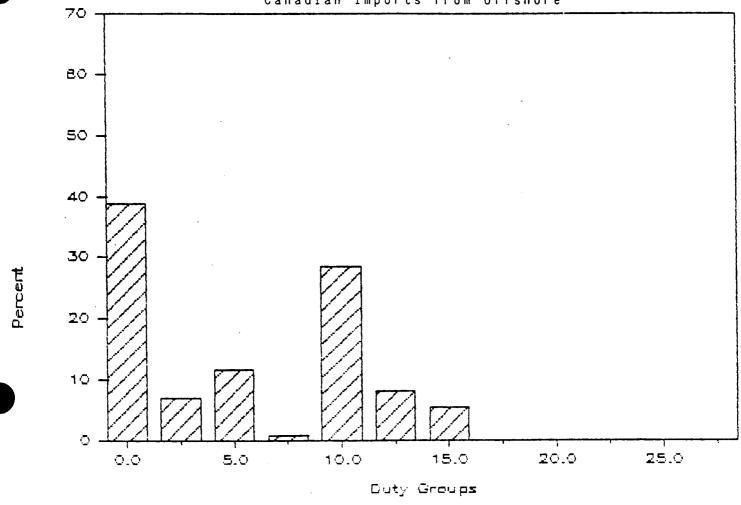
Maple sugar and maple syrup	Free	Powdered cocoa or	
Green coffee, tea, maté,		chocolate preparat	ion 10.0%
cocoa beans, unground spices	Free	Chocolate	
		confectionery	12.5%
Ground mustard, nutmeg, mace and other spices	5%	Soups, pickles	12.5%
and dener sprees	3.0	bodps, preares	12.576
Biscuits, whether or not	e a i	Candy & confection	nery 15.5%
sweetened	5%	Honey	1.5¢/lb
Prepared cereal food		·	1.54/15
- small packages	10%	Roasted or ground	
- other	7.5%	coffee	2¢/1b
		Sugar F	From \$ 0.50224 to
		9	1.15966/cwt,
			depending on
,		•	legrees of polarization*
		•	or poragradion ^

Canadian Tariff Lines

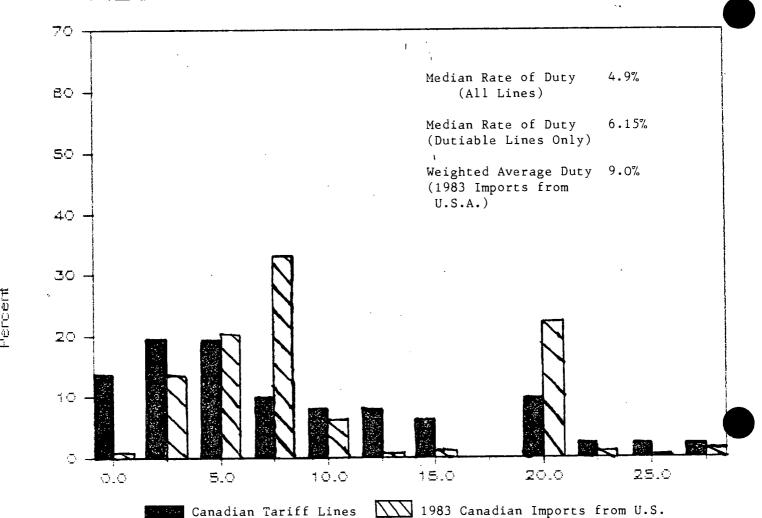
^(*) Bound rates are higher than those quoted. (e.g. highest bound rate is \$1.47/cwt)

FOOD PROCESSING, SUGAR, ETC

Canadian Imports from Offshore



ALCOHOLIC BEVERAGES & TOBACCO



Examples

Cigar wrapper tobacco, unstemmed	Free	Whisky, gin	20¢/proof gal.
Cider, except sparkling			J
cider in bottles	5.0%	Brandy, liqueurs, vodka	
		grain spirits	50¢/proof
Cigarettes	20.0%		gal.
Tabassa sweet turkish	•	Rum	\$1/proof
Tobacco, except turkish		Kulli	•
- unstemmed	12.75¢/1b		gal.
- stemmed	20¢/1b		
		Wines, up to 26% proof	
Beer	15¢/gal	spirit	20¢/gal
Cut tobacco	40¢/1b	Cigars	10% + \$1.45/1b
· ·		•	

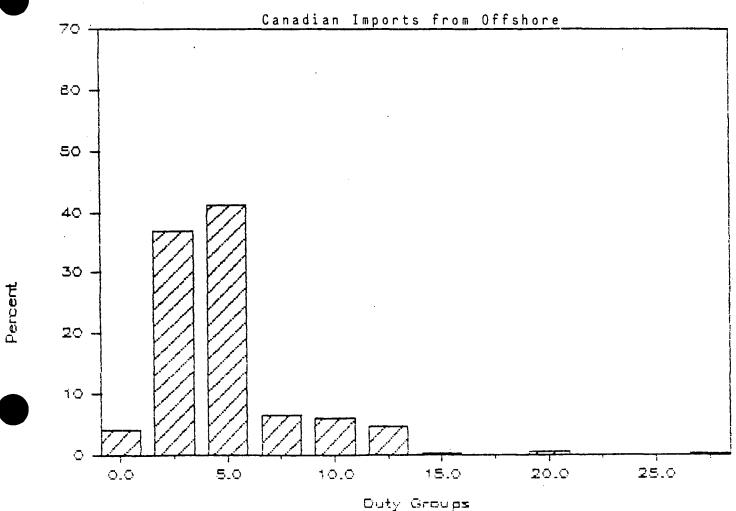
NOTE: Rates quoted do not include excise duty.

4, 4

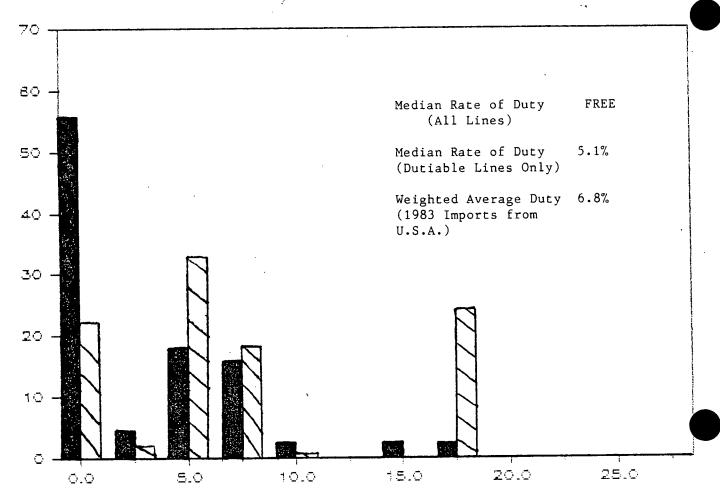
Vermouth, etc., up to 32% proof spirit

15¢/gal

ALCOHOLIC BEVERAGES & TOBACCO



MISC. ANIMAL/VEGETABLE PRODUCTS



Canadian Tariff Lines

ZZ

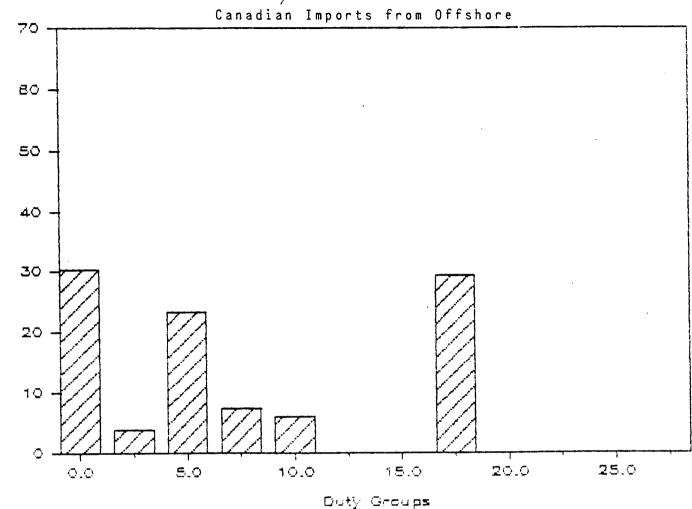
1983 Canadian Imports from U.S.

Examples

Crude castor oil, turpentine, tung oil	Free	Hops	Free
Natural vegetable drug material	Free	Yeast	10.0%
Vegetable fibres other than			
cotton	Free	Misc. food, beverages, ingredients, prepared	
Gums	Free	animal feeds	17.5%
Unrefined bee wax	Free	Yeast cake	5¢/1b *
		Starches	1¢/lb

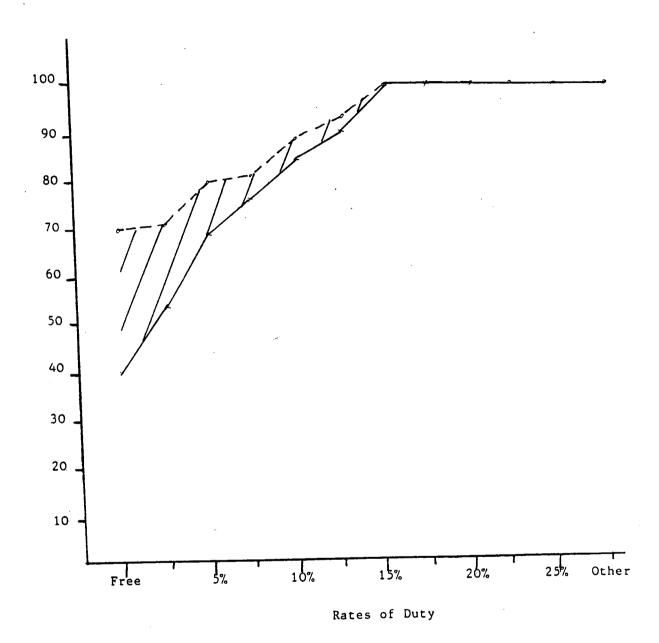
(*) Unbound rate.

MISC. ANIMAL/VEGETABLE PRODUCTS



Percent

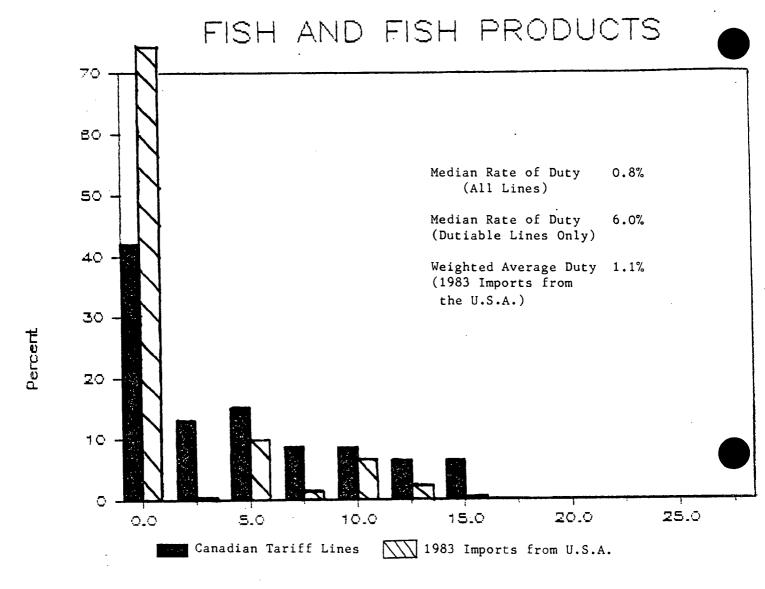
II - FISH AND FISH PRODUCTS



Canadian Tariff Lines

1983 Canadian Imports

% of Total

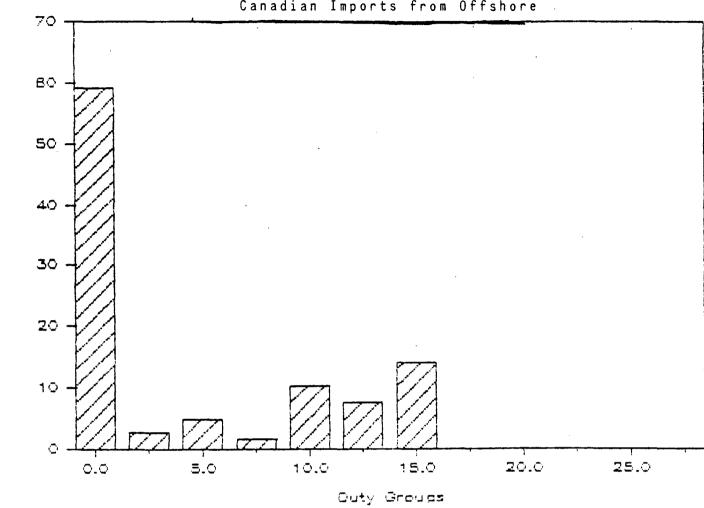


Examples

Groundfish and groundfish fillets	Free	Menhaden oil	6%
Fresh, smoked salmon	Free	Other fish oils	7.5%
Live or frozen lobster	Free	Fresh or frozen crabmeat, and sections	8%
Prepared or preserved salmon	3%	Canned crab, canned tuna	
Smoked oysters	3%	(except in oil)	11.0%
Canned or frozen lobster	6%	Fishsticks, portions, etc.	11.0%
		Canned tuna, in oil	14.0%

FISH AND FISH PRODUCTS

Canadian Imports from Offshore

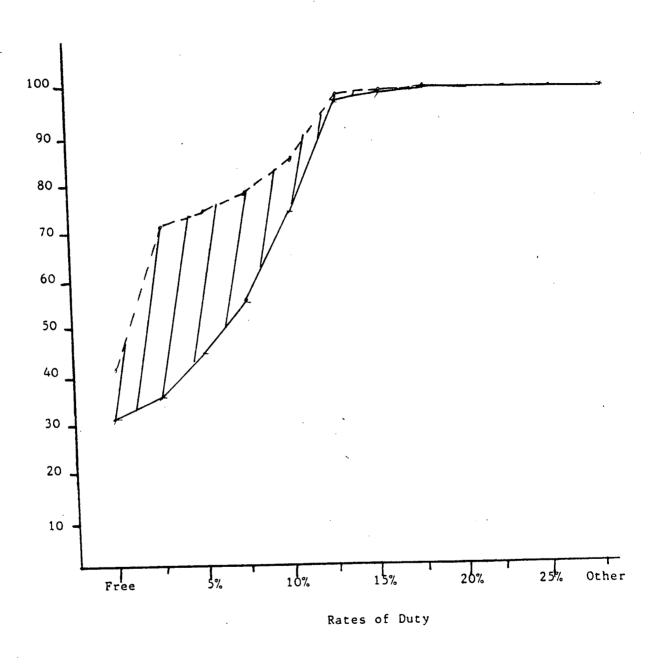


Percent

III - ENERGY AND RESOURCE BASED PRODUCTS

This section includes bar graphs for the following sectors:

- . Energy Products
- . Non-ferrous Metals and Ores
- . Non-metallic Minerals (including Glass)
- . Wood and Wood Products
- . Pulp and Paper
- . Petrochemicals

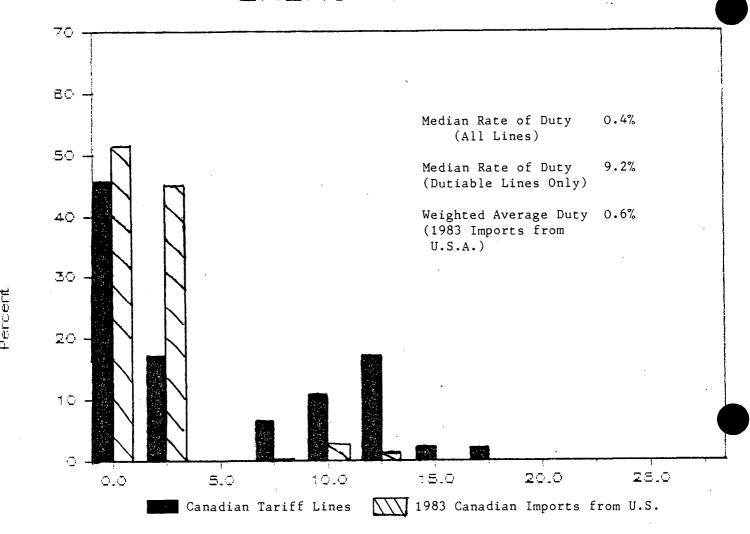


Canadian Tariff Lines

1983 Canadian Imports

% of Total

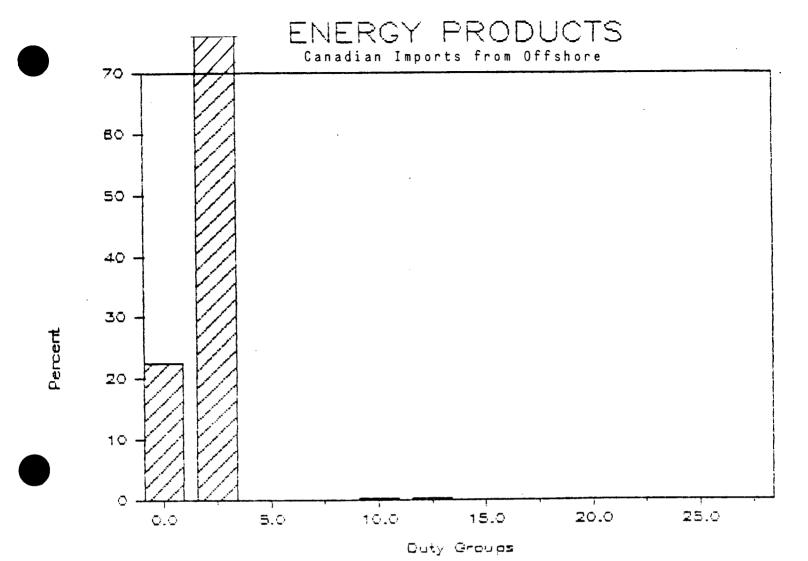
ENERGY PRODUCTS



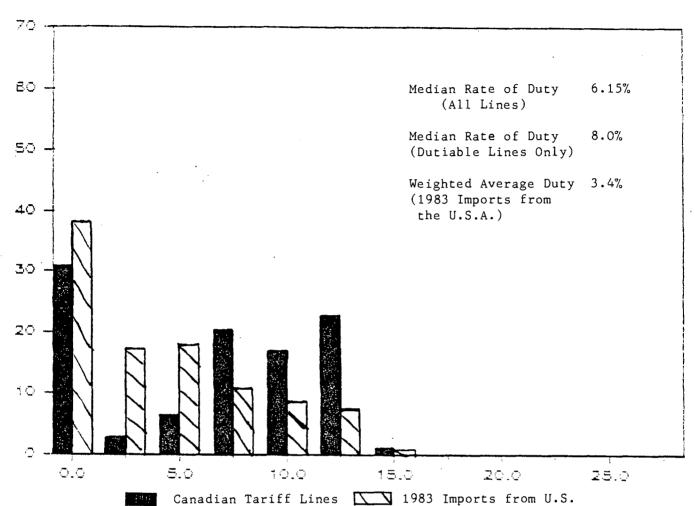
Examples

Gasoline, aircraft fuel, fuel	Free	Lube oils	1 /4/221
oil, etc	riee	-less than 25¢/gal -other	1.4¢/gal 8.0%
Natural gas	Free		
Coal, coke and charcoal	Free	Asphalt	6.8%
Uranium	Free	Petroleum jelly, etc.	11.3%
Crude petroleum, imported by		Lube greases	12.5%
refiners - 42 a.p.i. or heavier	Free *	Liquified petroleum	12.5% *
- 42 a.p.1. or heavier - other	0.5¢/gal *	gases	12.3% "

^(*) Unbound rate.



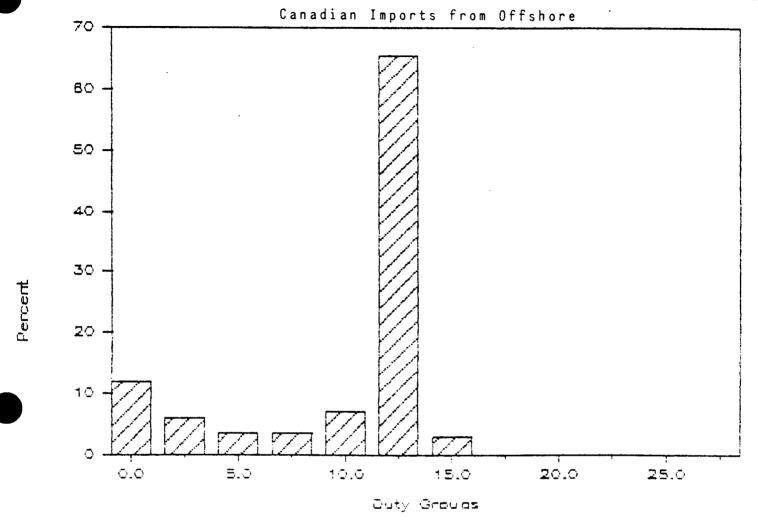
NON-METALLIC MINERALS INCL. GLASS



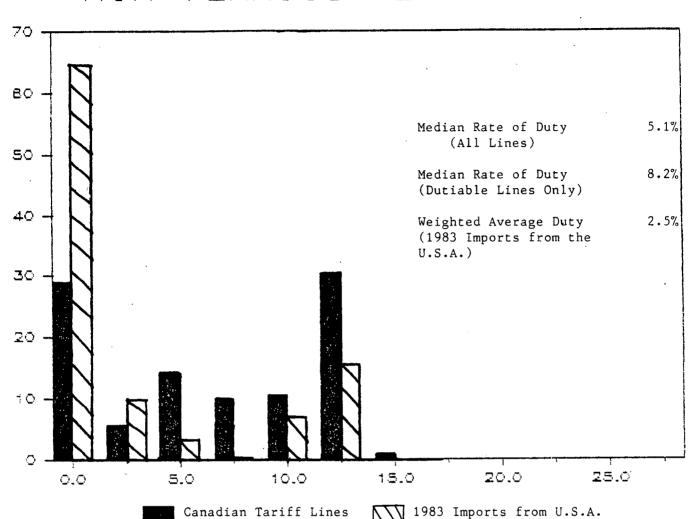
Examples

Refractory firebrick, except 85% or more carbon or graphite	free	Manufactures of: - marble, n.o.p.	9.0%
Rough marble and granite	free	- granite, n.o.p stone, n.o.p.	10.2% 12.5%
Gypsum, crude or ground,		•	2200/6
crude asbestos	free	Laminated glass — cut in rectangles	8%
Cement - white, non-staining Portland	3.7¢/cwt	- other	11.3%
- other	free	Asphalt shingles	9.2%
Plate glass and float glass	4.0%	Gypsum wallboard	9.4%
Building bricks	5%	Sand paper	10.2%
Sheet glass, float glass	5.5%	Roofing tiles	10.2%
Misc. cement or clay	8%	Glass mirrors	11.3%
Manufactured asbestos & articles	8%	Large carbon electrodes	15.0%

NON-METALLIC MINERALS INCL. GLASS



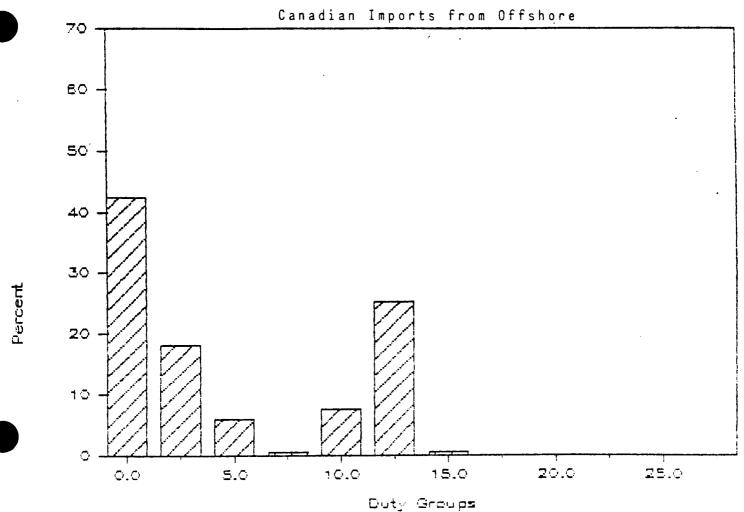
NON-FERROUS METALS & ORES



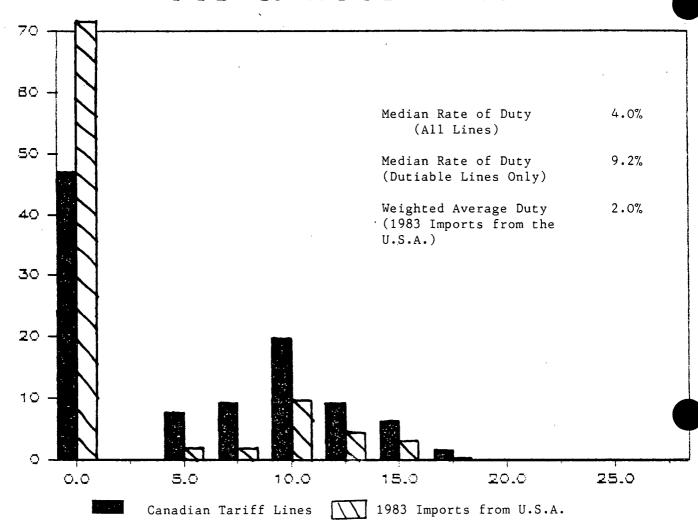
Examples

Coins	Free	Copper wire, bare	4.5%
Most metal ores	Free	Other wire, bare	8.0%
Unwrought lead, zinc, copper, aluminum, nickel	Free	Aluminum pipe and tube	8.0%
Aluminum, bars, rods, sheets, etc	2.1%	Misc. lead & zinc articles	10.2%
Unwrought magnesium, unwrought brass	4%	Zinc alloys	17.5%
Copper and alloy bars, rods, tubes	4%		

NON-FERROUS METALS & ORES



WOOD & WOOD PRODUCTS

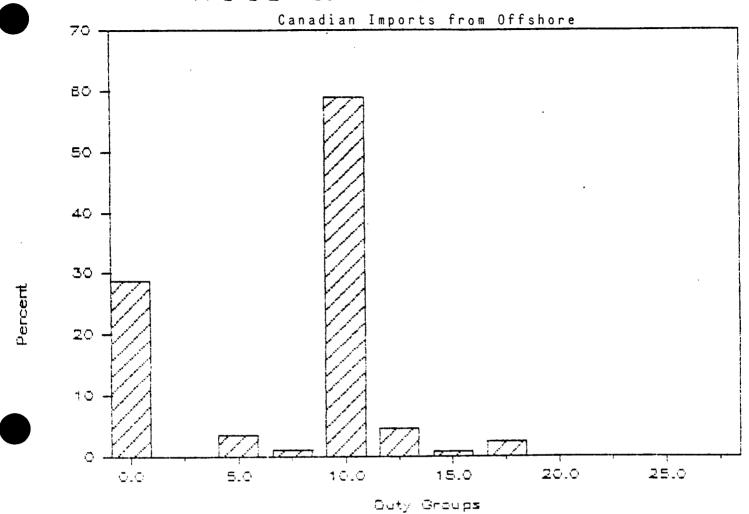


Examples

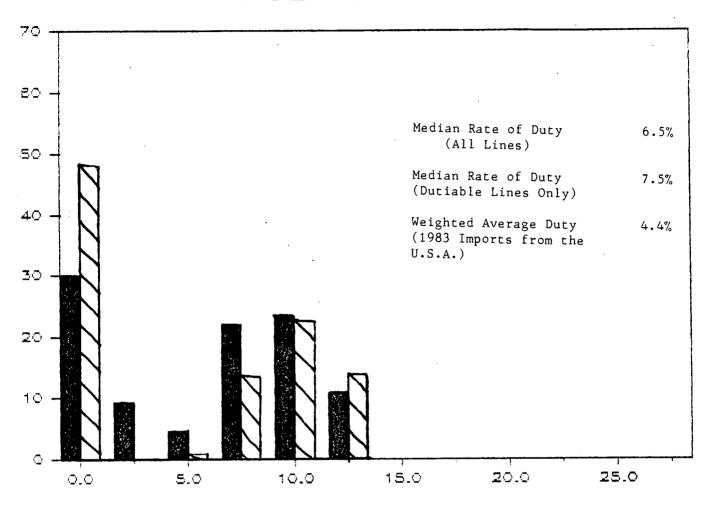
Logs, railway ties, firewood, woodchips, shingles, fencing,	free	Particleboard	4% *
rough rods, pins & handles	rree	Oak flooring	5.5%
Cork, cane, rattan, etc., whether or not manufactured	free	Wood mouldings	6.8%
Sawn, surfaced-worked, drilled, edge-glued or end-glued		Other than softwood plywood	8%
lumber	free	Misc. wood manufactures	9.2%
Veneers	free	Windows	12.5%
Waferboard	4%	Softwood plywood	15%

 $[\]star$ Implementation phased until Jan. 1, 1990

WOOD & WOOD PRODUCTS



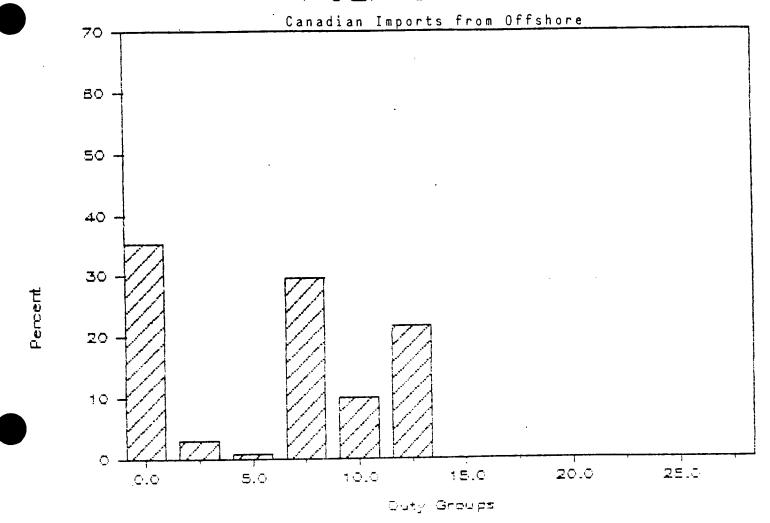
PULP & PAPER



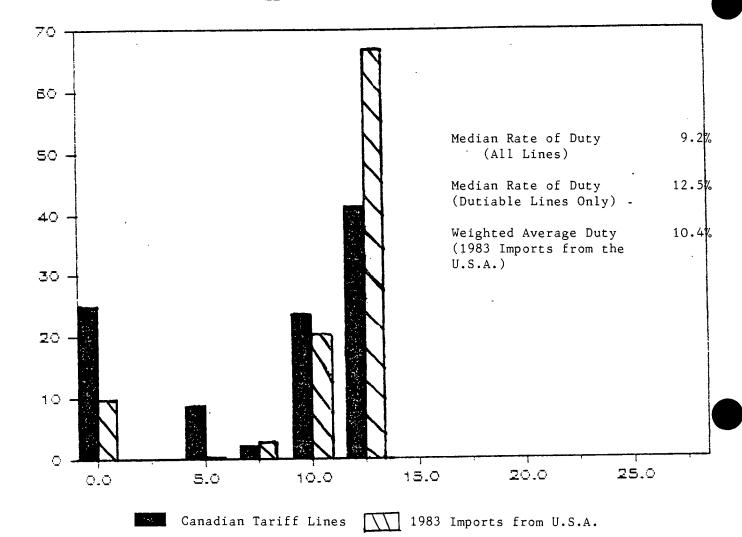
Canadian Tariff Lines 1983 Imports from U.S.A.

Examples			
•		Boxboard, linerboard	6.5%
Pulp	free		
		Hardboard:	
Newsprint, newspaper & book paper	free	- unfinished	6.5%
		- other	9.2%
Wallpaper sample books	free	- OCHCI	J • 4 /6
wallpaper sample stand		Wallpaper	7.5%
Groundwood printing paper		walipapei	1 • 1/0
- coated or impregnated	2.5%	D ha ea	0 29
- other	free	Paper bags	9.2%
- other	rree		
		Paper and paperboard, n.o.p.	9.2%
Corrugating medium and kraft			
paper, unbleached	4%	Papeterie, envelopes, boxes,	
		etc.	10.2%
Fine papers, crepe & sanitary			
papers, cigarette papers	6.5%		

PULP & PAPER



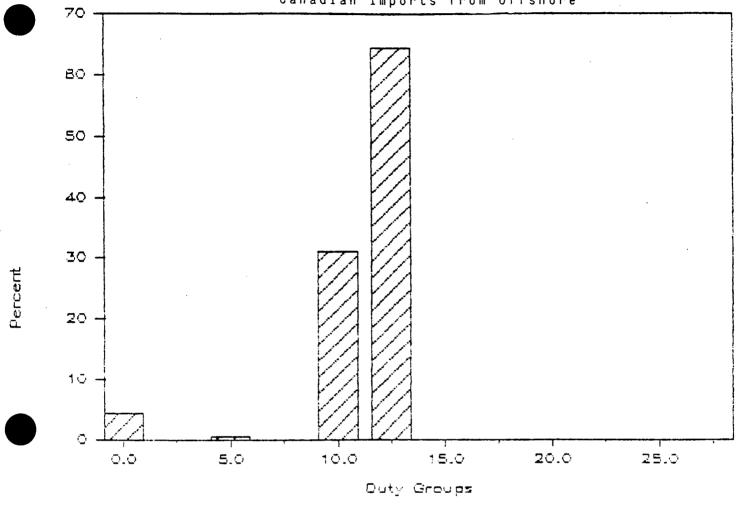
PETROCHEMICALS



Examples

Benzene, butadiene, butane, butylene,ethylene, propylene,		Methanol.	10%
toluene, xylene	free	PVC resins	9.5%
Unmanufactured crude rubber	free	170 10313	7 4 3 78
Styrene	7.5%	Polypropylene & polystyrene resins	9.5%
Ethylene oxide	9.2%		
Ethylene dichloride	10.0%	Polyethylene resins	10%
Ethylene glycol	10.0%		
		Propylene glycol	11.5%
		Propylene oxide and other epoxides, etc.	12.5%

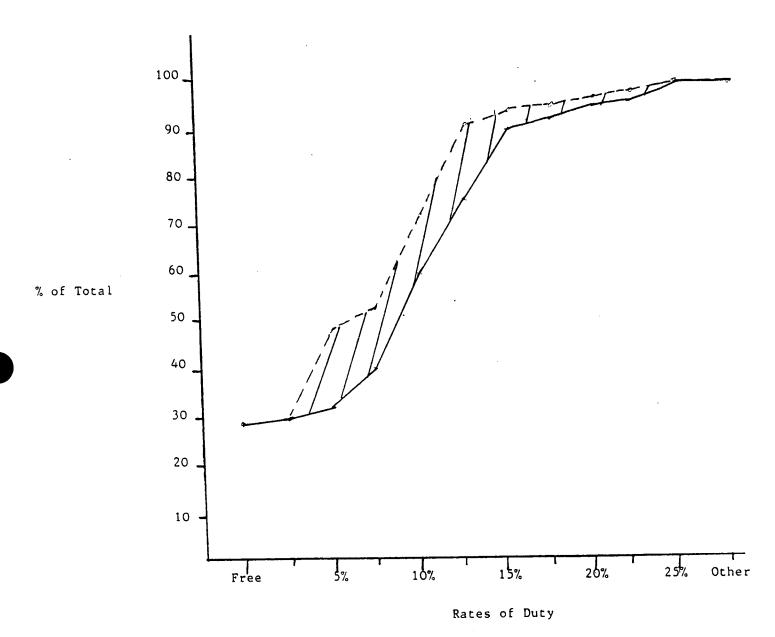
PETROCHEMICALS Canadian Imports from Offshore



IV - FABRICATING AND MANUFACTURING

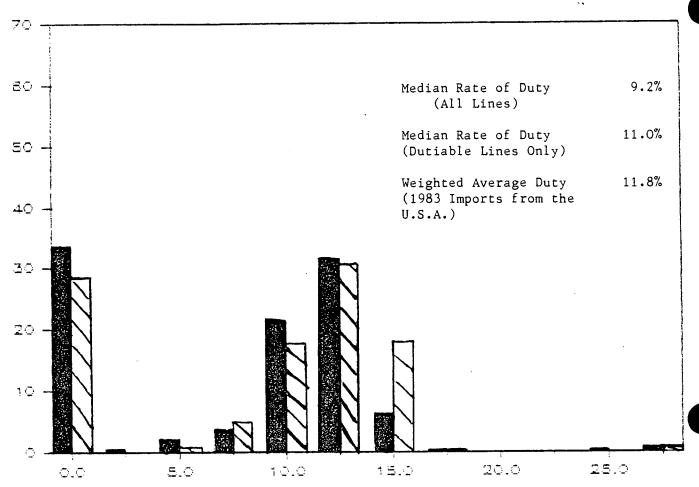
This section includes bar graphs for the following sectors:

- . Rubber, Chemicals (excluding Petrochemicals) and Plastics
- . Iron and Steel
- . Metal Fabricating
- . Machinery
- . Motor Vehicles and Parts
- . Aircraft
- . Shipbuilding
- . Rolling Stock (including Urban Transit)
- . Telecommunications
- . Computers and Related Business Equipment
- . Scientific, Medical and Related Apparatus
- . Electrical Generation and Transmission Equipment
- . Appliances
- . Consumer Electronics
- . Miscellaneous Electrical Goods
- . Printing and Publishing
- . Footwear, Leather, Furs, Travel Goods
- . Textiles and Knitting Mills
- . Clothing and Accessories
- . Furniture and Fixtures
- . Miscellaneous Manufactured Goods



Canadian Tariff Lines
---- 1983 Canadian Imports

RUBBER, CHEMICAL (EX PETRO) & PLASTIQ



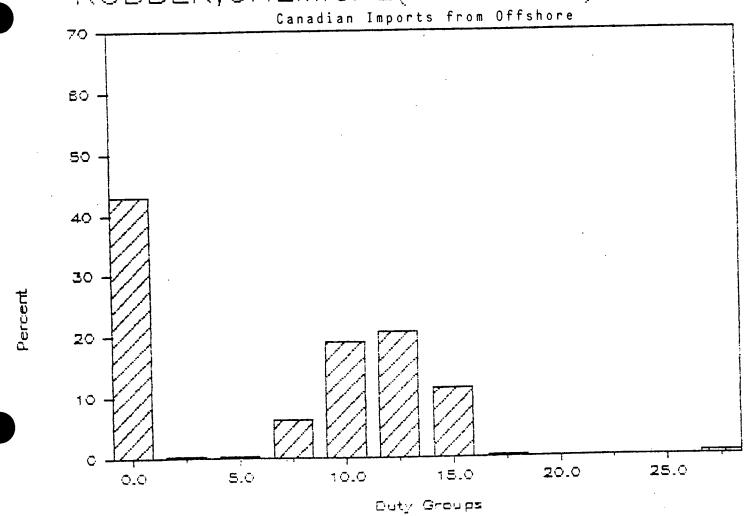
Canadian Tariff Lines \(\sum_{\infty}\) 1983 Imports from U.S.A.

Examples

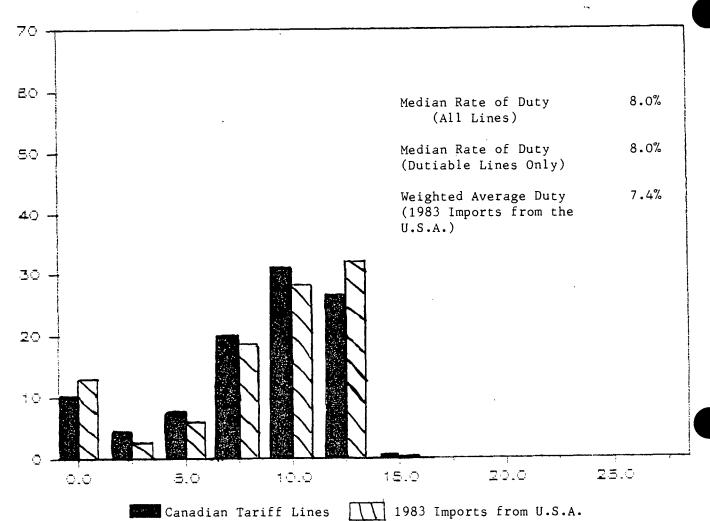
Fertilizers, formulated or	not free	Carbides: - calcium - other	10% free
Salt, sulfur, chlorine, nita acid, ammonia, sodium, pota hydroxides, sera, anti-toxio	ssium ns,	Rubber cement & misc. rubber manufactures	10.3%
etc.	free	D	. 10
TNT	3.8%	Prepared explosives	12.5%
		Pentaerythritol, vanillin,	
Pesticides, insecticides, e	tc	phthalic anhydride	12.5%
- in small packages	7.5%		
- other	free	Misc. pigment dyestuffs & colour lakes	12.5%
Hydrogen peroxide, phenol,			
paints & varnishes, misc. d	rugs 9.2%	Film, sheet, strip, tube, etc - polyethylene	13.6%
Medicinal & pharmaceutical	9.5%	- polyamide, polyester, other	
preparations	(+ \$1.50/gal if containing more	plastic	13.5%
	than 40% proof spirit)	Dressings, bandages, sanitary napkins, etc	17.5%

Par Lan

RUBBER, CHEMICAL (EX PETRO) & PLASTIC



IRON AND STEEL



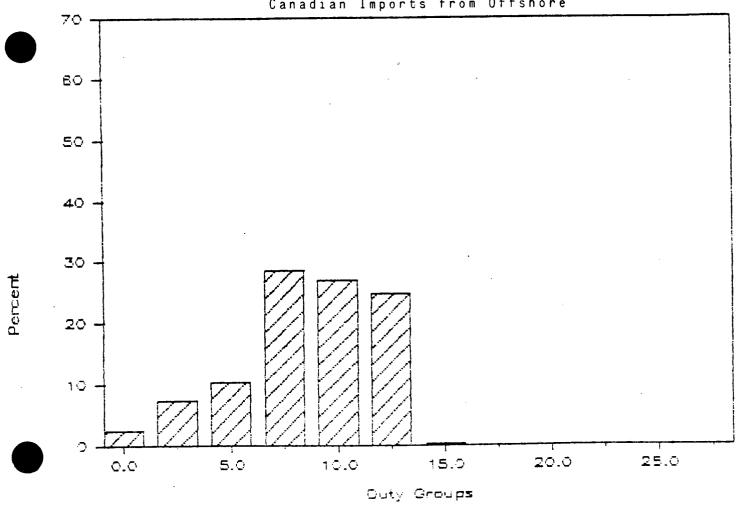
Examples

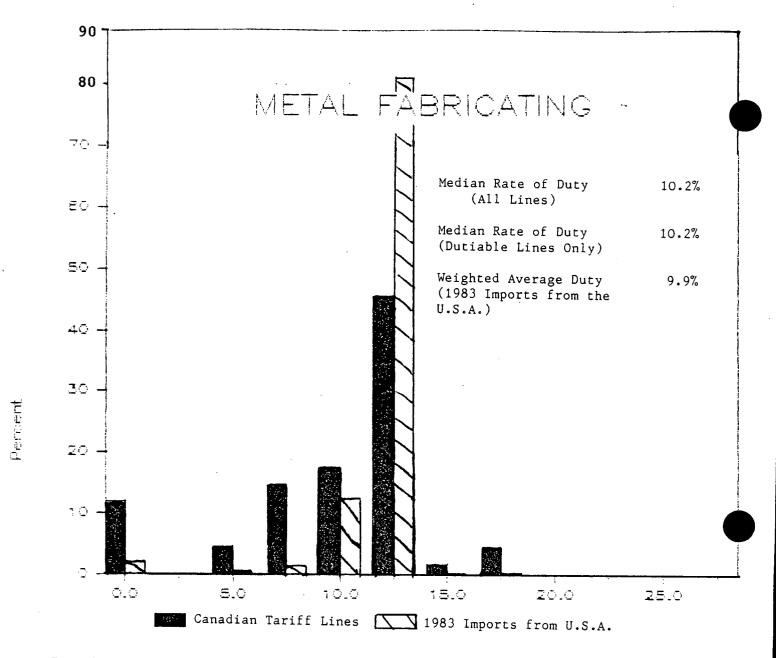
Examples			
Iron and steel ingots, sponge and pig iron	Free	Pipeline - pipe, tube and fittings - "oil-country goods"	9.2% 6.8%
Iron & steel scrap	Free	Alloy steel angles, beams,	
Blooms, billets, slabs	4%	other shapes	7.8%
Carbon steel pipe and tube		Cast iron pipe	8%
- seamless, cold drawn - other	4% 10.2%	Rough iron or steel castings	9.2%
Carbon steel wire	5.5%	Alloy steel bars, sheet, and strip - hot rolled	10% 12.5%
Carbon steel angles, beams,	-	- other	12.5%
railway rails, other shapes	6.8%	Punched, drilled or further	
Carbon steel bars, sheet & strip - hot rolled	6.8%	manufactured beams, angles, shapes, etc.	10.2%
- other	8%	Alloy steel pipe and tube, except seamless	12.2%

3. 5

IRON AND STEEL

Canadian Imports from Offshore

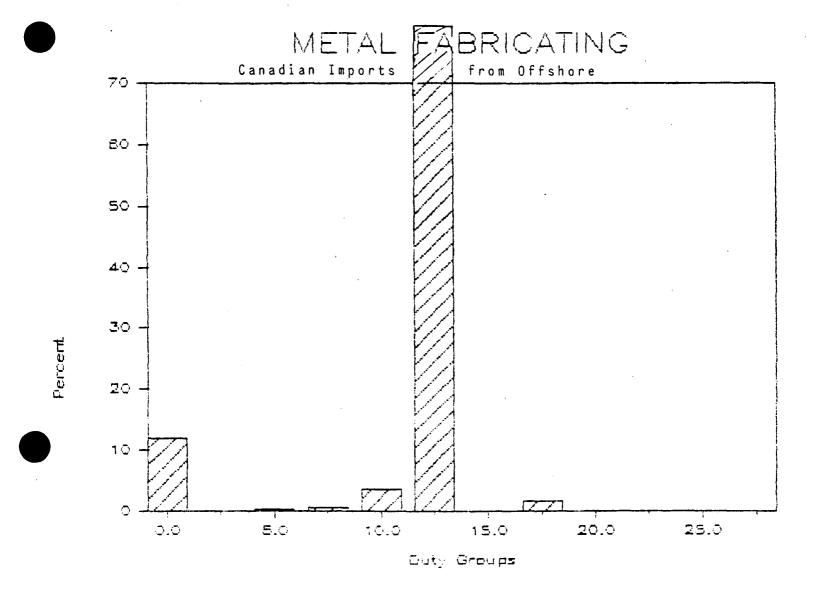




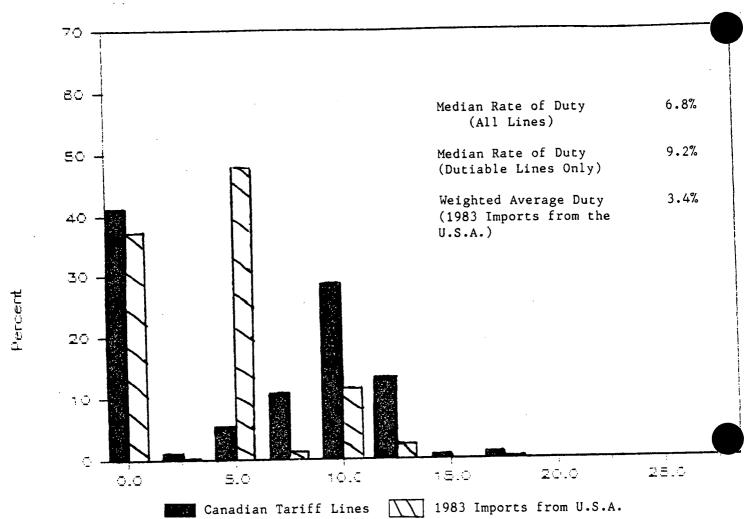
Exam	~ 1	00
MAGE	ν 1	62

Forged rolling mill rolls	Free	Manufactures of brass and	1.0. 29/
		copper	10.3%
Barbed wire	6.8%	Compressed gas cylinders	10.6%
Drums and tanks	8%	Hand tools (non-electric)	11.3%
Steel wool	9.2%	Needles and pins	11.3%
Wire rope and cable	9.2%	Zippers	17.5%
Shovels, hoes, rakes	9.2%	Cut nails	41¢/cwt
Welding rods - rust, acid or heat resisting - other	9.2% 10.2%	Roofing nails	80¢/cwt

Misc. articles of metal (eg nuts & bolts, chains, safes, vaults and parts, taps, cocks, valves, measuring tapes, files and rasps) 10.2%



MACHINERY



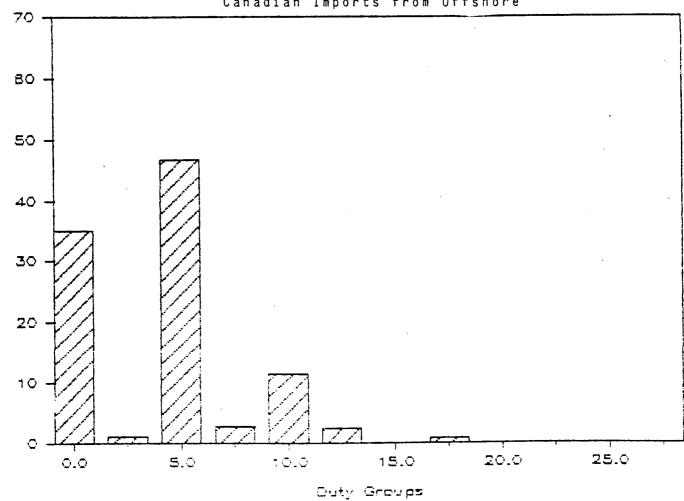
Examples

free	Misc. machinery	9.2%
1166		7 • 2 10
	confectionary machinery, glass-	
free	machines, bulldozers, shoe-	
	making machines, metal-working	
11s	machines)	Free
· ·		
	Sawmill & logging equipment	8%
free		
	Misc. welding apparatus	9.2%
ıg		
free	Other drilling and similar machinery; crushing & grinding	
6.8%	machines and mine shaft hoists	9.2%
	Power lawn mowers,	_
	fire extinguishers	10
	lls y free free free	free — 42700 — 1* — other (e.g. can-making machines, confectionary machinery, glass-making machines, paper converting machines, bulldozers, shoemaking machines, metal-working machines) Sawmill & logging equipment free Misc. welding apparatus Gree Other drilling and similar machinery; crushing & grinding machines and mine shaft hoists Power lawn mowers,

^{*} Duty may be remitted. The rate quoted is the ceiling binding for this "Machinery Program" Tariff
Item 42700-1. Canada is also committed, taking into account remissions made under this Item, not
to assess more than 5.25% on average for any given year. This latter rate is built into the graphs above.

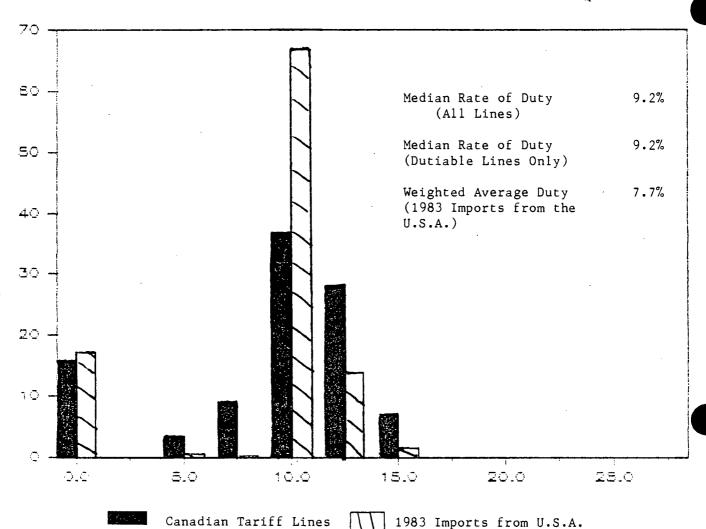
MACHINERY

Canadian Imports from Offshore



Percent

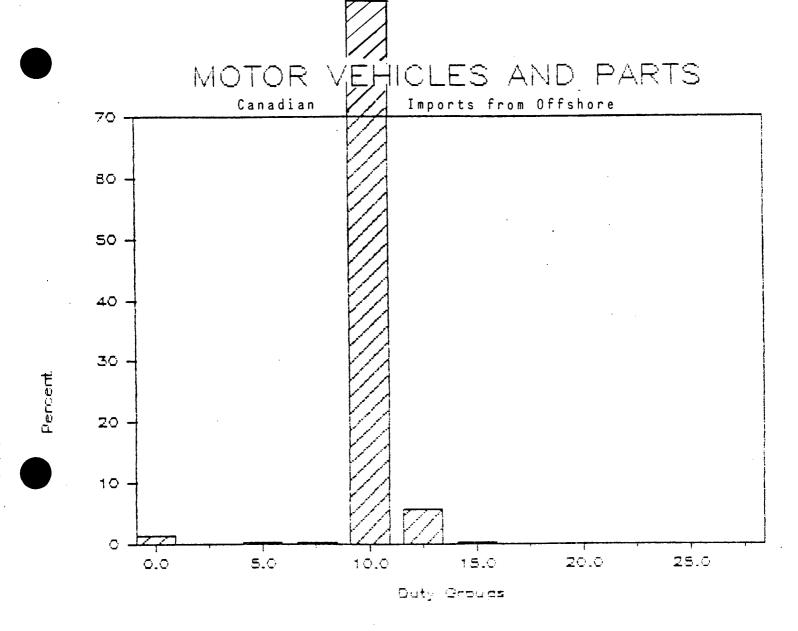
MOTOR VEHICLES AND PARTS

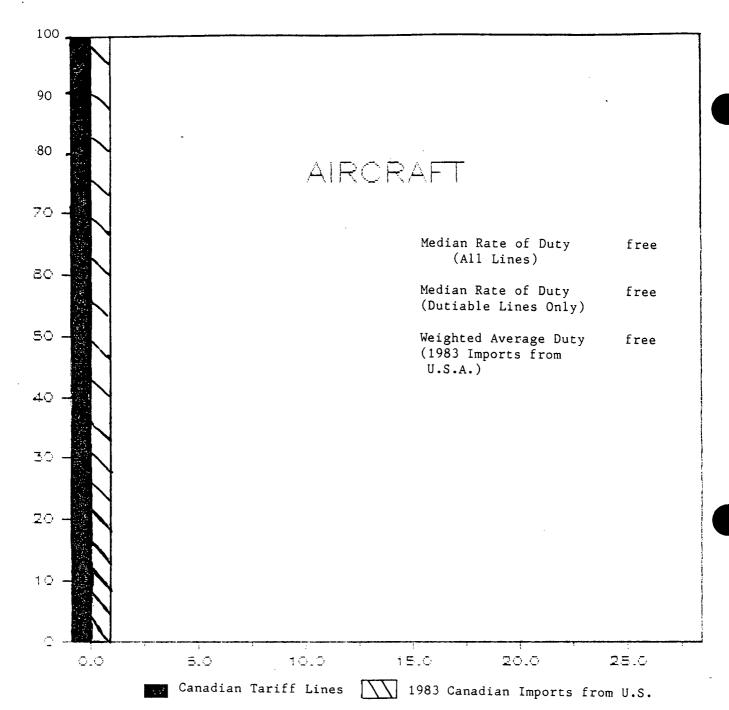


Examples

Specified truck and bus body part (eg bumpers, door-locks, lamps,	s	Motorcycles - 250 cc or less - other	12.5% 8%
rubber - fenders)	free	Cars, trucks, snowmobiles, etc. and chassis thereof	9.2%
Specified automotive parts (e.g.		cee. and enabled energor	7 • 2 /0
bearings, rotors gaskets, switch - class or kind made in Canada	es) 8%	Aftermarket parts, n.o.p.	9.2%
- class or kind not made in Cda	- · ·	Fire engines and parts	10.2%
Tires: - agricultural - solid, industrial - other pneumatic	free 11.2% 10.2%	Brake linings and clutche facings	11.3%
Other specified automotive parts (eg carburetors, cigarette lighters, guages, horns, speedometers, steering)	8%	Mobile homes & truck trailers	15%
wheels, etc.)	J /6	·	

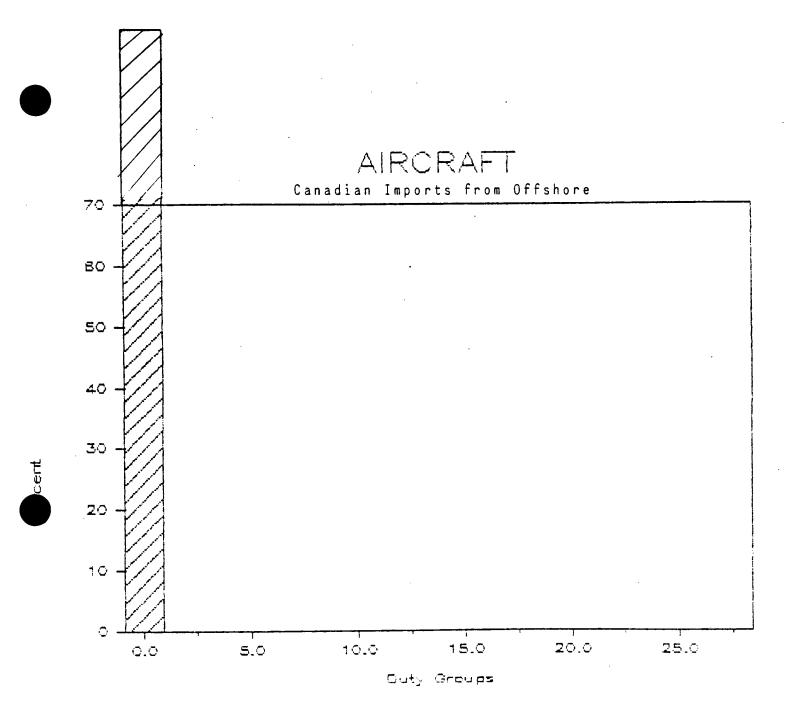
NOTE: The above graph does not include trade under the Auto Pact.

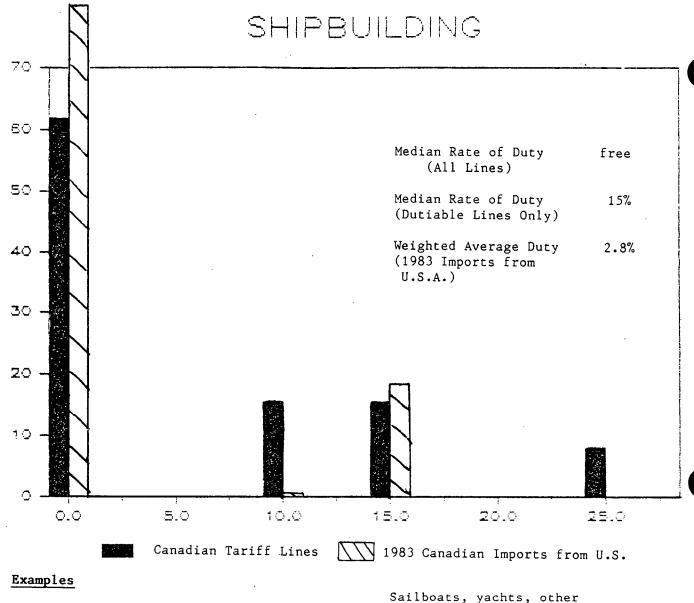




Examples

Aircraft and parts free
Aircraft engines and parts free
Flight simulators & parts free

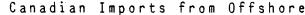


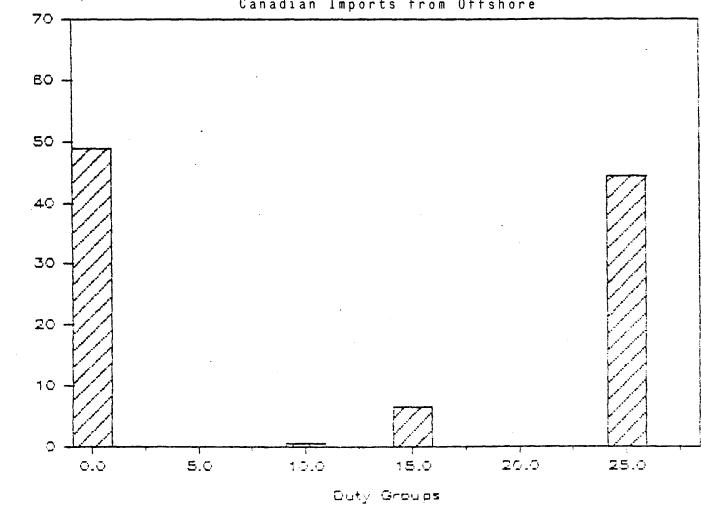


Marine diesel engines,		Sailboats, yachts, other pleasure boats	15%	
500-5000 hp	free		13%	
Metal parts, chains for vessels	free	Drill ships, drilling rigs, platforms, etc	25% *	
Anchors, 18kg or less	9.2%	Other ships and vessels	25%	

^{*} Applied rate 20%

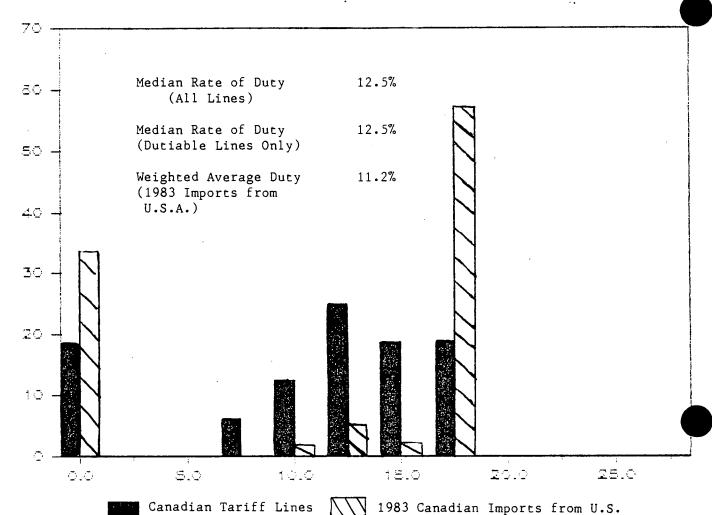
SHIPBUILDING Canadian Imports from Offshore





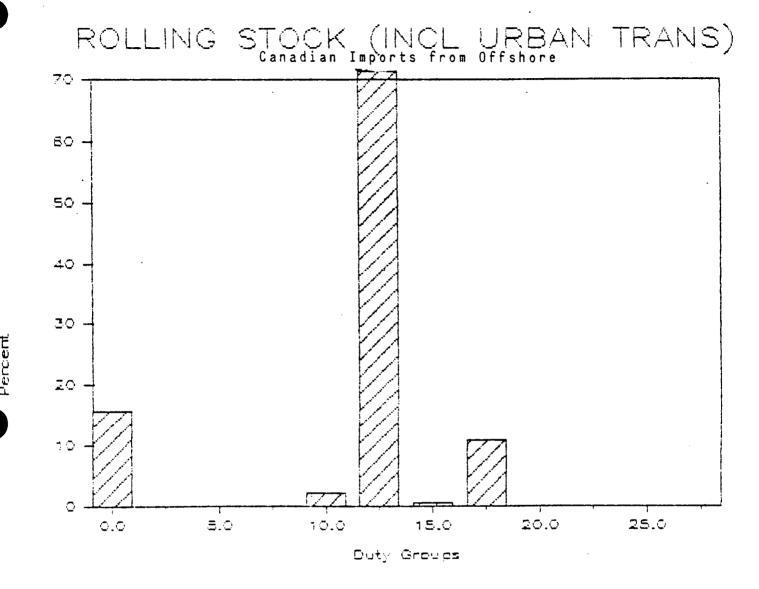
Percent

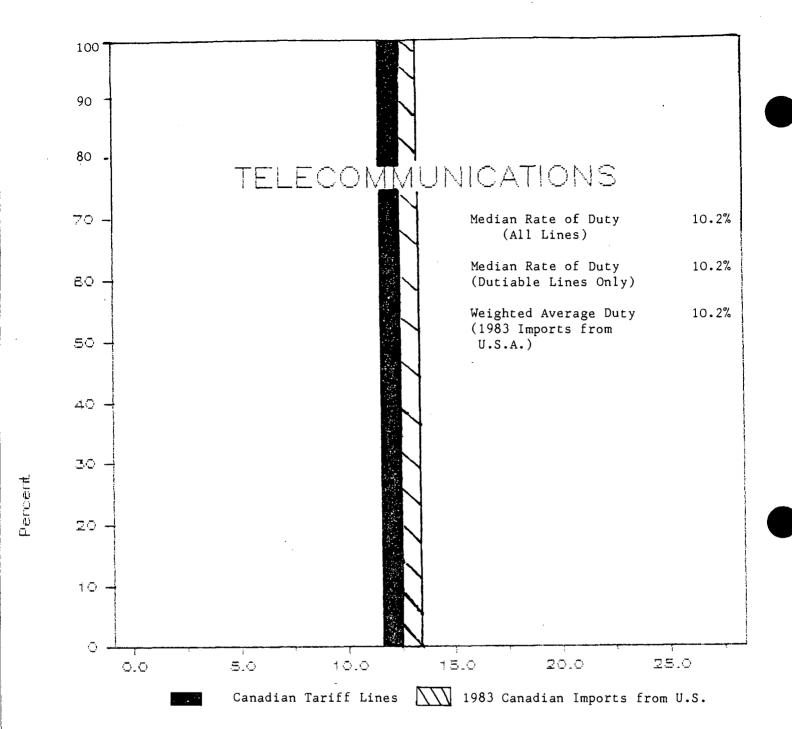
ROLLING STOCK (INCL URBAN TRANS)



Examples

Unspecified parts for construction & repair of		15%	
railway signals, etc.	free	Steel wheels	1 5%
Specified signalling parts, e.g. batteries, housings, signal arms	10.2%	Railway cars and parts	17.5%
Self-propelled railcars	12.5%		



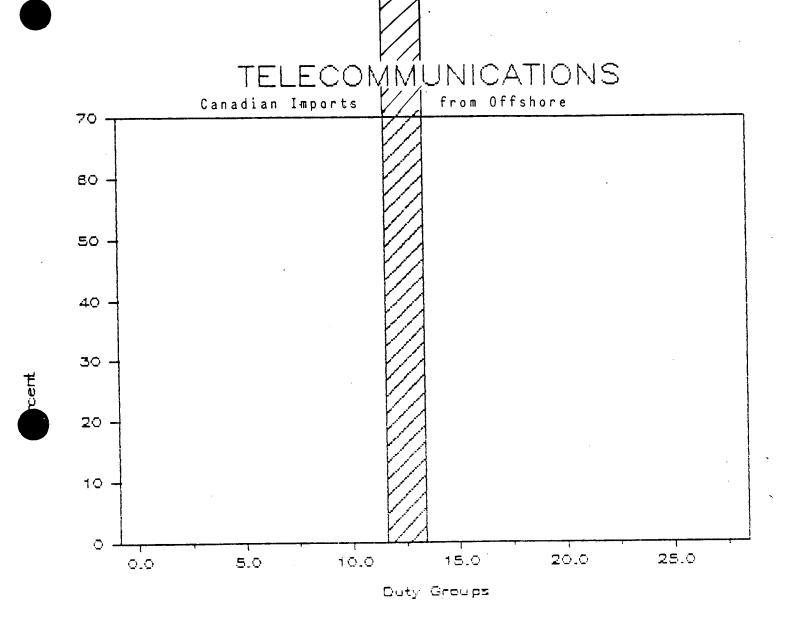


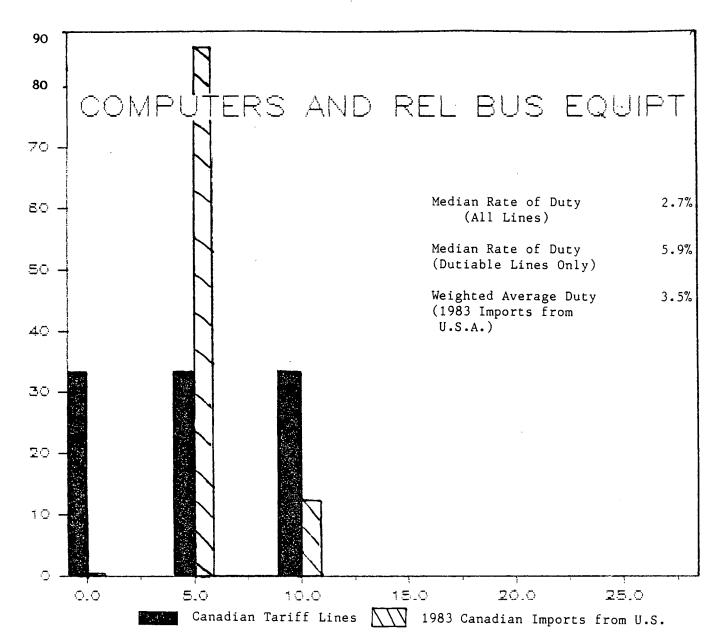
Examples

Telegraph apparatus and parts 10.2%

Telephone apparatus and parts 10.2%*

^{*} Implementation conditional on "eventual satisfactory coverage of government procurement Code" (17.5% still applied rate in 1986)





Examples

Typewriters, adding machines, cash registers, and parts

free

Parts of transistors and semiconductors

free

Data processing equipment, peripherals and parts

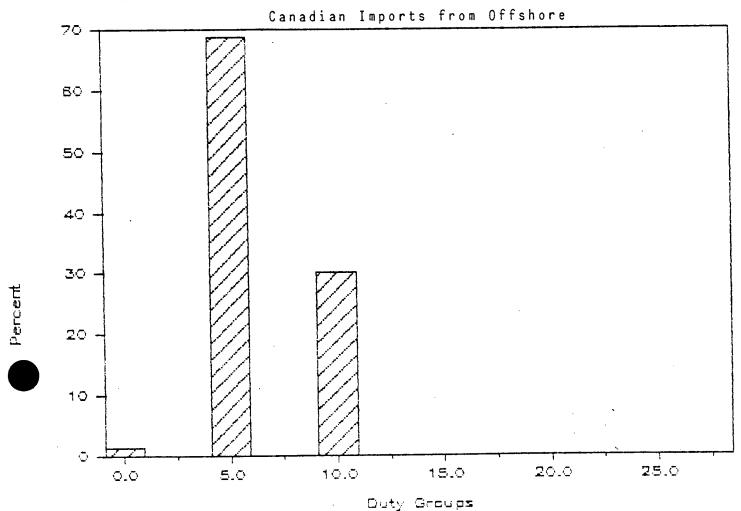
3.9%

Transistors and semiconductors 4%

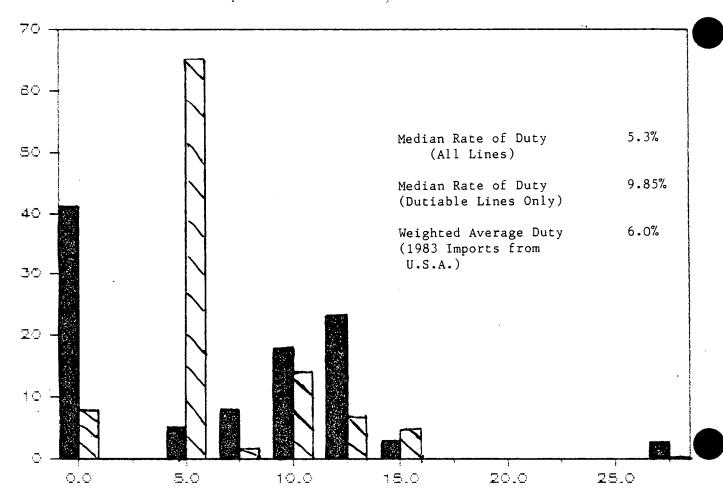
Cathode ray and electron tubes 9.2%

NOTE: In January 1986, the U.S.A., Japan and Canada eliminated tariffs on computer parts and semiconductors on an MFN basis. These rates being GATT unbound, the post-Tokyo Round rates have been illustrated in the above graph.

COMPUTERS AND REL BUS EQUIPT



SCIENTIFIC, MEDICAL/REL. APPARATUS



Canadian Tariff Lines

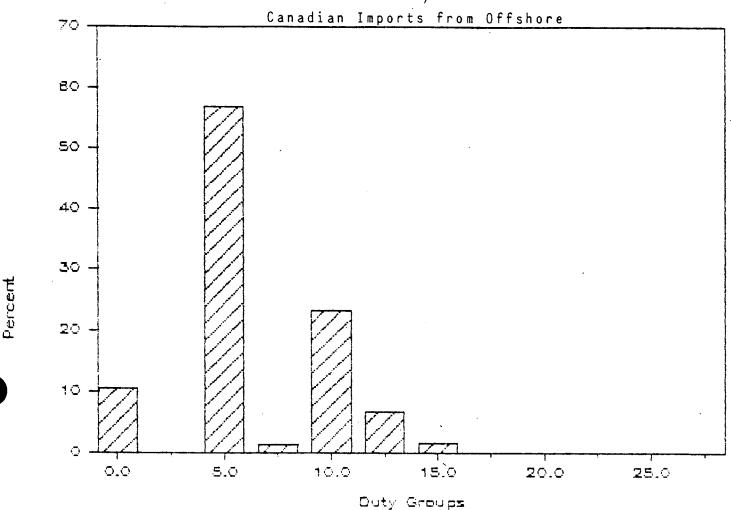
1983 Canadian Imports from U.S.

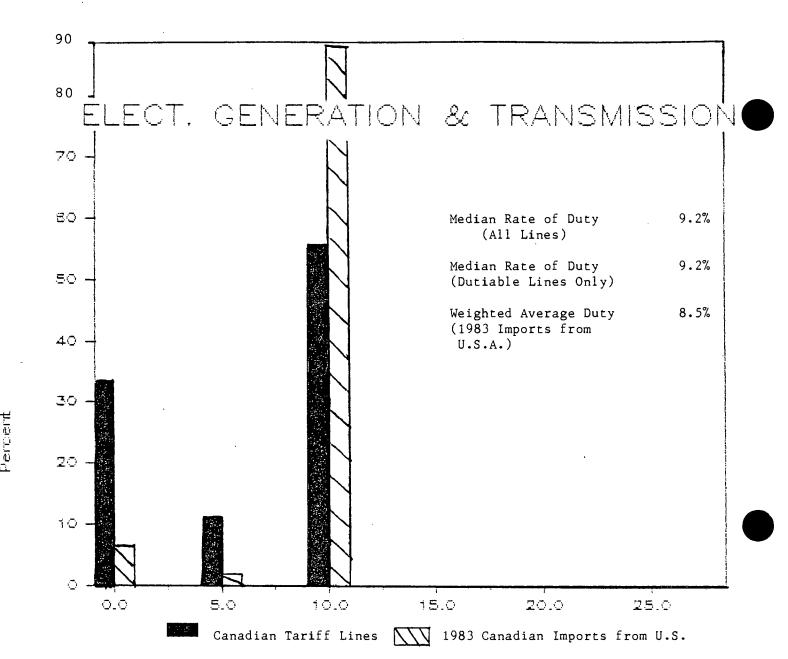
Examples

X-ray apparatus and film, microscopes, specified medical	_	instruments (eg optical) and parts	7.5%
instruments	free		08/
Artificial limbs, orthopedic		Water flow guages & meters	8%
braces, prostheses	free	Wheelchairs, walkers & parts — class or kind made in Cda	9.2%
Civil aircraft navigation instruments and apparatus	free	 class or kind not made in Cda 	free
Contact lenses	free	Eyeglass frames	9.2%
Hearing aids and parts	free	Eyeglasses and lenses	10.2%
Engineering, surveying instruments & apparatus	4%	Optical fibre	10.2%
institutents & apparatus	T10	Gas meters and parts	10.2%

.t. %

SCIENTIFIC, MEDICAL/REL. APPARATUS



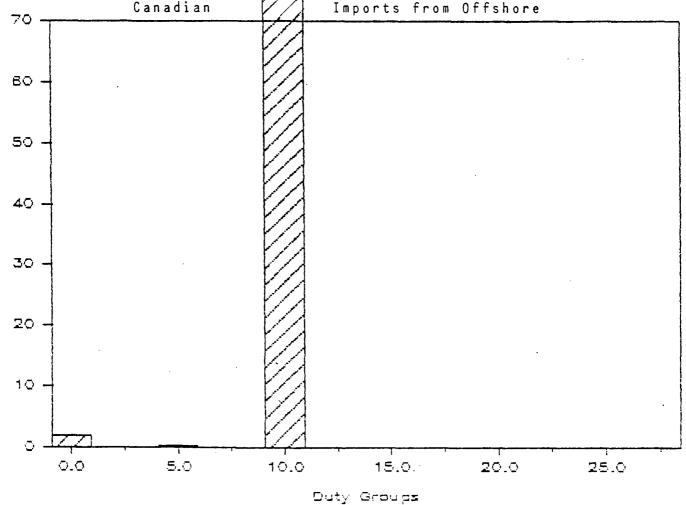


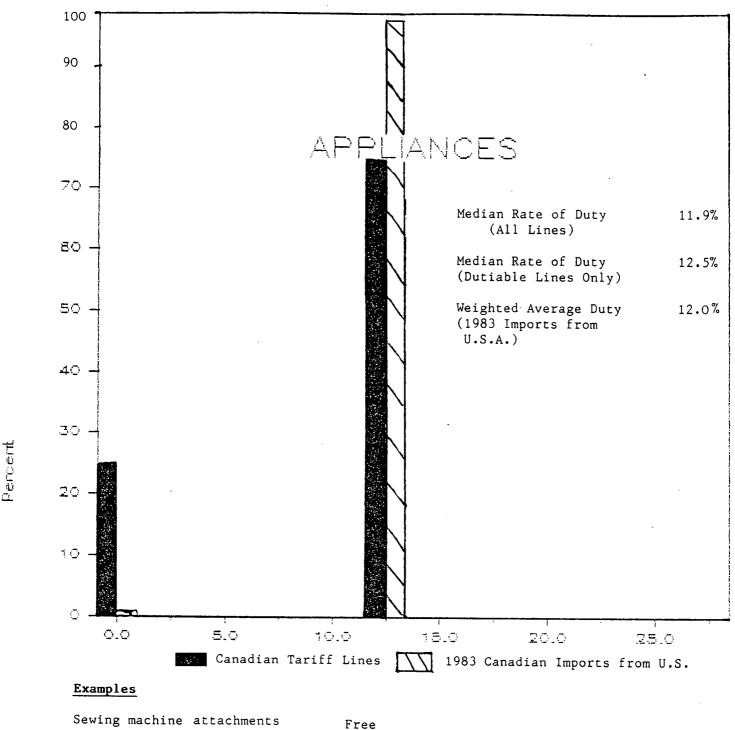
Examples

Electric dynamos or generators, - 150 kw and over - other	9.2% * 9.2%	Hydraulic turbines & parts Steam or gas turbines & parts	9.2% * 9.2% *
Transformers - 500 kva and over - other	9.2% * 9.2%	Circuit breakers, switchgear & conversion devices	10.2%**

^{*} Implementation conditional on eventual "satisfactory coverage of government procurement code" (still 15% in 1986)

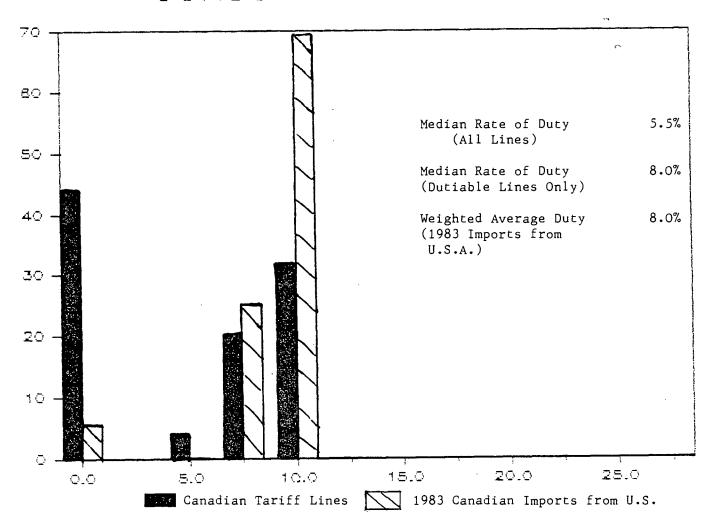
^{**} Implementation conditional on eventual "satisfactory coverage of government procurement code" (still 17.5% in 1986)





Sewing machine attachments	Free			
		Vacuum cleaners and parts	12.5%	
Miscellaneous heating and cooking apparatus	11.3%	Domestic refrigerators, 11.3% washing machines, dryers, sewing machines	10 5%	
Household stoves, ranges, microwave ovens, electric water heaters	12.5%	Tooth brushes, knife sharpeners, blenders,	12.5%	
		dishwashers	12.5%	

CONSUMER ELECTRONICS

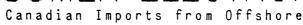


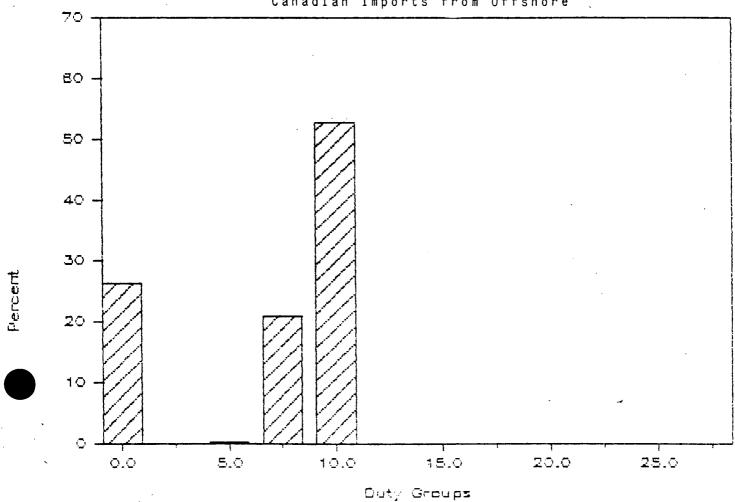
Examples

Radios, domestic, including for motor vehicles	Free	Colour TV sets, except 19", and parts	7.5%
Colour TV cameras	Free	Phonograph needles	7.5%
Black and white TV sets and parts	Free	19" colour TV sets	8.2%
OEM TV parts, specified	Free	Loudspeakers, amplifiers, and parts	9.8%

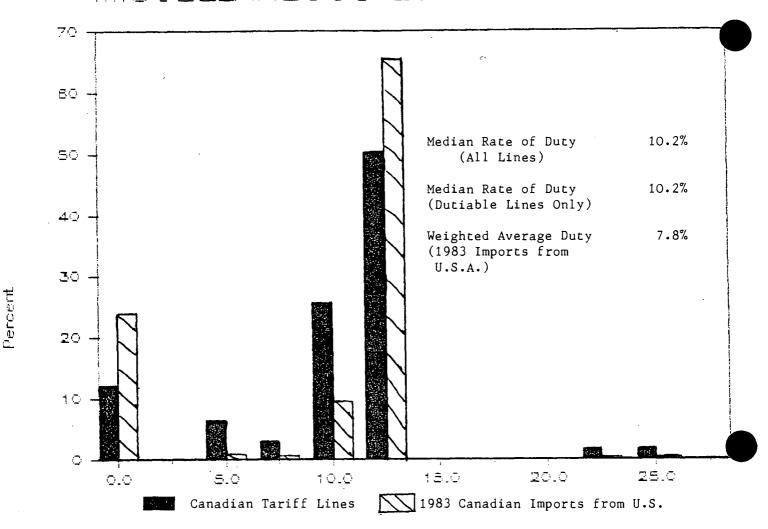
5.7

CONSUMER ELECTRONICS





MISCELLANEOUS ELECTRICAL PRODS

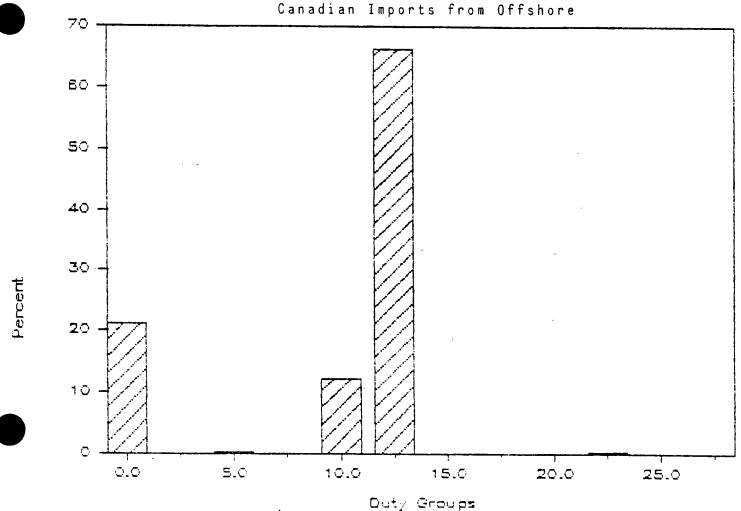


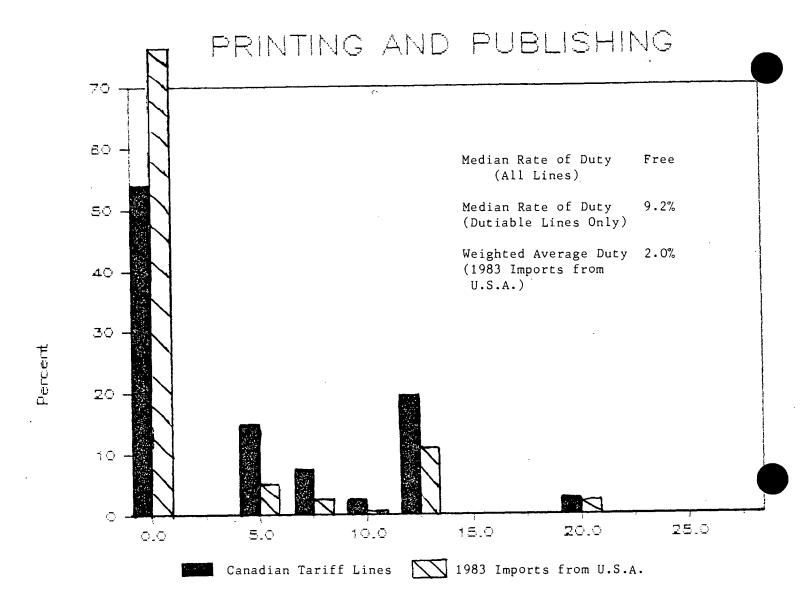
Examples

Bakery ovens and parts	Free	Flashlights - self-contained electrical	
Electric hand tools	9.2%	source - other	Free 11.3%
Electric storage batteries	10.2%	Electric light fixtures	11.3%
Misc. electrical apparatus and		2-0001-0 -1800 -100000	11107
parts	10.3%	Electric arc lamps and light bulbs	11.4%
Burglar alarms	10.6%		
		Electric motors and parts - over 1/10 but not	
		over 1 hp	12.5%
		- other	9.3%

J. 7

MISCELLANEOUS ELECTRICAL PRODS Canadian Imports from Offshore





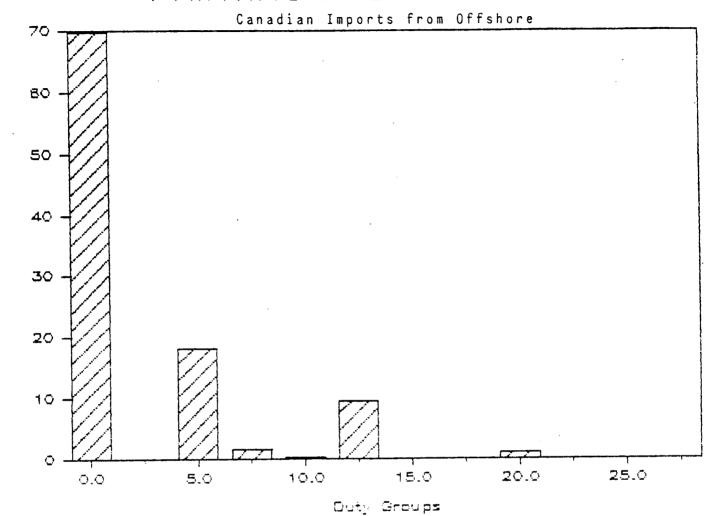
T	. 1		
Examo	1 (es	

Books, periodicals and pamphlets	s free *	Bank notes, cheques, etc.	11.3%
Stamp albums	6.8%	Photographs, drawings, engravings	11.3%
Decals	10.2%	engravings	1103.0
Plans & drawings, n.o.p.	10.2%	Advertising matter n.o.p. (e.g. catalogues)	20.0%

^{*} Conditional on continued exemption for Canada from U.S. manufacturing clause (otherwise 10%)

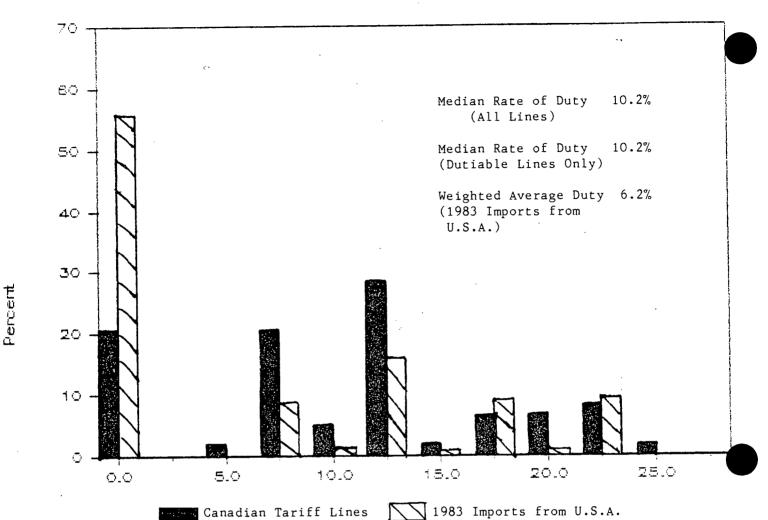
A. 3

PRINTING AND PUBLISHING



Percent

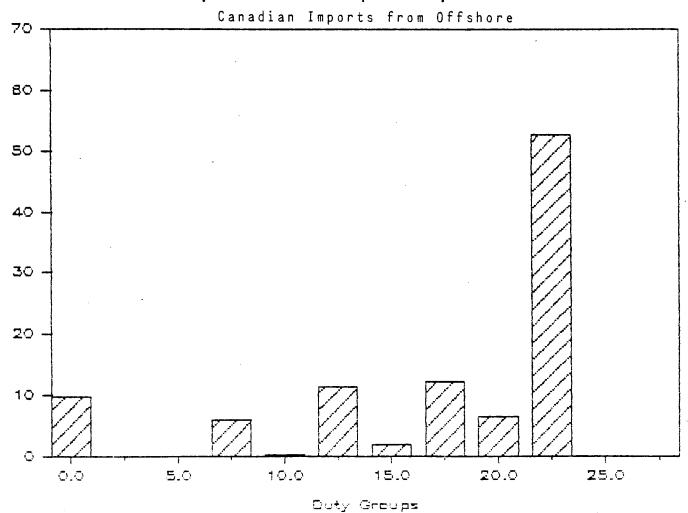
FOOTWEAR, LEATHER, FUR, TRAVEL GOODS



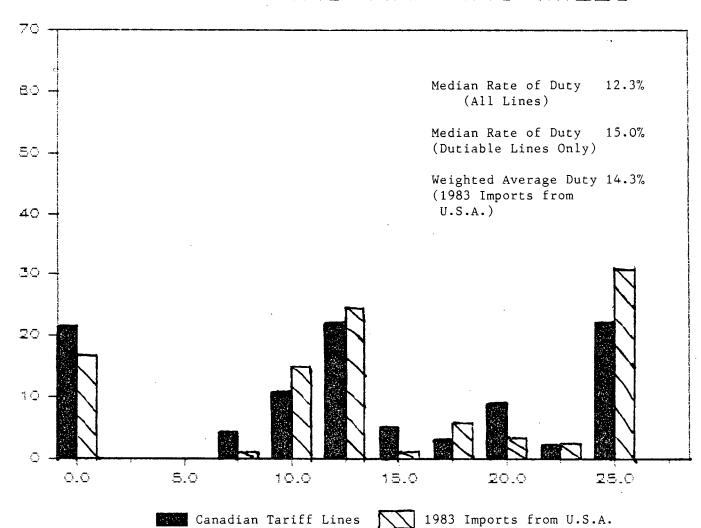
Examples

Raw hides, skins, furskins and pelts	Free	Suitcases, purses	17.5%
and peres		Rubber boots	20.0%
Dressed furskins	5%		
		Canvas shoes with	
Leather, n.o.p.		rubber soles	20.0%
- patent and not further proce	essed		
than tanned	6.8 to 8%	Downhill ski boots	20.0%
- other	10.2%		
		Boots, shoes, slippers,	
Manufactures of leather and		etc., n.o.p.	22.8%
raw hides, n.o.p.	12.5%		
Billfolds, briefcases	15.0%	•	

FOOTWEAR, LEATHER, FUR, TRAVEL GOODS



TEXTILES AND KNITTING MILLS

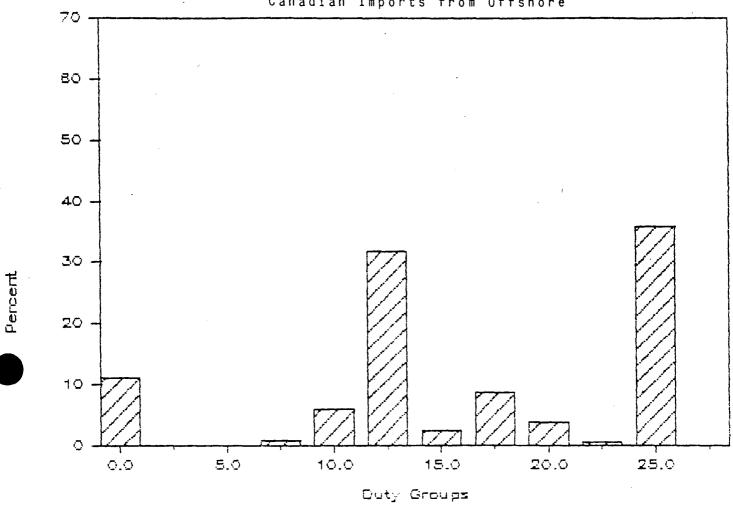


Examples

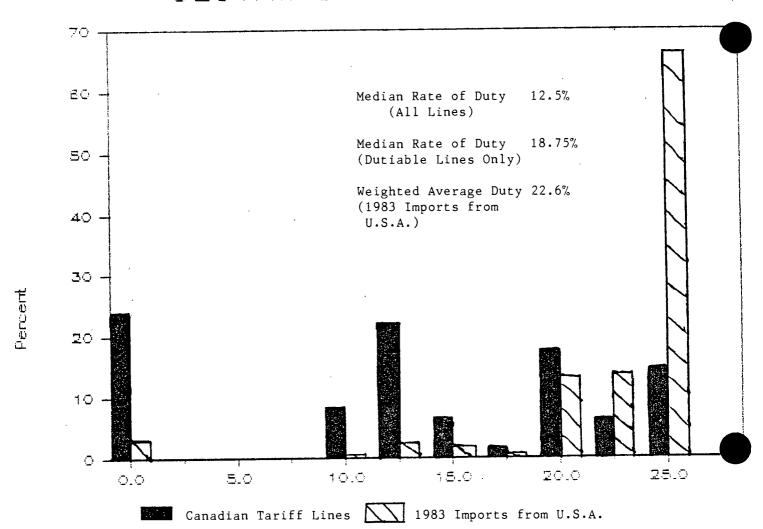
Percent

Raw cotton, raw wool & hair	free	Cotton woven fabrics, - bleached, mercerized	
Silk yarns, woven silk fabric	free	or coloured, n.o.p. - other, n.o.p.	17.5% 15%
Man-made fibres, n.o.p.	8.5%	- other, mosp.	1 3 /6
		Vegetable fibre cordage	20.0%
Linoleum	10%		00.0%
Cotton yarns, n.o.p.	12.5%	Carpets, n.o.p.	20.0%
ootton yarns, mo.p.	12.5%	Rugs and blankets,	
Fibre glass tire fabrics	15.1%	except cotton	22.5%
		Coated fabrics, not	
		man-made or glass	22.5%
		Wool woven fabrics	25.0%

TEXTILES AND KNITTING MILLS Canadian Imports from Offshore



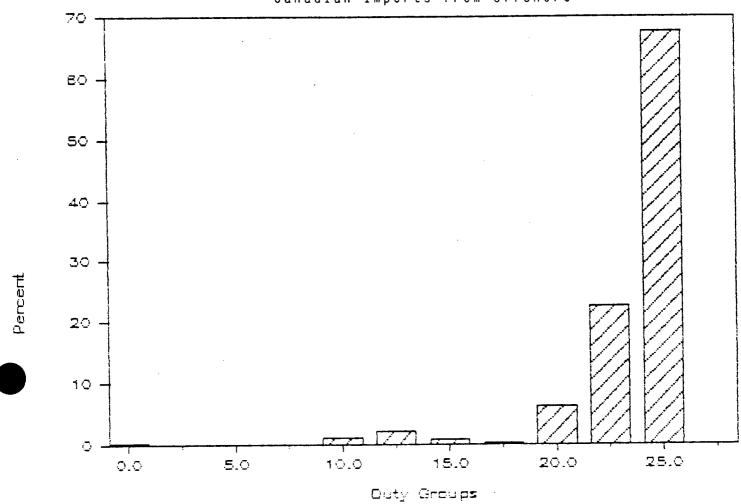
CLOTHING AND ACCESSORIES



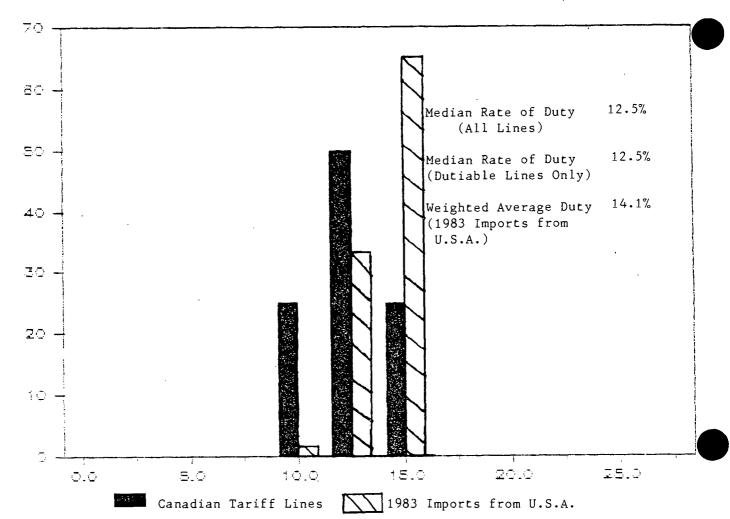
Examples

Wool and fur felt hoods and shapes, for hat manufactures, and hatters' furs	Free		20% + 40¢/ ı pair
Developing countries' handicraft clothing, certified	Free	Leather garments	22.5%
Saris	9.2%	Rubber clothing	22.5%
Kid gloves, n.o.p.	11.3%	Cotton clothing, except men's ski jackets	22.5%
Fur coats and hats	12.3%	Knitted garments	25%
Hats, n.o.p.	20%	Wool clothing	25%
		Man-made fibre wearing apparel	25%

CLOTHING AND ACCESSORIES . Canadian Imports from Offshore



FURNITURE AND FIXTURES



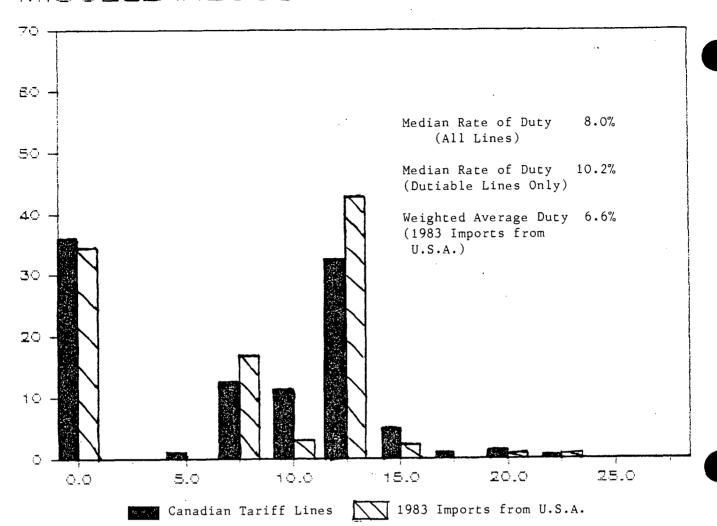
Examples

Dental chairs	free
<pre>Metal furniture: hospital other</pre>	10% 12.5%
Wood and upholstered furniture, n.o.p.	15%
Mattresses	15%

(5. °)

Percent.

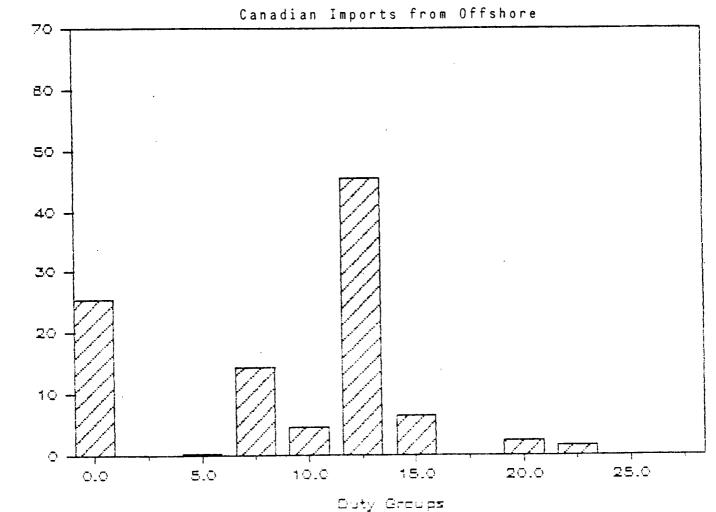
MISCELLANEOUS MANUFACTURED GOODS




Examp	100
LXAUL	TES

Misc. musical instruments	Free	Pots and pans	10.2%
Gelatin capsules	Free	Watches	11.3%
Fish hooks	6.8%	Tableware of China, earthware, etc.	11.3%
Recording tapes: - blank - other (incl. audio-visual	6.8%	Glass tableware: - crystal	11.3%
recordings)	11.3%	- other	20.0%
Cameras, n.o.p.	7.5%	Golf balls	12.3%
16 mm unexposed movie film	9.2%	Bicycles	13.2% *
•		Cutlery, scissors, brooms	17.5%
Final implementation Jan. 1, 1990		Ice and roller skates with boots attached	22.5%

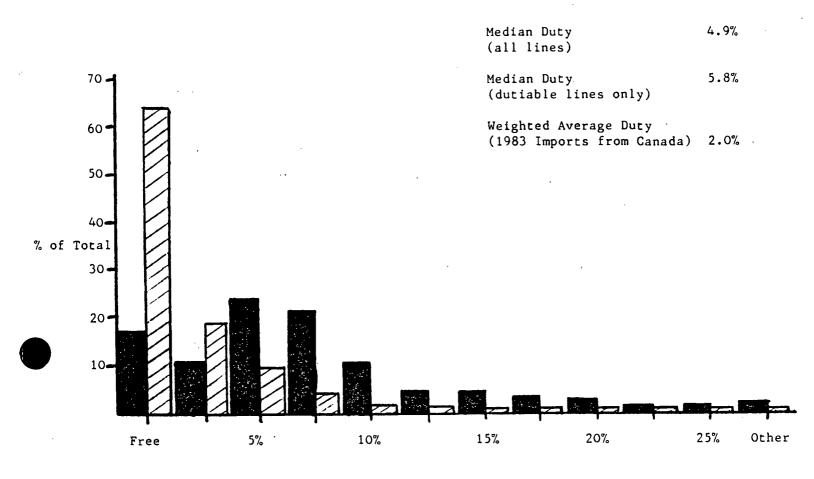
MISCELLANEOUS MANUFACTURED GOODS



Percent



USA TARIFF PROFILE

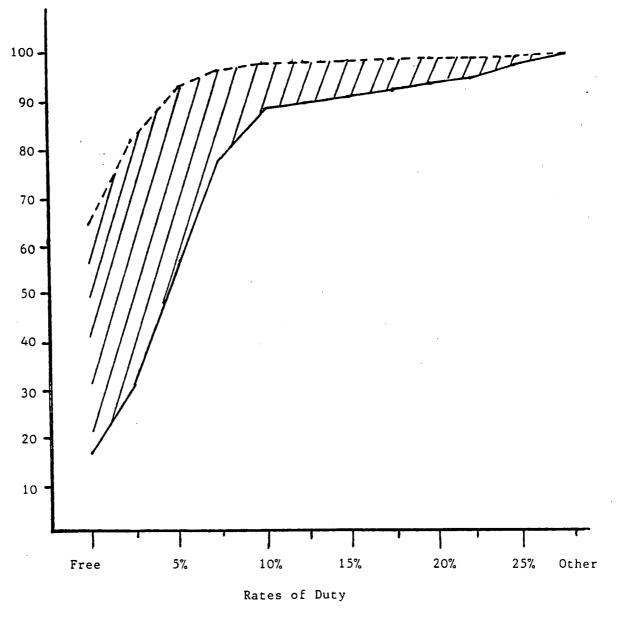


TSUSA Lines



1983 USA Imports from Canada

* Note: Does not include tariff lines relevant to trade under the Canada/USA Automotive Products Agreement. % of Total



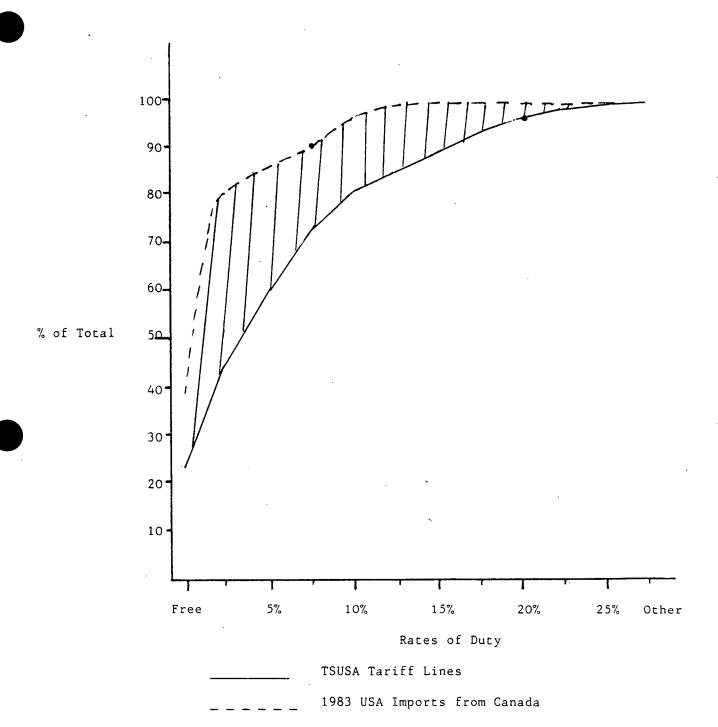
TSUSA Tariff Lines

.____ 1983 USA Imports from Canada

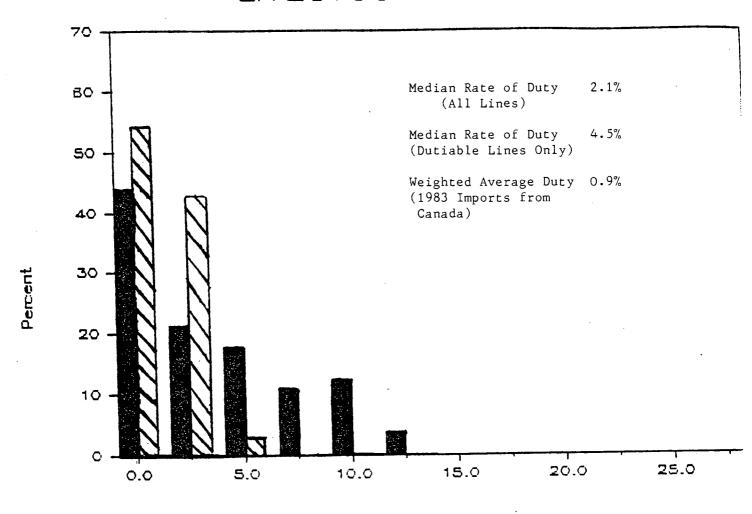
· I - AGRICULTURE AND FOOD PRODUCTS

This section includes bar graphs for the following sectors:

- . Livestock and Meat
- . Dairy Products
- . Poultry and Poultry Products.
- . Grains and Oilseeds Products
- . Fruits and Vegetables
- . Seeds for Sowing, Nursery Stock
- . Food Processing, Sugar, etc.
- . Alcoholic Beverages and Tobacco
- . Miscellaneous Animal and Vegetable Products



LIVESTOCK AND MEAT



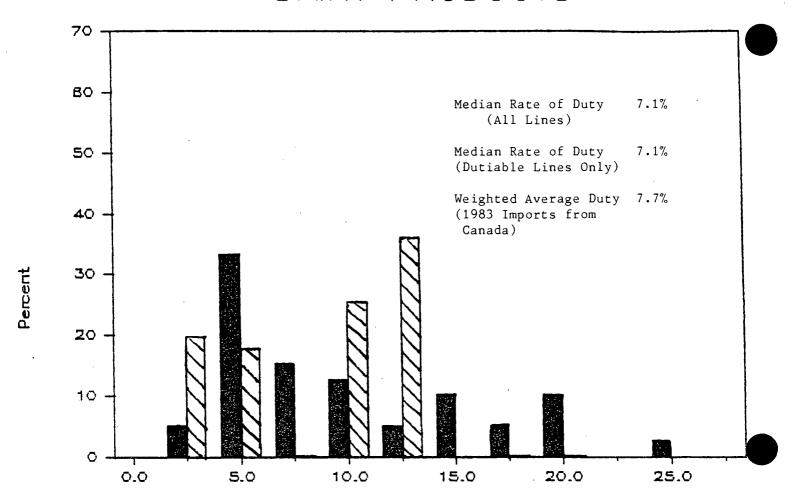
1983 U.S. Imports from Canada

Examples

Cattle for breeding	Free	Fresh chilled, frozen beef	2¢/1b
Fresh, chilled, frozen pork	Free	Certified box beef	4%
Tallow	0.43¢/1b	Other box beef	10%
Slaughter Cattle, heavy, ex-quota	1¢/lb	Live swine	Free

U.S. Tariff Lines

DAIRY PRODUCTS



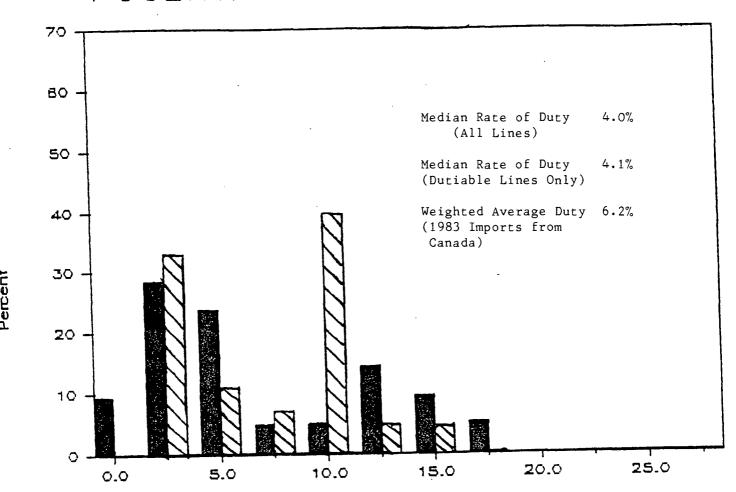
U.S. Tariff Lines 1983 U.S. Imports from Canada

Examples

Fluid milk, tariff quota	2¢/gal	Aged cheddar cheese, not processed	12%
Fluid milk, ex-quota	6.5¢/gal	Yogurt	20%
Miscellaneous cheese	10%	Ice Cream	20%

 ${\hbox{{\hbox{\bf MOTE}}}$:}$ Many items also subject to import quota or prohibition (e.g. Canada has no quota allocation for ice cream).

POULTRY AND POULTRY PRODUCTS



U.S. Tariff Lines

 \overline{Z}

1983 U.S. Imports from Canada

Examples

Baby chicks 2¢/each

Eviscerated birds, other than turkeys and chickens

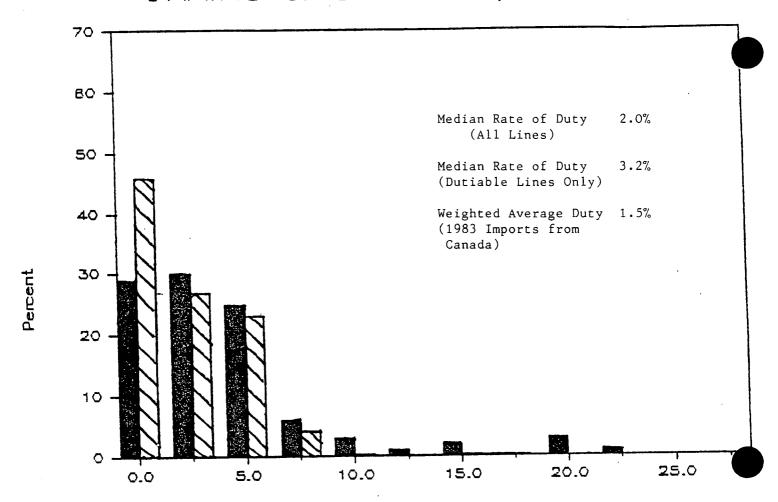
(e.g. quail)

5¢/1b

Poultry eggs

3.5¢/doz

GRAINS & OILSEEDS, PRODUCIS

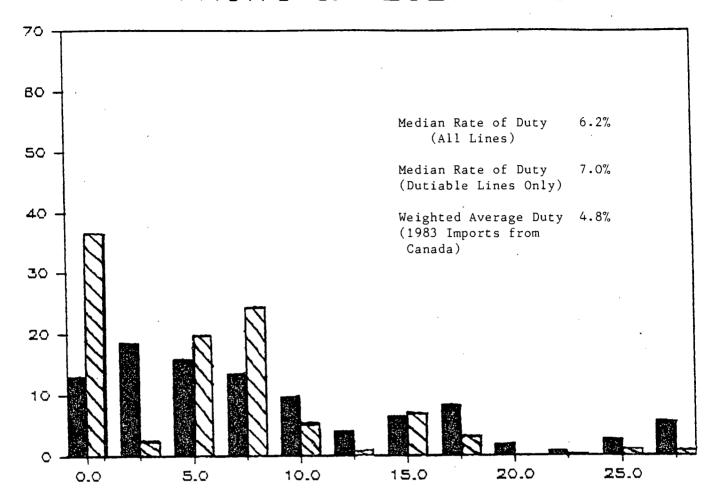


U.S. Tariff Lines 1983 U.S. Imports from Canada

Examples

Oats, rye	Free	Malting barley	5¢/bushel
Brewers ' malts, etc.	Free	Barley malt	30¢/100 lbs
Rapeseed oil for rubber substitutes and lube oil	Free	Soybean oil-cake and meal	0.3¢/1b
Rapeseed	0.4¢/lb	Wheat gluten	4%
Rapeseed oil for food use	2.4¢/1b		

FRUITS & VEGETABLES



 $A^{(n)} =$

U.S. Tariff Lines

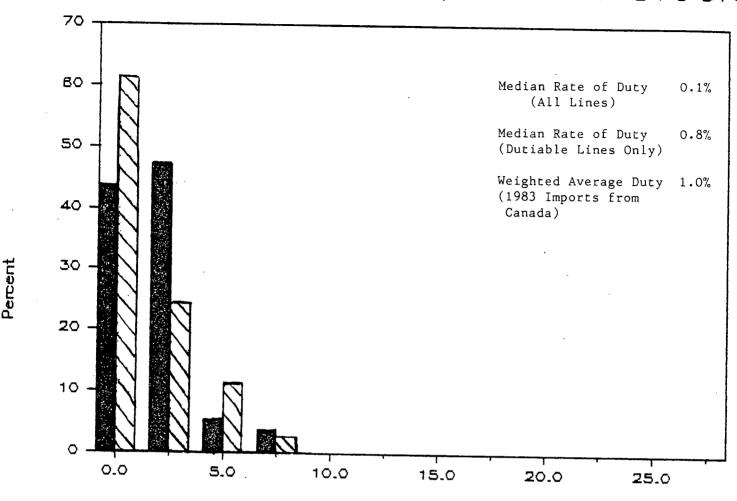
 \Box

1983 U.S. Imports from Canada

Examples

Fresh loganberries, raspberries during summer months; frozen blueberries	Free	Frozen raspberries	7%
Turnips and rutabagas	Free	Fresh, chilled, frozen vegetables, n.s.p.f. (e.g., broccoli, asparagus)	25%
Table potatoes, seed potatoes	35¢/1001bs	Dried Garlic	35%
Carrots, except baby carrots	0.5¢/1b		
Canned mushrooms	3.2¢/lb on drained wei + 10%		

SEEDS FOR SOWING, NURSERY STOCK



.....

U.S. Tariff Lines

ZZ

1983 U.S. Imports from Canada

Examples

Red clover seeds

Free

Bulbs, tubers, etc., soil

attached

2.2%

Creeping red fescue seeds

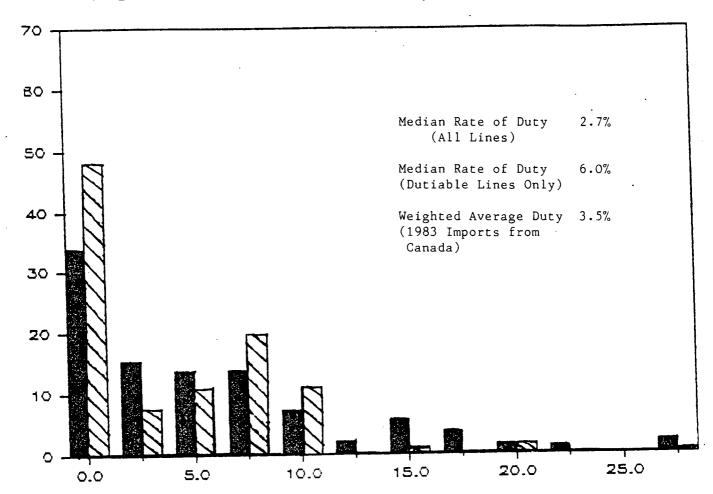
Free

Other live plants,

soil attached

3.0%

FOOD PROCESSING, SUGAR, ETC



U.S. Tariff Lines

ZZ

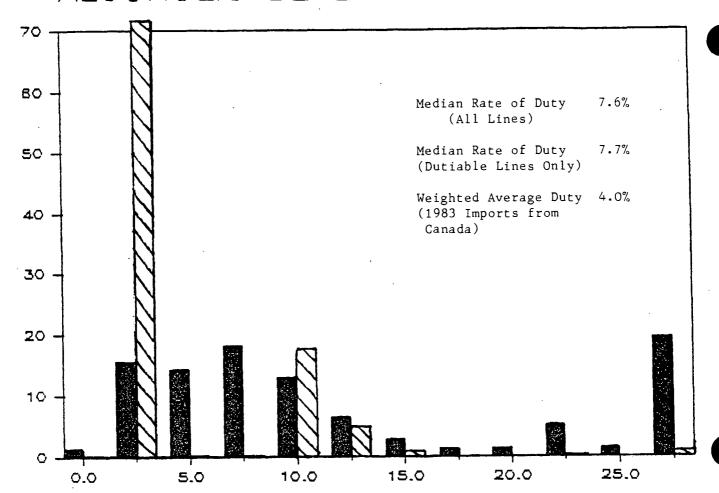
1983 U.S. Imports from Canada

F	1	_	_
Examp	T	е	S

Apple juice	Free	Sweetened chocolate, exc large bars/blocks	ept 5%
Biscuits, cakes, baked goods	Free	Confectionery, candy	7%
Maple Syrup	Free	Prepared sauces	7.5%
Whole mustard seeds and ground or prepared mustard	Free	Reconstituted orange juice	35¢/gal
Tea, crude or prepared	Free*	Miscellaneous edible preparations (includes products subject to quota on sugar content)	10%

^{*} Except that packaging materials are dutiable.

ALCOHOLIC BEVERAGES & TOBACCO



.

U.S. Tariff Lines

 \square

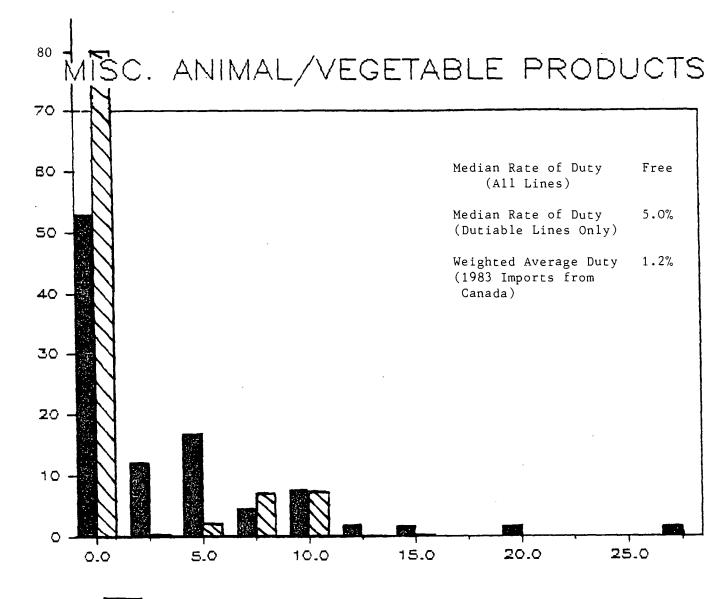
1983 U.S. Imports from Canada

Examples

3¢/gal.6¢/gal. Cider Beer 50¢/p.g. Bottled gin Whisky, except scotch or irish 25¢/p.g. 50¢/p.g. Bottled vodka Liqueurs, etc. - not over \$7.75/gal. \$2.50/p.g. over \$7.75/gal. 50¢/p.g. Smoking tobacco, manufactured 17.5¢/1b

NOTE: There are additional excise taxes applicable equally to imports and domestic goods

p.g.: proof gallon



U.S. Tariff Lines

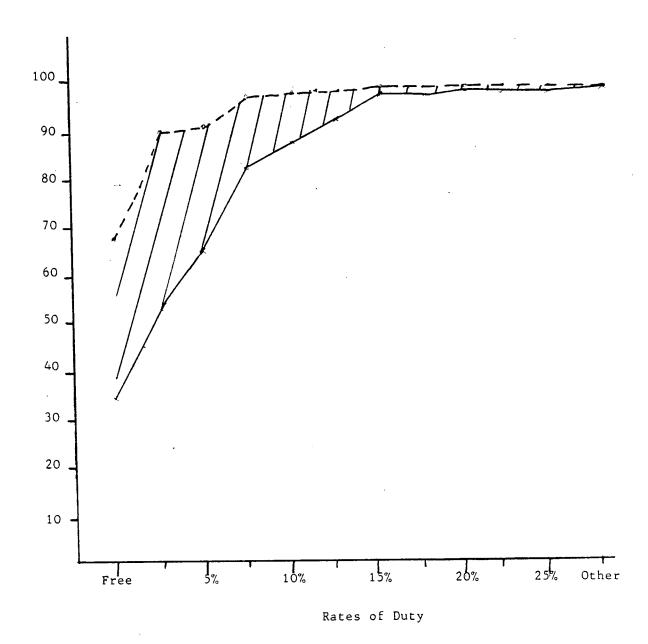
1983 U.S. Imports from Canada

Examples

Christmas trees	Free
Natural sausage casings	Free
Peat moss	Free
Feathers and down	7.5%
Miscellaneous cut flowers	8.0%

II - FISH AND FISH PRODUCTS

% of Total

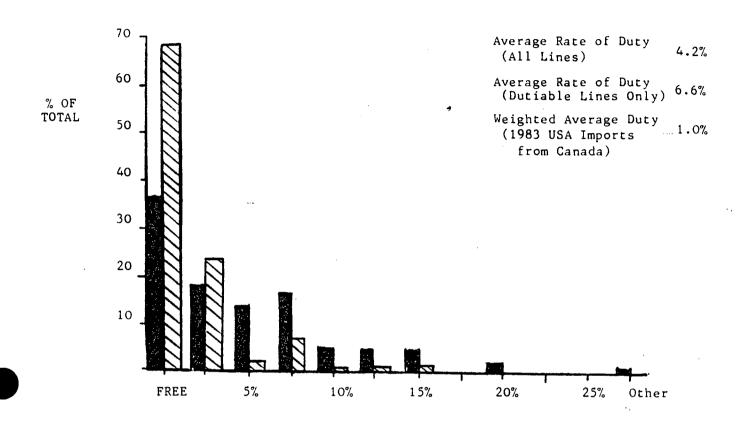


TSUSA Tariff Lines

1983 USA Imports from Canada

TARIFF PROFILE -- USA

FISH AND FISH PRODUCTS





1983 USA Imports from Canada



USA Tariff Lines

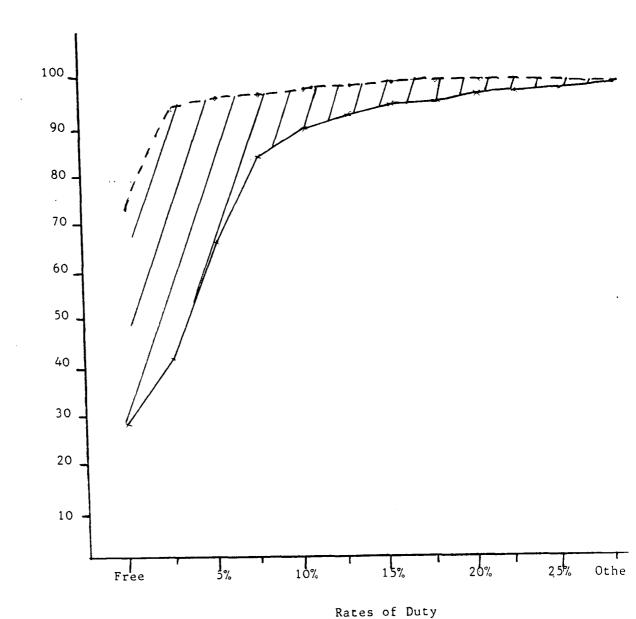
Examples

Fresh, chilled, frozen smelts, herring, cod, haddock, halibut, salmon, mackerel, freshwater fish	FREE	Canned kippered herring Smoked salmon Canned salmon not in oil	4% 5% 6%
Fish blocks	FREE	Fresh, chilled frozen	U :
·	·	crabmeat	7.5%
Groundfish fillets	1.875¢/lb		
Other fillets	FREE	Fish sticks, battered or breaded products, not cooked or in oil	10%
Lobsters, scallops, shrimp, abalone, etc.		Other fish sticks, etc.	15%,
whether or not processed	FREE	Tuna, canned in oil	357

III - ENERGY AND RESOURCE BASED PRODUCTS

This section includes bar graphs for the following sectors:

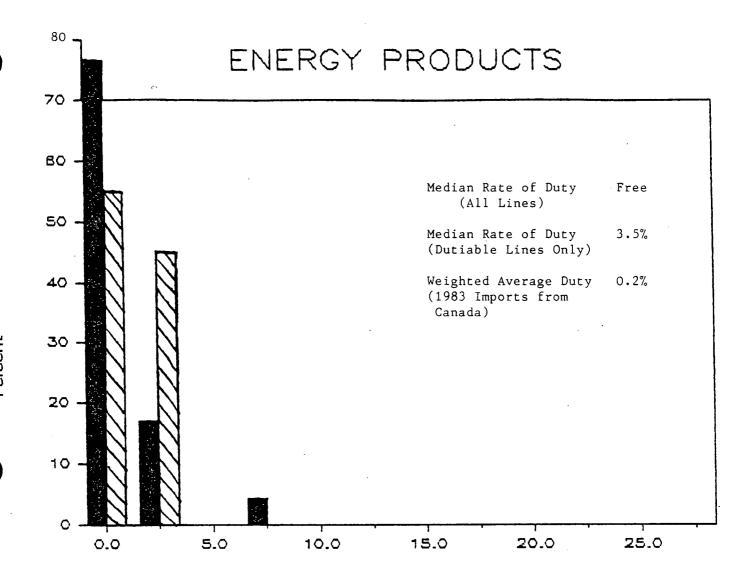
- . Energy Products
- . Non-ferrous Metals and Ores
- . Non-metallic Minerals (including Glass)
- . Wood and Wood Products
- . Pulp and Paper
- . Petrochemicals



TSUSA Tariff Lines

1983 USA Imports from Canada

% of Total



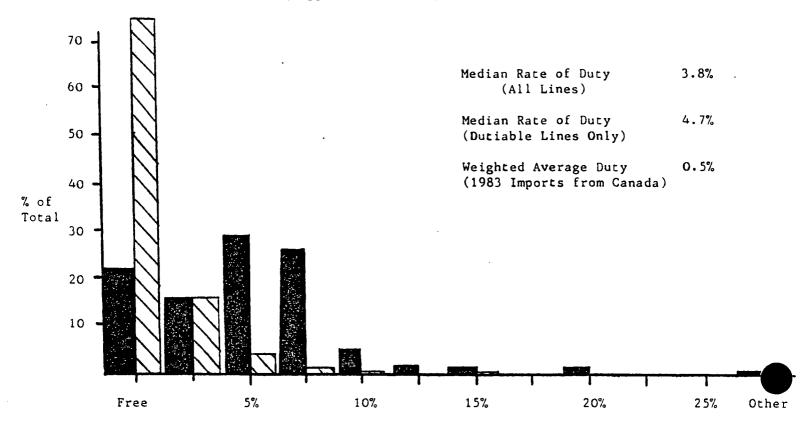
U.S. Tariff Lines

1983 U.S. Imports from Canada

Benzene, Toluene, Xylene	Free	Crude Petroleum - under 25 [°] API - over 25 [°] API	0.125¢/gal 0.250¢/gal
Uranium oxide, other uranium salts	Free	Motor fuel	1.25¢/gal
Natural gas	Free	Lube oils	2¢/gal
Coal	Free		
Asphalt	Free		

TARIFF PROFILE - USA

NON-FERROUS METALS AND MINERALS





TSUS Tariff Lines

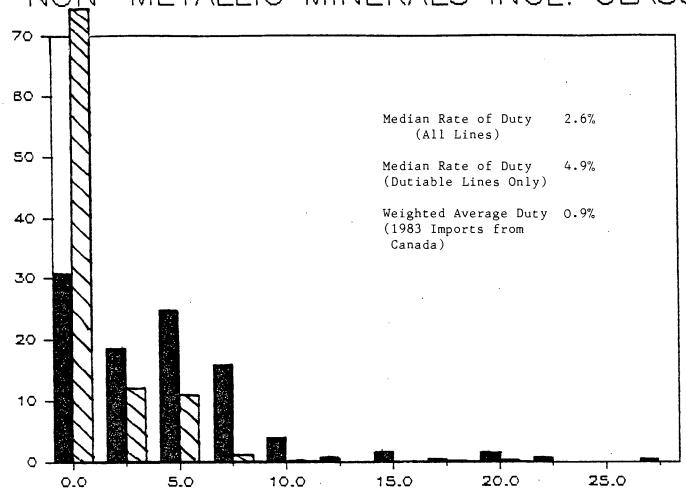
7777

1983 USA Imports from Canada

EXAMPLES

Copper & other ores	Free	Lead ingot	3.5%
Unwrought aluminum		Copper Wire, bars	4%
and most alloys	Free	Tungsten ore	17¢/lb tungsten content
Unwrought copper	1%	Zinc alloy ingot	19%
Copper tubes,		Wrought titanium	19%
seamless	1.5%		
Zinc ingot	1.5%		
Brass bars, rods,			
sheet	1.9%		

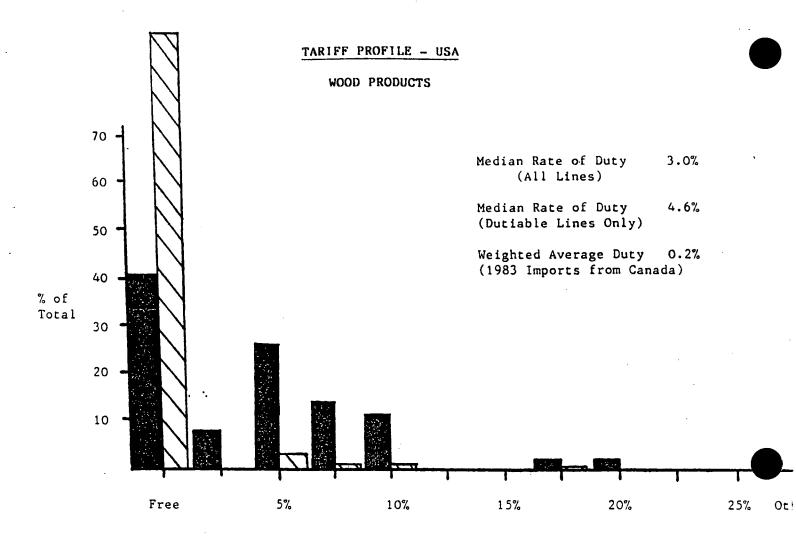
NON-METALLIC MINERALS INCL. GLASS



U.S. Tariff Lines

1983 U.S. Imports from Canada

Asbestos and other asbestos articles, except pipe & tubes	Free	Toughened glass, except OEM automotive	6.2%
Glass bottles	Free	Glass beads (reflective, etc), 1 mm or under in diameter	17.5%
Gypsum Wallboard	2.4%	Glazed ceramic tiles	19.0%
Sandpaper (Concrete articles, except tiles	2.5% 4.9%	White, non-staining portland cement	1¢/100 lbs
Fiberglass and products	6.2%		



1. 134.45

TSUS Tariff Lines

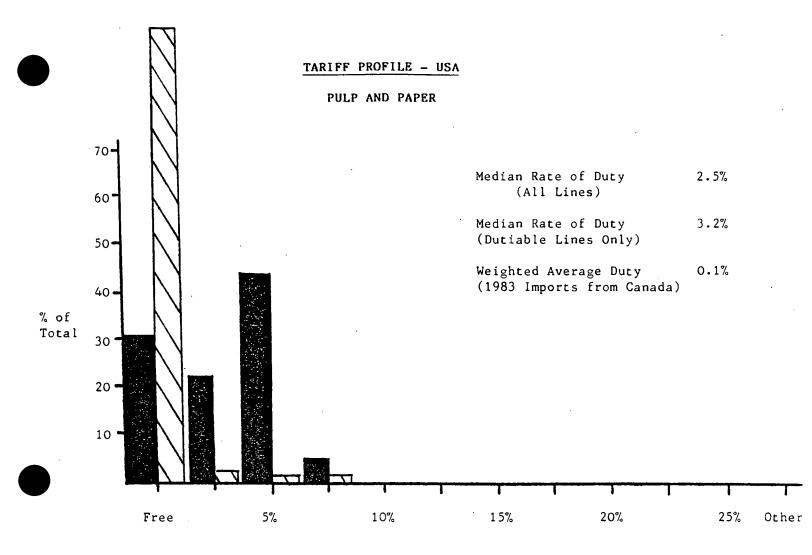
1983 USA Imports from Canada

EXAMPLES

decoratives

4.5%

Wood chips, logs,		Wood Doors	7.5%
poles, piles,		Ice cream and	
posts, fencing,		similar sticks	8%
shingles, shakes	Free	Louvered wood	
Softwood and		screens, shutters,	
hardwood lumber	Free	etc.	16-2/3%
Particleboard	4%	Softwood plywood,	
Wood moldings,		rough	20%
carvings,			



elle i jar

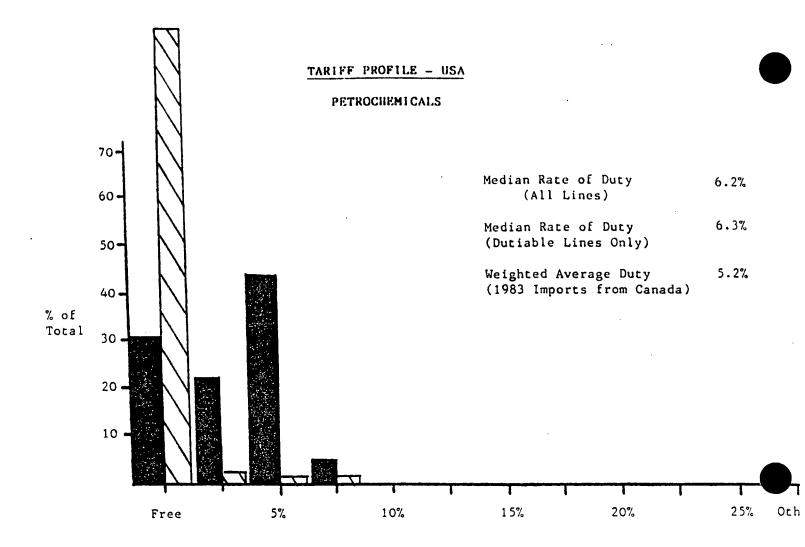
TSUS Tariff Lines

 $\Box \Box \Box$

1983 USA Imports from Canada

EXAMPLES

Pulp	Free	Writing paper, bulk	2.4%
Newsprint	Free	Coated printing	
Book & printing		paper, bulk	2.5%
paper, bulk	Free	Paper towels, tissues,	
Containerboard and		napkins, etc. cut to	
other påperboard		size	3%
(e.g. boxboard,		Corrugating medium,	
linerboard)	Free	semi-chemical	4%
Wall paper	Free	•	



TSUS Tariff Lines

 $\tau = \tau = \tau$

1983 USA Imports from Canada

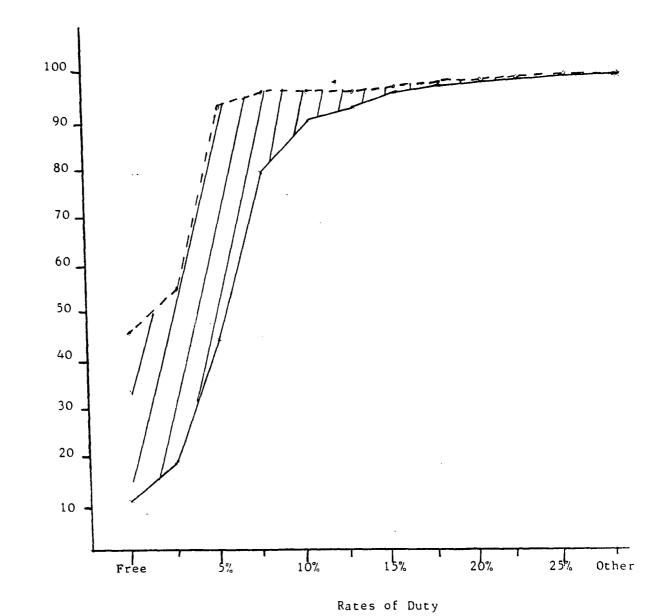
EXAMPLES

Methanol - fuel use	Free	Polystyrene resins	0.4¢/1b + 9.2%
Ethylene, butylene,		PVC resins	10.1%
propylene, butadien	e Free	Ethylene glycol	12.0%
Synthetic rubber	Free	Polyethylene resins	12.5%
Ethylene Dichloride	0.6¢/1b + 3%	Methanol - other	18%
Styrene	7.4%		

IV - FABRICATING AND MANUFACTURING

This section includes bar graphs for the following sectors:

- . Rubber, Chemicals (excluding Petrochemicals) and Plastics
- . Iron and Steel
- . Metal Fabricating
- . Machinery
- . Motor Vehicles and Parts
- . Aircraft
- . Shipbuilding
- . Rolling Stock (including Urban Transit)
- . Telecommunications
- . Computers and Related Business Equipment
- . Scientific, Medical and Related Apparatus
- . Electrical Generation and Transmission Equipment
- . Appliances
- . Consumer Electronics
- . Miscellaneous Electrical Goods
- . Printing and Publishing
- . Footwear, Leather, Furs, Travel Goods
- . Textiles and Knitting Mills
- . Clothing and Accessories
- . Furniture and Fixtures
- . Miscellaneous Manufactured Goods

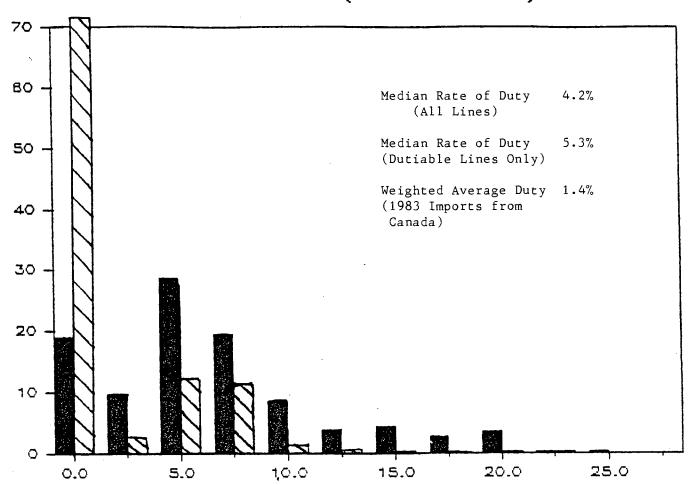


TSUSA Tariff Lines

1983 USA Imports from Canada

% of Total

RUBBER, CHEMICAL (EX PETRO) & PLASTIC



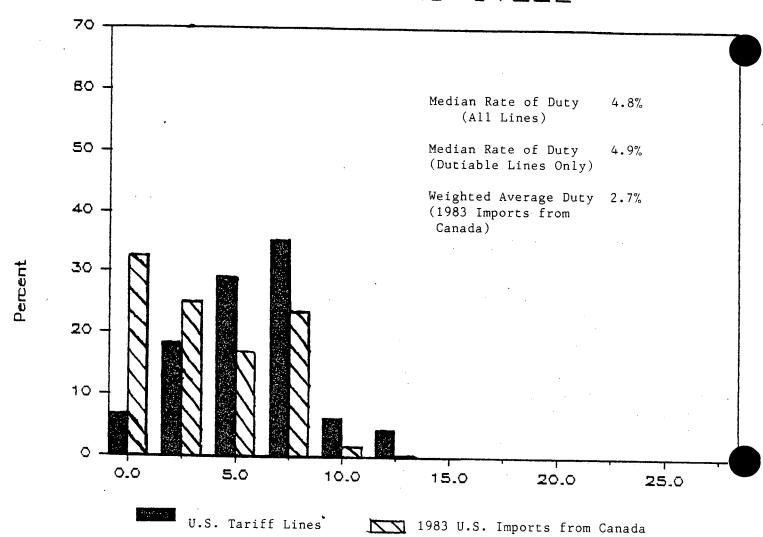
U.S. Tariff Lines

 \square

1983 U.S. Imports from Canada

· ·			
Chlorine, sulfur, hydrofluoric acid, ammonium nitrate, calcium carbide, sodium chlorate, sodium hydroxide	Free	Cosmetic, toilet preparations, no alcohol	4.9%
TNT and most other explosives	Free	Plastic-based benzenoid paints and enamels	5.9%
Sera, vaccines, antitoxins, etc.	Free	Titanium dioxide, pigment	6%
Fertilizers, including mixed	Free	Vanillin	8.5%
Plastic film and sheet	4.2%	Fungicides, benzenoid	11.1%

IRON AND STEEL

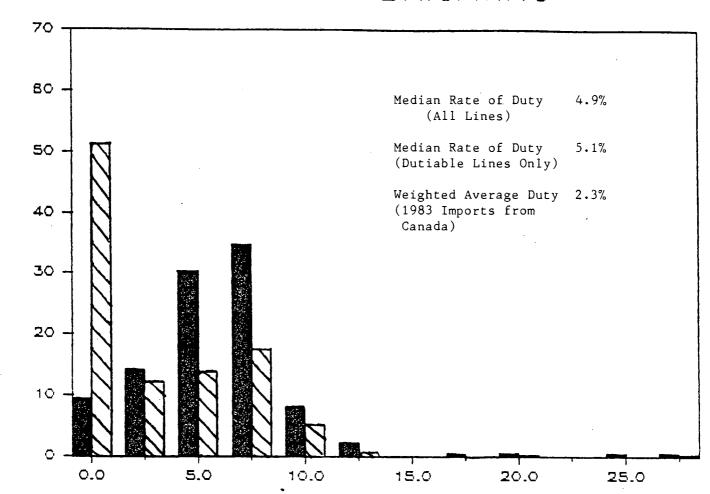


Examples

Iron ore, iron and steel scrap, pig iron, sponge iron & powders	Free	Wire rods, carbon steel	1.9%
Carbon steel seemless pipe and tube	0.5%	Carbon steel blooms, billets, slabs	4.2%
Carbon steel angles/shapes/ sections	0.9%	Carbon steel plate, hot rolled	6%
Carbon steel pipe/tube, welded etc., large diameter	1.9%	Pipe fittings, except cast iron	6.2%
· ·		Hot formed alloy steel bars, n.e.s.	6% + additional duties on alloys

NOTE: Specialty steel quotas ("escape clause") are in effect for most alloy items.

METAL FABRICATING



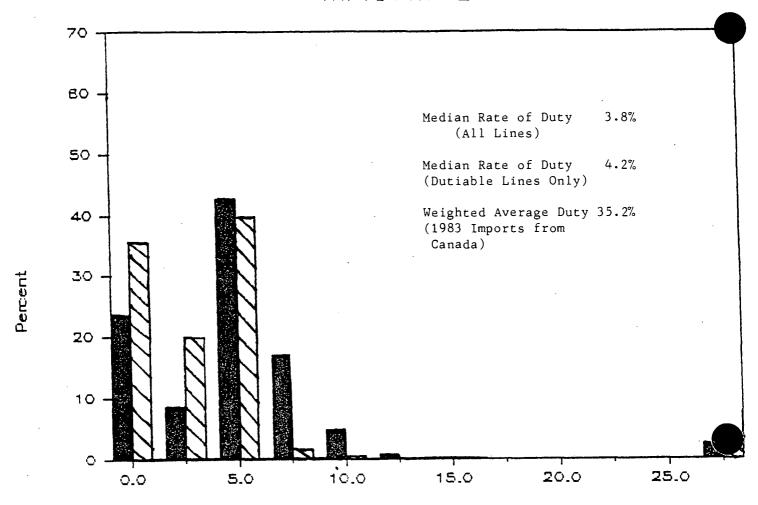
U.S. Tariff Lines

1983 U.S. Imports from Canada

Examp:	les
--------	-----

Metal coins	Free	Doorlocks, etc.	5.7%
Cast iron articles	Free	Miscellaneous metal building parts	5.7%
Iron and steel brads, nails, tacks, etc.	0.5%	Chain saw blades	7.2%
Nuts and bolts	0.7%	Screws, except small diameter	9.5%
Steel posts, beams, girders	2.4%	Magnesium articles, n.e.s.	3.5% + 6.7¢/lb on magnesium content

MACHINERY



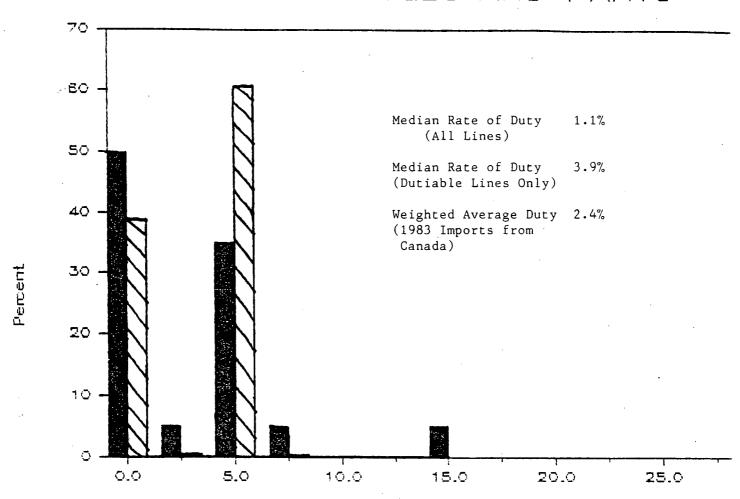
U.S. Tariff Lines



1983 U.S. Imports from Canada

Agricultural machinery & parts	Free	Pumps and parts, other than papermaking machine and vehicle pumps	3%
Pulp & Paper machines & parts	Free	Rubber, plastic machinery, plastic machine molds	3.9%
Backhoes, cranes, hoists, etc	2.0%	Steam turbines & parts	7.5%
Chainsaws and parts	2.5%	Taps, cocks, valves, iron & steel, hand operated	8%
Ore processing machinery	2.9%	Ball bearings and parts	11%

MOTOR VEHICLES AND PARTS



U.S. Tariff Lines



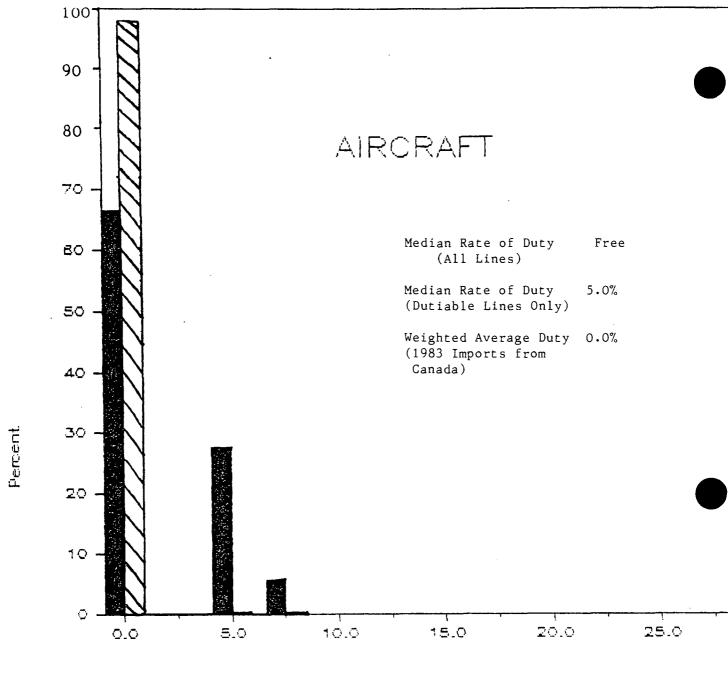
1983 U.S. Imports from Canada

Examples

Agricultural tractors	Free	Other special purpose vehicles (eg mobile cranes, wreckers, concrete mixers)	3.7%
Agricultural tires	Free	Other tires	4%
Fork lift trucks, off highway trucks, etc	Free	Fire engines	5.3%
Automotive parts, not OEM	3.1%	Trucks	8.5%

^{*} Temporarily increased to 25% (Section 252, T.E.A. 1962)

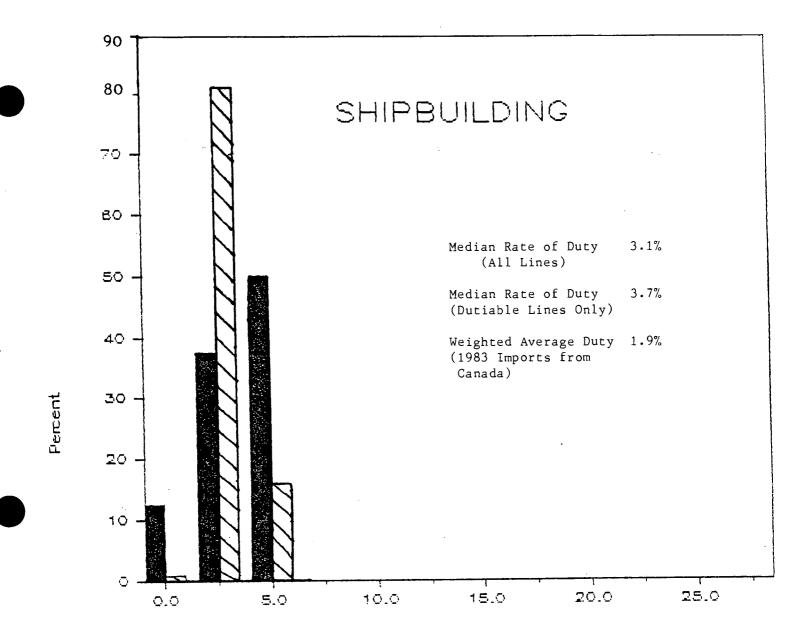
NOTE: Trade under the Canada/USA Automotive Products Agreement is not included.



U.S. Tariff Lines

1983 U.S. Imports from Canada

Aircraft engines for civil aircraft	Free	Flight simulators and parts	Free
Civil aircraft engine parts	Free	Spacecraft	3.7%
Civil aircraft and parts	Free	Parachutes & parts	6%



U.S. Tariff Lines

1983 U.S. Imports from Canada

Examples

Yachts, pleasure boats

1.5%

Canoes, racing shells non-powered boats

4%

Buoys, beacons, floating

Parts

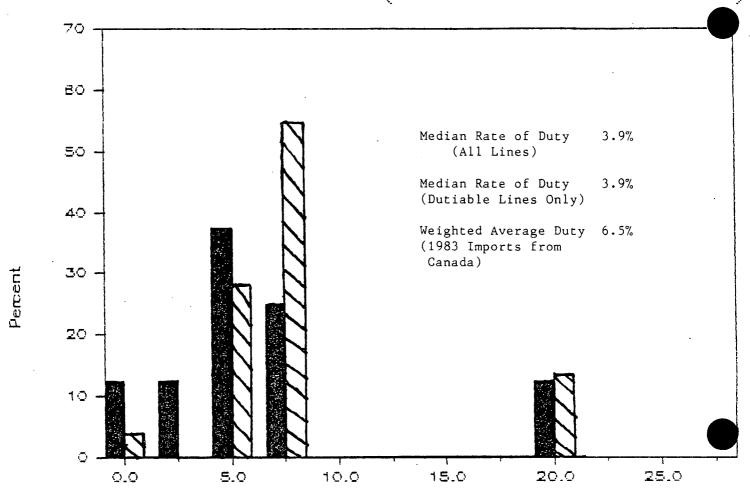
4.2%

structures (except vessels)

3.8%

NOTE: Ships are considered "intangibles", not subject to the TSUS. The "Jones Act" prohibits the use of foreign built vessels in U.S.A. coastal trade. Elective repairs to U.S.A. vessels, done abroad, are subject to a duty of 50% on the value of the repairs.

ROLLING STOCK (INCL URBAN TRANS)



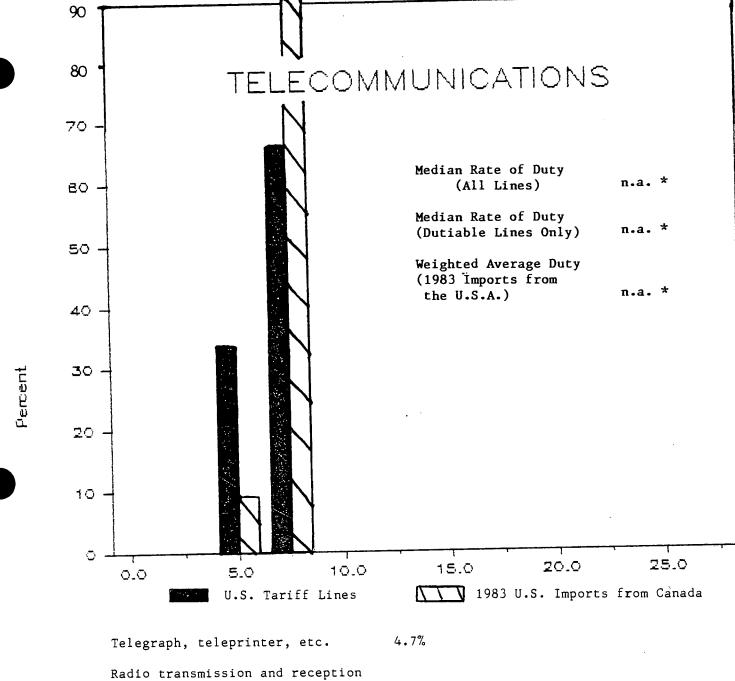
April 19 Page

U.S. Tariff Lines

 ∇Z

1983 U.S. Imports from Canada

Wheels and parts	Free	Rail car parts, n.e.s.	5.5%
Workshops, cranes and other service vehicles	3.7%	Rail cars	18.0%
Other parts, n.e.s.	3.9%		



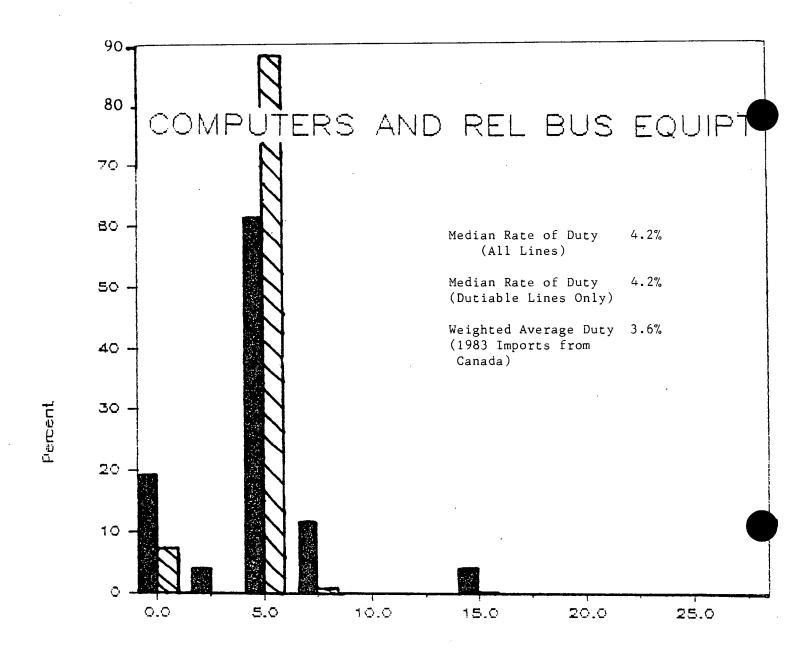
Radio transmission and reception apparatus, n.e.s.

6.0%

Telephone apparatus & parts

8.5% *

(*) Bar graph above inadvertently omits this item.



U.S. Tariff Lines

 \overline{Z}

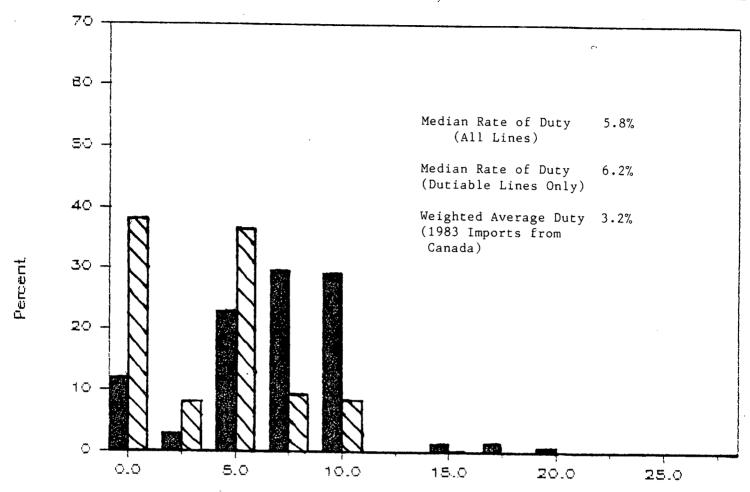
1983 U.S. Imports from Canada

Examples

Non automatic typewriters	Free	Computers, calculators, etc.	3.9%
Other typewriters	2.2%	Business machine parts	3.9%
Other office machines, e.g. copiers	3.7%	Diodes, rectifiers	4.2%

 $\overline{\text{NOTE}}$: In November 1985, the USA, Japan and Canada have agreed to eliminate tariffs on computer parts and semiconductors on an MFN basis. As these rates are GATT un-bound, the actual post-Tokyo Round rates have been used in the above graph.

SCIENTIFIC, MEDICAL/REL. APPARATUS



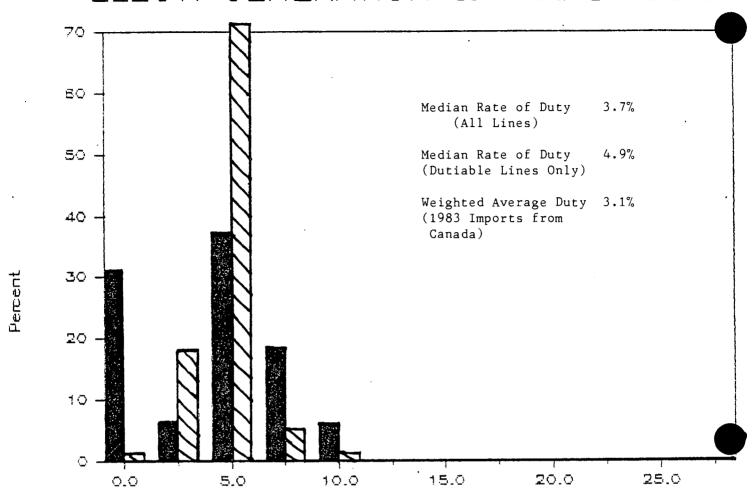
U.S. Tariff Lines

ZZ

1983 U.S. Imports from Canada

Automatic flight control instruments for civil aircraft	Free	Radar, navigation aid apparatus -except civil aircraft -for civil aircraft	4.9% free
Miscellaneous navigational instruments and parts	Free	Dental burs	6.2%
X-ray apparatus	2.1%	Eyeglasses, frames and parts	7.2%
Miscellaneous electrical measuring, testing apparatus	4.9%	Fiber optics	8.4%
		Optical measuring, testing and medical instruments and parts	10.0%

ELECT. GENERATION & TRANSMISSION



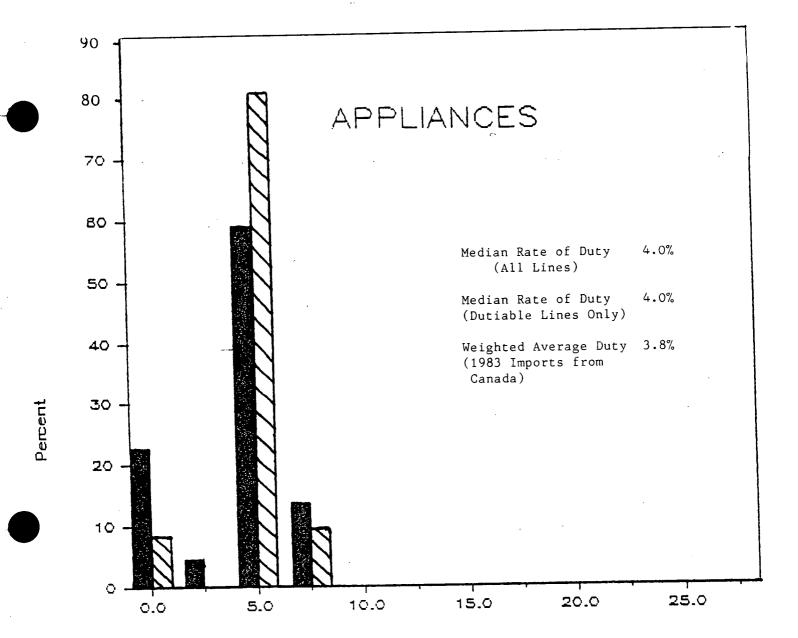
164 15

U.S. Tariff Lines

7

1983 U.S. Imports from Canada

Large transformers	2.4%	Insulated wire and cables, other than copper	4.9%
Generators and sets	3.0%	Insulated wire and cables, copper	5.3%
Electromagnetic chucks, clutches, brakes, etc.	3.2%	Switchgear	5.3%



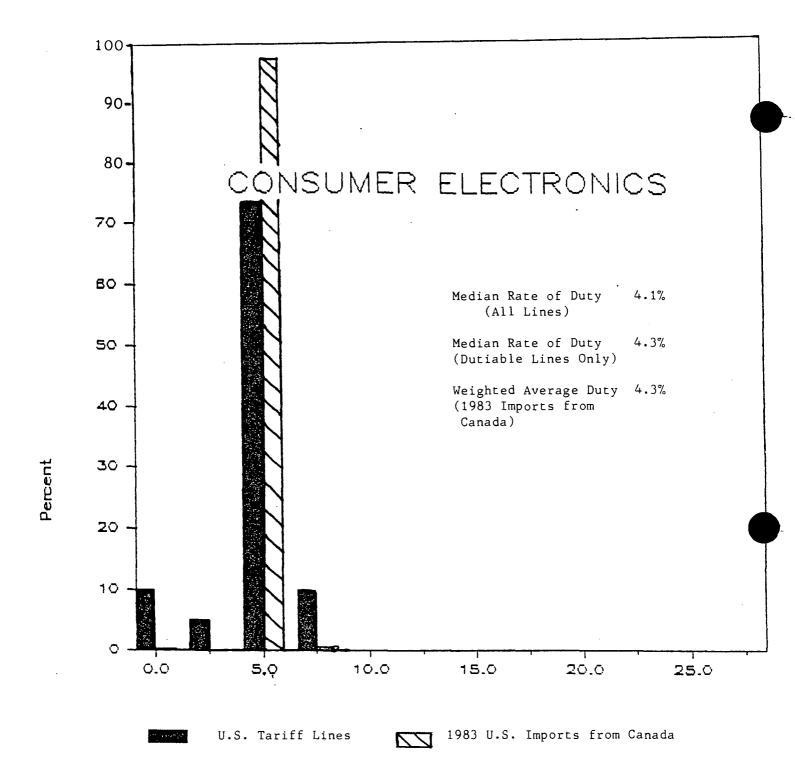
....

U.S. Tariff Lines

 \overline{Z}

1983 U.S. Imports from Canada

Other stoves, ranges and ovens	Free	Microwave ovens	4%
Air conditioners	2.2%	Water heaters	4%
Washing machines	2.8%	Non-electric stoves and parts	4.2%
Refrigerators, freezers	2.9%	Toasters, toaster-ovens, skillets, coffeemakers, etc.	

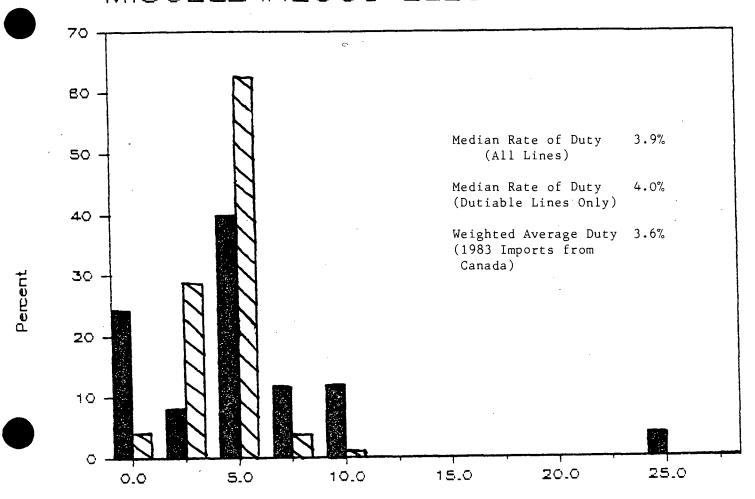


Examples

TV antennae, videotape machines, miscellaneous TV equipment and parts 3.7% Solid state radio sets for vehicles 8% Record players, tape recorders 3.9%

Microphones, loudspeakers, amplifiers, etc. 4.9%

MISCELLANEOUS ELECTRICAL PRODS



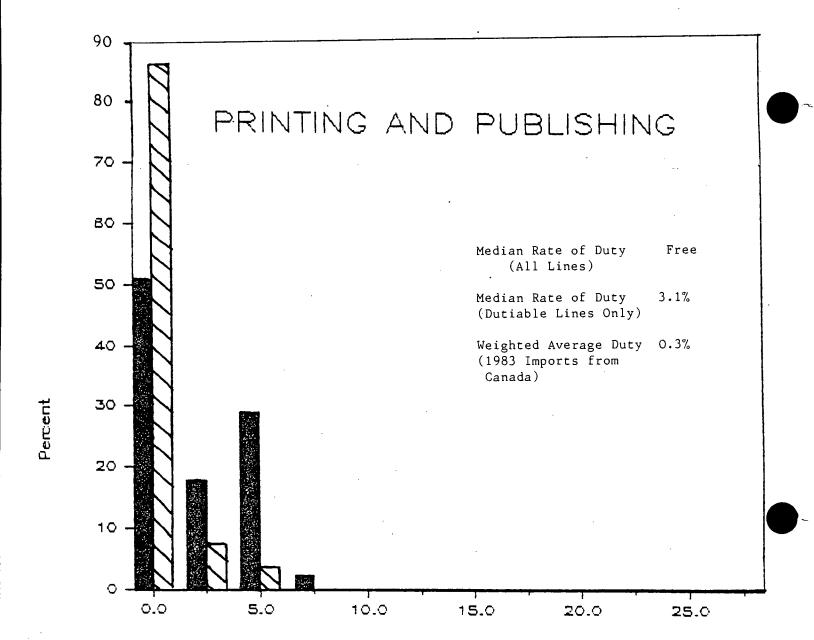
141

U.S. Tariff Lines

 \overline{Z}

1983 U.S. Imports from Canada

Electric motors, -1/10 to 1 HP -over 20, under 200 HP - 200 HP and more	5% Free 4.2%	Dry cell batteries, lead acid batteries, not OEM 5.3%	
Hand-held electric tools	2.2%	Flashlights 25.0%	
Electrical articles n.s.p.f	3.9%		



Sant Property

U.S. Tariff Lines

 \overline{Z}

1983 U.S. Imports from Canada

Examples

Books, newspapers, periodicals, tourist literature, catalogues, price lists, maps, atlases, charts, architectural drawings, engineering plans, etc

:

Authored works, n.s.p.f.

Manifold business forms,

Photos, etchings, wood cuts, etc.

3:1%

Free

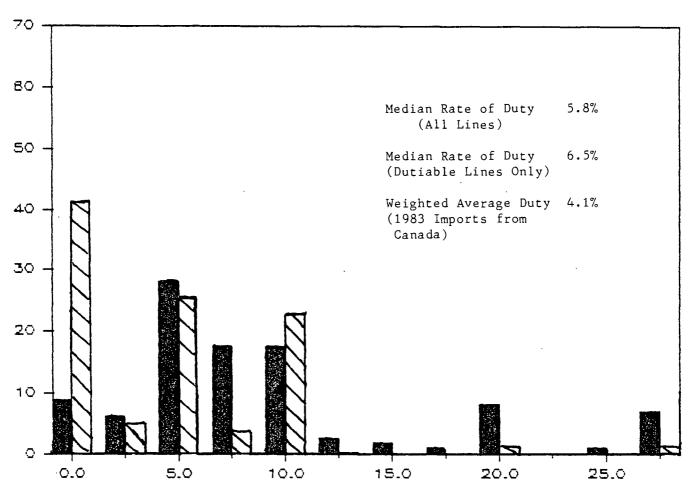
etc. except litho'd

4.9%

1.8%

Litho printed labels, etc 4¢/lb

FOOTWEAR, LEATHER. FUR, TRAVEL GOODS



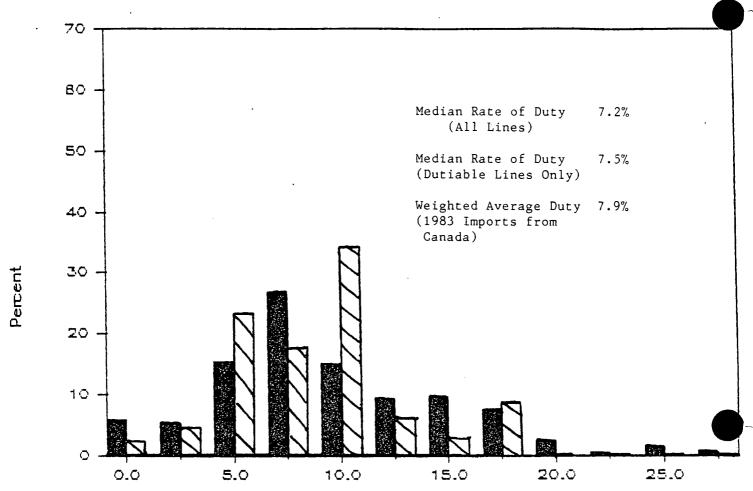
#45 ×

U.S. Tariff Lines

1983 U.S. Imports from Canada

Cattle hides and skins, bovine leather, not fancy; raw		Men's leather footwear, n.s.p.f.	8.5%
furskins	Free		
		Women's and girls'leathe	r
		footwear, n.s.p.f.	10.0%
Dressed furskins, except			
rabbit, etc	2.1%	Miscellaneous footwear	12.5%
Fancy leather, except goat		Metal and plastic flatgo	ods,
and kid	2.4%	luggage, handbags, etc.	
		(eg portable toolboxes)	20%
Footwear with vinyl uppers and			
rubber soles	6.0%	Rubber hunting boots,	
		galoshes, rainwear,	37.5%
Leather flatgoods (e.g. billfolds) .	etc.	
leather luggage handhags	8.0%		

TEXTILES AND KNITTING MILLS

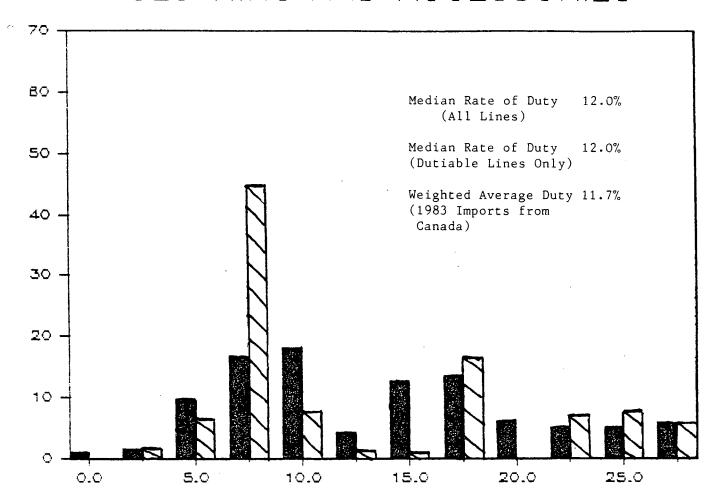


U.S. Tariff Lines

🔀 1983 U.S. Imports from Canada

Vegetable fibre cordage V. Belts, not OEM	Free 5.1%	Man-made fibre yarns, twisted but not over 20 turns - \$1/lb or less - over \$1/lb	11.5¢/lb 15.0%
Other man-made fibre machine belts	8.0%	Hand knitting and other wool yarns, n.s.p.f.	18¢/1b + 15%
Tire fabric Man-made fibre floor covering	11.5%	Man-made fibre woven fabric	10¢/lb + 21.6%
(carpets)	15%	Miscellaneous man-made fibre articles, n.s.p.f (eg tents, sleeping bag	

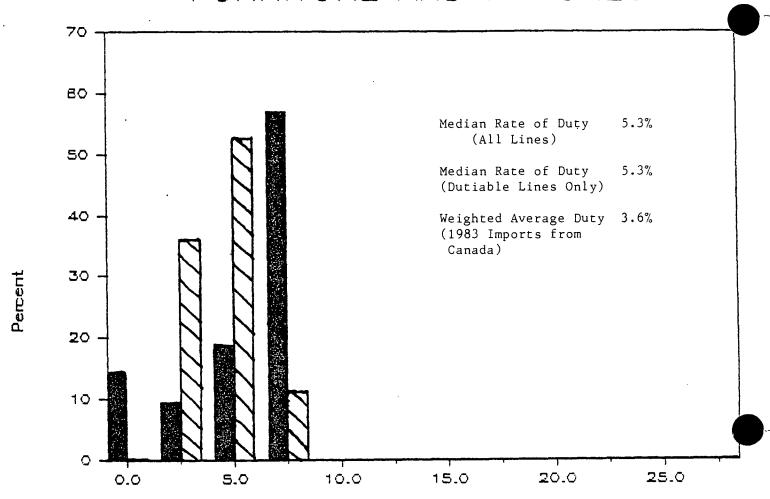
CLOTHING AND ACCESSORIES



- A - 1	U.S.	Tariff	Lines	∇Z	1983	U.S.	Imports	from	Canada

Down-filled coats, jackets, vests	4.7%	Rainwear, hunting & fishing wear with plastic/rubber content, except cotton 15%
Plastic/rubber clothing (e.g rainwear)	5.0%	Women's/girls'cotton not knit, not ornamented blouses, skirts, suits, trousers, slacks, shorts 16.5%
Miscellaneous fur coats/apparel	5.8%	Mens/boys <u>ornamented</u> , man-made fibre, wearing apparel, not knit, coats, shirts, suits, etc 32.7%
Leather garments Women's/girls'cotton not knit, not ornamented coats	6.0%	Mens/boys, not ornamented wool coats, shirts, suits, trousers, slacks, shorts,
not ornamented coats	8.0%	not knit 35¢/lb+21%

FURNITURE AND FIXTURES



_	 _	 -

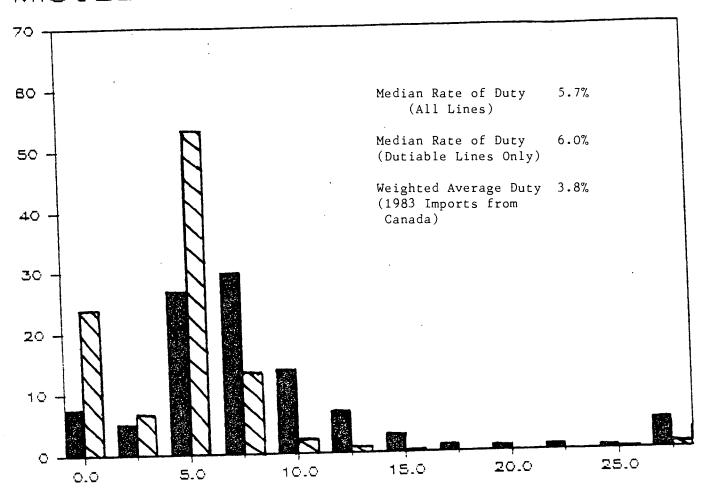
U.S. Tariff Lines

 \overline{Z}

1983 U.S. Imports from Canada

Examples			
Other plastic/rubber furniture	2.4%	Wood furniture parts	5.3%
Other wood furniture	2.5%	Medical furniture	5.3%
Furniture n.s.p.f.	4.0%	Reinforced/laminated plastic furniture	6 . 0%
Wood chairs	5.3%	Textile material furniture, except cotton	7.0%

MISCELLANEOUS MANUFACTURED GOODS




- (2 - 2)

U.S. Tariff Lines

ZZ

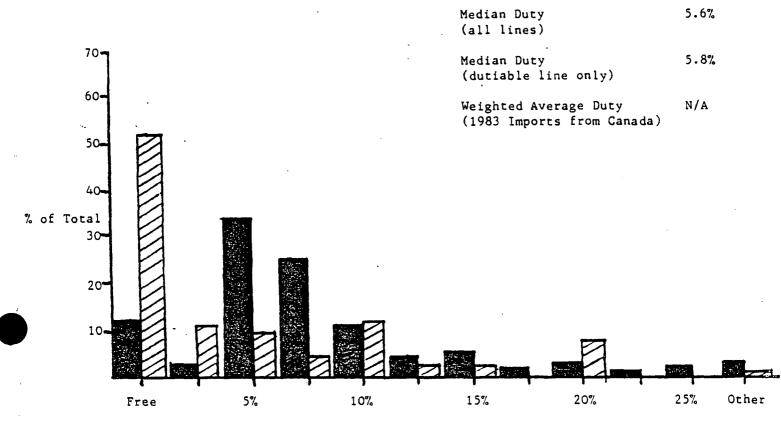
1983 U.S. Imports from Canada

Pipe organs	Free	Vinyl tiles, other floor coverings	5.3%
Hockey equipment and parts	Free	G .	•
		Miscellaneous brooms, brushes	5.6%
Articles of wax (eg ski wax)	2.5%		
•		Pressure sensitive tape, labels, etc	5.8%
Stainless steel cookware,			
not enamelled	3.4%	Ice skates	5.8%
Cross country skis	3.5%	Precious metal jewellery	6.5%
Phonograph records	3.7%	Miscellaneous toys	7.0%
Photo film, except motion picture film	3.7%	·	



,

JAPAN: TARIFF PROFILE



Rates of Duty

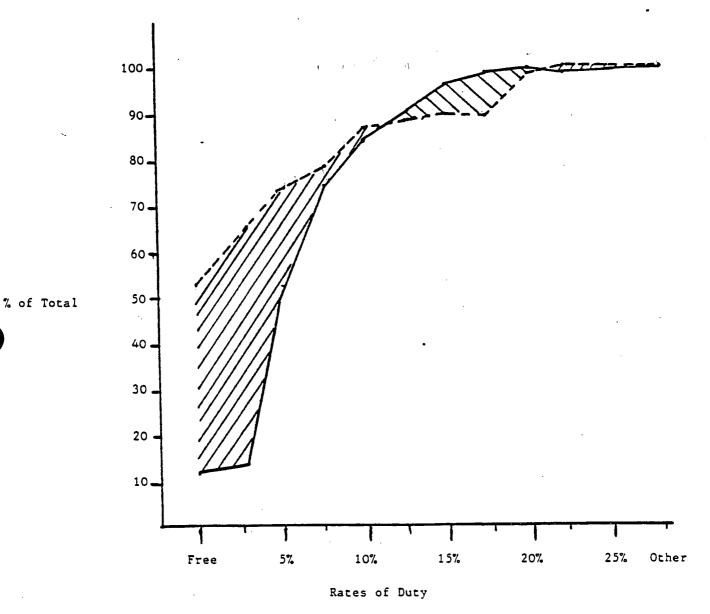


Japanese Tariff Lines



1983 Japanese Imports from Canada

NOTE: Unlike Canada and the USA, Japan assesses duty on a c.i.f. rather than f.o.b. basis.



_____ Japanese Tariff Lines

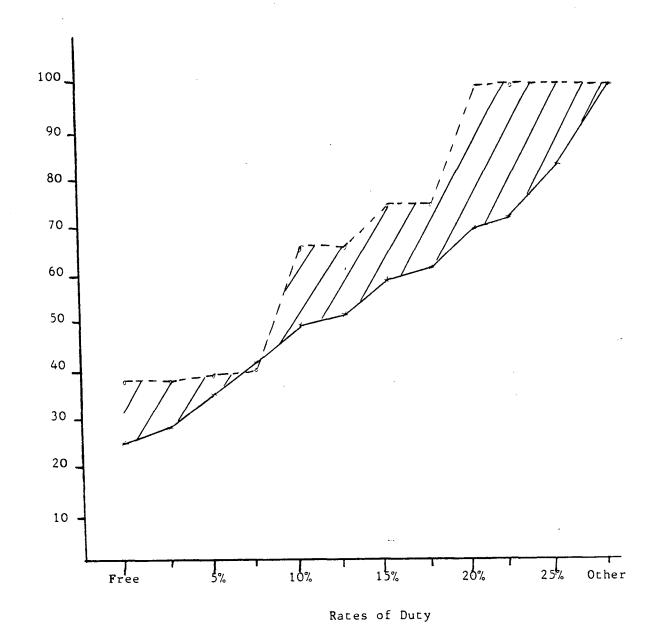
____ _ 1983 Imports from Canada

I - AGRICULTURE AND FOOD PRODUCTS

This section includes bar graphs for the following sectors:

- . Livestock and Meat
- . Dairy Products
- . Poultry and Poultry Products
- . Grains and Oilseeds Products
- . Fruits and Vegetables
- . Seeds for Sowing, Nursery Stock
- . Food Processing, Sugar, etc.
- . Alcoholic Beverages and Tobacco
- . Miscellaneous Animal and Vegetable Products

% of Total



Japanese Tariff Lines

---- 1983 Japanese Imports from Canada

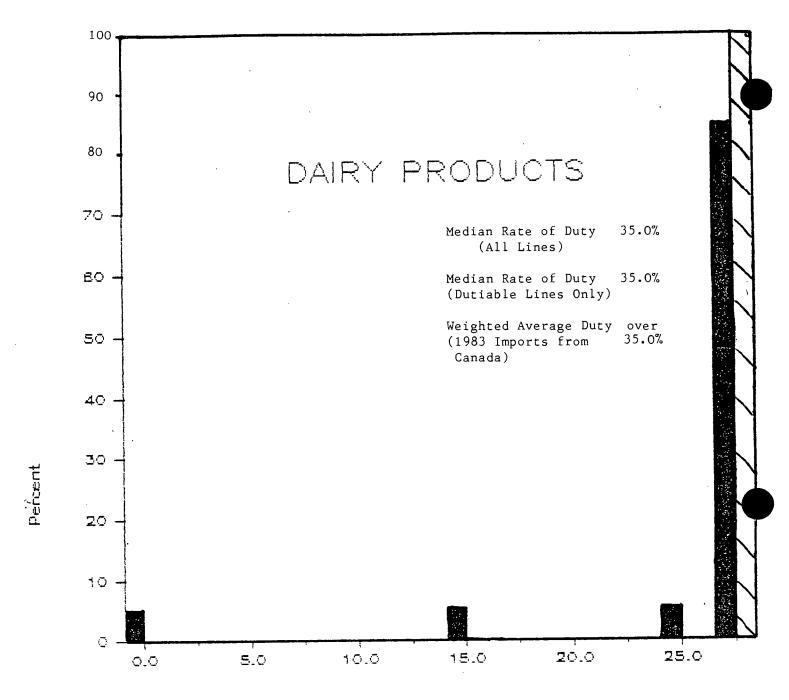
LIVESTOCK AND MEAT 70 · Median Rate of Duty 7.25% 80 -(All Lines) Median Rate of Duty 11.0% (Dutiable Lines Only) 50 -Weighted Average Duty 8.8% (1983 Imports from Canada) 40 20 -25.0 5.0 20.0 10.0 15.0 0.0

Japanese Tariff Lines 1983 Japanese Imports from Canada

Live cattle and swine, registered breeding stock	Free	Lard	10 Yen/kg
Beef tallow	Free	Beef, fresh, chilled, frozen**	25%
Pork and pork offals*	10%	Ham and bacon *	25%
Beef offals	15%	Sausages	25%

^{*} Unbound rate

^{**} Subject to import quota



Japanese Tariff Lines 1983 Japanese Imports from Canada

Examples

Margarine * 35%

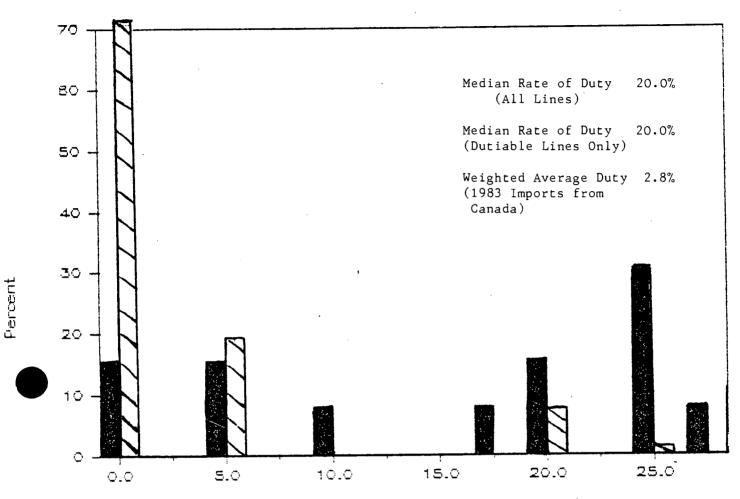
Cheese * 35%

Skim milk powder * 45%

* Unbound rate

** Subject to import quota

POULTRY AND POULTRY PRODUCTS



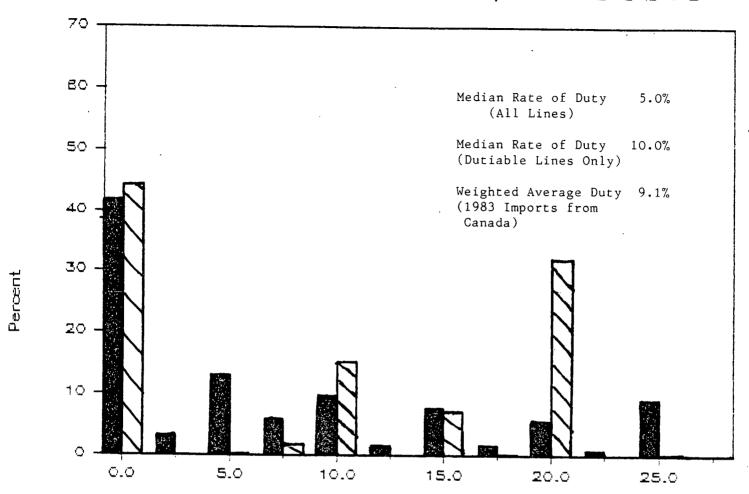
Japanese Tariff Lines 1983 Japanese Imports from Canada

Examples

Eggs for hatching	Free	Chicken livers	5%
Live poultry, including baby chicks	Free	Chicken, fresh, chilled, frozen *	20%
Turkeys, fresh, chilled, frozen	5%	Canned and processed poultry	25%

* Unbound rate

GRAINS & OILSEEDS, PRODUCTS



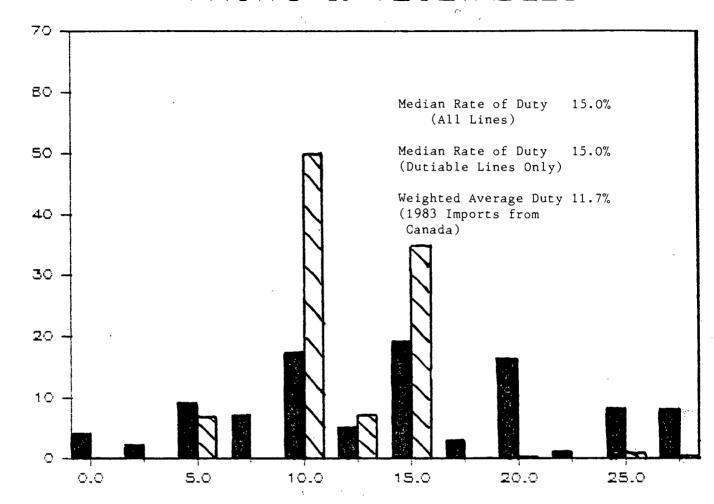
Japanese Tariff Lines 1983 Japanese Imports from Canada

Canola seeds	Free	Canola, soya bean and mustard seed oils	
Canola oilcake and residue	Free	- acid value exceeding 0.6	17 Van/ka
Wheat **	Free	- other	17 Yen/kg 20.7 Yen/kg
Rye	7%		
Mustard flour and prepared mustar	d	Buckwheat *	15.0%
- in containers for retail sale - other	15% 12.5%	Meslin (mix of rye . and wheat) **	20%

^{*} Unbound rate

^{**} Subject to import quota

FRUITS & VEGETABLES



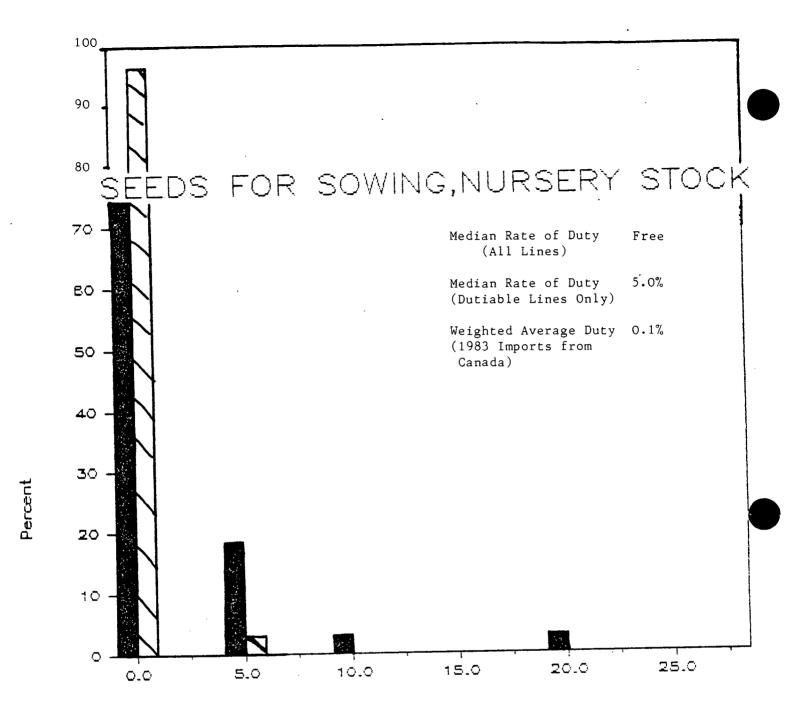
Japanese Tariff Lines 1983 Japanese Imports from Canada

Examples

Percent

Green beans, dried	Free	Frozen Potatoes *	10%
Potatoes, fresh or chilled *	5%	Berries, other than strawberries	10%
Apples, pears and quinces, fresh	8%	Seramber 11es	1078
Vegetables preserved by freezing,		Peas, white navy beans, dried	10%
other than potatoes	10%		

^{*} Unbound rate



Japanese Tariff Lines 1983 Japanese Imports from Canada

5%

Examples

Clover, lucerne, fescue seeds Free

All bulbs Free

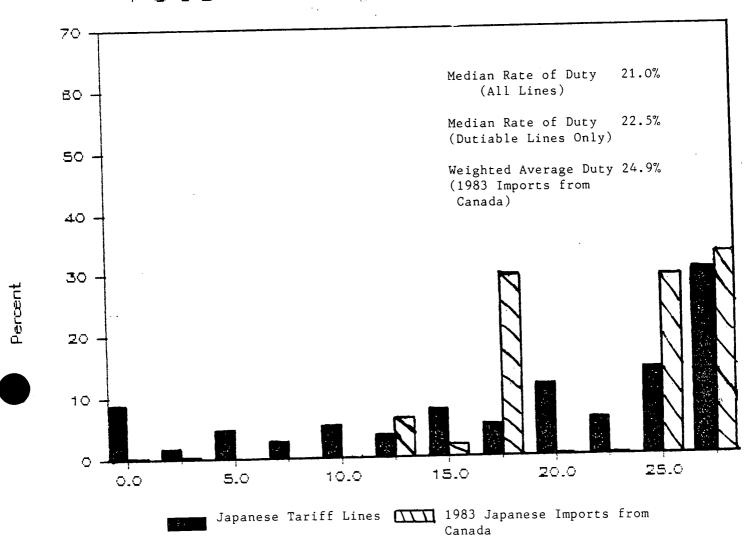
Live plants (e.g. trees, shrubs, bushes, roots, etc.) Free

Foliage, branches and other parts of trees, shrubs, bushes, and

other plants *

Unbound rate

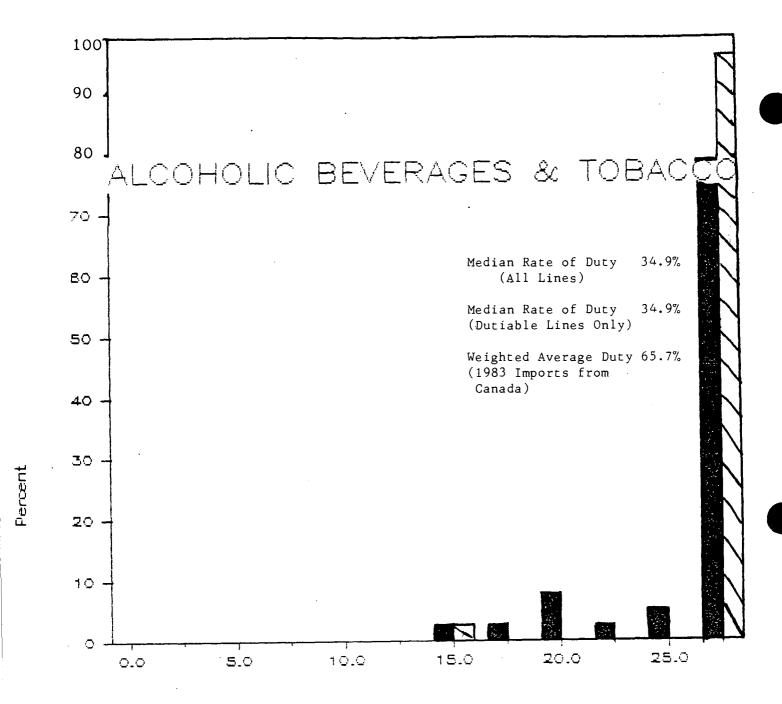
FOOD PROCESSING, SUGAR, ETC



Vinegar *	10%	Confectionery products	30%
Bread, biscuits and other ordin bakers' ware *	ary 12%	Natural honey *	30%
Natural yeast, active	17.5%	Orange, grapefruit or grape juice, ** not containing sugar	30%
Soups and broths, except vegetable	21%	Sugar syrups*	35% or 27 Yen/kg
Jams, marmalades, jellies, containing added sugar	28%		whichever is higher

^{*} Unbound rate

^{**} Subject to import quota



Japanese Tariff Lines 1983 Japanese Imports from Canada

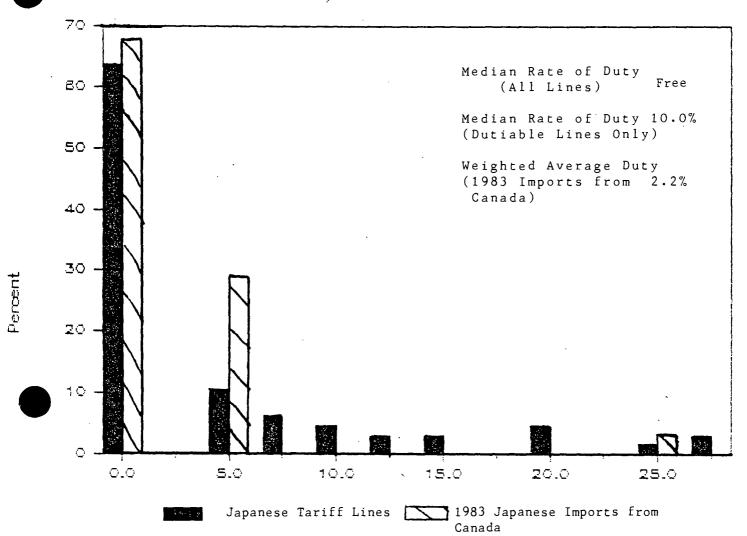
Tobacco, unmanufactured Free

Bourbon whisky 24.5%

Rye whisky 28%

Cigarettes 10% + 354 Yen/1000 units

MISC. ANIMAL/VEGETABLE PRODUCTS



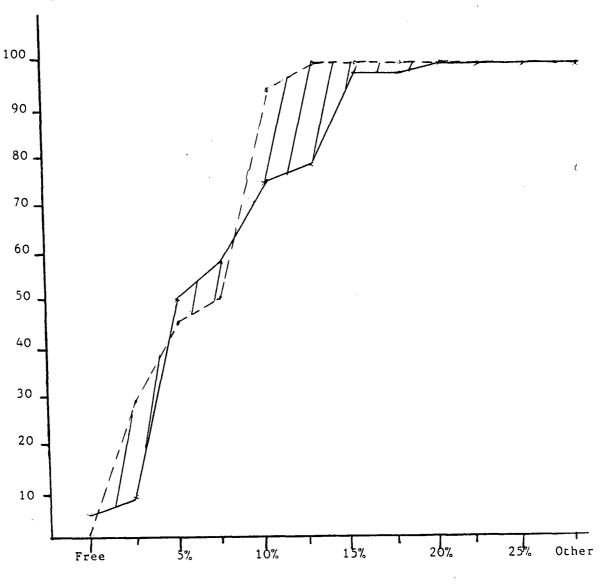
Examples

Peat, including peat litter, whether or not agglomerated * Free Flour meal and flakes of potatoes (e.g. instant mashed potatoes) * 25%

* Unbound rate

II - FISH AND FISH PRODUCTS

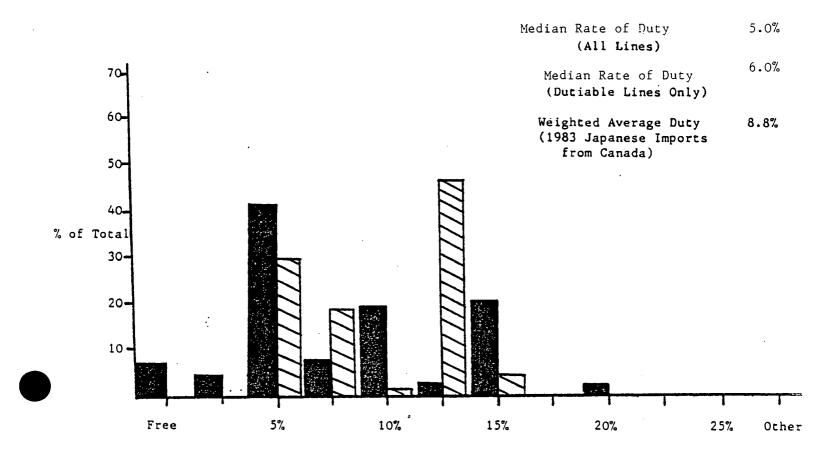
% of Total



Rates of Duty

Japanese Tariff Lines
---- 1983 Japanese Imports from Canada

FISH AND FISH PRODUCTS





Japanese Tariff Lines



1983 Japanese Imports from Canada

EXAMPLES:

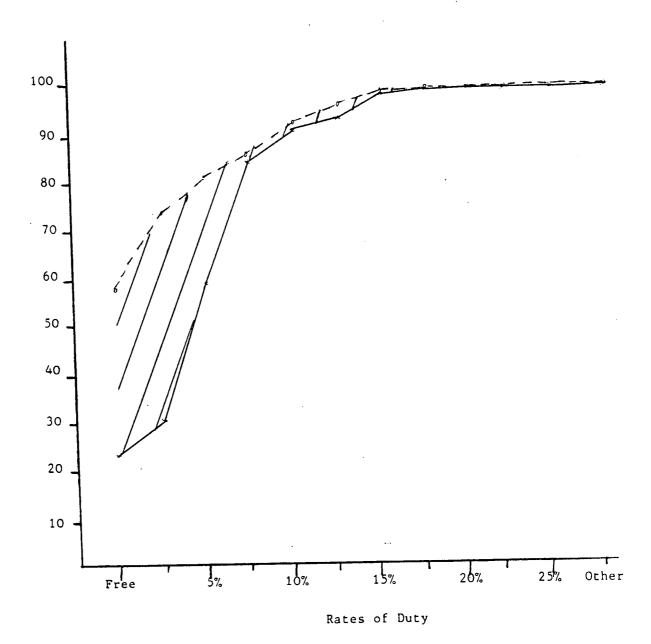
Frozen capelin	4%	Squid * 10%
Fresh or frozen shrimp/lobster	3%	Fresh or 10% frozen abalone
Fresh or frozen salmon	5%	Hard roes 12% of herring in
Frozen herring *	6%	brine
Fresh or frozen crabs	6%	Hard roes 15% in tangles
Frozen herring roes	6%	

^{*} NOTE: Subject to import quota.

III - ENERGY AND RESOURCE BASED PRODUCTS

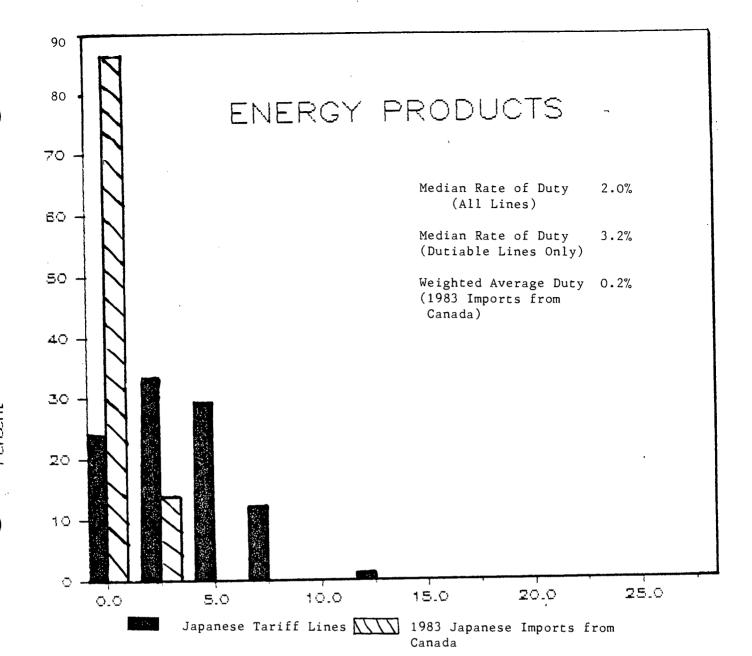
This section includes bar graphs for the following sectors:

- . Energy Products
- . Non-ferrous Metals and Ores
- . Non-metallic Minerals (including Glass)
- . Wood and Wood Products
- . Pulp and Paper
- . Petrochemicals



% of Total

_____ Japanese Tariff Lines
____ 1983 Japanese Imports from Canada

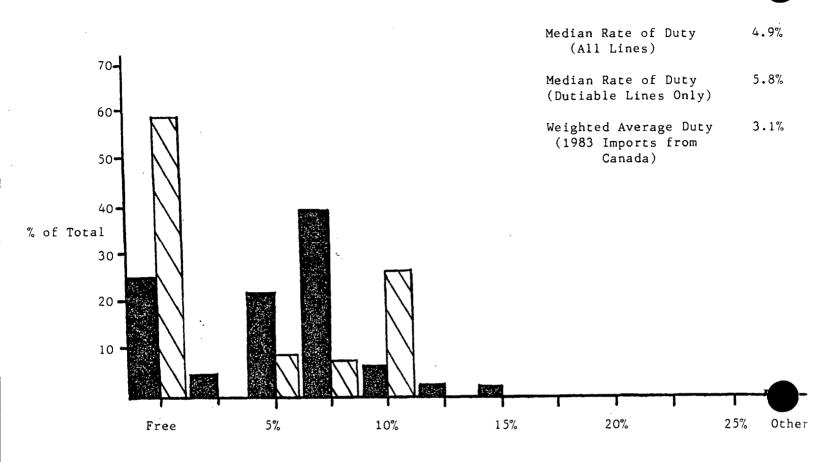


Uranium ore **	Free	Coke *	5%
Coal **	Free	Light lube oil	5.8%
Asphalt	 Free	Crude oil	530 Yen/kl
Paraffin	3.2%	•	

* Unbound rate

** Subject to import quota

NON-FERROUS METALS AND MINERALS



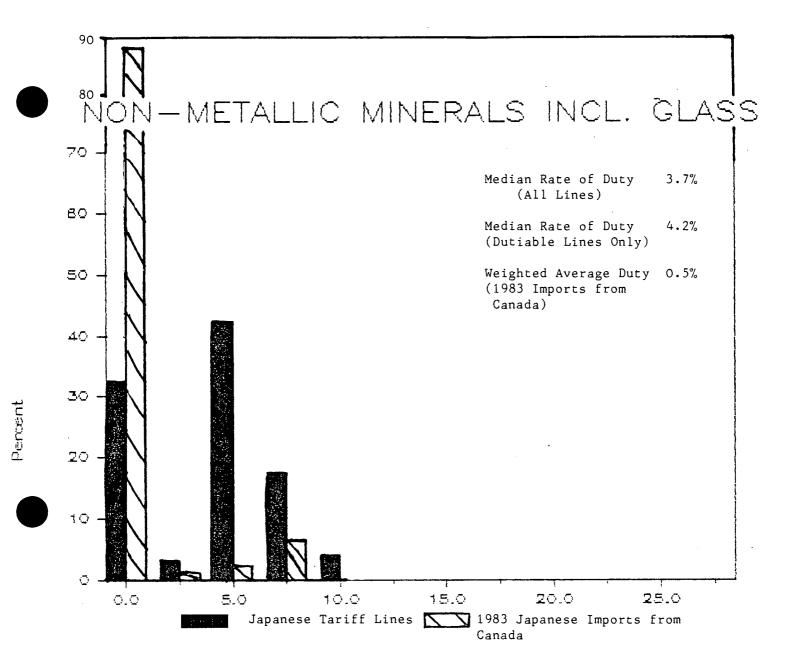


Japanese Tariff Lines

1983 Japanese Imports from Canada

Ores and concentrates	Free	Unwrought copper,	
Coins *	Free	containing not more than 99.8% by weight of coppe and used for smelting	
Unwrought magnesium	6.5%	or refining	7.3%
Magnesium, bars, rods, wire, sheets, etc.	7.2%	Unwrought aluminum unalloyed	9.0%
Unalloyed copper bars, rods, angles, shapes, sections & wire	7.2%	Unwrought n <u>ic</u> kel, unalloyed	81 Yen/kg

Subject to import quota



Gypsum	Free	Articles of asphalt (e.g. shingles)	4.2%
Diamonds, for industrial			
purposes	Free	Fabricated asbestos articles	4.9%
Asbestos (not more than			
33 Yen/kg)	2.1%	Laminated glass for motor vehicles	6.6%
Parts of motor vehicles of asbestos	4.2%	1,	

WOOD PRODUCTS Median Rate of Duty Free (All Lines) 70 -Median Rate of Duty 6.6% (Dutiable Lines Only) 60 Weighted Average Duty 0.7% (1983 Imports from Canada) 50 • 40 % of Total 30 20 10 Free 5% 10% 15% 20% 25% Other



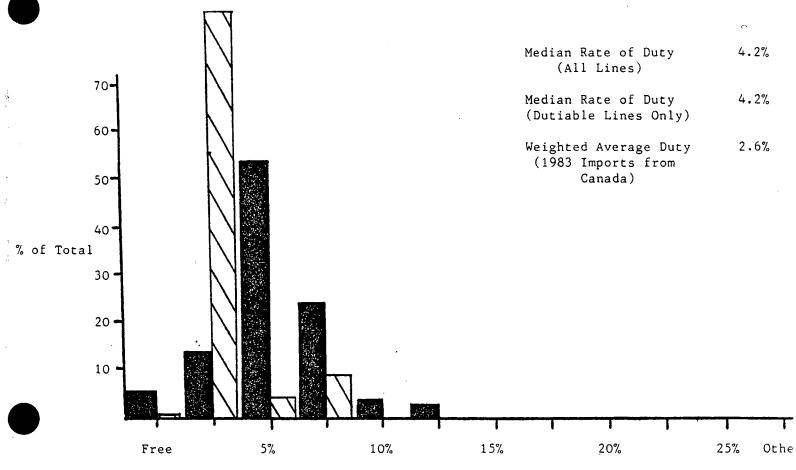
Japanese Tariff Lines

1983 Japanese Imports from Canada

Sawlogs and veneer logs	Free *	Plywood varnished, printe	≥d
Doors, window sash and the like	Free	or surface-worked	15%
boots, window sash and the like	rree	Softwood plywood, other th	ıan
Rough sawn lumber of spruce, pine or fir	6%	with face plies on both side not less than 6mm	
prine or 111	0 %	in thickness	17%
Cellular wood panels	10%		0.00
Planed spruce, pine, fir lumber	10%*	Laminated wood	20%

^{*} Unbound rate

PULP AND PAPER



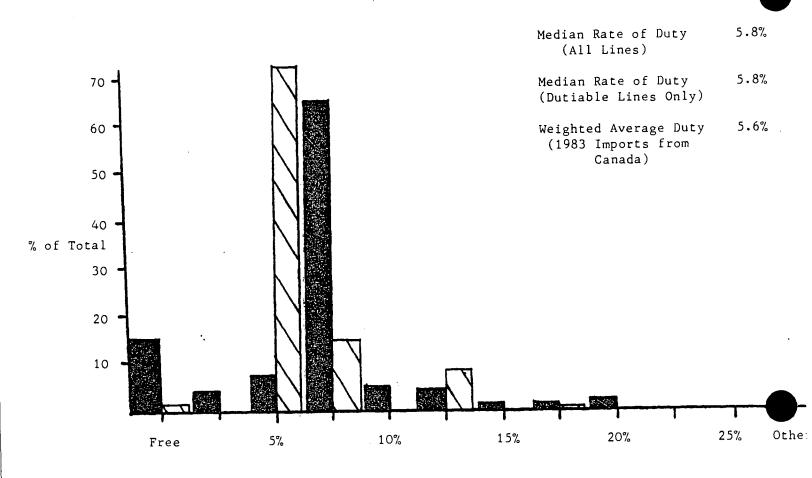
Japanese Tariff Lines

1983 Japanese Imports from Canada

Pulp	2.2%	Paperboard, in roll or sheet	,s
Newsprint paper: - exceeding 80cm in width and not more than 58g/m	3.9%	weighting more than 300g./m² (e.g. white paperboards, kraft liner paper, etc.)	5% (1)
- other	5.8%	Tissue paper, in rolls or sheets	7 29
Paper cut-to-size (e.g. exercise books, registers, diaries, etc.)	4.2%	0.0000	7.2%

⁽¹⁾ Implementation of concession phased until January 1, 1990.

PETROCHEMICALS





Japanese Tariff Lines



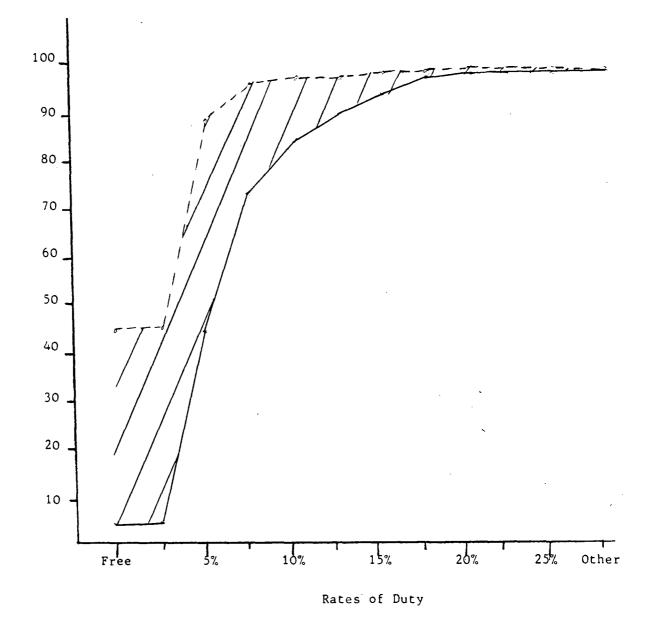
1983 Japanese Imports from Canada

Natural and synthetic rubber	Free	Ethylene glycol	12%
Methanol	4.9%	Polystyrene blocks, lum	•
Other than PVC liquid resins	5.1%	powders, etc.	14%
PVC resins, Ethylene oxide,		Polyethylene blocks lumps, powders, etc.	28Yen/kg
Ethylene Dichloride and Ethylene, propylene, butylene	5.8%	Polypropylene blocks, lumps, powders, etc.	32Yen/kg
Styrene	8%		

IV - FABRICATING AND MANUFACTURING

This section includes bar graphs for the following sectors:

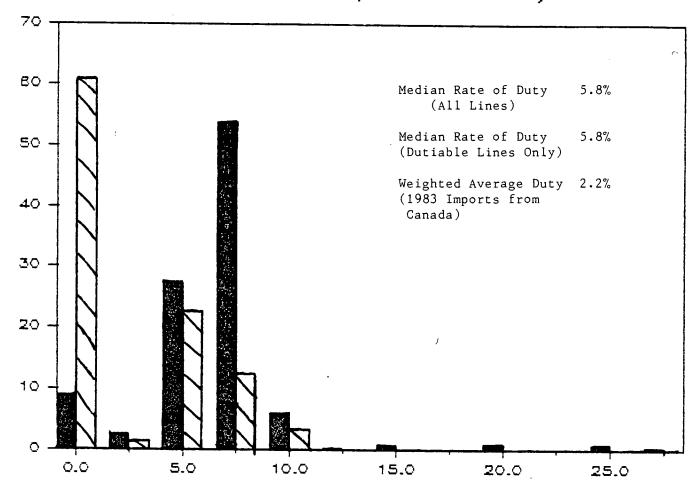
- . Rubber, Chemicals (excluding Petrochemicals) and Plastics
- . Iron and Steel
- . Metal Fabricating
- . Machinery
- . Motor Vehicles and Parts
- . Aircraft
- . Shipbuilding
- . Rolling Stock (including Urban Transit)
- . Telecommunications
- . Computers and Related Business Equipment
- . Scientific, Medical and Related Apparatus
- . Electrical Generation and Transmission Equipment
- . Appliances
- . Consumer Electronics
- . Miscellaneous Electrical Goods
- . Printing and Publishing
- . Footwear, Leather, Furs, Travel Goods
- . Textiles and Knitting Mills
- . Clothing and Accessories
- . Furniture and Fixtures
- . Miscellaneous Manufactured Goods



% of Total

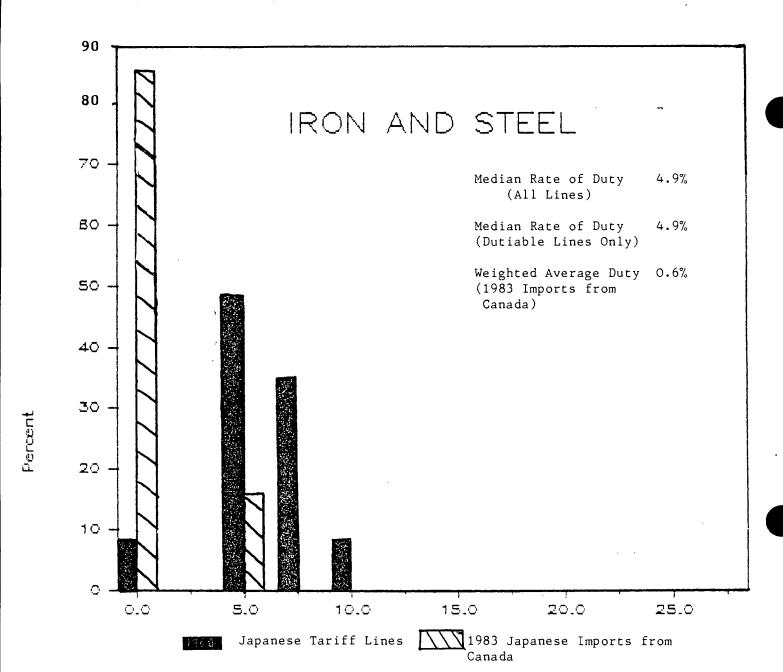
_____ Japanese Tariff Lines
____ 1983 Japanese Imports from Canada

RUBBER, CHEMICAL (EX PETRO) & PLASTIC



Japanese Tariff Lines [1983] Japanese Imports from Canada

Potash fertilizers	Free	Titanium dioxide and pigments	6.0%
Ammonium nitrate, fertilizer grade	Free	Insulin	6.6%
Sulfur: - sublimed, precipitated and		Vanillin	6.6%
colloidal - other	3.7% Free	Plastic film & sheet	7.2%
Machinery beltings of rubber	4.9%	Sodium hydroxide *	8.0%
Floor tiles	4.9%	Explosives **	10.0%
Penicillin	5.8%		
Phenol	5.8%	* Unbound rate** Subject to import quo	ota

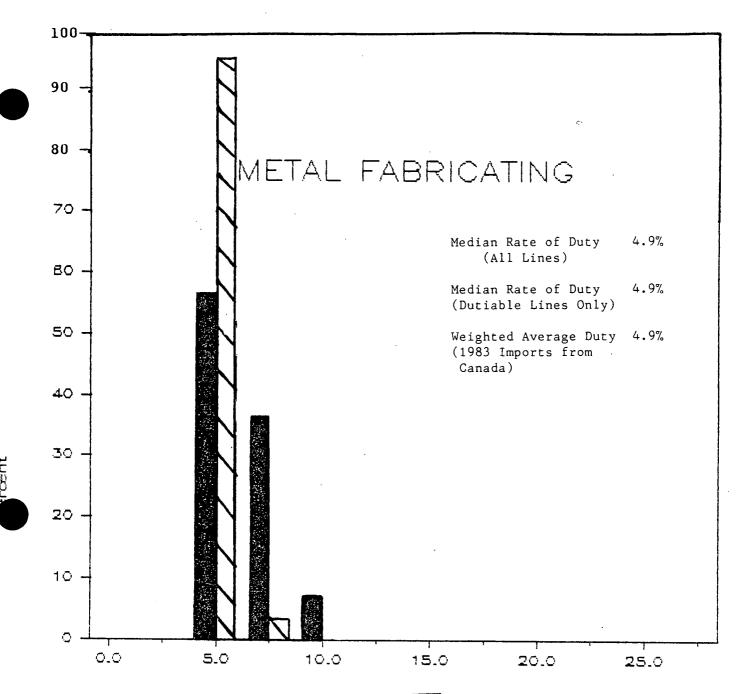


Iron ore and concentrates	Free
Iron or steel powders and sponge, pig iron, cast iron	3.7%
Ingots, blooms, billets, slabs of iron or steel	4.3%
Tubes and pipes of cast iron	4.9%
Ferro-tungsten and ferro-molybdenum	4.9%

Coils for re-rolling, bars, rods, wire, angles, shapes, sections, sheet and plate of carbon steel or of iron 4.9%

Alloy steel, high speed

Alloy steel, high speed steel, containing by weight not less than 3% of chromium and not less than 8% of tungsten and molybdenum taken together 8.2%

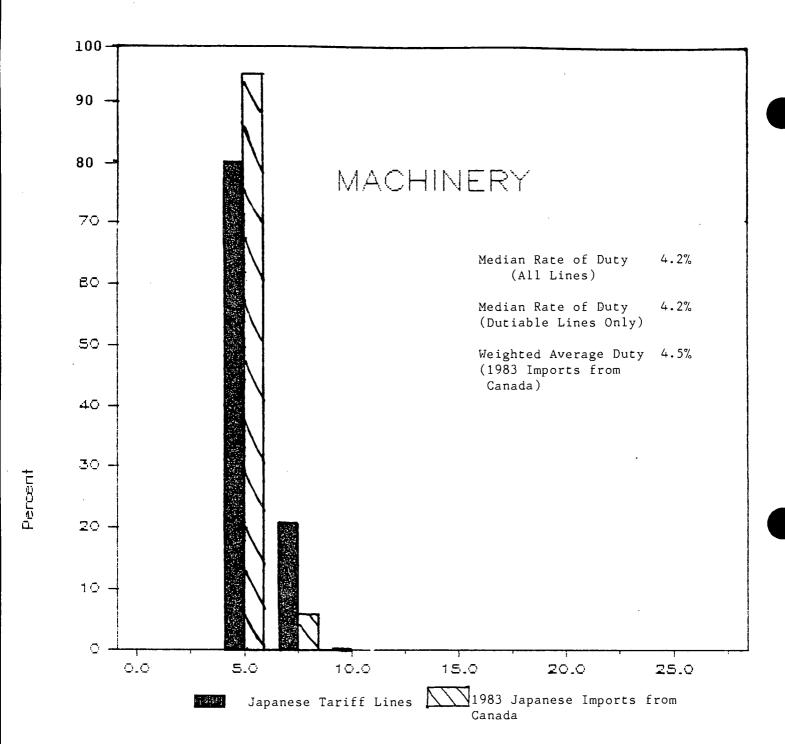


Japanese Tariff Lines 1983 Japanese Imports from Canada

Examples

Hand tools	3.6%	Structures & parts of aluminum 5.1%	
Hand or machine saws, blades for machine saws	3.6%	Locks and padlocks 5.1%	
Bolts and nuts	4.2%	Misc. articles of iron or steel (eg hose clips) 5.8%	<i>(</i>
Interchangeable tools (e.g. dril bits, etc.)	1s, 4.8%	Beads and spangles 10%	
Fencing	4.9%		
Nails, tacks, etc of iron or steel - of copper	4.9% 5.8%		

. 20



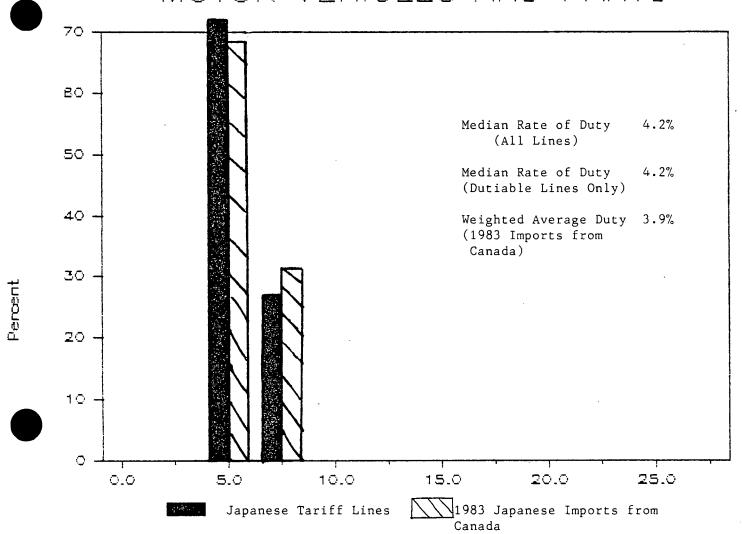
Pulp refiners and parts thereof	4.2%	Cranes, conveyors & parts	4.9%
Sorting, screening, crushing machinery for mineral substances	4.2%	Water turbines	4.9%
Paper machines	4.9%	Boilers: -capacity of not less tha 1300 metric tons/hr	an 5.7%

14

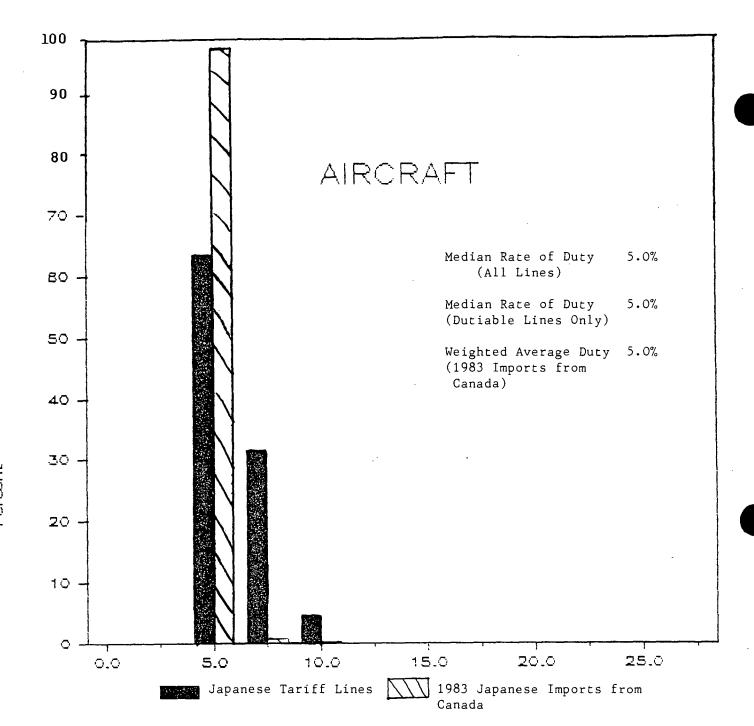
•

<u>.</u>

MOTOR VEHICLES AND PARTS



Cars, trucks, buses	3.0%	Electrical lighting and	
		signalling equipment for	
Parts of motor vehicles (e.g.		motor vehicles	4.2%
brake drums, sparkplugs)	3.0%		
		Rubber tires	5.8%



Aircraft engines, motors and parts, except for civil aircraft 5.0%

Gliders 6.5%

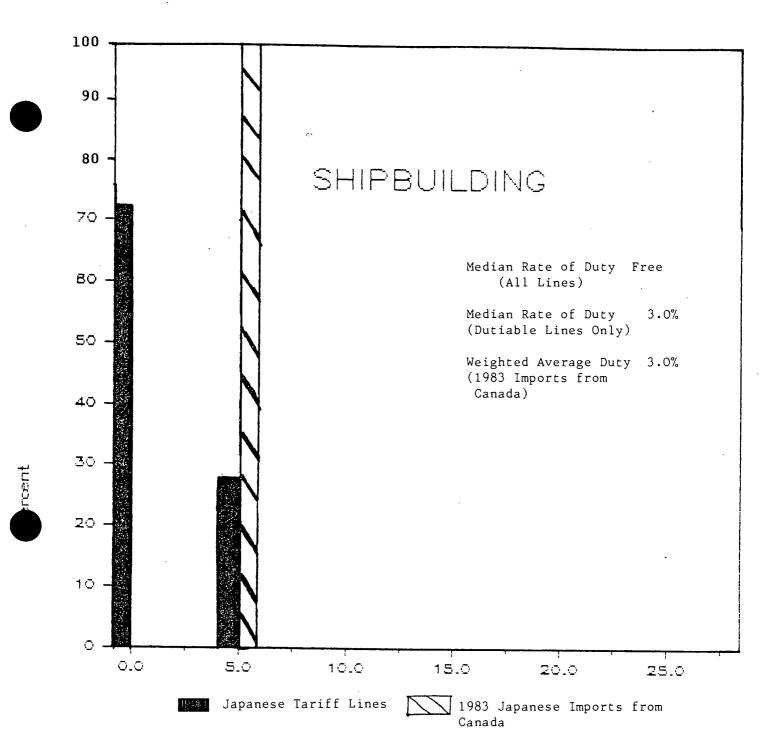
Parachutes and parts

8.2%

Helicopters, except civil aircraft.

5.0%

NOTE: The above graph excludes trade under the GATT Civil Aircraft Agreement. An annex to the Japanese tariff schedule lists the tariff items under which civil aircraft products enter duty-free under this Agreement. These duty-free items account for approximately 68.5% of total Japanese imports of aircraft products from Canada.

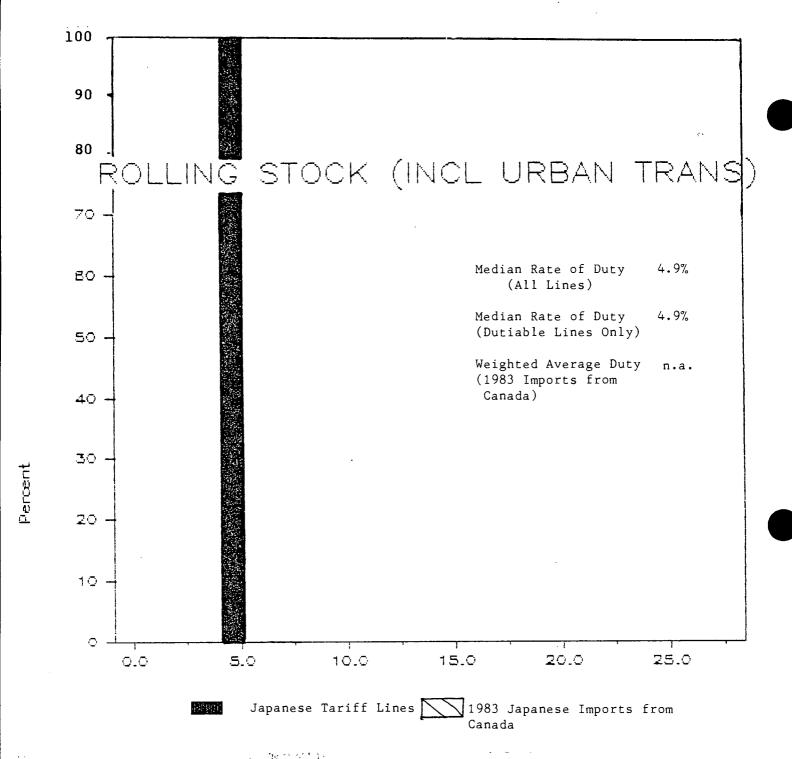


Miscellaneous ships, boats, vessels other than of a gross tonnage of less than 100 tons $\,$

Free

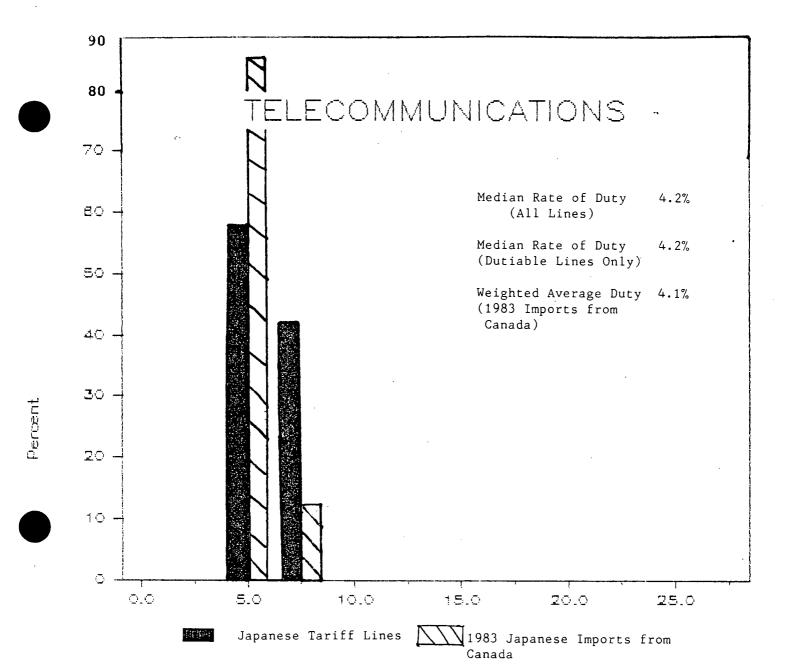
Floating structures other than vessels (e.g. buoys and beacons)

3%

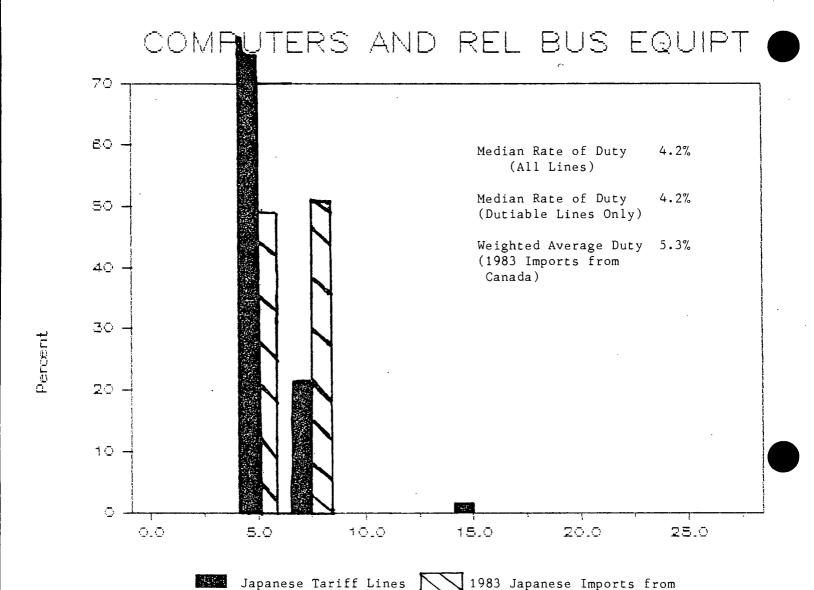


Railway and tramway locomotives, rolling stock and parts thereof

4.9%



Apparatus for carrier-current line systems	3.6%
Radio telegraphic and radio telephonic transmission and reception apparatus	5.1%
Electronic, telephonic and telegraphic switchboards and exchanges	5.7%

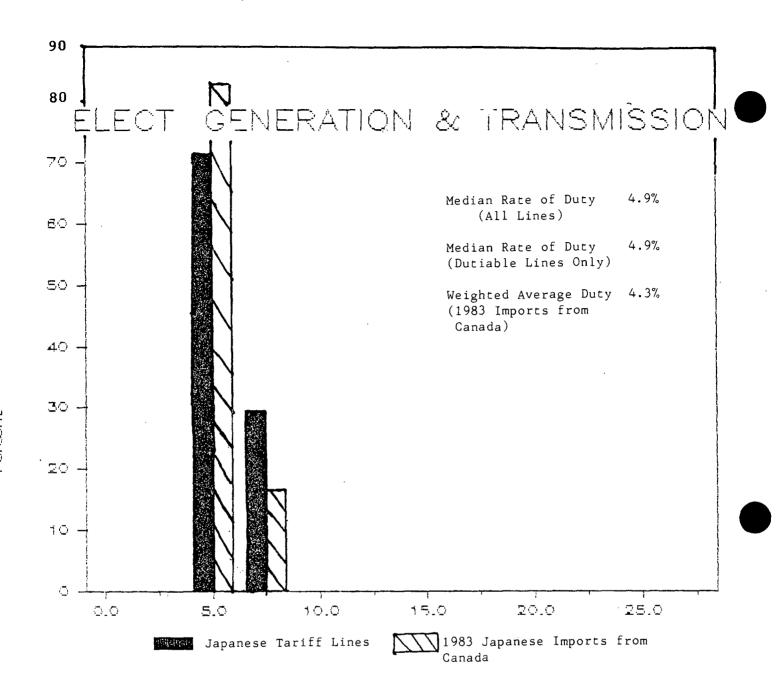


Computers 4.	• 9 /0	Misc. bookeeping and	
		accounting machines	6.0%
Electric typewriters 4.	.9%	,	
		Electronic digital	
Parts & accessories for electronic		calculating machines, other	
calculating machines or automatic		than computers (e.g. cash.	
data processing machines 4.	.9%	registers)	13.8%

Canada

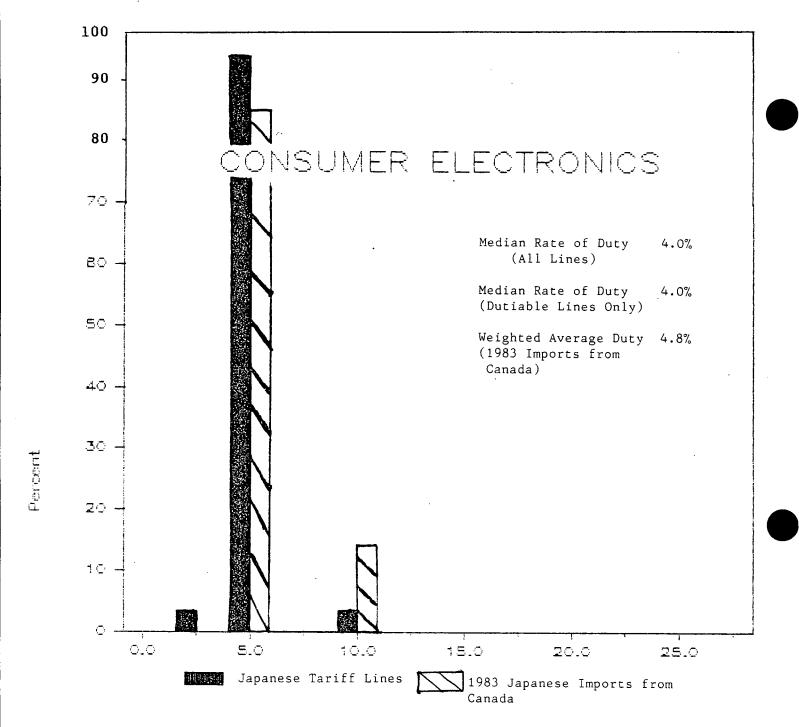
NOTE: In November 1985, the U.S.A., Japan and Canada agreed to eliminate tariffs on computer parts and semiconductors on an MFN basis. These rates being GATT unbound, the post — Tokyo Round rates have been illustrated in the above graph.

	kadar apparatus	
4.0%	- for ships	6.0%
4.8% 3.6%	for aircraft (except civil aircraft)other	6.5% 3.6%
4.9%	Eyeglass frames and mountings made of, or combined with precious	4.4 054
5.8%	metals.	14.0%
	4.8% 3.6% 4.9%	4.0% - for ships - for aircraft (except civil aircraft) 4.8% - other 3.6% Eyeglass frames and mountings made of, or combined with precious metals.

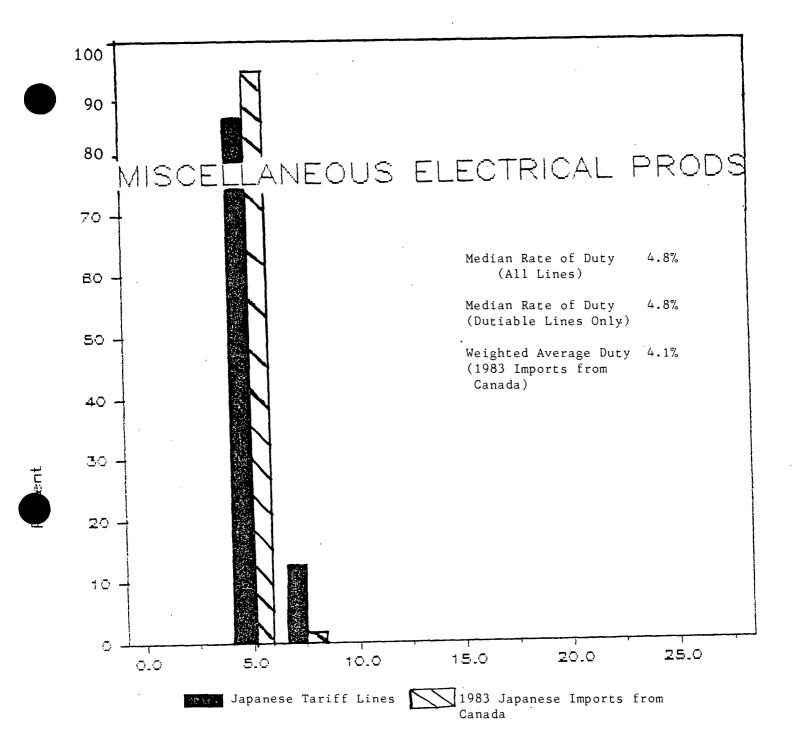


Electrical apparatus (eg control panels)	3.6%
Electrical capacitors	4.2%
Transformers: - capacity of less than 200 kva - other	4.9% 5.8%
Electrical generators: - of not less than 400,000 kw - other, combined with motive machines	7.2%
other than steam turbines - other	4.9% 5.8%
Power cable and communication cable	7.2%

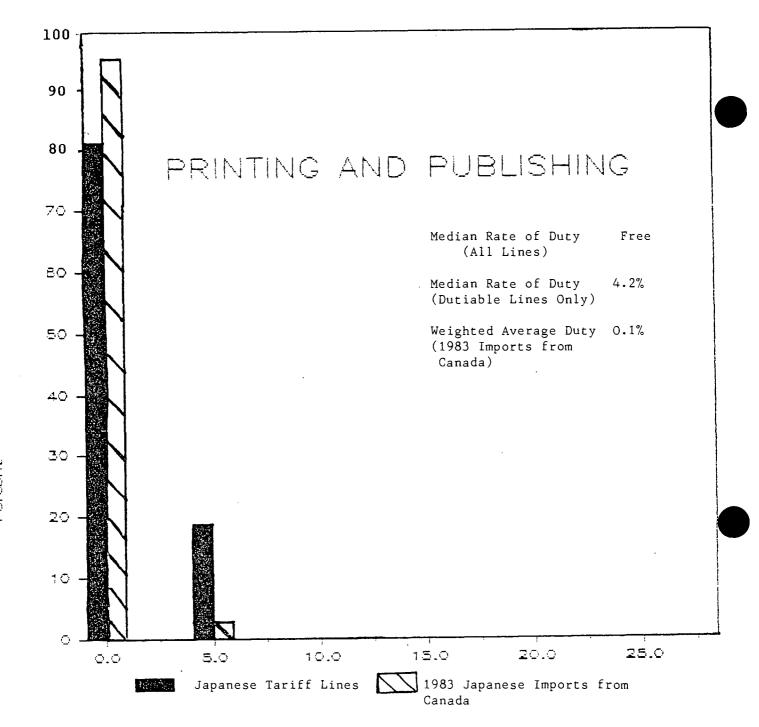
Air conditioning machines	3%
Vaccuum cleaner, floor polishers, food mixers, etc.	3.1%
Household dishwashing machines	4.9%
Electric washing machines and parts	4.9%
Boilers and radiators, air heaters, etc. (not electrically heated)	4.9%
Clothes dryers	6.0%
Household water heaters	6.0%



Television receivers and radio broadcast receivers	4%
Microphones, loudspeakers, audio- frequency electric amplifiers	4.2%
Record players	9.0%



Filament lamps	4.2%	- not more than 500 kg	4.9%
Signal generators	4.2%	- other	5.8%
		Electric accumulators	5.8%



Examples

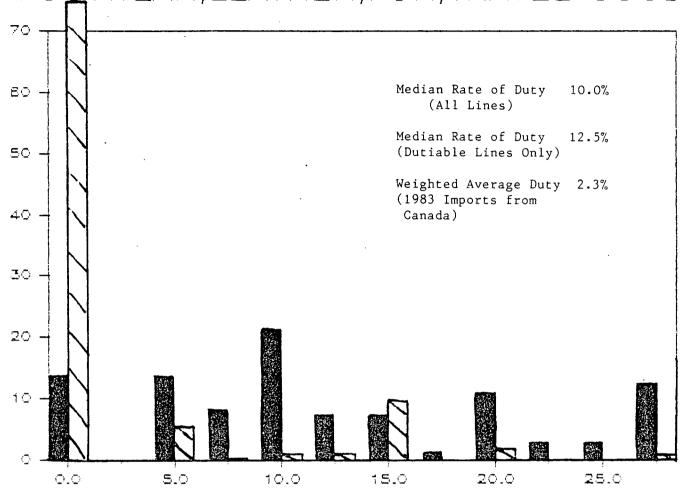
Books, newspapers, periodicals, maps, plans and drawings, photographs, etc. Free

Decalcomanias

4.2%

Greeting cards, calendars

4.2%



Japanese Tariff Lines

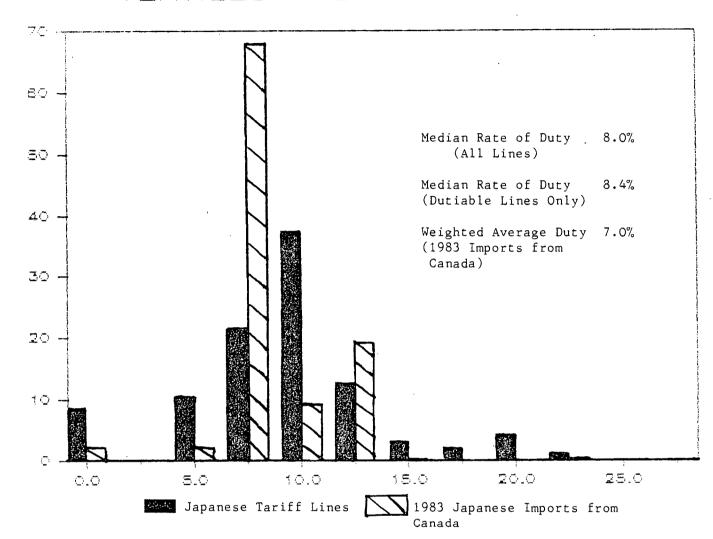
1983 Japanese Imports from Canada

Raw hides and skins	Free	Misc. leather, dyed, coloured, stamped or	
Artificial fur and articles	7.5%	embossed	20.0% **
Handbags, travel goods, briefcase of textile fabric or	S	Canvas shoes	21.6%
plastics	10.0% *	Footwear with uppers of leather and outer soles	
Wallets, purses, briefcases, travel goods, etc. of leather	12.5%	of leather	27.0% ***
		Ski boots, with outer	
Raw furskins, mink	15.0%	soles and uppers of rubber or artificial	
All furskins, tanned or dressed	15.0% *	plastic material	27.0% *

^{*} Unbound rate

^{**} Subject to import quota

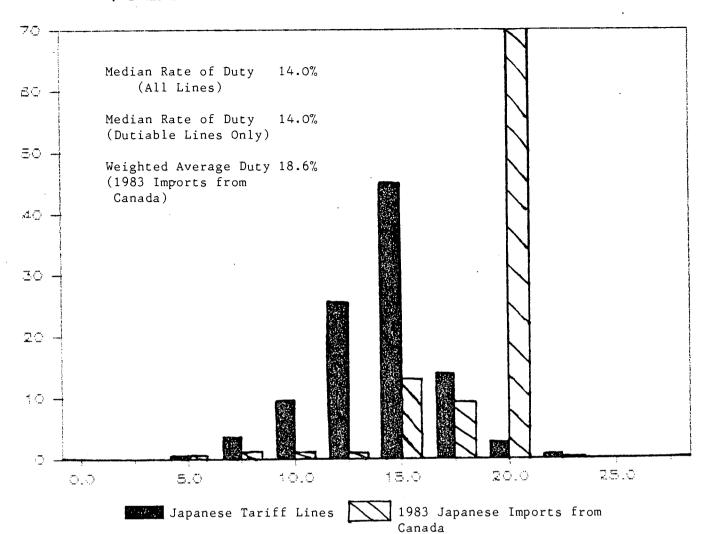
TEXTILES AND KNITTING MILLS



Cotton and misc. wool and animal		Cordage, ropes, etc., of	f
hair, not yarn	Free *	synthetic fibres	8.0%
Knitted or crocheted fabrics, of	6 091	Man-made fibres (continu	uous),
man-made fibres	6.0%	not for retail sale	
		 containing less than 5 	
Transmission, conveyer, elevator		of synthetic fibres	10.0%
belts - of cotton	7.3%	- other	6.0%
- other	5.2%		
	•	Man-made fibres (discont	tinuous).
Yarn of man-made fibres (continuo	ous),	- containing more than	,
for retail sale	,	50% of synthetic or	
- containing less than 50% of		acetate fibres	10.0%
synthetic fibres	8.7% *	- other	6.0%
- other	5.2% *	· .	2.70
		Carpets & rugs, knotted	12.0%

^{*} Unbound rate

.CLOTHING AND ACCESSORIES

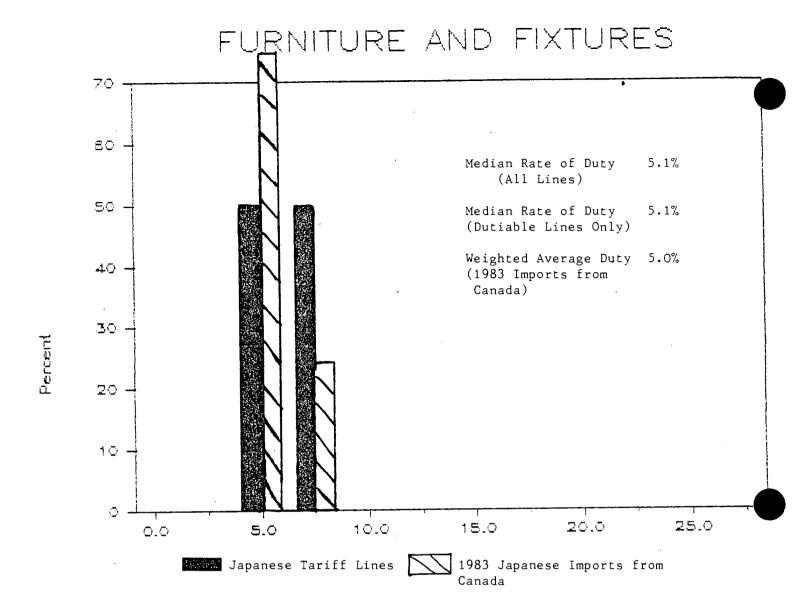


Examples

Percent

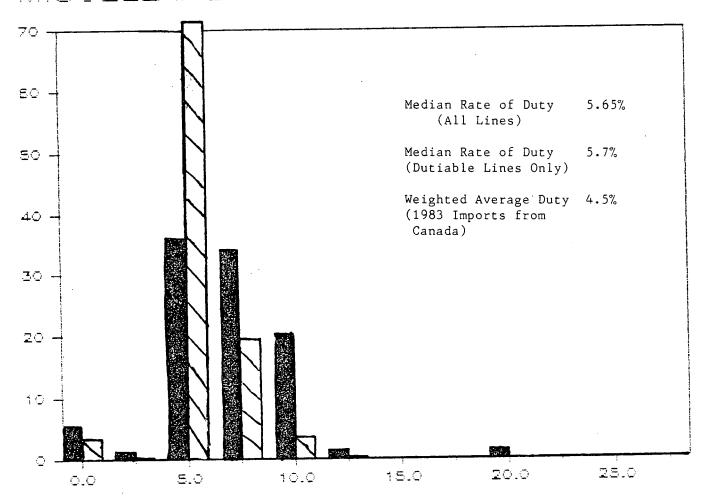
Articles of apparel & clothing accessories (e.g. gloves), of rubber Hats, knitted or crocheted	4.2% 8.7%	Outer garments - not containing fur- skin or precious metal - containing furskin	14.0%
Apparel or clothing of leather without furskin	12.5% *	Articles of furskin	20.0% *
Gloves, mittens, etc of leather - of cotton - other	17.5% * 11.2% 8.0%		

* Unbound rate



Medical, dental, surgical or veterinary furniture	4.8%
Furniture, and parts thereof, of wood or base metal	4.8%
Mattress supports	4.8%
Articles of bedding	5.7%
Chairs: - of rattan - with leather - other	5.7% 5.4% 4.8%

MISCELLANEOUS MANUFACTURED GOODS




Japanese Tariff Lines


1983 Japanese Imports from Canada

Examples

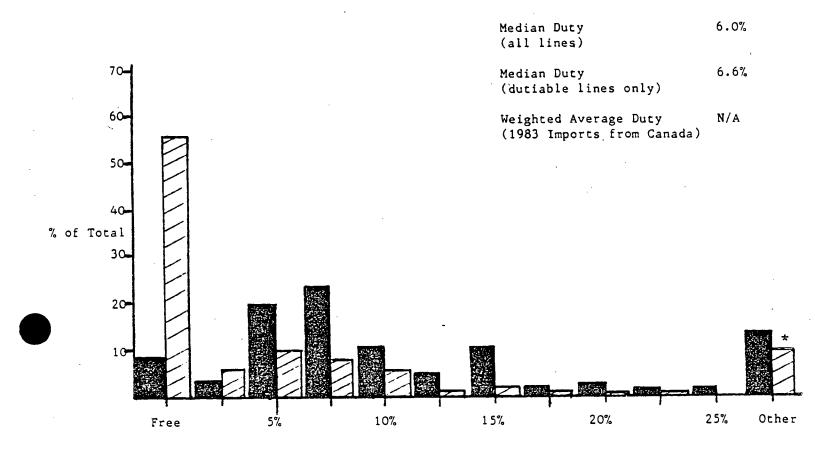
percent

Gelatin capsules	3.7%	Cameras, other than for microscopes or aircraft, and parts and accessories	5.7%
Glass tableware	4.2%	Dolls	5.8%
Pianos	4.8%	Pots & pans, non-electric	5.8%
Electric clocks	4.8%	Skis	6.5%
Watches	5.4%	Film in rolls, unexposed	, 09
Phonograph records	4.8%	colour filmother	4.0% 7.2%
		Hunting rifles	9.5%





EC TARIFF PROFILE





Common External Tariff Lines

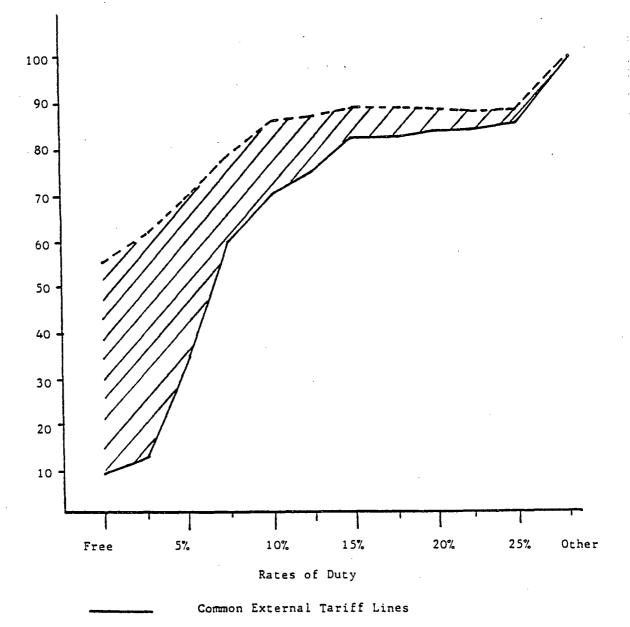


1983 EC Imports from Canada

* Note: Primarily agricultural tariffs subject to levies or levies plus duties.

Note(2):Unlike Canada and the USA, the EC assesses duty on a c.i.f. rather than f.o.b. basis.

% of Total

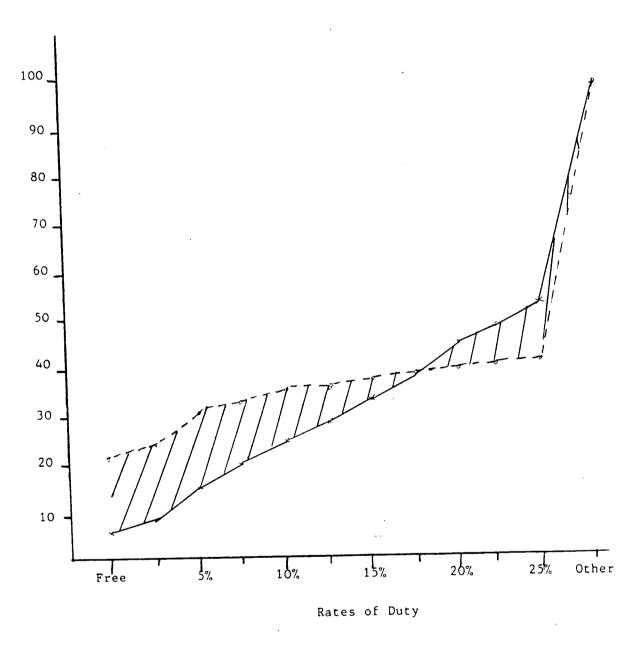


1983 Imports from Canada

I - AGRICULTURE AND FOOD PRODUCTS

This section includes bar graphs for the following sectors:

- . Livestock and Meat
- . Dairy Products
- . Poultry and Poultry Products
- . Grains and Oilseeds Products
- . Fruits and Vegetables
- . Seeds for Sowing, Nursery Stock
- . Food Processing, Sugar, etc.
- . Alcoholic Beverages and Tobacco
- . Miscellaneous Animal and Vegetable Products

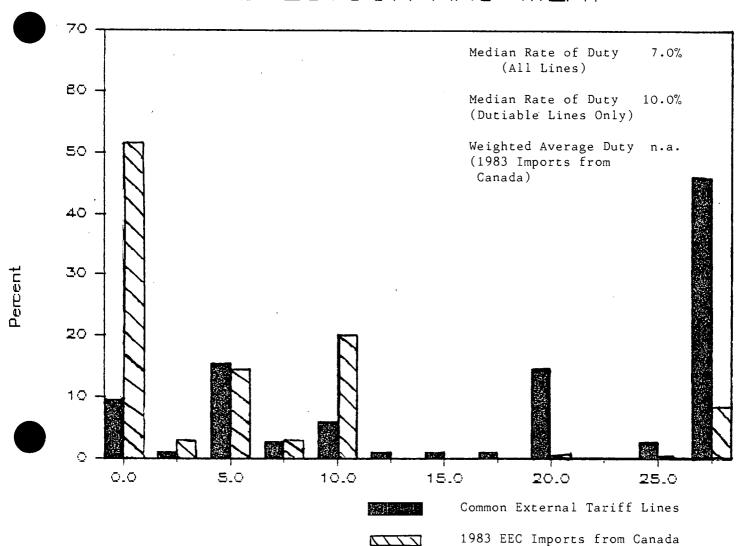


% of Total

Common External Tariff Lines

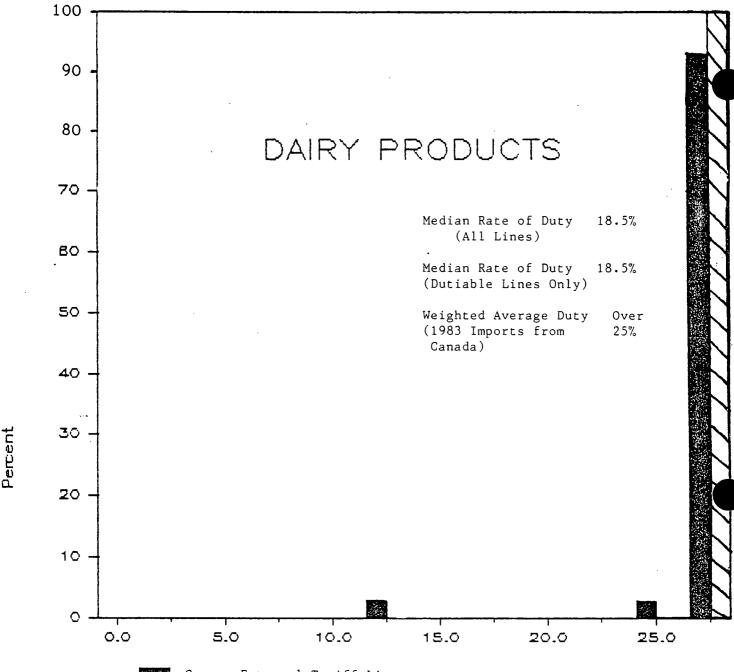
1983 EEC Imports from Canada

LIVESTOCK AND MEAT



Breeding stock	Free	Offals, pork and beef	$Free^{\mathtt{P}}$
Horsemeat, fresh, chilled or frozen	Free	Lard	$Free^{P}$
Quality beef	$Free^P$	Beef Tallow	5%
Pork	$Free^P$		

P: Subject to variable import levies.



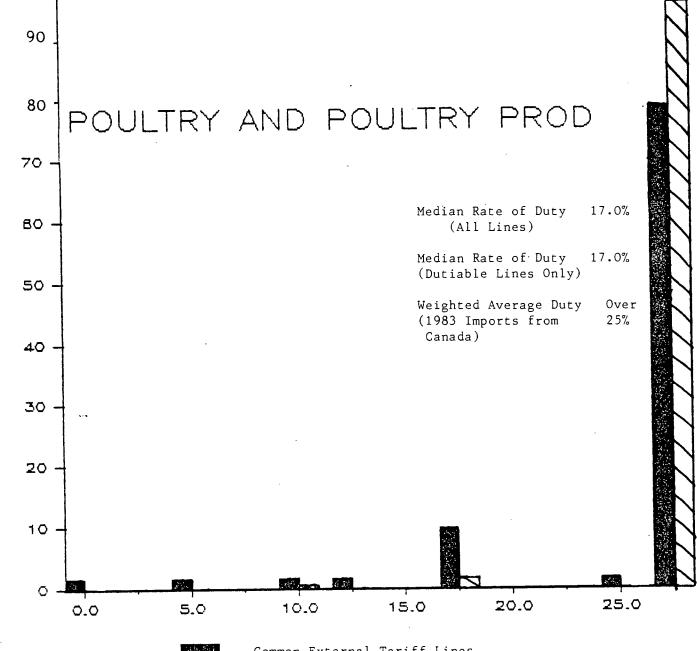
Common External Tariff Lines

1983 EEC Imports from Canada

Examples

Aged cheddar cheese, in quota Free
Other cheddar cheese Free
Margarine 25.0%

P : Subject to variable import levies.



Common External Tariff Lines

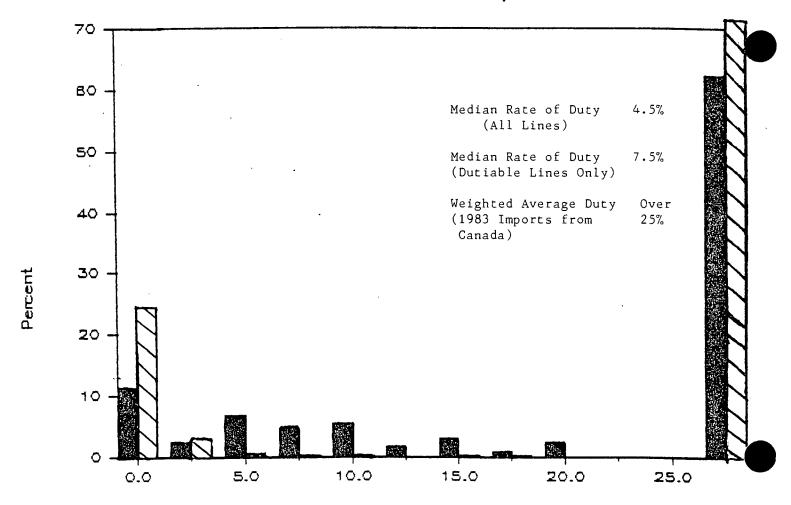
1983 EEC Imports from Canada

Examples

 $Free^{P}$ Baby chicks $\mathsf{Free}^{\mathsf{P}}$ Eggs for hatching Poultry meat, fresh, chilled, $Free^{P}$ frozen and prepared/preserved Other eggs in the shell 12%

 $^{^{\}mathrm{P}}\colon$ Subject to variable import levies

GRAINS & OILSEEDS, PRODUCTS



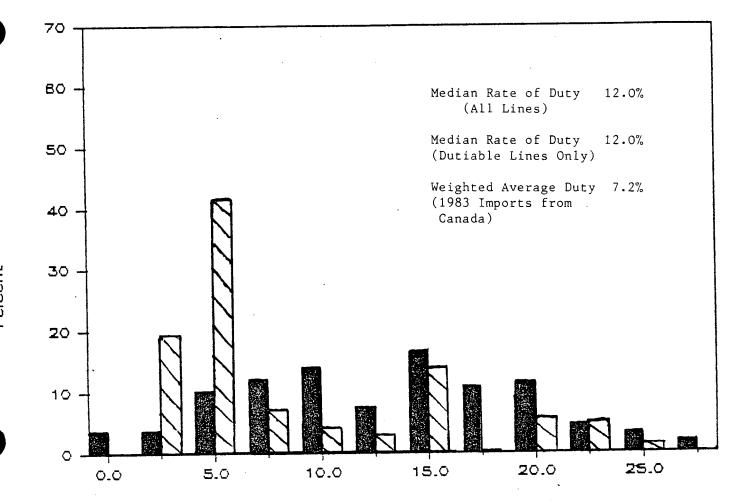
Common External Tariff Lines

1983 EEC Imports from Canada

All oilseeds (e.g. soya, canola, flaxseed)	Free	Canola oil, crude, industrial use	5%
Oilseed flour and meal, except soya	Free	Soyabean flour and meal	7%
Wheat, rye, barley, oats, corn	Free ^P	Canola oil, crude, other	10%
Barley malt	Free ^P	Canola oil refined	15%

P: Subject to variable import levies.

FRUITS & VEGETABLES



 $\mathcal{F}_{\mathcal{F}_{\mathcal{A}}}^{\mathcal{F}_{\mathcal{F}_{\mathcal{A}}}}(x)$

Common External Tariff Lines

 ∇Z

1983 EEC Imports from Canada

Examples

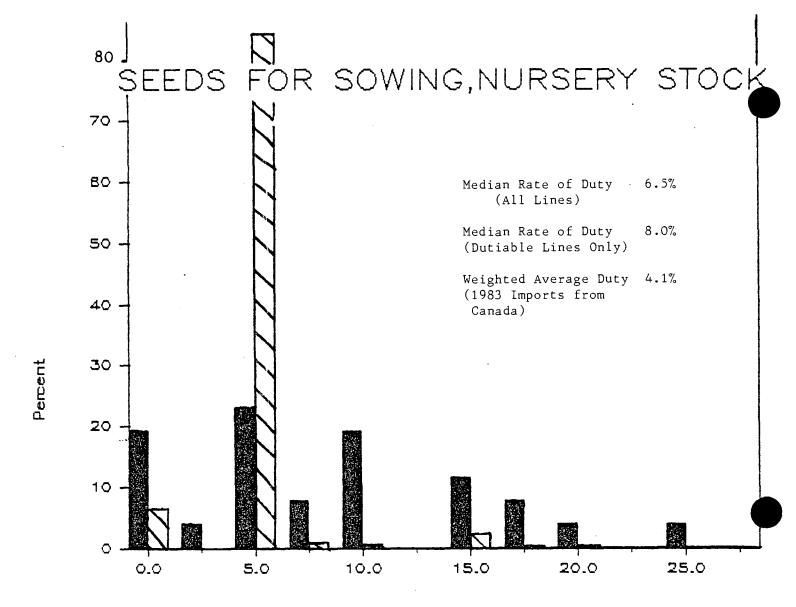
Dried peas and beans	3%	Frozen vegetables	18%
Seed potatoes	7%	Blueberries, frozen	18%
Table potatoes - Jan. 1 - May 15* - May 16 - June 30 - Other	15% 21% 18%	Pickles Canned beans	20% 24%

Apples, fresh, chilled:

- Jan. 1 - March 31 8%, but min. 2.3 ECU/100kg - Apr. 1 - July 31 6%, but min. 1.4 ECU/100kg

- Aug. 1 - Dec. 31 14%, but min. 2.4 ECU/100kg

: Unbound



111/2

Common External Tariff Lines

ZZ

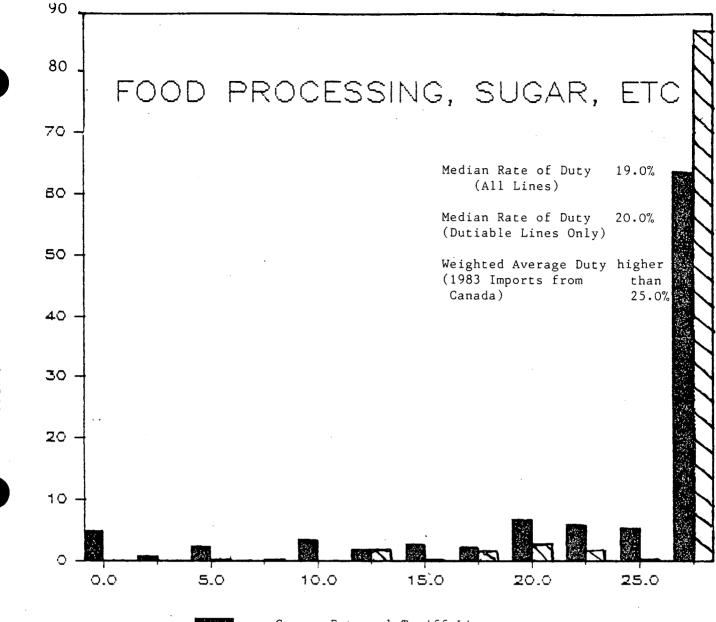
1983 EEC Imports from Canada

Examples

etc.

Grass seeds for sowing 4% Cut flowers,
-1 Nov. - 31 May 17%
Clover seeds for sowing 4% -1 June - 31 Oct. 24%
Rose plants, shrubs, bushes,

13%



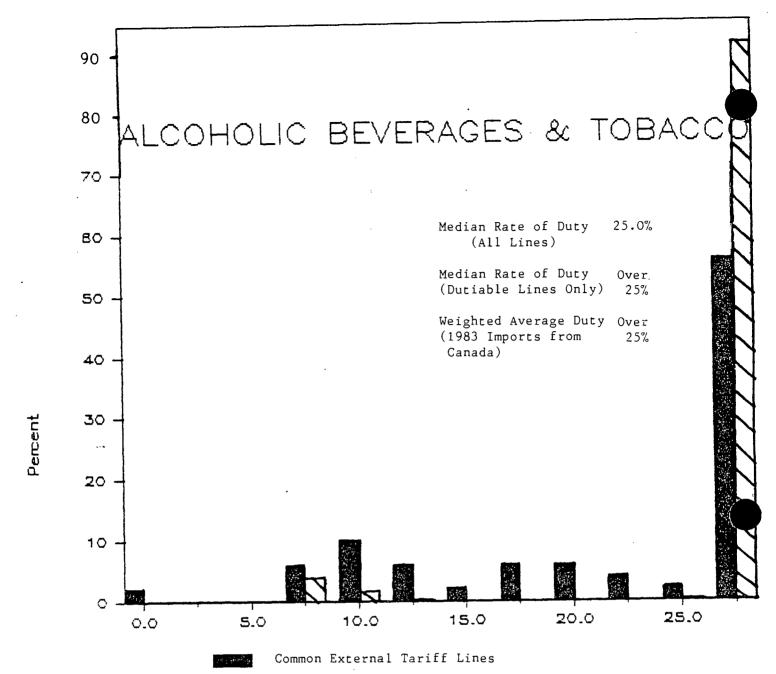
Common External Tariff Lines

1983 EEC Imports from Canada

Maple sugar and syrups	Free **P	Candy	13% ^P
Canned, frozen corn	8% + variable	Sauces, condiments, etc. tomato-based	, 16%
Spaghetti, macaroni, all pasta	12% ^P	Honey	27%
Sauces, condiments, etc. other than tomato-based	12%	Vinegar, bulk	6 ECU/ hectolitre

^{**} : bound at 10%

P: Subject to variable import levies.



1983 EEC Imports from Canada

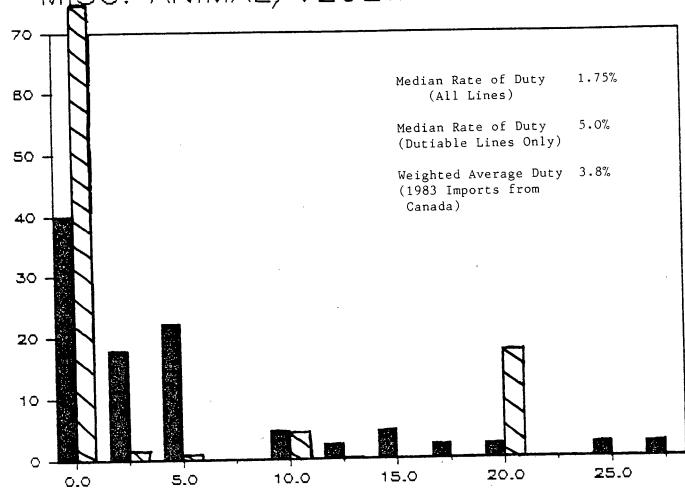
Examples

Beer	24%	Canadian whisky,	0.40 ECU/hecto- litre +
Cigarettes	90%	bottled	0.40 ECU/% volume of alcohol
Pipe tobacco	117%		+ 3 ECU/hecto- litre
Canadian whisky, 0.40 ECU/hectoli	.tre +	Flue cured Virgi	nia- 23%, min.

Canadian whisky, 0.40 ECU/hectolitre + bulk 0.40 ECU/% volume of alcohol

type tobacco 28 ECU/100 kg, max 30 ECU/100 kg

MISC. ANIMAL/VEGETABLE PRODUCTS



Common External Tariff Lines

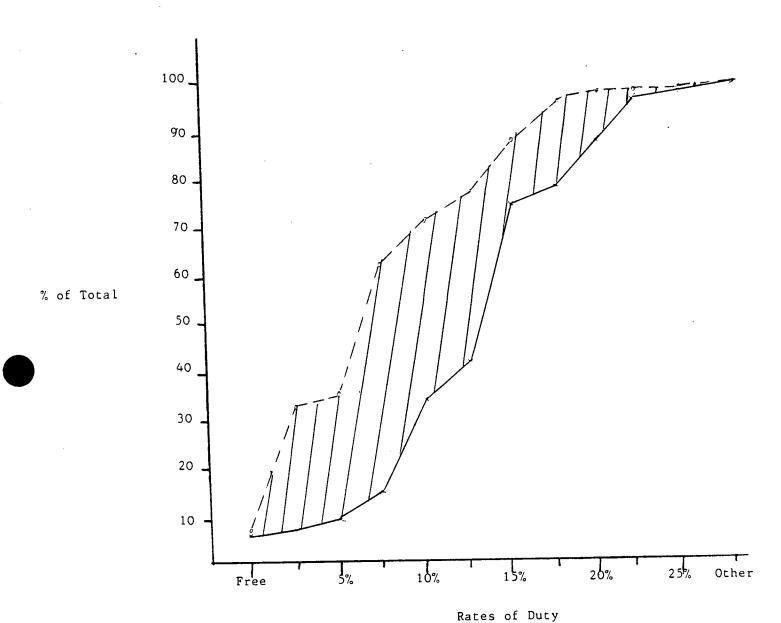
1983 EEC Imports from Canada

Examples

Percent

Natural sausage casings	Free	Hops	9.0%
Peatmoss	Free	Christmas trees	10.0%
Agglomerated peat	1.4%	Potato flour, granules, flakes (e.g. instant mashed potatoes)	19.0%

II - FISH AND FISH PRODUCTS



Common External Tariff Lines

1983 EEC Imports from Canada

FISH AND FISH PRODUCTS

			Me	edian Rate of Duty	15	5%
1				(All Lines)		
70				dian Rate of Duty	\ .	- 0,
60		•		(Dutiable Lines Onl	y) 15	0%
60 -				ighted Average Duty		%
				(1983 EC Imports fr Canada)	om	
50 -				,		
40 -						
of Total						
30						
	Γ	7	14.5 TA			
20 -						
10	N					
					330	
					100	7
Free	5%	10%	1 5%	20%	25%	Other



Common External Tariff Lines



1983 EC Imports from Canada

EXAMPLES:

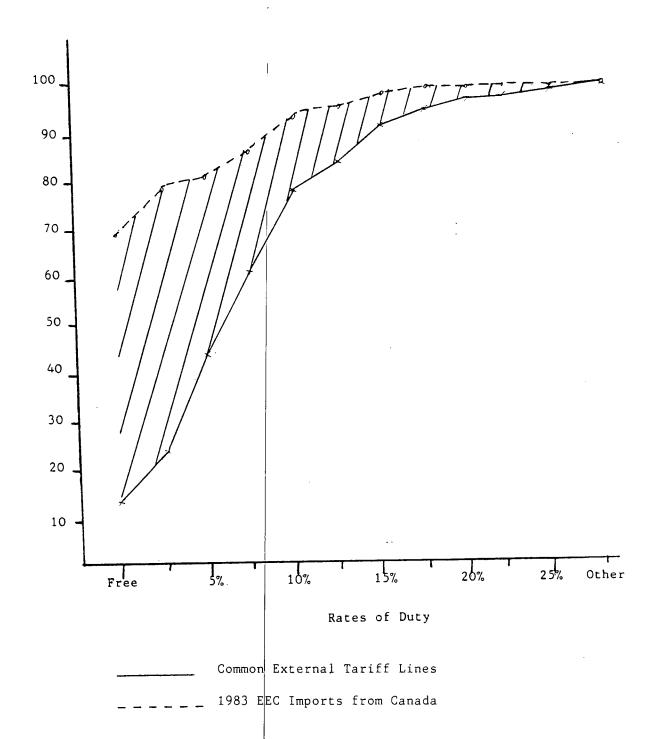
Frozen salmon	2%	Flounder fillets, frozen	15%
Canned salmon	5.5%	cod fillets, frozen whole herring (16 June - 14 Feb.)	1 3 %
Live Lobsters	8.0%		1 601
Whole frozen	9.9%	Canned crab	16%
lobsters		Canned lobster, squid, peeled	20%
Frozen cod	12%	shrimp, etc.	
		Frozen whole herring	
Dried, salted,	13%	(15 Feb 15 June)	Free

III - ENERGY AND RESOURCE BASED PRODUCTS

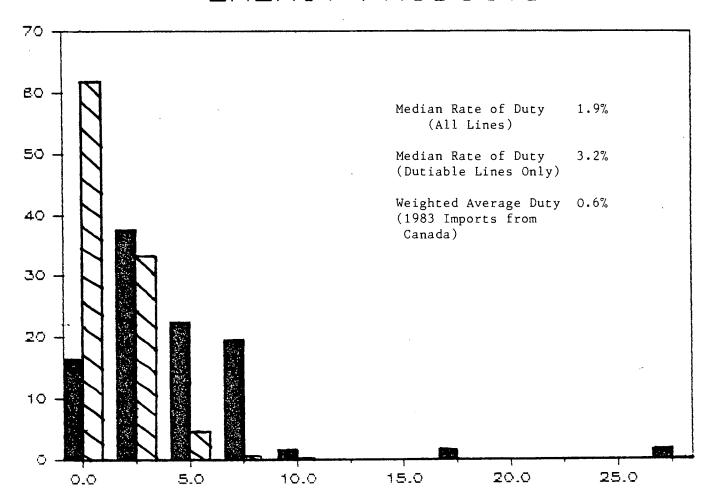
This section includes bar graphs for the following sectors:

- . Energy Products
- . Non-ferrous Metals and Ores
- . Non-metallic Minerals (including Glass)
- . Wood and Wood Products
- . Pulp and Paper
- . Petrochemicals

% of Total



ENERGY PRODUCTS



Control of the

Common External Tariff Lines

77

1983 EEC Imports from Canada

Uranium ore		Free	Lube oils, for mixing	4%
Coal		Free	Paraffin wax	4.4%
Crude oil	. ,	Free	Motor fuels	6.0%
Asphalt		Free	Heavy water	10.0%

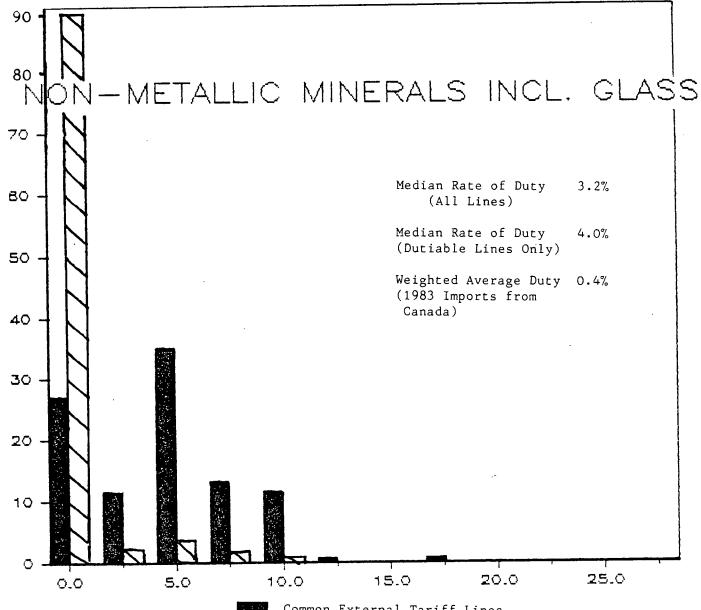
NON-FERROUS METALS AND MINERALS Median Rate of Duty 4.4% (All Lines) 70 **-**Median Rate of Duty 5.0% (Dutiable Lines Only) 60 Weighted Average Duty 0.4% (1983 Imports from Canada) 50 • 40 -% of Total 30 20 . 10 5% 20% Free 10% 15% 25%

受力的

Common External Tariff Lines

1983 EEC Imports from Canada

Ores, slag, etc	Free	Unwrought magnesium	5.3%
Coin	Free	Unwrought aluminum	6.0%
Unwrought copper and master alloys, unwrought nickel,		Unwrought tungsten	6.0%
unwrought lead	Free	Copper pipes and tubes	6.0%
Unwrought zinc	3.5%	Copper wire	6.5%
Rolled silver, unwrought	3.8%		

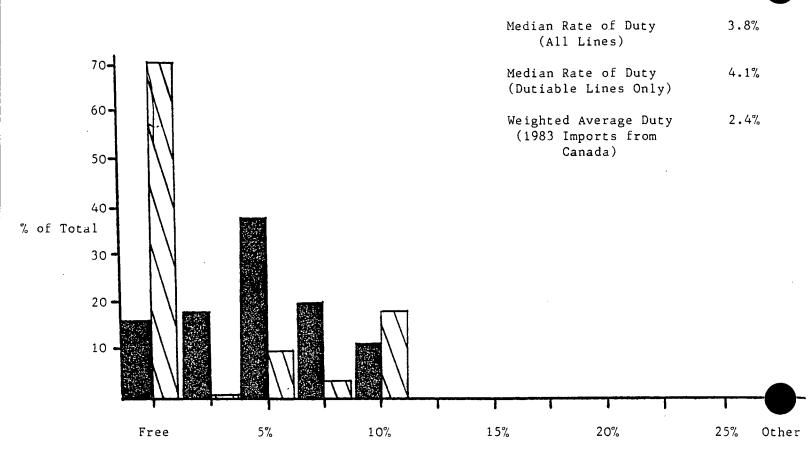


Common External Tariff Lines

1983 EEC Imports from Canada

Sulphur, graphite, barium, barium sulphate, gypsum, asbestos, fluorspar	Free	Refractory and other bricks	4.0%
asbescos, fluorspar	rree	Article's of friction	
Barium carbonate	1.0%	material	5.3%
Asphalt shingles	2.5%	Fiberglass articles	5.6%
Gypsum wallboard	2.9%	Fiberglass, non-textile	6.5%
		Articles of asbestos, miscellaneous	6.9%

WOOD PRODUCTS



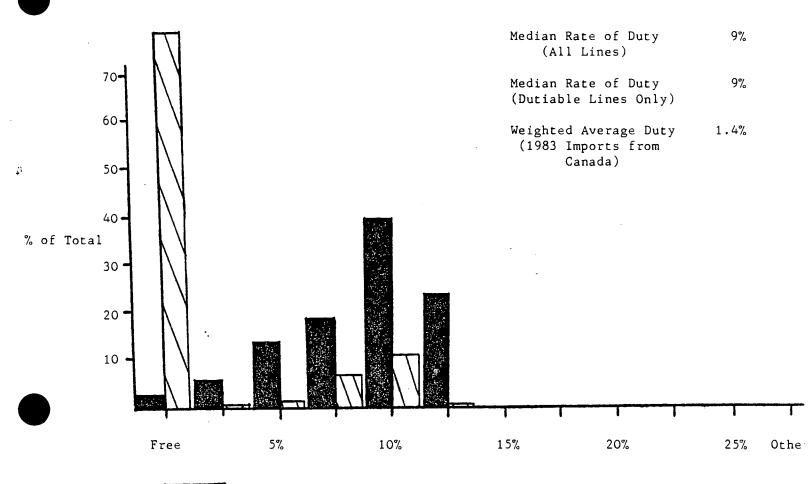
3477

Common External Tariff Lines

1983 EEC Imports from Canada

Logs, charcoal, rough lumber, wood chips, etc.	Free	Miscellaneous wood articles	4.9%
Softwood plywood .		Prefab. housing and	
- in quota	Free	parts	6.0%
– ex quota	10%		
·		Hardwood plywood	10.0%
Parquet flooring	4.0%		
		Waferboard, particle-	
		board, etc.	10.0%

PULP AND PAPER



全人的

Common External Tariff Lines

1983 EEC Imports from Canada

Pulp	Free	Miscellaneous bulk paper and boards, other 9%	%
Newsprint - in quota - ex quota	Free 4.9%	Writing papers and blocks, cut-to-size 9%	%
Miscellaneous bulk paper	4.9%	Pulp articles (e.g. egg cartons) 10	0%
and board, water lined	4.7/0	Boxes, bags, etc 12	2%

PETROCHEMICALS

				Rate of Duty 1 Lines)	7	.4%
70 -				Rate of Duty e Lines Only)	7	.6%
60 - 50 -			(1983]	l Average Duty Imports from Canada)	6	.6%
40 - % of Total 30 - 20 - 10 -						
Free	5%	10%	15%	20%	25%	Other



Common External Tariff Lines

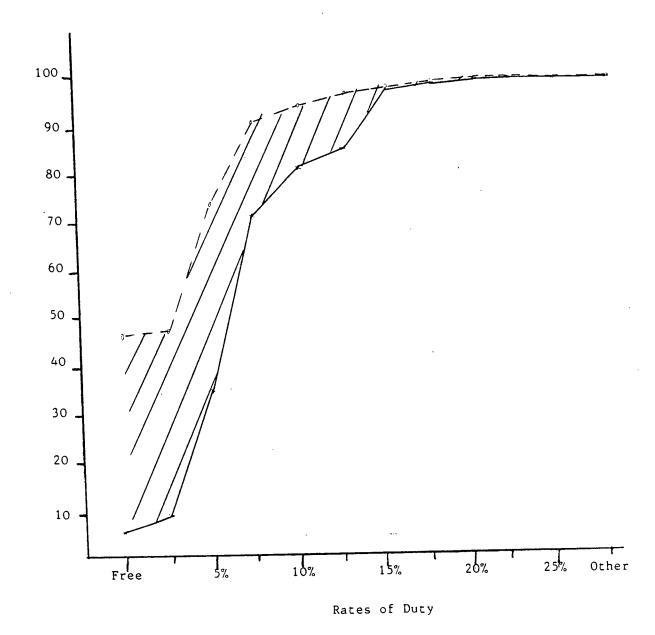
1983 EEC Imports from Canada

Ethylene, benzene, toluene,		Ethylene dichloride	12.0%
xylene xylene	Free	denytene dientoride	12.0%
Natural and synthetic rubbers	Free	Polyethylene, poly- propylene, polystyrene and PVC resins	12.5%
Styrene	6%	and 110 resting	12.5%
		Methanol	13.0%
Propyl alcohol	6.9	1 1	
Ethylene		Ethylene glycol	13.0%
and propylene oxydes	7.9%	Pentaerythritol	13.0%

IV - FABRICATING AND MANUFACTURING

This section includes bar graphs for the following sectors:

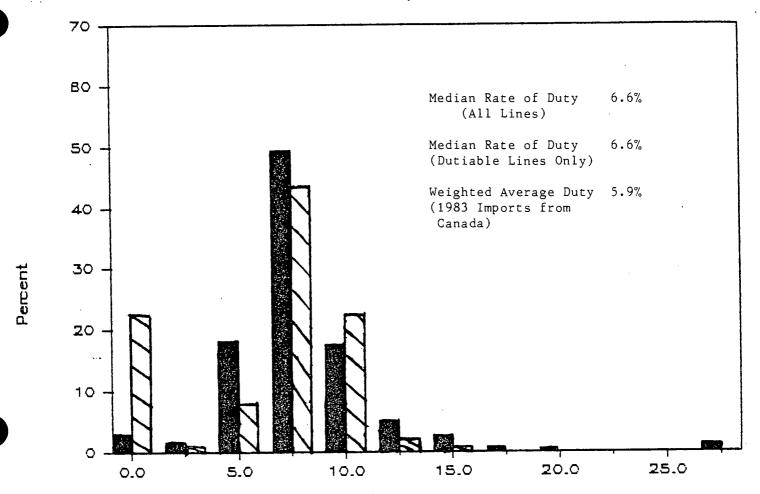
- . Rubber, Chemicals (excluding Petrochemicals) and Plastics
- . Iron and Steel
- . Metal Fabricating
- . Machinery
- . Motor Vehicles and Parts
- . Aircraft
- . Shipbuilding
- . Rolling Stock (including Urban Transit)
- . Telecommunications
- . Computers and Related Business Equipment
- . Scientific, Medical and Related Apparatus
- . Electrical Generation and Transmission Equipment
- . Appliances
- . Consumer Electronics
- . Miscellaneous Electrical Goods
- . Printing and Publishing
- . Footwear, Leather, Furs, Travel Goods
- . Textiles and Knitting Mills
- . Clothing and Accessories
- . Furniture and Fixtures
- . Miscellaneous Manufactured Goods



% of Total

_____ Common External Tariff Lines
____ 1983 EEC Imports from Canada

RUBBER, CHEMICAL (EX PETRO) & PLASTIC



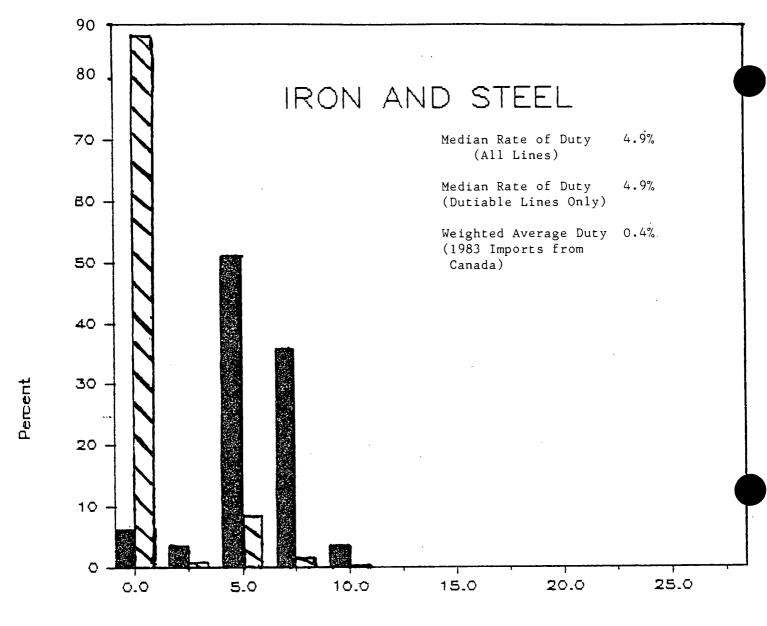
 $(1, \cdot, \cdot, \cdot, \cdot, \cdot)$

Common External Tariff Lines

ZZ

1983 EEC Imports from Canada

Examples			
Potash	2.1%	Vanillin	8.0%
Phenol	3.0%	Rubber belting for machines	10.0%
Sulfur	4.0%	Caustic Soda	12.0%
Ammonium nitrate:		Caustic Soda	12.0%
- chemical grade	3.0%	Plastic film, sheets,	
- fertilizer grade	8.0%	strips	12.5%
Vaccines	6.0%	Vinyl floor coverings	12.5%
Titanium oxides and pigments	6.0%		

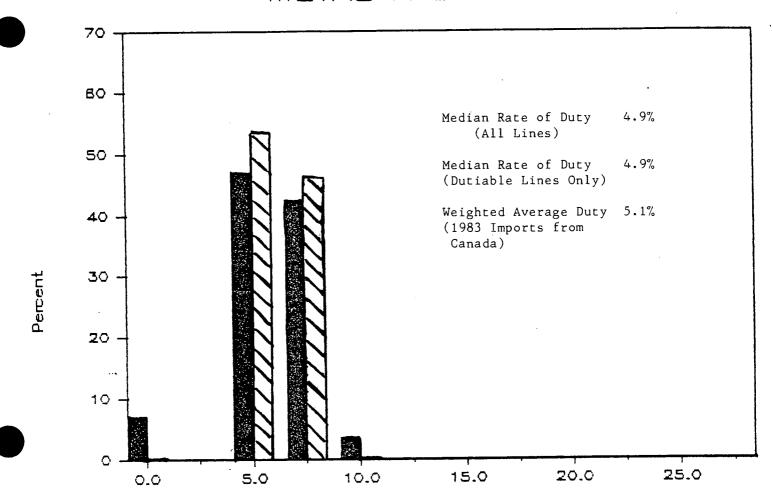


Common External Tariff Lines

1983 EEC Imports from Canada

Iron ore, iron & steel scrap	Free
Pig iron	3.2%
Carbon steel re-rolling coils	4.4%
Carbon steel, bars, rods	4.4%
Stainless steel re-rolling coils, bars, sheets, etc.	6.0%

METAL FABRICATING



e al _ 20

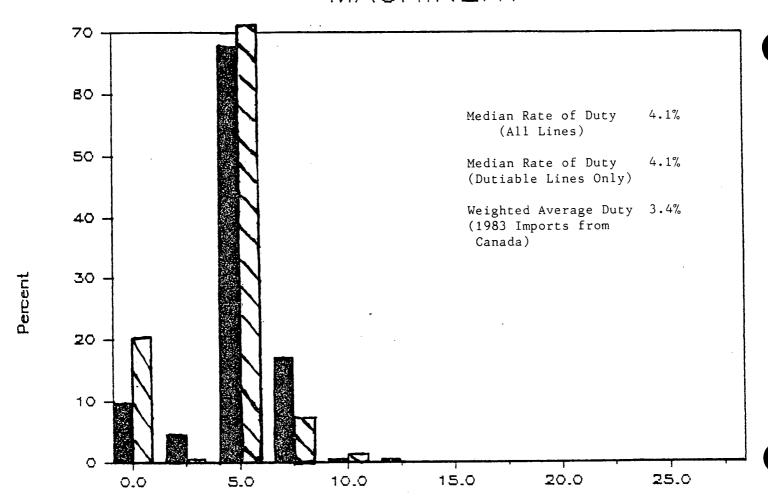
Common External Tariff Lines

ZZ

1983 EEC Imports from Canada

Chainsaw blades	4.0%	Locks and padlocks	5.6%
Rock drilling tools, carbide	4.6%	Aluminum buildings	7.0%
Nails	4.6%	and parts	
Compressed gas containers	4.9%		

MACHINERY



oh 1994.

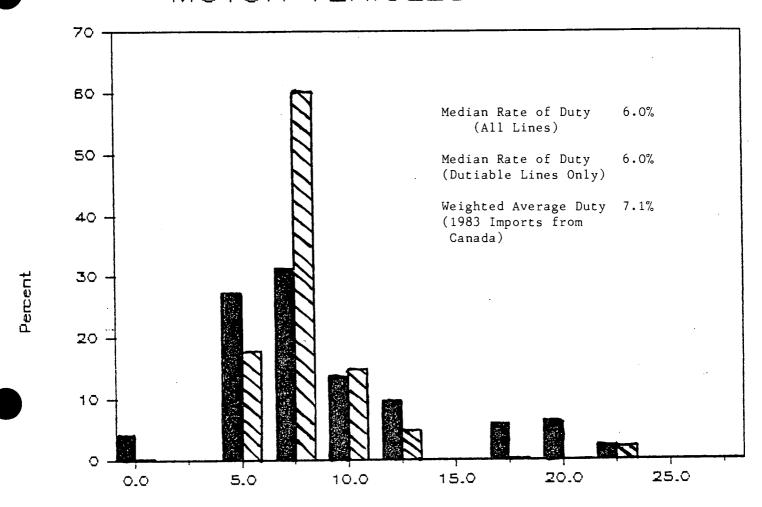
Common External Tariff Lines

ZZ

1983 EEC Imports from Canada

Chainsaws, gasoline powered	3.0%	Welding machines	5.1%
Agricultural machinery	3.5%	Front end loaders, bulldozers	6.5%
Paper-making machinery	3.8%	Ball & roller bearings	9.0%
Knitting machine needles	3.8%	Outboard motors:	
Most pumps	4.0%	- 325 cc or less	10.0% 7.0%
Steam turbines	5.0%		

MOTOR VEHICLES AND PARTS



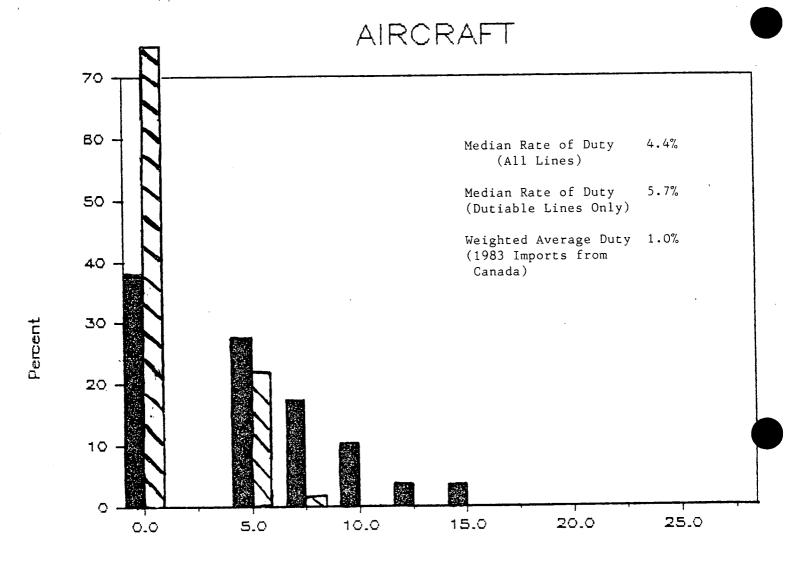
March

Common External Tariff Lines

Z

1983 EEC Imports from Canada

Assembly parts, OEM	4.9%	Agricultural and	0 =9/
Automotive tires	5.8%	forestry tractors	8.5%
		Cars	10.0%
Sparkplugs	5.8%		
		Large buses	20.0%
Aftermarket parts	6.9%	•	
		Large trucks, except	
		dump trucks	22.0%
		<u>.</u>	



freight.

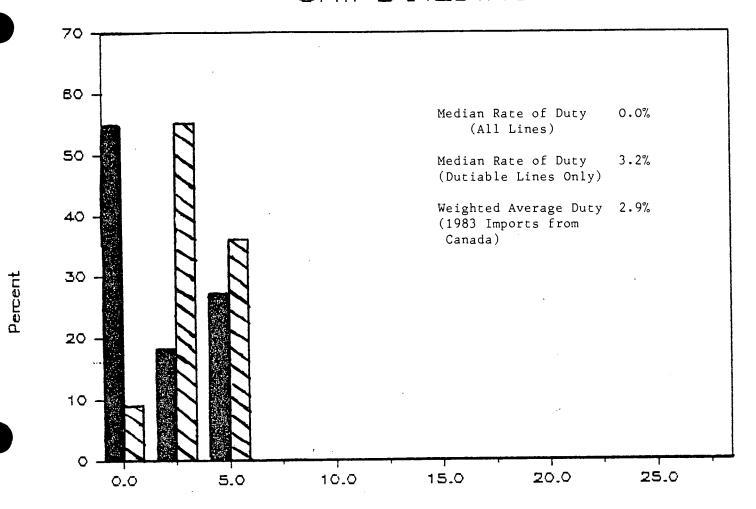
Common External Tariff Lines

ZZ

1983 EEC Imports from Canada

and parts	Free
Hang gliders	Free
Helicopters other than civil, over 2000 kg	5%
Non-civil aircraft, between 2000 - 15000 kg	5.5%

SHIPBUILDING



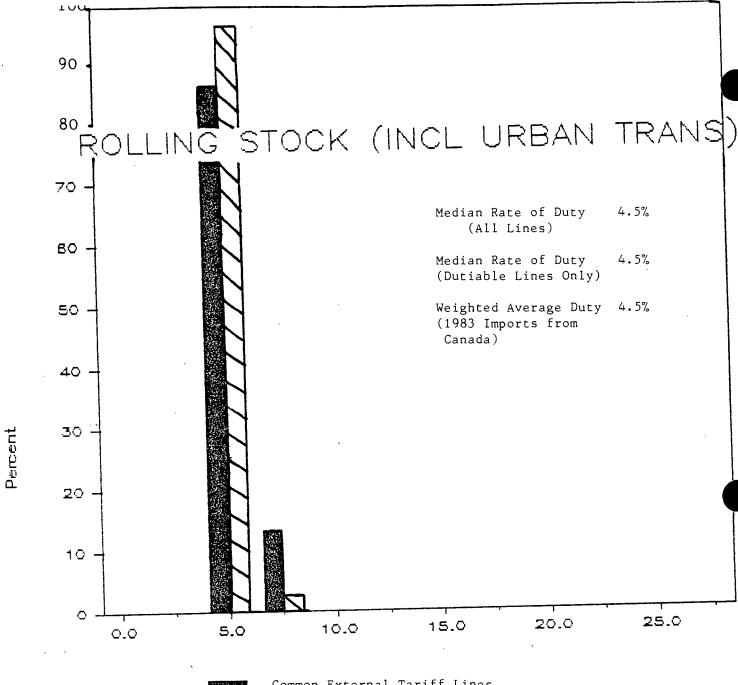
nelled.

Common External Tariff Lines

ZZ

1983 EEC Imports from Canada

Seagoing vessels	Free
Non-seagoing drilling rigs	3.2%
Inflatable boats	3.8%
Buoys and beacons	4.9%



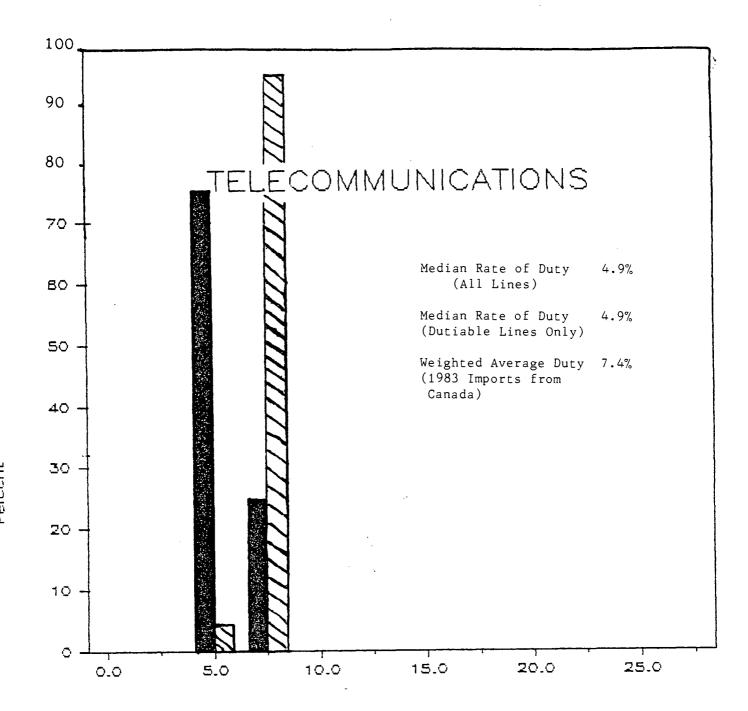
Common External Tariff Lines

1983 EEC Imports from Canada

Examples

Electric rail locomotives and cars, mechanically propelled

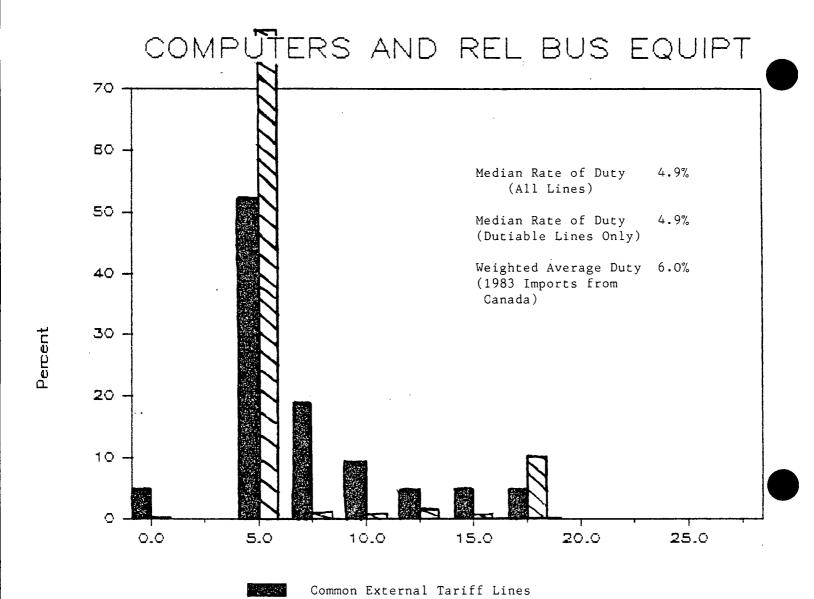
Railway vans, wagons and trucks 5.0%



Common External Tariff Lines

1983 EEC Imports from Canada

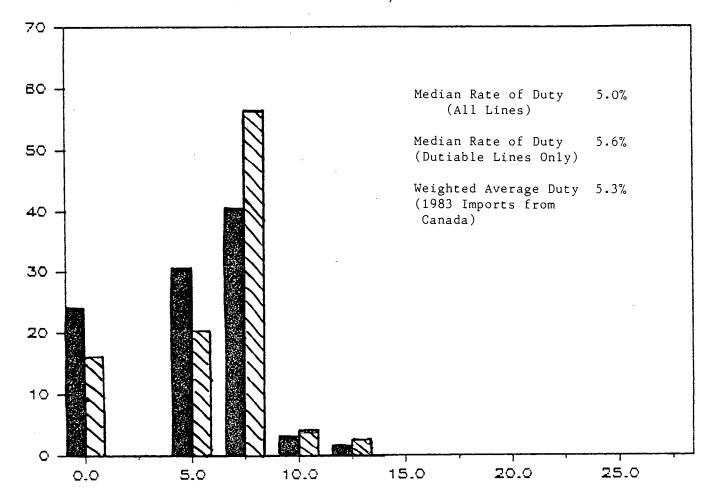
Transmitters	4.9%
Telephone apparatus: -conditional on U.S. concessions -otherwise	5.1% 7.5%
Transmitter receivers	6.5%



1983 EEC Imports from Canada

Computer parts	4.0%
Typewriters	4.6%
Computer equipment	4.9%
Electronic calculating machines	12.0%
Electronic micro circuits (e.g. semi-conductors)	17%

SCIENTIFIC, MEDICAL/REL. APPARATUS



s part

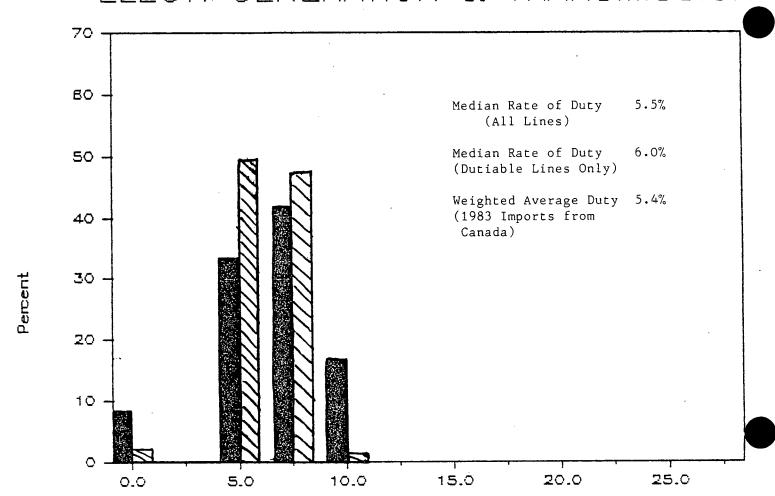
Common External Tariff Lines

ZZ

1983 EEC Imports from Canada

T.V. cameras	4.9%
Thermostats	5.0%
Medical, dental, surgical instruments and appliances	5.3%
Microscopes	10%

ELECT. GENERATION & TRANSMISSION



 $i \in J = \{j_1, \ldots, j_n\}$

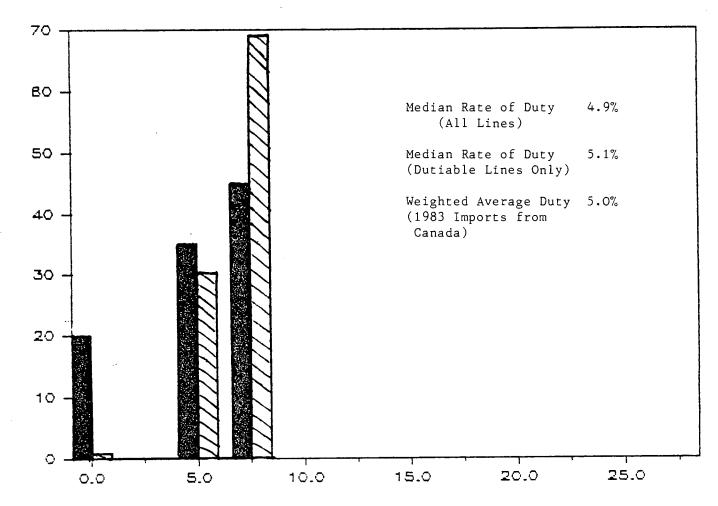
Common External Tariff Lines



1983 EEC Imports from Canada

Other generators and motors	5.0%
Transformers	6.5%
Synchronous motors, not more than 18 watts	8.5%
Ceramic insulators	10.0%

APPLIANCES



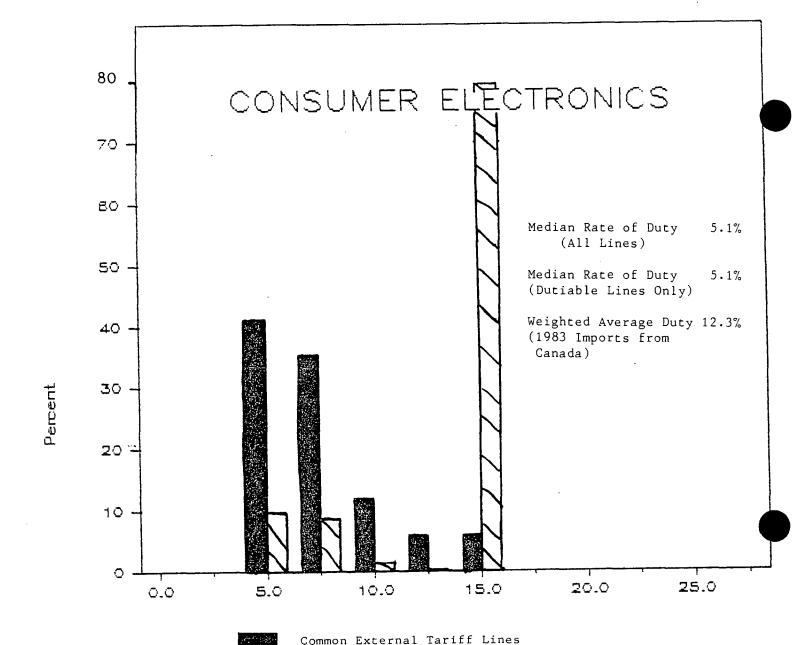
J. British

Common External Tariff Lines

ZZ

1983 EEC Imports from Canada

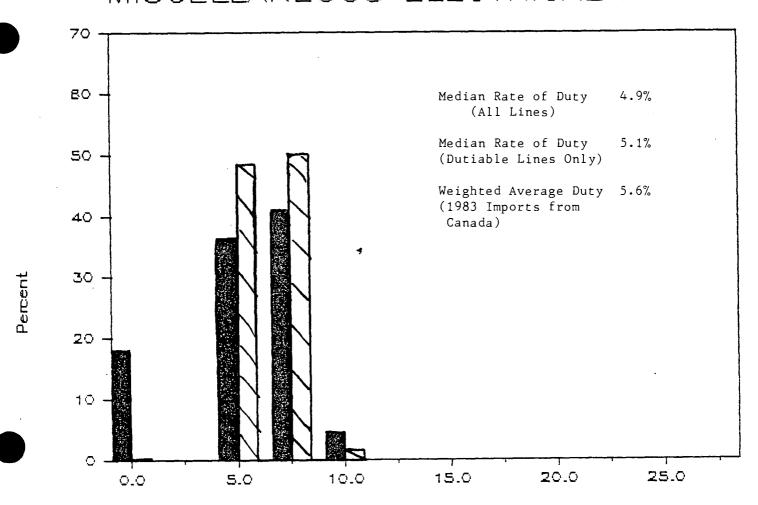
Vacuum cleaners and polishers	4.0%	Stoves .	4.9%
Electric shavers	4.6%	Electric clothes washing machines	5.1%
Household dishwashers	4.9%	Air conditioners	5.3%
Food processors	4.9%		
		Hairdryers, haircurlers, etc.	6.0%



1983 EEC Imports from Canada

Tape decks	7.0%
Video cassette recorders	8.0%
Record players	9.5%
Pocket pagers	12.0%
Stereo equipment, tuners, receivers (including radio and TV)	14%

MISCELLANEOUS ELECTRICAL PRODS



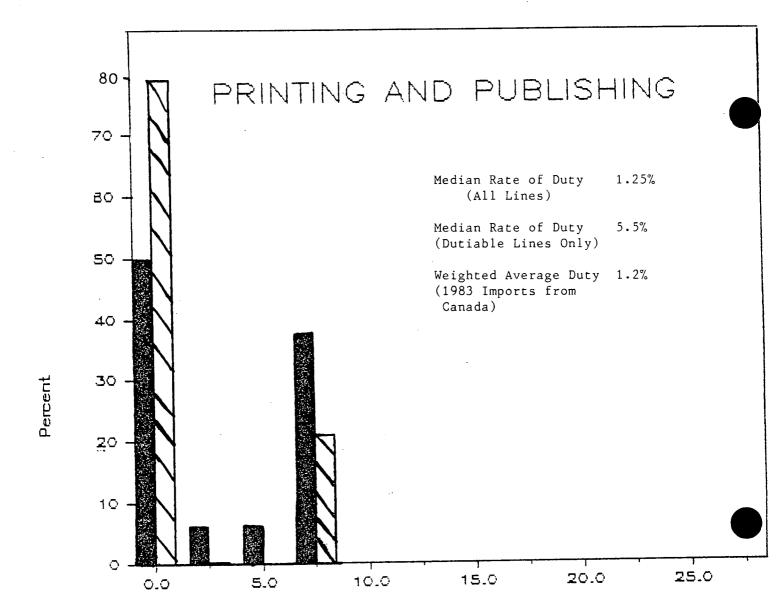
1.5

Common External Tariff Lines



1983 EEC Imports from Canada

Electric chainsaws	4.5%
Microphones and loudspeakers	4.9%
Lamps	4.9%
Batteries	8.9%

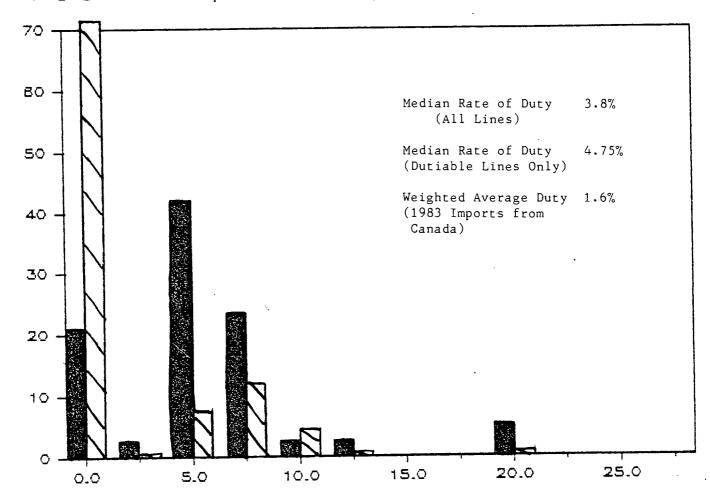


Common External Tariff Lines

1983 EEC Imports from Canada

Books	Free
Other printed matter (e.g. catalogs)	5.8%
Calendars	. 6.0%

FOOTWEAR, LEATHER, FUR, TRAVEL GOODS



100

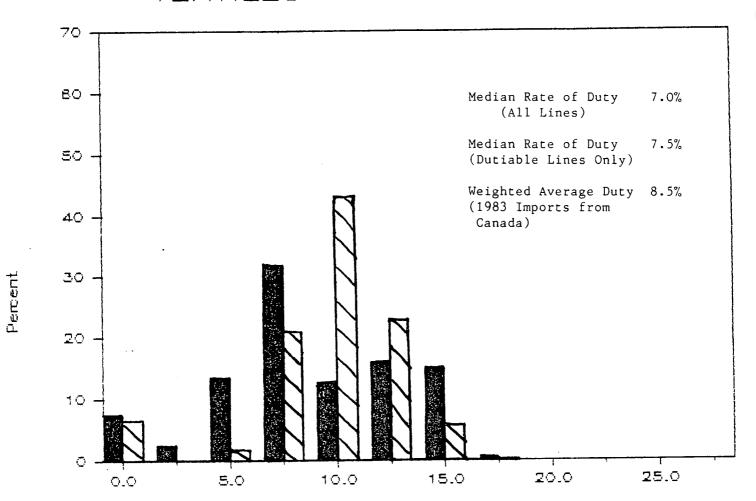
Common External Tariff Lines

ZZ

1983 EEC Imports from Canada

Raw hides and skins	Free	Leather gloves	10.0%
Miscellaneous articles of leather	4%	Travel goods (e.g. bags, briefcases)	12.0%
Miscellaneous articles of fur skin	6.0%	Footwear with soles of rubber or plastic	20.0%
Footwear with soles of leather	8.0%		

TEXTILES AND KNITTING MILLS



强制分。

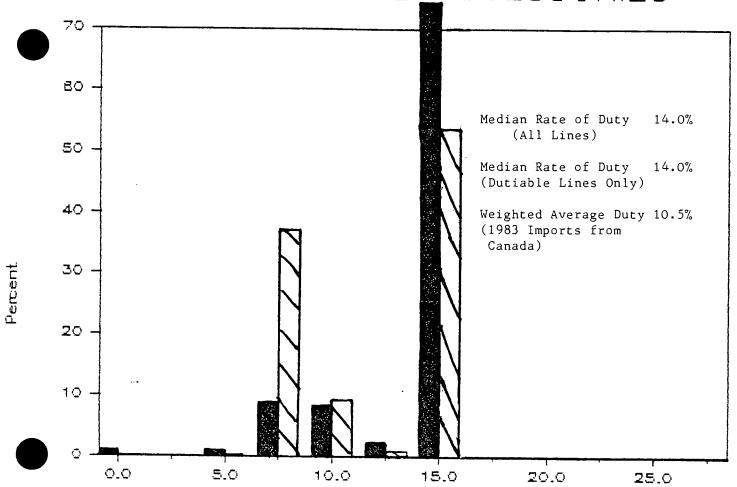
Common External Tariff Lines

 \overline{Z}

1983 EEC Imports from Canada

Wool in the raw	Free	Knitted or crocheted fabrics of man-made	
Raw cotton	Free	fibres	12%
Yarn of man-made fibres (discontinuous)	9%	Linens	13%
		Blankets	14%
Woven fabrics of man-made fibres (continuous)	11%		

CLOTHING AND ACCESSORIES



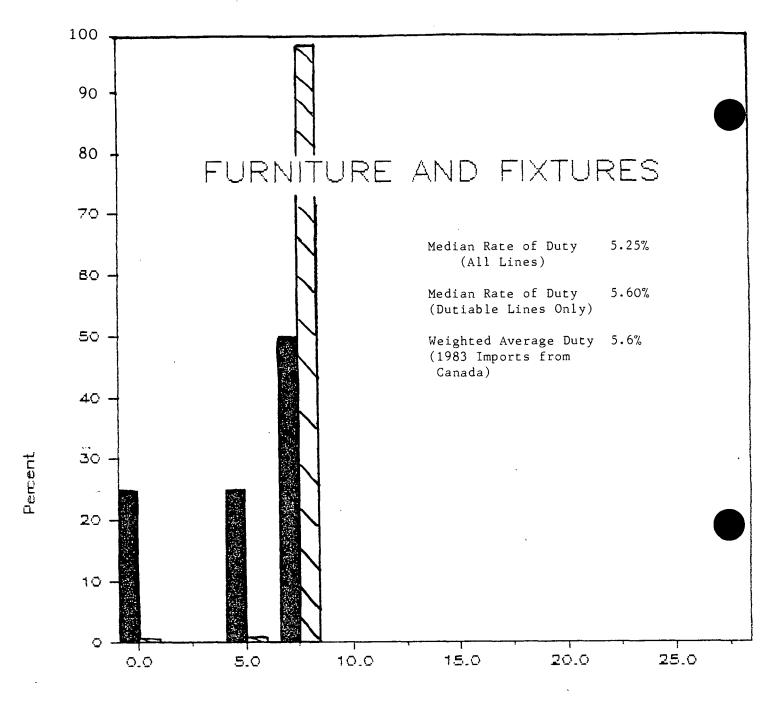
(1) Exp.

Common External Tariff Lines

 \sum

1983 EEC Imports from Canada

Fur clothing	6.0%	Fur hats	10.0%
Rubber clothing	6.2%	Knitted or crocheted	12 0%
Ties	6.3%	under garments	13.0%
Leather clothing	7.0%	Knitted or crocheted outer garments	14.0%
Scarfs and shawls	8.0%		
Gloves	8.9%		



Paragraph.

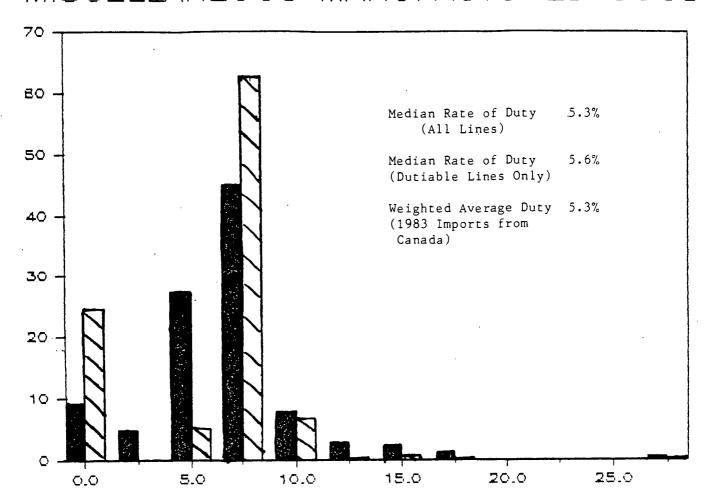
Common External Tariff Lines

17

1983 EEC Imports from Canada

Medical, dental, surgical furniture	4.9%
Household and office furniture	5.6%
Articles of bedding	6.5%
Mattresses	7.0%

MISCELLANEOUS MANUFACTURED GOODS




. .

Common External Tariff Lines

ZZ

1983 EEC Imports from Canada

Paintings, prints, litho, sculpture, collector's species	Free	Electric clocks	6.2%
Jewellery, precious metal	3.5%	Non-electric cooking apparatus	6.5%
Films, unexposed, 35mm or less	5.3%	Photographic cameras	7.2%
Upright pianos	5.8%	Table and kitchen knives	s,
Laboratory glassware	5.8%	forks and spoons	. = -2
Optical glass fibre (e.g. fibre optic)	5.8%	(stainless steel)	17.0%



:

TARIFF PROFILES

Technical Explanatory Note

The attached bar graphs present tariff profiles for Canada, the USA, EEC and Japan, overall and by sectors. The tariff profiles were prepared on the basis of the following:

- tariff lines distributed to different sectors as per Annex I;
- . 1983 trade allocated to 1987 post-Tokyo Round rates;
- . AVE's where tariffs are in terms of specific or compound rates;
- . GATT bound rates or applied if no binding exists;
- . Auto Pact trade has been excluded;
- illustrative tariff items and rates of particular interest to Canada have been set out for each sector;
- . average (median) rate of duty for all tariff items;
- . average (median) rate of duty for dutiable items only;
- trade weighted average duty by sector based on actual imports from Canada in 1983 (except, of course, for Canada's own tariff profiles).

Agricultural and Food Products

Livestock and Meat

100-1 to 1400-1 excluding 200-1, 830-1, 905-1 to 930-1

Dairy Products

1700-1 to 1800-1 4300-1 to 4502-1 27740-1

Poultry and Poultry Products

200-1 830-1 905-1 to 930-1 1600-1 to 1610-1

Grains and Oilseed Products

4900-1 to 6300-1 6900-1 to 6930-1 27600-1 to 27825-1 excluding 27740-1

Fruits and Vegetables

4710-1 to 4800-1 7120-1 8305-1 8701-1 to 11400-2 excluding 9023-1, 9100-1, 10530-1, 10535-1, 10800-1

Seeds for Sowing and Nursery Stock

7000-1 to 8240-1 excluding 7120-1

Food Processing, Sugar, Cocoa, Tea, Coffee

1800-5 3400-1 to and 4605-1 4505-1 6500-1 to 6600-1 9023 - 19100-1 10530-1 10535-1 10800-1 13400-1 14100 - 2to 16810-1

Alcoholic Beverages

14201-1 to 16504-1

Miscellaneous Animal/Vegetable Products

```
1505-1
1520-1
3500-1
3800-1
               3805-1
          and
3910-1
          to
                3940-1
          and 54005-2
54005-1
54010-1
54015-1
71100-7
71110-1
84700 - 1
```

Fish and Fish Products (and shellfish)

```
11500-1 to 13305-1
26500-1 to 26515-1
66325-1 to 66340-1
```

Energy and Resource Based Products

Energy Products

```
26701-1 to 27502-1

58600-1 to 59000-1

27300-1 to 27320-1

92852-2, 68120-1, 58400-1, 58500-1

59105-1, 68120-1
```

Non-Ferrous Metals and Ores

```
32900-1 to 36510-1

37200-1, 43851-1, 43866-1, 82900-1

86100-1

excluding 35200-1 to 35250-1

35400-1 to 35410-1

36200-1 to 36220-1
```

Non-Metallic Minerals and Products, Including Glass

```
19200-4

28100-1 to 32300-1

71100-1

77100-1

excluding 28600-1 to 28900-2

30100-1
```

Forest Products

Wood and Wood Products

49300-1 to 50735-1 51000-1, 51105-1 excluding 50603-1 to 50605-1

Pulp and Paper

18800-1 to 20225-1 exlcuding 19200-4 19400-1

Petrochemicals

61605-1 92901-1 to 92945-2 93901 to 93906 excluding 92903-1 92905-1 to 92908-1 92910-1 to 92945-1

Fabricating and Manufacturing

Rubber, Chemicals (other than Petrochemicals) and Plastics

```
92858-3
92801-1
          to
92903-1
                92908-1
92905-1
          to
                92945-1
92910-1
          to
20610-1
                20625-1
          to
                22300-1
22001-1
          to
43898-1
61605-2
                61655-1
          to
61800-1
                61805-1
          to
61820-1
                61900-1
          to
93907-1
          to
                93907-10
                93819-34
93100-1
          to
          68406-1,
68300-1,
          82610-1,
71120-1,
                    84900-1, 85001-1,
85002-1,
          85005-1
85100-1
          to
                85400-1
85600-1
          to
                86000-1
                86500-1
86200-1
          to
          86800-1, 87100-1, 87270-1,
86750-1,
87290-1
                91510-1
89900-1
          to
91510-3,
          91511-2
92501-1
          to
                92501-4
92503-1,
          92509-1
```

Iron and Steel

```
40116-1
37301-1
          to
41008-1
43000-1
          to
                43140-1
43200-1
                43300-1
          to
43858-1
          to
                43862-1
43867-1
          and
                43879-1
43882-1
          to
                43884-1
                43891-1
43887-1
          and
43895-1
                43897-1
          to
46400-1
                47115-1
                               44561-1
          and
                         and
82600-1,
          82605-1
                         43140-1
excluding 43135-1
                    to
           40111-1
                    to
                        40116-1
           43000-1
                         43120-1
                    to
           43125-1
                    to
                        43132-1
          39401-1
```

Metal Fabricating

```
44603-1
           to
                 46000-1
43135-1
                 43140 - 1
           and
40111-1
           to
                 40117-1
40500-1
                 40800-1
           to
43000-1
           to
                 43120-1
                 35250-1
35200-1
           to
36200-1
                 36220-1
           to
```

Machinery

```
37000-1
41001-1
                41004-1
           to
41011-1
           to
                41310-1
41600-1
                42615-1
           to
42700-1
           to
                42895-1
44200-1
           to
                44210-1
49101-1
           to
                49220-1
40900-1
           to
                41000-1
44621-1
                44627-1
           to
44700-1
```

excluding 42400-1, 42700-5, 40922-1 42300-1 and 42305-1 42700-2 and 42805-3 42700-11 to 42700-13

Transportation Equipment

Motor Vehicles and Parts

43803-1 to 43868-1

41006-1, 42400-1, 41105-1

61810-1

61815-1 to 4

Aircraft

44045-1 to 44062-1

Shipbuilding

44001-1 to 44031-1

Rolling Stock (including Urban Transit)

39401-1

40401-1

43405-1 to 43500-1

44603-2

Electrical Equipment

Telecommunications Equipment

44506-1, 44508-1

Computers and Related Business Equipment

41400-1 to 41450-1

Scientific, Medical and Related Apparatus

32700-1 to 32810-1

47600-1 to 48205-1

43125-1 to 43132-1

43145-1 to 43160-1

42300-1 and 42305-1

Electrical Generation and Transmission

42700-2, 42805-3

44514-1 to 44515-1

44519-1

Appliances

44300-1 to 44300-4

41500-1 to 41545-1

42700-5

42700-11 to 42700-13

Consumer Electronics

```
44533-1 to 44541-1

44597-1, 44553-1, 44554-1

44572-1, 44573-1, 44583-1

44586-1, 44590-1, 44593-1
```

Miscellaneous Electrical Products

```
44516-1 to 44532-1
excluding 44519-1
44500-1 to 44505-1
44509-1 to 44513-1
83600-1
```

Printing and Publishing

16900-1 to 18405-1 excluding 18115-1

Footwear, Leather, Fur Skins, and Travel Goods

```
61100-1 to 61115-1 excluding 61105-4
61700-1
59900-1 to 61005-1
67300-1, 68700-1, 68705-1
71100-14
62200-1 to 62305-1
61120-1 to 61500-1
```

Textiles and Knitting Mills

```
52010-1
               52271-1
          to
52400-1
               53255-1
          to
53310-1
54105-1
          to
               54220-1
55107-1
               55210-1
          to
55805-1
               56276-1
          to
56330-1
         to
               56342-1
56605-1
          to
               56715-1
56805-2
               56807-1
          to
57200-1
               57300-1
          to
57402-1
               57460-1
         to
52005-1,
          55000-1, 55105-1, 55106-1,
61905-1, 68912-1
```

Clothing and Accessories

```
52305-1
                52310-1
          to
53305-1
54305-1
                54325-1
          ťΟ
                55805-1
55301-1
          to
56300-1
                56920-1
56810-1
          to
56925-1
          to
                57300-1
57600-1
                58000-1
           to
                62800-1
62500-1
           to
          87500-1
64200-1,
53315-1
53405-1
                53420-1
           to
excluding 58000-1
           57200-1
                   to
                        57300-1
```

Furniture and Fixtures

51901-1 to 51903-1 51904-1 58000-1

Miscellaneous Manufactured Products

```
42901-1
                42930-1
          to
                18800-1
18700-1
          to
36600-1
                36900-1
          to
46200-1
                46335-1
          to
62405-1
          to
                62440-1
59600-1
                59725-3
          to
59735-1
          to
                59825-1
44100-1
                44140-1
          to
64900-1
          to
                65105-1
65200-1
          to
                65410-1
69315-1
                69330-1
          to
                32680-1
32305-1
           to
50900-1
          and
                50905-1
                51106-1
51100-1
           to
51110-1
           to
                51120-1
51140-1
           and
                51145-1
           51165-1, 51700-1,
                                51800-1
51160-1,
                59505-1
59501-1
           to
62000-1
           to
                62400-2
                64000-1
62900-1
           to
64700-1
           to
                64810-1
65500-1
           to
                65620-1
65705-1,
           65706-1,
                     65804-1,
                                65805-1,
           65815-1,
                     65820-1,
                                66345-1,
65811-1,
           66505-1,
                                67000-1,
66500-1,
                     66900-1,
           67800-1,
                     67900-1
67100-1,
68000-1
                68115-1
           to
                                68910-1
68500-1,
           68600-1, 68905-1,
69110-1
                71100-10
71100-1
           to
80205-1
```

Miscellaneous Manufactured Products

61105-4			
43905-1 45000-1	to	45005-1	
36200-1	CO	43003-1	
35400-1	to	35410-1	
28600-1	to	28900-2	
30100-1			
50603-1	to	50605-1	
51200-1	to	51600-1	
51805-1			
51125-1			
19400-1		•	
excluding	71100	0-1 and 71100-7	

ALLOCATION OF U.S TARIFF ITEMS BY SECTOR

AGRICULTURAL AND FOOD PRODUCTS

LIVESTOCK AND MEAT

```
100.01 - 100.05,
100.35 - 100.95,
```

106.10 - 107.80,

177.50 - 177.72

DAIRY PRODUCTS

115.00 - 118.30

POULTRY AND POULTRY PRODUCTS

```
100.07 - 100.31,
```

105.10 - 105.84,

119.50 - 119.70

GRAINS AND OILSEED PRODUCTS

```
130.08 - 132.55,
```

175.93 - 175.57,

176.00 - 176.90

178.05 - 178.30,

184.10 - 184.53,

184.58

FRUITS AND VEGETABLES

```
135.10 - 144.30,
```

145.01 - 145.90,

146.10 - 150.50

SEEDS FOR SOWING AND NURSERY STOCK

125.01 - 127.10

FOOD PROCESSING, SUGAR, COCOA, TEA, COFFEE

```
152.00 - 154.90,
```

155.10 - 155.75,

156.10 - 156.55,

157.10,

160.10 - 160.65,

161.01 - 162.15,

165.15 - 165.70,

166.10 - 166.40, 182.05 - 183.05,

184.60 - 184.85,

ALCOHOLIC BEVERAGES AND TOBACCO

```
167.05 - 169.59,
170.01 - 170.80
```

MISCELLANEOUS ANIMAL/VEGETABLE PRODUCTS

```
186.10 - 186.60,
188.10 - 188.50,
190.10 - 193.25
```

ENERGY AND RESOURCE BASED PRODUCTS

FISH AND FISH PRODUCTS(and Shellfish)

```
110.10 - 113.60,
114.01 - 114.55,
177.02 - 177.40,
184.54 - 184.55
```

ENERGY PRODUCTS

```
401.02 - 401.80,
422.50,
422.52,
475.05 - 475.70,
521.11,
521.31,
601.57
```

NON-FERROUS METALS AND ORES

```
601.03 - 605.70,
(except 601.24, 603.15 and 601.57)
612.02 - 633.00
```

NON-METALLIC MINERALS AND PRODUCTS, INCLUDING GLASS

```
245.70,
511.11 - 532.61,
(except 521.11 and 521.21)
535.11 - 545.27
```

WOOD AND WOOD PRODUCTS

```
200.03 - 245.90,
(except 245.70)
```

PULP AND PAPER

250.02 - 256.90

PETROCHEMICALS

402.00 - 403.96, 408.54 - 409.18, 427.40 - 429.56, 445.05 - 446.30

FABRICATING AND MANUFACTURING

RUBBER, CHEMICALS (other than petrochemicals) AND PLASTICS

```
404.00 - 408.48,

409.22 - 413.51,

415.05 - 423.96,

(except 422.50 and 422.52)

425.00 - 427.30,

429.60 - 440.00,

450.10 - 474.62,

480.05 - 495.20,

770.05 - 774.70

(except 772.30 and 772.45 to 772.60)
```

IRON AND STEEL

601.24, 603.15, 606.00 - 606.06, 606.08 - 610.81

METAL FABRICATING

640.05 - 649.91, 651.21 - 653.41, 656.05 - 658.00

MACHINERY

660.10 - 660.56, 660.62 - 660.67, 660.71, 660.74 - 674.90 (except 661.35, 661.65, 670.40) 678.10 - 681.39, (except 678.48) 683.90 - 683.95, 870.40 - 870.45

MOTOR VEHICLES AND PARTS

683.60 - 683.65, 688.12, 692.02 - 692.60, 772.45 - 772.60

AIRCRAFT

660.58 - 660.61, 660.69 and 660.73, 678.48, 694.16 - 694.70

SHIPBUILDING

696.05 - 696.60

ROLLING STOCK (including Urban Transit)

690.05 - 690.40

TELECOMMUNICATIONS

684.62 - 64, 685.29

COMPUTERS AND RELATED BUSINESS EQUIPMENT

676.05 - 676.52, 687.35 - 687.87

SCIENTIFIC, MEDICAL AND RELATED APPARATUS

685.60 - 685.72, 708.01 - 713.19

ELECTRICAL GENERATION AND TRANSMISSION

682.05 - 08 and 682.60 - 90, 685.80 - 686.25, 688.04 - 688.32, (except 688.12)

APPLIANCES

653.45 - 653.52, 661.35, 661.65, 670.40, 683.30 - 683.50, 684.10 - 684.55

CONSUMER ELECTRONICS

684.70 - 685.27 and 685.33 - 685.50

MISCELLANEOUS ELECTRICAL PRODUCTS

682.20 - 682.55, 682.95 - 683.20, 683.70 - 683.80, 686.60 - 687.30, 688.34 - 688.47

PRINTING AND PUBLISHING

270.05 - 274.90

FOOTWEAR, LEATHER, FURSKINS AND TRAVEL GOODS

j ji

120.11 - 121.65, 123.00 - 124.80, 700.05 - 700.95, 706.04 - 706.62, 791.17 - 791.65 and 791.80 - 91

TEXTILES AND KNITTING MILLS

300.10 - 367.65, 385.10 - 390.60

CLOTHING AND ACCESSORIES

370.04 - 383.95, 702.06 - 705.90, 748.45 - 748.55, 772.30, 791.05 - 791.15, 791.70 - 791.76

FURNITURE AND FIXTURES

727.02 - 727.86

MISCELLANEOUS MANUFACTURED PRODUCTS

533.11 - 534.97, 545.31 - 548.05, 650.01 - 651.15, 653.60 - 654.20, 715.05 - 721.12, 722.02 - 724.50, 725.01 - 726.90, 728.05 - 728.30, 730.05 - 737.95, 740.05 - 741.50, 745.04 - 748.36, 750.05 - 766.30, 792.10 - 799.00

ALLOCATION OF JAPANESE TARIFF

ITEMS BY SECTOR

AGRICULTURAL AND FOOD PRODUCTS

Livestock and Meat

01.01 - 01.04

01.06

02.01

02.04 - 02.06

15.01 - 15.03

15.05

15.06.200

16.01 - 16.02.232

16.03.010

Dairy Products

04.01 - 04.04

15.13

Poultry and Poultry Products

01.05

02.02 - 02.03

04.05

16.02.233 - 16.02.239

Grains and Oilseeds, Products

2 / 1

10.01 - 10.07

11.01 - 11.02

11.07 - 11.09

12.01 - 12.02

12.09 - 12.10

15.07 - 15.12

21.03

23.01 - 23.07

Fruits and Vegetables

07.01 - 07.06

08.01 - 08.13

20.01 - 20.04

Seeds for Sowing, Nursery Stock

06.01 - 06.04

12.03

12.07

Food Processing, Sugar, Cocoa, Tea, Coffee

04.06

09.01 - 09.10

12.04

12.08

17.01 - 17.04

18.01 - 18.06

19.02 - 19.08

20.05 - 20.07

21.02

21.04 - 21.07

22.01 - 22.02

22.10

Alcoholic Beverages and Tobacco

22.03 - 22.09

24.01 - 24.02

Miscellaneous Animal/Vegetable Products

05.01 - 05.04

05.07 - 05.09

05.12 - 05.14

11.04 - 11.05

12.06

13.02 - 13.03

15.15 - 15.17

27.03

ENERGY AND RESOURCE BASED PRODUCTS

Fish and Fish Products

03.01 - 03.03

04.07

05.05

05.15

15.04

15.06.100

16.03.020

16.04 - 16.05

Energy Products

26.01.826

27.01 - 27.02

27.04

27.07 - 27.16

28.50 - 28.52

Non-Ferrous Metals, Ores and Products

26.01.200 - 26.01.825

26.01.829 - 26.01.833

26.04

71.05 - 71.11

72.01

74.01 - 74.11

75.01 - 75.05

76.01 - 76.07

77.01 - 77.04

78.01 - 78.05

79.01 - 79.04

80.01 - 80.05

81.01 - 81.04

Non-metallic Minerals and Products

25.01 - 25.32

68.01 - 69.10

70.01 - 70.12

70.20

Wood and Wood Products

14.01 - 14.05

44.01 - 45.04

Pulp and Paper

47.01 - 48.21

Petrochemicals

29.01 - 29.02

29.04

29.09

39.01.111 - 39.01.390

39.02.110 - 39.02.335

39.03.211 - 39.06

40.01 - 40.04

FABRICATING AND MANUFACTURING

Rubber, Chemicals (except petrochemicals) and Plastics

28.01 - 28.49 28.54 - 28.58 29.03 29.05 - 29.08 29.10 - 36.08 38.01 - 38.19 39.01.410 - 39.01.649 39.02.410 - 39.02.699 39.03.110 - 39.03.150 39.07.100 - 39.07.414 39.07.416 - 39.07.425 39.07.427 - 39.07.439 40.05 - 40.10

40.14 - 40.15 Iron and Steel

40.12

26.01.110 - 26.01.192 26.02 - 26.03 73.01 - 73.20

Metal Fabricating

73.21 - 73.34 73.35.200 73.40 74.15 - 74.16 74.19 75.06 76.08 - 76.15 78.06 79.05 80.06 82.01 - 82.07 82.11 - 82.13 83.01 - 83.15

Machinery	Terror voluments
84.01 - 84.06.119 84.06.130 - 84.06.149 84.06.221 - 84.07	196C.
84.08.121 - 84.08.129 84.08.221 - 84.11 84.14	4 85 + 67.83 1,83 - 42.64 2.4 4 8
84.15.211 - 84.16 84.17.910 - 84.19.120 84.19.220 - 84.39	27.80 4 PQ.83 2 .30 4 07.80 3.80 4 30.80
84.40.121 - 84.40.122 84.40.124 - 84.50 84.56 - 84.65	1 11 12 12 12 14 15 16 16 16 16 16 16 16 16 16 16 16 16 16
85.11	39.07.00 - 39.9 2 - 3 39.07.836 - 27.07.8 39.07.836 - 27.07.84
Motor Vehicles and Parts	80- 30 (64 83.83
40.11 73.35.100 85.08 - 85.09	in the A Ali of
87.01 - 87.10 87.12	
87.14	(0 82 - 20,89 13,89 - 13,81
Aircraft	
84.06.120 84.06.210	<u>de la 1852 (61 la teb</u>
84.08.111 - 84.08.119 84.08.210 88.01 - 88.05	48.07 4 1 9 € 7 1 4 6 7 €7 94.03
Shipbuilding	11
89.01 - 89.05	15.05 1.0 6 → 5 5 18.05
Rolling Stock (incl. Urban T	
86.02 - 86.10	06 08 - 50 08 50 11 - 82 00
Telecommunications	
85.13 85.15.411 - 85.15.520	
Computers and Related Busine	ss Equipment
84.51 - 84.55 85.21	÷

Scientific, Medical, Related Apparatus

85.15.310 - 85.15.390

85.16 - 85.17

90.01 - 90.07

90.11 - 90.28

Electrical Generation and Transmission

85.01.110 - 85.01.195

85.01.311 - 85.01.690

85.18 - 85.19

85.23 - 85.27

Appliances

73.36 - 73.37

82.08

84.12 - 84.13

84.15.111 - 84.15.190

84.17.110 - 84.17.120

84.19.210

84.40.111 - 84.40.113

84.40.123

85.06 - 85.07

85.12

Consumer Electronics

85.15.111 - 85.15.229

92.11 - 92.13

Miscellaneous Electrical Products

85.01.211 - 85.01.225

85.02 - 85.05

85.10

85.14

85.20

85.22

85.28

Printing and Publishing

49.01 - 49.11

Footwear, Leather, Furskins, Travel Goods 41.01 - 42.021 .8 - 9 2 42.04 - 42.0643.01 - 43.02- 11.50 43.03.091 - 43.04 64.01 - 64.06Textiles and Knitting Mills .85.01.7 1. 25.01.38 35.71.311 8 - 176.10.38 50.01 - 60.01 11.30 - 81.36 62.01 - 63.0219.1**8 - .1.6**8 Clothing and Accessories * consilogs 39.07.415 12.2" - A. . E. 39.07.426 80.08 40.13 E1. 16 - 51.46 42.03 001.71.43 - 33.60.8 43.03.011 - 43.03.019 1.71.28 - 011. 11.48 60.02 - 61.11CIL. \$1.48 65.01 - 65.07(1).0f.c. - 111.ma.10 32 1.50°, 24 Furniture and Fixtures 70.28 - 85.25 \$3.08 94.01 - 94.04 Miscellaneous Manufactured Products 91: 19mlano 575,851.08 - 313,81,78 37.01 - 37.0821 3 - 11.19 46.01 - 46.03 66.01 - 67.04Missellaneous Flags 69.11 - 69.1470.13 - 70.19 111 13 88 4 115.30.88 70.21 ₹0.29 - \$0.32 71.01 - 71.04 \$5.00 71.12 - 71.16 41.22 73.38 03.68 74.17 - 74.18 35. 32 82.09 63,38 82.14 - 82.1587.11 Franches and Pre-87.13 90.07 - 90.10 \$1.80 - 10.70 91.01 - 91.11 92.01 - 92.1093.01 - 93.07 95.05 - 99.06

TO KOIT,

.

•

ALLOCATION OF EC TARIFF

ITEMS BY SECTOR

AGRICULTURAL AND FOOD PRODUCTS

Livestock and Meat

01.01 - 01.04

01.06

02.01

02.04 - 02.06

15.01 - 15.03

15.05

15.06 (ex.)

16.01 - 16.02 (ex.)

16.03 (ex.)

Dairy Products

04.01 - 04.04

15.13

Poultry and Poultry Products

01.05

02.02 - 02.03

04.05

16.02 (ex.)

Grains and Oilseeds, Products

10.01 - 10.07

11.01 - 11.02

11.07 - 11.09

12.01 - 12.02

12.09 - 12.10

15.07 - 15.12

21.03

23.01 - 23.07

Fruits and Vegetables

07.01 - 07.06

08.01 - 08.13

20.01 - 20.04

Seeds for Sowing, Nursery Stock

06.01 - 06.04

12.03

12.07

Food Processing, Sugar, Cocoa, Tea, Coffee

04.06

09.01 - 09.10

12.04

12.08

17.01 - 17.04

18.01 - 18.06

19.02 - 19.08

20.05 - 20.07

21.02

21.04 - 21.07

22.01 - 22.02

22.10

Alcoholic Beverages and Tobacco

22.03 - 22.09

24.01 - 24.02

Miscellaneous Animal/Vegetable Products

05.01 - 05.04

05.07 - 05.09

05.12 - 05.14

11.04 - 11.05

12.06

13.02 - 13.03

15.15 - 15.17

27.03

ENERGY AND RESOURCE BASED PRODUCTS

Fish and Fish Products

03.01 - 03.03

.04.07

05.05

05.15

15.04

15.06 (ex.)

16.03 (ex.)

16.04 - 16.05

26.01 (ex.) 27.01 - 27.02			
27.01 - 27.02 27.04 27.07 - 27.16 28.50 - 28.52 Non-Ferrous Metals, Ores and Products Cornel 10.00 Cornel 10.00	Energy Products	The state of the s	
27.01 - 27.02 27.04 27.07 - 27.16 28.50 - 28.52 Non-Ferrous Metals, Ores and Products 26.01 (ex.) 26.04 27.07 - 27.11 26.04 27.09 - 10.00 26.01 26.04 27.07 - 20.11 26.04 27.07 - 20.11 26.04 27.07 - 20.11 26.04 27.08 27.09 - 20.00 27.09 27.09 27.09 27.00 27	26.01 (ex.)	1. 25 × 12.40	
27.07 - 27.16 28.50 - 28.52 Non-Ferrous Metals, Ores and Products C			
Non-Ferrous Metals, Ores and Products 3c An 20			
Non-Ferrous Metals, Ores and Products Oc. 20 10.87		* •	
26.01 (ex.) 26.04 26.04 71.05 - 71.11 26.05 - 30.21 72.01 74.01 - 74.11 75.01 - 75.05 76.01 - 75.05 76.01 - 77.04 77.01 - 77.04 78.01 - 78.05 79.01 - 79.04 80.01 - 80.05 81.01 - 81.04 Non-metallic Minerals and Products 25.01 - 25.32 68.01 - 69.10 70.01 - 70.12 26.00 - 10.20 Nod and Wood Products 14.01 - 14.05 44.01 - 45.04 Pulp and Paper 47.01 - 48.21 Petrochemicals 29.01 - 29.02 29.04 29.09 39.01 (ex.) 39.02 (ex.) 39.02 (ex.) 39.02 (ex.) 39.03 (ex.) 39.06	28.50 - 28.52	र प्राप्त के अवस्थान के किस है । अवस्थान के किस है	
26.01 (ex.) 26.04 26.04 26.05 26.04 26.07 26.06 26.07 26.06 26.07 26.07 26.07 26.01 27.01 27.01 27.01 28.01 28.01 28.01 28.01 29.01 20.02 20.02 20.02 20.02 20.02 20.03	Non-Ferrous Metal	ls, Ores and Products	
26.04 26.04 26.04 26.04 26.07 26.04 26.07 27.01 26.08 26.20 26.20 26.20 26.20 27.20 26.20 26.20 26.20 27		63 70 = 10.80	
26.04 71.05 - 71.11 71.05 - 71.11 71.05 - 71.11 72.01 73.01 - 74.11 75.02 - 20.07 75.01 - 75.05 76.01 - 76.07 76.01 - 76.07 77.01 - 77.04 78.01 - 78.05 79.01 - 79.04 80.01 - 80.05 81.01 - 81.04 Non-metallic Minerals and Products 2 - 70.25 10.20 Non-metallic Minerals 2 - 70.26 10.20	06 01 (ov.)		
71.05 - 71.11 72.01 72.01 73.01 - 74.11 75.02 - 20.76 75.01 - 75.05 76.01 - 76.07 77.02 - 20.77 77.01 - 77.04 78.05 - 70.25 79.01 - 78.05 81.01 - 81.04 20.02 - 20.75 Non-metallic Minerals and Products - 20.45 25.01 - 25.32 68.01 - 69.10 70.01 - 70.12 70.20 25.07 - 05.06 Wood and Wood Products - 20.16 14.01 - 14.05 40.16 - 40.16 14.01 - 45.04 Pulp and Paper 47.01 - 48.21 Petrochemicals 29.01 - 29.02 20.02 - 20.03 39.01 (ex.) 39.02 (ex.) 39.03 (ex.) 39.03 (ex.) 39.06 - 20.03			
72.01 74.01 - 74.11 74.02 - 20.72 75.05 - 20.75 75.05 - 75.05 76.01 - 75.05 76.01 - 75.05 76.01 - 75.07 77.01 - 77.04 77.01 - 77.04 77.01 - 77.04 78.05 - 20.20 79.01 - 79.04 80.01 - 80.05 81.01 - 81.04 25.02 - 25.32 80.01 - 69.10 70.01 - 70.12 70.20 80.01 - 69.10 70.01 - 70.12 80.02 - 03.05 81.04 - 03.05 81.05 - 03.05 81.06 - 10.07 81.07 - 03.05 81.08 - 03.05 81.09 - 03.05 81.00 - 03.05 81.00 - 03.05 81.00 - 03.05 81.00 - 03.05 81.00 - 03.05 81.01 - 81.04 81.02 - 03.05 81.03 - 03.05 81.04 - 03.05 81.05 - 03.05 81.06 - 03.05 81.07 - 03.05 81.08 - 03.05 81.09 - 03.05 81.01 - 03.05 81.01 - 03.05 81.02 - 03.05 81.03 - 03.05 81.04 - 03.05 81.05 - 03.05 81.05 - 03.05 81.06 - 03.05 81.07 - 03.05 81.07 - 03.05 81.07 - 03.05 81.08 - 03.05 81.08 - 03.05 81.09 - 03.05 81.00 - 03.05 81.			
74.01 - 74.11 75.01 - 75.05 75.01 - 75.05 76.01 - 76.07 77.01 - 77.04 78.05 - 80.55 78.01 - 78.05 79.01 - 79.04 80.01 - 80.05 81.01 - 81.04 Non-metallic Minerals and Products 25.01 - 25.32 68.01 - 69.10 70.01 - 70.12			
75.01 - 75.05 76.01 - 76.07 77.01 - 77.04 77.01 - 77.04 78.01 - 78.05 79.01 - 79.04 80.01 - 80.05 81.01 - 81.04 Non-metallic Minerals and Products			
76.01 - 76.07 77.01 - 77.04 78.01 - 78.05 79.01 - 79.04 80.01 - 80.05 81.01 - 81.04 Non-metallic Minerals and Products 68.01 - 69.10 70.01 - 70.12 Mod and Wood Products 12.02 - 12.20 14.01 - 14.05 12.02 - 12.03 Pulp and Paper 47.01 - 48.21 Petrochemicals Petrochemicals Petrochemicals 29.04 - 29.02 29.04 29.09 39.01 (ex.) 39.02 (ex.) 39.03 (ex.) 39.03 (ex.) 39.03 (ex.) 39.03 (ex.) 39.03 (ex.) 39.06 P1.07 - 10.02 P1			
77.01 - 77.04 78.05			
78.01 - 78.05 79.01 - 79.04 80.01 - 80.05 81.01 - 81.04 20.02 - 20.03 Non-metallic Minerals and Products 32 - 10.25 25.01 - 25.32 68.01 - 69.10 70.01 - 70.12 70.20 Wood and Wood Products 12.02 12.03 12.04 14.01 - 14.05 12.05 14.01 - 45.04 Petrochemicals 29.01 - 29.02 29.04 29.09 39.01 (ex.) 39.02 (ex.) 39.03 (ex.) 39.00 (ex.)			
79.01 - 79.04 80.01 - 80.05 81.01 - 80.05 81.01 - 81.04 Non-metallic Minerals and Products 12 - 0.25 25.01 - 25.32 68.01 - 69.10 70.01 - 70.12 70.20 Wood and Wood Products 14.02 - 12.03 14.04 - 14.05 12.02 - 12.03 14.01 - 14.05 12.02 - 12.03 14.01 - 45.04 Pulp and Paper 47.01 - 48.21 Petrochemicals 29.01 - 29.02 29.04 29.09 39.01 (ex.) 39.02 (ex.) 39.03 (ex.) 39.06 PO			
Non-metallic Minerals and Products 20.08 20.08 20.08 20.08 20.02		01.77	
81.01 - 81.04 Non-metallic Minerals and Products \$2 - 20.25 25.01 - 25.32 68.01 - 69.10 70.01 - 70.12 70.20		Sub bushings C. Atadonti	
25.01 - 25.32 68.01 - 69.10 70.01 - 70.12 70.00 70.02 70.00 70.02 70.00 70.01 70.10 70.01 70.02 70.00 70.02 70.00 70.02 70.02 70.02 70.02 70.02 70.02 70.02 70.03 70.01 70.02 70.03		STATE CANADANA OF CHOOSE	
Miscellanaus Appropriates 20.20. 10.20. 20.0		22,03 = 28 99	
10.80 10.8	Non-metallic Min	nerals and Products 3 - 10.42	
10.80 10.8			
75.01 - 03.02 75.07 - 03.03 75.07 - 03.03 75.12 - 03.14 71.04 - 13.05 71.05 71.06 - 13.05 71.07 71.08 - 13.05 71.09 71.09 71.09 71.00 71	25.01 - 25.32	the part of the tent of the part of the part the	
05.07 - 03.07 05.12 - 01.14 05.12 - 01.14 11.04 - 13.05 12.06 12.07 12.08 12.09 13.01 - 10.04 20.01 - 10.01 20.02 20.03 20.04 20.04 20.04 20.04 20.05		Miscellengus Animal Caper	
11.04 - 12.05 12.06 - 12.07 12.07 13.02 - 13.03 13.02 - 13.03 15.15 - 15.07 15.02 - 13.03 16.03 (2.1) 17.04 - 13.03 18.04 - 10.04 18.05 (2.1) 18.04 - 10.05 18.05 (2.1) 18.05 (2.1) 18.05 (2.1) 18.05 (2.1) 18.05 (2.1) 18.06 (2.1) 18.06 (2.1) 18.06 (2.1) 18.06 (2.1) 18.06 (2.1) 18.06 (2.1) 18.06 (2.1) 18.06 (2.1) 18.06 (2.1) 18.06 (2.1)	68.01 - 69.10	The second secon	
10.04	68.01 - 69.10 70.01 - 70.12	AC. 60 - 70.20	
14.01 - 14.05 42.02 - 12.03 45.04 Policy - 15.04 Pulp and Paper 47.01 - 48.21 Petrochemicals 29.01 - 29.02 29.04 29.04 29.09 39.01 (ex.) 39.01 (ex.) 39.02 (ex.) 39.03 (ex.) 39.06 20.00 20.01 20.02 20.03	68.01 - 69.10 70.01 - 70.12 70.20	05.01 - 03.04 05.07 - 03.03 05.12 - 05.14	
### Pulp and Paper 47.01 - 48.21 Petrochemicals 29.01 - 29.02 29.04 29.09 39.01 (ex.) 39.02 (ex.) 39.03 (ex.) 39.06 ###################################	68.01 - 69.10 70.01 - 70.12 70.20	05.01 - 03.04 05.07 - 03.03 05.12 - 03.14	
### Pulp and Paper 47.01 - 48.21 Petrochemicals 29.01 - 29.02 29.04 29.04 29.09 39.01 (ex.) 39.02 (ex.) 39.03 (ex.) 39.06 Pulp and Paper 20.81 - 21.83 20.80 - 40.80 20.80	68.01 - 69.10 70.01 - 70.12 70.20 Wood and Wood Pr	05.01 - 03.04 05.07 - 03.03 05.12 - 05.14 11.06 - 11.06	
Pulp and Paper 47.01 - 48.21 Petrochemicals 29.01 - 29.02 29.04 29.09 39.01 (ex.) 39.02 (ex.) 39.03 (ex.) 39.06	68.01 - 69.10 70.01 - 70.12 70.20 Wood and Wood Pr	05.01 - 05.04 05.07 - 05.03 05.12 - 05.14 11.06 - 17.05 12.06	
Petrochemicals 29.01 - 29.02 29.04 29.09 29.09 39.01 (ex.) 39.02 (ex.) 39.03 (ex.) 39.06	68.01 - 69.10 70.01 - 70.12 70.20 Wood and Wood Pr	05.01 - 03.04 05.07 - 05.03 05.02 - 05.04 11.06 - 12.06 12.06 12.02 - 13.03	
47.01 - 48.21 Petrochemicals 29.01 - 29.02 29.04 29.09 39.01 (ex.) 39.02 (ex.) 39.03 (ex.) 39.06	68.01 - 69.10 70.01 - 70.12 70.20 <u>Wood and Wood Production</u> 14.01 - 14.05 44.01 - 45.04	05.01 - 03.04 05.07 - 05.03 05.12 - 05.14 11.04 - 12.05 12.06 12.06 13.02 - 13.03	
Petrochemicals 29.01 - 29.02 29.04 29.09 20.20 21.60 39.01 (ex.) 39.02 (ex.) 39.03 (ex.) 39.06 (.xs) 20.21 39.03 (ex.) 39.06	68.01 - 69.10 70.01 - 70.12 70.20 <u>Wood and Wood Production</u> 14.01 - 14.05 44.01 - 45.04	05.01 - 03.04 05.07 - 05.03 05.12 - 05.11 11.04 - 17.05 12.06 13.02 - 12.03 25.15 - 15.15	
29.01 - 29.02 29.04 29.09 39.01 (ex.) 39.02 (ex.) 39.03 (ex.) 39.06 20.80 - 10.80 20.70 21.70 40.73 40.73 39.03 (ex.) 39.06	68.01 - 69.10 70.01 - 70.12 70.20 Wood and Wood Pr 14.01 - 14.05 44.01 - 45.04 Pulp and Paper	05.01 - 03.04 05.07 - 05.03 05.12 - 05.11 11.04 - 17.05 12.06 13.02 - 12.03 25.15 - 15.15	
29.01 - 29.02 29.04 29.09 39.01 (ex.) 39.02 (ex.) 39.03 (ex.) 39.06 20.20 20.21 20.21 20.21 20.21 20.21 20.21 20.21	68.01 - 69.10 70.01 - 70.12 70.20 Wood and Wood Pr 14.01 - 14.05 44.01 - 45.04 Pulp and Paper 47.01 - 48.21	05.01 - 03.04 05.07 - 05.03 05.12 - 05.03 11.04 - 13.05 12.06 13.02 - 13.03 15.15 - 15.07 27.02 EMERGY AND RESCUES BASES	
29.04 29.09 39.01 (ex.) 39.02 (ex.) 39.03 (ex.) 39.06 20.20 20.20 20.21 20.20 20.21 20.21 20.21	68.01 - 69.10 70.01 - 70.12 70.20 Wood and Wood Pr 14.01 - 14.05 44.01 - 45.04 Pulp and Paper 47.01 - 48.21	05.01 - 03.04 05.07 - 05.03 05.12 - 05.14 11.04 - 13.05 12.06 13.02 - 13.05 25.15 - 15.17 27.02 EMERGY AND RESCUESS ARSES	
29.09 39.01 (ex.) 39.02 (ex.) 39.03 (ex.) 39.06 (.xs) 80.81 39.03 (ex.) 39.06	68.01 - 69.10 70.01 - 70.12 70.20 Wood and Wood Pr 14.01 - 14.05 44.01 - 45.04 Pulp and Paper 47.01 - 48.21 Petrochemicals	05.01 - 03.04 05.07 - 05.04 05.12 - 05.14 11.04 - 12.05 12.06 13.02 - 13.03 15.15 - 15.16 27.02 EMERGY AND RESCUESS DASES Fish and Fish P. 01.0502	
39.01 (ex.) 39.02 (ex.) 39.03 (ex.) 39.06 (ex.) 20.31	68.01 - 69.10 70.01 - 70.12 70.20 Wood and Wood Pr 14.01 - 14.05 44.01 - 45.04 Pulp and Paper 47.01 - 48.21 Petrochemicals 29.01 - 29.02	05.01 - 03.04 05.07 - 05.04 05.12 - 05.14 11.04 - 12.05 12.06 13.02 - 13.03 25.15 - 15.16 27.02 EMERGY AND RESCUESS DASES Fish and Fish P. 01.0822 03.01 - 03.03	
39.02 (ex.) 39.03 (ex.) 39.06 (.xe) 20.31	68.01 - 69.10 70.01 - 70.12 70.20 Wood and Wood Pr 14.01 - 14.05 44.01 - 45.04 Pulp and Paper 47.01 - 48.21 Petrochemicals 29.01 - 29.02 29.04	05.01 - 03.04 05.07 - 05.04 05.12 - 05.04 11.04 - 12.05 12.06 13.02 - 12.05 25.15 - 15.10 27.02 EMERGY AND RESCUESS DASES 73.01 03.01 - 03.03	
39.03 (ex.) 39.06	68.01 - 69.10 70.01 - 70.12 70.20 Wood and Wood Pr 14.01 - 14.05 44.01 - 45.04 Pulp and Paper 47.01 - 48.21 Petrochemicals 29.01 - 29.02 29.04 29.09	05.01 - 03.04 05.07 - 05.03 05.12 - 05.03 11.04 - 13.05 12.06 13.02 - 13.05 27.02 EMERGY AND RESCUESS DASES 73.01 - 03.03 05.05 05.05	
	68.01 - 69.10 70.01 - 70.12 70.20 Wood and Wood Pr 14.01 - 14.05 44.01 - 45.04 Pulp and Paper 47.01 - 48.21 Petrochemicals 29.01 - 29.02 29.04 29.09 39.01 (ex.)	05.01 - 03.04 05.07 - 05.04 05.12 - 05.04 11.04 - 13.05 12.06 13.02 - 13.05 27.02 27.02 EMERGY AND RESCUES BASES 03.01 - 03.03 05.05 05.05	
	68.01 - 69.10 70.01 - 70.12 70.20 Wood and Wood Pr 14.01 - 14.05 44.01 - 45.04 Pulp and Paper 47.01 - 48.21 Petrochemicals 29.01 - 29.02 29.04 29.09 39.01 (ex.) 39.02 (ex.)	05.01 - 03.04 05.07 - 05.04 05.07 - 05.04 05.12 - 05.14 11.04 - 13.05 12.06 13.02 - 13.05 27.02 27.02 EMERGY AND RESCUES ARSES 73.01 03.01 05.05 05.05 15.04 15.05	
	68.01 - 69.10 70.01 - 70.12 70.20 Wood and Wood Pr 14.01 - 14.05 44.01 - 45.04 Pulp and Paper 47.01 - 48.21 Petrochemicals 29.01 - 29.02 29.04 29.09 39.01 (ex.) 39.02 (ex.) 39.03 (ex.) 39.03	05.01 - 03.04 05.07 - 05.03 05.07 - 05.03 05.12 - 05.14 11.04 - 13.05 12.06 13.02 - 12.05 27.02 27.02 EMERGY AND RESCUESS ARSES 03.01 - 03.03 05.05 05.05 05.05 15.06 15.06 15.06 16.00 (w.c.) 16.00 (w.c.)	

PABRICATING AND MANUFACTURING

```
Rubber, Chemicals (except petrochemicals) and Plastics

28.01 - 28.49
28.54 - 28.58
29.03
29.05 - 29.08
29.10 - 36.08
38.01 - 38.19
39.01 (ex.)
39.02 (ex.)
39.03 (ex.)
39.07 (ex.)

40.05 - 40.10
40.12
40.14 - 40.15

Iron and Steel

26.01 (ex.)
26.02 - 26.03
73.01 - 73.20
```

Metal Fabricating

```
73.21 - 73.34

73.35 (ex.)

73.40

74.15 - 74.16

74.19

75.06

76.08 - 76.15

78.06

80.06

82.01 - 82.07

82.11 - 82.13

83.01 - 83.15
```

Machinery	CAMERICATING 40 SACRAGE 3 P.
84.01 - 84.06 (ex.)	23.6 (0.35.6) 23.6 (0.35.6)
84.06 (ex.) 84.07	. \$60.35 - 1.50 - 2.50
84.08 (ex.) 84.11 84.14	人 マルギョー
84.15 (ex.) 84.16 84.17 (ex.) -84.19 (ex.) 84.19 (ex.) 84.39	
84.40 (ex.)- 84.50 84.56 - 84.65 85.11	10.00 (10
Motor Vehicles and Par	01.04 - 30.04
40.11 73.35 (ex.) 85.08 - 85.09 87.01 - 87.10 87.12 87.14	26.02 - 26.75 26.02 - 26.75 26.02 - 26.75 26.02 - 26.75
Aircraft	Metal Fabrication
84.06 (ex.) 84.08 (ex.)	42.27 - 13.34 73.21 - 13.34
88.01 - 88.05	7 1.15 - 75.15 7 1.25 - 75.15
Shipbuilding	96. 25 26. 26. 26 26. 26 26 26 26 26 26 26 26 26 26 26 26 26 2
89.01 - 89.05	1000 - 300 - 350 -
Rolling Stock (incl.)	30.08 30.08 - 30.08
86.02 - 86.10	
Telecommunications	provide the state of the state
85.13 85.15 (ex.)	e tribulo de la Milia de l La milia de la
Computers and Related	Business Equipment
84.51 - 84.55 85.21	# 20 - 10 · 10

Scientific, Medical, Related Apparatus

85.15 (ex.) 85.16 - 85.17 90.01 - 90.07 90.11 - 90.28

Electrical Generation and Transmission

85.01 (ex.)

85.18 - 85.19

85.23 - 85.27

Appliances

73.36 - 73.37

82.08

84.12 - 84.13

84.15 (ex.)

84.17 (ex.)

84.19 (ex.)

84.40 (ex.)

85.06 - 85.07

85.12

Consumer Electronics

85.15 (ex.)

92.11 - 92.13

Miscellaneous Electrical Products

85.01 (ex.)

85.02 - 85.05

85.10

85.14

85.20

85.22

85.28

Printing and Publishing

49.01 - 49.11

Footwear, Leath	er, Furskins, Travel Goods
	Library Branch
41.01 - 42.02	The comment of the co
42.04 - 42.06	ા કહ્યું છે. કે કે કે ફે કે
43.01 - 43.02	
43.03 (ex.)- 43.	n4 A A A A A A A A A A A A A A A A A A A
64.01 - 64.06	
	A CONTROL OF THE STATE OF THE S
Textiles and Kn	itting Mella of Manage - Book of the first
50.01 - 60.01	IF 38
62.01 - 63.02	
Clothing and Ac	cessories in the control of the cont
	Company of the second
39.07 (ex.)	्राच्येण प्राप्त कर्याच्या विश्व विद्योगी । प्राप्त कर्याच्या (१९४४ च्याच्याप्त विद्यार्थित)
40.13	المُعْلِينِ مُعْلِينِ اللَّهِ وَلَيْنَا مِنْ لِلْمُعْلِينِ اللَّهِ مِنْ اللَّهِ مِنْ اللَّهِ مِنْ اللَّهِ
42.03	97.
42.03 43.03 (ex.)	કર્મિક કર્યા કર્યા છે.
60.02 - 61.11	The second secon
65.01 - 65.07	The state of the
Furniture and	Fixtures (%) Q4,48
94.01 - 94.04	૿૽ૺૡ૽૾૱૿ૺઌ૾ૺૺઌ <i>૽૽૽૽૽</i> ૿ૹ૿૽૱૾ૺઌૻ૽૱ ૿ૺઌઌ૽ <i>ૺૺ</i> ૽૽ૺ૱
Miscellaneous	Manufactured Products
	salanda STGT - smile ASET
37.01 - 37.08	గ్రామం గ్రామం
46.01 - 46.03	
66.01 - 67.04	#11176.
69.11 - 69.14	
70.13 - 70.19	ALLES SELECTION OF THE SECRET
70.21	Section 1981
71.01 - 71.04	_ #A3581
71.12 - 71.16	
73.38	######################################
74.17 - 74.18	£ 5 1 2 4
82.09	్రి క్రామ్మాన్ని
82.14 - 82.15	<u>ි නිරේ</u> දී2 ් නිර්ථිය
87.11	්රී ර්කි
87.13	and the state of t
90.07 - 90.10	galle Et all bas falls after
91.01 - 91.11	and the same of th
92.01 - 92.10	16.25°- 70°E a"
93.01 - 93.07	
95.05 - 99.06	

•

