### Technical and Bibliographic Notes / Notes techniques et bibliographiques

Canadiana.org has attempted to obtain the best copy available for scanning. Features of this copy which may be bibliographically unique, which may alter any of the images in the reproduction, or which may significantly change the usual method of scanning are checked below.

Canadiana.org a numérisé le meilleur exemplaire qu'il lui a été possible de se procurer. Les détails de cet exemplaire qui sont peut-être uniques du point de vue bibliographique, qui peuvent modifier une image reproduite, ou qui peuvent exiger une modification dans la méthode normale de numérisation sont indiqués ci-dessous.

	Coloured covers / Couverture de couleur		Coloured pages / Pages de couleur
	Covers damaged / Couverture endommagée		Pages damaged / Pages endommagées
	Covers restored and/or laminated / Couverture restaurée et/ou pelliculée		Pages restored and/or laminated / Pages restaurées et/ou pelliculées
	Cover title missing / Le titre de couverture manque	$\checkmark$	Pages discoloured, stained or foxed/ Pages décolorées, tachetées ou piquées
	Coloured maps /		Pages detached / Pages détachées
	Cartes géographiques en couleur	$\checkmark$	Showthrough / Transparence
	Coloured ink (i.e. other than blue or black) / Encre de couleur (i.e. autre que bleue ou noire	e)	Quality of print varies / Qualité inégale de l'impression
	Coloured plates and/or illustrations / Planches et/ou illustrations en couleur Bound with other material /		Includes supplementary materials / Comprend du matériel supplémentaire
	Relié avec d'autres documents  Only edition available / Seule édition disponible		Blank leaves added during restorations may appear within the text. Whenever possible, these have been omitted from scanning / II se peut que
	Tight binding may cause shadows or distortion along interior margin / La reliure serrée peut causer de l'ombre ou de la distorsion le long of marge intérieure.		certaines pages blanches ajoutées lors d'une restauration apparaissent dans le texte, mais, lorsque cela était possible, ces pages n'ont pas été numérisées.
<b>/</b>	Additional comments / Continuor	us pagination.	

THE

Monthly Journal of Medical and Surgical Science,

Criticism and Aews.

(Index next page.)

Vol. XV. No. 5.

TORONTO, JANUARY, 1883.

Price 30 Cents. \$3 per Annum.

\*.\* The LANCET has the largest circulation of any Medical Journal in Canada.

TO PHYSICIANS.

Potas. and purified Chloral, and \(\frac{1}{2}\) gr. BACH of gen. imp. ext. Cannabis Ind. and Hyoscyam.

DOSE. - One-half to one fluid drachm in water or syrup every hour until sleep is produced.

BROMIDIA is the Hypnotic par excellence. It produces refreshing sleep, and is exceedingly valuable in sleeplessness, nervousness, neuralgia, headacha, convulsions, colic, etc., and will relieve when opiates fail. Unlike preparations of opium, it does not lock up the secretions. In the restlessness and delirium of fevers it is absolutely invaluable.

### P. H. DAVENPORT, M.D., Boston, Mass.

Asst. in Gynecology, Harvard University Medical Dep't.

J. K. BAUDUY, A.M., M.D., LL.D., St. Louis, Mo. Prof. Nervous and Mental Diseases, Mo. Medical College.

L. CH. BOISLINIERE, M.D., LL.D., St. Louis, Mo.

Prof. of Obstetries and Diseases of Women, St. Louis Medical Col.

J. S. JEWELL, A.M., M.D., Chicago, Ill.

Ed. "Journal of Mental and Nervous Diseases," and Prof. Nervous and Mutal Diseases, Chicago Medical College.

H. M. LYMAN, A.M., M.D., Chicago, Ill.

Prof. Physiology and Diseases of the Nervous System, Rush Medical College.

D. R. BROWER, M.D., Chicago, Ill.

Ed. "Chicago Modical Journal and Examiner," and Prof. Nervous and Montal Disesses, etc., Woman's Medical College.

L N. DANFJRTH, M.D., Chicago, Ill.

Prof. Path slogy and Diseases of the Kidneys, Woman's Hospital, Madical College; President and Lecturer on Pathology, Spring Faculty, Rush Medical College.

D. D. BRAMBLE. M.D., Cincinnati, O.

Dean; Prof Principles and Practice of Surgery and Clinical Surgery, Cincin tast College Medicine and Surgery.

WM. CLEADENIN, M.D., Cincinnati, O.

Prof. Descriptive and Surgical Anatomy, Miami Medical College.

J. B. MARVIN, M.D., Louisville, Ky.

Prof. Chemistry, etc., and Clinical Lecturer on Nervous Diseases, Hospital College of Medicine.

W. B. FLETCHER, M.D., Indianapolis, Ind.

Prof. Physiology, Hygiene, and Clinical Medicine, Medical College of Indiana

W. J. SCOTT, M.D., Cleveland, O.

Prof. Principles and Practice of Medicine, Medical Department, Wooster University.

H. H. POWELL, M.D., Cleveland, O.

Prof. Obstetrics and Diseases Children, Cloveland Medical College.

FORMULA.—Iodia is a combination of active principles obtained from the green roots of STILLINGIA, HELONIAS, SAXIFRAGA, Menispermum, and Aromatics. Each fluid drachm also contains five grains IOD. POTAS. and three grains PHOS. IRON

DOSE.—One or two fluid drachms (more or less as indicated) three

times a day, before meals.

IODIA is the ideal Alterative. It has been largely prescribed in Syphilitic, Scrofulous, Cutaneous, and Female Diseases, and has an established reputation as being the best alterative ever introduced to the Profession.

W. H. BYFORD, A.M., M.D., Chicago, III.

President and Prof. Obs'etrics, Woman's Hospital Medical College;

Prof. Gynecology, Rush Medical College.

CARL SEILER, M.D., Philadelphia, Pa.
Late Director of the Microscopical and Biological Section of the
Academy of National Science of Phila.—Lecturer on Disease of
the Throat, University of Pennsylvania.

RICHARD McSHERRY, M.D., Baltimore, Md.
Prof. of Principles and Practice of Medicine, University of Maryland Medical Department.

F. BEVAN, M.D., Baltimore, Md. Prof. of Anatomy, Genito-Urmary, and Orthopedic Surgery, College Physicians and Surgeons.

M. KING, A.M., M.D., St. Louis, Mo. Prof. Physiology and Clinical Medicine, St. Louis College of Physi-cians and Surgeons.

. S. BARNES, M.D., St. Louis, Mo. Prof. Obstetrics and Diseases of Women, St. Louis College Physicians and Surgeons.

D. PALMER, M.D., Cincinnati, O. Prof. Medical and Surgical Diseases of Women, and Clinical Gyne-colory, Medical College of Ohio.

A. LARRABEE, M.D., Louisville, Ky.
Prof. of Materia Medica and Therapoutics, and Clinical Lecturer on
Diseases of Children, Hospital College of Medicine.

I. F. COOM: S. M.D., Louisville, Ky. Prof. of Physiology and Ophthalmology in the Kentucky School of Medicine.

D. OVERLY CHRIST, M.D., Indianapolis, Ind. Prof. Materia Medica and Therapeutics, Central College, Physicians and Surgeons,

W. WEBBER, M.D., Detroit, Mich.
 Prof. Medical and Surgical Disesses of Women, and Clinical Gynecology, Detroit Medical College.
 A. McCORKLE, M.D., Brooklyn, N.Y.
 Prof. Materia Medica and Therapeutics, Long Island College of the college of

Hospital.

J. M. BIGELOW, M.D., Albany, N.Y.

Prof. Materia Medica and Therapeutics, Albany Medical College.

J. L. WHITE, M.D., Bloomington, Ill.

Ex-President Illinois State Medical Society.

Complaints have been made to us by physicians that some dishonest druggists substitute an inferior preparation made by themselves when BROMIDIA is prescribed. Physicians are cautioned to look out for these substitutions, because the lives of their patients may be endangered and their own reputation injured as well as ours. We have employed detectives, and shall protect our rights to the fullest extent of the law.

BATTLE & Co., Chemists, 116 Olive Street, St. Louis, Mo.

### INDEX TO CONTENTS.

	<del></del>
ORIGINAL COMMUNICATIONS.  Report on Ophthalmology, by A. M. Rosebrugh, M.D., Toronto	Paget's Diseases of the Nipple
CORRESPONDENCE.         134           Rötheln, or German Measles—Dr. Alexander.         134           SELECTED ARTICLES.         135           Treatment of Diphtheria—McKenzie         135           Abortion—Taylor.         137           Listerism, its uses, etc.—Stokes.         139	The Past Year
New method of reducing dislocations—Kelly         140           Eczema of the anal and genital regions         143           Diastasis of head of femur—Sayre         144           Chronic disease of ankle-joint         145           Dilatation as a cause of hæmic murmurs         146	" Preservation of Health"—No Thesis Required—Parliament- ary Honors—Coroner

# W. H. Schieffelin & Co.'s

# SOLUBLE PILLS AND GRANULES.

Unequalled for Purity in Composition, Solubility in Coating, Uniformity in Size.

Perfection in Form and Finish.

The marked increase during the past few years in the demand for Pills made in accordance with the U. S. Pharmacopæia, and other recognized formulas, induced us, some time since, to commence their manufacture in our own laboratory, and we are now furnishing Coated Pills, which, for beauty of finish, solubility, and general excellence are unequaled. We desire to call the attention of physicians and others to the following points:

- 1. The best materials are used in their manufacture.
- 2. No article required by a formula is omitted on account of its high cost.
- 8. No Pills are deficient in weight
- 4. The Pills are Coated while soft.
- 51 There is but one Coating, which is perfectly soluble, and there is no sub-coating of resinous character.
- 6. The Coating is so thin that the Pills are not perceptibly increased in size, and yet it is entirely sufficient to protecthe Pills from atmospheric influences; and effectually covers any nauseous taste, thus rendering the Pill easy to be swallowed.
- 7. The Coating is so transparent as to clearly reveal the color of the mass.
- S. Their solubility is not impaired by age.
- 9. The various masses are so thoroughly worked that the materials are perfectly distributed.
- 10. The excipients are peculiarly adapted to the permanent solubility of the mass and its efficient, therapeutic action

Particular attention is called to our GRANULES of MORPHINE, STRYCHNINE. ARSENIOUS ACID, and other powerful remedies, which are prescribed in minute doses. The desirability of having these medicines in this shape, accurately weighed and ready for administering, has long been recognized.

we also offer a line of GRANULES of RHUBARB, IPECAC, OPIUM, CAMPHOR, and other simple agents in such minute divisions that they can be administered in almost any required proportions. We have taken every precaution to insure accuracy in weight, and can give assurance that in this, as in other particulars, they can be implicitly relied

W. H. SCHIEFFELIN & CO., New York.

N.B.—We have made arrangements with Messrs. Lymans, Clare & Co., of Montreal, whereby they can supply them upon most favourable terms.

### NEW BOOKS FOR THE PROFESSION.

# Willing & Williamson

Will mail any work in this list, on receipt of the price, postpaid.

BARTHOLOW'S PRACTICE OF MEDICINE, cloth	5 00
" leather	6 00
STEPHEN SMITH'S MANUAL OF OPERATIVE SURGERY, cloth	4 00
NETTLESHIP'S GUIDE TO DISEASES OF THE EYE, cloth	2 00
Jacobi on Diphtheria, cloth	2 00
BEARD ON NERVOUS EXHAUSTION	2 00
HARILLAND HALL'S DIFFERENTIAL DIAGNOSIS: A Manual of the Comparative Semeiology of the more important Diseases; 2nd edition, with extensive additions	2 00
Lombe Atthill's Clinical Lectures on Diseases Peculiar to Women; 5th edition, revised and enlarged	2 25
MACMUNN'S THE SPECTROSCOPE IN MEDICINE, with coloured plates	3 00
SCHAFER'S PRACTICAL HISTOLOGY	2 00
ROBINSON ON NASAL CATARRH	<sup>1</sup> 75
ATKINSON'S THERAPEUTICS OF GYNÆCOLOGY AND OBSTETRICS, comprising the Medical, Dietetic, and Hygienic Treatment of Diseases of Women, as set forth by distinguished contemporary specialists	3 00
RINGER'S HAND-BOOK OF THERAPEUTICS; 8th edition	4 50
EMMETT'S PRINCIPLES AND PRACTICE OF GYNÆCOLOGY; cloth	5 00
" leather	6 00
GANT'S SURGERY; new edition, 2 vols	9 50
Physicians' Visiting Lists for 1883.	

A complete reference Catalogue of English, American, and Canadian Medical Works, giving dates of last edition, etc., may be had on application

# Willing & Williamson,

7 and 9 KING STREET EAST, TORONTO.

# Formulas of Maltine Preparations.

- MALTINE—Plain—A simple Extract of malted Wheat, Oats and Barley, without any medication and is indicated in debility resulting from any cause. It is rich in Diastase.
- MALTINE with Hops—In many cases the sedative and tonic properties of the Hops will be found a valuable addition to the nutritive and digestive properties of MALTINE. Contains 2 per cent. of Hops.
- **MALTINE Ferrated**—This combination is especially indicated in Anæmia and Chlorosis, and in all cases of defective nutrition, where Iron is deficient in the system. Each fluid ounce contains *Pyrophos. Iron*, 8 grains.
- MALTINE with Alteratives—This preparation will be found a remedy of the highest value in Syphilis, Scrofu.a, and all depraved conditions of the blood. Each fluid ounce contains: Chloride Magnesium, 5 grains; Bromide Sodium, 5 grains; Iodide Potassium, 1 grain; Iodide Iron, ¾ grain.
- MALTINE with Beef and Iron—One of the most valuable combinations in cases of General Debility, Chlorosis, Anæmia, and Imperfect Nutrition. Each fluid ounce contains: Extract of one oz. of Beef; Citrate Iron, 4 grains.
- MALTINE with Pepsin and Pancreatine—One of the most effective combinations in Dyspepsia, Cholera Infantum and all diseases resulting from imperfect nutrition and malassimilation. Each fluid ounce contains: Pepsin, 15 grains; Pancreatine, 15 grains.
- MALTINE with Cod Liver Oil—A very agreeable mode of administering Cod Liver Oil.
- MALTINE with Cod Liver Oil and Pancreatine—Cod Liver Oil should never be presented except when combined with Pancreatine, the principle that digests all oleaginous substances. This preparation contains the best Norwegian Cod Liver Oil and sufficient Pancreatine to digest it, and it is a most perfect emulsion.
- MALTINE with Peptones—A concentrated digested food, indicated in convalescence in Fevers, Phthisis, Pulmonary Affections, and all Wasting Diseases. Each fluid ounce contains the nutritive properties of 1½ ounce of beef digested.
- **MALTINE** with Hypophosphites—This preparation is especially indicated in Phthisis, Rickets, and Deficient Ossification. Each fluid ounce contains: Hypophos. Lime and Soda, each, 3 grains; and Hypophos. Iron, 2 grains.
- MALTINE with Phosphates—Each fluid ounce contains: Phosphate Lime, 4 grains; Phosphate Soda, 4 grains; and Phosphate Iron, 3 grains.
- **MALTINE** WINE—This preparation consists of Maltine Plain in combination with the best Sherry Wine, making a most pleasant and nutritive cordial.
- MALTINE WINE with Pepsin and Pancreatine—Indicated in all cases of impaired digestion, or where the stomach is too debilitated to thoroughly accept MALTINE with Pepsin and Pancreatine. Each fluid ounce contains: Pepsin, 15 grains; Pancreatine, 15 grains.
- MALTINE with Phosphates Iron and Quinia—A powerful, general and nutritive tonic. Each fluid ounce contains: Phosphate Iron, 4 grains; Phosphate Quinia, 1 grain.
- MALTINE with Phos. Iron, Quinia and Strychnia—A powerful general, nutritive and nervous tonic. Each fluid ounce contains: Phosphate Iron, 4 grains; Quinia, 1 grain; Strychnia, 2-75 grains.
- MALTINE with Phosphorus Comp.—Used in Impotency, or Lassitude of the Generative Organs. Each fluid ounce contains: Phosphorus, 1-50 grain; Quinia Sulph., 1 grain; Strychnia, 1-40 grain.
- MALTO-YERBINE—This is the most perfect remedy yet produced for Pulmonary Affections, Irritation of the Mucous Membrane, Difficult Expectoration, Bronchitis, and ordinary Coughs and Colds. Each pint of this preparation contains: MALTINE, 14 ounces; Carrageen, 1 ounce; Yerbine, 1 ounce.
- MALTO-VIBURNIN—Will be found a most effectual remedy in Dysmenorrhea and Uterine contractions. Each fluid ounce contains the active principle of one-half ounce of Viburnum Prunifolium.

For particulars of the above preparations send for Reed & Carnrick's pamphlet on MALTINE.

H. P. GISBORNE,

Address,

# MALTINE.

A CONCENTRATED EXTRACT OF

## MALTED WHEAT, OATS, AND BARLEY.

In its preparation the temperature employed does not exceed 150 deg. Fahr., thereby retaining all the nutritive and digestive agents unimpaired. Extracts of Malt are made from Barley alone, by the German process, which directs that the mash be heated to 212 deg. Fahr., .hereby coagulating the Albuminoids, and almost wholly destroying the starch digestive principle, Diastase.

### LIST OF MALTINE PREPARATIONS.

MALTINE (Plain).
MALTINE with Hops. MALTINE with Alteratives. MALTINE with Beef and Iron. MALTINE with Cod Liver Oil.

MALTINE with Cod Liver Oil and Pancreatine.

MALTINE with Hypophosphites.

MALTINE with Phosphorus Comp.

MALTINE with Peptones.

MALTINE with Pepsin and Pancreatine.

MALTINE with Phosphates.

MALTINE with Phosphates Iron and Quinia.

MALTINE with Phosphates Iron, Quinia and Strychnia.
MALTINE Ferrated.
MALTINE WINE.

MALTINE WINE with Pepsin and Pancreatine.
MALTO-YERBINE.

MALTO-VIBURNIN.

### MEDICAL ENDORSEMENTS.

We append, by permission, a few names of the many prominent Members of the Medical Profession who are prescribing our Maltine Preparations:

J. K. BAUDUY, M. D., St. Louis, Mo.,
Physician to St. Vincent's Insane Asylum, and Prof.
Nervous Diseases and Clinical Medicine, Missouri
Medical College.

WM. PORTER, A. M., M. D., St. Louis, Mo.

E. S. DUNSTER, M. D., Ann Harbor, Mich., Prof. Obs. and Dis. Women and Children University and in Dartmouth College.

THOMAS H. ANDREWS, M.D., Philadelphia, Pa., Demonstrator of Anatomy, Jefferson Medical College.

B. F. HAMMEL. M. D., Philadelphia, Pa., Supt. Hospital of the University of Penn.

F. R. PALMER, M. D., Louisville, Ky.,
Prof. of Physiology and Personal Diagnosis, University of Louisville.

BUNTER McGUIRE, M. D., Richmond, Va., Prof. of Surgery, Med. Col. of Virginia.

f. A. MARDEN, M. D.. Milwankee, Wis., Supt. and Physician, Milwankee County Hospital.

Supt. and Physician, Milwaukee County Hospital.

L. P. YANDELL, M. D.. Louisville, Ky.,
Prof. of Clinical Medicine and Diseases of Children,
University, Louisville, Ky.,
Professor of Materia Medica and Therapeutics, and
Clinical Lecturer on Diseases of Children in the Hospital College of Medicine.

R. OGDEN DORENUS, M.D., LL.D., New York,
Professor of Chemistry and Toxicology, Bellevue Hospital Medical College; Professor of Chemistry and
Physics, College of the City of New York.

WALTER S. HAINES, M. D., Chicago, Ill., Professor of Chemistry and Toxicology, Rush Medi-cal College, Chicago.

E. F. INGALLS, A. M.. M. D., Chicago, Ill., Clinical Professor of Diseases of Chest and Throat, Woman's Medical College.

H. F. BIGGAR, M. D.,
Prof. of Surgical and Medical Diseases of Women,
Homocopathic Hospital College, Cleveland, Ohio.

DR. DOBELL, London, England, Consulting Physician to Royal Hospital for Diseases of the Chest.

DR. T. F. GRIMSDALE, Liverpool, England, Consulting Physician, Ladies' Charity and Lying-in-Hospital.

WM. ROBERTS. M.D., F.R.C.P., F.R.S., Manchester, England, Prof. of Clinical Medicine, Owens' College School of Medicine; Physician Manchester Royal Infirmary and Lunatic Hospital.

J. C. THOROWGOOD, M.D., F.R.C.P., London, England,
Physician City of London Hospital for Chest Diseases; Physician West London Hospital.
W. C. PLAYFAIR, M. D., F.R.C.P., London, England,
Prof. of Obstetric Medicine in King's College, and
Physician for the Diseases of Women and Children
to King's College Hospital.

W. H. WALSHE, M.D., F.R.C.P., Brompton, England,
Consulting Physician Consumption Hospital, Brompton, and to the University College Hospital.

A. WINN WILLIAMS, M.D., M.B.C.S., London, England,
Physician Samaritan Free Hospital for Diseases of
Women and Children.

A. C. MACRAE, M.D., Calcutta. Ind.,
Dep. Insp. Gen. Hosp. Indian Service, late Pres.
Surg., Calcutta.

EDWARD SHOPPEE, M. D., L. R.C. P., M.R.C.S., London, England. LENNOX BROWN, F.R.C.S., London, England, Senior Surgeon, Central Throat and Ear Hospital.

J. CARRICK MURBAY, M. D., Newcastle-on-Tyne, England,
Physician to the N. C. H. for Diseases of Chest.

J. A. GRANT, M. D., F.R.C.S., Ottawa, Canada.

A. A. MEUNIER. M.D., Montreal, Canada, Prof. Victoria University.

MALTINE is prescribed by the most eminent members of the Medical Profession in the United Stat Great Britain, India, China and the English Colonies, and is largely used for patients at the principal Hospitals preference to any of the Extracts of Malt.

We will furnish gratuitously a one pound bottle of any of the Maltine Preparations to Physicians who will pay the express charges. Send for our 28 page Pamphlet on Maltine for further particulars. Address,

REED & CARNRICK. 182 FULTON STREET. New York.

CANADA BRANCH: 10 Colborne St., Toronto,

H. P. GISBORNE, Manager.

# Commutation Rates for 1883.

### following periodicals will be furnished with the CANADA LANCET for one year at the following rates:

LANCET and Braithwaite's Retrospect. \$5 00

"Am. Quarterly Epitome. 5 00

Or all three for 7 00

"London Lancet, Eng. Ed. (weekly) 9 00

"Le Progrès Medical Journal (weekly) 9 00

"Practitioner 6 25

"London Medical Record (monthly) 7 00

"Medical Times and Gazette (London) 7 00

"Medical Times and Gazette (London) 7 00

"Medical Times and Gazette Phila (weekly) 7 00

"Medical Times and Gazette Phila (weekly) 7 00

"Medical and Surgical Reporter Phila (weekly) 7 00

"New York Medical Journal (weekly) 6 00

"Philadelphia Medical Times (bi-weekly) 6 00

"Cincinnati Medical News (bi-weekly) 6 00

"St. Nicholas 5 25

"Conadian Illustrated News (weekly) 6 25

"Conadian Illustrated News (weekly) 6 25

"Conadian Illustrated News (weekly) 6 25

"Conadian Science Monthly 7 00

"Harper's Monthly 7 00

"Harper's Monthly, Weekly, or Bazaar 6 25

"Quarterly Review 6 25

"Nineteenth Century 7 00

"Harper's Monthly, Weekly, or Bazaar 6 25

"Supplement 7 00

"Harper's Monthly, or Sunday Magazine 5 50

"Gusting Ladies' Magazine (monthly) 5 00

"Trank Leslie's Monthly, or Sunday Magazine 5 50

"Weekly 6 25

"Atlantic Monthly 6 25

Littel's Living Age (weekly) 10 25

Estimates will be furn shed for any other Journals or for any

aumber that may be required.

The amount of subscription, in advance, must in all cases accompany the order. Subscriptions may begin at any date

Canada Lancer Oppics, Yours respectfully,
Toronto. J. FULTON.

# George Tiemann & Co.

F. A. STOHLMAN ESTABLISHED 1826 ED. PFARRE,

67 CHATHAM STREET, NEW YORK.

MANUFACTURERS AND IMPORTERS OF

Surgical Instruments,

RECRIVED

- 2 Awards at Centennial Exhibition, 1876.
- 2 First Medals and I Honorable Mention at International Exhibition, Santiago, Chili, 1875.
- 2 Silver Medals and I Bronze Medal at International Exhibition, Paris, 1876.

First Prize Provincial Exhibition, London, 1881. Bronze Medal Toronto Industrial Exhibition, 1881



Manufacturers of

W. H. Swinburn's

### Patent Legs & Arms,

Instruments for

Spinal Disease, Lateral and Angular Curvature, Hip Disease, Partial Paralysis of the Lower Extremities, Anchylosis of the Knee Joint, Chronic Inflammation of the Knee, Fractured Patella, Ununited Fractures. Knock Knees, Bow Legs, Weak Ankles, Club Foot Shoes, Trusses, Crutches, &c., &c.

All work guaranteed.

Repairing a speciality.

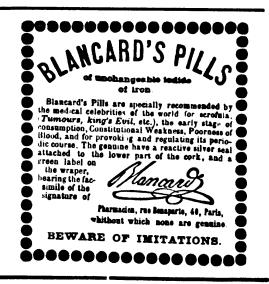
Surgical Instruments Sharpened, Repaired and made to order.

### 151 Bay Street,

Toronto.

(Between Richmond & Queen Sta.)
Reference:

J. FULTON, M.D., M.R.C.S.



### A. M. ROSEBRUGH M.D.,

(Surgeon to the Toronto Eye and Ear?Dispensary.)

May be consulted at the residence of

Dr. J. W. Rosebrugh, Upper James St. Hamilton,

THE

Last Saturday of every Month.

### $\mathbf{DR}$ WHEELER'S

### ELIXIR FERRI ET CALCIS PHOSPH. CO.

LACTO-PHOSPHATES prepared from the formula of DR. DUSART, of Parts.

Compound Elixir of Phosphates and Calisaya—A Chemical Food and Nutritive Tonic

THIS elegant preparation combines with a sound Sherry Wine percolated through Wild Cherry Bark and Aromatics in the form of an agreeable Cordial, 2 grs. Lacto-Phosphate of Iron, 1 gr. of of Alkaloids of Calisaya Bark, Quinia Quinilia, Cinchonia, and fifteen drops of ree Phosphoric Acid to each half ounce.

In the various forms of Dyspepsia, resulting in impoverished blood and depraved nutrition, in convalescing from the Zymotic Fevers, Typhus, Typhoid, Diptheria, Small-pox, Scarlatina, Measles, in nervous prostration from mental and physical exertion, dissipation and vicious habits, in chlorotic anæmic women, in the strumous diathesis in adults and children, in malarial diseases, after a course of quinia, to restore nutrition, in spermatorrhœa, impotence and loss of sexual orgasm, it is a combination of great efficacy and reliability, and being very acceptable to the most fastidious, it may be taken for an indefinite period without becoming repugnant to the patient. When Strychnine is indicated the Liquor Strychnine of the U. S. Dispensatory may be added, each fluid drachm of the solution, to a pound bottle, making the 64th of a grain to a half fluid ounce of the Elixir, a combination of a wide range of usefulness.

The chemical working of the formula is peculiar to the originator, and the various imitations and substitutes offered

by druggists will not fill its place.

Dose. - For an adult, one tablespoonful three times a day, after eating; from seven to twelve years of age one dessertspoonful from two to seven, one teaspoonful.

Prepared by T. B. WHEELER, M.D., MONTREAL, D.C.



## **AUTHORS &**

91 Church Street, TORONTO.

Have had over twenty years' experience in the manufacture of

# Limbs,

TRUSSES AND

Orthopædic Instruments,

Spinal Supports, Instruments for Hip Disease, Disease of the Knee, and ankle, Bow Legs, Knock Knees, Club Foot Shoes, Crutches, etc.

REFERENCES: - Dr. Fulton, or any of the leading Surgeons in Toronto.

### The Diseases of Females.

### J. W. ROSEBRUGH, M.D.,

Of Hamilton, May be consulted

IN REGARD TO THE DISEASES OF FEMALES.

At the Office of

Dr. A. M. Rosebrugh, 121 Church Street, TORONTO,

On Thursday, January 26th, and subsequently on the last Thursday of every month.

Giant French Battery, C. E. JONES & BRO., Cincinnati., O. nd for circular and mention this paper.

### APIOT.

OF DRS. JORET AND HOMOLLE

A PIOL is a specific for Menstrual disorders: it relieves Suppression, regulates the Periods, and prevents or removes the pain which accompanies them. It is without danger, even in cases of pregnancy. But the trade issues, under the name of Ariot products more er less adulterated; among others, a greenish preparation which physicians should reject. In a state of purity Apiol is an eleganous liquid, of an amber color and denser than water. This is the character of that supplied by Dra. Joret and Homolia, the discoverers of this valuable emmenagogue, the great efficacy of which has been established in the Hospitals of Paris.

It is prepared only at the PHARMAGE BRIARY, 150 Rue de Rivoli, Paris.

Desc.—One capsule morning and evening, during 6 days at presumed period of the monthly courses.

# Naso-Oral Respirator,

As devised by Dr. G. Hunter McKenzie, Edinburgh, For the Antiseptic Treatment of

Phthisis, Bronchitis, etc.,

See articles in January number of "Canada Lancet, 1882, by Dr. Philip, of Brantford, on "Antiseptic Treatment of Phthisis, etc.," also, "Braithwaite's Retrospect," January, 1882, by Dr. Coghill, Physician to the National Hospital for Consumption; by Dr. Williams, Physician to the Royal Southern Hospital, Liverpool,; and others.

Manufactured by Gardner, Edinburgh, And For Sale by

J. S. MILLS. Chemist. BRANTFORD, ONTARIO,

Sole Agent for the Dominion

# THE CANADA LANCET.

VOL. XV.

TORONTO. JANUARY, 1883.

No. 5.

# The Inebriates' Home, Fort Hamilton, N.Y.

INCORPORATED 1866.

A Hospital for the treatment of Alcoholism and the Opium Habit.

Visiting Physician, LEWIS D. MASON, M.D.; Consulting Physician, T. L MASON, M.D.

The building is situated in a park of twenty-six acres, overlooking and commanding fine views of the Narrows. and the upper and lower bay of New York Harbor. The accommodations table, attendance and nursing are of the best character and suited to first-class patients.

For manner and terms of admission, apply to J. A. BLANCHARL M.D. Superintendent at the Institution,

Fort Hamilton (L.I.), New York.

### LAWN.

Gothic Street, Northampton, Mass. ENLARGED, 1876.

A PRIVATE MEDICAL HOME FOR INVALIDS.

Chartered by Commonwealth of Massachusetts.

Lnnacy and Nervous Diseases, Ailments of Women. This veteran establishment-located in a beautiful town of twelve thousand inhabitants, on the Canada and New York express railway, Connecticut River R.R., with gas, public water from mountain streams, free public library, opera house, paved walks, charming scenery, a protected inland location and climate, choice society, and at a distance from New York permitting a visit and return, either way, the same day—has been of late further equipped and improved. Steam heat has been introduced. The proprietor and founder is confident that it is now better suited than ever before to satisfy the eminent physicians who have honored it with their recommendations, as well as the class of invalids to whom comfort or luxury are indispensable. Progressive, selected studies, in certain mental cases a specialty. Original methods in managing and treating alcohol and narcotic habitues. Reference, by kind permission, to Charles O'Reilly, Esq., M.D., Toronto. TOS HOIS

A. W. THOMSON, A.M., M.D., (Harv.) Formerly of Northampton Lunatic Hospital. Ex-President Hampshire Medical Society.



# ROGERS' GROUPS.

### A New Group by John Rogers.

Representing Othello, Desdemona, Cassio, and Iago, at the time when the latter discovers Desdemona and Cassio in the garden together, and first excites Othello's suspicion by exclaiming,

"HA! I LIKE NOT THAT!"

### Price, \$20. Average Price, \$15.

These groups are packed, without extra charge. to go to any part of the world, and their safe arrival guaranteed. If intended for Wedding or Holiday Presents, they will be forwarded promptly as directed. Illustrated Catalogues can be had on application, or will be mailed by inclosing Ten Cents to

JOHN ROGERS, 23 Union Sq., New York.

# New Hypodermic Syringes!



These cuts (two-thirds the actual size) represent a New Hypodermic Syringe of our Manufacture. With the exception of the needles, it is of German Silver, a material chosen as possessing, next to steel, the greatest rigidity and durability, while free from liability to oxydation. The barrel is formed by a process peculiar to ourselves, securing uniformity of calibre without soldered joint or seam. It is plated inside and outside with nickel. The piston is packed in the double parachute form, with leather prepared expressly for the purpose. It will be found to retain its elasticity, to operate smoothly, to resist all tendency of fluid to pass above, as of air below it. A nicely-engraved scale upon the piston-rod indicates minims, thirty being the capacity of the Syringes.

Syringes Nos. 2, 3 and 4 have also a screw thread upon the piston-rod, and a traverse nut, thereby favoring the utmost nicety in the

graduation of doses

graduation of doses.

No. 3. Compact, has hollow piston-rod to receive one needle, also a protecting cover and fluid retainer; it may be carried in the Pocket instrument or Vial Case, or without any case.

No. 4. Compact, is like No. 3, with the addition of a second needle, arried upon the Syringe in the usual place, protected by a metal shield.

No. 1 and 2 are put up in neat moroco-covered case, with vial.

Two sizes of needles are furnished with each instrument, Nos. 1, 2 and 4; one only with No. 3. They are of refined steel, carefully tempered, and thoroughly plated with gold; they are of small diameter and large relative calibre, sharpened to such an angle as will offer least resistance to penetration, and therefore cause least pain. At the point of union with the socket they are reinforced with an outer covering of German silver, thereby overcoming the tendency to become broken at this place. They are connected with the harrels by a screw thread.

Prices: No. 1, \$3,50. No. 3, \$2.50. No. 2, \$4.00. No. 4, \$3.50. Postage, .03.

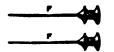
Ja 1

These Syringes are so thoroughly and strongly made as to be free from the annoying accidents common to a set Hypodermic Syringes; and we believe that for convenience, durability, and nicety of construction, they have no superior.

### OTHER HYPODERMIC SYRINGES.

Mo. ?, glass-bayrel, graduation engraved on harrel, with screw nut on piston, nickel-plated mountings, two best steel gilt No. 7 or No. 9, with two steel unplated needles, either.

No. 10, glass, Lucra (French), graduation as No. 9, one gold needle and two steel needles, silver mountings, near velveture. 12.00 No. 11, glass cylinder, fenestrated, nickel-plated metal mounting (ase cot).





As represented in the cut, the glass cylinder is encased in a metal mounting, fenestrated to show the graduations for minims. The instrument may readily be taken apart for cleaning, and, for those who prefer glass, is recommended for its non-liability to breakage. Price, with two bost steel gilt needles, in neat case.

MT Any of the above will be sent by return mail on receipt of price and postage.

### HYPODERMIC SYRINGES OF ALL KINDS PROMPTLY REPAIRED.

Our new Illustrated Catalogue of Surgical Instruments, also a new Pamphlet on Inhalation of Atomized Liquida, by distinguished medical authority, with many valuable formulas, will be forwarded, postpaid, on application.

Atomizers and articles for Antiseptic Surgery, Aspirators, Clinical Thermometers, Elastic Hose, Electrical Instrumenta, Invalidar Articles, Manikins, Models, Ophthalmoscopes; Dr. Paquelin's Thermo-Cautery; Pessaries, Rubber Urinals; Sayre's Splints, and apparatus for every kind of deformity; Skeletons, Sphygmographs, Splints, Transfusion Apparatus; Vaccine Virus from our own stables; Veterinary Instruments; Waldenburg's Pneumatic Apparatus, &c., &c.

Fee our other Advertisements in successive numbers of THE LANGET.

# CODMAN & SHURTLEFF.

## Makers&ImportersofSuperiorSurgical Instruments,

13 & 15 TREMONT STREET, BOSTON, MASU.

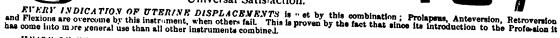


### DR. MCINTOSH'S

### NATURAL UTFRINE

No Instrument has ever been placed before the Medical Profession which has given such

Universal Satisfaction.



UNION OF EXTERNAL AND INTERNAL SUPPORT.—The abdomen is held up by the broad merocco leather belt, with concave front, and elastic straps to buckle around the hips. The Uterine Support is a cup and stem made of highly polished hard rubber, very light and durable, shaped to fit the neck of the worm, with openings for the secretions to pass out, as shown by the cuts. Cups are made with extended lips to correct flexions and versions of the womb.

ADAPTABILITY TO VARYING POSITIONS OF THE BODY.—The cup and stem are suspended from the belt by two soft elastic Rubber Tubes, which are fastened to the front of the belt by simple loops, pass down and through the stem of the cup and up to the back of the belt. These soft rubber tubes, being elastic, adapt themselves to all the varying positions of the body and perform the service

SELP ADJUSTING.—One of the many reasons which recommend this Supporter to the Physician is that it is self adjusting. The physician after applying it need have no fear that he will be called in haste to remove or readjust it, (as is often the case with rings and various pessaries held in position by pressure against the varinal wall) as the patient can remove it at will, and replace it without sesistance. It can be worn at all times, will not interfere with nature's necessities, will not corrode, and is lighter than metal. It will answer for all cases of Anteversion Retroversion or any Flevion of the words and is lawling Physicians with unfailing successions. cases of Anteversion, Retroversion, or any Flexion of the womb, and is used by the leading Physicians with unfailing success, even in the

Our Reduced Prices are, to Physicians, \$7.00. to Patients, \$10.00.

Instruments sent by mail at our risk, on receipt of price, with 35 cents added for Canalian Postage; or we can send by Express, C.O.D. Physicians in the Dominion can obtain the Instrument at above prices from ELLIOTT & CO., No. 3 Front Street, Toronto, or F. GROS3, 682 to 630 Craig Street, Montreal CAUTION.—We call particular attention of Physicians to the fact that unscrupilous parties are manufacturing a worthless imitation of this Supporter, and some dishonest dealers, for the sake of gain, acquiring to sell them, knowing they are deceiving both physician and patient Persons receiving a Supporter will find, if it is SUPPO (TER"; a cut on the right, showing the Supporter, and on the left its application; also the Fac Simile Simiture of DR. L. D. MCINTOSH. Sach pad of the abdominal belt is stunged in gitt letters, DR. McINTOSH'S NATURAL UTERINE CAUGO, ILL. Each box also contains our pamphlet on "DISPLACEMENTS OF THE WOME," and an extra pair of RUBBER TUBES.

### McINTOSH NATURAL UTERINE DR. SUPPORTER

192 and 194 JACKSON STREET, CHICAGO, ILL.

Our valuable pamphlet, "Some Practical Facts about Displacements of the Womb," will be sent you free on application.

Specify on all orders



No. 224 WILLIAM STREET, NEW YORK. \* \* See Profs. Van Buren & Keres on Urinary Organs, note p. 64,

Soft and Hard Capsules all kinds Filled.

EMPTY. Order by TOP No. only. For taking Powders or Boxes 100 each. Solids, free of taste, smell, injury to the teeth, mouth or throat. 9 Send for a trial box.

100 by mail 50 cents.

RECTAL, 3 Sizes.

8. 6, and 12 grain. VAGINAL, 4 Sizes:

1-3, 1-4, 1-16, and 1-32 ounce.

HORSE, & Sizes.

1, 2, 3, 4 and 8 drams. For giving liquids or solids to Horses and Cattle.

DOG WORM.

5 Minims Oil of Male Fern.

CAPSULES FOR MECHANICAL PURPOSES.

N.B.—We make all kinds of Capsules to order. New Articles, in Capsuling and Private Formulas a speciality.

Sold by all Druggists. Samples Free.

# Capsules, Dr. Martin's vaccine virus

### PRICE REDUCED!

True Animal Vaccine Virus (Beaugency Stock)

15 Large Ivory " Lancet " Points...... \$2 00

ALL VIRUS FULLY WARRANTED.

It is hoped that the Profession will appreciate the importance of fully supporting Physicians devoted to this laborious and expensive specialty, and responsible for the quality of all Virus issued.

If the patronage of Physicians is distributed amongst all, who, often without any fitness, offer to supply true animal virus; the simple result will be that no one will receive enough to maintain a proper establishment.

Our Senior Partner has been for over twenty years devoted to the specialty of Vaccine supply. He introduced true Animal Vaccination into America in 1870; and our establishment is by far the most perfect and extensive in the world.

## DR. HENRY A. MARTIN & SON,

Roxbury District, Boston, Mass.



SAMPLES

furnished on application.

THE POST OFFICE LAWS

FORBID anything of an oleaginous nature being sent through the mail.

In chemical composition, Cosmoline [Unguentum Petrolei] is an oleaginous hydrocarbon, corresponding to the heavy petroleum oils, and containing a large amount of the paraffines and olefines of formulæ C16 H34 & C16 H32 It contains but a small percentage of the paraffines and olefines, corresponding to the formulæ C7 H16 and C7 H16, respectively, and the offensive and irritating properties of the crude oil have been carefully removed. In the process of purification, no acids, alkalies, or other chemicals are employed, and no injurious additions of any kind are made to the natural product. The result is a semi-solid, translucent substance, with a faint odor, an unctuous feel and a committee of Cosmoline [Unguentum Petrolei] melts at about 100° Fah. (38° Cent.); and boils at about 625° Fah. (329° Cent.); its specific gravity is abent 0.875 at 60° Fah.

As it contains no oxydizable or organic matter capable of change by putrefaction or fermentation, and is absolutely without affinity for moisture, it offers to the profession an admirable unguent, which can never decompose, ferment, or become rancid in any climate or

### 291 Madison Avenue, New York, February 26th, 1878.

218 SOUTH SIXTEENTH STREET, PHILADELPHIA, July 7th 1988.

I have examined the preparations of Cosmoline as manufactured by E. F. Houghton & Co., Philadelphia, and believe them well adapted to the purposes for which they are designed. As lubricants, and as the bases of simple or medicated ointments, they have a decided advantage over the fixed oils and fatty substances in ordinary use, in that they do not become rancid, and do not acquire irritating qualities.

ALFRED C. POST, M.D., LL,D.

Emeritus Professor of Clinical Surgery in the University of New York, Visiting Surgeon to Presbyterian Hospital, etc.

### MBASRS. E. F. HOUSHTON & Co. :

Massa. E. F. Horserron & Ca.:

Gentlemen—The petroleum produce prepared by you and supplied to physicians under the name of Cosmoline [Unguentum Petroleum, was first brought to my notice while I was a Resident Physician in the Pennsylvania Hospital, and it at once commended itself to me as a bland emollient, as an elegant substitute for Carron oil in burns and scalds, as a protective in excertations and certain diseases of the skin, and as an excipient in the place of lard for applications to the eye and ear. For the last five years I have used the plain Cosmoline, both in hospital and private practice, in Gynecological Obstetrical cases, with perfect satisfaction, and consider it much superior to Olive of art, which cannot be too highly commended. I have the honor to be,

Very respectfully, yours,

FRANK WOODBURY, M.D.,

Physician to German Hospital

FRANK WOODBURY, M.D., Physician to German Hospital PHILADELPHIA, July 10th, 1880.

### Masses. E. F. HOUGHTON & Co. :

I have for a number of years made extensive use of Cosmoline [Unguentum Petrolef] and consider it a most valuable article for surgical purposes. Either as a dressing by itself, or as a vehicle for the application of medicaments, is is greatly superior to lard or other fatty matters, especially by reason of its non-liability to change by time or temperature.

Yours truly,

JOHN H. PACKARD, M.D.

1031 WALKUT STREET, PHILADELPHIA

208 West Sith Street, New York

MRSSRS. E. F. HOUSINGS & Co.:

Massas. E. F. Horenvox & Co.:

I have used extensively Cosmoline [Unguestum Petrelei] both in Dispensary and private practice, with very great satisfaction, a vehicle for making ointments it is invaluable, and far superior to lard, for the reason that it will not become rancid or undergo ches a vehicle for making ointments it is invaluable, and far superior to lard, for the reason that it will not become rancid or undergo ches change like the laster, when exposed to the atmosphere. I cannot too highly commend it as an application in various skin discusses.

Yours truly, JOHN V. SHOEMAKER, A.M., M.D.,
Physician to the Pennsylvania Free Dispensary for Skin Discusses.

Mesers, E F. Hoverron & Co.,

GENTS:—I fully appreciate the value of your Cosmeline or Ungt. Petrolei and prescribe it frequently in cintments. Finid Cosmeline is used constantly for several years, as a lubricant of urethral sounds. It is the cleanest oil I know of for this purpose.

Yours truly, GEO, HENRY FOR

### PREPARED BY

# E. F. HOUGHTON & CO.,

211 S FRONT STREET, PHILADELPHIA

# NESTLE'S

FOOD.

### ITS PREPARATION AND VALUE FOR INFANTS.

Preparation.—For an infant under three months mix one teaspoonful of the Food with ten of hot or cold water, hold over the gas, lamp, or stove with constant stirring, until it has boiled two or three minutes. Cool to about blood heat, and give in feeding bottle. For a child three to ten months old, mix in proportion of eight of water to one

of Food. For a pap in proportion of five of water to one of Food.

Value. - Containing only Milk, Wheaten Bread Crust, and Cane Sugar (as stated in No. 1), this Food supplies all the elements necessary for complete alimentation in the most easily assimilable form; the milk furnishing casein, albumen, hydrates of carbon and sugar of milk, while the wheaten bread crust supplies nitrogen, and is especially rich in saline matter, particularly in potash salts, mainly in the form of Phosphates, and carbon is obtained from the cane sugar. It makes pure blood, firm flesh, hard muscle, and tough bone. It is a sure preventive of summer complaint, and by its use the bowels can be kept in just the state desired. The simplicity of its preparation, and the uniformity obtained are two points the value of which cannot be overestimated.

Particular Attention.—We do not claim that this Food will agree with all children; we do not think that any artificial food will ever be made which will do this, as nature sometimes fails, a mother's milk not agreeing with her own child. We only claim what has been proved by its use for tifieen years past, that it will agree with a larger propor-

tion of children that any other artificial food.

We shall shortly address you with reference to this Food as a substitute for woman's milk and cow's milk. A pamphlet by Prof. H. Lebert, of Berlin, giving full particulars of the Food, sent to any address on application to

### THOMAS LEEMING & CO., Sole Agents, MONTREAL, P.Q.

THE BANNING Truss and Brace Company's

SYSTEM

For a perfectly pure condensed milk, free from starch of any bind, try Nestle's.

Fig. No. 73 is a comfortable sup-port to the abdomen, but is not so effective as No. 8 in support-ing the bowels, spine or chest.

THE IMPROVED BODY BRACE. Fig. 3.



ABDOMINAL AND SPINAL SHOULDER AND LUNG BRACE F1G. 8,

Mechanical Support

Has the unqualified endorsement of over five thousand of the leading medical men of this country and Europe, and has been adopted by them in their practice

### PRACTITIONERS

report to the Medical Journals and to us that cases of

### Hernia, Spinal Deformities and Uterine Displacement.

which have gone through the whole catalogue of other Spinal Props, Corsets, Abdominal Supporters, Pessaries and Trusses,

Yield Readily to our System of Support.

AN EXPERIENCED PHYSICIAN IN ATTEND-ANCE FOR CONSULTATION.

## BanningTruss&BraceCo.

704 BROADWAY,

New York City.

NO OTHER OFFICE OF ADDRESS. Send for our Descriptive Pamphlet. APPLIANCES Around the body, two inches below the tips of hip bones. 2nd. Around the chest, close under the arms. ANY

HOW

8rd. From each armpit to corresponding tip of hip bone.
4th. Height of person. All measures to be in inches.
mature over the linen, drawing the measure moderately tight

Frg. 19.

No. 19. — THE IMPROVED REVOLVING SPINAL PROP, for sharp angular curva-ture, or 'Pott's Disease" of the spine. Recent and important improvements in this have led to its adoption by the most emineut physicians.



# A NEW AND IMPORTANT CLASS OF REMEDIES.

# PARVULES

SMALL DOSES FOR FREQUENT AND EASY ADMINISTRATION.

Parvules are a new class of medicines (minute pills) designed for the administration of remedies, in small doses frequently repeated, to children and adults; it being claimed by many practitioners that small doses given at short intervals exert a more salutary effect.

The efficiency of Parvules and the avoidance of cumulative effect depend on their ready solubility and our mode of preparation.

Price, 40 cts. per bottle of ioo each.

V≠POCKET CASES FOR THE USE OF PRACTITIONERS. ₩ with 20 varieties, any selection desired, \$6.00 net.

" 10 " " 3 80 "

PREPARED ONLY BY

# WM. R. WARNER & CO.

MANUFACTURING CHEMISTS,

1228 MARKET ST.,

49 CEDAR ST.,

S HILADELPHIA.

NEW YORK.

Supplied by Druggists or sent by mail on receipt of list price.

# PAR VULES. SMALL DOSES FOR FREQUENT ADMINISTRATION.

	11 F- 14 11 11 11 11 11 11 11 11 11 11 11 11
ACIDI ARSENIOSI1-100 gr. Medical properties.—Alterative, Anti- periodic.	FERRI REDACTI1-10 gr. Med. prop. —Tonic.
ACIDI SALICYLICI 1-10 gr. Med. prop.—Antirheumatic.	GELSEMINI RAD 1-50 gr.  Med. prop.—Nervous and Arterial Sedative.
ACIDI TANNICI1-20 gr. Med. prop.—Astringent.	HYDRARG. BI-CHLOR1-100 gr. Med. prop.—Mercurial, Alterative.
ACONITI RAD1-20 gr. Med. prop.—Narcotic, Sudorific. ALOIN1-10 gr.	HYDRARG. CUM CRETA1-10 gr. Med. prop.—Alterative.
Med. prop.—A most desirable cathartic.	HYDRARG. IODID1 20 gr. Med. prop.—Alterative.
ALUMINIS1-10 gr. Med. prop.—Astringent.	HYDRASTIN1-20 gr. Med. prop.—Tonic, Astringent.
AMMONII CHLORIDI1-10 gr. Med. prop.—Diuretic, Stimulant.	IODOFORMI
ANTIMONII ET POTASS. TART1-100 gr. Med. prop.—Expectorant, Alterative.	IPECAC
ARNICÆ FLOR1-5 gr.  Med. prop.— Narcotic, Stimulant,	MORPHIÆ SULPH 1-50 gr. Med. prop.—Narcotic, Sedative.
Diaphoretic.  ARSENICI IODIDI1-100 gr.  Med. prop.—Alterative.	NUCIS VOMICÆ1-50 gr. Med. prop.—Tonic, Stimulant.
BELLADONNÆ FOL1-20 gr.  Med. prop.—Stimulant, Diaphoretic, Diuretic.	OPII
CALOMEL1-20 gr. Med. prop.—Alterative, Purgative.	PHOSPHORUS1-200 gr. Med. prop.—Nerve Stimulant.
CAMPHORÆ1-20 gr.  Med. prop.—Diaphoretic, Carminative.	PIPERINÆ1-20 gr.  Med. prop.—Tonic, Antiperiodic, Carminative.
CANTHARIDIS1-50 gr. Med. prop.—Diaretic, Stimulant.	PODOPHYLLINI1-40 gr. Med. prop.—Cathartic, Cholagogue.
CAPSICI1-20 gr. Med. prop.—Stimulant, Carminative.	POTASS. BROMIDI1-5 gr. Med. prop.—Alterative, Resolvent.
CATHART, CO. OFFICIN1-3 gr. Med. prop.—Cathartic.	POTASS. ARSENITIS1-100 gr. Med. prop.—Alterative.
CATHART. CO. IMP1-3 gr. Med. prop.—Cathartic.  DIGITALIS FOL1-20 gr.	POTASS. NITRATIS1-10 gr. Med. prop.—Diuretic and Refrigerant.
Med. prop.—Sedative, Narcotic, Diuretic.	QUINIÆ SULPHATIS1-10 gr. Med. prop.—Tonic, Antiperiodic.
DOVER'S POWDER1-3 gr.  Med. prop.—Anodyne, Soporific.	SANTONINI1-10 gr. Med. prop.—Anthelmintic.
ERGOTINÆ1-10 gr.  Med. prop.—Emmenagogue, Parturient.	STRYCHNIÆ1-100 gr. Med. prop.—Nerve Stimulant, Tonic.
WILLIAM B WARNER &	ሰ <b>በ <i>PHILADELPHIA</i> ብ<i>ND</i></b>

WILLIAM R. WARNER & CO. NEW YORK.

# PARVULES.

### Letters from prominent Medical Practitioners.

"Although a practitioner of over forty years, I think I may feel privileged to express my great pleasure and appreciation of the new class of remedies prepared by you called "Parvules," I regard them the greatest improvement in modern medicine, and I could scarcely practice my profession without them, as they are so handy, so convenient and easily taken by children and adults. Their most important quality is their unvarying and reliable strength and efficacy. I can obtain with a grain or less of Calomel, with a grain or less of Aloin, and with a grain or less of Podophyllin, divided respectively into the tenth, twentieth or fortieth of a grain, in "Parvules" all that I could desire in most cases, and in a more satisfactory manner than in the usual form. I have used successfully a "Parvule" of one-fiftieth of a grain of Sulph. Morphia repeatedly for two or three hours, and have relieved pain without the least nausea or vomiting in patients that could not bear opiates in any other form; I do not know what to attribute this to, except the peculiar mode of preparing the "Parvules" as they are so readily dissolved and absorbed after being taken, and in indorsing them I must disclaim any favoritism or sympathy with Homœopathy; a Parvule given every hour it will be seen is not Homeopathy, in theory or practice. I usually give two Parvules of Calomel every hour until six or seven doses are taken, and the result is the same as with ten grains of the same, without the embarrassing effect. I give four or five Parvules of Aloin, the effect is the same as four or five Cathartic Pills, also with the Podophyllin Parvules; they will relieve habitual constipation, derangement of the liver and digestive organs, if given, one or two, three times a day.

I have no doubt that every practitioner who will use these "Parvules" will find the same results which convinced me of their importance and convenience. I have no other medicine chest in my daily rounds, than my pocket case of Parvules."

REAVILLE, N. J.

GEORGE P. REX, M. D.

"I received the sample of your Parvules and I take great pleasure in saying that I regard them as the most elegant pharmaceutical preparations I have ever seen, and I find them as reliable as they are elegant.

MARION, IOWA.

DR. A. M. COLLINS.

"I have delayed answering your favor to this date in order to give the Parvules practical tests. I would say I am more than pleased with the result. They are just what I as a physician have long wanted, viz: multem in parvo combined with prompt therapeutic results and an agreeable and happy exhibition of the respective remedies. I believe you have touched the acme of success."

JERSEY CITY, N. J.

HIRAM M. EDDY, M. D.

# PARVULES.

CAUTION Imitations of Parvules offered under various carefully avoided. Our method of preparation ensures ready solubility, efficacy and potency, and the avoidance of cumulative effect.

Several years of study and experiment with this class of remedies, of which we were the originators, assure the above indispensable results.

### ALOIN, Parv.....1-10 gr.

Med. prop.—A most desirable cathartic.

Dose.—4 to 6 at once. This number of Parvules, taken at any time, will be found to exert an easy, prompt and ample cathartic effect, unattended with nausea, and in all respects furnishing the most desirable aperient and cathartic preparation in use. For habitual constipation, they replace when taken in doses of a single parvule, the various medicated waters, without the quantity which they require as a dose, which fills the stomach and deranges the digestive organs.

### CALOMEL, Parv.....1-20 gr.

Med. prop.—Alterative, Purgative.

Dose.—1 to 2 every hour. Two Parvules of Calomel, taken every hour, until five or six doses are administered (which will comprise but half a grain), produce an activity of the liver which will be followed by bilious dejections and beneficial effects, that twenty grains of Blue Mass or ten grains of Calomel rarely cause, and sickness of the stomach does not usually follow.

### PODOPHYLLINI, Parv.....1-40 gr.

Med. prop.—Cathartic, Cholagogue.

Two Parvules of Podophyllin, administered three times a day will re-establish and regulate the peristaltic action and relieve habitual constipation, add tone to the liver, and invigorate the digestive functions.

PREPARED ONLY BY

### WILLIAM R. WARNER & CO.

PHILADELPHIA AND NEW YORK.

Supplied by Druggists or sent by mail on receipt of price.

# THE CANADA LANCET,

A MONTHLY JOURNAL OF

MEDICAL AND SURGICAL SCIENCE, CRITICISM AND NEWS.

Vol. XV. TORONTO, JAN., 1883.

No. 5.

### Original Communications.

### REPORT ON OPHTHALMOLOGY\*

BY A. M. ROSEBRUGH, M. D. TORONTO.

The ophthalmoscope was invented in 1851. Von Græfé commenced his brilliant career the same year, or the year previous. In 1854 Von Græfé and Donders established the "Archives fur Ophthalmologie," and in 1860 Prof. Donders published his great work on "Accommodation and Refraction." About the same time Snellen constructed his "Test Types." In 1865 Von Græfé discovered that iridectomy will relieve intraocular pressure in glaucoma; and in 1867 he gave the world the modern operation for hard cataract. The invention of the ophthalmoscope, then, may be said to mark the commencement of a new era in ophthalmic medicine and surgery. We will not pause even to enumerate the pathological conditions that may be observed with the eye mirror. We may say in general terms, however, that, with the exception of the ciliary processes, and a narrow zone of the anterior expanse of the retina, all the structures of the inner eye, with the aid of the ophthalmoscope, are brought under the eye of the observer. Except in a few cases where the disease has no ocular expression, the ophthalmoscope enables us to find a cause for all forms of blindness formerly called amaurosis and amblyopia. ophthalmoscope is also a valuable aid in diagnosing diseases of nervous centres, as, for instance, coarse disease at the base of the brain; and quite recently the ophthalmoscope has been recommended as a means of diagnosing diseases of the inner ear.

The treatise of Prof. Donders, of Utrecht on the optical defects of the eye, which appeared in Holland in 1860, and which was afterwards translated

\*Read before the Ontario Medical Association, June, 1882.

and published by the New Sydenham Society, is still a standard text-book. In the choice of spectacles, Donders' great work is the foundation of our therapeutics. Donders was enabled to eliminate the variable from the fixed refraction of the eye, and discovered, first, that presbyopia is not a refractive error, but is simply a gradual lessening of the focal adjusting power, or accomodation of the eye, and usually commences as early as at the age of 15 years; secondly, that in the original structure of the globe, the antero-posterior diameter of the eye may be elongated or shortened, causing excessive or deficient refraction, and called respectively myopia and hyperopia; thirdly that the refraction of the different meridians of the eye may be unequal. Thus, in the vertical meridian, for instance, the refraction may be normal, while the horizontal meridian may be either myopic or hyperopic, and that this condition called astigmatism, may be simple, or it may be complicated with myopia or hyperopia. For paralyzing the accommodation, Donders dropped into the conjunctival sac a few drops of a solution of atropine, 4 grs. to the ounce. He also demonstrated that errors of refraction are factors in the causation of strabismus, -that fully 75 per cent. of cases of convergent strabismus are caused by hyperopia, that a large number of cases of divergent strabismus are due to myopia, and that the developement of the strabismus may be arrested by the early correction of the optical defect by the use of suitable spectacles, and also that after a tenotomy has been performed the wearing of the spectacles is often necessary to prevent a relapse of the deformity. More recently, it has beer satisfactorily demonstrated that the irritation arising from uncorrected errors of refraction may cause various eye troubles, such as phlyctenular inflammation of the cornea, or conjunctiva, blepharitis marginalis, neuro-retinal congestion, &c.

Ophthalmology has been wonderfully advanced by the adoption of Standard Test Types. The average acuteness of vision in the visual line—that is, at the *fovea centralis retinæ* is taken as  $\frac{1}{6}$  of a degree. Capital letters, varying in size from ¼ to 4 inches in length, printed on a large card are so constructed that the diameter of the perpendicular stroke of each series of letters shall equal exactly  $\frac{1}{6}$  of a degree, when viewed from a fixed distance designated: thus, No. 15 should be seen

distinctly at 15 feet, No. 20 at 20 feet, No. 100 at 100 feet, and so on. When a patient can distinguish, say No. 20 at 20 feet, his vision is considered normal, and it is indicated by the fraction 18, or unity. If, however, he can only distinguish No. 10 at 20 feet, his vision would be expressed by the fraction  $\frac{30}{160}(=\frac{1}{6})$  — that is, the distance at which the letters are actually seen divided by the distance at which the letters might be seen with normal vision gives the fraction of acuity of In modern ophthalmology, in addition to making a careful record of the acuteness of vision in the visual line, note is also made of the field of This may be clouded or completely obliterated in certain directions, and may be caused by detachment of the retina, hæmorrhagic effusions, tumours, &c. Before giving a favourable prognosis in cataract cases, the extent of the visual field is carefully examined. In certain cases colour tests are also used, as it has of late been demonstrated that colour blindness may be an acquired lesion. In tobacco amaurosis, for instance, a seaman or a railroad man may be able to attend to his ordinary duties, but fail to distinguish between a red and a green signal. Hence such persons should be examined periodically for colour blindness.

We are indebted to Von Græss for the modern treatment of glaucoma. He had noted the fact that iridectomy reduces the normal tension of the eye. When, therefore, it was snbsequently discovered, by the combined aid of the ophthalmoscope and pathological examination, that glaucoma is caused by excessive intraocular pressure, Von Græss immediately tried the effect of iridectomy in relieving the intraocular pressure, and gave to the world a cure for an hitherto incurable disease.

During the last 15 or 20 years, a complete revolution has taken place in the treatment of cataract. By the combined use of the ophthalmoscope and oblique illumination, the different varieties of cataract can be differentiated, and the state of the development of the opacity accurately ascertained. With facilities for making an accurate diagnosis, improved operative procedures, and with the judicious adaption of the operation in each case, the results of treatment are at least as satisfactory as in any other class of surgical cases. Statistics have been collected of 11,000 cases of hard cataract treated by the old "flap" operation

previous to 1868; and of 11,000 cases treated by the modern operation,-showing that with the former there was a total loss of sight in 16.7 per cent. of the cases, and with the latter operation the total loss was 6.5 per cent.; still further that of 1,000 cases of hard cataract operated upon by Von Græ'é between 1865 and 1869, the total loss was less than 3 per cent. In the modern operation, for which we are indebted to Von Græ'e, the triangular Beer's Knife and the semicircular corneal flap are discarded, and a narrow knife and a straighter and more peripheral cut substituted. The cut is made more nearly in the direction of a great circle of the globe, and a sector of the iris is removed, so as to facilitate the extrusion of the lens, and prevent prolapse of the iris. It is, perhaps, almost unnecessary to state, that the old operation of "couching," or pushing the lens back into the vitreous, has been completely abandoned, as it was found that fully 50 per cent. of the cases thus treated were ultimately lost from destructive inflammation.

The treatment of strabismus and paralysis of ocular muscles in late years has been modified and improved. By the operation called "layering forward," the insertion of a weakened muscle is advanced nearer the cornea. Tenotomy of a contracted muscle is performed subconjunctivally. A conjunctival suture is used to modify the effect of an operation, and prismatic spectacles are used to relieve diplopia and muscular strain.

With the modern improved methods of preparing tissue for the microscope, there has been an advance in our knowledge of the normal and pathological histology of the eye, but we cannot stop to particularize. Quite recently the extraordinary discovery has been made that in the living retina there is secreted a photo-chemical matter, called "visual purple," which is bleached in a bright light, and re-secreted in the dark. It is said to be an albuminoid secretion, confined to the layer of rods, and is believed to be a conservative element which enables the eye, in conjunction with the iris, to adapt itself to variations in the intensity of the light.

An advance has been made in our knowledge of the etiology of glaucoma. The prominent symptom in glaucoma is excessive intraocular tension. The eye is hard and unyielding. Until recently, this condition was supposed to depend upon hyper-

secretion of the choroid. It is now known that this is not necessarily the case, and that the loss of equilibrium of intraocular pressure may be caused by any interference with exosmosis or fi tration from the eye, that pressure from the peripheral part of the iris against Fontana's spaces and Schlemm's canal—at the so-called "iritic angle,"—causes glaucema, not from any increase in the secretion from iris or choroid, it is claimed, but by mechanically interfering with exosmosis or filtration through the trabeculæ of the anterior scleral ring. Iridectomy, or the removal of about } of the iris, was supposed to relieve the intraocular pressure by removing a large secreting surface, but its action is now believed to depend partly upon the removal of pressure at the iritic angle, and partly upon filtration being favoured by the cicatrix, in the anterior scleral ring.

The construction of the ophthalmoscope has been greatly improved of late years. The form now in gene al use is Knapp's and Loring's. secured behind the mirror which can be rotated, and which carries a series of very small convex and concave lenses behind the central aperture of the By this convenient arrangement any optical defect either in the eye of the observer, or in the eye under observation, is counterbalanced. By suspending the accommodation and rotating the lenses behind the mirror, the latter being brought close to the eye under observation, the refraction can be, at least approximately determined, and by this method alone it is possible to prescribe the proper correcting spectacles; but this method of examination is rather resorted to for the purpose of confirming the result of the examination made with the test types and trial glasses,—with or without paralyzing the accommodation.

Among the operative procedures which may be said to be on trial may be mentioned opticociliary neurotomy as a substitute for enucleation; sclerotomy as a substitute for iridectomy in certain forms of glaucoma, and Loring's discission of the iris for closed pupil after cataract operation.

Eserine is being substituted for atropine in connection with cataract operations, and in the after treatment of extraction, the eye is now less interfered with than formerly. If there is no ædema of, or discharge from between the eyelids, it is now advised to keep the eye closed for about seven days after the operation.

iron or steel from the interior of the eye, the permanent magnet is giving place to the more powerful electro-magnet.

Antisepsis, which has proved a boon in general surgery, has been tried in ophthalmic surgery, but not with encourging results; and, moreover, the practical difficulties in the way of carrying out strictly antiseptic treatment in ordinary eye operations, seem to be almost insurmountable. The eye is, however, sponged with antiseptic solutions before and after operations, and caution is used to prevent the infection of wounds from blenorrhæa of the lachrymal sac, the discharges from trachoma, &c., and where atropine or escrine is used continuously for some time, it is considered advisable that these salts (which, by-the-way, should be quite neutral) should be dissolved in a two or three per cent. solution of boracic acid. Boracic acid solution are also used in cases where there is purulent discharge.

Among the new remedies recently introduced into ophthalmic practice, duboisia and homatropine dilate the pupil, while eserine and pilocarpine con-Duboisia can be substituted for contract it. atropine in the exceptional cases where the latter is found to irritate the conjunctiva. Atropine is the most reliable for dilating the pupil in plastic iritis. It also acts as an anodyne to the sensitive nerves of the iris and cornea. But it is contra-indicated where there is a tendency to glaucomatous complications, or in serous iritis, on account of its tendency to increase intraocular tension; in the latter case, homatropine is substituted for the atropine. In cases where it is simply desirable to dilate the pupil temporarily, as, for instance, for an ophthalmoscopic examination, homatropine, used in a weak solution, will dilate the pupil without paralyzing the accommodation, and its effect upon the pupil is more transitory than that of atropine. stronger solutions, say 5 or 6 grains to the ounce, homatropine will paralyze the accomodation, and the paralysis is not nearly so persistent as it is after using atropine solutions. This is an advantage in favour of homatropine in treating anomalies of refraction. Eserine is used both for contracting the pupil and relieving intraocular tension. It is a valuable adjunct in the treatment of glaucoma, and in some cases may alone ward of an inflammatory attack. By relieving intraocular pressure, it is a For the removal of chips of valuable remedy in suppurative and ulcerative diseases of the cornea. Pilocarpine is not so powerful a myotic as eserine, and is not so much used as a local application. Used hypodermically, however, in 1/4 or 1/3 grain doses, it acts beneficially upon scleral and episcleral disease, and is recommended for sub-retinal effusion and opacities of the vitreous.

Pagenstecher thinks massage occupies a very important place in ocular therapeutics. He uses either circular or radial friction of the eye with the finger against the closed lid, making very light and rapid motion. It is recommended in old corneal opacities, in pustular conjunctivitis, in scleritis and episcleritis. Pagenstecher prefers combining the massage with the use of oxide of mercury ointment, but claims very satisfactory results from the massage alone.

The interest now taken in ophthalmology is quite remarkable. An International Ophthalmological Association, which meets every four years, was established about twelve years ago, and many vigorous local societies are now in operation. The American Ophthalmological Society numbers over 75 active members, and quite a large volume of transactions is published annually. There are now over one dozen journals devoted either exclusively or very specially to the advancement of this department of medical science. But, as we sometimes say, "It never rains but it pours." During the past 12 months four treatises on diseases of the eye were issued by the American press aloneone written by Dr. Noyes, of New York, one by Dr. Williams, of Boston, one by Dr. Schell, of Philadelphia, and one by Dr. Mittendorf, of New York.

### OVARIAN DISEASE—OVARIOTOMY—RE-COVERY.

BY R. JOHNSON, M.D., CHARLOTTETOWN, P.E.I.

May 10, 1887.—Miss V., aged 17, consulted me with reference to an enlargement of the abdomen, which was first observed by her in June, 1880, and had been since then steadily increasing. Her health had begun to fail in June, 1879, and menstruation was not regular from August to December of that year. Under treatment the menses had regularly reappeared from January to June, 1880, and since then have been altogether absent.

The abdomen now presents a full rounded outline, with thin walls, and distinct fluctuation gives evidence of a large collection of fluid. The measurements are, at umbilicus 36 in., from pubes to ensiform cartilage 14 in., and from anterior superior spinous process of each side to umbilicus 8 in. General nutrition of body tolerably good; complexion clear, cheeks somewhat sunken. Thoracic and abdominal viscera performing healthy functions; uterus normal as to size, position and mobility.

May 12—In consultation with Dr. E. MacNeill, her former attendant, exploration was made with a No. 2 aspirating needle, and having obtained a free flow of straw-colored fluid the aspiration was continued until 10½ lbs. were drawn off. The fluid completely coagulated on test of boiling. After its removal from the abdomen we readily detected a large solid tumor of irregular outline, and freely moveable in every direction. Two days afterwards the patient returned to her home some 14 miles from the city, greatly relieved.

July 15.—Patient returned to town for further treatment. The enlargement of the abdomen has returned, and there is some ædema of the left leg. General appearance about the same, and actual measurements exactly as on May 10. No return of menses. She and her friends were now made fully aware of what was judged to be the nature of her complaint, and of the possible and probable result with reference respectively to the palliative and radical treatment. After a few days deliberation she determined to undergo the radical operation.

August 2.- I operated under ether, at the Charlottetown Hospital, assisted by Drs. Hobkirk, Beer, MacLeod, Blanchard, and Conroy. primary incision of about five inches, was necessarily made to extend, during operation, to about twice that length. Free bleeding required that two arteries should be tied before opening the peritoneum, which being done, the wall of the sac came clearly to view. Parietal adhesions were found to be extensive, but not difficult of separa-Three gallons of fluid were drawn off from one cyst, with a Spencer Wells' trocar, before withdrawing which, stout whipcord was tied around the sac, in order to assist in the further handling of the tumor. A large piece of adherent omentum was found to hold it down, and, inasmuch as it

could not be peeled off, it was ligatured and amputated. The tumor, weighing about seven pounds, was then readily drawn out from the cavity. The pedicle which was of the left ovary, was about four inches in length, broad and vascular. It was ligatured in two halves, and amputated at about two inches from its base. One of the ligatures included the Fallopian tube. Tinct. Ferri. Perchlor was applied with a glass stopper to the stump, which was held to view until dry. The ligature was then cut close and dropped. Ample time was then occupied in sponging out the cavity with warm carbolic water, until it was ascertained that all oozing had ceased, and that it was thoroughly The abdominal incision was entirely closed with deep harelip sutures, superficial silk sutures being also inserted midway between the The dressing consisted of a strip of lint soaked in carbolized oil, and laid along the line of the incision, crossed by long strips of adhesive plaster, covered with an eight-fold sheet of carbolized muslin, a deep layer of cotton wadding, and a double bandage of stout unbleached cotton. Patient was removed to her bed within an hour from her being placed upon the table. Carbolic spray was used for some minutes at the commencement and conclusion of the operation, and shut off for the most part during the intermediate stages. All ligatures were of carbolized silk, and were cut short,

Mild and good reaction was established within two hours after operation, vomiting having occurred but two or three times. During the first forty-eight hours she took nothing but sips of oatmeal water and sucked ice. No solids whatever were allowed until the eighth day. Opiate enemata, (consisting of from 20 to 40 minims of Tr. opii in an ounce or two of water or beef-tea, with occasional addition of brandy) were regularly administered from four to eight hours apart during the first three days, and again on the tenth and eleventh days. This, with brandy in milk, and a few doses of quinine combined with aromatic sulphuric acid met all the indications for medication. The urine was drawn off for a fortnight, at interuals of from four to eight hours, its quantity and quality always appearing with noticeable regularity and of normal standard. The first movement of bowels occurred on the ninth day, soon after an

by first intention, some of the sutures being removed on the fourth, and the remainder on the seventh day. Indeed my notes indicate that everything went on to uninterrupted recovery with the exception of a sudden attack of sharp pain with tenderness on pressure in the left iliac region, the pain shooting down the left leg, and accompanied by a rapid rise of pulse and temperature, which occurred on the tenth day, and continued for 24 hours. Of 45 observations taken at regular intervals during 14 days, the highest pulse noted was 110, and the highest temperature 102% F., which occurred on the tenth day. The patient was discharged, well, on the 21st day, having been able to move about with ease and comfort four or five days previously.

Oct. 23.—Reports enjoying excellent health, and having gained much flesh. Nov. 2.-Health robust, catamenia restored. Nov. 18th, 1882.-Enjoying perfect vigorous health, which has been unbroken since last report of Nov. 2, 1881.

The tumor, examined after operation, exhibited a composite character, and presented in combination the features of what are usually recognized and described distinctively as the histoid, and cysto-sarcomatous varieties. Innumerable loculi, from the size of a bean to that of a small orange, contained, variously, mucous, colloid, oily, purulent fluids-firm sebaceous matter-a tooth, of the shape of a lateral upper incisor-tufts of fine flaxen hair-and ramifying the mass was a shapeless framework of dense white cartilage.

CLOSURE OF THE JAWS FROM AN OLD CICATRIX—ESMARCH'S OPERATION.

BY A. B. ATHERTON, M.D., L.R.C.P. & S., EDIN., FRE-DERICTON, N.B.

E. M., female, æt. about 35. When eight years of age had measles, for which she was treated by a physician in the country. I could not learn whether or not he gave her any mercury. Subsequently a swelling appeared on the left cheek, which resulted in an ulcerated opening in the soft parts, through which the end of the thumb might Gradually the jaws were drawn together till for the last 15 years, as her mother states, she "has never seen her tongue." The patient was first eight-grain dose of quinine. The wound healed seen by me about the year 1872, and at that time the teeth were beginning to be so firmly forced together that the incisors were nearly horizontal, and some of the bicuspids and molars were loosened and removed. The opening in the cheek was plugged every day with a piece of cotton wo 1 to hide the deformity, while she fed herself with fluids through the mouth, sucking the food through an aperture left by absent back teeth.

An operation was talked of then for her relief, but no action was taken till the 1st of March, 1877. At this date it was rendered imperative by the fact that pieces of tartar or loosened molars had fallen inwards several times, and the patient had been once or twice on the verge of strangling by being forced to swallow them. Chloroform being given, with the assistance of Drs. Coburn and Ellis, of Fredericton, and Dr. Holden, of St. John, who happened to be here on a visit, the following operation was done:—The sides of the opening in the cheek were cut into, and the surrounding adherent soft parts separated from the jaws, so as to admit of coaptation of the raw edges; then, several teeth were removed which were in the way, and by means of a chain-saw a piece of the lower jaw just in front of the left masseter, about threefourths of an inch or more on its upper surface, and one-half inch on its lower, removed. chain of the saw was passed around the jaw by means of a small blunt hook being forced through the soft parts between the jaw and skin of the cheek, and thereby catching hold of the chain and drawing it up and out after it. In this way only a very slight punctured wound was made by the large needle of the chain-saw which was run through the skin so as to bring the end of the chain within reach of the hook above-mentioned. A great deal of difficulty and danger arose during this part of the operation, from a large mass of tartar, which completely filled up the cavity between the tongue and the lower jaw in front, and to the left side. The mass was nearly spherical and about the size of a walnut. Its surface was irregular, and its irregularity was apparently due to the creases and depressions in the neighboring soft parts, by means of which it was quite firmly attached to them; and when separated, considerable bleeding followed from these parts. The wound in the skin was now fairly well approximated by silver sutures, and carbolized oil dressing was applied, directions being left that the mouth be frequently washed out with

carbolized water. This treatment was pursued throughout.

The patient did very well after the operation, the edges of the opening in the cheek uniting by first intention, and the bone healing after throwing off one or two small bits of necrosed tissue. In three or four weeks she could chew fairly well, and could open the jaws nearly an inch. Very little scar was left, and to this undoubtedly as well as to the improved condition of her jaws, may be attributed the fact, that in a year or so she was married to a young man about her own age, and has contributed more than once towards the population of the Dominion. The jaws at present have come together somewhat, owing to adhesions of the false joint, so that she can open them only about half an inch, but she expresses herself well satisfied with their condition.

### Correspondence.

### RÖTHELN OR GERMAN MEASLES.

" Quot homines, tot sententiæ."

To the Editor of THE CANADA LANCET.

SIR,-In reply to Dr. Skirving, re "Rôtheln or German Measles," I beg to say that my only authority for using the term German Measles, is Prof. Da Costa who in his work on "Diagnosis" says that Rôtheln is "often spoken of as German Measles." However, as this distinct eruptive fever is likely to be re-christened as "Rubella," we will not argue about its name. Judging from the cases I have seen, I believe this fever to be entirely distinct from both measles and scarlet fever. Nevertheless, I do not intend to question the right of any medical gentleman to hold the belief, that Rôtheln is a "hybrid," if he so chooses. During the epidemic here, not a single case of either measles or scarlet fever occurred in my practice, nor for several months before, nor for several after. Besides, in numerous instances, I had previously attended the same children during well-marked measles, and subsequently during well marked attacks of scarlet fever.

Referring to Rôtheln, Wunderlich says, "The "temperature is nearly always sub-febrile (99.5° to "100.4°)—sometimes febrile (101.3° to 102.2°)." The same writer speaking of scarlet fever says,

"the temperature may reach 105.6° or even a ance. "higher point. It usually remains continuously "high during the eruption, and it is thus well dis-"tinguished from those affections with which, on " account of other symptoms, it is most easily con-"founded, and more particularly measles and rô-"theln." The temperature falls rapidly on appear. ance of eruption in Rötheln; and in from twelve to twenty-four hours after eruption in measles, but the fever at the outset of the latter may run as high as 105° or 106° Fahr.

In the October number of the Canada Medical and Surgical Fournal for the year 1880, may be found the following diagnostic points, separating Rôtheln from measles and scarlatina. 1. The temperature rarely rises above 101° to 102°. 2. The eruption generally appears at once all over the body. 3. Rôtheln affords no protection against either measles or scarlatina and vice versa. 4. Rôtheln propagates itself and never gives rise to either measles or scarlatina. 5. The patches of eruption in Rôtheln are raised above the surrounding skin, especially towards the centre where the color is deeper. 6. The desquamation is in fine branny scales, and commences at the centre of the eruptive patch, gradually extending to the circumference. 7. The patches of eruption are larger and brighter in severe cases than in mild ones. 8. The tongue is more or less dirty at first, then becomes strawberry-like, and finally smooth-(Dr. W. D. Hemming, Edin. Med. Journal.) Hoping, that you will forgive me for trespassing on so much of your space,

I remain, yours respectfully,

R. A. ALEXANDER.

Grimsby, Ont., Dec. 5th, 1882.

### Selected Articles.

### TREATMENT OF DIPHTHERIA.

The following is an extract from a lecture given recently by Morell McKenzie, M.D., London, Eng., in Bellevue Hospital, New York, and reported in the Medical Record :-

The first great point in the treatment of this disease is to attend to constitutional measures and then to local treatment. The constitutional treatment is of no less importance than the local. It duces a marked effect upon the mucous membrane is necessary to support the patient from the be-of the pharynx and larynx, and that of the whole

Do not wait until the patient becomes - depressed, but give stimulants from the very commencement. This is an exception to all diseases, and you must begin with stimulants at the commencement, and give them in the more solid form, such as brandy diluted with water, or port wine; such as furnish nutriment as well as alcohol. When the patient is beginning to recover, the light wines, especially champagne, are useful; but, in the early stages, port wine with water is one of the most useful you can give. Stimulants must be given during the night as well as during the day in a very large number of eases. I have seen many cases where patients have died through want of having stimulants administered during the night. In young children it is very frequently necessary to awaken the patient and give stimulants. As a general rule, it is bad to wake a patient out of a refreshing sleep to give medicines; but here is an exception, and I would say that if the child sleeps more than four hours, it must be awakened and stimulants and nourishment administered.

We now pass on from the use of stimulants to the use of medicines. Here, again, we meet with a very great variety, but the most useful, perhaps, of all, is the perchloride of iron. In this matter I am entirely in accord with Professor Jacobi, who has found the remedy more useful than any other. Professor Jacobi has laid it down that this medicine should be given in full doses. It is also important to give a per-salt of iron, which can be assimilated with comparative ease, and probably the perchloride is the best you can use, and of it at least a drachm a day, diluted with water, should be administered; fifteen drops, well diluted with water, four times a day. The only time when I have not given the perchloride of iron has been when I have been trying the local effects of some agent that has been employed. Quinine is a very useful medicine. When the temperature is high it has a very great effect in bringing it down nearly or quite to the normal. These are, perhaps, the most important of the constitutional remedies.

All sorts of specifics have been recommended, but I have not had much success with them. Chlorate of potash has been very much praised, both as a constitutional and a local medicine. You may give it, because it cannot, in proper doses, do much harm, and it may do some good. There is one remedy which has been recommended by a gentleman whom I see before me, Dr. Beverley Robinson, and that is copaiba, which has an important effect upon mucous membranes, as possibly some of you may have had occasion to observe. But its effects are not confined to the mucous membrane of the urethra. It also proginning, and stimulants are of the utmost import- bronchial tract. I have tried Dr. Robinson's rethe administration of copaiba.

they began to use such and such remedies. You in every case. must look upon such statements with great suspicion, and it is safe to consider that the doctors which I wish to bring to your notice, namely, who have treated so large a number of cases with those which shut out the air. This class of remesuch uniform success, have, at least, treated a mild dies I have introduced, and they have been emtype of diphtheria. The local remedies in most ployed in England to some extent. I refer to what common vogue are lime-water and lactic acid. may be called varnishing the mucous membrane Both of these remedies have one great advantage; with benzoin, or tolu dissolved in ether, or chlothey do not do any harm. And here I may say, roform, or alcohol, and also used in various mixgentlemen, that it is a great thing, when you are tures. I found as the result of considerable extrying a remedy, to use one that does no harm. periment that tolu dissolved in ether, in the pro-In early days severe caustics were used, such as portion of 1 to 5, made an excellent varnish, and hydrochloric acid, nitrate of silver, and, if the pathat when applied to the mucous membrane it did tient recovered, it was always thought that event, not cause pain or inconvenience, was sufficiently was due to the acid or the silver. But all that has strong to hold, and did not require to be repeated. been changed. We now know that if strong caus- Many of these local remedies have been recomtics are used the effect is almost always to cause mended on the ground that they destroy germs. extension of the disease. The remedy inflames | Just here it occurs to me that I have omitted to and irritates, and a false membrane is formed in speak of carbolic acid and salicylic acid, etc. close contiguity to that which previously existed. Carbolic acid is an excellent remedy, and it has When we were suddenly told by German physicithe effect, as has been demonstrated, of destroycians that lactic acid was used with great benefit, ing germs, and if used sufficiently diluted it will do and also lime-water, the news was so gratifying no harm. All this class of remedies have been rethat we all used these remedies, which were not commended upon the scientific ground that they injurious or painful to the patient. Both have destroy germs. The principle upon which I have been found useful. I ought to say here that cer-introduced the remedies which varnish the mucous tain solutions have been said to be useful because membrane is, that whatever the poisonous element of the effect they produce upon the false membrane, causing it to gradually dissolve and disappear in a short time. But, unfortunately, when causes false membrane to be formed, requires the we have to deal with the living subject we have a presence of air. Directly you exclude the air you totally different condition of things from that which prevent the growth of germs which require air for is present in making experiments, and I have their existence. As soon as possible, therefore, I found that when using substances locally sufficient apply this varnish over the false membrane; not to have any effect upon the false membrane, they only over the false membrane, but all around it. had an irritating effect on the mucous membrane It is of itself to a certain extent a germ destroyer, which I was treating. Hence I returned to the but everything depends upon the coating of varnish use of such remedies as do not irritate, and have being air-tight. Some of my friends, at first, found given up those which had a reputation for dis-|considerable difficulty in applying it, and I also solving false membrane. With regard to lactic had the same experience. At first I wiped the acid and lime-water, they do not have much effect surface, to which it was to be applied, with blotupon the false membrane in the test-tube, but they ting-paper. I carefully applied this absorbing macertainly do seem to have considerable effect when terial to different parts of the throat, and then im-

commendation, giving the medicine in the form of applied to false membrane growing upon mucous pearls, which the French make, and which children membrane. It is very difficult to make accurate take very easily, and I have administered them observations with regard to the progress of the diswith great success. But I must mention that I ease from hour to hour in children; but I have have used it in the catarrhal form of diphtheria—the had opportunity to try both remedies upon false milder cases—where the exudation is not very ad-membrane inside the lip and upon the tongue, hesive. Even in the more serious cases of catarr- where I could watch the effect. I recollect three hal diphtheria, you will find great benefit following cases in which I tried the experiment with limewater where false membrane was growing upon the We will next pass to local remedies, and here, inside of the lip. I treated one side with limeagain, we have a very wide field. A great many water and left the other to nature, and the side doctors may go through a lifetime and see only a treated rapidly improved, while the other remained few cases of diphtheria. Some meet with severe stationary. So that I believe lime-water is useful epidemics, and others with epidemics mild in char. as a local application, and in this respect I differ The consequence is that an immense num- with my friend, Dr. Jacobi, who believes that both ber of remedies are not only recommended, but lactic acid and lime-water have been overestimated. the doctors say that they have not lost a case since I strongly recommend that you should use them

> We now pass on to another class of remedies, may be, whether a vegetable growth or some other germ, or something else, this living matter that

mediately afterward applied this varnish. This plan answers perfectly well when you can do it; but every now and then you will find a patient who will retch a little just after the blotting-paper has touched the surface, and the mucous membrane becomes wet before you can apply the varnish. I then adopted the plan of putting a piece of lint around my finger and drying the throat with this, | and then quickly applying the varnish with a brush. This does not hurt the child, and I speak of children, because nine-tenths of our cases occur among children, and it answers perfectly well; but if you should have difficulty with this, I should advise you to apply the varnish all the same. I have had several patients treated entirely by the use of the varnish, without constitutional remedies, and with good results.

I will now say a few words with reference to the use of steam and the use of ice. Both these remedies are useful, but they should be applied in different classes of cases. In the early stages it is very useful to employ ice. It affords the greatest comfort to the patient. Let them have ice, and take as much as possible. Many young children are pleased to have pieces of ice put into their There is no doubt that it restricts the mouths. associated inflammation so often present. In the early stages it is most desirable to use ice, and you can use any amount of it without doing any harm. It is only in exceptional cases, where the patient is very much depressed, and in the very advanced degrees of poisoning, where there is a gangrene, that ice does harm. In many cases it diminishes the violence of the attack.

With reference to steam, it was first recommended, I think, by Mr. Prossor James, of Lon-After, it was pointed out by Oertel that steam must cure almost every case, and that it was the only remedy of any value at all, because the effect is to separate the false membrane from the mucous membrane. The fact is, that when a certain point in the disease is reached, when the false membrane is beginning to separate, steam is At that time its effect is admirable. the early stages I do not think it does any good. I think it lowers the vitality of the tissues, and that its effect is most prejudicial; but when the false membrane shows evidences of separating from the mucous membrane its effect is most beneficial. So you need have no fear of clashing heat and cold, for you use ice at first and steam afterward, when the disease has reached a certain stage. One great advantage of steam is that you can use some antiseptic with it, such as carbolic acid, salicylic acid, or any other substance you may choose. should advise you to use some mild antiseptic at this stage of the disease, because a certain amount of gangrene is usually present.

The question often arises whether or not you will perform tracheotomy. I may say here that

my friend J. Solis Cohen, of Philadelphia, who is with us to-day, has published one of the most complete essays on tracheotomy ever published in the English language. I think the conclusion which may be drawn from his paper is that the operation should be performed at a comparatively early stage. That is the conviction which I have. advice is that when once there is considerable false membrane in the larynx, when inspiration is so difficult that you see falling in of the sternum each time the patient breathes, and each supra-clavicular space deepened with every inspiration, the time has arrived for tracheotomy. But you will examine the whole of the patient's thorax, and most carefully the posterior part of the chest, to see if air enters both lungs. If you find one lung seriously obstructed, I myself should advise against tracheotomy. If you find that air does not enter the lung beyond the bifurcation of the bronchus, tracheotomy will be useless. Still there are cases in which we have everything to hope if a cure can be effected. But at the same time we should consider the interests of surgery, and when I say the interests of surgery, I mean the interests of the entire public, as well as those of the surgeon. we perform the operation in a case almost entirely hopeless, we have to consider the effect produced upon the feelings of friends when a similar operation is to be performed in a similar case. point which I wish to insist upon is, that if you perform tracheotomy, you should do it directly it becomes necessary. You must not wait until the case becomes hopeless. If you do this, you will find that a large number of cases which appear hopeless will terminate in recovery. On the other hand, if you perform tracheotomy too early, you will perform it in a large number of cases which will recover without it. I think the very favorable statistics with regard to the operation, especially those furnished us from Parisian hospitals, are partly the result of the operation being performed where it should not have been performed; that is, in cases of diphtheria. In this manner you can get the most favorable statistics, but it is not a fair procedure to perform tracheotomy before there are distinct signs of laryngeal dyspnœa.

### ABORTION.

Clinic by PROF. W. H. TAYLOR, M. D. (Cincinnati Hospival.)

Carrie B—, age 33 years, American, married, resident of Cincinnati 9 years, admitted October 22. The patient has suffered from malaria and rheumatism. She denies specific trouble. She began to menstruate when fifteen years of age and has always been regular but has suffered occasionally from pain after the flow. She has had one living child and a miscarriage in December last.

She missed her menstrual flow seven weeks ago, nancy exists. Hence we can only make pains. She has been bleeding for a week at present date but does not flow much. There are no has existed. clots in the escaping blood. She has been drinking and is rather shaky from its effects, but is steadier this morning than she was last night. She slept well during the past night. Her bowels are constipated and appetite poor.

About one week after the disappearance of her menses she begin to be sick at the stomach every morning and this condition continued for a month or more. She took tansy tea to bring on the flow. Upon vaginal examination the os is found patulous, admitting the tip of the finger and the uterus enlarged. It is preceptible above the brim of the pelvis.

Gentlemen:—There are two facts in the history of the case you have just heard read that should this patient. A married woman, previously regular ceases to menstruate. Following almost immediately upon this cessation of menstruation we have a history of nausea and vomiting, a condition occurring so frequently among pregnant women in the early hours of the day, that it is generally known, both by the profession and laity, by the name of "morning sickness". These suggestive of pregnancy, but they are not diagnostic.

I think the value of this latter sympton has been exaggerated by writers on obstetrics, for it is no uncommon occurrence for women in this hospital, their absence in the flow of returning menstruation. far advanced in pregnancy, to tell us that they course of gestation. can by no means infer that women who do not strual flow is sometimes mingled with coagula. present this symptom are not pregnant. But where in addition to the symptoms mentioned physical blood has never contained clots, we have here the examination shows us that the uterus is enlarged, enlarged uterus, and other symptoms that make us we are almost certain that pregnancy exists. We morally certain that we have not a return of supcan not be absolutely certain for the fetal heart pressed menses, but an interruption of pregnancy, sound is the only absolutely reliable sign of an abortion. Another statement recorded in the pregnancy and that is not demonstrable until history of the case as given by the woman herself gestation is further advanced than in the case now before us. The question is rendered still was regular until seven weeks ago, but we find on more uncertain by the fact that the tumor felt above palpation the uterus is perceptible above the pelvic the pubes may possibly be something else than the brim. This in itself is conclusive evidence that enlarged uterus, we may be mistaken in the she is mistaken in the supposed duration of her signs obtained by physical examination. The only | pregnancy. The uterus sinks in the pelvis in the way to determine this point positively would be to first months of pregnancy, and only rises above the insert the uterine sound. If we found the cavity pubes after the third month. So we have here an of the uterus elongated there could be no further abortion to treat, that is occurring in the first three question as to the enlargement of that organ months of gestation, or in the earlier part of the But it is a cardinal rule in obstetric practice never fourth month. Late abortions require an entirely to use the sound when even a suspicion of preg-different plan of treatment, but time forbids our

and one week ago she began to bleed. She has relative not a positive diagnosis in this case, but had pain in the back and some bearing down the collection of symptoms is such that we may be morally certain that pregnancy does not exist or

The patient's history as obtained by the house physician, also tells us that she took tansy tea to bring on her menses. This is a household remedy of little or no potency, but it is not so with the oil of tansy. The latter is a very dangerous drug. A number of cases have been reported recently, where small quantities taken to cause menstrual flow have been attended with fatal results. There is no drug in common use that is at all reliable as an abortefacient. The experience of this hospital proves this conclusively for a majority of the patients admitted to the obstetric wards have made at least one, more often several attempts to interrupt gestation by means of drugs. The fact of their applying for admission, here shows that their conat once awaken suspicion as to the true condition of fidence in these popular measures for destroying the fœtus has been misplaced.

During the past week, the woman now before us, has suffered from uterine hemorrhage, but as she did not enter the hospital till night before last, we are unable to tell what was expelled from the uterns, but no clots have been passed so far as we are able to ascertain. A prominent French obstetrician has recently published an article, and you will find two symptoms, taken in connection are strongly it now going the rounds of the medical press, in which he says it is possible to distinguish an abortion in the early months of pregnancy from a return of suppressed or delayed menses by presence of clots in the flow caused by an early abortion and

The present case, in addition to many others, have never been at all nauseated during the whole which I have seen, convinces me that the distinc-When present this symptom tion is not reliable. In early abortions the fœ:us is is strongly suggestive of pregnancy, but it is so often too small to attract attention and the blood frequently absent in normal gestation that you escaping freely may not congulate, while the men-

In the case now before you, while the flow of

entering at length into the discussion of it this morni 1g.

In the treatment of all abortions, the first question to be determined is whether or not it is l possible to prevent the threatened destruction of fœtus and secure the birth of a child at full time. If you believe this possible, rest in bed and large doses of opium are the remedies you should employ. But if the abortion is inevitable the indications for treatment are to empty the uterus as soon as possible.

"There is no safety except in an empty uterus". It is the custom of most physicians to give ergot in these cases for the purpose of arresting hemorrhage, and promoting the expulsion of the fœtal membranes and decidua. This custom I do not approve. Ergot can only arrest hemorrhage by causing contraction of the muscular fibres of the uterus. Now in this early period of utero-gestation, the uterine muscular fibres are so little developed that their action can have little or no effect in controlling the hemorrhage. If ergot should cause contraction of the uterus it would close the os and thus defeat the object for which it is given, so I never use it in treating abortion. The proper treatment is to insert the finger and gently scrape away the membranes and decidua.

If the membranes are unruptured, a very rare occurrence, great care should be taken not to rup-The so-called placental forceps should ture them. not be used in these cases. While they may be inserted further than the finger, you have no means of knowing whether you have seized a portion of the membranes or some of the proper structures of the uterus and great harm may be done by their employment. Where instrumental interference is demanded use only the dull wire curette. With it you can remove all membranes and decidua and can do no serious harm. The sharp curette, recommended by some prominent writers, is like a knife that will cut away some healthy mucous membranes as readily as foetal membranes and should not be employed in the uterus already made very susceptibe to injury by the intense congestion which pregnancy induces.

But often when a physician is called to see a case, the os is not sufficiently dilated to admit the examining finger. Then your treatment should vary in accordance with the occurrence or non-occurrence of hemorrhage. In the present case where the womin is not flooding much, we are giving her simply the mucilize of Acacia as a placebo and waiting for nature to effect a cure. Should there be much bleeding more active treatment must be

instituted.

Must text books recommend the vaginal tampon for these cases. But in early abortions it is better to plug the os uteri. Bear in mind the distinction,

in pregnancy, there is only one circumstance that should justify the insertion of a plug into the os uteri. But in the early months it can be resorted to without danger. The cavity of the uterus is so small that it can contain at most only three or four ounces of blood and its walls are so firm that it can not be distended. Cotton, a roller bandage, twisted into the shape of a cone or sponge tent may be used as a plug. This plug by absorbing the blood, expands, and thus dilates the os, a condition we very much desire to obtain The plug must not be allowed to remain in situ more than twenty-four hours, and it would be better to remove it in twelve. In this time it becomes very offensive from decomposition of the retained secretions, and if allowed to remain longer, would favor the development of septicæmia, the condition most to be feared in abortions. For this reason also, it is important to remove all of the decidua as soon as the os is sufficiently dilated by the plug. There is no placenta at three months, although writers in the journals often speak of the placenta in the early weeks of pregnancy. The prognosis in this case is favorable. But professional experience does not bear out the popular impression that there is little or no danger to the woman in an abortion. Probably one in ten die from its effects. - Cincinnati Lancet and Clinic.

### LISTERISM, ITS USES AND LIMITA. TIONS.

BY W. M. STOKES, F.R.C.S.I.

The following is from the address in surgery read before the British Medical Association, August, 1882:-Considering that the treatment of wounds is, in Professor Humphrey's words, not merely "the first stone, but also the corner stone of surgery," antiseptic practice should rank, in my opinion, as the greatest of the surgical advances that the past half century has witnessed. It deserves a special attention, not merely on account of the results of its adoption, but also because surgical opinion is still so divided about it-an unsettlement to which an impulse has been given by Mr. Savory's remarkable address at Cork, and by the observations on the value of carbolic spray made by Mr. Lister himself at the International Medical Congress last year. As regards Mr. Savory's denunciation of Listerism, I would say that, after reading it, and also the able reply to it by my colleague, Dr. Thompson, one can not but come to the conclusion that, when the address is stripped of all its brilliant eloquence and rhetorical decoration, two facts are, to our surprise, brought clearly to light. One is the admission of the germthat it is only in case occurring in the early months | theory of putrefaction; and the other, that the of pregnancy, that this method is applicable. Late | method of dressing employed by Mr. Savory is essentially antiseptic, consisting as it does of many the medium of dead tissue. Such is the contenof the features that characterize Listerian dressings -for example, carbolized catgut ligatures, carbolized oils, drainage, and washing the wound with a weak permanganate of potash lotion, or "some other potent antiseptic." Now, as the author of the reply to which I have referred, properly asks, " Is this method fittingly characterized by its simplicity and the entire absence of all novelty?"

In reference to Mr. Lister's statement on the value of carbolic spray, about which there has been so much unfortunate misconstruction and misunderstanding, I would certainly say he did not surrender his position in any way. He did not, as was said to me in terms more picturesque than accurate, by an eminent surgical friend on that occasion, "Interantiseptic surgery and sing a dirge over it." On the contrary, he stated that he looked forward to obtaining a more perfect and convenient mode of asepticism than that afforded by carbolic spray.

Considering the subject from a purely practical point of view, it appears of very little consequence whether we accept the views recently discussed by Dr. Burdon Sanderson, or those of Ogston and Hueter, the former maintaining that the inflammatory exudates of a wound do not depend primarily on the contact with them of atmospheric organisms, but that their secondarily infective character does; in other words, that atmospheric organisms per se are not necessarily a source of danger, nor do they predispose to the formation of inflammatory exudates, but they do exercise a baneful influence on the latter by rendering them infective. To quote his words, "they are not so much mischief-makers as mischief-spreaders." Two distinct functions are attributed by Burdon Sanderson to these organisms; one "of developing what may be called the phlogogenic infection, and that of conveying it to all parts of the body." Ogston and Hueter, on the other hand, maintain, and furnish strong arguments for their views, that septic organisms are primarily the sources of all the inflammatory troubles to which wounds are liable, and that under aseptic conditions these dangers can be avoided.

The essentially weak point in the persistent and obstinate opposition to Listerism is the almost universal admission of the truth of the germ-theory of putrefaction. If the fantastic theory of heterogenesis had not long since been swept into the deserved limbo of other exploded doctrines, there would be some scientific standpoint for those opposed to Lister's theory and practice. But not having this, and admitting the truth of the germtheory of putrefaction, they surrender their posigerms on dead and living tissues, the only serious consequences being, it is alleged, those which re-

tion. In a word, it comes simply to this—that if the dead tissue factor were non-existent, the organisms would remain harmless; if, on the other hand, it be present, they become hurtful. But those who hold this view ignore the elementary fact that there never was a wound, and especially one in which vessels are tied or twisted, in which dead and living tissues were not at once brought into contact. Assuming, however, that this was not the case, has it not been shown on clear evidence by Dr. Burdon Sanderson that septic agencies generated in the organism may induce idiopathic inflammation without the medium of dead tissue? Also that, in acute peritonitis, septic organism can, through the medium of the lymphatic vessels, be conveyed into the blood streams, and, to use his words, "carry with them a phlogogenic virus, by virtue of which, wherever they lodge, they become the starting points of infective abscesses." Again, that singular phenomena are observed in connection with ulcerative endocarditis, confirming the observations of Weigert that, in variola they find their way "in myriads" into the circulation, and eventually find a resting-place in the capillaries of the internal organs, where they become nuclei of infective abscesses.

Those who advocate and practice what they are pleased to term a "modified" antiseptic system, attempt, in fact, in a roundabout, clumsy, inefficient way, to do precisely what those who practice Listerism achieve by means which are the outcome of accurate scientific research.

It has been stated that ovariotomy should be considered the touchstone of the efficacy of the antiseptic treatment of wounds. I do not think so (although my successes in ovariotomy date from the time I adopted the system), and for the reasons given by Prof. Lister. First, the disposition of a large serous membrane to absorb rapidly the plasma from the cut surface, the absence of tension, the high vital power of the peritoneum in uniting after being wounded; and, lastly, that bloody serum is an unfavorable medium for the growth of micro-organisms, a fact directly at variance with the dictum of Keith, that it is the "enemy of the ovariotomist." One of the best tests, if not the best, for the value of antiseptic practice, is resection of the knee-joint, as there are so many circumstances that militate against immediate union being maintained after it. In the first place, the cases requiring so formidable an operation are, as a rule, in a condition of great physical exhaustion consequent on long confinement, and probably protracted suffering of mind tion. An attempt has been made by Mr. Lawson and body. The wound is of necessity a large one; Tait to draw a distinction between the effects of the operation occupies a considerable time; two large freshly-cut bone surfaces are made, between which union is to take place; and, lastly, there is sult from their introduction into the system through the great difficulty of keeping, no matter what ap-

during the process of union. Before the adoption of Listerism the surgeon anticipated that four, six, or eight months or longer, would elapse before union took place, and it was always a subject discussed at consultations on these cases, previously to operation, whether the patient would have strength to endure so protracted a suppuration. As an illustration of how changed matters are now, in a series of fourteen of my cases of excision of the reverential awe that some do, wno look upon the knee-joint, the wounds in nine of them united them in fact, as a sort of tribunal beyond which without a trace of pus production; and in the last there can be no appeal, I observe that in a record of them only two dressings were required subse of upward of six hundred operations performed by quent to the one applied at the time of the operation, and in seven weeks after, the patient was upand going about. Another antiseptic triumph was the case of a boy with extensive necrosis of fibula, sinuses, and suppuration existing at the time of the operation. I excised subperiosteally the diaphysis of the fibula, and the case pursued a perfectly aseptic course, the evidence of new boneformation being also incontrovertible.

From the fact of there being no pus-production subsequent to the operation, notwithstanding the pre-existence of suppurating sinuses, a special interest attaches itself to this case. I can only account for this exceptional circumstance as a result of the careful washing of the sinuses by carbolic acid and zinc chloride solutions.

As regards the hygenic effects of the practice, I may mention some facts of interest noticed by me and my colleagues in the hospital to which I am attached. The building is a very old one, and was not constructed originally for an hospital. None of the more modern arrangements, now considered so essential, as regards heating, light, ventilation, etc., exist. It is situated in a poor, very denselypopulated part of the city, with tenement houses, dairy yards, cattle-sheds, and stables in the neighbourhood; and some of the houses in its immediate vicinity have been designated by the medical officers of health as "fever nests." When I was a student there, erysipelas and pyemia were not unfrequently observed after operations even of no great magnitude; hospital gangrene, too, I have seen several instances of-in fact, these three diseases constituted a grim trio of which the surgeons had not unnaturally a dread. Let it not be thought that the occurrence of these was in any way to be attributed to want of care and attention to clean-No cases could in this respect be more conscientiously or carefully managed. What now exists? Hospital gangrene is an extinct disease; nor have we observed, during a period extending over six years, a single case of erysipelas, septicemia, or pyemia following an operation in which the practice of Lister was accurately carried out; accurately, for everything depends on that. The practice has been well compared to a coat of mail, bed is of importance. It should be firmly fixed, which secures the wearer so long as it is perfect, and hard, and, when a choice is practicable, I pre-

pliance be adopted, the limb absolutely at rest but any missing link in which may admit the lethalis arundo.

> Similar testimony to what I and my colleagues can state, has been given by many foreign surgeons of eminence, among whom I may mention Von Nussbaum, Bardeleben, Thiersch, Von Langenbeck, Volkmann, Esmarch, Saxtorpf, Championniere, and many others.

> Although I do not regard surgical statistics with myself and my colleagues at the Richmond Surgical Hospital, during the past three years—an institution which I have already spoken of as being hygenically in so unsatisfactory a condition—the mortality was 36 per cent.; and there was not a single case in which Listerism was accurately employed that was followed by any infective disease. -Med. Press and Circular.

### A NEW METHOD OF REDUCING DISLO-CATIONS OF THE HUMERUS AND FEMUR.

BY JAMES E. KELLY, F.R.C.S.I.

I shall confine my remarks to luxations of the humerus, and mention the circumstances under which I was fortunate enough to discover my method of reduction. Late one night a sailor, æt. 40, was admitted with subcoracoid di-location. Was of remarkably muscular development, and a highly nervous temperament. After trying unsuccessfully some of the ordinary modes of reduction, I thought of controlling his resistance by chloroform, but I discovered such extensive valvular disease that I hesitated to produce anæsthesia. patient suffered great pain, and was clamorous for speedy relief, I repeated my efforts, and exhausted every means of reduction with which I was conversant; until in a mental condition, intermediate between desperation and a vague sense of the utility of the measure, I turned my back toward the patient, who was on a mattress, and, lying across him, I drew my arm round his pelvis, and giving my body a sudden turn, or version, I was delighted by the agreeable sound and sensation which indicate reduction of a dislocation. The striking success of this expedient produced in my mind a train of thought which resulted in the elaboration of the method which I recommend, with a confidence based upon the extensive experience of over twenty successful cases, with but one failure.

For my operation, the selection of a couch or

fer it, for the subglenoid dislocation, to be about three inches lower than the great trochanter of the operator, whilst one lower still by a few inches, for the anterior dislocations, and a little higher for the posterior, allows the force to be applied advantageously in the direction of the glenoid cavity. Patient should be placed as close as possible to the edge of the couch, on his back, with his head low. In order to make the description of the procedure intelligible, I shall divide the operation into two stages. In the first, or preparatory stage, the operator places the injured arm at right angles to the body, and standing against it with his side to the patient and his hip pressed firmly, but not roughly, into the axilla, he folds the arm and hand of the patient closely round his pelvis, and fixes the hand firmly by pressing it against the crest of his ilium. second stage during which the reduction is effected, is very simple, consisting merely of a rotation. or version of the surgeon's body into the position represented in the figure, with a force and rapidity which necessarily vary with the peculiarity of the dislocation—some yielding most rapidly to a sudden and powerful effort, and others to gentle and gradually increasing traction.



In reviewing this manœuvre I shall briefly contrast the substitutes which it affords with the recognized methods of making extension, counterextension and coaptation. In the application of extension, instead of the grasp of the operator, which is often insufficient, the clove-hitch or other knot, the special bracelets, combined with flexion of the fore arm, bandages, chamois or adhesive plaster, I propose the simple folding of the arm, fore arm and hand round the pelvis, which, forming a series of angles, distributes the resistance, so as to enable the operator, with one hand, to afford sufficient fixity for the application of the powerful extending force. For the limited strength of the

operator, the uncertain and mutually obstructive force derived from numerous assistants, or the dangerous and sometimes disastrous mechanical extension by pulleys or adjusters, I would substitute a perfectly controllable and easily sustained power of some hundreds of pounds, derived from nearly all the muscles of the trunk and of the upper and the lower extremities. Again, for counterextension, which must have been a matter of great difficulty, when such means were necessary, as the split-sheet, the fixation-table, the albi, or the special belts, the numerous assistants, the suspension of a patient over a door, through a ladder, or from a ceiling, I suggest the weight of a patient's body and the resistance afforded by its traction or friction over the rough surface of the couch. For coaptation, in lieu of the various fulcra, such as the heel, the knee, or the bed post, as well as the special balls, the jack-towels, etc., I supply one which is safe and sufficient—safe, inasmuch as the well-padded gluteal region is unlikely to produce such injuries as laceration of the axillary vessels or fracture of the ribs; and efficient because, in the torsion of the body, the hip materially assists by forcing the head of the humerus towards the glenoid cavity, and by its volume it makes the extension tend to the desirable angle of 45°, which places the deltoid and supra-spinous muscles in the most favorable condition. For any additional "manipulation," the surgeon has the hand next the patient's axilla disengaged for such manœuvres as lifting the head of the humerus into its cavity. making traction upon it forwards or pressure backwards, according to the nature of the dislocation. The fixation of the scapula, a point of considerable importance, is secured by its position between the couch and the body of the patient, while its inferior angle is supported by the gluteal region of the operator.

One of the great advantages of this operation is the ease with which a surgeon can reduce almost any dislocation without assistance or the appearance of violent exertion; but should a case of peculiar difficulty present itself, additional extension may be applied by one or more assistants making mediate or immediate traction on the patient's arm; and the counter-extension is as readily increased by pressure on his uninjured shoulder or his pelvis. The importance of being able to dispense with anæsthesia in operations is indisputable, especially when the surgeon is summoned suddenly, and without assistance, as so frequently occurs in dislocations. My colleagues have informed me of seven dislocations occurring, and reduced by my method.

fore arm and hand round the pelvis, which, forming a series of angles, distributes the resistance, so as to enable the operator, with one hand, to afford sufficient fixity for the application of the powerful extending force. For the limited strength of the

rope. to the patient's body: the foot and lower extremity not be used at less intervals than a week or two. of the tibia are placed against the perineum of the surgeon, who, bending forward, with the kness slightly flexed, passes his forearms behind the patient's knee and grasps his own elbows. Reduction is now accomplished be drawing the femur upwards; but ci.cumduction may also be practised; the surgeon, stepping backward, then extends the limb, and lays it by the side of its fellow. In sciatic dislocations, in order to liberate the head of the bone from the foramen, a bandage may be passed around the thigh, close to the trochanter, by which an assistant may make traction.

For anterior dislocations.—The patient is placed upon a table of such elevation as to have his pelvis nearly as high as the trochanter of the surgeon. A bandage around the pelvis, and secured to the side of the table farthest from the dislocation, affords counter-extension. The surgeon, with his face directed towards the dislocated joint, and standing on its inner side, with his trochanter pressed against the femur, now bends the leg behind his back, and grasps the ankle with the corresponding hand. Reduction is effected by rotating or turning his body partially away from the patient, thus making traction on the femur in the most favorable direction, and at the same time pressing its head towards the acetabulum with the disengaged hand.—Dublin Four. Med. Sci., Sept.

### ECZEMA OF THE ANAL AND GENITAL REGIONS.

A very common accompaniment of eczema of these regions is a greater or less congestion of the portal and hæmorrhoidal circulation, manifested by a purplish congestion of the mucous membrane of the anus, or very commonly by a greater or less degree of internal or external piles. These latter may not be sufficient to be recognized by the patient, and yet be an element indicative of the existing state which must be regarded.

When this state exists, the well known mixture of precipitated sulphur and cream of tartar should be given in sufficient quantity to secure one or two loose movements from the bowels daily. It should not be given with syrup, as this often ferments in the stomach, or acts injuriously in some other manner. The mixture should be equal parts of sulphur and bitartrate of potash, and the dose is one or two teaspoonfuls rubbed up with water into a paste, to be taken at night on retiring.

When there is no marked hæmorrhoidal congestion, use a pill of two grains and a-half each of blue mass and compound extract of colocynth with a quarter of a grain of powdered ipecac in each pill two to be taken at night and two on the second night after, followed each morning by a Seidlitz on the edge of a chair and have a basin with very

The injured thigh is flexed at right angles, powder or Kissingen water. These pills should

If there is simply a sluggish action of the bowels, a pill may be used composed of one-half grain of extract alco. Soc., with one grain of dried sulphate of iron and a little aromatic powder and confection of roves, one pill after eating. Much may be attained in the way of overcoming the constipated habit if these pills are used as follows: At first, one pill is given directly after each meal; in a few days the noon pill is omitted, and a few days after the morning pill also, and later the evening pill is required less frequently and finally omitted. They must be used until a daily action from the bowels is acquired. As a rule, it is unwise to give cathartic mineral waters to these patients, because these waters constantly stimulate the intestinal tract by too energetic action.

Next to imperfect bowel excretion, deficient kidney excretion is an element to be regarded. The urine of these patients is seldom that of health. Frequent micturition is not at all uncommon. Most of these cases require an alkali, and the acetate of potash seems to be indicated with a bitter,

Infus. quassiæ ......3vi.

M.—S: Teaspoonful in water after eating.

This alkaline course may be continued during the entire treatment, and frequently for some time after the complete disappearance of the itching and eruption.

Not infrequently cases of eczema of the anus and genitals will be associated with oxaluria, and will be quickest relieved by strong nitric acid internally in doses of gtt. ij after eating, largely diluted. The well-known Mettauer's acid-equal parts of nitric and muriatic acid and water; dose, gtt. iijviij, in water, is often much more efficacious in these cases.—En.

The mixture of magnesia sulphate, sulphate of iron, sulphuric acid, and infusion of orange peel is of much service when there is a tendency to sluggishness of the bowels, which is not corrected by diet, etc., after a course of the pills mentioned.

The disease may be due to simple debility, in which case iron and other tonics are indicated.

Arsenic may be given as a modifier of the nutrition of the skin, but never as a curative agent or as a controller of congestion or inflammatory ac-

Local measures are of as great importance as internal remedies in these cases. The soothing plan should be followed as far as possible. Hot water is a valuable remedy in relieving the congestion of the parts and the consequent itching, but it should be hot, not simply warm. The patient should sit

hot water and a handkerchief in it. The latter is taken up and held in a mass to the an is or genital parts, as hot as can be borne, say for a minute, and then dipped in the water again, and the process repeated three times, the whole lasting not more than two or three minutes. Before the hot water is gotspread thickly on the woolly side of surgeon's lint, cut to fit the affected parts only, and put by for immediate use. After using the hot water, the parts are rapidly dried with a large, soft napkin pressed upon them, with no friction, and the ointment applied as quickly as possible, so as to exclude the air.

Ordinarly the hot water is to be used only at bed time, and the patient must not scratch the parts. But the hot water may be used more frequently if the itching recurs—though the ointment rray be repeated once or twice during the day without the hot water. The ointment should never be rubbed in, but always spread on lint, and the fresh cloth should be ready to put on as soon as the other one is removed, in order to prevent access of air. Various ointments are used. A good one is-

B.	Unguent. picis
	Zinci oxid
	Ung. aquæ rosæ (U. S. P.)3iij.—M

This should be of consistence to spread easily and remain soft. Vaseline and cosmoline should not be used, as they rapidly soak in and leave the parts dry and exposed.

Another very effective ointment is-

Ŗ.	Unguent. picis	3iii.
	Unguent. bellad	
	Tinct. acon. rad	3ss.
	Zinci. oxid	3i
	Ung, aquæ rosæ	

The ointment of chloral 3ij, and camphor, 3j to the 3j, is an efficient antipruritic.

Lotions are often of service, especially in eczema of the penis and scrotum, and the following ean be recommended:

Ŗ.	Bismuth subnit	zii.
	Acid hydrocyan. dil	3i.
	Emuls. amygdal	3iv.—M.

This must not be used if the skin is much torn or broken.

When the congestion has ceased, and there is still some thickening and a tendency to slight fissures in the skin, the green soap, compound tiuctute of green soal may be used

R.	Saponis viridis
	Olei cadini
	Alcoholaa 3i.—M.

With this we need friction; and a piece of musiin or flannel is wet with the lotion and rubbed briskly over the parts for a few moments, and then it is test."

well to use a mild ointment. For this the ordinary zinc ointment answers very well, or subnitrate of bismuth or calomel 3ss to 3j of unguentum aquæ rosæ. If a tendency to slight fissures of the skin still remains, we may touch the parts very carefully with the silver stick, and afterwards packing in a little ten ready, the ointment to be applied should be cotton upon the parts. This must be used with caution.

> Eczema of the female genitals presents some features still different from those in men, and is often very rebellious, but is, in the main, entirely amenable to very carefully directed treatment on the plan here detailed and that in a reasonably short time.—L. D. Bulkley in N. Y. Med. Record.

### DIASTASIS OF THE HEAD OF THE FEMUR IN A CHILD.

Clinic by Prof. L. A. SAYRE, NEW York.

This case was that of a little girl eight years of age, sent on account of supposed hip-disease.

The father stated that she had always been lame, and that her left leg had always been shorter than the right. On examining her with great care no disease whatever of the hip-joint was found. The legs were parallel, and the shortened limb could be drawn to an even length. The leg could be flexed in every possible direction, but when the two were placed together the left leg was one and a half inches shorter than the other, and it lay perfectly parallel with the opposite limb; the foot was parallel also. If this had been the result of dislocation upon the dorsum of the ilium, the foot would be turned in; if it had gone on to the third stage of hip-disease, it would result in shortening of the head from absorption and enlargement of the acetabulum from carious degeneration, the foot would also be turned in and at the same time anchylosed more or less completely, and we would have that distortion or inversion and crossing of the limb peculiar to the third stage of hip-disease.

Standing the little child so as to expose her back, she had the appearance of lateral curvature, because the left leg was shorter and she was compelled to twist the pelvis to place the left foot on the ground. The lateral curvature depended, of course, entirely upon the shortened leg. trochanter major on the left side was "clear up" near to the crest of the ilium, as was shown by Nèlaton's test. The latter was given as follows: We pass a string from the tuberosity of the ischium around the thigh posteriorly to the anterior superior spinous process of the ilium, and if the femur is normal, the head in its acetabulum, that line ought to pass directly over the top of the trochanter major. That is called "Nélaton's

# BEEF PEPTONOIDS.

A Concentrated Powdered Extract of Beef, Partially Digested and Combined with an equal portion of Gluten.

We have pleasure in presenting, for the consideration of the Medical Profession, "Beef Peptonoids." We consider this product the most valuable that ever emanated from our Laboratory, and we feel confident it will be welcomed by the Profession in all parts of the world.

Beef Peptonoids contains only the nutritious portions of the beef. It contains no water, and no inert matter of any kind. We combine the dry Extract of Beef with an equal portion of Gluten to prevent a tendency to deliquescence, and in order to present the preparation in a powdered and portable form. It is well known that Gluten is the most nutritious substance found in the Vegetable Kingdom, and in nutritive elements is closely allied to Beef.

Four ounces of Beef Peptonoids represents as much nutritive and stimulating properties as forty-eight ounces of the best lean Beef.

Four ounces of Beef Peptonoids contains more nutritive elements than ten pounds of any extract made by Liebig's formula, and from four to six times more Albuminoids and Fibrinoids than any Beef Extract ever offered to the Medical Profession.

Our machinery and process for the production of Beef Peptonoids are perfectly adapted to the elimination of all inert portions of the Beef, and the retention of all the nutritive constituents.

Beef Peptonoids is much less expensive than any other preparation in the market, as it contains neither water nor inert matter.

The favor that **Beef Peptonoids** received at the hands of Drs. Agnew, Hamilton, Bliss, Reyburn, Woodward, Barnes, etc., the corps of eminent physicians, who employed the preparation with so much advantage in the treatment of the late President Garrield, proves conclusively its great value, not only as a food to be taken by the mouth, but also how important an agent it has been found in feeding by the Rectum.

Please refer to the very able article of Dr. D. W. BLISS, in New York Medical Record, July, 15th, 1832, in which he so frequently refers to BEEF PEPTONOIDS, having been used to so great an advantage not only in the case of the late PRESIDENT GARFIELD, but many others as well.

Great care is exercised in selecting the Beeves, and none except the most healthy and suitable are employed in making our Beef Peptonoids.

The use of Beef Peptonoids is indicated as follows:

Convalescence from all diseases, Fevers, Pneumonia, Weak Digestion, Diarrhæa, Dysentery, Phthisis, Cholera Infantum, Marasmus Sea Sickness, Excessive use of Alcoholic Sumulants, and in debility resulting from any cause, also per Rectum in all cases where the stomach cannot retain food, and the administration of food per orem is impracticable. Also a valuable adjunct in voyages and camp life.

We will be pleased to have the Profession everywhere test our assertions regarding this preparation, and for that purpose we will be happy to mail a sample to any regular practitioner desiring it; also circulars fully explanatory.


REED & CARNRICK,

Canada Branch:

H. P. CISBORNE,

10 Colborne St., TORONTO.

182 Fulton St., NEW YORK.



# FORMULA.

### EACH FLUID DRACHM CONTAINS

51/2 grains free Phosphoric Acid (PO,). 3 grains Phosphate of Lime (3CaO PO6) ½ grain Phosphate of Magnes. (3MgO 1'O5) 1-6 grain Phosphate of Iron (Fe<sub>2</sub> O<sub>3</sub> PO<sub>5</sub>) 1/4 grain Phosphate of Potash (3KO, PO,)

Total amount of Phosphoric Acid in one fluid drachm, free and combined, 7 grains.

It contains no pyrophosphate or metaphosphate of any base whatever.

For Dyspepsia, Mental and Physical Exhaustion, Nervousness, Diminished Vitality, Urinary Difficulties, Etc.

# HORSFORD'S PHOSPHATE. $\mathbf{ACLL}$

Prepared according to the directions of Prof. E. N. HORSFORD, Cambridge, Mass.

There seems to be no difference of opinion, in high medical authority, of the value of phosphoric acid and no preparation has ever been offered to the public which seems to so happily meet the general wan as this.

It is not nauseous, but agreeable to the taste.

No danger can attend its use.

Its action will harmonize with such stimulants as are necessary to take. It makes a delicious drink with water and sugar only.

Acid Phosphate, a young lady rescued her reason who had Acid Phosphate. been rendered insane by a dream.

DR. M. H. HENRY, of New York, says: "Horsford's diseases I know of no preparation equal to it."

W. A. HAMMOND, M.D., late Surgeon-General U.S.

DR. REUBEN A. VANCE, of New York, "The preparation on which I place the most reliance is Horsford's paration on which I place the most reliance is Horsford's

The late WINSLOW LEWIS, M.D., of Boston, said: "Having in my own person experienced those ills for which Acid Phosphate possesses claims as a beverage beyond any- the Acid Phosphate is prescribed, I have found great relief thing I know of in the form of Medicine, and in nervous and alleviation by its use, most cheerfully attest my appreciation of its excellence.'

### PRICES REASONABLE.

Pamphlet giving further particulars mailed free on application to Manufacturers.

Physicians desiring to test it will be furnished a bottle free of expense, except express charges, if they mention THE CANADA LANCET.

-Manufactured by the-

# Rumford Chemical Works, Providence, R.I.

SEND FOR DESCRIPTIVE CIRCULARS.



SELECT MEDICAL OPINIONS.
SIT HENRY MARSII, Bart., M.D., T.C.D., SIT. G. DUNCAN GIBB, Bart., M.D., LL.D.,

Physician in Ordinary to the Queen in Ireland.

"I have frequently prescribed DR. DE JONGH'S Light-Brown Cod Liver Oil. I consider it to be a very pure Oil, not likely to create disgust, and a therapeutic agent of great value.

### Dr. JONATHAN PEREIRA, F. R. S., Author of "The Elements of Materia Medica and Therapeurics.

"It was fitting that the author of the best analysis and investigations into the properties of Cod Liver Oil should himself be the purveyor of this important medicine. know that no one can be better, and few so well, acquainted with the physical and chemical properties of this medicine as yourself, whom I regard as the highest authority on the subject. The Oil is of the very finest quality, whether considered with reference to its colour, flavour, or chemical properties; and I am satisfied that for medicinal purposes no finer Oil can be procured."

### DR. EDWARD SMITH, F.R.S.,

Medical Officer to the Poor-Law Board of Great Britain.

"We think it a great advantage that there is one kind of Cod Liver Oil which is universally admitted to be genuine—the Light-Brown Oil supplied by Dr. DE JONGH. It has long been our practice, when prescribing the Oil, to recommend this kind, since, amidst so much variety and uncertainty, we have confidence in its genuineness."

### DR. BARLOW,

Senior Physician in Guy's Hospital.

"I have frequently recommended persons consulting me to make use of Dr. DE JONGH'S Cod Liver Oil. I have been well satisfied with its effects, and believe it to be a very pure Oil, well fitted for those cases in which the use of that substance is indicated."

### DR. PROSSER JAMES,

Lecturer on Materia Medica and Therapeutics at the London Hospital.

"I have always recognized your treatise on Cod Liver Oil as the best on the subject, and adopted its conclusion as to the superiority of the Light-Brown over the Pale Oil. I have the less hesitation in expressin; myself in this sense, since I am only endorsing the opinion sent to you more than twenty years ago by Dr. Pereira, my illustrious predecessor in the chair of Materia Medica at the London Hospital.

Physician and Lecturer on Forensic Medicine, Westminster Hospital.

"The experience of many years has abundantly proved the truth of every word said in favor of Dr. Dr. Jongh's Light-Brown Cod Liver Oil by many of our first Physicians and Chemists, thus stamping him as a high authority and an able Chemist whose investigations have remained unquestioned.'

### Dr. LETHEBY,

Medical Officer of Health and Chief Analyst to the City of London.

"In all cases I have found Dr. DE JONGH'S Light-Brown Cod Liver Oil possessing the same set of properties, among which the presence of choleic compounds, and of iodine in a state of organic combination, are the most remarkable. is, I believe, universally acknowledged that this Oil has great therapeutic power; and, from my investigations, I have no doubt of its being a pure and unadulterated article."

### Dr. Lankester, F.R.S.,

Late Lecturer on Medicine at S!. George's Medical School. "I consider that the purity and genuineness of this Oil are secured in its preparation by the personal attention of so good a Chemist and intelligent a Physician as Dr. De JONGH. He has also written the best Medical Treatise on the Oil, with which I am acquainted. Hence I deem the Cod Liver Oil sold under his guarantee to be preferable to any other kind as regards genuineness and medicinal efficacy."

### Dr. BANKS,

King's Professor of the Practice of Physic at the University of Dublin.

"I have in the course of my practice extensively employed Dr. DE JONGH'S Light-Brown Cod Liver Oil, and I have no hesitation in stating that I consider it the best of all the specimens of Oil which have ever come under my notice. The fact that so able and accurate an observer as Dr. DE JONGH subjecting the Oil to careful analysis previous to its exposure for sale, is a sufficient guarantee of its purity and excellence.

### Dr. EDGAR SHEPPARD,

Professor of Psychological Medicine, King's College, London. "Dr. Sheppard has made extensive use of Dr. DE JONGH's Light-Brown Cod Liver Oil, and has great pleasure in testi-fying to its superiority over every other preparation to be met with in this country. It has the rare excellence of being well borne and assimilated by stomachs which reject the ordinary Oils."

DR. DE JONGH'S LIGHT-BROWN COD LIVER OIL is supplied ONLY in bottles sealed with BETT'S Patent Capsule impressed on the top with DR. DE JONGH'S Stamp, and on the side with his Signature, and the Signature of ANSAR HARFORD & CO.; and bearing under the wrapper a Label with the same Stamp and Signatures.

WITHOUT THESE MARKS NONE CAN POSSIBLY BE GENUINE.

Sold in Imperial Half-Pints, by the Principal Druggists in Canada and the United States, SOLE CONSIGNEES,

ANSAR, HARFORD & CO. 77 STRAND, LONDON.

# SHUTTLEWORTH'S FLUID EXTRACTS.

#### STANDARD STRENGTH-OUNCE FOR OUNCE.

## FL EXT. CASCARA SAGRADA.

The high price of this useful remedy for Constipation has, heretofore, stood in the way of the general employment of the drug. The true Bark is, however, now much lower, and the extract has been REDUCED IN PRICE to \$1.50 per lb.

# FL. EXT. BERBERIS AQUIFOLIUM

The price of this Extract has also been reduced to \$1.50 per lb.

## FL. EXT. ERGOT.

Every care is taken to keep up the reputation that this Extract has acquired, and it is guaranteed to produce the specific effects of the drug whenever such results are possible.

#### NEW REMEDIES.

All New Remedies are kept in stock and will be procured as soon as obtainable after their introduction.

## SPECIALTIES.

# LIQUOR CARBONIS DETERGENS.

An eligible solution of Tar for external use, as employed by English dermatologists.

#### SAPO VIRIDIS.

A medicinal green soap, prepared from pure olive oil, without coloring. Has been employed in the Toronto General Hospital, and by many city physicians. By solution in an equal weight of alcohol, Tinct.

#### EL'XIR CALISAVA.

A very agreeable tonic containing all the remedial power of the best Cinchona Bark. An excellent quinine vehicle.

Full supplies of my Extracts are kept by druggists generally, but physicians desiring to have them dispensed will much oblige me, and also ensure their orders being carried out, by affixing the initials E. B. S. after the name of the preparation, thus:—

Ext. Belladonnæ Fl., E.B.S.

# E. B. SHUTTLEWORTH,

## MANUFACTURING CHEMIST,

TORONTO.

The trochanter was one and a half inch above that line. When the neck of the femur is broken the trochanter also rises above that line.

The case was diagnosticated not as one of diseased hip joint but of diastasis. Nature had made an artifical joint, but not having any buttress, allowed the femur to glide upon the ilium, and had made the child lame and greatly deformed.

Dr. Sayre had made an instrument for bringing the limb down and retaining it there, so that nature might create a new joint in as favorable a position as possible.

In this connection allusion was made to a child brought to him when six years of age, in which he found there was no disease of the hip, but there had been a fracture of the neck of the femur. leg was flexed nearly at right angles and quite firmly anchylosed. He broke up the adhesions, divided the tendons, and brought the limb to a natural position; then putting on a long splint, the leg was kept in that position until it formed an eburnated condition of the bone, and the head of the femur became rounded to fit this place, and made a perfectly good movable joint. The child ran around for some three years or more with simply a shortened limb, dying eight years after from a double pneumonia, and he obtained the ilium showing the acetabulum nearly obliterated. Previous to death, for two or three years the child could walk without any artificial aid whatever, with the exception of a high-heeled shoe to equalize the length of the limbs.

In describing the treatment, Dr, Sayre continu-Now, this is what I propose to do with this child. I intend to pull the limb out. Now, if I free motion, it will thus give Nature a better be pressed up on the dorsum of the ilium.

The instrument is simply a pelvis belt, with two limb a shaft, as you see, runs down which connects | with this belt by a moveable joint, and has at the another shaft running into the other, capable of adjustment, this terminates in a small axle running under the shoe, which axle fits into a little box. There is also a band which goes loosely around the knee to assist in retaining the instrument in position. In putting this instrument on, you have the pelvis belt go around just under the crest of ilium, and have the perineal bands buckled on either side, putting some soft rags between the bands and the perineum for a time every night with a little acohol and alum.

Now the box for the axle being screwed fast to the shoe under the instep, the axle being slipped in

bands buckled, the instrument is screwed out and adjusted by the application of a key. The limb is now extended until the trochanter major has passed nearly an inch below the lower border of the pelvis belt, which it remained against before the extension was applied.

Now, as the child stands up, you will observe that the limbs are of equal length and the lateral curvature has disappeared. The child then walked around with the greatest ease.

This is the first experiment on this child; had the case been diagnosticated earlier there would have been a much better opportunity to get a good result than there will now be.

#### CONSERVATIVE SURGERY IN CHRONIC DISEASE OF THE ANKLE-JOINT.

The case was a boy who had come to the clinic a year ago with chronic disease of the anklejoint. The foot was a shapeless mass and intensely painful, with numerous sinuses leading to dead bone, and had been condemned to amoutation by three of the surgeons of the hospital. Dr. Sayre was not aware at the time of their conclusion, and determined upon the removal of all diseased bone. The House Surgeon thereupon removed the os calcis, astragalus, cuboid, scaphoid, and cuneiform bones subperiosteally with the periosteum elevator, the os calcis being removed almost in its normal shape; the remaining bones were taken out in small fragments.

The wound was then thoroughly filled with Peruvian balsam, so that all parts were covered from the effects of the air; Listerism carried out to perfection, the creosote in the balsam being the can keep it in that place and allow her to make antiseptic. It was then filled with oakum, which kept the heel in shape, a flannel blanket was drawn opportunity for forming a new joint than if left to | tightly over the whole foot, and the leg firmly encased in a plaster-of-Paris bandage, the foot being held firmly in the normal position. perineal straps. On the outside of the distorted bandage was set a fenestrum was cut through on either side of the foot and a large wad of oakuin placed in either fenestrum, a roller bandage was then same time a hinge which will either abduct or firmly applied to the whole limb, the plaster casing adduct, there is also a joint at the knee to allow the | protecting the limb from pressure over the feneschild to sit down; at the lower part of the shaft is | tra, while the internal stuffing being made of picked oakum, percolation could take place and no danger of pyæmia or septicæmia was to be feared.

The oakum was removed every day, the amount reapplied being daily diminished as the cavity became filled with osseous matter, until the amount of oakum applied became merely a thread (movement being given daily to the foot). The sinus was completely closed and an almost perfect foot secured, with the exception that the heel did not project to the normal position, but the motions of the foot upon the leg were almost equivalent to a normal joint, and the child walked with scarcely a and fixed, the pelvis belt fastened, and the perineal perceptible limp. The only defect was in the

inversion of his toes from want of power in the peroneal muscles to evert the foot. The application of a little elastic band from his shoe opposite to the little toe to the outside of the leg, by giving slight elastic force would guide the foot in the proper direction and enable him to walk almost normally.—Med. Record.

DILATATION AS A CAUSE OF CARDIAC HÆMIC MURMURS.—Dr. George W. Balfour has been led to adopt the theory of dilatation of the heart, as a cause of all cardiac chlorotic murmurs through the following considerations:

- This theory is alone capable of explaining in a rational manner all the discrepancies in the prevalent theories of these murmurs. The aortic orifice has been most requently mentioned as the seat of the hæmic murmur. But although it is a basic murmur, it cannot be located at the aortic valve, since at its first appearance it is not propagated along the aorta or into the carotids. Neither can it be at the pulmonary orifice, for though its position of maximum intensity is in the neighborhood of the pulmonary artery, yet there are no causes for a murmur here that are not equally operative at the aortic opening. It has been referred by some writers to the mitral or to the tricuspid valve, but the universally recognized basic position of the primary hæmic murmur excludes this theory. Thus the position of this sound has been referred in turn to each of the four cardiac orifices. only explanation of such a discrepancy is that the hæmic murmur is one which may be audible in all the positions described.
- 2. It is thoroughly consistent with the results obtained by experiment. When Marashall Hall was investigating the effects of loss of blood upon the system he observed that in the reaction subsequent to such loss the heart's action was "accompanied by a peculiar noise resembling that of the saw or the file." He recognised also the indentity of this sound with the chlorotic murmur. Beau determined the fact that the murmurs following loss of blood resulted, not from the primary anæmia, but from the secondary spanæmia, a condition to which he gave the name of "serous polyæmia." He also found that this condition of the blood was invariably associated with a dilated and hypertrophied heart.
- 3. This theory is perfectly consonant with clinical experience. It is known that in chlorosis a similar condition of the heart exists to that found in the "serous polyæmia" produced by repeated bloodlettings—dilatation and hypertrophy. The chlorotic murmurs are not due to anæmia, but to spanæmia, a condition in which the blood is not diminished in amount, though its nutritive and oxygenating properties are greatly lessened. The primary murmur in such cases is the venous hum

depending upon abnormal friction between the spanæmic blood and the venous walls. phenomenon observed is an accentuation of the pulmonary blood-pressure, the only possible cause for this being obstruction to the onward flow of blood. This latter, in a disease such as chlorosis, can only be due to a loss of tone and contractile force in the cardiac muscle. Less able to do its work, yet having no less work to do, the heart slowly dilates and at the same time slowly hypertrophies. As the heart dilates, the mitral and tricuspid valves become incompetent and give rise to murmurs. The regurgitation in the tricuspid causes pulsations in the jugular veins, and the abnormally large ventricular blood-waves give rise to systolic murmurs in the pulmonary and aortic areas. These murmurs are propagated along the carotids, and may be heard on the slightest compression in every artery in the body. Thus we have murmurs in every area of the heart in advanced chlorosis. The primary cardiac hæmic murmur is basic, is not propagated in any special direction, but radiates around the pulmonary area. On careful examination its position of maximum intensity is found to be the second interspace, from one to two inches to the left of the sternum. In this position the author states that he has always detected pulsation—at least during expiration. Occasionally this pulsation is so marked as to form a tumor,, and has even been mistaken for an aneurism. Now, dulness and pulsation in this region are signs of dilatation of the left auricle; hence the author concludes that this murmur is propagated outward from the dilated appendix of the left auricle. This view receives further confirmation from a comparison of the primary chlorotic murmur with the similar murmur sometimes heard in mitral stenosis, which has been shown by Naunyn to be due to mitral regurgitation. The tense auricular wall is thrown into sonorous vibrations by the impinging blood-streams, the sound being conveyed to the chest-wall by the auricular appendix which lies in contact with it at the base of the heart. Since these two murmurs are similar in character and position, it is fair to assume that they arise under similar conditions.— British Medical Journal, August 26, 1882.

PAGET'S DISEASE OF THE NIPPLE.—It is of the utmost importance to come to a definite conclusion with regard to the nature of this disease, whether it is primarily of an eczematous nature ultimately terminating in cancer, or whether it is of a malignant nature from the outset, as the treatment of course, must vary according to the view we adopt. Prof. McCall Anderson has seen a number of cases of this disease and believes that in persons predisposed to cancer, any local irritant may determine an outbreak of the disease at the part irritated; thus we have frequently seen

an undoubted syphilitic disease of the tongue followed by cancer of that part, as the result of the long-continued irritation; and just in the same way it is possible for a simple eczema of the breast to prove the exciting cause of, and to be followed by, cancer of the mammary gland. But if we exclude these exceptional cases, we can arrive at no other opinion than that "Paget's disease of the nipple," is from the first of a malignant nature, and bears a somewhat similar relation to cancer of the breast that the so-called tylosis (or psoriasis) linguæ does to epithelioma of the tongue. Such being the case, it is of the utmost importance to distinguish true eczema of the breast from "Paget's disease of the nipple," towards which the following may be of assistance:

I. "Paget's disease of the nipple" occurs especially in women who have passed the grand climacteric. Eczema of the nipple and areola occurs especially in women earlier in life, and particularly during lactation, or in persons laboring under scables.

2. Affected surface, in typical cases of Paget's disease, of brilliant red color, raw and granularlooking after the removal of crusts. Surface not so red and raw-looking in eczenia, and not granular, but often punctated.

3. When grasped between the thumb and forefinger, superficial induration often felt, in Paget's disease, as if a penny were laid on a soft elastic surface and grasped through a piece of cloth (thin). Eczema is soft, and no induration.

4 Edge of eruption abrupt and sharply cut, and often elevated, in Paget's disease. Edge not so abrupt, and not elevated, in eczema.

5. Paget's disease is very obstinate, and only yields to extirpation or other treatment applicable to epithelioma generally. The other disease, although sometimes obstinate, vields to treatment applicable to eczema .- Glasgow Medical Journal.

THE DUTIES OF THE PHYSICAN.—"Art is long, time is short, opportunity fleeting, experience deceptive, and judgment difficult." Such were the serious reflections of the father of medicine after he had labored with its problems many years, and accomplished more than perhaps any man who has practiced the healing art. In these days when so many doctors may be found who are little better than professional loafers, so many who discourage the reading of medical works, who express their contempt for original research and scoff at medical journals, regarding the accumulation of money as the only test of professional success, and who depend on their own personal shrewdness and guilibility of the people at large to excuse the title under which they thrive, the following, relative to the life of Dr. Geo. B. Winston, from the St. Louis Courier of Medicine, is refreshing:

nocessity is there for this ceaseless labor and study at your time of life?" With a look of astonishment never to be forgotten he replied, "My dear sir I am under bonds to do it. When I offered my professional services to this community there was an implied covenant on my part that, so far as God gave me strength and ability, I would use them for gathering up and digesting all that has been said or written in regard to the diseases to which human flesh is heir; and if I should lose a patient because of my ignorance of the latest and best experience of others in the treatment of a given case, a just God would hold me responsible for the loss, through inexcusable ignorance of a precious human life, and punish me accordingly; and whenever I get my consent to be content with present prof ssional attainments, and trust my own personal experience for success, I will withdraw from practice and step from under a weight of honorable obligations which, with my best endeavors to meet them honestly and conscientiously, still sometimes is almost heavier than I can bear."—Lou. Med. News.

Infantile Convulsions. — The adopted and regular treatment of M. Jules Simon, of the Hospital des Enfants Malades, for infantile convulsions, is as follows: On arrival, the first thing he orders is an injection of salt and water, salad oil, or glycerine, or honey, which he administers himself, as he has too often observed that the parents or the nurse have already lost their wits. If the teeth can be opened sufficiently, a vomitive is given, which clears the stomach of any food that could not be digested—the most frequent cause of convulsions. However, the attack continues but soon ceases on applying a handkerchief, on which a few drops of chloroform are poured, to the mouth, which the child inhales largely. If the convulsions reappear the anæsthetic is renewed, and the child is placed in a mustard bath for a few minutes, and then wiped dry and placed on his bed properly wrapped. Chloroform might be again administered if, after an interval, the child was seized again, and before leaving the nurse, M. Simon prescribes a four ounce potion, containing sixteen grains of bromide of potassium, one grain of musk, and a proportional preparation of opium, for he does not believe that the brain is congested in these attacks, it is rather excited, and the opium acts as a sedative. A teaspoonful of the mixture is given several times a day. On the following days the child is generally restless and irritable and ready to be attacked again, but a small blister about an inch square is applied to the back of the neck, and left on about three hours. when it is replaced by a poultice of linseed meal, and gives very satisfactory results. M. Simon, in terminating, says, "such is the treatment that I have instituted in my practice of every day."-Proceedings King's Co. Med. Society.

TREATMENT OF CHOREA.—Dr. Bouchut's treatment par excellence of chorea consists in the ad-A friend once remarked to him, "Doctor, what ministration of hydrate of chloral in large hypnotic doses, even for children. He orders for a child six gland, and was connected with the negative pole years thirty grains in one dose, the dose to be repeated every day and increased if necessary to forty or even sixty grains. The effect of this dose is six or eight hours' profound sleep, during which the third application. the child does not stir. After a couple of days the disease abates, and in about a fortnight the cure is obtained. - Medical Press and Circular.

BORAX IN EPILEPSY.—Dr. Stewart Lockie reports, in the British Medical Fournal, the case of a boy of seventeen who had been subject to epileptic seizures for four years. At the time of admission to hospital they occurred about once a week. Bromide of potassium seemed to have some slight controlling influence at first, but the frequency soon re-appeared. On Nov. 28th, 1881, borax, in fifteen grain doses three times daily, was substituted for the bromide, and it has been continued, with an intermission of nine days, during which the bromide was renewed, to this date (Oct. 21, 1882). From the time it was commenced no serious fit has occurred, and for the last six months he has had no seizure whatsoever. No skin eruption occurred; vomiting took place occasionally, if the medicine was taken before meals, and at one period he complained of sleeplessness.—Med. and Surg. Reporter.

Iodide of Potassium in Frontal Headache. -Dr. Haley states, in the Austrian Medical Journal, that for some years past he has found minimum doses of iodide of potassium of great service in frontal headache. A heavy dull headache situated over the brow, and accompanied by languor, chilliness, and a feeling of general discomfort, with distaste for food which sometimes approaches to nausea, can be completely removed by a two-grain dose dissolved in half a wine-glass of water, and this quietly sipped, the whole quantity being taken in about ten minutes. In many cases the effect of these small doses has been simply wonderful. person who a quarter of an hour before was feeling most miserable, and refused all food, wishing only for quietness, would now take a good meal and resume his wonted cheerfulness. The rapidity with which the iodide acts in these cases constitutes its great advantage. - Lancet and Clinic.

GALVANO-PUNCTURE OF THE PROSTATE. -- Dr. Bredert (Klin. Wochenschrift), reports five cases of senile hypertrophy of the prostrate, in which either one or both lobes of the gland were enlarged. Catheterization was impossible or could only be performed with great difficulty by bending the instrument. Having regard to the use of electrolysis in other tumors, the doctor tried it in three cases with very good results in diminishing the size of the gland. A needle electrode, insulated except at its point, was pushed into the enlarged -Le Practicien.

of the battery while the positive pole was applied to the abdomen. Diminution of the organ took place with astonishing rapidity in one case after

TREATMENT OF EXCESSIVE SWEATING.—In the Michigan Medical News, Dr. Currie says that for over thirty years he has used the following prescription, without a single failure, in sweats from whatever cause: Alcohol, Oj, sulphate of quinine, 3j. Wet a sponge with it and bathe the body and limbs, a small surface at a time, care being taken not to expose the body to a draught of air in doing In one case a neighboring physician was poisoned while dressing a mortified finger. He suffered untold misery, and was drenched with perspiration for a number of days, and his life despaired of. When he saw him he ordered him to be bathed immediately in the above solution, and that this be repeated once in two hours. The third application stopped all perspiration, and convalescence began at once.—Med. Surg. and Reporter.

DIPHTHERIA -Dr. Lolli, of Trieste, uses exclusively the following mixture in the treatment of diphtheria, and in sixty cases the mortality was less than two per cent. the malady having a duration of but eight or ten days, and being but rarely propagated to the mucous membrane of the respiratory organs:

R-Ferri sesquichlorid. grs. xv. Acidi carbol. pur., grs. xv. Mel. rosæ, 3 i. Aquæ calcis., 3 xv.

The throat is swabbed with this mixture every half hour, adults using it as a gargle, and it is, besides, to be taken in tablespoon doses, diluted, every second hour. Of course tonics and very nourishing food form most important adjuncts to the treatment. - Fournal Materia Medica.

IODODORM SUPPOSITORIES FOR PILES.—R. IOdoform, 3i; balsam of peru, 3ii; cacao butter, white wax, aa 3iss; calcined magnesia, 3i. Incorporate the mass thoroughly and divide into twelve suppositories. Insert one after each evacuation of the bowels and oftener if needed.-Lou. Med.

FISSURED NIPPLES.—Monti recommends that the nipples should be anointed with a (freshlymade) solution of gutta percha in chloroform, just enough of the latter being added to make the solution fluid. As it dries it forms a protecting pellicle, which does not come off even after suckling.

## THE CANADA LANCET.

#### A Monthly Journal of Medical and Surgical Science Criticism and News

\*\*Communications solicited on all Medical and Scientific subjects, and also Reports of Cases occurring in practice. Advertisements inserted on the most libera terms. All Letters and Communications to be addressed to the "Editor Canada Lancet," Toronto.

AGENTS.—DAWSON BROS., Montreal; J. & A. McMillan, St. John, N.B.; Geo. Street & Co., 30 Cornhill, London, Eng.; M. H. Manler, 16 Rue de la Grange Bateliere, Paris.

#### TORONTO, JANUARY, 1883.

The LANCET has the largest circulation of any Medical Journal in Canada.

#### THE PAST YEAR.

Another turn of the wheel has brought us to the commencement of another new year, which, it is to be hoped, we all enter upon with bright prospects and high anticipations. In passing in review the year that has just expired, we are reminded of the fact that the times change and we change with them, that life is short, and that little is accomplished, unless by great diligence we improve each moment as it passes. That whilst the labors of many minds in different departments, and of many even in the same department, give us after all no great addition to the stores of medical lore we formerly possessed, yet in many instances the advance has been sufficient to lead us to hope for still greater achievements in the years that are to come. The most marked attention which is being bestowed during recent years, and notably during the one just past to the study of pathology, or rather the cause of disease, is a most gratifying sign of the times and one which lends encouragement to the hope that sooner or later great discoveries in this field of enquiry will reward the diligent student.

The subject of State medicine has received considerable attention both at home and abroad. The Ontario Board of Health brought into existence during the last session of the Local Legislature has been organized and brought into working order, and already some good work has been accomplished, with a fair promise of much that is better yet to follow. A Sanitary Convention under the auspices of the Board was held in St. Thomas in the month of September, and although not a suc-

cess in the ordinary acceptation of the term, was at least a fair commencement in this regard. A recent deputation to Ottawa has been kindly received by the Dominion Government, and favored with the promise of an endeavour to do something in the way of collecting vital statistics, as a beginning, which it is hoped will result in the establishment of a Sanitary Bureau for the Dominion. The International Congress of Hygiene met in Geneva, and was largely attended by representatives from all parts of the world. Dr. Covernton of the Ontario Board of Health, was present as the representative. we may say, for Canada. (For report see LANCET for November.) The meeting was a most successful one, and will no doubt contribute largely to the advancement of this most important department of medicine, in those countries where it is still in its infancy. The next meeting of this Congress takes place in Hague, Holland, in 1884, and we venture to predict that there will then be exhibited a much greater interest in sanitary reform, and a still larger attendance of representatives than ever before.

The meetings of the various medical associations and societies have been as usual well patronized, and much good work has been done in the way of advancing the highest interests of the profession. The second annual meeting of the Ontario Medical Association took place in June and was largely attended. Dr. Covernton of Toronto presided and a large number of interesting and valuable papers were read and discussed during the two days the Association remained in session. We hope to see a still larger attendance of members next year, a greater interest manifested in the work of the Association, and an improvement in the character of the papers, which should as far as possible be made to embrace the individual experience of members Dr. McDonald of Hamilton was themselves. chosen president, and the next annual meeting was appointed to be held in Toronto, on the first Wednesday in June, 1883.

The Canada Medical Association also held its fifteenth annual meeting in Toronto during the first week in September, under the presidency of Dr. Fenwick, of Montreal, and continued in session three days. The attendance was the largest yet reached in the history of the association and the papers read were of more than ordinary interest. The association was divided into two sections—medicine and surgery, which were presided

over by Drs. McDonald and Grant respectively. This arrangement, which proved most satisfactory, gave ample time for the reading and discussion of the various papers presented. Dr. Carpenter of London, Eng., was present by special invitation, and gave a very interesting address on "Vital Statistics." A committee was also appointed at the close of the meeting to press upon the Dominion Government the necessity for the collection of sanitary statistics, and for the enactment of such sanitary regulations as may be necessary in the interest of public health. Dr. Mullin, of Hamilton, was elected president, and Kingston was chosen as the next place of meeting on the first Wednesday of September, 1883.

The American Science Association, also held its annual meeting in August last in Montreal, under the presidency of Dr. Dawson. Nine hundred and fifty members registered their names, and two hundred and fifty papers were received in the different sections. The business was conducted in nine sections, and many distinguished gentlemen were present, viz; Dr. Asa Gray, Dr. John Rae, Dr. W. B. Carpenter, Dr. Kovalevski, Dr. Kænig, Dr. Houghton and many others of equal celebrity. Prof. Young of Princeton was elected president, and the next meeting will be held in Minneapolis Min. In this connection we may also state that the British Association for the advancement of Science, purpose holding their meeting in 1884 in Montreal.

The American Medical Association held its thirty-third annual meeting in St. Paul, Min. in June and was largely attended, upwards of nine hundred members having registered their names. The two points of special interest in the proceedings were, first, the action of the association with regard to the admission of the delegates from the New York State Medical Society in consequence of the society having adopted a code of ethics which permitted consultation with all legally qualified practitioners. The motion was referred to the Judicial Committee which reported against the admission of the delegates and the matter dropped. Second, the question of establishing a weekly Medical Journal, similar to the British Medical Journal, instead of the usual bulky volume of section of the profession in Canada, was the semitransactions, and a board of trustees was appoint- centennial celebration of the McGill College Meded with instructions to ascertain whether or not ical School. The event was celebrated in a fitting

maintain a weekly journal. The result has been that a sufficient number of subscriptions have been guaranteed to warrant the committee in entering upon arrangements for its publication after June next. Dr. John Atlee of Lancaster Pa. was elected president for the ensuing year, and Cleveland was selected as the next place of meeting on the first Monday in June 1883.

The British Medical Association held its 50th, annual, or Jubilee meeting in Worcester England in August. Dr. W. Strange presided, and there were upwards of seven hundred and fifty members present. The President in his opening address referred to the formation of the association in 1832, and also to the distinguished galaxy of names that marked that decade in medicine: Lawrence, Abernethy, Cooper, Latham, Marshall Hall, Brodie, Watson, Barclay, Gregory, Munro, Knox, Bell, Allison, Christison, Graves, Stokes, Colles &c. besides many celebrated names on the continent. He also referred to the establishment of the Lancet as the leading Medical Journal and its power in breaking down monopolies and redressing abuses within and without the profession. The address in medicine was delivered by Dr. Wade of Birmingham and was a review of the therapeutical methods of half a century ago. He also enlarged upon the progressive nature of medical and therapeutical science not only in the matter of new drugs but also in our knowledge of how better to use old ones. Dr. W. Stokes, of Dublin, son of the celebrated Dr. Stokes. delivered the address on surgery, in which he also passed in review the chief advances in surgery during the last half century. Those to which he gave special prominence were the discovery of anæsthesia, the antiseptic treatment of wounds, and subperiosteal surgery. The address was most eloquently delivered, the Dr. proving himself an orator of more than ordinary attainments. The work of the association was transacted in eight sections, in which many highly interesting and important papers were read and discussed. The receipts of the association for the past year were about \$50-000, and the number of members upwards of 9500.

Another item of interest, especially to a certain the profession would give pecuniary support to manner by a conversazione and banquet, and was largely attended by representative men from all the leading universities in Canada, and several from the United States. Messages of congratulation upon the substantial evidence of success which had attended their labors in the past, and good wishes for their future prosperity were received from friends of the college in all parts of the country

One of the most important events in the history of medicine during the past year, was the discovery by Koch of the bacillus tuberculosis. The tubercle bacilli are rod-shaped, and vary in length from a quarter to half the diameter of the red bloodcorpuscle. They are present in tubercular formations, and in the sputa of phthisical patients, and by inoculation of these organisms the disease may be reproduced. For a time Koch's discovery seemed to carry all before it, but the sober second thought of scientists began to doubt the reliability and practical value of Koch's observations. Dr. Formad, of Philadelphia, after a most thorough investigation, is unable to confirm the statements of Koch, and alleges that purulent matter of nonspecific character, introduced into the blood of certain animals, will be followed by phthisis; while on the other hand Dr. Schmidt, of New Orleans, a reputedly able and skilful microscopist, tells us that the bacillus tuberculosis is merely a rod-shaped crystal of margaric acid. Whatever be the nature of these so-called organisms, it is a question whether they initiate the disease or are merely present as the result of the degenerative changes in the tubercular matter, and act as carriers of the infection.

In the early part of the year Bizzozero announced the discovery of a third blood corpuscle, colorless, round or oval, and about one-half to one-third the size of the red corpuscle. It is said to be somewhat similar to, but not identical with, the third corpuscle of Norris, and is believed to play an important part in the clotting of the blood.

With regard to medicine, pathology and therapeutics, much progress has been made during the past year. The treatment of epilepsy by the bromides has been the subject of investigation by M. Hublé in the Salpetriere, Ferrand, and Hughes Bennett. They all testify in favor of the bromides, although they have to admit many failures. Bromides of camphor, zinc, arsenic, sodium and potassium were the forms used. The first-mentioned was found especially useful when vertigo was a

prominent symptom, and as a sedative in cases of post-epileptic delirium and mania. The salt of zinc has a marked sedative influence on the medulla It never causes cachexia or cuand spinal cord. The bromide of arsenic in taneous eruptions. one grain doses greatly diminishes the frequency of the seizures. The bromide of sodium does not produce the profound cachexia which is sometimes produced by the potassium salt. Atropine has been used with very good success by Laskiewitz and Köllner in the treatment of epilepsy, when the bromides fail. Köllner injects subcutaneously about one-sixteenth of a grain, and states that it reduces the frequency and severity of the attacks, and the mental condition of those so treated is better than those treated by the bro-Edlessen and Benedikt have used curare in the treatment of old and severe cases, with great benefit. It may be given subcutaneously in doses of one-thirtieth to one-twentieth of a grain. Picrotoxine is another remedy which has been used in this affection. Conyba reports a case where a cure was effected after four years treatment with this remedy. Dr. Alexander, of Liverpool, (Medical Times and Gazette), has treated a number of inveterate cases of epilepsy by ligature of the vertebral arteries. The success has been such as to warrant the procedure in certain cases which are not benefited by medical treatment. In the treatment of pneumonia bleeding has come into more frequent use as a means of lowering blood-pressure in all previously healthy adults. Dr. Alix, of Toulouse, (Bull. Gen. de Therap) brings forward statistics to show the advantage of a liberal use of alcohol in the treatment of pneu-The use of the cold wet-pack has also been advocated by Dr. Flint, in the treatment of this disease. The directions are to employ the wet sheet whenever the axillary temperature goes above 103° F., the patient to remain in the sheet until the temperature falls to 102°. The subcutaneous injection of from 10 to 20 minims of sulphuric ether in the adynamic form of pneumonia has been attended with very beneficial results in several most unpromising cases, and is deserving of more general use.

Some interesting observations have been made regarding the presence of micro-organisms in croupous pneumonia. Observers have been at work in this field ever since the discovery by Reckling-

hausen of a micro-organism in erysipelas, and recently Friedlander, of Berlin (*Virchow's Archiv.*) has been rewarded by the discovery of micro-organisms in several cases of acute pneumonia. They were found in pairs, and sometimes in long chains, and especially numerous during the stage of red hepatization; also in the lymph spaces of the interstitial connective tissue, thus showing that they can pass into the current of the circulation and develop in the living tissues.

The treatment of phthisis by inhalation has received a fresh impetus since the discovery of the tubercle bacillus by Koch and Baumgarten. There can be no doubt that as an adjunct to other treatment it will be of great utility, but it can never take the place of constitutional and general treatment. Frankel recommends the injection of antiseptics into the lung tissues in phthisis, fœtid bronchitis, and gangrene of the lungs. In a patient with fœtid expectoration he injected fifty minims of a five per cent. solution of carbolic acid. No fever or reaction followed. These injections are supposed to set up inflammatory action, and as a result cicatrical bands are formed which limit the tubercular process.

The investigations of Drs. Wood and Formad regarding the contagium of diphtheria seem to point to the identity of croup and diphtheria, and that all forms of inflammation about the throat and larnyx are the same in kind, differing only in intensity, inasmuch as the micrococci in diphtheria are identical with those found in all buccal and pharyngeal inflammations, however slight. Micrococci are only found disseminated in the blood and tissues in the virulent forms of the disease, and their power of reproduction is most marked in malignant cases.

In the treatment of delirium tremens, Dr. Latham (Cambridge Med. Society) recommends in all cases the continuance of the accustomed stimulus, for a time at least, and that opium should be given very guardedly to those of broken down health and diseased organs.

In the treatment of acute rheumatism, salicin and the salicylates have nearly replaced all other methods of treatment. The results have been for the most part tolerably uniform and eminently satisfactory. It is especially in those cases of rheumatism which are characterized by the greatest acuteness and the highest temperature that these

remedies have achieved their most signal triumphs. Dr. Broadbent maintains, and his observations are borne out by our own experience, that when the salicylic compounds fail to control the disease at once, nothing is gained by their continued administration. He also gave it as his opinion that they had no influence upon the course of pericarditis or endocarditis; but that when used early they prevented the occurrence of these complications by hastening the termination of the disease. Green (Practitioner) recommends very highly, nitroglycerine in certain forms of heart-disease, especially angina pectoris. The dose is one drop of a one per cent solution in alcohol. The attacks may be warded off by the continuous administration of the remedy every three hours.— Dr. R. S. Smith, (Brit. Méd. Fournal), gives detailed histories of three cases of diabetes in his own practice, which all showed marked improvement under the influence of codeia. The improvement ceased immediately when the agent was withheld. and was renewed on its repetition. Dr. Owen. (Ind. Méd. Gazelte), reports on the treatment of acute dysentery by aconite, based on one hundred and fifty cases. He gave it in minim doses (B. P.) every fifteen minutes for the first two hours, and after that, one minim every hour. The results were, according to his analysis of the cases, very satisfactory. In the Bull. Gen de Therap, M. Desplats gives his experience in the treatment of 51 cases of typhoid fever with carbolic acid. He asserts that after each dose the temperature falls and the nervous symptoms abate, and the condition of the patient is greatly improved. Dr. Balfour (Brit. Med. Fournal,) adduces the theory that dilatation of the heart is the cause of the socalled hæmic murmurs. He ascertained by experiments on animals, that the condition productive of a murmur is not properly one of anæmia, but of spanæmia. In this state, the cardiac muscle being relaxed and the volume of blood increased, a certain amount of dilatation was inevitable, and the current of blood regurgitating through the dilated mitral orifice sets the relaxed auricular wall into vibration, and thus produces a murmur. The use of caffeine in cardiac disease is strongly recommended by M. Huchard (Union Med.) It acts more rapidly than digitalis, and in fatty heart, where the latter is contraindicated, it unquestionably does good. The dose recommended is four,

five, or even ten grains, five times daily, if necessary to produce the desired effects. He prefers caffeine to any of its salts. Dr. Fenwick (LANCET) in a paper on "Venesection in Heart Disea e" says he is convinced that in valvular stenosis great benefit is to be derived from occasional bloodletting, if dyspnæa, pain, or urgent symptoms be present; also in cases of valvular incompetency if urgent dyspnæa, or cyanosis exist; and in cases of acute pericarditis or endocarditis. In Wien Med. Woch, Dr. Benyan recommends the use of iodoform in the treatment of diphtheria. He applies it locally in powder, pure, to the patches of membrane with a camel's hair pencil every two hours.

In the field of surgery, general and orthopædic, much valuable and important work has been accomplished. Nerve stretching in cases of locomotor ataxia, obstinate cases of sciatica, neuralgia, etc., which is still on its trial has been practiced frequently during the past year, but the results have been far from uniform in favor of the procedure. In some instances fatal results have followed the operation. Sponge-grafting has received attention from Dr. Hamilton (Edin. Med. Four). Noticing carefully the part played by a blood-clot or fibrinous exudation in the healing of a wound, as compared with the process of vascularization on a granulating surface, it occurred to him that if he could employ some dead porous animal tissue it would in course of time become vascularized and replaced by cicatrical tissue. He therefore introduced small pieces of clean sponge, in a wound under treat-The sponge was prepared by washing out the calcareous matter by means of dilute nitromuriatic acid, and subsequently washing in liquor potassæ and carbolic acid solution 1 to 10. After a time the interstices of the sponge were filled with organizing tissue, and as soon as it became vascular the epithelium spread over it and the healing process was gradually completed. In intractable cases of club-foot, Mr. Davy, of London, removed a wedge-shaped portion of the tarsal arch by means of a fine saw, the wedge in most cases including a portion of the astragalus, os calcis, cuboid, and scaphoid bones. Although it seems a somewhat severe operation, the results obtained by Mr. Davy would seem to warrant the procedure in certain intractable cases in patients not too young. union results, but even should that fail, fibrous union would suffice. Dr. Phelps, of Chateaugay,

N.Y., recommends a new operation for club-toot, which consists in dividing all the resisting tissues across the sole of the foot down to the bones, and leaving the wound open, to heal by granulation. He claims very good results by this treatment, but it seems entirely too severe, and is not likely to find many advocates.

Several cases of gastrostomy have been recorded during the year. Most surgeons recommend stitching the stomach to the abdominal wall and leaving it thus for four or five days before opening, while Dr. Kraske (Centraiblatt), on the other hand, advises immediate opening, on the ground that there is danger of the contents of the stomach escaping through the stitch punctures and exciting perito-Prolapsus ani has been successfully treated by M. Vidal, by means of injections of ergotine into the protruding parts. He recommends this plan in long-standing cases, and says a cure may be expected in a few weeks. Mr. Haward (Clin. Society, London), reports a case of splenectomy for enlargement. The operation was most successfully and skilfully performed, but the patient, while the wound was being closed, showed signs of collapse, but was revived by artificial respiration, and subcutaneous injection of ether. Five hours after the operation vomiting commenced and she died the same evening. Mr. Marshall (Lancet); has performed an unsuccessful operation for excision of cancerous stricture of the descending colon, which he terms "colectomy," to designate the operation. The diseased mass which was removed with a piece of the intestine, was about one inch and a quarter Mr. Bryant has also performed a very successful operation for the removal of an annular stricture of the descending colon. The operation was the ordinary one for colotomy. This operation Mr. Bryant states was the first of the kind done Mr. Harrison, of Liverpool, (Lancet), in England. describes a new operation for the radical cure of varicocele. He exposes the cord by an incision about an inch in length, and separates the veins which are each tied in two places by a catgut ligature. To the small veins about the epididymis he applies the thermo-cautery. Dr. Sidney, (Lancet), recommends the subcutaneous application of ligatures to the veins when required in the treatment of varicocele, varicose veins of the leg, etc. Three antiseptic agents have been introduced into surgery, viz., glycero-borates of calcium and sodium.

and boro-glyceride. They are, it is claimed, very efficacious and free from all irritant or poisonous effects. The two former are powerful antiseptics, very soluble in water, but the latter is more soluble in glycerine.

per cent. solution of carbolic acid has been brought prominently into notice by Dr. Lopez Rubio (El. Sig. M.d). The injection was made subcutaneously into different parts of the carbuncle, and had the effect of checking its progress and rapidly diminishing its size. Other observers have had equally striking results from this method of treatment. Dr. Kelly, of Dublin (Dublin Four. Med. Sci.) advocates a new method of reducing dislocations of the humerus and femur, an illustrated description of which will be found in the present number. Several cases of removal of portions of the intestine for stricture and strangulated hernia have been reported; two or three very interesting cases will be found in the October number of the N.Y. Med. Record, by Dr. Fuller, of Grand Rapids, Michigan. One was a case of strangulated hernia, in which the Dr. removed five and a half inches of the bowel which was gangrenous. Another was a case of invagination, in which four inches were removed. In a third case a portion of omentum was cut off and the bowel returned.

In obstetrics and gynæcology many interesting cases have been reported during the year, but we have only space to mention a few of The use of antiseptics in midwifery practice has come to be regarded as a sine qua non, if we are to use all means to prevent septicæmia. A new method of introducing perchloride of iron into the uterus has been proposed by Dr. Von Teutleben, of Berlin. It is prepared in the form of solid sticks, and introduced into the cavity of the uterus by means of a portecaustique. It may be partly withdrawn again to remove any clots, and then reintroduced and allowed to remain. Capillary drainage after laparotomy has received considerable attention from Prof. Hegar. His method consists in the use of a glass drainage tube inserted into the wound, and plugging its outer extremity with absorbent carbolized cotton. This is changed frequently for the first twelve hours, and when the been used for the same purpose with advantage. Chian turpentine, which was so much vaunted by Dr. Clay, of Manchester, has been fairly tried and found valueless in other hands.

Dr. Baker, of Boston, publishes a very interest-The treatment of anthrax by the injection of a five | ing paper in the April number of the Am. Four. Obsiet. upon the early, complete, and repeated removal of cancer of the uterus. He recommends the entire removal, when practicable, of the cervix on a level with the os internum when this is the seat of the disease; and where it is impossible to remove the whole of the disease, he advises the free use of the curette, followed by the thermo-cautery, for the sake of the relief which is afforded the patient, and also the prolongation of life. His practice in these respects does not differ much from that of the leading gynæcologists of the day. Credé (Archiv. f. Gyndek) gives his method of preventing ophthalmia neonatorum, which consists in cleansing the eyes with warm water immediately after birth, and dropping a single drop of a two per cent. solution of nitrate of silver into the eye. This plan has been adopted in several hundred cases, and in no single instance has the disease appeared during the first seven days. When the disease appears later Credé attributes it to some other cause than infection from the mother. Dr. Frank has cured a case of incontinence of urine in a woman, by removing a portion of the posterior wall of the urethra and thus narrowing the canal. The wound healed without a fistula, and the case was successful in its results. Dr. Fehling (Arch. f. Gynak) disapproves of rapid dilatation in stenosis of the cervix uteri, and advocates several longitudinal incisions, the knife being drawn from the os internum downwards. A glass tube, with holes in the sides, is then inserted and retained in position with a tampon. The tube is removed on the fifth day and a laminaria tent introduced, and dilatation kept up until the canal is of the proper calibre. Dr. Thornton (Obstet. Society) reports a case of extra-uterine pregnancy treated by antiseptic abdominal section with removal of the fœtus and the hypertrophied placenta, ending in recovery of the patient. He has also succeeded in successfully ligating the arteries of the uterus and ovaries, for the cure of fibroids. Dr. Alexander has proposed and carried into effect a new operation for certain displacements of the discharge ceases the tube is removed. Strands of uterus, which the author assumes is caused by the cotton wick, enclosed in Pubber tubes, have also laxity of the round ligaments. He makes an incision over the external abdominal ring, seizes the round ligament and shortens it by stitching it to the tissues around the ring. Dr. Adams (Glasgow Med. Four.) had devised and performed the above operation, but was anticipated by Dr. Alexander's reported cases. Dr. Orsby (Med. Record) mentions five cases of dysmenorrhæa, which were successfully treated with calomel combined with opium. He regards the known efficacy of calomel in all hyperplasias as justifying its use in a complaint in which the hyperplastic element is recognized by all pathologists, and his experience confirms this view. Iodoform, which has been extolled so much of late in the treatment of surgical wounds, etc., has also been introduced into gynecological practice and the results of its use are said to have been very satisfactory. Dr. Fordyce Barker gives a case of chronic membranous dysmenorrhœa-which was completely cured by the introduction of a cone of iodoform into the cavity of the uterus every second day. It is also recommended by Weissenborg and others in chronic endometritis. It is used in gynecology in different forms—as a liquid, in solid cones, and in some instances it is blown into the uterus in powder. may be rendered inodorous, by mixing half a drachm of balsam of Peru to the drachm of iodo-Iodoform has also been used by Dr. Fraenkel, for the purpose of rendering sponge tents asep-The tents are first smeared with cerate or vaseline, and then coated with iodoform. be perfectly free from putrefactive odor.

A new sign of pregnancy has been observed by Jorisenne (Archir de Tocologie). He maintains that while in health there is, as is well known, an increase in the number of pulsations of from five to ten beats in the erect as compared with the horizontal posture; in pregnancy the number of pulsations are the same without regard to position. At the last meeting of the British Medical Association Mr. Lawson Tait read a paper on "One hundred consecutive cases of Ovariotomy without any of the Listerian details. The mortality was only three per cent. Mr. Tait attributes his success to the abandonment of the clamp, the adoption of Keith's and Koeberle's method of carefully sponging out all fluid from the peritoneal cavity, complete abandonment of carbolic acid, and careful after-treatment.

The following new books and new editions of old ones have appeared during the year: - Midwifery, by Glisan; Eczema, by Bulkley; Diseases of the Nervous System, by Hammond; Manual of Histology, by Satterthwaite; Anatomy of the Nervous System, by Ranney; Diseases of Infancy, and Childhood, by J. Lewis Smith; Diagnosis and Treatment of the Chest Throat and Nasal Cavities, by Ingals; Treatise on Hernia, by Warren; Landmarks, Medical and Surgical, by Holden; Opium Habit and Alcoholism, by Hubbard; Epilepsy and other Convulsive Diseases, by Gowers; Science and Art of Midwifery, by Lusk; System of Surgery, 3 vols., by Holmes; Nurse and Mother, by Coles; Treatment of Hydrocele and Serous Cysts in General, by Levis; Chloral Hydrate in Diabetes, by Eckhard; Law of Slander, as applicable to Physicians, by Whittaker; Principles and Practice of Medicine, by Hartshorne; Nervous Diseases, by A McLane Hamilton; Students' Manual of Venereal Diseases, by Hill & Cooper; Handbook of Diseases of Women, by Brown; Electricity, by Rockwell; Index of Surgery, by Keetly; Diseases of the Eye, by Mauthner; Human Physiology, by Dalton; Surgical Disorders of the Urinary Organs, by Harrison; Uterine Therapeutics, by Tilt; Diseases of the Eye, by Noyes; Diseases of Children, by Henoch; Suppression of Urine, by Fowler; Elements of Pharmacy, Materia Medica and Therapeutics, by Whitla; Incidental Effects of Drugs, by Lewin; will be found on removal after 12 to 24 hours to Tumors of the Bladder, by Stein; Health and Healthy Homes in Canada, by Dr. Sproule, Peterton, Ont.; Philosophy of Insanity, Crime, and Responsibility, by Dr. H. Howard, Montreal; Physical Diagnosis, by Dr. Bruen; Chemical Analysis of Urine, by E. F. Smith; Hemorrhoidal Disorder, by Gay; Diseases of Women, by Edis; Encyclopædia of Surgery, by Ashhurst; Cancer of Breast, by Munn; Organic Materia Medica, by Maisch; Homoopathy: What is it? by Palmer; Physiology, by Ashby; Text-book of Physiology, by Foster; Manual of Obstetrics, by King; Physiological and Therapeutical Action of Sulphate of Quinine, by Mason; Hypodermatic Medication, by Bartholow; Labor among Primitive People, by Englemann; Diseases of the Skin, by Duhring; Compend of Anatomy, by Roberts; Slight Ailments, by Beale; Cutaneous and Venereal Diseases, by Piffard; Nitro-Glycerine as a Remedy

for Angina Pectoris, by Murrell; Course of Medical Chemistry, by Draper; Transactions of American Gynecological Society, etc., etc.

During the past year the following among others of the profession, have ceased their labours:-Drs. E. Cook, Norwich; J. Allen, Adolphustown; J. B. Smith, Jerseyville; G. Lount, Norwich; A. J. Whitehead, Toronto; W. Philip, Manilla; H. H. Boullee, New Hamburg; W. Wilson, Dorchester, N. B.; J. P. Lynn, Toronto; C. W. Hiltz, Chester, N. S.; A. R. Lander, Frankville; W. Weir, Merrickville; H. Yates, Kingston; H. Orton, Ancaster; - McCay, Blairton; P. A. Munro, Montreal; F. H. Wright, Toronto; H. Bingham, Manilla; A. McKay, Beaverton; G. W. Campbell, Mortreal; A. Maxwell, Bear River; J. McIlmurray, Toronto; H. H. W. Lloyd, Coldstream; H. E. Bissett, Hawkesbury; T. Blackwood, Pakenham; J. Salmon, Simcoe; A. Greenlees, Toronto; R. H. Wight, St. John's Que.; J. B. Bond, Yarmouth, N. S.; B. G. Page, Halifax, J. N. Reid, Thornhill; Hon. Dumouchel, St. Benoit, Que.; S. Richardson, Galt; A. H. David, Montreal; J. R. Dickson, Kingston; J. Fraser, Font Hill; E. Henwood, Hamilton; Hon. D. Campbell, Port Hood, N. S.; W. H. Bacon, Brantford; J. A. Sinclair, Colborne; R. P. Morden, London; W. Milne, Claremont; Thos. Payne, Sr. Toronto.

Among those who have passed over to the majority in other lands, may be mentioned Mr. South, F. R. C. S., Lon.; Profs. Draper, jun. and sr., New York; Pirogoff, Schwann, Sir Robert Christison, Dr. Joseph Pancoast, Dr. Geo. Budd, Dr. J. Hodgen, (St. Louis), Prof. James R. Wood, Dr. John Brown, (Edin.), Sir John Rose Cormack, Prof. Spence, (Edin.), Dr. Peacock, Dr. Andrew Buchanan, (Glasgow), Friedreich, Dr. W. H. Mussey, (Cincinnati), Prof. Balfour, (Cambridge), Mr. Clover, Mr. Critchett, Sir Thomas Watson, Prof. Pirrie, Dr. S. W. Thayer, (Burlington), Prof. J. Forsyth Meigs, Philadelphia and many others.

While the past year has not been prolific in great conflicts and catastrophes, it has yet had some worthy of notice. The war in Egypt, to which all eyes were directed for a brief period, and which at one time appeared as if it might involve all Europe in a clash of arms, was brought to a successful issue without very great sacrifice of human life. The medical corps in that campaign, although it received scant justice from the English

press, did its work admirably, and reflected great credit upon those in authority. The foundering of the steamer Asia, in the Georgian Bay, and the terrible suffering and loss of life, are still fresh in the memory of our readers. That such coffinships should be allowed to carry loads of freight and passengers, or even to go to sea at all in such a condition, reflects seriously upon our system of steamboat inspection. The terrible holocaust attendant upon the burning of the Poor Asylum in Halifax, N. S., is another instance of the want of care and forethought on the part of those in authority, and one that imperatively calls for more thorough Government inspection in all matters affecting the lives and comfort of our fellow-beings. A local outbreak of small-pox at Windsor, Ont., and similar outbreaks of typhoid fever and diphtheria in different parts of the Dominion, occurred during the year, but none of these were of very serious import. With these exceptions we may say that the health of the country was very good, trade flourishing, and the people prosperous and happy. In conclusion we wish our readers a happy and still more prosperous and propitious time in the new year upon which we have entered.

#### CO-EDUCATION IN MEDICINE.

The co-education of the sexes in medicine which has been on its trial in the Kingston Medical College, has, as was presaged by experienced educators, resulted in complete failure. The dissatisfaction which was felt by the male students for some time past in regard to joint attendance upon lectures, which had to be modified, and in some respects curtailed by reason of the presence of ladies, finally culminated in open rebellion. This action on the part of the male students was precipitated by the conduct of the ladies in rising up and going out in a body during Dr. Fenwick's lecture on physiology, because of some statement of fact in connection with the subject in hand which the students applauded, and at which the ladies took offence. These are the true facts of the case so far as we can glean, so that it is wholly a gratuitous assumption on the part of the friends of co-education of the sexes in medicine, to endeavor to lay the blame upon Dr. Fenwick and those medical colleges which were prepared to admit the students ad eundem statum when it was believed they had

actually left the Kingston school. As a good deal of misapprehension seems to have gained currency regarding the action of Trinity Medical College in this matter (although its position was precisely similar to that of Bishop's Medical College, Montreal, and the Western University Medical School), we are authorized to state that Trinity College in no way interfered in the quarrel, or gave the students any encouragement in their revolt authorities of Trinity Medical College received a telegram from Kingston, stating that a number of the students had left the Kingston School, and asking upon what terms they would be received into Trinity School. This, with no knowledge of the disturbance or its cause, was taken as proof that there had been some trouble that had ended in this unfortunate way. Under this impression the telegram was answered, stating the conditions on which students believed to have actually left their school might be received into Trinity. These were the same as had been laid down when, on the breaking up of the old Victoria Medical School, many of the students joined Trinity. Very soon the Trinity authorities found that the telegram had somewhat misled them, and that the trouble was not ended, but in progress, and that appearances seemed to indicate a possibility of its being all smoothed over. Immediately on this being known, the students at Kingston were congratulated by letter on the improved state of things, so different from what the telegram had seemed to indicate, and they were told that the telegram would not have been answered at all, had it not been supposed that the trouble had ended, and the hope was very warmly expressed that the future of the school might be even more prosperous than the past.

While we firmly believe in the principle of higher education for women, we have no faith in the success of the scheme for the co-education of the sexes in arts and medicine, now being pressed upon the attention of the college authorities. It can have but one result, which has already been manifested in the Kingston embroglio. With the view of obviating this and similar difficulties, we would suggest the establishment of a female medical college.

Mr. Labouchere, member of Parliament, lately stated in the House of Commons, "as a statistical fact, that those who wish to live long ought to sit up late."

#### VITAL STATISTICS.

On the 6th ult., a meeting of delegates from the various boards of health and municipalities in different parts of the Dominion waited upon the Minister of Agriculture in Ottawa, in reference to the establishment of Bureaus of Health Statistics for the various Provinces of the Dominion. was urged that a measure should be introduced during the coming session to provide for the establishment of offices for the collection of health statistics in all the principal cities and towns of the Dominion, and that the \$10,000 voted last session in aid of such purpose should be supplemented by at least "another \$10,000." Boards of health are at work in Montreal, Ottawa, Toronto, Quebec, St. John, Halifax and Charlottetown, but with the formation of a Dominion Board of Health the statistics collected by these boards, and by others that may be formed, can be forwarded to Ottawa.

The following are the names of the gentlemen who composed the delegation: Col. Stevenson, Alds. Mooney, Boxer, Beaudry, Fairbairn, and Drs. Hingston, Howard, Larocque, Campbell and Mount, Montreal. Mayor Langelin and Drs. Roy, Rinfret and Dionne, Quebec. Drs. Canniff, Oldright, Playter and Geo. Wright, Toronto. Drs. Grant, Sweetland, S. Wright, H. Wright, Hill, Small, Valade, Robillard, Mark and Horsey, Ottawa. Mayor Fraser, Maloy, M.P.P., and Drs. Wickwire, Almon, Moren and Farrell, Halifax. Drs. Botsford, Bayard, Harding and Daniel, St. John, N.B. Dr. Conroy, Charlottetown, P.E.I. Dr. Orton, Fergus; and Dr. McDonald, Londonderry, N.S.

A deputation of the kind was proposed many months ago, but only quite recently was any decisive action taken in the different cities; and it was chiefly from the Montreal Board of Health that invitations were issued to the other boards. Some of the delegates urged the view that the statistics ought to be collected at once, as well from the rural districts as from the cities; and it required a good deal of argument to convince them that, while every one present desired that the statistics should be collected from the entire Dominion as soon as it were possible for the Government to adopt means for the purpose, it had been stated by Ministers that it would be quite impossible to

undertake this at present, as Parliament could not be expected at the present time to grant the very large sum of money which the work would require, and that all the Government could do now would be to make a commencement of the work of collecting. No one could dispute that under these circumstances it would be best to commence with the principal cities, whence, as the value of the returns obtained became manifest, the system could and would be extended to all parts of the country.

The delegates from Ontario and the Eastern Provinces were desirous that the Government should undertake, besides the collection of vital statistics, some other public health work, and take steps for the formation of a central bureau or board of health.

The following resolutions were eventually adopted:

Resolved,—That, in the opinion of the meeting, in order the better to prevent disease and preserve human life, it is advisable that the Dominion Government should organize and sustain a uniform system of vital statistics for the Dominion.

Resolved,—That, as immediate action is necessary, the Federal Government be invited to initate at once a system of vital statistics where organized local boards of Health are established, so that the statistical information may be utilized by these bodies.

Resolved,—That, as Provincial legislative action is necessary, it is suggested to the Federal Government that it communicate with and secure the co-operation of the Provincial Government to pass such legislation as will harmonize with and obtain the object of the preceding resolutions.

Resolved,—That it is desirable that a central bureau of statistics be established, and if found to be within the province of the Federal Government, a comprehensive system of health returns.

Resolved,—That inasmuch as it appears by the British North American Act that matters of public health are delegated to the Local Government, this delegation has not included it with the subject of vital statistics; nevertheless, they are of the opinion that it would have been better had it been under the direction of the Federal Government, and beg to suggest that an effort be made to obtain an amendment to the constitution in that direction.

Dr. Tache, at the close of the session, informed the deputation that he believed the Government would at once commence the collection of vital statistics in the capital cities of the Dominion, and all cities with a population of 25,000, and the appropriation of last session would probably be spent in furtherance of this object. The Hon. Mr. Pope entertained the delegates at dinner at the Russell House.

ROGERS' GROUPS.—One of the latest groups by this eminent artist is a Shakesperian one, and represents Othello, Desdemona, Cassio and Iago, at the time when the latter discovers Desdemona and Cassio in the garden together. and first excites Othello's suspicion by exclaiming: "Ha! I like not that." Rogers' groups are now so well and favorably known both in the United States and Canada, for their natural perfection and artistic beauty, that they require scarcely a word from us in regard to their merits. They will form a most fitting Christmas present or New Year's gift, and become an heirloom in the family, a "thing of beauty and a joy for ever." See cut among advertisements.

#### R. H. RUSSELL, M.D., M,R:C.S., ENG.

One of the most prominent physicians in Quebec has passed away at the age of 63 years. Dr. Russell, who died on the 7th of December, practiced his profession in the ancient capital for upwards of 40 years. His name was almost a household word, and he enjoyed the confidence alike of the public and the profession in the highest degree. He was an M.D. of Edinburgh and M.R.C.S. of England, having studied his profession for many years under Dr. Douglas, of Quebec, and having obtained the medals of Sir James Simpson in obstetrics and gynecology, and the Munro prize in anatomy, as well as various other distinguished prizes. He took a warm interest in matters relating to the welfare of the profession. He was an ex-President of the College of Physicians and Surgeons of Quebec, and a Governor of that body for over thirty years. He was also an ex-President of the Quebec Medical Society, one of the originators of the Canada Medical Association, and was the first treasurer of that body. During the rebellion of 1837 he acted as surgeon to the celebrated loyal corps known as "Bell's Cavalry." He was an active, stirring character, who took a prominent share in the current events of his day. He was possessed of much originality, as well as great energy and independence of thought. His death is universally regretted, and leaves a blank which will not be easily filled. His brother, Dr. J. P. Russell, is one of the leading physicians of this city, and his son Dr. Henry Russell, of Quebec, is a worthy descendant of the good old stock.

ONTARIO BOARD OF HEALTH MAP .-- Our city contemporary (December) says that " several persons have spoken to us about the unjust criticisms of the LANCET on this subject. That disinterested persons to whom it was shown declared in favor of the map as compared with the slips issued by the Michigan Board, and concluded with the choice remark that the Lancet's spleen is seemingly not yet frothed out." The Medical News, Philadelphia, (Dec. 16), one of the most independent medical journals in the United States, after briefly describing the map says: "But the reader wants naturally to know on what data the official announcements are made. As a health bulletin we are inclined to prefer Dr. Baker's statements of prevalence in Michigan." To use the elegant phraseology of our contemporary, What is the News' "spleen seemingly frothing out about "?

OBITUARIES.—Sir Thomas Watson, Bart,, M.D., F R.S., author of the "Principles and Practice of Medicine," died during the past month at the advanced age of 90 years. He was elected a Fellow of the College of Physicians in 1826, and was President of that College since 1862. He was for some time Professor of the Practice of Physic in King's College, London, and was appointed one of the Physicians in-Ordinary to Her Majesty in 1870. He was created a baronet in 1880.

Prof. Wm. Pirrie, of Aberdeen, Scotland, died on the 21st of November at the age of 75 years.

Dr. S. W. Thayer, of Burlington, Emer. Prof. of Anatomy in the University of Vermont, died on the 14th of November, aged 65 years.

The death of Dr. J. Forsyth Meigs, of Philadelphia, from pneumonia, is announced in our exchanges.

We regret to learn that the Hon. Dr. Ross, of Three Rivers, Que., has been seriously ill, but is now in a fair way of recovery. Dr. Dow, of Fredericton, N. B., has also been so low that his life was despaired of, but is happily recovering.

Alex. Jamieson, B.A., M.D., (McGill), has been appointed Prof. of Chemistry and Physiology in the University of Kansas City.

As we go to press we learn with deep regret of the death of Dr. Pyne, Sr., former Registrar of the Ontario Medical Council. DIRECTORY FOR NURSES. — A Directory for nurses has been established under the auspices of the Toronto Medical Society. It will be in charge of Dr. McPhedran 7 Wilton Avenue, and will be open at all hours of the day and night. Persons in want of a nurse will always know where to apply. This is an institution very much needed in all large cities, and we bespeak for it the support and co-operation of the profession.

NEW YORK POST-GRADUATE SCHOOL.—The New York Post-graduate Medical School has thus far met with gratifying success. The second term opens Jan. 8th, 1883, and continues until April 28th without intermission. It is hoped that, with its enlarged accommodations, improved facilities for instruction and increased corps of teachers it will meet with still greater success.

SUMMER SESSIONS.—The authorities of Trinity Medical College, and the Toronto School of Medicine, have decided to hold a summer session in their respective schools, and to combine the forces of the two schools in clinical instruction in the Hospital. The session will commence about the 1st of May, and continue twelve weeks. We are happy to be able to make the above announcement, and believe it will be another important step towards the advancement of medical education in Ontario.

McGILL COLLEGE ANNUAL DINNER.—The annual dinner of the under-graduates in Medicine of McGill College, was held at the Windsor Hotel, Montreal, on the 18th ult., and was well attended. There were a large number of distinguished guests present, and a very pleasant evening was spent in toast and sentiment. The Dean, Dr. R. P. Howard, was prevented from attending by reason of recent domestic affliction, but sent the undergraduates a very kind letter, which was read by the secretary.

LECTURE ON THE "PRESERVATION OF HEALTH."

—A very practical and highly appreciated lecture upon the "Preservation of Health" was delivered to the students of McMaster Hall, Toronto, on the 1st December, by H. E. Buchan, M.A., M.D.

No Thesis Required.—The Senate of Toronto-University has abolished the statute which requires candidates for the degree of M.D. to write a thesis.

Margaree, is a candidate for Parliamentary honors in the County of Inverness, N. S., rendered vacant by the death of Hon. Dr. Campbell. We wish the Dr. success.

CORONER —W. L. Gray, Esq., M.D., has been appointed coroner for the County of Renfrew.

#### Books and Lamphlets.

THE BUSY PHYSICIAN'S VISITING LIST, CLINICAL Aid and Daily Pocket Ledger. George S. Davis, Publisher, Detroit. 1882. Price, \$2.

This is a new list, but one which will undoubtedly win the favor of the profession. It is well filled with useful hints. It is adapted to any year, and when the practice is not extensive, may last for two or more years. The clinical record is a new feature, and will be found very useful.

THE PHYSICIAN'S DAY-BOOK, by C. Henri Leonard, M.D., Detroit, Mich.

This work is already well known for its neatness, compactness and convenience. It is not encumbered with any memoranda, but is a visiting list solely, and is very light to carry in the pocket.

THE MEDICAL RECORD VISITING LIST, FOR 1883.

This elegant and popular Visiting List has just been received. It contains all that is necessary in a pocket memorandum, and is most beautifully gotten up. For excellence of material and superiority of finish, it takes front rank among visiting lists. The internal arrangement of the work is all that can be desired.

THE PHYSICIAN'S VISITING LIST; ALSO THE VIS-ITING LIST AND ACCOUNT BOOK combined, by George H. Dietz & Co., Publishers, Louisville, Ky.

This is a new aspirant for professional favor, and one that cannot fail to give satisfaction. arrangement and convenience of the work commends it to the attention of physicians. The text is limited to those subjects of essential importance, such as notes on "poisons and their antidotes" "emergencies and their treatment," "artificial respiration," "disinfection," etc. It is elegantly and handsomely gotten up, and will be found a most excellent pocket companion. Dietz & Co. also

PARLIAMENTARY HONORS.—Dr. McLennan, of publish an improved Visiting List and Accountbook combined, which does away with the necessity for "posting." The work is ingeniously gotten up, and is admirably adapted for the purpose intended.

> WALSH'S PHYSICIANS' COMBINED CALL-BOOK AND TABLET. Seventh edition. Price \$1.50.

> We have just received the new edition of Walsh's Call-book and Tablet for 1883. This list has been before the profession for several years, and is much admired for its compactness and convenience. The erasive tablet is a feature not belonging to any other physician's list and will be found very convenient for jotting down any little item which it may not be neccessary to preserve. Another good feature is a column for the residence of the patient, number and street. It also contains a list of poisons and their antidotes, posological table, tee bill, directions for analysis of urine, post-mortem examinations, besides other useful information. It may be used at any time or for any year. It is an established success, and we have much pleasure in receiving a copy.

> HAND-BOOK OF WATER ANALYSIS; By G. L. Austin, M.D. Boston: Lee & Shepard, publishers. Toronto: Willing & Williamson.

> The object of this little monograph is to place in the hands of persons who are not professional or expert chemists, a ready method of determining water-analysis to the extent necessary to afford a correct idea as regards its wholesomeness or unwholesomeness for drinking purposes. It is well adapted for the purpose intended and will prove of service in the direction indicated.

#### Births, Marriages and Deaths.

In Toronto, on the 3rd of December, 1882, the wife of Dr. W. T. Stuart, of a daughter.

In Quebec, on the 7th of December, Dr. R. H. Russell, aged 63 years.

At Claremont, on the 15th of December, 1882. Dr. Wm. Milne, aged 43 years.

At Dalhousie, N. B., Samuel Shaw, Esq., M.D., in the 64th year of his age.

On the 20th of December, 1882, Dr. James A. Sinclair, of Colborne, Ont., aged 30 years.

On the 22nd December, Dr. L. E. Olivier, of St. Ferdinand, Megantic, Que., aged 34 years.

On the 29th of December, Dr. R. J. P. Morden, of London, Ont.

\*\*\* The charge for Notices of Births, Deaths, and Marriages is Fifty Cents, which should be forwarded in postage stamps with the communication.

# Hydroleine and Maltopepsyn.

Having demonstrated conclusively during the past three years the superiority of Maltopepsyn formula over all other digestive remedies, as aftered by the signatures of nearly all our leading plays to the figure to keep it up to its present high standard, and I cannot do so and give one and one-half ources for fifty cents, as I find upon figuring up my expenses of introduction to the profession and of doing ousiness, and the high cost of the ingredients of Maltopepsyn, that I am at present, after three years of hard work, actually out money. Naturally desiring some profit, I am obliged to raise the price to 75 cents per 1½ ounce bottle, as I will not lower the standard of the article under any consideration.

I therefore ask your continued support in this my endeavor to give the profession a perfect and reliable digestive of home manufacture at as low a price as it can be produced and afford a living profession.

I desire to call your attention to the fact that Maliopepsyn given in from 1 to 5 grain doses, (according to the age and strength of the child), is a specific for most of infants' troubles, such as cholera infantum, etc.

One word in reference to Hydroleine and I am through. This remarkable remedy being Cod Liver Oil of the best quality artificially digested by the use of pancreatine, is of a necessity much more palacible when fresh and when made during the winter.

Notwithstanding the fact that I put four labels on each bottle, and large label on each \(\frac{1}{2}\) dozen package to call druggists' attention to the necessity of keeping the preparation in a cool place and to avoid freezing, and that I have further mailed each one a circular letter to the effect and asking them to purchase not over a four weeks' supply, so as to have it as fresh as possible, I find over one half pay no attention, but buy even a six months' stock, and keep it often in their show windows, subject to excensive heat.

I would call your attention to the fact that Hydroleine when fresh is a beautiful and professed oil, of the consistency and appearance of Devonshire Cream, palatable and highly nutritious. I intend in future to put the word "Winter" in red ink across the face of the inside bottle label on all Hydroleine made during the cool months (October to March, inclusive).

If you will at first see that the Hydroleine is fresh and right, the druggist will soon pay proper attention to the keeping of it, and you will have a remedy unequalled for the treatment of Consumption, Winter Cough, Affections of the Chest and Wasting Diseases, the Debility of Adults and for delicate children, invariably producing immediate increase in flesh and weight.

I might remark here that all Cod Liver Oil should be obtained fresh and should be kept in a cool place.

I shall be happy to mail printed matter on both remedies giving full particulars upon application.

Yours very truly,

# HAZEN MORSE,

57 Front St. East. Tcronto.

P. S-Present prices are as follows:

Hydroleine, \$1.00 per Bottle, \$10.00 per Doz.

Maltopepsyn, 75c. per 1½ oz. Bottle, \$7.50 per Doz.

in 8 oz. Bottles, \$6.50 per lb.

#### FOR CONSUMPTION AND WASTING DISEASES,

# HYDROLEINE (HYDRATED OIL)

### FOR DYSPEPSIA, INDIGESTION, ETC.,

Having for the past three years published the names of most of the leading physicians or Canada endorsing both these remedies, I will therefore now only give the names of a few of the profession, and will add the opinions of some of the leading Druggists throughout the Dominion.

Jas. H. Richardson, M. D., Toronto.	JOHN REDFIELD, M.D., MONTREAL.
J. ALGERNON TEMPLE, M.D., "	D. C. MACCALLUM, M.D., "
J. H. McCollum, M.D., "	F. G. RODDICK, M.D.,
JOHN E. KENNEDY, M.D., "	GEO. Ross, M.D.,
O. S. WINSTANLEY, M.D., "	JOHN T. FINNIE, M.D., "
J. E. Graham, M.D.,	GASPARD ARCHAMBAULT, M.D., "
J. H. Burns, M.D., "	W. B. BURLAND, M.D.,
CHAS. WM. COVERNTON, M.D., "	CASEY A. WOOD, M.D.,
	A. LAPTHORN SMITH, M.D., "

#### FROM LEADING CHEMISTS AND DRUCGISTS.

144 St. LAWRENCE MAIN St., MONTREAL, Nov. 18, 1880.

I beg to say that Hydroleine is increasing in favor with the medical profession. It digests easily and in most cases rapidly, and brings up the weight of the patient. To prove which, several physicians have weighed their patients before beginning the remedy. My sales this month are larger than ever.

HENRY R. GRAY, Chemist.

TORONTO, AUG. 15, 1881.

With reference to your Maltopepsyn, I would say I have never sold any preparation of the kind which seemed to give such universal satisfaction both to physicians and patients.

The increasing sales with the testimony of numbers who have obtained marked benefit from its use, show that Hydroleine is a great success.

H. J. ROSE, Pharmacist.

TORONTO, JULY 20, 1881.

We have much pleasure in informing you that the sale for Hydroleine and Maltopepsyn is increasing greatly, both over the counter and in dispensing. Many people who cannot take Cod Liver Oil take the Hydroleine with great benefit.

E. HOOPER & CO., Chemists and Druggists.

MONTREAL, AUG. 15, 1881.

We have very favorable news in reference to Hydroleine and Maltopepsyn. Their sale is increasing, and we have heard through medical men who have prescribed them that they both give entire satisfaction.

LAVIOLETTE & NELSON, Pharmacists.

MONTREAL, AUG. 15, 1881.

I have much pleasure in saying that numbers of my customers express themselves highly satisfied with the action of both Hydroleine and Maltopepsyn, and in consequence I find the sales increasing.

J. A. HARTE, Chemist and Druggist.

444 QUEEN ST. WEST, TORONTO, MARCH 4, 1882.

I have much pleasure in informing you that the sale of Hydroleine and Maltopepsyn is rapidly increasing. and the very best of results invariably follow their use. Leading medical men are ordering them freely, which fact is sufficient guarantee of their being reliable preparations.

HARRY SHERRIS.

171 KING ST. EAST, TORONTO, FEBRUARY 3, 1882. I feel it a duty to the public and yourself to communicate to you the very satisfactory results effected by your Maltopepsyn. JOSEPH DAVIDS & Co. 382 & 630 QUEEN St., 324 SPADINA AVE., TORONTO, FEB., 1882. · I have been selling your Hydroleine and Maltopepsyn for some time past, and find it gives universal satisfaction. IOSIAH GREEN. 243 YONGE STREET, TORONTO, 1882. I have sold Hydroleine and Maltopepsyn since their introduction, and must say they have given entire CHAS. W. HOWARTH. BELLEVILLE, FEBRUARY, 1882. We have sold both remedies and find them spoken of very favorably by both the Medical Profession and the Public. We can safely recommend them to parties needing such remedies. L. W. YEOMANS & CO. BELLEVILLE, ONT., FEBRUARY, 1882. In recommending Hydroleine and Maltopepsyn, we endorse the opinions of many of our customers who have used both. JAS. CLARK & CO. BELLEVILLE, FEBRUARY, 1882. I believe Hydroleine gives general satisfaction. I have also received very good reports from the use of Maltopepsyn in cases where other preparations have failed. BELLEVILLE, ONT., FEBRUARY 7, 1882. I have much pleasure in recommending your preparations of Maltopepsyn and Hydroleine, as they have given entire satisfaction wherever they have been used. R. TEMPLETON. Belleville, February 8, 1882. I have much pleasure in assuring you of the general usefulness of your Hydroleine and the confidence bestowed upon it by those who have used it. One customer says respecting his child troubled with Chronic Bronchitis, "Nothing answers him so well; he thrives upon it." W. R CARMICHAEL. BROCKVILLE, ONT., FEB. 13, 1882. We have much pleasure in stating that for the past two years we have sold Hydroleine. It has given satisfaction, as the sales of it have been considerable, and we have had no complaints. ALLAN, TURNER & CO. LONDON, ONT., Nov. 24, 1881. I have much pleasure in informing you that the sale for Hydroleine and Maltopepsyn is increasing greatly both over the counter and in dispensing. Many people who cannot take the Cod Liver Oil take Hydroleine with great benefit. W. T. STRONG. OWEN SOUND, JAN. 6, 1882. The sale of your preparations, Hydroleine and Maltopepsyn, has been very large, giving satisfaction whereever used. ROBERT WIGHTMAN. Wingham, Ont., Jan. 11, 1882. I have used Hydroleine and Maltopepsyn for over a year, and have the satisfaction of knowing that I can safely and confidently recommend them to my customers.

W. T. BRAY.

# New Remedy for Teething Infants.

#### ---MORSE'S---

# GLYCEROLE CELERY COMPOUND

#### EACH FLUID DRACHM CONTAINS

Celery Seed,	-	-		-	-		-	4 grains.
Catnip Herb,	,	-	-		-	-		5 grains.
Chamomile,	-	-		-	_		-	2 grains.

Dose for teething infants 10 to 60 drops, according to age.

This remedy has been found to be a good and harmless substitute for the more powerful drugs so often used to quiet children. It is not necessary to speak of the advantages obtained by such a substitution, as they will be at once apparent to every physician-

Price	for	4 oz. b	ottle,	-	-	-		- '	50 cents.
"	"	ı lb.	"	-		-	-		\$1.20.

### MORSE'S

# Fluid Extract of Celery Seed

#### (APIUM CRAVOLENS.)

This remedy has of late been considerably used in the United States in Dropsy, Incontinence of Urine, and Liver Complaints.

Price per lb., - - - \$2.50.

1 lb. of the Extract represents 1 lb. of Celery Seed.

A four ounce bottle of each of the above new remedies will be sent free to any physician who is willing to pay express charges on same upon application to sole proprietor.

# . HAZEN MORSE,

57 Front Street East, Toronto-

## SCOTTS MULSION

# PURE COD LIVER OIL,

#### With HYPOPHOSPHITES of LIME and SODA, PERFECT, PERMANENT, PALATABLE.

The high character, and wide reputation Scott's Emulsion has attained through the agency of the Medical Profession, and the hearty support they have given it since its first introduction, is a sufficient guarantee of its superior virtues. The claims we have made as to its permanency—perfection and palatableness—we believe have been fully sustained, and we can positively assure the profession that its high standard of excellence will be fully maintained. We believe the profession will bear us out in the statement that no combination has produced as good results in the wasting disorders, incident to childhood; in the latter as well as the incipient stages of Phthisis, and in Serofuls, Anæmia and General Debility. We would respectfully ask the profession for a continuance of their patronage, and those who have not prescribed it to give it a trial. Samples will be furnished free upon application.

FORMULA.—50 per cent, of pure Cod Liver Oil, 6 grs. of the Hypophosphite of Lime, and 3 grs. of the Hypophosphite of Soda to a fluid ounce.

ounce

SEE TESTIMONIALS OF PHYSICIANS.

Mesers. Scott & Bowne:

I have prescribed your emulsion of Cod Liver Oil with Hypophosphites for the past two years, and found it more agreeable to the stomach, and have better results from its use than from any other preparation of the kind I have tried.

W. M. CAMERON, M.D.

Meesrs. Scorr & Bowns:

Gentlemen—After three years experience, I consider your Emulsion one of the very best in the market.

W. S. MUIR, M.D., L.R.C.P. & S., Ed.

MESSES. SCOTT & BOWNE:

I have much pleasure in stating that for the last three years I have used your Emulsion of Cod Liver Oil and Hypophosphites in my practice, in cases of Phthisis, Nervous Prostration and Ansemia, and always derived marked benefit from its use. That it does not decompose, is very palatable, and remains in the most fastidious stomach, are some of its greatest merits.

I have the honor to be, yours truly,

T. J. O. EARLE, M.D.

MESSRS. SCOTT & BOWNE:

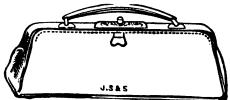
I have used for some time, and prescribed Scott's Emulsion of Cod Liver Oil, and find it an excellent fixed preparation, agreeing well with the stomach, easily taken, and its continued use adding greatly to the strength and comfort of the patient.

Petiteodiac, N.B., Nov. 5, 1880.

A. H. PECK, M.D., Penn. Med. Co legs.

#### SCOTT & BOWNE, Manufacturing Chemists, New York.

## The Practitioners' Obstetric Bag.



Is 15 inches long, 6 inches high, containing 1 Barnes' Craniotomy Forceps, 1 Barnes' Long Midwifery Forceps, I Pair of Perforators, I Blunt Hook and Crotehet, I Frænum Scissors, 1 Catheter, 4 Stopjered Bottles, 1 Chloroform Drop Bottle in case.

The whole in Bag of Superior Morocco Leather, or of B'ack Hide, with Lock and Fittings, engraved and gilt, price, complete ..... .... \$26.00 Bags, emply ......

CLINICAL THERMOMETERS.

THE "PHŒNIX PERMANENT." WITH INDESTRUCTIBLE INDICES.

LOSS OF INDEX IMPOSSIBLE.

The only Thermometer in which both the scale and the index are absolutely permanent. A certificate is supplied with each Thermometer ho wing the deviations, if any.

Postage, 6 cents.

(Descriptions on application.)

Manufactured by

#### STEVENS & SON,

Surgical Instrument Makers.

GOWER STREET, | 40 Wellington St. E. London, Eng. Toronto, Ont.

## John Reynders & Co.,

(Late of Otto & Reynders,)

No. 309 Fourth Avenue, New York.

Under the College of Physicians and Surgeons,



Manufacturers and Importers of

SURGICAL

AND

Orthopædical Instruments.

SKELETONS.

AND

ANATOMICAL

PREPARATIONS.

The Manufacture and Importation of every article used by Physicians and Surgeons our Specialties.

Our Illustrated Catalogue and Price List mailed on application, enclosing twelve cents for Postage.

# Dr. J. Collis Browne's

ORIGINAL AND ONLY GENUINE

# CHLORODYNE

Coughs,

Asthma,

Bronchitis.

P. J. COLLIS BROWNE'S CHLORODYNE. This wonderful remedy was discovered by Dr. J. Collis Browne, and the word Chlorodyne coined by him expressly to designate it. There never has been a remedy so vastly beneficial to suffering humanity, and it is a subject of deep concern to the public that they should not be imposed upon by having imitations pressed upon them on account of cheapness, and as being the same thing. Dr. J. Collis Browne's Chlorodyne is a totally distinct thing from the spurious compounds called Chlorodyne, the use of which only ends in disappointment and failure.

DR. J. COLLIS BROWNE'S CHLORODYNE.—Vice Chancellor Sir W. Page Wood Stated Publicly in Court that Dr. J. Collin Browne was Undoubtedly the Inventor of Chlorodyne, that the whole story of the defendant was deliberately untrue, and he regretted to say it had been sworn to.—See The Times, July 13th, 1864.

DR. J. COLLIS BROWNE'S CHLORODYNE is a Liquid Medicine, which Assuages Pain of Every Kind, affords a calm, refreshing sleep Without Headache, and Invigorates the Nervous System when exhausted.

DR. J. COLLIS BROWNE'S
CHLORODYNE is the
GREAT SPECIFIC for
CHOLERA, DYSENTERY
DIARRHŒA

The General Board of Health, London, Report that it Acts as a Charm, one dose generally sufficient.

Dr. Gibbon, Army Medical Staff, Calcutta, states:—"Two Doses Completely Cured Me of Diarrhea."

DR. J. COLI.IS BROWNE'S CHLORODYNE rapidly cuts short all attacks of

EPILEPSY, SPASMS, COLIC,

PALPITATION, HYSTERIA

From Symes & Co., Pharmaceutical Chemists, Medical Hall, Simla.— January 5, 1880.

To J. T. Davenport, Esq., 33 Great Russell Street, Bloomsbury, London.

"DEAR SIR,-Have the goodness to furnish us with your best quotations for Dr. J. Collis Browne's Chlorodyne, as, being large buyers, we would much prefer doing business with you direct than through the wholesale houses. We embrace this opportunity of congratulating you upon the wide-spread reputation this justly-esteemed medicine has earned for itself, not only in Hindostan, but all over the East. As a remedy of general utility, we much question whether a better is imported into the country, and we shall be glad to hear of its finding a place in every Anglo-Indian home. The other brands, we are happy to say, are now relegated to the native hazaars, and, judging from their sale, we fancy their sojourn there will be but evanescent. We could multiply instances ad infinitum of the extraordinary efficacy of Dr. Collis Browne's Chlorodyne in Diarrhoea and Dysentery, Spasms, Cramps, Neuralgia, the Vomiting of Pregnancy, and as a general sedative, that have occurred under our personal observation during many years. In Choleraic Diarrhoea, and even in the more terrible forms of Cholera itself, we have witnessed its surprisingly controlling power. We have never used any other form of this medicine than Collis Browne's, from a firm conviction that it is decidedly the best, and also from a sense of duty we owe to the profession and the public, as we are of the opinion that

the substitution of any other than Collis Browne's is a deliberate breach of faith on the part of the chemist to prescriber and patient alike.

We are, sir, faithfully yours,
SYMES & CO.,
Members of the Pharm. Society of
Great Britain, His Excellency the
Viceroy's Chemists.

DR. J. COLLIS BROWNE'S
CHLORODYNE is the
Pure Palliative in

NEURALGIA, GOUT. CANCER,

TOOTHACHE,
RHEUMATISM

From Dr. B. J. Boulton & Co., Horncastle.

"We have made pretty extensive use of Chlorodyne in our practice lately, and look upon it as an excellent direct Sedative and Anti-Spasmodic. It seems to allay pain and irritation in whatever organ, and from whatever cause. It induces a feeling of comfort and quietude not obtainable by any other remedy, and it seems to possess this great advantage over all other Sedatives, that it leaves no unpleasant after effects."

#### MPORTANT CAUTION.

The IMMENSE SALE of this REMEDY has given rise to many UNSCRUPULOUS IMITA. TIONS.

N. B.—EVERY BOTTLE OF GENUINE CHLORODYNE BEARS on the GOVERNMENT STAMP the NAME of the IN-VENTOR,

DR. J. COLLIS BROWNE

SOLD IN BOTTLES, 12., 1/1/d., 2/9. 4/6, by all Chemists.

SOLE MANUFACTURER:

J. T. DAVENPORT, 33. GREAT RUSSELL STREET, W.C.

# BELLEVUE HOSPITAL MEDICAL COLLEGE.

#### CITY OF NEW YORK.

#### SESSIONS OF 1882-83.

THE COLLEGIATE YEAR in this Institution embraces the Regular Winter Session and a Spring Session.

THE REGULAR SESSION will begin on Wednesday, September 20, 1882, and end about the middle of March, During this Session, in addition to four didactic lectures on every weekday except Saturday, two or three hours are daily allotted to clinical instruction. Attendance upon two regular courses of lectures is required for graduation.

THE SPRING SESSION consists chiefly of recitations from Text-Books. This Session begins about the middle of March and continues until the middle of June. During this Session, daily recitations in all the departments are held by a corps of Examiners appointed by the Faculty. Short courses of lectures are given on special subjects, and regular clinics are held in the Hospital and in the College building.

#### Faculty.

ISAAC E TAYLOR, M.D., Emeritus Professor of Obstetrics and diseases of Women and Children, and President of the Paculty FORDYCE BARKER M.D., LL.D., Professor of Clinical Midwifery and Diseases of Women. BENJAMIN W. McCREADY, M.D., Emeritus Professor of Materia Medica and Therapeutics, and Prof. of Clinical Medicine. AUSTIN FLINT, M.D., Professor of the Principles and Practice of Medicine, and Clinical Medicine. W. H. VAN BUREN, M.D., LL.D., Prof. of Principles and Practice of Surgery, and Clinical Surgery. LEWIS A. SAYRE, M.D., Professor of Orthopodic Surgery and Clinical Surgery. ALEXANDER B. MOTT, M.D., Professor of Obstetrics and Diseases of Women and Children, and Clinical Midwirsy. ALSHITH, M.D., Professor of Materia Medica and Therapeutics, and Clinical Medicine. AUSTIN FLINT, Ja., M.D., Professor of Physiology and Physiological Anatomy, and Secretary of the Faculty. JOSEPH D. BRYANT, M.D., Professor of General, Descriptive and Surgical Anatomy. R. OUDEN DOREMUS, M.D., LL.D., Professor of Chemistry and Toxicology. EDWARD G. JANEWAY, M.D., Prof. of Diseases of the Nervous System, and Clin. Medicine.

#### PROFESSORS OF SPECIAL DEPARTMENTS, ETC.

PROFESSORS OF SPECIAL DEPARTMENTS, ETC.

HENRY D. NOYES, M.D., Professor of Ophthalmology and Otology.

J. LEWIS SMITH, M.D., Clinical Professor of Discases of Children.

EDWARD L. KEYES, M.D., Professor of Cutaneou and Genito-Urinary Discases.

JOHN P. GRAY, M.D., LL.D., Professor of Psychological Medicine and Medical Jurisprudence.

FREDERIC S. DENNIS, M.D., M.R.C.S., Professor Adjunct to the Chair of Principles and Practice of Surgery.

WILLIAM H. WELCH, M.D., Professor of Pathological Anatomy and General Pathology.

JOSEPH W. HOWE, M.D., Cinical Professor of Surgery.

LERGY MILTON YALE, M.D., Lecturer Adjunct on Orthopodic Surgery.

BEVERLY ROBINSON, M.D., Lecturer on Clinical Medicine.

FRANK H. BOSWORTH, M.D., Lecturer on Discases of the Throat.

CHARLES A. DOREMUS, M.D., Ph. D., Professor Adjunct to the Chair of Chemistry and Texicology.

WILLIAM H. WELCH, M.D.,

Demonstrators of Anatomy.

#### FACULTY FOR THE SPRING SESSION.

FREDERICK A. CASTLE, M.D., Lecturer on Pharmacology.
WILLIAM H. WELCH, M.D., Lecturer on Pathological Histology.
CHARLES A. DOREMUS, M.D., Ph.D., Lecturer on Animal Chemistry.
T. HERRING BURCHARD, M.D., Lecturer on Surgical Emergencies.
CHARLES S. BULL, M.D., Lecturer on Ophthalmology and Otology.

#### FEES FOR THE REGULAR SESSION.

	THE REGULAR SESSION.
Fees for	Tickets to all the Factorian Citation and Title
NO 1668	tion: I se
	FEES FOR THE SPRING SESSION.
Recitati	lation (Ticket valid for the following Winter)
Dissecti	on (Ticket valid for the following Winter) 500  100 (Ticket valid for the following Winter) 500  1000
. F	or the Annual Circular and Catalana

For the Annual Circular and Catalogue, giving regulations for graduation and other information, address

PROF. AUSTIN FLINT, JR., SBERBEARY BRILLWUR HORNIZAL MUNICAL COLLEGE

# ADHESIVE PLASTER SEABURY & JOHNSON

This article is intended to take the place of the ordinary Emp. Adhesive, on account of its superior quality and cheapness. It is pliable, water-proof, non-irritating, very strong, and extra adhesive. It is not affected by heat or cold, is spread on honest cotton cloth and never cracks or peels off; salicylic acid is incorporated with it, which makes it antiseptic. It is indispensable where strength and firm adhesion are required, as in counter-extension, or in the treatment of a broken clavicle. It has been adopted by the New York, Bellevue, and other large hospitals, and by many of our leading surgeons.

Furnished in rolls 5 yards long, by 14 inches wide

Price by mail, per yard roll, 50 cts. 5 yards 40 cts per yard.

# BELLADONNA PLASTER

IN RUBBER COMBINATION.

Recent analytical tests conducted by Pref. R. O. Doremus, of Bellevue Hospital Med. College, and J. P. Battershall, Ph. D., analytical chemists, New York, to determine the comparative quantities of atropine in Belladonna Plaster, prepared by the different American Recent analytical conductive and the active principle of the active principle

York, to determine the comparative quantities of atrophie in Belladonna Plaster, prepared by the different American manufacturers, disclosed in each case that our article contains a greater proportion of the active principle of Belladonna than any other manufactured. Samples of the various manufactures, including our own, for this test, were procured in open market by the above named chemists themselves. In the preparation of this article, we incorporate the best alcoholic extract of Belladonna only, with the rubber base. It is packed in elegant tin cases, one yard in each case), who coan be forwarded by may to any part of the country.

Price, by mail 'post-paid,' \$1.00.

# BLISTERING PLASTER

Ay (best selected Russian), with the rubber base, which constitutes, we believe, the most reliable cantharidal plaster known. It is superior to the cerate, and other cantharidal preparations, the value of which is frequently greatly impaire by the excessive heat used in preparing them, which volatilizes or drives off an active principle of the fly.

Price, by mail, per yard, \$1.00.

# MUSTARD PLASTER

SEABURY & JOHNSON

IN COTTON CLOTH. Superior to the best French makes; uses not crack or peel off, or tear when wes. Can

ALL THE ABOVE ARTICLES TO BE OBTAINED OF CANADIAN DRUGGISTS AT PRICES MENTIONED.

90

Street,

York.

Samples

sent

no

application

ALWAYS SPECIFY SEABURY & JOHNSON'S PLASTERS.

#### BUY THE BEST

Highly recommended by the Medical Faculty of both America and Eu**rope,** and adopted by the United States Government. More of them Sold than any other Battery in the World.

## McINTOSH COMBINED Galvanic and Faradic Battery.

The first and only Portable Battery ever invented which gives both the Galvanic and Faradic Current; thus combining two distinct batteries in one case.

#### ■No Physician can afford to be without one. ••

This Celebrated Battery is constructed on an improved plan. The zines and carbons are fastened to hard rubber plates in sections of six each, this manner of connecting brings the plates nearer together than in any other battery, thus giving less internal resistance. The rubber plate or cover will not warp or break, and is not affected by the fluid.

The cells are composed of one piece of hard rubber and are made in sections of six each with a drip-cup, thus one section can be handled thied and cleaned as easily and quickly as one cell.

ME INTO SH

COMEINED

GALVANIC & FARADIC BAT TERY

The cells are composed of one piece of hard rubber and are made in sections of six each with a drip-cup, thus one section can be handled emptied and cleaned as easily and quickly as one cell.

The fluid cannot spill or run between the cells, and there is no danger of breaking as with glass cells. The drip-cup is to receive the elements when the battery is not in use. The Faradic coil is fastened to the hard rubber plate or cover. The rubber plate to which the dines and carbons are attached is securely fastened over the cells when not in use, making it impossible for fluid to be spilled in carrying. An extra large cell (with a zinc and carbon element) is alled to the combined batteries for the purpose of producing the Faradic current. This cell gives as much power as is ever needed, and avoids exhausting the current from the galvanic cells.

Our Batteries weigh less, occupy less space, give a current of greater intensity and quantity than any other Battery manufactured. For amplicity of construction they cannot be surpassed, and any person reading our directions will have no trouble in operating them.

This is the only Battery in which the zinc and carbon plates can be kept clean and always in order by simply inising them.

A the metal work is finely nickel plated and highly polished, and every part so put together as to be easily replaced by the operator. We have the most complete line of electrodes yet offered to the profession. We also manufacture various styles of Table and Office Batteries, Bath Apparatus, etc., etc. Our manufacturing facilities are the largest of the kind in America, and we employ none but skilled mechanics, and men of scientific experience.

Our Illustrated Catalogue, giving full description of all our goods, and other valuable information, sent free on application.

Our Illustrated Catalogue, giving full description of all our goods, and other valuable information, sent free on application.

#### McIntosh Galvanic and Faradic Battery Company.

192 & 194 JACKSON STREET, CHICAGO, ILL.

Or, F. GROSS, Chemist, 682 to 690 Craig St., Montreal, And, ELLIOTT & CO., Chemists, 3 Front St., Toronto.

#### WILLIAM SNOWDEN,

Manufacturer and Importer of

## SURGICAL INSTRUMENTS, TRUSSES, OBSTETRICAL FORCEPS. ETC.



SNOWDEN'S PERFECTED BINAURAL STETHOSCOPE.-PRICE \$3.00.

All geruine ones have "WM. SNOWDEN, PHILADELPHIA," stamped on the So.t RubberCup of Bell (F). The Rubber Tubes are free from all woollen or silk coverings, thus avoiding all friction sounds arising from this source.

Established 1821.

No. 7 South Eleventh St., PHILADELPHIA.

#### MEDICAL ELECTRICITY!

#### Flemming's Electro-Medical BATTERIES

Are considered

The BEST in the Market.

Paradic Batteries.
Galvanic " of 10, 20, 30 or 40 cells.
Par and Galv, Batteries combined.
Cautery Batteries.
Stationery Batteries, and all forms of Electrodes on hand. Send for Illustrated Catalogue

OTTO FLEMMING, 729 Arch Street, Philagelphia, Pa.

W, F COLEMAN, M. D., M.R.C.S., Eng.

Formerly Surgeon to Toronto Eye and Ear Infirmery

#### OCULIST and AURIST

to St. John General Public Hospital. Practice limited to

EYE AND EAR.

Office 40 Cobourg Street, St. John, N.B.

# Syr. Hypophos. Co., Fellows.

-CONTAINS-

The Essential Elements to the Animal Organization—Potash and Lime;

The Oxidizing Agents-Iron and Manganese;

The Tonics-Quinine and Strychnine;

AND

The Vitalizing Constituent—Phosphorus,

Combined in the form of Syrup, with SLIGHT ALKALINE REACTION.

LETTER FROM ROBERT W. PARKER, M.R.C.S., Eng., Med. Chir. and Obs. S.: Assist.-Surg. E. Lond. Children's Hospital; Author of "Tracheotomy in Laryngeal Diphtheria."

DEAR SIR-

8 OLD CAVENDISH STREET, CAVENDISH SQUARE, LONDON, W.

I have used your Syrup of Hypophosphites in the Children's Hospital. I find that it is well taken, and consider it an important addition to our Pharmacopæial remedies. Combined either with Glycerine or Cod Liver Oil, it has proved itself an efficacious remedy in Scrofulous Diseases affecting bones or joints.

In the debility which often follows on the exanthemata, and especially in that which follows diphtheria, I have found it a very useful tonic.

I must thank you for the present of the Syrup to the Hospital.

Yours faithfully,

Mr. Fellows.

ROBERT WM. PARKER.

Each Bottle of FELLOW'S HYPOPHOSPHITES contains over 100 doses.

## Prepared by JAMES I. FELLOWS, Chemist.

#### PRINCIPAL OFFICES:

ST. ANTOINE STREET,

MONTREAL, CANADA.

48 VESEY STREET,

NEW YORK, U.S.

8 SNOW HILL, HOLBORN VIADUCT, LONDON.

Pamphlet sent to Physicians on application.

In corresponding with advertisers, please mention the CANADA LANCET.

# QUINQUINIA.

Manufactured by the Charles T. White Co., New York.

The Alkaloids of Cinchona Bark before Isolation — Fifteen per cent. of Quinia; fifteen per cent. Quinidia; fifteen per cent. Cinchonidia; twenty-five'per cent. Cinchonia; and thirty per cent. of Chinoidine (purified Alkaloid).

#### ELIXIR QUINQUINIA,

(One Grain in each Fluid Drachm.)

#### COMPRESSED TABLETS OF QUINQUINIA,

(In two and Five Grain Tablets.)

#### ELIXIR QUINQUINIA, IRON AND STRYCHNIA.

(One Grain Quinquinia, Two Grains Iron, One-sixtieth Grain Strychnia in each Drachm.)

Manufactured by JOHN WYETH & BROTHER. Philadelphia.

We ask the lattention of physicians to this natural combination of the alkaloids of Cinchona Bark, having satisfied ourselves, that it actually possesses the properties and advantages claimed by CHARLES T. WHITE & Co., the chemists who manufacture it, and brought it to the notice of medical men. It has been long used in hospital, dispensary, and private practice, with uniformly good results, the pamphlet they issue giving many testimonials to that effect, from leading physicians, in the United States. The experience of these physicians, whose published statements, in regard to its antiperiodic and tonic effects are so satisfactory, is daily confirmed by letters received from others, who have tested it more recently. In addition to the data given by them, we have received from our representatives, who come into personal contact with so many doctors all over the United States, most convincing proofs of the admirable therapeutic results, arising from its administration, the claim being urged positively, that, grain for grain, it is as efficient as Sulphate of Quinine, with the advantages of not being nearly so apt to induce cerebral excitement, and, of proving more lasting in its antiperiodic influence, a superiority always claimed for the mixed alkaloids and the bark over the single salt, and, we believe, deservedly. So confident are we of the great value of Quinquinia as manufactured by this firm, that we have secured their entire product, believing that as soon as its merits are generally known, it will be preferred in a large majority of cases to Sulphate of Quinine or Cinchonidia, being, at least, their equal in therapeutic value, with the important advantage, that we shall be able to supply it at a much less cost. Implicit reliance can be placed on its always being furnished of exact strength and uniform quality by the chemists who prepare it, the entire line of chemicals they manufacture being unexcelled—rarely, indeed, equalled—by the products of any laboratory in the world. We shall be glad to send their pamphlet, giving full details of clinical reports, etc., etc., and sufficient of the compressed Tablets of Quinquinia, to test their merits by actual use, to any physician who may desire them. As we are unable to send the Elixir by mail, we will take pleasure in sending by express a sample of either, with printed matter, etc., to physicians who will pay charges.

# JOHN WYETH & BRO., PHILADELPHIA.

Perry Davis & Son & Lawrence, Montreal,

General Agents for the Dominion of Canada.

# Puttner's Emulsion of Cod Liver

WITH HYPOPHOSPHITES OF LIME AND SOCA, PANCREATINE, &c.,

PREPARED AFTER THE FORMULA OF

## C. E. PUTTNER, Ph. M., Instructor of Pharmacy, Halifax College.

PUTTNER'S EMULSION was awar led First Diploma at the Provincial Exhibition held at Halifax, in 188t.

Over 13,000 bottles were sold in Canada alone during September and October, 1882, chiefly prescribed through Physicians; and over 500 gallons were used in the General Hospitals and Dispensary at Halifax during the year 1882.

The leading Physicians through ut the Dominion are prescribing PUTTNER'S EMULSION, and speak very highly of its merits as pharmaceutical preparation. No further proof of this is needed than a perusat of the following testimonials:

MR. C. E. PUTTNER has shown me the composition of the preparation sold under the name of "Puttner's Emulsion of Cod Liver Oil and Hypophosphites." I believe the combination to be good and well suited for persons suffering from some of the diseases of the lungs and digestive organs. I think it will also be found very useful in cases where the nervous system is impaired in tone and debilitated.

HALIPAX, N.S.

D. McN. PARKER, M.D., Consulting Physician P. & C. Hospital.

#### MEDICAL STAFF HALIFAX DISPENSARY.

We, the undersigned physicians, attached to the Halifax Dispensary We, the undersigned physicians, attached to the Halifax Dispensary whose names are appended to this certificate, having had frequent occasion to prescribe "Puttner's Emulsion of Cod-Liver Oil, Hypophosphites, &c,," have much pleasure in stating that we have every reason to be satisfied with the results from its use, having found it not only an efficient and reliable remedy, but also one which could be taken without any of the disagreeable effects which so frequently follow the use of Cod Liver Oil.

THOS. TRENAMAN, M.D., Visiting Surgeon.
CHAS. D. RIGBY, M.D., Surgeon.
ARCHD. LAWSIN, M.D., &c., Surgeon.
D. A. CAMPBELL, M.D., Diseases of Women and Children.
J. VENABLES, M.D., Visiting Physician.
H. P. CLAY, M.D., Visiting Surgeon.

DEAR Sirs.—I prescribe your "Emulsion of Cod-Liver Oil with Hypophosphites" largely in my practice with most gratifying results. You may use my opinion in any way you desire. I cannot speak too highly of your preparation.

Yours truly, J. F. T. JENKINS, M.D., C. M.

MONTERAL, April 25th, 1882.

Messrs. The Puttner Emulsion Co.:

Dear Sirs,—I have used your Emulsion extensively during the past four years, and have much pleasure in adding my testimony as to its e cacy. We had here last summer numerous cases of Whooping Cough and Scarlet Fever. I found the Imulsion answer admirably when the acute symptoms had subsided, in very many instances. In most wasting disorders, especially those peculiar to children, your Emulsion has tendered me good service, being pleasant to the taste, and no feeling of nausea following its administration. It seldom fails to give good results, and I prefer it to any other preparation of the kind.

I am, yours respectfully,

J. F. BRINE, M.D.

PORT HILL, P.E.I., April 7th, 1882.

\*\*The Physicians of Ontario informed your agent, who has lately interviewed them, that one great advantage Puttner's Emulsion holds over all others is that it is easily digested, and their delicate patients after rejecting all other Emulsions can retain Puttner's SOLD EVERYWHERE, PRICE 50 CENTS.

PUTTNER EMULSION CO.'Y, 86 and 88 Upper Water St., HALIFAX, N. S.

#### PRIVATE TREATMENT OF OPIUM HABITUES

#### Dr. J. B. MATTISON.

Continues to receive cases of Opium Habituation at his residence, 185 Livingston Street, Brooklyn N.Y., to whom he devotes his special professional attention. Number limited—four—and select. None but opium habitués admitted. Advantages: handsomely furnished apartments, desirable privacy, a liberal cuisine, cheerful social surroundings, and personal professional attention based upon several years' experience in the management of this disease. Details on application.

#### DR. R. A. REEVE

MAY BE CONSULTED AT THE

# TECUMSEH HOUSE, LONDON

On the First Saturday of every month.

Residence and Office, 22 Shuter, St., Toronto.

#### PRACTICE FOR SALE.

A WELL ESTABLISHED PRACTICE in a Flourishing Village, in Western Ontario, on a line of Railway, together with Drug Business, for Sale on reasonable terms. Practice worth \$3,000 per annum. Satisfactory reasons for agiling. For address apply to the Camada Lancer Office, Toronto.

#### D. W. KOLBE & SON.

Manufacturers of SURGICAL and ORTHOPÆDICAL INSTRU-MENTS, ARTIFICIAL LIMBS, TRUSSES, ABDOMINAL SUPPORTERS, ELASTIC STCCKINGS, &c.

#### 1207 ARCH STREET, PHILADELPHIA

Late of 15 S. Ninth St.

CATALOGUE LIST FREE ON APPLICATION.

#### MEDICAL DEPARTMENT

OF THE

# Western University. LONDON, ONT.

Lectures will commence on October 3rd, 1882. For full information or copies of the Announcement of the Faculty of Medicine, apply to

#### Dr. JNO. A. STEVENSON,

York St. London, Ont.

# Grimault & Co.'s Pharmaceutical Products,

Prepared with scrupulous care under the immediate supervision of a practical chemist, at their model laboratory at Neuilly, near Paris.

Offices and salesrooms, No. 8 Rue Vivienne, Paris.

The attention of the medical profession is directed to a few leading products:

#### Dusart's Syrup and Wine of Lacto-Phosphate of Lime

The these preparations phosphate of lime is presented in the combination in which it exists in the stomach, after it has been acted upon by the gastric fluid. They are especially adapted, and have been used with great success in Rachitic and Scrojidous Affections in children; the Languar caused by too rapid growth and development in youth; the Dobblity attendant upon old age; Weukness in Females, caused by the nursing of children; Slow Convalencenc; certain forms of Dyspepsia, caused by the low vitality of the system. In cases of Fractures their use has been found to cause a more rapid permatent of the Callus, and in cases of wounds, the cicatrization has been norse prompt, while its administration to children facilitates the general development, and especially the process of Ossification and Dentition.

Dassart's work on the Physiological and Therapeutic Action of Phosphate of Lime," will be sent free on application to Messrs. Sugden

#### CHAPOTEAUT'S PEPSICAL PEPTONES.

These Peptones, prepared with great care, contain only Beef digested and rendered assimilable by a pepcin always titrated and regular, extracted from the stomach of the sheep, digesting 700 to 800 times its weight of fibrine, and which cannot be found in commerce. They possess a great alimentary power and give to the digestive organs an intense nutritive action. They must not be confounded with other Peptones prepared either with rennet of sheep or with pancreas of Pork, and containing a product coming more from the digestion of the mucous glands than from the meat.

These Preparations are sold in three forms:

#### IST. CHAPOTEAUT'S PEPSICAL PEPTONE POWDER.

This has only the taste of Meat and offers the advantage of being able to be taken with the first spoon of soup. It is soluble in water, bouillion, or wine. Each teaspoonful represents about 4 grammes of Peptone, or 21 to 22 grammes of Beef, entirely digested and assimilable. Each bottle contains 30 grammes of Peptone, representing 160 to 165 grammes of Beef, and sufficient for the nourishment of an adult.

#### 2nd. CHAPOTEAUT'S PEPSICAL PEPTONE CONSERVE.

This article is a neutral, aromatic liquid, and keeps well. Each teaspoonful represents double of its weight of Beef, and is taken either pure or in soup, wine, jellies, or syrup, and also under the form of alimentary injections.

#### 3rd. CHAPOTEAUT'S PEPSICAL PEPTONE WINE.

Each small wine-glass contains the Pepsical Peptone of 10 grammes of Beef. It has a very agreeable taste, and constitutes an excellent aliment, which the patient and children accept with pleasure. It is taken at the beginning of meals, in doses of one or two small wine-glasses.

#### MODIZED SYRUP OF HORSE RADISH.

Being an intimate combination of Iodine with the juice of the antiscorbutic plants Lepidium Communis, Cochleria Armorica and Cochleria Officinalis, so well combined according to Claude Bernard's process that it is insensible to the reaction of starch.

Our Syrup has replaced in the practice of a great many leading physicians Cod-Liver Oil, and most of the iodized preparations. It has been employed mostly in diseases of the *Lymphatics*, Scrofula, Obstruction of the Glands, Rickets, eruptions, diseases of the skin, and in fact all ailments caused by a defect or acridness of the blood. It is depurative, and at the same time a strengthener and a tonic.

Drs. Bazin, Cazenave, Devergie, of the Hospital St. Louis, prescribe it in all diseases of the skin, with or without syphilitic origin. Drs. Favrot, Ricord, and other syphilographists, consider it the most powerful depurative, as well as the surest, in old syphilitic affections, and never impairing the constitution already weakened by disease or by the effects of mercury.

#### **GUARANA POWDER.**

This substance is the resinous powder of the fruit of the "Paulinia Sorbilis," gathered by Guarana Indians in Uruguay. Taken to the dose of thirty grains (dose of each of our packages) in a glass of water with sugar, it is a sovereign remedy for Hemicrania (megrim), Headaches and Neuralgia.

The balsamic and astringent properties of this plant have caused it to be extensively used in general practice, and with great success, as a remedy for diarrhoea and dysentery—the dose then being two or three powders a day, that is to say, from sixty to ninety grains daily.

#### MIDY'S ESSENCE OF SANTAL.—(Prepared by a first-class Chemist.)

The essence of **Santal** is employed with success in the place of copaiba and cubebs. It is inoffensive even in the largest dose. At the end of 48 hours its use causes complete relief, and the discharge is reduced to a serous oozing whatever may be the color or abundance of the secretion. Its use occasions neither indigestion, eructations, nor diarrhoea, and the urine does not exhibit any odor.

Midy's Santal is chemically pure. It is put up in the form of small round capsules, and taken in the dose of so to 12 capsules per day, and gradually diminished according as the discharge is lessened.

Agents for Canada: Messrs. H. Sugden Evans & Co., Montreal.

Toronto Agency, J. H. PEARCE & Co., 23 Front St., West.

# LACTOPEPTINE

### AS A DIGESTIVE AGENT.

Certificate of Composition and Properties of Lactopeptine by Professor ATTFIELD, Ph.D., F.R.S., F.L.C., F.C.S., Professor of Practical Chemistry to the Pharmaceutical Society of Great Britain.

Lactopeptine having been prescribed for some of my friends during the peat five years—apparently wit very satisfactory results—its formula, which is stated on the bottles, and its general character, have become well known to preparation on the large scale, to take samples of its ingredients from large times and examine them and also mix them myss.ff, and to prepare Lactopeptine from ingredients made under my own direction, doing all this with the object of certifying that Lactopeptine is what its maker professes it to be, and that its ingredients are in quality the best that can be obtained. This I have substance termed Lactopeptine is a mixture of the three chief agents which is a skiffully prepared combination of meat-converting fat-converting, and that are always present in the healthy atomach; all being disseminated in an appropriate vehicle, namely, powdered sugar of milk. The acids used at the factory—lactic and hydrochloris—are the best to be met with and are perpure; the powder known as "disatase" or staron-digesting (bracia) materials, as well as the pancreatin," or fat-digesting instrudent, and says present in the meature of the perpure is much superior to that ordinarily used in medicine. Indeed, as regards this chief ingredient, are as good as any I can prepare; while the pepsin is much superior to that ordinarily used in medicine. Indeed, as regards this chief ingredient, pepsin, I have only met with one European or American specimen equal to that used by the manufacturer of Lactopeptine. A perfectly parallel series of experiments showed that any given weight of acidified pepsin, alone, at first the same pepsin. Sooner or later, however, the action of the Lactopeptine vertakes and outstrips that of pepsin alone, due, no doubt, to the meat-digesting as well as the fat-digesting power of the pancreatin contained in the same pepsin. Sooner or later, however, the action of the Lactopeptine series acts somewhat more rapidly than Lactopeptine is a most valuable digesting agents of digestion that act upon

LACTOPEPTINE contains all the agents of digestion that act upon food, from mastication to its conversion into chyle, thus combining all the principles required to promote a Healthy Digestion.

One of its chief features (and the one which has gained it a preference over all digestive preparations) is, that it precisely represents in composition the natural digestive juices of the stomach, pancreas and salivary glands, and will therefore readily dissolve all foods necessary to the recuperation of the human FORMULA OF LACTOPEPTINE:

#### Sugar of Milk.....40 ounces. Pepsin..... 8 ounces. Pancreatine..... 6 ounces.

Each Bottle contains 1 ounce 48 ten-grain Doses

LACTOPEPTINE.

PRICE, \$1.00. Lastopeptine contains the five active agents of digestion—Pepsin, Ptya-lin, Pancreatine, Lacric Acid and Hydrochloric Acid—combined in the same proportion as they exist in

the same proportion as they exist in the human system, I dr. will digest from 8 to 10 exe. of cither albumen, florin, cassine or gelatine r emulsionize 16 exe, of oad liver oil and convert 4 exe. of starch into glucose. Lactopeptine will be fund far superior to all other remedies for Dyspessia and kindred diseases.

Also marticularly indicated in

Also particularly Indicated In Anomia, General Debility, Chronie Diarrhosa, Constipation, Headache and deprased condition of the blood

and depressed condition of the bloom resulting from imperfect digestion. THE NAW YORK Pharmacal ASSOCIATION. CARADA HEAVIEL H. P. GINGORNE 10 Culture St., Toronto.

Veg. Ptyalin or Diastase......4 drachms. 

LACTOPEPTINE is sold entirely by Physicians' Prescriptions, and its almost universal adoption by physicians is the strongest guarantee we can give that its therapeutic value has been most thoroughly

The undersigned having tested LACTOPEPTINE recommend it to the profession.

ALFRED F. A. KING, M.D., Washington, D. C. | ALFRED L. LOOMIS, M.D., Prof. of Pathology and

Prof. of Obstetrics, University of Vermont.

D. W. YANDELL, M.D., Prof. of the Science and Art of Surg. and Clinical Surg., University of Louisville, Ky.

L. P. YANDELL, M.D., Prof. of Clin. Med., Diseases of Children, and Dermatology, University of Louis-

ROBT. BATTEY, M.D., Rome, Ga., Emeritus Prof. of Obstetrics, Atlanta Med. College, Ex-Pres. Med. Association of Ga.

CLAUDE H. MASTIN, M.D., LL.D., Mobile, Ala. PROF. H. C. BARTLETT, Ph.D., F.C.S., London, England.

Practice of Med., University of the city of New

SAMUEL R. PERCY, M.D., Prof. Materia Medica, New York Medical College.

F. LE ROY SATTERLEE, M.D., Ph.D., Professor Chem., Mat. Med. and Therap. in N. Y. Col. of Dent.; Prof. Chem. and Hyg. in Am. Vet. Col., etc.

JAS. AITKIN MEIGS, M. D., Philadelphia, Pa., Prof. of the Institutes of Med. and Med. Juris.

Froj. of the Linkings of Alexander Med. College; Phy. to Penn. Hospital.

W. W. DAWSON, M.D., Cincinnati, Ohio, Prof. Prin. and Prac. Surg., Med. Col. of Ohio; Surg. to Good Samaritan Hospital.

PROF. JOHN ATTFIELD, Ph.D., F.R.S., F.C.S., London, Eng.

For further particular concerning Lactopeptine, the attention of the Profession is respectfully directed to our 32-page Pamphlet, which will be sent on application.

MANUFACTURED BY THE N. Y. PHARMACAL ASSOCIATION, NEW YORK. GANADA BRANCH:-H. P. GISBORNE, 10 COLBOINE ST. TORONTO.

# for ointments, it has given very g Bronze Medal and Diploma Awarded by the American Institute for 1874. base for it great As a bagives it mention i rancid ion for many of the uses mentioned. ancidity or liability to become rancid great value, and deserving of special preparation for i article freedom 3 5 whilst .5 bodies. atisfaction,

7

fatty 1

Brouze Meda

by { ISADOR WALZ, } Chemist

#### VASELINE GELATUM **PETROLEI**

GRAND MEDAL at the Philadelphia Exposition, 1876. SILVER MEDAL at the Paris Exposition, 1878. MEDAL OF PROGRESS by the American Institute, 1880.

The attention of physicians, druggists and hospitals, is called to this article, and to the fact that it is favourably regarded and extensively used in the United States, on the continent and in England, by the profession and pharmacista as a base for

#### OINTMENTS. CERATES.

As a dressing for WOUNDS, CUTS, BRUISES, BURNS. SPRAINS, PILES, RHEUMATISM. SKIN DISEASES, CATARRH, SORES or ERUPTIVE DISEASES, and all contused and inflamed surfaces, it is not equalled by any known substance.

In the treatment of COUGHS, COLDS, CROUP, DIPHTHERIA, and of THROAT and CHEST complaints. the best results are obtained.

#### One Pound Cans, 60cts. Five Pound Cans. \$1.50.

#### Extract from Report of Dr. Galezowski, the distinguished French Oculist.

"Vaseline is the best pharmaceutical preparation in the making of Ointments, as it is completely neutral and unchangeable. I saw it used for the first time in London by Dr. Lanson. I then procured the 'Vaseline' myself, and have experimented with it for four months on over one thousand patients, and I must declare that the knowledge acquired by practice has surpassed my expectations by far. \* \* \* I have also prepared large quantities of eye ointments with 'Vaseline,' and have employed them on numerous maladies with very great success, and I can affirm that 'Vaseline' is very precious in ocular therapeutica, and must replace all the ointments in use at the present time. \* \*

"In conclusion, on account of its unalterability and its great affinity for perfumes, I believe that 'Vaseline' merits the attention of the scientific and industrial world."

#### DR. REUSCHE, of Hamburg (translation) says:

- " In six cases of small-pox I have used Vaseline with eminent success-of variola vera—a boy sixteen years old, not vaccinated.
- "It developed the disease rapidly, and shortened considerably the juration of it—the time varying from seven to twenty days, the latter period for the most set our case only.
- "While the application of Vaseline was regularly renewed, all inflammation and fever were kept off, and none of the patients, at any time, suffered any pain or great inconvenience, whereas, if neglected, the patient would become irritable and feverish.
  - "Applied internally, it removed the small-poz in the mouth and throat in a few days.
- "A few scars remained in only one case, but the patient will outgrow these, as they are very slight."

#### From the LONDON LANCET, Jan'y 5th, 1878:

"We have before noticed this preparation of petroleum in terms of warm praise. It is of the consistency of butter, is perfectly free from odor, and does not become rancid. We have now before us several new preparations made from it, which are so useful as to call for remark. They are a pomade, a cold oream, and a camphor ice, all of excellent quality. We have tried all of them with most satisfactory results, having found them greatly superior to the prepara-

uperior to E | | | Ointmenta, etc., American ğ ş Medicinal and profession, 800 Bhods and

4

(NEWTON SQUIRES, F. W. HUNT, & B. PERCY, M.D.

We manufacture the following Standard Cintments, according to the United States Pharmacoposia, using Vaseline as a base instead of lard :

Cerat.: Plumbi Sub-acetatis (Goulards Cerate) ..... Cerat.: Simplex.

We recommend them as vastly superior to anything in use. PRICE 75 CTS. PER POUND. NO CHARGE FOR JARS. Send

## Chesebrough Manufacturing Company, New York.

No 249 NOTRE DAME STREET, MONTREAL.

Pomade Vaseline, Vaseline Cold Cream, Vaseline Camphor Ice, and Vaseline Tellet Soup, are all exquisite toilet articles made from pure Vaseline, and excel all similar ones.

# FINE PHARMACEUTICAL PRODUCTS

# PARKE, DAVIS & CO.,

DETROIT., MICH, U. S. A.

NEW YORK: 60 Maiden Lane and 21 Liberty St.

CANADIAN DEPOT: T. Milburn & Co., Toronto, Ont.

Standard pharmaceutical preparations of the United States and foreign Pharmacopæias, and non-officinal preparations of large variety. Of the latter class we make a specialty of Fluid Extracts, prepared frem new and rare drugs from various parts of the world.

FLUID AND SOLID EXTRACTS. SUGAR AND GELATINE COATED PILLS. ELIXIRS, WINES, SYRUPS.

RESINOIDS AND CONCENTRATIONS. EMPTY GELATINE CAPSULES. SOFT FILLED CAPSULES.

#### NEW DRUGS.

#### FLUID EXTRACTS.

Aceitillo Bark. Adrue. Ailanthus Glandulosa. Alligator Pear Seeds. Alstonia Constricta, True. Anagallis Arvensis. Areca Nuts. Bamboo Briar Root. Baycuru Root. Bearsfoot. Berberis Aquifolium. Black Haw. Blood Flower. Poldo Leaves. Calisornia Fever Bush. California Laurel. Carnauba Root. Caroba Leaves. Cascara Amarga. Cascara Sagrada. Cedron Seed. Cereus Bonplandii. Cereus Grandiflorus.

Cereus McDonaldii. Cheken. Chewstick. Coca Leaves. Cockle Burr. Cocolmecan. Corn Silk. Coto Bark. Damiana. Dita Bark. Dubosia Leaves. Elephant's Foot. Ephedra Antisyphilitica. Eucalyptus Globulus. Evening Primrose. Ginger, Mexican. Grindelia Robusta. Grindelia Squarrosa. Guaco Leaves. Guarana. Helianthella. Honduras Bark.

Horsemint.

Ironwood. Jaborandi. Jamaica Dogwood. Jamaica l'imento Leaves. Judas Tree. luriballi. Kamala. Kava Kava. Kooso Flowers. Lily of the Valley Flowers. Lily of the Valley Root. Manaca. Mango Bark. Mango Fruit. Manzanita Leaves. Mercury Weed. Mistletoe. Musk Root. Paraguay Tea. Pulsatilla. Quebracho Bark. Quinine Flower. Khus Aromatica.

Sabbatia Campestris. Sandal Wood, Sarracenia Flava. Sassy Bark. Saw Palmetto. Shepherd's Purse. Sierra Salvia. Stylosanthes. Sundew. Thapsia Garganica. Tomato. Tonga. Urechites Suberecta. Ustilago Maidis. Vaccinum Crassifolium. Vervain, White. Wild Bergamot. Yerba Buena. Yerba Del Manza. Yerba Del Polo. Yerba Reuma, Yerba Santa. Zoapatle.

#### SUGAR COATED PILLS.

Our list of Sugar Coated Pills of the United States and British Pharmacopeias, comprises most of the officinal and popular formulae known to the profession, to which we have added seve at new and valuable combinations. Our pills are made entirely by hand, from the purest materials, and are sugar and gelatine coated by the latest and most approved processes. For solubility, regularity of shape, and beauty of finish, they are excelled by none.

IMPORTANT.—Our pills being coated while the mass is yet soft, will remain so for years. To be convinced of their extraordinary solubility, it is only necessary to open a few of them—for instance, quinine, chinchonidia, or blue pills, all of which are usually found in the market hard and insoluble. Note also the rapidity with which the coating is dissolved in the saliva.

#### GELATINE PHARMACEUTICALS.

One of the greatest improvements of molern pharmacy is the use of Gelatine in various forms to render medicines more sightly, and to disguise their nauseous taste. This has given or gin to the Gelatine Costed Pill—a full line of which, of similar formula to our sug r-coated pills, will be found on our list—and also to the Hard, and the Soft Gelatine Costules. We are dispensing Hard Capsules, empty and filled. The Soft Elastic Capsules, however, are, from the nature of their formation, always filled before leaving our laboratory. These Capsules are so soft and elastic that their walls may be brought into juxcaposition, and yet they will regain their original shape and size when the pressure is removed. This property renders them very easy of deglutition, and they will slip down like an oyster or the yolk of an egg, though the largest of them have a capacity of half a fluid ounce.

#### SPECIALTIES.

Warburg's Tincture. Solution of Sclerotic Acid. Nitrite of Amyl Pearls. Sanguis Bovinus Exsiccatus. Liquor Acidi Phosphorici. Liquor Acidi Phosphorici Comp. Soluble Elastic Capsules.

Liquor Ergotæ Purificatus. Chlor-Anodyne. Tonga. Hoang-Nan. Menthol. Chaulmoogra Oil. Gurjun Balsam.

Goa Powder. Crude Petroleum Mass. Chian Turpentine. Concentrated Ext. Witch Hazel. M rure or Mercurio Vegetal. Sugar Test Flasks. Empty Gelatine Capsules.