


# CANADIAN HIGH COMMISSION

SECTORAL ANALYSIS - BRUNEI AGRICULTURE/FISHERIES/FOOD INDUSTRY

March 1990



SRI International Southeast Asia & South Pacific Regional Headquarters

Project #7895

Dept. of External Affairs Min. des Affaires extérieures

AVS 7 1995

RETURN TO DEPARTMENTAL LIBRARY
RETOURNER A LA BIBLIOTHEQUE DU MINISTERE



333 Ravenswood Ave. ● Menlo Park, California 94025 (415) 326-6200 ● Cable: SRI INTL MPK Telex: 344-486 ● Fax: (415) 326-5512

65 Chulia Street ● #28-04, OCBC Centre, Singapore 0104 ● Tel: 5343331 Telex: RS 55272 SRISEA ● Fax: 5326447

anatia ismata suo ide?
senionette senione deb enia

Sell 2 872

# SECTORAL ANALYSIS - BRUNEI AGRICULTURE/FISHERIES/FOOD INDUSTRY

# CONTENTS

This report covers the following topics:


Background	Page
- Directional Emphasis of Sector	1
- Economic Overview	2
- Current Situation	4
- Future Trends	7
Competitor Analysis	
- Key Participants in the Food Industry	8
- Key Participants in Agricultural Equipment	9
- Key Customers in the Food Sector	9
- Current Marketing Trends	9
Industry Incentives and Regulations	
- Government Regulations	. 10
- Local Preference Policy	10

# Appendices

- Key Business and Government Contacts
- Other Tax Incentives Administered by the Economic Development Board
- List of Brunei Food Manufacturers
- List of Major Importers
- List of Brunel Agriculture and Livestock Producers
- List of Agricultural Services
- Imports of Food Products into Brunei by Commodity Item (B\$'000)

SRI International
Southeast Asia & South Pacific
Regional Headquarters

The Canadian High Commission in Singapore, Commercial Section, commissioned SRI International to prepare this sectoral analysis overview. This report is designed to help Canadian organizations meet their initial information needs regarding participation in this sector in Brunei. The information presented is believed to be accurate and from sources SRI believes to be reliable. Readers are urged to verify pertinent information before committing resources.



# BACKGROUND

# DIRECTIONAL EMPHASIS OF SECTOR

The Brunei government is moving towards a national policy of economic diversification to reduce the country's dependence on oil export revenues. The Economic Development Board (EDB), the Ministry of Development and the Ministry of Industry and Primary Resources are encouraging local, joint venture, and overseas companies to participate in national development projects.

The Ministry of Development which oversees the Department of Agriculture and the Department of Fisheries is promoting investments in agrotechnology and acquaculture. Because only 15% of Brunei's land is under cultivation and manpower resources are limited, the government is seeking high technology projects which will provide greater agricultural and fishing production output than traditional methods. The 5th Development Plan (1986-1990) target is 30% self sufficiency for all agricultural goods. Currently, local production meets about 40% of the total demand for poultry, 90% for eggs and 70% for fresh fish.

In the area of agriculture, the Department sponsors the Young Farmers Scheme, an incentive program to encourage young adults to enter agriculture, and the model farms program. The Sinuat Agricultural Training Center, established in 1978, offers two year courses in a range of subjects including agricultural training, irrigation systems technology, fruit and vegetable development, as well as advisory and support services for farmers. The importance of these programs to national development will mean greater opportunities for Canadians to provide agriculture technical services and equipment needs.

The Kilanas Agricultural Research Center is actively developing the technology for padi planting, indoor mushroom farming, hydrophonics, and tissue culture projects.

To reduce the country's dependence on imported foodstuffs, the government encourages foreign participation in these investment areas and others:

- Irrigation systems
- Rice production technology
- Crop mechanization equipment (e.g. ground and helicopter equipment for chemical spraying)
- Cattle and goat herd development
- Agricultural technical training and assistance programs

The Department of Fisheries aims to modernize and upgrade the technology for fish/crustacean cultivation, breeding, and processing.

Brunei's fishing limit extends to 320 kilometers and currently is confined to local activity only. The most productive areas are found about 20 miles out from shore within water less than 25 fathoms in depth. The 1985 Demersal Resource Appraisal Program estimates that these grounds have the potential to yield 9,500 tons annually of demersal fish of which 80% will be marketable.

Much off-shore area remains unexploited for fishing. Potential growth areas for Canadian investment include:

- · Fresh fish hatchery/giant prawn farm technology and apparatus
- · Artificial reefs
- · Fisherman training and assistance programs
- · Trawling industry

The government is also encouraging foreign participation in projects to process high value added fish, crop and livestock products for human consumption.

# BAGKGROUND ...

### ECONOMIC OVERVIEW

### Processed Foods

Brunei imports 90% of its food requirements. Currently, local food production is limited to a few bakeries, a cracker factory and several dairy goods producers.

The major food categories imported include:

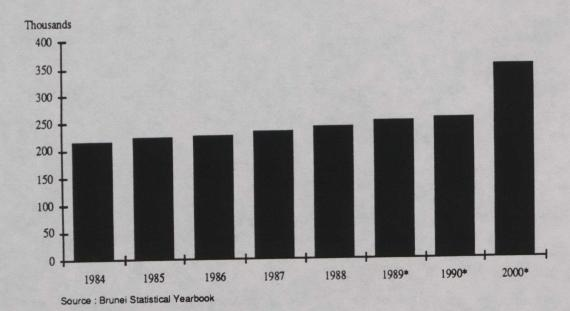
- meat products
- · dairy products
- · fish and marine products
- · vegetables and fruits
- beverages

In view of the range and diversity of food products, only retailed packed products as opposed to bulk commodities are included in this analysis.

Retail-packed products refer to products in processed or packaged states such as those that are fresh, chilled, frozen, canned, or preserved (dried, smoked, brined, etc.).

Demand for food products is expected to increase in proportion to the projected increase in population to increase (353,000 by 2000).

### TREND IN BRUNEI POPULATION (1984-2000)



<sup>\*</sup> Estimates. Growth rate is CAGR (Compounded Annual Growth Rate)

### ECONOMIC OVERVIEW ...

### Agriculture and Fisheries

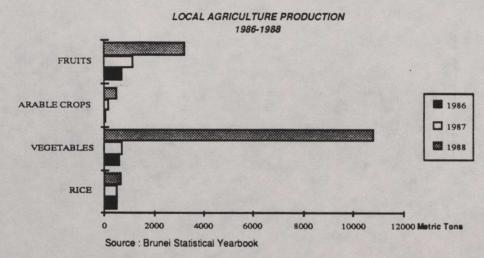
Of the Ministry of Development's 1988 budget, a total outlay of B\$6.2 million (C\$1: B\$1.57), the Department of Agriculture received B\$40 million, and Fisheries, B\$4.5 million.

To date, Brunei imports approximately 80% of its rice consumed annually (20,000 tons) from Thailand. A 1,000 acre Kampong Wasan pilot project (B\$7 million) is expected to help Brunei achieve 30% self-sufficiency in rice production in 1990.

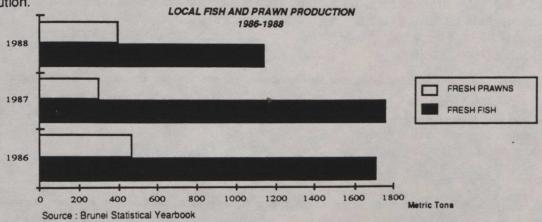
A Brunei government-owned 5,793 square kilometer Willeroo cattle station in Australia's Northern Territory supplies approximately 38% of the country's 8,100 imported cattle per year.

The 5th Development Plan projects undertaken to upgrade the agricultural infrastructure include :

- The Kampong Batang Mitus project (B\$1 million) produces 14-25 buffalo a year
- The B\$1 million Kampong Mentri hatchery produces 3.2 million chicks per year
- A chicken and beef abattoir (B\$8 million at Kampong Mulaut slaughters 3,600 birds and 25 animals a day
- An irrigation system (B\$270,000) to be completed by March 1990



For the fishing sector, a fisheries center and a landing complex with handling facilities, ice plant, and quality control infrastructure in Muara and Kuala Belait were constructed to upgrade marketing and distribution.




### **CURRENT SITUATION**

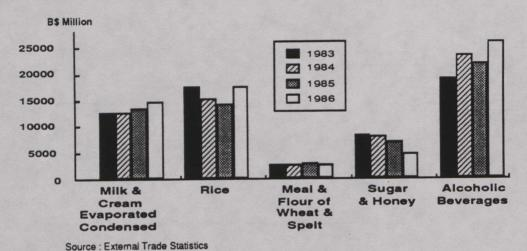
The market size for imported food products and live animals in 1987 was approximately B\$221 million. This represents a 13% growth from B\$196 million in 1985.

DOMESTIC MARKET FOR FOOD PRODUCTS (B\$ MILLION)					
	1987*	1986	1985	1984	
Imports	220	209	196	204	
Exports (include re-exports)	17	17	10	8	

Source : Brunei Statistical Yearbook \*estimates

Of total food imports amounting to B\$221 million in 1987, beverage imports accounted for the largest share (29%), meats and fruits and vegetables each had a 25% share, and marine products had the smallest share (9%).





### **Demand for Meat Products**

Of the 20 major categories of imported meats, chicken, other poultry and poultry by-products constitute the bulk of meat imports. Total imports for 1987 totalled B\$43 million. Islamic law requires all meats to be halal (slaughtered in accordance with Islamic guidelines), and restricts the consumption of pork. A large percentage of frozen meat is shipped to Singapore for packaging, then forwarded to Brunei.

Meat Products	% Total '86 Meat Imports	Major Country Supplier		
Chicken killed, fresh, chilled, frozen	43	USA		67%
Beef and veal fresh chilled frozen	8	Australia		64%
Day old chicks /ducklings	5	Singapore		66%
Other poultry meat	3	USA		46%
Assorted meat preps canned	7	Singapore		36%

BAGKGROUND ...

# GURRENT SITUATION ...

# Demand for Dairy Products

Items under this category include dairy products and eggs. The major imports listed below account for 77% of total dairy imports. In 1987, dairy product imports were B\$19.4 million. Major suppliers are Singapore, Malaysia and Australia.

Dairy Products  Milk/ creams in powder, granules more than 1.5% fat	% Total '86 Imports	Major Country Supplier		
Milk/ creams in powder, granules more than 1.5% fat	31	Malaysia		55%
Milk other than powder skimmed milk less than 5% fat	10	Denmark		38%
Condensed milk, sweetened	16	Singapore		86%
Condensed milk, unsweetened	6	Malaysia		
Butter	6	New Zealand		79%
Duck Eggs not for hatching	8	China		59%

There has been an increasing demand for all dairy products, particularly milk and cream products. Because local production meets 90% of total egg demand, there is a limited market for egg imports.

# **Demand for Marine Products**

Of approximately 47 types of marine products imported into Brunei, the 6 listed below constitute 51% of total imports. Total marine product imports in 1987 was B\$16 million. Singapore supplies the majority of marine product imports of all categories.

Marine Products	% Total '86 Imports	Major Country Supplier		
Marine fish frozen	10	Singapore - 71%		
Cuttlefish/squid chilled, frozen, salted, dried, boiled	11	Singapore - 67%		
Prawns/shrimp chilled, salted, dried, boiled	10	Singapore - 57%		
Marine fish fresh, chilled	10	Singapore - 81%		
Other crustaceans and mulluscs preps, canned	7	Singapore - 50%		
Ikan Bilis dried, salted, in brine	6	Singapore - 57%		

In addition to items listed above, other marine products growing in popularity include fish meal (for human consumption), dried and salted fish, and canned sardines. Fish is an important staple in the Brunei diet; the annual rate of fresh fish consumed, 40 kilograms per person, is expected to rise.

# BAGKGROUND ...

### CURRENT SITUATION ...

### Demand for Vegetables and Fruits

Imports of vegetables and fruits in 1987 amounted to B\$43 million. The following items comprised 30% of total imports. There is a large pool of vegetable importers including Australia, New Zealand, India, China and Taiwan. Australia and the US lead in fresh fruit imports, while Singapore supplies the majority of processed fruit juices.

Vegetables and Fruits	% Total '86 Imports	Major Country Supplier		lier
Potatoes, excluding sweet potatoes	3	China	-	55%
Onions excluding spring onion	5	India	-	41%
Cabbage - fresh	3	Australia	-	61%
Vegetable preparations	4	Singapore	-	28%
Apples - fresh	8	USA	-	53%
Grapes - fresh	4	Australia	-	57%
Pears - fresh	5	Australia	-	51%
Oranges - fresh	8	USA		63%
Orange juice	5	Singapore	-	27%

Demand for locally grown fruit can only be satisfied for about 2 months of the year. There is a market for temperate zone fruits (e.g. apples, pears, grapes) imported from Canada and the US.

# Demand for Beverages

Imported beverages constituted the largest dollar value import market for 1987; total imports were B\$55 million. Of the 34 major beverage items, the following items were 93% of total beverage imports. Although 68% of the population is restricted from alcohol consumption under Islamic law, there is a proportionally large market for alcoholic beverages. Singapore leads in imports of non-alcoholic beverages, while the EEC (primarily the United Kingdom and France) leads in alcoholic beverages, except beer and ale.

BEVERAGES	% Total '86 Imports	Major Coun	try Supplier
Aerated waters flavored	37	Singapore	- 85%
Non-aerated beverages ready for consumption	10	Singapore	- 87%
Beer and ale	34	Singapore	- 88%
	6	France	- 89%
Brandy Stout and Porter	6	Malaysia	- 76%

BACKGROUND ...

### **FUTURE TRENDS**

A renewed emphasis on agricultural development in Brunei will increase the demand for machinery equipment (e.g. tractors, tillers and trench makers), as well as irrigation systems equipment (e.g. sprinklers, drips and piping). Agricultural projects (e.g. rice, fruit/vegetable, poultry and beef production) will continue to be a major component in Brunei's national development.

The government looks favorably on turnkey projects. There will be opportunities for private investment in food processing facilities, particularly for orange, apple, and grape juicemaking. Currently, the Department of Agriculture is seeking a facility for processing lime juice.

Demand for mechanized and less labor intensive farming techniques such as hydrophonics will increase.

Growing demand for fish products will open opportunities for Canadian manufacturers to provide equipment and technology used in smoking fish and and fish-based additives production. There are also potential investments in projects to make fish cakes, fish meal, and fish balls.

There will be a market for equipment and services to expand shrimp cultivation and fish farming. Specific hardware requirements include hatchery apparatus (tanks, pipes etc), a research vessel to locate fish sources, refrigeration trucks, and ice-making facilities.

Agricultural, fish and livestock projects open to foreign participation include:

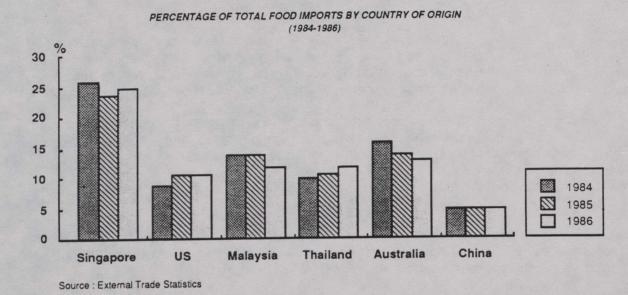
- a 2,300 hectare rice production site at Muluat
- cattle breeding pilot project at Tungku
- · livestock breeding programs at Luahan, Jerudong, Kampong Batang Mitus.
- a 2,000 acre-buffalo breeding site in Birau
- a cattle-breeding station in Temburong
- a fish seed production center
- a marine prawn hatchery at Meragang and Serasa to produce 15 million marine prawn fry per year
- cage culture technology for commercially important fish.

Exporters will continue to find a large market for imported fruits and vegetables, particularly fresh fruits such as oranges, apples, pears and grapes. Beverages such as water, including spa and aerated water not flavored is one area with a high growth potential. Brandy, whisky and sparkling wines also presents opportunities for exporters.

# COMPETITOR ANALYSIS

# KEY PARTICIPANTS IN THE FOOD INDUSTRY

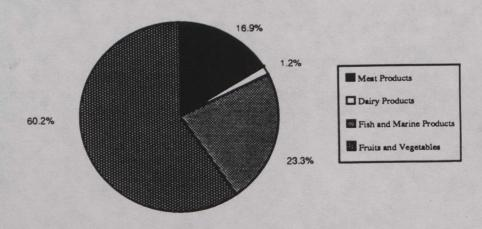
The major suppliers of food products into Brunei are Singapore, Malaysia, Australia and the US. Singapore supplies Brunei with nearly one-quarter of its processed food imports.



There are 4 major food importers supplying Brunei - Malayan Refrigerating Company (MRC), Cold Storage (Singapore), Ben Foods(Singapore), and Yaohan (Japan).

Imports of food and beverage products from Canada for the first half of 1987 amounted to B\$140,000. Vegetables, fresh leafy and stem vegetables and cabbages in particular, constituted over one-half of total Canadian food exports to Brunei.

# IMPORTS OF FOOD PRODUCTS FROM CANADA (1986)



Source: External Trade Statistics

COMPETITOR ANALYSIS ...

### KEY PARTICIPANTS IN AGRICULTURAL EQUIPMENT

Major suppliers of agriculture equipment include: Kubota (Japan), Alvan Blanch (UK), Dondi (Italy), Spectra Physics (US), KSB Pump (US), Netafim Irrigation System (Israel) and Malpoly (Malaysia).

Netafim and KSB supplied a B\$650,000 irrigation system for lime cultivation; Malpoly supplied the roofing for a vegetables hydrophonics project.

# KEY CUSTOMERS IN THE FOOD SECTOR

The key customers for processed food products in Brunei are regional wholesalers, Ben Foods, Yaohan, Cold Storage, and MRC, and local Chinese wholesalers, Hua Ho, Tiong Hin and Sea View.

# **CURRENT MARKETING TRENDS**

Major food product distributors sell directly to wholesalers and retailers.

Tenders for agricultural and fishery projects are usually solicited from February to April. Suppliers should contact the respective Department Directors.

# INDUSTRY INCENTIVES AND REGULATIONS

### GOVERNMENT REGULATIONS

Basic foodstuffs are exempt from import duties.

All alcoholic imports are subject to customs duties including full, preferential and excise taxes. There is indication that the number of licenses to import alcoholic beverages into Brunei will be reduced this year therefore limiting market opportunities for alcohol.

Importation of rice, sugar, salt, and skimmed milk imports require license/permits from the State Stores and Supplies Department.

Plants, fresh fruits, vegetables and live animals and animal products are subject to special documentary and / or procedural requirement.

# LOCAL PREFERENCE POLICY

Brunei allows 100% foreign ownership. The Brunei government encourages joint ventures with local companies. Local equity participation can be of considerable assistance when tendering for contracts with the Government or Brunei Shell Petroleum.

# SECTORAL ANALYSIS - BRUNEI AGRICULTURE/FISHERIES/FOOD INDUSTRY

APPENDICES March 1990

SRI International Southeast Asia & South Pacific Regional Headquarters

Project #7895



#### \* GOVERNMENT AGENCIES IN BRUNFI

# Economic Development Board

Ministry of Finance

Bandar Seri Begawan 2012 Negara Brunei Darussalam

Telephone : (02) 41991

# Ministry of Industry and Primary Resources

Bandar Seri Begawan 1220

Brunei Darussalam

Negara Brunei Darussalam

Telephone : (02) 44822

Contact:

# Pehin Dato Dr Haji Abdul Rahman

- Minister of Industry & Primary Resources

# Economic Planning Unit

Ministry of Finance

Bandar Seri Begawan 2012 Negara Brunei Darussalam

Telephone : (02) 41991 Facsimile

: (02) 26132

Contact:

Chua Peng Siong - Assistant Director

Datin Lawe - Head

### Ministry of Development

Bandar Seri Begawan 1200 Negara Brunei Darussalam

Telephone : (02) 41911 Facsimile (02) 42298

Contact:

Pengiran Dato Dr Haji Ismail - Minister of Development Majid Alias - Secretary

# Ministry of Communication

Bandar Seri Begawan 1150 Negara Brunei Darussalam

Telephone : (02) 26640 Facsimile (02) 20445

Contact:

Dato Haji Zakaria - Minister of Communications

### Ministry of Defence

Bandar Seri Begawan Negara Brunei Darussalam

Telephone : (02) 30531 Facsimile : (02) 30395

Contact:

MG Pengiran Haji Ibnu - Deputy Minister Dato Paduka Haji Mohmd Alimin - Permanent Secretary Administration

### Ministry of Education

Old Airport

Bandar Seri Begawan Brunei Darussalam

Telephone :

(02) 41511 Facsimile (02) 40250

Contact:

# Pehin Dato Haji Abdul Aziz -

- Minster of Education

# GENERAL BUSINESS ASSOCIATIONS

# Brunei Malay Chamber of Commerce and Industry

Suite 411

Bangunan Guru-Guru Melayu Brunei

Jalan Kianggeh P.O. Box 1099

Bandar Seri Begawan 1910

Telephone : (02) 27297/20649

Telex : BU 2445

# Brunei Darussalam State Chamber of Commerce

P O B 2246 Bandar Seri Begawan 1922

Telephone (02) 28533

# Chinese Chamber of Commerce

Room 502-503, Goik Tee Building

66-67 Jalan McArthur

P.O. Box 281

Bandar Seri Begawan 1902

Telephone : (02) 22233

# INDUSTRY ASSOCIATIONS AND AGENCIES

### Department of Agriculture

Ministry of Industry & Primary Resources Bandar Seri Begawan 2059 Brunei Darussalam

Telephone : (02) 23283 Facsimile (02) 42226

Contact:

Dr Morni Bin Othman - Director Ahmad Haji Rani - Asst Director

# Department of Fisheries

Winston Churchill Memorial

Bandar Seri Begawan, Brunei Darussalam

Telephone : (02) 42067 Facsimile (02) 42069

Contact:

Haji Matdanan Haji Jaafar - Director

PG. Sharifuddin PG Yusof - Deputy Director

# L & S General Trading

G/F Lim Eng Ming Building Simpang 5, Km 3 1/4

Jalan Badong

Bandar Seri Begawan

Telephone : (02) 21 252 Facsimile (02) 21252

Contact:

Mr C M Sia - Manager

# OTHER TAX INCENTIVES ADMINISTERED BY ECONOMIC DEVELOPMENT BOARD

ax Incentives	Tax Concession		
Pioneer Status	A. Exemption of the 30% corporate tax for a pioneer status company from the day it commences production:		
	Fixed Capital Tax Exemption Expenditure Period		
	Up to B\$250,000 2 years B\$250,000- B\$500,000 3 years B\$500,000 - B\$1 million 4 years Over B\$1 million 5 years		
	B. Exemption from customs duty on plant, machinery, old equipment installed in the pioneer factory.		
	C. Exemption from import duty on raw materials (not available or produced in Brunei) for production of pioneer products.		
Expansion of established institutions	New Capital Expenditure : Tax Exemption Requirement Pioneer Less than B\$258,000 : 3 years Over B\$250,000 : 5 years		
Foreign Lenders	Exemption of 20% withholding tax on interest paid to non-resident lenders if		
	the loan utilized for the purchase of productive equipment		
	edit facilities are obtained through financial agreement with the foreign lending company		
	• the amount of loan is not less than B\$200,000		

# LIST OF BRUNEI FOOD MANUFACTURERS

# Ang Kim Lang Prawn Crackers Factory

31-E Kg Sultan Lama
P O Box 1426 Bandar Seri Begawan 1914
Telephone : (02) 24420

# Brunei Cafe Union Bakery Sdn Bhd

P O Box 77 Bandar Seri Begawan 1900 Telephone : (02) 23859/51756

# Dairy Farm (B) Sdn Bhd

4 .

P O Box 2248 Bandar Seri Begawan 1922 Telephone : (02) 28369/27404/28370 Telex : BU 2271

# Gardenia Catering Service Sdn Bhd

146 Jalan Pemancha P O Box 2190 Bandar Seri Begawan 1921 Telephone : (02) 32433

# Hoe Hong Sauce Co

Kg Mata-Mata Mile 3.3/4 Jalan Gadong P O Box 1167 Bandar Seri Begawan 1911 Telephone : (02) 32285

### King Liang Bakery and Restaurant

Mile 1.1/2 Jalan Gadong
P O Box 125 Bandar Seri Begawan 1901
Telephone : (02) 21561/21563

# Kingston Beverage & Creamery Sdn Bhd

Chin Kian Building
Simpang 5, Jalan Gadong
P O Box 1282 Bandar Seri Begawan 1912
Telephone : (02) 26683/27912

# Orient Ice Cream & Coldstorage Company

Chin Kian Building
Simpang 5, Jalan Gadong
P O Box 21 Bandar Seri Begawan 1901
Telephone : (02) 26663

### Pengiran Ismail Akitek

309-310 Seri Complex, Jalan Tutong
P O Box 1727 Bandar Seri Begawan 1917
Telephone : (02) 27772/27672/29191
Facsimile : (02) 26100

# Sabli Food Industries Co

Blk B24 Light Industrial Building Beribi P O Box 21 Gadong Post Office Bandar Seri Begawan 3100

# Shi Hu Cafe

82 Jalan Roberts
P O Box 266 Bandar Seri Begawan 1902
Telephone : (02) 24051

#### Sin Tai Ping

No 30 Jalan Sultan
P O Box 143 Bandar Seri Begawan 1901
Telephone : (02) 23752

### Syarikat Bahara

No 9 Kg Burong Pingai, Jalan Berakas Bandar Seri Begawan 3782 Telephone : (02) 30248

# Syarikat Zainal Abidin Puteh Sdn Bhd

Lot 4005 Jalan Setia Diraja P O Box 477 Kuala Belait 6004

Telephone : (02) 31714/35361/34932 Telex : BU 3415

### Tien Nam Juan

Mile 7.1/2 Jalan Muara
P O Box 170 Bandar Seri Begawan 1901
Telephone : (02) 31295

# LIST OF MAJOR IMPORTERS

# Cold Storage Trading

2 Enterprise Road Singapore 2262

Telephone : (65) 2618411 Facsimile : (65) 2650443

Products : Fruits, canned food, dairy

products, alcoholic beverages,

meats, poultry, seafood,

bakery

# Malayan Refrigerating Co Pte Ltd

232 Pandan Loop Singapore 0512

Telephone : (65) 7788787 Facsimile : (65) 7783966

Products : Frozen smoked salmon,

seafood

# Hua Ho Department Store

3-6 Seri Lambak Complex Bandar Seri Begawan Brunei Darussalam

Telephone : (02) 30815

# Tiong Hin Supermarket

307 km, 9.1/2 Jalan Muara

Brunei Darussalam

Telephone : (02) 32515

# Yaohan Department Store

Plaza Abd Razak Bandar Seri Begawan Brunei Darussalam

Telephone : (02) 41636

### LIST OF BRUNEI AGRICULTURE AND LIVESTOCK PRODUCERS

Diah Co

63 Jalan Pretty P O Box 2077 Bandar Seri Begawan 1920 Telephone : (02) 24646/25837

Ideal Multifeed Farm (Brunei) Sdn Bhd

Jalan Benkurong Masin
P O Box 1611 Bandar Seri Begawan 1916
Telephone : (02) 29478/29479

Lian Soon Farming Company

Mile 2, Jalan Haji Omar, Gadong P O Box 15 Bandar Seri Begawan 1901 Telephone : (02) 24482

Liang Hong Agricultural Development Co Bhd

26-A Kampung Bunga Jalan Jerudong, Tutong P O Box 455 Bandar Seri Begawan 1904 Telephone : (02) 61470/61471/61472

Syarikat Bahara

No 9, Kg Burong Pingai Jalan Berakas Bandar Seri Begawan 3782 Telephone : (02) 30248

Tien Nam Juan

Mile 7.1/2 Jalan Muara P O Box 170 Bandar Seri Begawan 1901 Telephone : (02) 31295

# LIST OF AGRICULTURAL SERVICES

Ken Travel and Trading Sdn Bhd
F9-10, 1st Floor
Teck Guan Plaza
56-60 Jalan Sultan
P O Box 1503 Bandar Seri Begawan 1915
Telephone : (02) 23127/23157/31282

# IMPORTS OF FOOD PRODUCTS INTO BRUNEI BY COMMODITY ITEM 1984-1986 (B\$'000)

	1986 Value	1985 Value	1984 Value
MEAT PRODUCTS			
Beef & veal - fresh, frozen, chilled Lamb & mutton - fresh, frozen, chilled Pork - fresh, frozen, chilled Edible offals of borine animals-fresh, frozen, chilled Ham & bacon not canned Beef & meat salted in bune and dried	3,247 459 943 577 391 183	2,856 951 1,318 117 422	3,043 896 1,795 119 480
Beef & veal salted in bune and dried - not canned		25	11
Sausages canned Sausages not canned Other meat preps canned	171 532 3,406	436 388	281 376
Meat preps not canned salted pork not canned	89	15	66
Chicken - fresh, frozen, chilled Fowl - fresh, frozen, chilled	18,551	1,381	1,732
BEVERAGES			
Spa & aerated waters - unflavored Non-aerated drinks Spa & aerated water, other beverages-flavored Still wine unflavored under 26% pr sp Still wine unflavored over 26% - 42% pr sp Vermouths & other wines flavoured over	515 4,876 19,467 808 61 33	2,953 4,135 17,869 1,966 36 136	828 7,161 13,828 614 43 124
26% - 42% pr sp Vermouths & other wines flavored under	27	37	29
26% pr sp Beer & Ale Stout & Porter Whiskey - bottled Whiskey - other Brandy - bottled Brandy - other Gin - bottled Rum - bottled Rum - other Samsoo - bottled, incl medical Other spirituous beverages	17,504 2,838 839 23 3,102 74 2 62 1 63 42	13,063 792 870 223 2,810 1,194 76 46 21 170 26	12,478 1,769 1,290 198 3,900 551 159 87 17 159 35

Source: External Trade Statistics

IMPORTS OF FOOD PRODUCTS INTO BRUNE BY SOMMODITY ITEM 1984-1986 (B\$'999) ...

	1986 Value	1985 Value	1984 Value
DAIRY PRODUCTS			
Milk - condensed sweetened	3,121	2,939	2,761
Milk - condensed Other milk and creams	1,256	1,433 535	1,220
Ghee	383	439	522
Butter	1,219	1,155	1,113
Cheese and curd excl. lemon curd Hens' eggs not for hatching	888 459	781 851	855
Ducks' eggs not for hatching	1,585	1,205	1,181 1,609
Bird's eggs not in shell	23	18	18
MARINE PRODUCTS			
Marine fish - fresh, chilled, frozen	2,773	2,370	2,800
Freshwater fish - fresh, chilled, frozen	298	71	118
Sharksfin - salted or dried Fish smoked	329 34	211	282
Fish smoked except salmon	54	8	50
Prawns, shrimps, other crustaceans		221	320
- fresh, chilled, frozen Prawns, shrimps, other crustaceans - salted, dried, boiled		738	986
Other molluscs - fresh, chilled, frozen		621	883
Sardines canned Sharksfin prepared - not canned	923	963	1,076
Abalone canned	765	168 1,026	284 716

Source: External Trade Statistics

AFFINENCE ...

IMPORTS OF FOOD PRODUCTS INTO BRUNE BY COMMODITY ITEM 1984-1986 (B\$'999) ...

	1986 Value	1985 Value	1984 Value
VEGETABLES & FRUITS			
Potatoes excluding sweet potato - sweet Beans - dried Peas - edible, dried Chick peas & gram dried Tomatoes - fresh Onions excluding spring onions - fresh Cabbages - fresh Other vegetable - fresh Vegetable - frozen Vegetable provisionally preserved in brine Vegetable & fruit in vinegar Orange & Mandarins - fresh & dried Apples - fresh Grapes - fresh & dried Coconut - fresh Other mushroom - dried Other fruits - fresh Jams fruit jellies Pineapple juice Tomato juice	1,180 444 73 46 428 2,160 1,425 2,688 344 347 567 3,960 3,439 3,136 145 443 2,739 624 53 38	1,055 460 107 44 386 1,706 1,181 4,148 398 419 326 4,205 3,367 2,220 235 348 2,512 555 15 28 15	1,248 521 113 53 502 2,101 1,394 4,547 488 227 287 4,143 3,508 2,090 83 457 2,086 493 21 22 11
Fruits frozen w/o sugar Fruits frozen w/sugar	36 23	91	75

Source: External Trade Statistics

APPENDIN'S IN



