REPORT

FOR YEAR 1870,

SUBMITTED BY THE

CANADIAN BOARD OF DIRECTORS,

OF THE

Northern Railway of Canada,


AT THE

ANNUAL MEETING OF THE PROPRIETORS.

HELD AT THE COMPANY'S OFFICES, TORONTO,

WEDNESDAY, FEBRUARY 8, 1871.

TORONTO, ONT.: GLOBE PRINTING COMPANY, 26 & 28 KING STREET EAST. 1871.



REPORT

FOR YEAR 1870,

SUBMITTED BY THE

CANADIAN BOARD OF DIRECTORS,

OF THE

Northern Bailway of Canada,

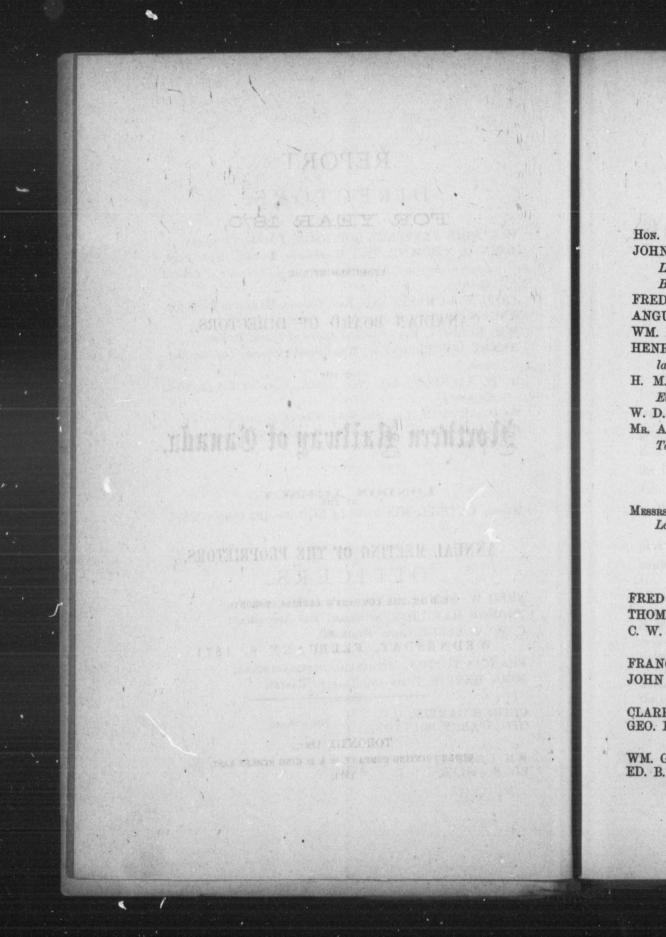
AT THE

ANNUAL MEETING OF THE PROPRIETORS,

HELD AT THE COMPANY'S OFFICES, TORONTO,

WEDNESDAY, FEBRUARY 8, 1871.

TORONTO, ONT.: GLOBE PRINTING COMPANY, 26 & 28 KING STREET EAST. 1871.



DIRECTORS.

HON. JOHN BEVERLEY ROBINSON, Toronto, PRESIDENT.

JOHN A. CHOWNE, Esq., Westbourne Terrace, Hyde Park, London, England, VICE-PRESIDENT, and Chairman of London Board.

FRED. W. CUMBERLAND, Esq., Toronto, MANAGING DIRECTOR. ANGUS MORRISON, Esq., M. P., Toronto.

WM. ELLIOTT, Esq., President Board of Trade, Toronto.

- HENRY WHEELER, Esq., Wandsworth Common, London, England.
- H. M. JACKSON, Esq., New Square, Lincoln's Inn, London, England.

W. D. ARDAGH, Esq., Ex-officio, Warden, County of Simcoe.

MR. ALDERMAN J. J. VANCE, Ex-officio, for Corporation of Toronto.

LONDON AGENCY.

MESSRS. CUTBILL, SON & DE LUNGO, No. 103 Cannon Street, London, E. C.

OFFICERS.

FRED W. CUMBERLAND, GENERAL MANAGER. THOMAS HAMILTON, SECRETARY AND ACCOUNTANT. C. W. MOBERLY, CHIEF ENGINEER.

FRANCIS TUTTON, MECHANICAL SUPERINTENDENT. JOHN HARVIE, TRAIN AND TRAFFIC MASTER.

CLARKE GAMBLE, Q. C., GEO. D'ARCY BOULTON, SOLICITORS.

WM. GAMBLE, ED. B. OSLER,

AUDITORS.

DIRECTORS FRED W. C. HERREN M. Pay. Parents Margaret Discourse A North W. D. ARDACH. Est. Ebilities, Review Charles of Sharing Office Mrs. ALDERNAN JUL VANCE, PARTINE ME CHERREN OF presei R. J. the C DONDON AGRINCY. John E. M. Long A. S. T pied meeti " FRED W ("MEREL AND GOVERNM MANAGES" Propr on W receiv the pa "] wards the ex Railw 46 1

Northern Kailway of Canada.

ANNUAL GENERAL MEETING.

TORONTO, WEDNESDAY,

8th February, 1871.

At the Annual General Meeting of the Proprietors of the Northern Railway Company of Canada, held this day in their Offices, Brock Street, the following gentlemen, among others, were present: Hon. George W. Allan; Angus Morrison, Esq., M.P.; R. J. Reekie, Esq., of Montreal; W. D. Ardagh, Esq., Warden of the County of Simcoe; F. W. Cumberland, Esq., M.P.P.; Hon. John B. Robinson; J. J. Vance, Esq.; Joseph D. Ridout, Esq.; E. M. Car.uthers, Esq., and Geo. D'Arey Boulton, Esq.

The Hon. John B. Robinson, President of the Company, occupied the chair, and read the following advertisement calling the meeting:

"NORTHERN RAILWAY OF CANADA.

"Notice is hereby given, that the Annual General Meeting of the Proprietors of this Company will be held in their Offices, Brock Street, on Wednesday, the 8th day of February next, at 12 o'clock noon, to receive the Report of the Directors and the Financial Statements for the past year, and to elect Directors for the current year.

"Notice is hereby further given, that the above meeting will afterwards be made SPECIAL for the purpose of considering and authorizing the execution of a Lease of the Toronto, Simcoe and Muskoka Junction Railway.

"By order.

"THO HAMILTON, "Secretary.

"TORONTO, 24th January, 1871."

To ti

1

Repo apper 2 (£15 in 18 3 \$426 (£69 gross added tions 4 (No. after a bal to th 5 amou struct exten Third (£42 to con 6 const now Prop be m

Moved by the President, and seconded by the Hon. Geo. W. Allan, "That the Report of the Directors, which has just been read by the Managing Director, be adopted."—*Carried*.

On motion of Angus Morrison, Esq., M.P., seconded by E.M. Carruthers, Esq., Messrs. Allan and Reekie were appointed Scrutineers for the election of Directors for the current year.

In accordance with the above notice calling the meeting, it was now made a SPECIAL MEETING, when it was moved by the Warden of Simcoe, and seconded by Angus Morrison, Esq., "That the proposed Lease between the Northern Railway Company and the "Toronto, Simcoe and Muskoka Junction Railway Company, now "submitted by the Directors, be approved of and its execution "authorized."—*Carried*.

On the close of the Poll the Scrutineers announced to the Meeting that the following gentlemen had been duly elected Directors for the current year, viz.:

> F. W. Cumberland, Esq., Toronto. Hon. John B. Robinson, " William Elliott, Esq., " Angus Morrison, Esq., M.P., Toronto. Henry Wheeler, Esq., London, England. John A. Chowne, "" Henry M. Jackson, ""

At a subsequent meeting of the Directors, the Hon. J. B. Robinson was chosen President, and John A. Chowne, Esq., Vice-President and Chairman of the Board in London.

> JOHN B. ROBINSON, President. THO HAMILTON, Secretary.

REPORT OF THE CANADIAN DIRECTORS.

To the Proprietors of the Northern Railway of Canada:

TORONTO, 8th February, 1871.

1. The Canadian Directors have the honor to submit their Report for the year ending 31st December, 1870, with the usual appendices in detailed explanation thereof.

2. The Gross Traffic Receipts for the year have been \$733,567.52 (£150,733 1s. 0d. stg.) as against \$671,076.51 (£137,892 8s. 8d. in 1869, showing an increase of 10.73 per cent.

3. The ordinary Working Expenses of the year have been \$426,118.61 (£87,558 12s. 4d. stg.) as against \$338,035.91 (£69,459 8s. 11d. stg.) in 1869, being for year 1870 a rate on gross traffic receipts of 58.08 per cent. To these sums have to be added \$136,248.03 (£27,996 3s. 5d. stg.) for extensions and additions to works, buildings and equipment. See Appendix K.

4. The balance for the year carried to the Net Revenue account (No. 2) has amounted to \$171,200.88 (£35,178 5s. 3d. stg), which, after appropriations to meet all accruing Interest Dividends, leaves a balance of \$9,135.31 (£1,877 2s. 4d. stg.) to be carried forward to the credit of 1871.

5. The expenditure on capital account during the year has amounted to \$204,886.67 (£42,100 stg.) appropriated to the construction of Elevators at Toronto and Collingwood, and to the extension of the Rolling Stock equipment. The whole amount of Third Preference A Debentures issued to this date is \$204,886.67 (£42,100 stg.), leaving a balance of \$38,446.66 (£7,900 0s. 0d.) to complete the issue authorized by the act of 1868.

6. The Lease of the Muskoka Railway (now in course of rapid construction), as approved in London between the two companies, now only awaits for execution the necessary ratification of the Proprietors, for which purpose the Annual General Meeting will be made special. 7. The Directors have again to congratulate the Proprietors on the continuance of prosperity and success. The Tributary District is strengthening and advancing in every element of social, agricultural and commercial progress. The population is growing apace. The area of settlement is always widening out, contributing to this Railway an ever-augmenting traffic in return for the impetus which the Railway gives to every industrial and commercial effort of the communities it serves.

a straight

TALLASS AND ADDRESS AND AND ADDRESS AND ADDRESS ADDRES

F. W. CUMBERLAND, Managing Director. JOHN BEVERLEY ROBINSON, President.

Office

F. W

been

every vouch The agree the 1

T and t exam

coun

F. 1

S Acco ing t same

NORTHERN RAILWAY OF CANADA.

ANNUAL REPORT, 1870.

F. W. CUMBERLAND, Esq.,

Managing Director,

SIR,—We have the honour to report that the Books and Accounts of the Company, for the year ending 31st December, have been duly examined and audited by us. We have ascertained that every item in the Cash Book and Journal is supported by its proper *voucher*, authorized by heads of departments, under their signature. The balance of *cash* has been tested monthly by us, and found to agree with the Ledger, and the Bank Account to correspond with the Bank Book.

The Accounts Nos. 1 and 2 of the Receipts and Expenditure, and the Balance Sheet herewith submitted, have also been carefully examined, and found to be correctly extracted from the Ledger.

We have the honour to be

Sir,

Your obedient servants,

WM. GAMBLE, | Auditors, EDW'D B. OSLER, | N.R.C.

Office of the Treasurer and Accountant, Toronto, February 4th, 1871.

Toronto, 29th January, 1871.

F. W. Cumberland, Esq.,

Managing Director:

SIR,—I beg to report that I have inspected and audited the Accounts of the Way Stations throughout the Line, monthly, during the year ending 31st December, 1870, and now certify that the same were correct on that date.

I am, Sir,

Your obedient servant,

(Signed),

ADAM ROLPH, Audit Clerk.

NORTHERN RAILWAY OF CANADA. ANNUAL REPORT.

10

AUDIT OF THE FREIGHT AND SHIPPING DEPARIMENTS, AND COLLINGWOOD STATION.

1870.

F. W. CUMBERLAND, Esq.,

Managing Director,

Sir,—The Monthly Departmental Audits have been maintained throughout the year with regularity, and reported upon monthly; and I have pleasure in stating the Officers in charge are efficient, and their duties discharged with advantage to the Company.

I am, Sir,

Your obedient Servant,

WM. GAMBLE, Auditor N. R. of C.

Office of Secretary and Accountant, Toronto, Feb. 4th, 1871.

1 Paras 1

1870

ng 31

...as pe

lings

JRE.

Rolling

orks, B

e on all

venue A

1870.)

	TT 1/	.	0-1 11-1	.	1	otal	l, 1870.		
RE.	1st Half 1870.		2nd Hali 1870.	-	Currency	.	Sterli	ing.	
200000000000000	\$	c.	\$	c.	\$	c.	£	s.	d
as per Appendix A	58,855	98	63,365	07	122,221	05	25,113	18	4
ings "B	2,747			07	8,345	93	1,714		5
Rolling stock as per C	38,509		41,624	36	80,133	45	16,465		6
as per Appendix D	21,974		25,348	79	47,323		9,724	0	6
E	8,638	74	10,141	35	18,780		3,858	18	6
" " F	13,027	76	17,486	22	30,513		6,269		11
" " G	31,840	42	32,243	60	64,084		13,167		11
" " H	14,368		17,291	88	31,660		6,505		
" " I	9,848	86	13,206	85	23,055	71	4,737	9	5
	199,812	42	226,306	19	426,118	61	87,558	12	4
orks, Buildings and per Appendix K	54,211	84	82,036	19	136,248	03	27,996	.3	1
e on all Services	254,024	26	308,342	38	562,366	64	115,554	15	1
venue Account, No. 2	79,399	10	93,801	78	171,200	88	35,178	5	:
	\$333,423	36	\$400,144	16	\$733,56	52	£150,73	3 1	1

ŧ

ng 31st December, 1870.

To Intere On 1si 21st Divi 22nd Divi 22nd Divi 23rd Divi 3rd Divid 3rd I 1st Divid To Balan Acco

NORTHERN RAILWAY OF CANADA .- (ANNU

(ACCOUNT No. 1.)

	DECEIDES	1st Half	2nd Half	Total	l, 1870.	Year 1869.	
Year 1869.	RECEIPTS.	1870.	1870.	Currency.	Sterling.	10000	
\$ c. 150,786 29 479,292 12 9,670 26 3,020 05 6,811 29 9,416 08 1,156 18 1,930 46 409 27	Freight. Mail Service. Express Service Wharfage Storage. Boomage Rents	\$ c. 73,027 66 243,091 14 4,780 75 1,246 97 651 22 2,739 99 590 27 1,024 48 246 61	\$ c. 99,165 30 262,088 96 4,888 93 1,714 76 1,977 52 6,157 80 318 20 1,253 02 277 47	2,961 73 2,628 74 8,897 79 908 47	$\begin{array}{rrrrrrrrrrrrrrrrrrrrrrrrrrrrrrrrrrrr$	\$ c. 90,606 03 20,419 85 54,819 80 38,738 95 15,537 35 22,937 99 50,943 00 24,871 08 19,161 80	" Maintain " Train Se " Way Sta " Termina " General " Miscella
8,584 51	To Through Traffic :	6,024 27	22,304 20		5,820 18 3	338,035 91 164,122 48 502,158 40 168,918 11	Total V Extension Equi Total
\$671,076 51	Total Traffic Receipta	\$333,423 36	\$400,144 16	\$733,567 52	£150,733 1 0.	\$671,076 51	

Statement of Receipts and Expenditure on Revenue Account for t


To Interes On 1st 21st Divic 22nd Divi 22nd Divi 23rd Divid 3rd P 1st Dividk To Balan

OF CANADA.—(ANNUAL REPORT, 1870.)

(ACCOUNT No. 1.)

11		TENDENDIMUDE	1st Half	2nd Half	Total	l, 1870.	
-	Year 1869.	EXPENDITURE.	1870.	1870.	Currency.	Sterling.	
a.	\$ c.		\$ c.	\$ c.	\$ c.	£ s.	d.
) 35 5 6 1 4 5 7 9	90,606 03 20,419 85 54,819 80 38,738 95 15,537 35 22,937 99 50,943 06 24,871 08 19,161 80	"Train Service	58,855 98 2,747 86 38,509 09 21,974 80 8,638 74 13,027 76 31,840 42 14,368 91 9,848 86	63,365 07 5,598 07 41,624 36 25,348 79 10,141 35 17,486 22 32,243 60 17,291 88 13,206 85		1,714 18 16,465 15 9,724 0 3,858 18 6,269 19 13,167 18 6,505 12 4,737 9	5 6 6 11 11 10 5
3	338,035 91 164,122 49	Extensions and additions to Works, Buildings and	199,812 42 54,211 84	226,306 19 82,036 19			
	502,158 40	Total Revenue Expenditure on all Services	254,024 26	308,342 38	562,366 64	115,554 15	9
	168,918 11		79,399 10	91,801 78	171,200 88	35,178 5	3
0.	\$671,076 51		\$333,423 36	\$400,144 16	\$733,567 52	£150,733 1	0

Revenue Account for the Year ending 31st December, 1870.



NORTHERN RAILWAY OF CANADA. ANNUAL REPORT, 1870.

[ACCOUNT No. 2.]

Net Revenue Account for year ending 31st December, 1870.

Po Internet dividen to or 6 11	CURRENC					CURRENCY.	STERI	LING.	
To Interest dividends as follows :	\$.	c. £	8.	d.		\$ C.	£	s.	d.
On 1st Pref. 6 per cent. Bonds.					By Balance brought from 1869 "Net Revenue Account, No. 1,			4	
1st Dividend-30th June, 1870.							0 16,314	17	8
2nd " 31st Dec. "	36,500	00 7,50	0 0	0	31st Dec., 1870 "Rebate of Interest on	91,801 7	8 18,863	7	7
On 2nd Pref. 6 per cent. Bonds.	1				91 3rd Pref. Bonds in Toronto \$520 28				
2nd Dividend—31st July, 1870. 3rd " 30th Jan'y, 1871.	41,449 41,449				" Do. 114 3rd Pref.		1000		
		40 8,51	0	0	" Do. 6 3rd Pref'nce				
On 3rd Pref. A 6 per cent. Bonds					Bonds in Toronto 38 93 " Do. 46 3rd Pref. A.	2,188 9	3 449	15	7
nd Dividend—31st March, 1870. rd " 30th Sept., 1870.				0	Bonds in Toronto \$423 59				
On 3rd Pref. B 6 per cent. Bonds.		.,			Bonds in London 1,320 80				
					" Amount received exchanging 3rd Pref.				
st Dividend-30th Sept., 1870		679	2 0	0	A Bonds for Interest Debentures, London, 1,988 04				
o Balance at credit of Revenue Account	9,135 8	1.877	2	4	" " " Toronto, 710 11	4,442 54	912	17	1
	\$181,050 \$			4		\$181,050 31	£37,202	2	4
		1		-	By Balance brought down	9,135 31	1,877	2	4

NORTHERN RAILWAY OF CANADA.

ANNUAL REPORT.

ACCOUNT NO. 3.

Balance Sheet for 31st December, 1870.

Capital Account (old)	\$4,595,120	48	First Pref. Bonds	\$1,216,666	66
Works of Restoration	870,289	42	Second "	1.381.646	68
Cash on hand	26	81	Second " Third " A " " B	243,333	32
Bank of Toronto	6,226	72	" " B	10,706	67
London and Westmin-			Government Lien	2,311,666	67
ster Bank	54,780	51	Interest, Arrears, De-		
Board of Directors,			bentures	523,291	56
London	37,268	93	Debentures not en-		
Station Masters	13,673	52	titled to priority	48,189	21
Bills Receivable	30,281	29	Revenue Account	9,135	31
Stores on hand	33,353	22	Interest on 1st Pref.		
Fuel "	16,773	45	Bonds	36,830	09
All other Accounts	347,780	85	" 2nd "	35,346	66
			" 3rd " A	365	01
			Bills payable	38,833	75
			Outstanding Wages	298	
			All other Accounts	149,265	60
· · · · · · · · · · · · · · · · · · ·	\$6,005,575	20		\$6,005,575	20

12

31

\$ 31, 32,

13 6 1

5

90

1

APPENDIX A.

13

Maintaining Roadway.

Year 1869.	DETAIL OF SERVICE.	1st Hal 1870.		2nd Ha 1870.		Total 1870.	
\$ c.		\$	c.	\$	c.	\$	c.
31,630 54	Track labor, including Road Masters' Salaries	16,824	48	18,761	83	35,586	31
32,602 89	Track Chairs, Spikes and	21,409	81	28,210	76	49,620	57
13,574 61	other Track Supplies	10,500	79	8,176	30	18,677	09
6,025 29		8,911	09		r.	8,911	
1,667 50	Ballasting Fences, Gates, Crossings,	533		7,001	72	7,534	98
5,105 20	0	676	55	1,214	46	1,891	01
90,606 03	and a set of the method is the	58,855	98	63,365	07	122,221	05

13.51

68277

6

1

961510-0

Percentage on Gross Receipts..... 16.66

APPENDIX B.

Maintaining Works and Buildings.

Year 1869.	DETAIL OF SERVICE.	1st Hal 1870.		2nd Ha 1870.	lf	Total 1870.	
\$ c.		\$	c.	\$	c.	\$	c.
2,697 06	Repairs of Bridges and Cul- verts	833	41	2,078	02	2,911	43
13,045 97		712		-,		712	
437 26				2,285	91	2,285	91
2,647 80		280	47	498	92	779	39
1.048 28		493	28	520	21	1,013	49
543 48	Repairs of Cribs and Booms	427	72	215	01	642	73
20,419 85	6.1.418.58 OF 119.18	2,747	86	5,598	07	8,345	93

Year 1869.		DETAIL OF SERVICE.	1st half 1870.		2nd ha 1870.		Total 1870.	
\$	c.	Repairs of Locomotive En-	\$	c.	\$	e.	\$	c
26,284		gines and Tenders	19,808	59	16,995	82	36,804	4
1,866	87	Repairs of Stationary Engines "Tools, Fixed and Shop	1,037		2,178		3,216	
4,235		Machinery	2,558	25	2,371	41	4,929	R
312	37	Repairs of Elevator Machinery " Passenger and Baggage		47	1,042		1,120	
7,429	93	Cars Repairs of Freight and all	5,037	56	3,634	04	8,671	60
14,690	07	other Cars	9,988	96	15,401	91	25,390	87
54,819	80	И	38,509	09	41,624	36	80,133	45

Maintaining Machinery and Rolling Stock.

14 APPENDIX C.

APPENDIX D.

Train Service.

Year 1869.			If	2nd half 1879.		Total 1870.	
\$ c.	Engine Drivers, Firemen and	\$	c.	\$	e.	\$	e.
19,946 13	Cleaners Conductors, Baggage and	11,728	58	13,480	27	25,208	85
16,946 38	Brakesmen	8,950	79	10,328	97	19,279	76
	Train Labor	123	21	238		361	
1,727 92	" Supplies	1,172	22	1,300	98	2,473	20
38,738 95	to eacht los tatte fill	21,974	80	25,348	79	47,323	59

5.77

.

4

Yen 1860 \$ 6,49 6,23 3,97 6,22 22,93

3.

Yea 186

\$ 8,60 3,77 88 85 1,41 1

15,53

2.

A	P	PΕ	N	D	IX.	E.
				4.00		22.2

Year 1869.	DET	CAIL OF SERVICE.	1st hal 1870.	f	2nd ha 1870.	lf	Total 1870.	
\$ c. 8,601 72 3,770 05 889 75 850 73 1,410 28 14 82	.44	a Masters Switchmen Pumpers & Woodmen Telegraph Service Supplies & Scrubbing. Freight Labor	1,895 758	97 50 45	\$ 4,585 2,375 662 392 1,676 449	50 50 45 73	\$ 8,957 4,271 1,421 740 2,609 780	95 18
15,537 35	1 1999		8,638	74	10,141	35	18,780	09

Way Station Service.

APPENDIX F.

Terminal Station Service.

Year 1869.	DETAIL OF SERVICE.	1st Ha 1870.		2nd Ha 1870.	lf	Total 1870.	
\$ c.	Traffic and Yard Service, To-	\$	c.,	\$	C,	\$	c.
6,497 79	ronto	3,854	99	4,398	10	8,253	
6.237 91	Local Freight Department,	3,539	70	4,617	79	8,157	
	Shipping Department Terminal Station Service, Col-	2,208	91	3,019	57	5,228	48
6,222 51	lingwood	3,424	16	5,450	76	8,874	92
22,937 99	ea, provid let autors to	13,027	76	17,486	22	30,513	98

General Supplies.

16 APPENDIX G.

DETAIL OF SERVICE.	1st Ha 1870.		2nd Ha 1870.		Total 1870.	
Oil and Wests	\$	c.	\$	c.	\$	c.
Fuel Purchase						
(Fuel Cutting and Piling						
for Fater Talant I ming			0			
Extra Labor	604	95	1,295	59	1,900	54
(" Train Service	2,689	02	2,262	83	4,951	85
vertising	3,063	66	3,026	29	6,089	95
ing Gas. Water and Fuel	547	99	501	17	1 000	EO
Storekeener's Department						
Storekeeper's Department	1,340	98	1,100	62	2,447	60
	31,840	42	32,243	60	64,084	02
	Oil and Waste Fuel Purchase	Oil and Waste	Oil and Waste	Service. 1870. 1870. Oil and Waste. \$ c. \$ Fuel Purchase. 16,808 50 16,359 \$ { Fuel, Cutting and Piling 3,686 33 3,727 \$ \$ ("Extra Labor. 604 95 1,295 \$ \$ \$ ("Train Service. 2,689 02 2,262 \$ \$ \$ Stationery, Printing and Advertising. 3,063 66 \$ \$ \$ supplies, Head Office, including Gas, Water and Fuel 547 33 \$ \$ Storekeeper's Department. 1,346 98 1,100 \$	Def All OF SERVICE. 1870. 1876. Oil and Waste	Series 1870. 1870. 1870. Oil and Waste

APPENDIX H.

Miscellaneous Expenses.

Year 1869.	DETAIL OF SERVICE.	1st Ha 1870.		2nd Ha 1870.	1	Total 1870.	
\$ C.	Paul Estate Manage	\$		\$	c.	\$	c.
5,710 72	Real Estate, Taxes on	2,920		3,474	81	6,394	83
	Legal Expenses	1,495	50	1,558	45	3,053	95
589 39	Damages on Traffic Account "on Accident and	356	76	256	20	612	
423 88	(Casualties	253	56	790	74	1,044	30
7,014 45	Freight Insurance, Accident and	3,480	50	5,550	27	9,030	77
2,414 79	Guarantee	1,440	00	708	80	2,148	90
2,351 99	Interest and Discount	2,193					
469 14	Postage and Telegraphs	249				3,961	
3 871 10	Contingencies			253	10000	503	
0,071 10	contingencies	1,979	19	2,931	99	4,911	18
24,871 08	provide an applied to the	14,368	91	17,291	88	31,660	79

1

Exter

New W dix I New M Appe New G Govern as pe

\$ 8.300

8,300 1,703

> 5,776 1,020 1,553 808

19,161

2.8

APPENDIX I.

17

General Charges.

Year 1869.		DETAIL OF SERVICE.	1st Ha 1870.		2nd Ha 1870.	lf	Total 1870.	
\$	e.	Toronto Direction and Man-	\$	c.	\$	c.	\$	c.
8,300	00	agement	4,150	00	5,366	65	9,516	65
1,703	36	London Direction and Agency Secretary and Accountant, Audit, Pay & Traffic Clerks,	851	68	1,581	67	2,433	
5,776	68		3,050	00	3,099	98	6,149	98
1,020	00	Auditors	610	00	610	00	1,220	00
1,553	07	Travelling Expenses	1,009	41	2,050	49	3,059	90
808	69	Exchange on London	177	77	498	06	675	83
19,161	80		9,848	86	13,206	85	23,055	71

2.85

ł l

- .64845 5 00 -2

0.0

Percentage on Gross Receipts, 3.14

APPENDIX K.

Extension Services in New Works and Buildings, New Rolling Stock and other Equipments.

DETAIL OF SERVICE.	1st Ha 1870.		2nd Ha 1870.		Total 1870.	
	\$	c.	\$	c.	\$	c.
New Works and Buildings, as per Appen- dix L New Machinery and Rolling Stock, as per	29,168	10	37,202	61	66,370	71
Appendix M	20,082	58	37,762	04	57,844	62
New General Outfit, as per Appendix N Governmentand other Exceptional charges,	1,793		3,451		5,245	
as per Appendix O	3,167	50	3,619	75	6,787	25
Totals	54,211	84	82,036	19	136,248	03

APPENDIX L.

New Works and Buildings.

Y 18

\$

6,

¥ 1, 5, 7,

Year 1869.	1	DETAIL OF SERVICE.	1st Ha 1870		2nd H 1870		Tota 1870	
\$ c.		·	\$	c.	\$	c,	\$	c.
136 48		Bridges and Culverts	55	75	187	41	243	16
49,630 50		Buildings	16,802	20	8,307	20	25,109	40
35 00	66	Wharves						
2,451 55	66	Turntables and Track-Scales	164	96	1,683	45	1,848	41
	66	Cribs and Booms	158	53	852			
	66.	Clearing and Grading Station			0.010		-,	
10,732 51		Yards and Right of Way	6,512	07	3,074	32	9,586	39
	66	Crossings, Cattle Guards and	.,	~.	0,01.4	~~	0,000	00
508 73		Signboards	142	90	124	36	267	26
6,629 55		Fences and Gates, Main Line.						
0,020 00	66	Fences and Gates, Terminal	2,000	30	0,100	20	0,100	00
331 35		Stations	935	64	901	91	1,136	85
001 00		Fences and Gates, Way	200	03	001	41	1,100	00
745 60		Stations	544	46	786	00	1 991	45
7,856 21		Extension of Track Sidings			18,095			
1,000 21		Extension of Track Sturngs	4,014	10	10,000	09	20,001	20
79,057 48			90 168	10	37,202	61	66 970	71
10,001 20			20,100	TO	01,202	01	00,010	11
				1				

APPENDIX M.

New Machinery and Rolling Stock.

Year 1869.		DETAIL OF SERVICE.	1st Ha 1870.		2nd Ha 1870.		Total 1870.	
\$	c.	N	\$	c.	\$	c.	\$	ċ.
30,898	60	New Locomotive Engines and Tenders	9,697	97	7,417	09	17,115	06
		New Stationary Engines New Tools, Fixed and Shop	69	86			69	86
1,023	60	Machinery.	78	46	1,935	70	2,014	1
		New Elevator Machinery New Passenger and Baggage	1,257	78			1,314	
		Cars	1,785	70	1,310	52	3,096	22
36,537	21	New Freight and all other Cars	7,192	81	27,014	83	34,207	64
68,459	41	s where he for a	20,082	58	37,762	04	57,844	6

APPENDIX N.

New General Outfit.

1870.		1870.		1870.	
\$	c.	\$	c.	\$	c.
1,139	74	2,062	96	3,202	70
459	72	551	81	1.011	53
33	75	652	57	686	
160	45	184	45	344	90
1,793	66	3,451	79	5,245	45
	\$ 1,139 459 33 160		\$ c. \$ 1,139 74 2,062 459 72 551 33 75 652 160 45 184	\$ c. \$ c. 1,139 74 2,062 96 459 72 551 81 33 75 652 57 160 45 184 45	\$ c. \$ c. \$ 1,139 74 2,062 96 3,202 459 72 551 81 1,011 33 75 652 57 686 160 45 184 45 344

c.

c.

APPENDIX O.

Government and other Exceptional Charges.

Year 1869.	DETAIL OF SERVICE.	1st Ha 1870.		2nd Ha 1870.		Total 1870.	
1,511 00	Railway Inspection Expenses Parliamentary Expenses Agencies and Commissions	\$ 237 40 2,920	c. 50 00 00	\$ 237 400 2,982		\$ 475 410 5,902	00
7,826 00		3,167	50	3,619	75	6,787	25

NORTHERN RAILWAY OF CANADA. ENGINEER'S DEPARTMENT.

APPENDIX P.

Detail of New Works and Buildings executed in year ending 31st December, 1870.

TERMINAL STATIONS :				
Grain Elevator, Toronto Through Freight House, Toronto Temporary Flour "" Blacksmith Shop addition, " Weigh Scale House, " Tool House, "	\$8,027 996 1,223 788 264 217	86 43 52 06 22		
Car Inspector and Oil House, Toronto Employees' Boarding House, Collingwood Sundry Small Buildings, Toronto	440 3,820 341	05	10 110	
WAY STATIONS :		_	16,119	04
Passenger Stations :				
Thornhill extension King " Bradford " Gilford "	1,608 1,583 744	75 57		
Gilford "	925	58	4 000	47
Oil and Tool Houses, &c	961	46	4,862	
Employees' Dwellings:				
Boarding House, Ballast Pit, Richmond Hill Agent's House, King Foreman Blacksmith's House, Aurora Station Agent's House, Gilford	747 919 628 870	43 40		
		-	3,165	89
NEW BRIDGES AND CULVERTS:				
7 Timber Culverts at Sections Nos. 1, 5, 7, 15 & 18	243	16	243	16
NEW TURN-TABLES AND TRACK-SCALES :	90.00			
Track-scale and approaches, Toronto	1,848	41	1,848	41
NEW CRIBS AND BOOMS:				
Boom Cribs, Toronto "Collingwood	158 852			
		-	1,010	65
NEW CROSSINGS, CATTLE GUARDS AND SIGN BOARDS :				
4 Cattle Guards on Sections Nos. 4, 17, 19 20 Farm Crossings on Sections Nos. 11, 12,	267	DR		•
13, 16, 18, 19	207	20	267	26

These

NE

STA

CLE

Ex

Brought fo	rward		\$	28,478	88
NEW FENCES AND GATES:					
Main Line, 121 Miles Post and Boar Bell Ewart Branch, half mile Picket	d Fence }	\$5,199	86	5,199	86
STATIONS :					
Terminal Way		1,136 1,331		2,468	30
CLEARING AND GRADING STATION YARDS	AND RIGHT OF	F WAY	: '		
Station Yard, City Hall, Toronto			56		
 ⁴⁴ Brock Street, Toron Water Lots, 3,900 Cubic Yards Station Yard, Richmond Hill ⁴⁴ King ⁴⁵ Aurora ⁴⁶ Aurora ⁴⁷ Aurora ⁴⁶ Cattle Y'd and Roadw ⁴⁷ Lefroy ⁴⁸ Bell Ewart ⁴⁹ Cattle Y'd & Roadwa ⁴⁴ Barrie ⁴⁶ Mew Lowell ⁴⁷ Collingwood ⁴⁸ Ditching & clearing F 	ay, Bradford y, Allandale	6 111 52 351 19 36 512 45 157 85 27	06 50 20 75 05 46 65 69 89 50 24 50	9,586	39
EXTENSION OF TRACK AND SIDINGS:					
Extension of Yard and Elevator Tra New Emigrant Siding, Garrison Con "Gravel Pit" Richmond H Extension of Sidings, Newmarket Thompson, Smith & Son's Mill Sidi Extension of Sidings, Gilford White & Co.'s Mill Siding, Essa Smith & Dobbie's "Pine Pl Yale & Co.'s "Gilford States	mmon, " Iill ng, Bradford ains, Angus				

Hotchkiss, Feckhain & Co. S and Sking, for lingwood Extension of Weigh Scale Siding, Collingwood Total Extension of Sidings, 1870, 3.67 Miles \$20,637 28 20,637 28

Total Cost New Works and Buildings, 1870, 2*

66,370 71

r

NORTHERN RAILWAY OF CANADA. ENGINEER'S DEPARTMENT.

22.

APPENDIX Q.

Characteristics of Railway Year, 1870.

LENGTH OF TRACK LAID IN T IRON .
Main Line. {From East side of East Market Street, Toronto, to South side } 94.96
Bell Ewart Branch 1.84
Barrie "
Station Yard Sidings 19 62 Miles. Mill and Storehouse Sidings 4 36 121.51
Previously returned
Increase
Average Weight of Rail per yard 58 lbs.
Minimum Radius of Curvature
Maximum Grade per Mile going North
201111
Number of Pegular Stations including Termini
" Telegraph Stations
" Engine Houses
" Stalls for Engines 17
" Machine Shop, Toronto 1
Blacksmith Supps
Carpenter nois
" Car Repair Shops 1 " Tool Houses
" Turn-table Roof, Collingwood 1
" Flour Sheds 3
¹⁶ Store Sheds, Lefroy and foronto
"Watchmen's Houses
··· On nouses
Tank Houses—/ Brick, 8 Frame 15
4 Ice Houses—Toronto and Allandale
" Elevators-2 Through and 1 Local
" General Offices, Torouto 1
"Boarding Houses for Company's Em loyees
notels- foronto and Collingwood 2
 Station Houses and Dwellings attached
" Track and Storekeeper Scales 4
4. Fire Engines
" Sawing Machines 2
HOUSES FOR EMPLOYERS :
" Station Agents 12
" Switchmen
" Trackmen, &c 29
WAY STATIONS : 48
4 Supplied by Pumps
15
Woods Sheds (average capacity 600 cords).
Freight Houses 100 feet in length and over 13
" under 100 feet in length 6
" partially fitted up as Grain Stores
partiany need up as Grain Stores
AVERAGE NUMBER OF EMPLOYEES: Engineer's Department
Locomotive " 160
Locomotive "

St I En

N

APPENDIX R.

Statement of the Number and Condition of Locomotive Engines at 31st December, 1870.

.51

I

eet. "194204171331241322210154231225544222

48

15 6

19 14

No. of	Remarks.
Engine.	
1	Has had a general repair ; is in good working order.
2	" running " " fair "
3	general nrst-class
4	Taken into shop for a general repair.
5	Had a slight repair ; is in good order.
6	" general " " " condition.
2 3 4 5 6 7 8 9	In good working order.
8	In fair " after a general repair.
	Has had a general repair ; in good order.
10	Is reconstructed as a new engine ; is in first-class order.
11	Thoroughly overhauled in Machinery and Boiler ; is now in first- class order.
12	Had a general repair ; in good working order.
13	" " " first-class "
14	In shop for complete repair ; will be out in February.
15	General repair ; in good working order.
16	In shop for thorough overhaul; will be turned out in March.
17	General repair ; is in complete order.
18	Had a slight repair ; is now in good working order.
19	" general " " "
20	" slight " " "
21	" " " first-class order.
22	New Freight Engine built at Company's Works, and nearly ready for service.
23	Had slight repairs ; in first-class order.
24	Requires slight repairs.

NOTE.—All Boilers not having been thoroughly overhauled and tested in 1869, have been tested with hydraulic pressure to 180 lbs. per square inch, 125 lbs. being the working pressure.

APPENDIX S.

Statement of the Number and Condition of Rolling Stock, &c., at 31st December, 1870.

TOTAL No. IN 1869.	Description.	TOTAL No. IN 1870.	Remarks.
17	First Class Passenger Cars	18	One built new during the year ; all in good order.
3	Mail and Smoking Cars	3	In good order.
4	Baggage and Express Cars	42	Slightly repaired ; are in good order.
2	Boarding Cars.		
1	Wrecking "	1	In good order.
3	Long Conductor's Cars	36	Slight repairs ; in good order.
6	Short Do		Built new in 1869; "
2	Oil Cars		Are numbered with the Cattle Cars.
	Cattle Cars	8	4 new built, 2 taken from Box Cars, and 2 Oil Cars; total 8.
147	Box Freight Cars	145	2 were taken for Cattle Cars, 19 have been rebuilt as new cars, 55 are in progress of heavy repairs, the balance (71) are in first-class order.
346	Long Platform Cars	410	64 built new and added to stock ; all in good order.
4	Short Do. Do	4	Require to be re-built.
	Grain Cars	1	Fitzed up for use at new Elevator.
3	Fire Engines	3	2 in complete order; 1 requires repairing.
2	Wood Sawing Engines	2	In good repair.
3	Grain Elevator Do	3	New Engine at Toronto Elevator, 2 at Collingwood Station ; all in good order.
1	Shop Engine	1	Requires a new Boiler ; have one nearly finished.

NORTHERN RAILWAY OF CANADA. MECHANICAL DEPARTMENT.

ADDENDIT T

APPENDIX T.

Statement of the Cost of Working and Repairing Engines (per mile in cents) for Year ending 31st Dec., 1870.

Month.	Engine Miles.	Cubic feet.	Cost.	Oil & Lbs. ¥ 100 miles run,	Tallow.	Cost of Small Stores.	Proportion of Attendance.	Enginemen, Firemen, and Cleaners.	Total Cost of Work- ing.	Cost of Wages repair- ing.			Total Cost of Working and Repairing.	Remarks.
January. February March April May June July August Sept'r October Nov'r Dec'r	$\begin{array}{r} 36,724\\ 42,703\\ 59,364\\ 67,376\\ 65,040\\ 63,681\\ 61,026\\ 60,838\\ 52,545\end{array}$	$\begin{array}{c} 3.28\\ 3.40\\ 2.92\\ 2.68\\ 2.79\\ 2.57\\ 2.35\\ 2.61\\ 2.46\\ 2.74\\ 2.66\\ 2.92\\ \end{array}$	$\begin{array}{c} 6.91\\ 7.17\\ 6.16\\ 5.65\\ 5.89\\ 5.42\\ 4.95\\ 5.50\\ 5.18\\ 5.78\\ 5.60\\ 6.16\\ \end{array}$	6.25 6.51 5.84 6.50 6.14 6.58 6.18 6.52 6.58 6.08 6.20	.38 .32 .33 .33 .27 .28 .30 .30 .30 .32 .35 .39 .39	.28 .28 .30 .23 .18 .28 .30 .23 .28 .25 .24 .29	114 .19 .18 .19 .16 .12 .10 .11 .11 .11 .11 .13 .17	$\begin{array}{c} 4.14 \\ 4.14 \\ 4.27 \\ 5.11 \\ 3.92 \\ 3.61 \\ 3.54 \\ 3.71 \\ 3.70 \\ 3.71 \\ 3.68 \\ 3.75 \\ 4.14 \end{array}$	$\begin{array}{c} 11.90\\ 12.22\\ 12.09\\ 10.29\\ 10.07\\ 9.62\\ 9.84\\ 9.60\\ 10.17\\ 10.11\\ 11.15\\ \end{array}$	4.35 5.05 5.35 3.91 2.51 2.38 2.33 2.65 1.98 1.78 2.55 3.68	$\begin{array}{r} 1.48\\ 4.19\\ 4.57\\ 5.28\\ 1.66\\ 1.34\\ 2.68\\ 2.47\\ 1.87\\ 2.22\\ 1.26\\ 2.18\end{array}$	$5.83 \\ 9.24 \\ 9.92 \\ 9.19 \\ 4.17 \\ 3.72 \\ 5.01 \\ 5.12 \\ 3.85 \\ 4.00 \\ 3.81 \\ 5.86 \\$	$\begin{array}{c} 17.73\\ 21.46\\ 22.01\\ 19.48\\ 14.24\\ 13.34\\ 14.38\\ 14.96\\ 13.45\\ 14.17\\ 13.92\\ 17.01\\ \end{array}$	Wood was charged du- ring the year at \$2.70006 per cord. 46.09 miles run per cord consumed. 15.70 miles run per lb. or pint of oil and tallow consumed.
Totals	626,104	33.38	70.37	75.91	3.96	3.14	1.68	47.28	126.43	38.52	31.20	69.72	196.15	·····
Average for 12 Months.	52,175	2.78	5.86	6.32	.33	.26	.14	3.94	10.53	3.21	2.60	5.81	16.34	16.94

Increase 1870..... 1.10

APPENDIX U.

Statement showing the Total Cost (per Train Mile) for Running and Repairing Cars for year ending 31st December, 1870.

MONTH.	Train Miles.	Cost of Wages Repairing.	Cost of Stores Running and Repairing.	Total Cost of working and Repairing.	
January February March	28,973 31,422	3.25 3.68	1.68 5.16	4.93 8.84	
April	24,854 33,903	5.30 3.96	5.38 4.28	10.68	
May	45,600	3.29	3.81	7.10	
June	50,626 48,987	2.58 2.48	2.49 2.81	5.07 5.29	
August	47,240	2.86	4.37	7.23	
September	45,301	2.52	3.69	6.21	
November	45,619 39,592	2.82	4.03 5.78	6.85	
December	32,599	3.64	8.00	9.12 11.64	
Totals	474,716	39.72	51.48	91.20	
Average for 12 months	39,559	3.31	4.29	7.60	

Cost (per Train mile) Running and Repairing in 1870 7.60

Increase, 1870..... 1.70