Technical and Bibliographic Notes / Notes techniques et bibliographiques

The Institute has attempted to obtain the best original copy available for scanning. Features of this copy which may be bibliographically unique, which may alter any of the images in the reproduction, or which may significantly change the usual method of scanning are checked below. L'Institut a numérisé le meilleur exemplaire qu'il lui a été possible de se procurer. Les détails de cet exemplaire qui sont peut-être uniques du point de vue bibliographique, qui peuvent modifier une image reproduite, ou qui peuvent exiger une modification dans la méthode normale de numérisation sont indiqués ci-dessous.

	Coloured covers / Couverture de couleur		Coloured pages / Pages de couleur
	Covers damaged / Couverture endommagée		Pages damaged / Pages endommagées
	Covers restored and/or laminated / Couverture restaurée et/ou pelliculée		Pages restored and/or laminated / Pages restaurées et/ou pelliculées
	Cover title missing / Le titre de couverture manque		Pages discoloured, stained or foxed/ Pages décolorées, tachetées ou piquées
	Coloured maps /		Pages detached / Pages détachées
ł	Cartes géographiques en couleur	~	Showthrough / Transparence
	Coloured ink (i.e. other than blue or black) / Encre de couleur (i.e. autre que bleue ou noire)		Quality of print varies / Qualité inégale de l'impression
	Coloured plates and/or illustrations / Planches et/ou illustrations en couleur Bound with other material /		Includes supplementary materials / Comprend du matériel supplémentaire
	Relié avec d'autres documents		
	Only edition available / Seule édition disponible Tight binding may cause shadows or distortion		Blank leaves added during restorations may appear within the text. Whenever possible, these have been omitted from scanning / II se peut que certaines pages blanches ajoutées lors d'une restauration apparaissent dans le texte, mais,
V]	along interior margin / La reliure serrée peut causer de l'ombre ou de la distorsion le long de la marge intérieure.		lorsque cela était possible, ces pages n'ont pas été numérisées.

 \checkmark

Additional comments / Commentaires supplémentaires: Continuous pagination.

The Maritime Medical News,

(HALIFAX, NOVA SCOTIA)

A MONTHLY JOURNAL OF MEDICINE and SURGERY.

VOL. V.—No. 3. MARCH, 1893.

FAIRCHILD'S

ESSENCE OF PEPSINE

Is the most active, most agreeable, most successful of all fluid pepsin preparations.

It has for ten years been the standard.

As a pharmaceutical product and as a remedy, it is far superior to, more skilfully made and more effective than the whole class of "elixirs," "wines," and similar fluid preparations.

It contains the peptic and the rennet ferments in an exceedingly active form and in a combination so agreeable and grateful to the stomach as to render it often immediately effective in extreme cases of Dyspepsia, with intolerance of food, flatulence, etc. In many cases it is found far more effective than pepsine in any other form.

FAIRCHILD BROS. & FOSTER, NEW YORK.

PRINTED BY JAMES BOWES & SONS, 125 HOLLIS ST., HALIFAX.

THE BEST ANTISEPTIC.

FOR BOTH INTERNAL AND EXTERNAL USE.

P. 7STRPNE.

Formula .- Listerine is the essential antiseptic constituent of Thyme, Eucalyptus, Baptisia, Gaultheria and Mentha arvensis, in combination. Each fluid drachm also contains two grains of refined and purified Benzoboracic Acid.

Dose, --Internally: One tenspoonful three or more times a day (as indicated), either full strength, or diluted, as necessary for varied conditions.

LISTERINE is a well known antiseptic agent—an antizymotic—especially useful in the management of catarrhal conditions of the mucous membrane, adapted to internal use, and to make and maintain surgical cleanliness-asepsis- in the treatment of all parts of the human body, whether by spray, irrigation, atomization, or simple local application, and therefore characterized by its particular adaptability to the field of

PREVENTIVE MEDICINE-INDIVIDUAL PROPHYLAXIS.

Physicians interested in LISTERINE will please send us their address, and receive by return mail our new and complete pamphlet of 36 pages, embodying :

A Tabulated Exhibit of the action of LISTERINE upon inert Laboratory Compounds

Full and Exhaustive Reports and Clinical observations from all sources, confirming the utility of LISTERINE as a General Antisceptic for both internal and enternal use: and particularly

Microscopic Observations, showing the comparative value and availability of various antisentics in the treatment of Diseases of the Oral Cavity, by W. D. MILLER, A. B., PH. D., D. D. S., Professor of Clinical Dentistry, University of Berlin, from whose deductions LISTERINE appears to be the most acceptable prophylactic for the sure and preservation of the teeth.

Diseases of the Uric Acid Diathesis. TA MBERT'S DRANGEA. LITHIATE

KIDNEY ALTERATIVE-ANTI-LITHIC.

Formula .--Each fluid drachm of "Lithiated Hydrangea" represents thirty grains of FRESH HXDRANGEA and three grains of CHEMICALLY FURE BENZO-Salicylate of Lithia. Prepared by our improved process of osmosis, it is invariably of definite and uniform therapeutie strength, and hence can be depended upon in clinical practice.

Dose,-One or two teaspoonfuls four times a day (preferably between meals).

Urinary Calculus, Gout, Rheumatism, Bright's Disease, Cystitis, Hematuria Albuminuria and Vesical Irritations generally.

LISTERINE AND LITHATED HYDRANCEA MAY BE OBTAINED FROM BROWN & WEBB, of Halifax, or from our Canadian Agent, W. LLOYD WOOD, of Toronto. British Agents, S. MAW, SON & THOMP'SON, London.

WE HAVE had prepared for the convenience of Physicians Dietetic Notes, suggesting the articles of food to be allowed orprohibited in several of these diseases.

These Dietetic notes have been bound in the form of small perforated slips for Physicians to distribute to their patients. Mailed gratis upon request, together with our latest compilation diet is most favourable for patients with of cases, reports and clinical observations, bearing upon the chronic rheumatic trouble, treatment of this class of diseases.

Lambert Pharmacal Company.

SAINT LOUIS, U. S.

RHEUMATISM.

Dietetic Note .- A fruit and vegetable

ALLOWED, — Beef and mutton in modera-tion, with horse radish as a relish; fish and eggs, green vegetables, and fruit, especially lemons. The skimmed milk diet has been advocated by some authors. Avon.—Starchy and saccharine food; all malt liquors, wines and coffee.

UNIVERSITY OF TORONTO.

MEDICAL FACULTY.

PROFESSORS, LECTURERS and DEMONSTRATORS.

.J. H. RICHARDSON, M. D., Tor., Professor of Anatomy. A. PRIMROSE, M. B., C. M., Edin., Associate Professor and Demonstrator of Anatomy. H. WILBERFORCE AIKINS, B. A., M. B., Tor., Lecturer in Anatomy. W. B. THISTLE, M. D., Tor. F. N. G. STARR, M. B., Tor. Assistant Demonstrators of Anatomy. F. W. CANE, M. B., Tor. A. R. GORDON, M. B., Tor. W. T. AIKINS, M. D., Tor., LL. D., Professor of Surgery. L. MCFARLANE, M. D., Tor., Professor of Clinical Surgery. I. H. CAMERON, M. B., Tor., Professor of Clinical Surgery. G. A. PETERS, M. B., Tor., Associate Professor of Surgery and Clinical Surgery. JOHN CAVEN, B. A., M. D., Tor., Professor of Pathology. J. E. GRAHAM, M. D., Tor., Professor of Medicine and Clinical Medicine. A. MCPHEDRAN, M. B., Tor., Associate Professor of Medicine and Clinical Medicine. W. B. CAVEN, M. B., Tor., Lecturer in Clinical Surgery. JAMES M. MCCALLUM, B. A., M. D., Tor., Professor of Pharmacology and Therapeutics. O. R. AVISON, M. D., Tor., Demonstrator of Materia Medica and Elementary Therapeutics. UZZIEL OGDEN, M. D., Tor., Professor of Gynecology. A. H. WRIGHT, B. A., M. D., Professor of Obstetrics. R A. REEVE, B. A., M. D., Tor., Professor of Ophthalmology and Othology. G. H. BURNHAM, M. D., Tor., Clinical Lecturer in Ophthalmology and Otology. GEO. R. MCDONAGH, M. D., Tor., Lecturer in Laryngology and Rhinology. W. OLDRIGHT, M. A., M. D., Tor., Professor of Hygiene. W. H. ELLIS, M. A., M. B., Tor., Lecturer in Toxicology. BERTRAM SPENCER. M. D., Tor., Medical Lecturer in Medical Jurisprudence. HON. DAVID MILLS, LL. B., Q. C., Legal Lecturer in Medical Jurisprudence. DANIEL CLARK, M. D., Tor., Extra Mural Professor of Medical Psychology. R. RAMSAY WRIGHT, M. A., B. Sc., EDIN., Professor of Biology. A. B. McCALLUM, B. A., M. B., Tor., PH. D. Johns Hopkins, Professor of Physiology. WM. H. PIKE, M. A., PH. D., Professor of Chemistry. W. H. ELLIS, M. A. M. B., Tor., Lecturer in Chemistry. W. L. MILLER, B. A., PH. D., Demonstrator of Chemistry. JAMES LOUDON, M. A., Professor of Physics.

The regular course of instruction will consist of four Sessions of six months each, commencing October 1st.

There will be a distinct and separate course for each of the four years.

The lectures and demonstrations in the subjects of the First and Second years will be given in the Biological Laboratory and the lecture rooms of the University.

Lectures and demonstrations in the subjects of the Third and Fourth years will be given in the building of the Medical Faculty, corner of Gerrard and Sackville streets.

Clinical teaching (largely bedside) in the Toronto General Hospital; Burnside Lying-in Hospital, and other medical charities of Toronto.

Fees.-Lectures and Demonstrations: 1st year, \$75; 2nd year, \$75; 3rd year, \$85; 4th year, \$85. Registration for Lectures, \$5.00. Registration for Matriculation, \$5.00. Annual Examinations, each \$5.00. For Examinations in Practical Chemistry, 50c. For admission ad eundem statum, \$6. Degree, \$20.00. Hospital Perpetual Ticket, \$24.00. Lying in Hospital, \$8.00.

W. T. AIKINS, M. D., LLD., Dean. JAMES BREBNER, B. A., Registrar.

THE MARITIME

MEDICAL NEWS,

ESTABLISHED 1888.

SUBSCRIPTION PRICE, ONE DOLLAR PER ANNUM.

All Medical Men in the Maritime Provinces may well take an interest in this only local journal.

Subscribers, interest your professional neighbors in the News.

Established

LEITH HOUSE.

1818.

KELLEY & GLASSEY,

(SUCCESSORS A. MCLEOD & SONS.)

Wine and Spirit Merchants.

IMPORTERS OF ALES, WINES AND LIQUORS.

Among which is a very superior assortment of

Port and Sherry Wines, Champagnes, Bass's Ales, Guinness's Stout, Brandies, Whiskies, Jamaica Rum, Holland Gin, suitable for medicinal purposes; also, Sacramental Wine, and pure Spirit (65%) for Druggists.

WHOLESALE AND RETAIL.

Please mention the MARITIME MEDICAL NEWS,.

McGILL UNIVERSITY, Montreal.

Faculty of Medicine. Sixtieth Session, 1892-93.

FACULTY.

SIR WILLIAM DAWSON, C. G. M., LL, D., Ft R. S., Principal and Professor of Natural History. ROBERT CRAIK, M. D., Dean of the Faculty.

EMERITUS PROFESSORS.

W. WRIGHT, M. D., L. RC. S. DUNCAN, C. McCALLUM, M. D., M. R. C. S. E., G. E. FENWICK, M. D. PROFESSORS

ROET. CRAIK, M. D., Prof. of Hygiene and Pub. Health.

G. P. GIRDWOOD, M. D., M. R. C. S. Eng., Prof. of Chemistry.

GEORGE ROSS, A. M., M. D., Professor of Medicine. THOS. G. RODDICK, M. D., Professor of Surgery and

Clinical Surger, J., Fiberson of Surgery and Clinical Surger,
 WILLIAM GARDNER, M. D., Professor of Gynecology,
 F. J. SHEPHERD, M. D., M. R. C. S., Eng., Professor of Auatomy and Librarian of the Faculty.
 F. BULLEE, M. D., M. R. C. S., Eng., Professor of Ophthelepology and J. Ophthelepology and J. Ophthelepology

Ophthalmology and Otology.

WM. SUTHRLAND, M. D. L. R. C. P., Lon., Curator, of the Museum. GEO. W. MAJOR, B. A., M. D., Lecturer in Laryngo-

Jogy.
 A. D. BLACKADER, B. A., M. D., M. R. C. S., Eng. Lecturer in Diseases of Children.

T' JOHNSON ALLOWAY, M.D., Inst'r in Gynecology

The Collegiate Courses of this School are a Winter Session, extending from the 1st of October to the end

of March, and a Summer Session from the end of the first week in April to the end of the first week in July. The sixtieth session will commence on the 1st of October, and will be continued until the end of the following March; this will be followed by a Summer Session, commencing about the middle of April and ending the first week in July.

Founded in 1824, and organized as a Faculty of McGill University in 1829, this School has enjoyed, in an unusual degree, the confidence of the profession throughout Canada and the neighbouring States.

One of the distinctive features in the teaching of this School, and the one to which its prosperity is largely due, is the prominence given to Clinical Instruction. Based on the Edinburgh model, it is chiefly Bed-side, and the student personally investigates the cases under the supervision of special Professors of Clinical Medicine and Surgery.

The Primary subjects are now all taught practically as well as theoretically. For the department of Anatomy, besides a commodious and well-lighted dissecting room, there is a special anatomical museum and a bone-room. The other branches are also provided with large laboratories for practical courses. There is a Physiological Laboratory, well-stocked with modern apparatus; a Histological Laboratory, sup-plied with thirty-five microscopes; a Pharmacological Laboratory; a large Chemical Laboratory, capable of Science 76 students at work at a time.

Besides these, there is a Pathological Laboratory, well adapted for its special work, and associated with it are two "culture" rooms, in which the various forms of Bacteria are cultivated and experiments in Bacteriology carried on.

Recently extensive additions were made to the building and the old one remodelled, so that besides the Laboratories, there are two large lecture-rooms capable of seating 300 students each, also a demonstrating room for a smaller number. There is also a Library of over 10,000 volumes, a museum, as well as readingrooms for the students.

In the recent improvements that were made, the comfort of the students was also kept in view.

MATRICULATION.-Students' afrom Ontario and Queents was also apprint view. Students from the United States and Martine Provinces, before entering upon their's studes. Students from the United States and Martime Provinces, unless they can produce a certificate, of having passed a recognized Matriculation Examination, must present themselves for the Examination of the University on the first Friday of October or the last Friday of March. HOSPITALS. The Montreal General Hospital has an average number of: 150 patients in the words,

HOSPITALS. "The Montreal General Hospital has an average number of 150 patients in the wards, the majority of whom are affected with diseases of an acutic that acter. The shipping and the large manu-factories contribute a great many examples of accidents and surgical cases." In the Outdoor Department there is a daily attendance of between 75 and 100 patients, which affords excellent instruction in minor surgery, routine medical practice, venereal diseases, and the diseases of children. Clinical derkships and dresserships can be obtained on application to the members of the Hospital staff. The Royal Victoria Hospital, with 250 beds, will soon be opened, and students will have free entrance into its wards. **REQUIREMENTS FOR DEGREE**. — Every candidate must be 21 years of age, having studied medi-cine during four six months Winter Sessions, and one three months' Summer Session, one Session being at this School, and must pass the necessary examination.

this School, and must pass the necessary examination.

For further information, or Annual Announcement, apply to

and the states

نہ ہے

R. F. RUTTAN, M. D., Registrar Medical Faculty, McGill College

JAMES STEWART, M. D., Prof. of Clinical Medicine.
GEORGE WILKINS, M. D., M. R. C. S., Professor of Medical Jurisprudence and Lecturer on Histology P. P. FNHALLOW, B. Sc., Professor of Botany.
T. WESLEY MILLS, M. A., M, D., L. R. C. P., London, Professor of Physiology.
JAS. C. CAMERON, M. D., M. R. C. P. I., Professor of Midwitery and Diseases of Infancy.
R. F. RUTTAN, B. A., M. D., Assistant Professor of Chemistry, and Regis Frar of the Faculty.
JAS. BELL, M. D., Associate Prof. of Clinical Surgery.

DEMONSTRATORS, INSTRUCTORS, &c.

F. G. FINLAX, M.D., Sen. Demonstrator of Anatomy,

H. S. BINKETT, M.D., Jun. HERRY A. LAFLEUR, B.A., M.D., Instruc, in Medicine GEO. ARMSTRONG, M. D., Instructor in Surgery. JOHN ELDER, B. A., M. D., Assistant Demonstrator

of Anatomy.

7 Keasons whu

superior

I. DICESTIVE POWER "In other words, Papoid possesses the combined powers of the Salivary, Gastric, and Pan-creaticferments." (KILMER.—Paper read before New Jersey Pharmaceutical Association.)

C. ACTS THROUCHOUT ENTIRE ALLMENTARY CANAL "An additional advantage of Papoid (in diphtheria) is that it helps Nature to digest what ever food there may be in the alimentary canal." (Love, Prof. Clinical Medicine and Diseases of Children, Marion Sims College Medicine, St. Louis.

3. STITULATES NATURAL DICESTION "Pepsin often relieves a present difficulty; but Papoid, in addition, places the stomach in condition to digest the next meal. It is far better to make the stomach do its own work. Pepsin makes the stomach lazy; Papoid does not." Due the the stomach of Medicine Leminitle Univ

LABRABEE .- Prof. Hospital College of Medicine, Louisville, Ky.)

4. ACTS IN ACID, ALKALINE OR NEUTRAL MEDIA "But much more convenient than this will be found the dusting of a minute portion of Papoid beneath the protective strips. This succeeds well, because Papoid acts best in a concen-trated medium of any reaction whatever, Pepsin only in a dilute acid solution." (MORTON, on Leg Uleers, read before Philadelphia County Medical Society.)


ACTS ON ALL KINDS OF FOOD. CAN BE COMBINED WITH ANTISEPTICS "The physiological actions of Papoid as a digestive agent have been thoroughly established. BE COMBINED WITH 5. ACTS

The physiological actions of Papoid as a digestive agent nave been introducing vestablished. It acts upon albuminoids, hydrating them and converting them into peptones. Converts starch with great promptness, the altimate product being maltose. Its cmulsifies Fats. An important point is, it can be given in conjunction with true antiseptics, even corresive sublimate in dilute solutions does not interfere with its digestive powers." (WOODBELER, Prof. Clinical Medicine, Medico Chirurgical College, Philadelphia, Pa.)

6. ACTS IN THE INTESTINES "I have accomplished more with Papoid than I was ever able to accomplish with the best Pepsin on the market. Papoid does especially well in gastro-intestinal catarrh and colitis." (Dix), Prest. Kentucky State Medical Society.)

7. COSTS LESS

AVERAGE DOSE OF PEPSIN IS ABOUT 5 GRAINS. " PAPOID BEING 1 GRAIN. 1 DOSE OF PEPSIN COSTS \$0.0143 1 " PAPOID " \$0.0125 THOMAS LEEMING & CO., MONTREAL.





PREVENTS FERMENTATION OF FOOD IN THE STOMACH. MOST POWERFUL REMEDY FOR HEALING PURPOSES. CURES:

NYSPEPSIA, GASTRITIS, ULCER OF THE STOMACH, HEART-BURN.

Send for free book of 80 pages giving articles by contributors to medical literature. PHYSICIANS WILLING TO PAY EXPRESS CHARGES WILL RECEIVE FREE SAMPLE ON APPLICATION. cozone is sold only in 4 ounce, 8 ounce, and 16 ounce bottles. Never sold in bulk.

PREPARED ONLY BY

Mention this publication.

Chemist and Graduate of the "Ecole Centrale des Arts et Manufactures de Paris" (France). SOLD BY Laboratory, 28 Prince St., New York LEADING DRUGGISTS,

The Maritime Medical News.

A MONTHLY JJURNAL OF MEDICINE AND SURGERY.

VOL. V.

HALIFAX, N. S., MARCH, 1893.

No. 3.

CONTENTS.

PAG	Е.
ORIGINAL COMMUNICATIONS:	
Renal Sarcoma-By A. J. Murray, M. D The Communicability of Typhoid Fever-By Dr. Fraser	33
Fraser	34
CORRESPONDENCE :	
Montreal Society Proceedings	
EDITORIALS:	
Dr. Morrow's Valedictory Maritime Medical Association Meeting	40 41

Original Communications.

RENAL SARCOMA.

A. J. MURRAY, M. D., FREDERICTON JUNCTION, N. B.

G. M., age 60. occupation physician, came under my observation June, 1892. I quote from my notes the following: In 1884 felt pain and uneasiness in left lumbar region. This was first noticed after a hard day's driving over rough roads. In about three months, after feeling the sense of pain over the left kidney, he began to pass bloody urine. Hæmaturia continued at irregular intervals during the entire course of the disease, greatly exsanguinating the patient. Blood casts, which must have been coagulated in the ureter, were often passed. In 1885 he noticed a distinct swelling in the left flank above the iliac crest. The tumor increased slowly. Hæmorrhages became more profuse and oftrecurring as time passed. The patient diminished in flesh and strength-a deathly pallor overspread his countenance. All along and up to within a short time of his death he had a rapacious appetite, craving the strongest food and eating with avidity, pork, bacon, roast and corned beef, ovsters, The bowels were usually conetc. This condition was often stipated. followed by diarrhœa. During the patient's active career he had used stimulants, but not excessively. One of his most marked characteristics was excessive venery. He had many gonorrhoeas but never had syphilis. Т may here state parenthetically that his venereal history was not elicited. from himself, but yet it is authentic.

Though cachectic, weak and emaciated to a degree, he continued doing some professional work until January, 1890, when he took to his bed. From this time on to his death, October 9th. 1891, the clinical record varies little from that already outlined. The morbid growth gradually increased in size, the patient's powers of life slowly but surely declined. On October 6th he was seized with diarrhea, his vast appetite gave away at the same time and three days later he died of exhaustion.

Post-mortem 40 hours after death ; body greatly attenuated. On incision,

PAGE. SELECTIONS: Treatment of Rectal Catarrh with Carbolised

 The Transmitted Cancer
 42

 Canse of Cancer
 42

 Can Cocaine be Dispensed with
 43

 The Utility of Gun-Lancing
 43

 Abuse of the Milk Diet
 43

 The Treatment of Abortion
 44

 NOTES AND COMMENTS.....

found a large retroperitoneal tumor occupying site of left kidney, filling the left half of the abdominal space and extending across to the right. The diseased mass projected into the left hypochondriac region, pushing the spleen upward and backward against the diaphragm. It had the descending colon in front, with which and the small intestines it had formed ad-Incising the growth no trace hesions. of the kidney could be found and its situation was occupied by a cavity filled with a whitish pulpy mass of necrosed tissue. The texture and color of the tumor resembled the white substance of the brain, only being firmer and having much connective The other abdominal organs tissue. were normal. There was no secondary involvement of any organ. The left kidney was hypertrophied, having for a long time done double duty.

Microscopic examination of portions of neoplasm showed it to be a typical The foregoing round celled sarcoma. is described on account of its intrinsic uniqueness and for the benefit of the many eminent physicians and others not so eminent, who have exerted their diagnostic skill upon the case. All will see how far their diagnoses have been confirmed by the autopsy. The medical opinions passed upon the case from time to time during its progress were nothing if not conflicting and many of them quite ludicrous. The patient's own diagnosis, which was foecal tumor, is not lacking in ab-The majority, however, were surdity. of opinion that it was some form of malignant renal tumor, while a few regarded it as a splenic tumor. In the early stages, when the growth was small, the diagnosis may have been difficult, but latterly, after it had increased in size and the patient had emaciated, the diagnosis should not have been difficult.

Tumor of the kidney in the male is to be differentiated chiefly from hepatic, splenic and foecal tumor. A growth

in connection with the liver does not have the colon in front of it. Unless adhesions have formed, a kidney tumor can be separated from the lower margin of the liver by means of the fingers. A splenic tumor does not have the colon in front and grows more npward than downward. With regard to foecal tumor, treatment will, in a short time clear up the diagnosis. I have not referred to the discrimination from other renal tumors, as hydronephrosis pyonephrosis, hydatid, as they did not come up in the differential diagnosis and were to a large extent eliminated by the symptoms. Treatment. In the latter stages, after the patient had become debilitated and the neoplasm had formed numerous adhesions, operation would clearly be a hopeless procedure. An early diagnosis and nephrectomy would have been the correct treatment, but it must not be forgotten that nine years ago the status of abdominal surgery was far different from what it is to-day.

•• THE COMMUNICABILITY OF TYPHOID FEVER,"

[Abstract of a Paper read by Dr. Fraser, of Little Glace Bay, before the C. B. Medical Society, on March 1st, 1893.]

The object of the paper was to open up among the members of the society a discussion of the question of the communicability of typhoid fever. The lines which should be followed in such a discussion were pointed out. The argument must be inductive and not deductive or a priori. The procedure must be from empirical facts observed by the best medical experience and the most thorough-going experimental research to the most probable general conclusions. The evidence in support of any hypothesis must consist of facts that have been thoroughly investigated and well established. That typhoid fever is communicable from one person to another is a fact established beyond doubt, but this fact regarded in its general aspect presents a contradiction; inasmuch as among the cases of persons exposed to the contagion those who do not contract the disease are at least as many as those who do. What is needed, then, is an investigation into the fundamental conditions of These condithis communicability. tions were considered under two heads. Effective transmission of the (1.)typhoid bacillus through the medium of decomposing animal or vegetable This means of communicamatter. bility is well established. The cases on record in which persons contracted the disease from cesspools, sewers, drains, dung-heaps, wet-manured soils, drinking water, bed clothing, &c., contaminated by the foecal discharges of patients are too numerous and too well known to mention. Nurtured for a certain length of time in this medium the bacillus may be transmitted to the body so as to produce fever in two ways: (1) it remains suspended in and may be conveyed by water used for drinking purposes; (2) it may be suspended in the atmosphere and may reach the blood by means of the inspired air. This condition of contagion has been found at the basis of nearly all cases of transmission of the disease that have been investigated. (2.) Communicability by means of direct emanation from the body and exhaled air. Dr. Fraser maintained and cited several cases in support of the view that this means of communication is only apparent. From all cases carefully investigated the following facts have been observed :- Attendants on the sick do not contract the disease unless they are also exposed to the decomposing excrements of the patient or to the continuing influence to which the patients' sickness is due; the garments worn by the patient and the bed-clothing do not communicate the disease to others unless they are defiled by his dejecta ; persons may be in close relation to the patient without contracting the dis-

ease, while others who have had no direct communication with him are frequently attacked. The conclusion from a vast number of such observations seems to be that no communication of the fever takes place by means of direct emanations from the surface of the body or from exhaled air but only by means of emanations from the medium of decomposing animal or vegetable matter. Then the Doctor pointed out the support given to this conclusion by modern bacteriological The typhoid bacillus when research. first discharged is slothful and not After it has remained in virulent. the stool for about 12 hours a great change takes place in its form and motions. It becomes very active and This observation corresvirulent. ponds well with the fact so frequently observed in hospitals that persons may be exposed to recent typhoid stools and fail to contract the disease, but are liable to attack if the stool has stood for over 12 hours. From the most recent bacteriological investigations we are furnished with the probable scientific principle underlying the communicability of typhoid fever, namely, that the typhoid bacillus is of such a nature that it is not capable of producing enteric fever until it is nurtured for a certain length of time in decomposing animal or vegetable It is not directly but inmatter. directly communicable. Eliminate the possibility of the disease being transmitted through the medium of decomposing matter and there is no danger of communication.

Correspondence.

DEAR M.,—You will recollect that in 1887, the Jubilee year, one million dollars were presented to the city of Montreal by Lord Mountstephen and Sir Donald A. Smith for the purpose of establishing a public hospital, to be called the Victoria Hospital. This building is rapidly approaching completion. \$750,000 have already been expended and it will probably be ready to receive patients before the close of this year. It is finely situated on the side of Mount Royal and from its windows and balconies one gets a splendid view of the city with its spires and towers, the noble sweep of the St. Lawrence and the distant peaks of Vermont and New Hampshire.

For a detailed description of this hospital, which will accommodate 250 patients, we must wait until it is fully completed; it is enough to say at present that it will rank with the finest hospitals in the world. All the experience acquired in the building of the great modern hospitals, the Royal Infirmary of Edinburgh, the Eppendorfer Hospital in Hamburg, Johns Hopkins in Baltimore, and others, has been applied to this. The lighting, the ventilation, provisions against fire and against infection are all most carefully worked out.

In architectural beauty the Victoria Hospital is second to none of these, in picturesqueness of situation it surpasses them all.

The Montreal General Hospital has lately been enlarged, a new wing having been opened in December with accommodation for 100 patients, so that the hospital has now 250 beds.

The older wards are somewhat antiquated but the new wards and operating theatre are fitted in the most recent style, large, well ventilated, and well lighted.

I had the pleasure a short time ago of seeing something of the clinical teaching of McGill College as carried on in this hospital.

At the time of my visit Dr. Roddick was unfortunately laid up with an attack of lymphangitis of the arm, but his clinique was being carried on by the Associate Professor of Surgery, Dr. James Bell, whose skill as a surgeon I had several opportunities of witnessing. Among other operations I saw him perform a nephrotomy and a prostatectomy. I also saw an interesting case of tumour, correctly diagnosed as a dermoid cyst, lying among the extrinsic muscles of the tongue, projecting downwards so as to form a swelling in the neck and also invading the cavity of the mouth and displacing the tongue backwards, interfering with respiration and giving much trouble during anesthesia. It was easily enucleated.

Dr. Bell's technique is characterized by a scrupulous attention to antiseptic details.

Dr. Shepherd, whose "Quarterly Retrospect of Surgery" is so interesting and valuable a feature in the Montreal Medical Journal, is not on duty at the hospital during winter, being occupied with his work as Professorof Anatomy.

I saw some interesting cases in the medical wards where I had the good fortune to follow Professor Stewart during his visits. If Professor Stewart has a speciality it is for nervous diseases. To these he seems to devote particular pains and his exposition of the various neuroses as they come before him, are very interesting. Dr. Stewart visits every year the chief centres of medical teaching in Europe, but in addition to these freshly gathered stores of pathological and therapeutic knowledge he gives his students (and his patients) the benefit of his own vigorous thought.

His clinical teaching is practical in the highest degree. The patient is brought into the theatre, the clinical history is read before the class, and a student is called upon to investigate the case. His examination is performed under the critical eyes of his fellow students, and when he is finished he is cross-examined on the diagnosis, pathology, prognosis and therapeusis of the case by a professor who has occasionally to exhibit an almost imperturbable patience in waiting for replies, but who evidently believes in letting the student do his own thinking. As a rule the students acquitted themselves very well indeed, and it is impossible for any student to pass successfully through this ordeal without having had practical clinical work. Then in a few terse sentences the professor reviews the salient features of the case and so concludes a thoroughly practical clinical hour

When we turn from the hospitals of Montreal to the medical class rooms at McGill we travel backward for 20 or 30 years. The class rooms are too small now for the accommodation of the increased number of students and there are not enough rooms. The class in Anatomy numbers about 200. and the dissecting room, which has been fitted up pretty well, is scarcely roomy enough for the large number who are generally at work. The museum, which is a very good one, especially rich in preparations illustrating diseases of bone, and to which Dr. Shepherd, who is an enthusiastic comparative anatomist, has made large additions, is very much cramped for space. The only rooms at all in keeping with the standing of the school are those devoted to the library, a very fine one, to which the late Dr. Howard bequeathed his valuable collection of books.

In the matter of class rooms the medical faculty of McGill is far behind Toronto.

Perhaps some wealthy Montrealer may arise who will do for the medical school of McGill, the school to which of all others she owes her present high standing, what other large hearted men have done for the Physical Science School, and if so, we may soon see McGill in possession of class rooms and laboratories for the study of medical science, second to none on the continent.

The new laboratories for Physics and Engineering are well worthy a visit from members of our profession who have so often to lament the in-

exactness of our special knowledge. Here we may see the full bloom and fruition of the Exact Sciences. There is only one word for these halls of study and research, they are perfect. Mr. MacDonald, a native of Prince Edward Island, the magnificent donor of these buildings, has spared no expense upon them. Some of the instruments in use are the best extant. and an eminent German professor has pronounced the collections of models illustrating mechanics unsurpassed in any university in the world. For the study of engineering in any department no young Canadian need go abroad.

I will conclude these notes with a curious anecdote told me by one of the professors,

The three chief benefactors of Mc-Gill are Mr. Molson, Mr. Redpath and Mr. MacDonald.

Mr. Molson is a brewer, who never tastes beer; Mr. Redpath a sugar refiner, who never takes sugar; and Mr. MacDonald, who is a tobacco manufacturer, does not use tobacco in any form. S.

SOCIETY PROCEEDINGS.

ST. JOHN MEDICAL SOCIETY.

A regular meeting of the Society was held on Feb'y 15th, 1893. Dr. Babbitt read an interesting paper entitled, "Fibro-myomata as complications of Pregnancy." He first discussed the influence of non-malignant uterine tumors in producing sterility, and in interrupting pregnancy; it was reckoned that the latter happened once in every 1.4 cases associated with fibroids.

The effects of pregnancy on fibroids was next considered. Besides increasing in size they became softer, so that it was frequently difficult to detect their presence, especially if interstitial; even fluctuation could sometimes benoticed in them, thus rendering a diagnosis from an ovarian cyst in the pelvic cavity difficult or impossible.

Mar., 1893.

The question of delivery in cases of fibroids was entered into minutely, the per centage of mortality from the various operations, as given by the authorities, being stated. Situated in the cervix the tumor might be enucleated; the submucous variety, which, however, was seldom complicated by pregnancy, might be removed, or pushed up out of the way, if low down; but in case of a higher attachment, the forceps or cephalotribe would have to be used. But a more serious condition was an interstitial or sub-peritoneal fibroid behind the uterus, and nearly filling the pelvis; even here nature sometimes caused the tumor to be drawn up out of the way by means of a special mechanism of the uterus thoroughly studied by Lefour. This failing, forceps or version could be tried, statistics being slightly in favor of the former, or, if necessary, one of the major operations could be performed.

When the placenta was situated over the site of these interstitial tumors there was great danger of excessive post-partum haemorrhage. The tumors themselves were very liable to become septic during the puerperium. Two cases were cited from the Annals of Gynæcology (July, 1892), reported by B. C. Hirst, in illustration of the latter point. Fever continued six weeks and twelve days respectively in the two cases, till the fibroids were removed by operation.

Dr. Babbitt gave the clinical history of a case that had come under his own care, terminating fatally, in which an autopsy disclosed an interstitial fibroid blocking the cervical canal. A woman, forty-six years of age, five years married but without a family, consulted him on June Ist, 1890, for symptoms of gastric distress, and vomiting of two weeks standing. On June 20th he saw her at her home, ten miles from his office; vomiting was severe and persistent; she had not menstruated for two months, but that was nothing unusual for her. On July 3rd, when he saw her again, the vomiting was worse, and a vaginal examination disclosed pregnancy. All the internal and local remedies, including local applications to the cervix, were faithfully tried but without success. Rectal alimentation was tried, but soon discontinued, on account of irritability of A consultation was held the bowel. and an attempt made to produce abortion. The sound could not be made to pass beyond an obstruction 24 inches from the external os, and the canal could only be dilated up to that point, though dilators and tents were used. The uterus was freely movable, and uniformly and evenly enlarged, and the nature of the obstruction could not be ascertained. The patient took a chill, and the temperature rose to 102° (previously it had not been above 99°). There was a slight offensive discharge, and the sound could be passed into the uterine cavity. While preparations were being made to wash out the uterus the patient took another very severe chill and soon afterwards died.

The post mortem revealed an interstitial fibroid the size of a large lemon, situated at the junction of the cervix and body, and occluding the upper part of the cervical canal. Four small sub-peritoneal fibroids were found at the fundus, and the cavity of the uterus contained a macerated foetus and placenta of three months. This had given rise to the septicamia, the cause of death. The other organs were healthy, with the exception of a few patches of slight congestion in the mucous membrane of the stomach.

Dr. Foster MacFarlane related a case where an interstitial fibroid, the size of one's fist, situated at the junction of the cervix and body, had delayed labor. The woman had been in labor five hours when he first saw her. The os was not dilated, and was directed against the pubic bone. He dilated manually, turned, and extracted the after-coming head with forceps. The child was living. The woman made MAR, 1893.

vii



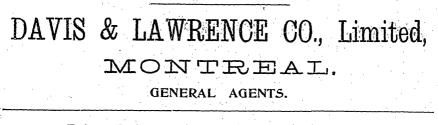
WE'desire to ask the attention of the medical profession to this invaluable expectorant, which after an expenditure of much time and study, involving considerable experimental work, MESSES. WYETH & BRO, have been enabled to perfect, and take pleasure in presenting to the trade a medicated syrup, which for beauty and efficiency we feel assured cannot be surpassed.

This preparation represents, combined in the most palatable form, the following ingredients :--White Pine Bark, Wild Cherry Bark, Spikenard Root, Balm of Gilead Buds, Blood Root, Sassafras Bark, Morph. Sulph., Chloroform and Tar. These are combined and incorporated into a syrup, which will preserve unimpaired their therapeutic properties. As an expectorant, this syrup certainly possesses exceptional merit, and in the opinion of a number of our leading physicians, has proven of invaluable service in allaying those distressing symptoms so apparent in laryngeal troubles. The introduction of Tar is certainly of inestimable value, for it not only contributes to the moderation of the cough by the promotion of expectoration, but at the same time allays nausea and increases the appetite and digestive power.

Practical physicians need hardly be told how frequently ordinary cough remedies and expectorants fail; the agents that *relieve* the cough *disorder* the stomach. It is a misfortune of the action of most remedies used against cough, that they are apt to distress the stomach and impair the appetite. As in all cases of chronic cough it is of vital importance to maintain the nutrition, the value of a remedy acting as Wyeth's White Pine and Tar can be readily appreciated.

Its efficiency is likewise manifest in relieving that obstinate and persistent irritation that frequently accompanies the development of pulmonary affections. The quantity of Morphia Sulphate which is incorporated is just sufficient to exercise a calmative effect, and yet so minute as to be free from those objections which frequently characterize preparations of this kind.

In coughs, colds, and similar affections, such as hoarseness, sore throat, etc., whether recent or of long standing, it will be found to give immediate relief, and should be administered in the following manner:—In recent coughs, from one to three teaspoonfuls as required; in chronic cases, three or four times daily, or as the attending physician may direct.



Price Per Doz., 16 oz. Bottles, \$9.00.

WYETH'S Elixir of the Digestive Ferments.

A Pleasant and Palatable Solution of the Digestive Principles secreted by the Calf and Pig, in combination with Amylopsin, the Starch digesting ferment of the Pancreas.

Physicians, chemists and patients alike, have shown a lively interest in experiments undertaken to supply defects in the digestive apparatus following prolonged illness, as well as those derangements occurring from time to time, chargeable for the most parts to our habits in taking food, incidental to modern civilization.

Thus, amylopsin converts two hundred and fifty times its weight of insoluble starch into soluble dextrine and sugar; pepsin digests two thousand five hundred times the weight of coagulated egg albumen; trypsin is an active solvent of fibrin, and acts also on the casein of milk, while steapsin prepares fats for assimilation. A combination of these four elements, did it not involve unphysiological principles, would be the ideal digestive remedy, as the proportions could be so arranged that all defects would be artificially supplied.

Close observation and repeated experimentation in the laboratory show, that under certain conditions, such a combination is not only possible, but in suitable proportions, it is practical, and possesses all of the special properties assigned to the respective ferments. To secure permanency and palatability, a small percentage of lactic and hydrochloric acids, together with aromatics and a limited amount of alcohol, have been added.

DOSE.—A teaspoonful before and after meals, or at any time when symptoms of indigestion arise.

The proteolytic ferment contained in this preparation is obtained from the stomach of both the calf and the pig, and the strength is adjusted to the following basis: One teaspoonful will digest 1,000 grains of coagulated egg-albumen, and curdle one-half pint of milk, besides reducing fibrin and fatty substances.

THERAPEUTIC INDICATIONS.— This Elixir, while of service in relieving the simple and aggravated forms of dyspepsia, is well calculated to eliminate some of the more prominent and persistent concomitants thereof, such as constipation, diarrhœa and flatulency. It will also prove useful in debilitated conditions of the system, as it may be employed to advantage for the purpose of partly predigesting foods especially indicated in disease, or during the atter-convalescence. Being adapted to all forms of dyspepsia and indigestion, its use is not contraindicated when certain functions appear to be normally performed and others arrested or retarded; its administration is uniformly followed by benefit to the entire digestive apparatus, just as benefit is derived from suitable rest, following exhaustion due to overwork.

WYETH'S ELIXIR OF THE DIGESTIVE FERMENTS may be given with perfect safety to the most fastidious, to those with delicate stomachs and to children. It does not produce nausea, and is wholly free from bitterness or bad aftertaste peculiar to medicines in general. Palatability is secured by appropriate and delicate flavoring, with slight acidity, which is carefully estimated in connection with the digestive principles present.

In addition to the valuable proteolytic and amylolytic properties possessed by ELINIR OF THE DIGESTIVE FERMENTS, it is strongly recommended as a sedative in gastric and intestinal derangements, especially those of an inflammatory character. It will prove of service also in Gastralgia, Enteralgia, Cholera Infantum, Entero-colitis, Dysentery and in the Vomiting of Pregnancy. It is well adapted to the wants of nursing mothers, and will answer a useful purpose in the case of digestive disorders occurring in teething children.

Price per Doz. 16oz. Bottles, \$14.00. JOHN WYETH & BROTHER.

Davis & Lawrence Co., L'td, Montreal, Gen'l Agents.

ran uncomplicated recovery, and the tumor slowly diminished in size.

NOVA SCOTIA BRANCH, B. M. A.

REGULAR FORTNIGHTLY MEETING.

FEB'Y 8th.

Present: Drs. Farrell (President), Tobin, Fowler, Trenaman, D. A. Campbell, Gow, Silver, Morrow, A. P. Reid, G. M. Campbell, Chisholm, Ternan, Anderson, Mader, Jones (Secretary).

Dr. Chisholm exhibited a specimen of aneurism of the transverse part of the arch of the aorta, which had burst into the trachea. The interest of the case centred in the obscurity of symptoms pointing to aneurism, more or less persistent cough of obscure origin, leading, before death, to suspicion of aneurism, which however was not detected by physical examination. Dr. D. A. Campbell had seen and examined the patient, and had noted a dullness over upper third of sternum, and that the breathing had an amphoii note indicating pressure on the trachea. There was evidence of bronchitis, yet careful examination failed to reveal any. He had detected no bruit in five cases of aneurism of the transverse portion of the aortic arch.

Dr. Ternan read a carefully prepared resume of important surgical cases occurring in various journals for the previous quarter.

Dr. Farrell mentioned the case of a man who fell from a load of hay, head foremost, to the ground. Did not feel hurt, but was paralyzed from about the waist. Breathing diaphragmatic.

Next day (when Dr. F. saw him) he was in a bad condition. There was a marked prominence between 2nd and 3rd dorsal vertebrae. Dr. F. thought the second vertebra was dislocated off the third; head and shoulders were bent forwards and to the right. Pro-

posed that extansion should be put on. Temp. was (C); refused to have extension put all some expected friend should arrive. Next day found him worse and evidently dying.

On Feb. 22nd, after a short discussion on diphtheria in Halifax, the members adjourned to the Queen Hotel and enjoyed a hot supper.

THE MOST EXPLOSIVE SUBSTANCE,----The most unstable compound known to chemistry, and therefore the most explosive substance so far discovered. is chloride of nitrogen, which probably consists of three parts of chlorine united with one of nitrogen. Its terribly explosive character, which has so far prevented its accurate analysis, is due to the fact that it is a combination of one of the most active with one of the most inert elements in nature. Τt is a volatile liquid of brownish color and pungent taste discovered by the French chemist Dulong, who lost an eye and three fingers in the operation. Faraday and Davy experimented on it a few years after its discovery, protecting themselves with glass masks, which were in turn shattered by explosions of minute quantities of the dangerous compound. Faraday was stunned by the disintegration of a few drops which he merely touched with a piece of warm cement. There is but little danger of chloride of nitrogen ever being used for purposes of deliberate destruction, as its preparation on a large scale is practically impossible. Its explosive force is not known, for the reason that any attempt to determine it would probably prove fatal to the experimenters. According to some authorities, the more recently discovered compound of hydrogen and nitrogen, known as azoimide, is even more explosive than chloride of nitrogen, but this substance is still too obscure for a decisive judgment to be formed on the subject. - Pearson's Weekly.

Maritime Medical Dews.

MARCH, 1893.

EDITORS.

D. A. CAMPBELL, M.D	Halifax, N.S.
G. M. CAMPBELL, M.D	Halifax, N.S.
J. W. DANIEL, M.D., M.R.	C.SSt. John, N.B.
MURRAY MACLAREN, M.D., I	M.R.C.S., St. John, N.B.
JAMES MACLEOD, M.D	Charlottetown, P.E.I.
JOHN STEWART, M.B	Pictou, N.S.

Communications on matters of general and local professional interest will be gladly received from our friends everywhere.

Manuscript for publication should be legibly written in ink on one side only of white paper.

All manuscript, and literary and business correspondence to be addressed to

> DR. G. M. CAMPBELL, 9 Prince Street, Halifax.

WITH the completion of this issue I hand over the literary and business management of the NEWS to Drs. D. A. and G. M. Campbell.

The good objects and purposes to be served by the existence of this journal have been frequently referred to.

The intention and attempt has been to provide the maritime provinces with a professional organ for an interchange of views and experience between the medical men of these provinces—a medium for aiding in the development of the various provincial societies—and a means of binding together by closer ties of sustained interest and intercommunication all who were willing to support the journal.

We assumed that medical organ-

ization and medical writing could not well be in an advanced condition where no local journal existed. We knew (those of us who took the matter in hand) that there were plenty of men in the three provinces whose communications to a journal would be as valuable as could be desired, founded, as they would be, upon medical education and reading and practical medical work of the first class.

The real is always, it is said, short of the ideal.

I am conscious that the NEWS today is not the very best that "might have been."

But the journal *lives* in this, thefifth year of its existence, and with many evidences of interest and loyalty on the part of its subscribers.

The NEWS more than lives. It possesses the elements and promise of *continued* life, which should each year become more vigorous, as a true appreciation of its proper and possible functions spreads, and as its constituency constantly enlarges.

I bespeak for the new managers an increased degree of literary support. With them, as with myself, the NEWS will be independent of any clique or section whatever, and will endeavor to champion the true interests of the medical men of the provinces, city and country alike.

I conclude by thanking all whohave aided me in any way in the upto-the-present life history of my first journalistic offence — THE MARI-TIME MEDICAL NEWS.

ARTHUR MORROW, M. B.

THE meeting of the Maritime Medical Association in Charlottetown, in July, should be a very attractive one.

The trip itself will be an unusually pleasant one, as Charlottetown is famed as a delightful summer resort. We do not doubt that many will take the opportunity of having a look at the Island, while at the same time enjoying the society of their fellow practitioners at the meeting. It will be to some extent an experiment as to the expediency of Charlottetown being in turn as regularly and as frequently chosen as the place of meeting as St. John and Halifax.

It is therefore to be hoped that medical gentlemen of the Island, outside of Charlottetown, will appear in good numbers, so as to demonstrate that the Island takes a lively interest in the Association.

IN our last issue we made the mistake of naming Chicago as the place of meeting of the Pan-American Medical Congress. The meeting place is Washington.

The Medical School of Jöhn's, Hopkins University is to be opened in October of the present year. The course is a prolonged one, and will constitute the most complete and finished course in medicine on the continent.

Selections.

TREATMENT OF RECTAL CATABRH WITH CARBOLISED ENEMATA.

Dr. Strizovere, a Russian physician, has employed an enema consisting of a solution of carbolic acid, with success, in three cases of inveterate chronic catarrh of the rectum.

The first patient had for nine months been suffering from diarrhœa, the cause of which could not be made out, and he had been treated in various ways without effect. Quinine enemata had been tried because the patient came from a country where malaria is en-Digital examination of the demic. rectum gave rise to much pain. The rectal mucous membrane was velvety and softened. The motions, of which he had three of four every day, presented a gelatinous appearance. Dr. Strizovere prescribed the use of an injectio, of ten drops of carbolic acid in two tumblerfuls of water, morning and evening. The injection was to be retained for from six to ten minutes . on each occasion. From the third day of the treatment, the motions became less frequent whilst, at the same time, the fæces assumed a more natural appearance. At the end of a month the patient was cured without any attention having been paid to diet during the time he was under treatment.

The second case was one of chronic diarrhœa of rectal origin, the cause of which was also unknown. The patient had been ailing for seventeen months, the diarrhœa ceasing at intervals for two or three months at a time. Complete cure was, obtained, at the end of six weeks under the administration of the carbolised enemata.

The third patient had had an attack of dysentery two years previously from which he recovered, but he had since been suffering from chronic catarrh of the rectum. He complained of diarrhom with the passage of mucoid stools, which had proved refractory to all treatment but disappeared in a fortnight with the carbolic acid injections.

It would appear, therefore, that a weak solution of carbolic acid constitutes an effectual means of treatment for chronic rectal catarrh from whatever cause.—*The Medical Week*.

THE PARASITISM OF CANCER.

This question has recently come very much to the front in our columns, and it is an exceedingly good sign to find that our pathologists are taking such an active part in helping to thresh it Most valuable work is being out. done abroad, but we think that the record of work placed before the Pathological Society at its last two meetings will compare favourably with that coming from any country. Mr. Jackson Clarke went so far as to say that he was able to demonstrate the presence of "ripe psorosperms" and of numerous spores in primary epithelioma and cancers in various positions, and in the secondary growths found in lymphatic glands. He was also satisfied that similar spores and spore-bearing organisms might be seen in various forms of sarcoma, instancing specially the sarcoma found in bone and in the testes, and he maintained that these parasitic bodies were not recognised because they were so numerous that they were mistaken for degenerated cells, leucocytes, and similar structures. Dr. Boyce, whilst admitting that parasitic protozoa may be present, argued that many of the so-called parasites are not parasitic at all, but are merely altered nuclei. Messrs. Ballance and Shattock' continuing their early experiments, leaned to the parasitic theory, and pointed out that certain structures which had been found only in cancer, and which multiplied with considerable rapidity when these cancers were incubated in a mixture of milk and glycerine, might possibly be

intimately associated with the parasites described. Drs. Galloway, Woodhead, and Ruffer spoke in favour of the parasitic theory, and indicated that whilst many altered and degenerated cells and loucocytes had frequently been mistaken for parasites, there were in epithelial cancers structures which could scarcely be mistaken for altered nuclei or degenerated cells; but they maintained that the specimens shown by Mr. Clarke were not sufficiently convincing as to the presence of the enormous number of psorosperms and spores that he described, and that they were certainly very unlike the accurately-outlined and specifically differentiated specimens that had been demonstrated by Drs. Ruffer and Plimmer before the Society, and in a series of photographs shown by Dr. Galloway.-British Medical Journal.

CAUSE OF CANCER.

O'Sullivan (Austral Medical Journal, Dec. 15, 1892) discusses exhaustively the causation of cancer. His conclusions are :--

1. That whatever produces chronic ill-health depresses the nervous system, and is clinically found to constitute an influence strongly predisposing to cancerous developments generally.

2. That local agencies exert only a minor influence in their direct genesis.

3. That while rapidly increasing in prevalence in civilized nations, they are almost absent amongst the savage.

4. That malignant disease is in very many instances primarily local, and due to disordered functions, as proved by the fact known to all surgeons, that the disease, when promptly removed, may never recur.

5. That benign ulcerations may become malignant, when it may be assumed the phagocytic action of the leucocytes has become subjugated by micro-organisms.

6. That disease of any kind, whether malignant or inflammatory, never oc-

curs in an individual whose functions and nervous system are in perfect health, and who has, as a consequence, perfect local and general resistance to all pathogenic micro-organisms—in whom phagocytosis is healthily and perfectly accomplished. (And here I may be allowed to say that Mr. Jonathan Hutchinson insisted that cancer is simply a modification of what occurred in chronic inflammation).

7. That when, from continued irritation, depressing influences, or advancing age, the physiological character and vitality of the animal cells become lowered, cancer finds all the conditions necessary for its growth.

S. That, in a word, cancerous disease is but one of the many proofs of over-pressure on the nervous system, which the artificial and vicious conditions of modern civilization involve. —Epit. Med., Feb., 1893.

CAN COCAINE BE DISPENSED WITH? -Dr. K. L. Schleich reasserts that absolute local immunity from pain, even during protracted operations, can be obtained without resorting to general narcosis of the patient, so that a sufferer may remain perfectly conscious during the amputation of his hand or foot, or exposing himself to the danger of syncope, ever present in the operating room. Subcutaneous injections of a solution of sugar or 'salt, or even of simple cold distilled water, will produce exactly the same local anæsthetic effects as cocaine. This discovery has already borne the test of numerous experiments, and will be tried in Vienna on a larger scale. The explanation of the phenomenon is simple : Local insensibility to pain is caused in the case of cocaine by purely chemical changes ; while cold water acts mechanically by means of high pressure and low temperature. Under the influence of the high pressure and sudden lowering of temperature the blood and lymph are driven from the region operated upon to places

where the pressure is less. The tissue is thus deprived of its supply of blood, and temporary paralysis of the nerves results. It is affirmed that the importance of this discovery is all the more undoubted seeing that if, in a given case, cold water alone should fail to produce the needful degree of insensibility, a weak and absolutely harmless solution of cocaine would prove certainly efficacions.—Med. Reg.

THE UTILITY OF GUM-LANCING .--Apropos of an article on this subject in the December number of the University Medical Magazine, Dr. John Langhorne, of Uniontown, Ala., writes to that journal to the effect that in an experience of forty-seven years he has in numerous instances lanced infants' gums in cases of difficult dentition, and that in none of them has it produced any bad effect, but, on the contrary, has generally been followed promptly by the disappearance of fever and fretfulness. Dr. Langhorne closes by citing a curious case from the writings of the late Dr. D. Francis Condie, of Philadelphia. A surgeon, desirous of ascertaining the condition of the alveoli in a child that apparently had died of difficult dentition, made a free incision through the gums, "whereupon the child opened his eyes, the shroud was removed from the body, and by careful and persevering attention the child's life was saved."—N. Y. Medical Journal.

ABUSE OF THE MILE DIET.—LE-CORCHE and TALAMON (La Medecine Moderne, Wiener medizinische Presse, 1893, No. 5, p. 180) call attention to the fact that, although milk is a perfect food, at least a gallon would have to be taken in the course of twentyfour hours in order to furnish a sufficient amount of fat, albumin, and carbo-hydrates. Few persons are able to take such large quantities for any length of time. A milk-diet may suffice for a person in bed, but it will not for an active person. The larger number of albuminurics are able to be about and if a milk-diet be persisted in the remissions of the inflammatory process in the kidneys. When once the acute irritation has been allayed by means of a milk-diet and the establishment of polyuria has removed all danger of the accumulation of excrementitious matters in the blood, the continuance of a milk-diet cannot be expected to dissipate entirely the presence of albumin in the urine. Α milk-diet is thus indicated in cases of acute nephritis, and during acute exacerbations of a chronic nephritis. It not only does no good, but it really does harm in cases in which the urine contains a minimal amount of albumin and the blood an excess of uric acid, perhaps in association with gout or in the train of acute infectious diseases. Medical News, March 18, 1893.

A DANGER TO SURGEONS .- An interesting observation made by Prof. Albert on himself emphasizes the importance of caution on the surgeon's part in the use of poisonous antiseptics, especially corrosive sublimate solutions. At a recent meeting of the Vienna Medical Society, the professor stated that for some time he had suffered from dyspepsia, for which no cause could be assigned by the physicians he had consulted. Lately the condition had become very troublesome, and the thought had occurred to him that the constant and free use of corrosive sublimate in his operations might have some share in the causation of the dyspepsia, by reason of the absorption of small amounts of this drug. Accordingly he had his urine examined by Prof. Ludwig, the entire quantity passed during twenty-four hours being tested. The examination revealed the presence of iodide of mercury in quantities comparatively large, if the manner of absorption of the substance be

considered. While Prof. Albert is not positive that his dyspepsia is due to chronic mercurial poisoning, he thinks that the facts that his finger nails have lately become softer and that he has lost three healthy teeth seem to point in this direction.—International Journal of Surgery.

THE TREATMENT OF ABORTION.-ECESTEIN (Prager med. Woch., xvii, 17, 18, 1892) bases his conclusions on a review of 66 cases in the wards of Dr. Martin at Berlin. The rational treatment is the use of instruments, the tampon being called for only when the cervix is not expanded. The emptying of the uterus is aimed at by inducing sufficient expansion of the cervix to allow of spontaneous expulsion of the ovum. When the pregnancy has passed the fifth month, the case should be treated as a normal delivery. In abortion with fever and suppuration, the uterus should be emptied as soon as possible. In all cases where the uterus is thus emptied. the curette must be used. Ergot should not be given until the uterus has been relieved of its contents .--Epitome Br. Med. Jour.

M. PASTEUR.-As an illustration of the great law of compensation; it is announced that on the seventieth birthday of this celebrated savan, M. Pasteur, the French Academy of Sciences paid him the highest tribute of respect in their power, although but a quarter of a century ago it passed resolutions of censure upon his work in biology because at that time its members had no faith in it. Nothing daunted by this want of confidence, he went right on with his work, and has been the medium of saving France millions of money, and that, too, at a time when the French people were threatened with reverses which would have reduced them to beggary. He is, indeed, entitled to be classed as one of the immortals.—Amer. Therapist.

Hotes and Comments.

and a second sec

THE INCREASE OF CANCER.

We are again reminded of the steady increase in the mortality from cancer by a communication to the Manchester Medical Society. Mr. Roger Williams has brought together a series of figures to prove that the increase in the deaths from all causes, and that similar conditions are observed in most civilised countries where statistical records have been kept. Mr. Williams is of opinion that the increase cannot be accounted for by "improved diagnosis or other casual error." The British Medical Association has long held a similar opinion. In 1887 and 1888 the Council of the Association drew the attention of the Registrar-General to the steady increase in the mortality from cancer, and begged that measures might be taken to obtain more detailed information regarding the conditions in which the disease proved fatal. Especially it desired "the tabulation, through a course of years, of the cancers of each part of the body separately." It was thought that such a tabulation would soon discover whether the cancers of all parts alike are increasing in frequency, or whether the increase is taking place in the cancers of certain tissues and organs; and by these means a clue might be obtained to some, at least, of the causes which determined the occurrence of the disease. Dr. William Ogle replied on behalf of Registrar-General, and his reply did not hold out any hope of more detailed statistics than have been hitherto published. We are, therefore, a little surprised that Mr. Williams has discovered from the reports of the Registrar-General that "the increase has not been confined to any particular organ; all the usual seats of the disease have participated in it, the commoner ones, however, in a less degree than the others." So far as we

are aware, there are no reliable figures or materials on which such a statement can rest, But we are glad that the attention of the profession has been once more called to the increasing mortality from this terrible disease, which not merely kills nearly twenty thousand persons in the course of a single year in England and Walcs arone, but kills the vast majority of them by slow and cruel torture continued during a long series of months, sometimes of years. And we hope that representations will be once more made to the government, for further statistics as are needed can only be obtained by steady application and some outlay of money during a series of years. The inquiry must of necessity, from the character and slow progress of the disease, be tedious and long in bearing fruit. These probably are among the causes which have hitherto debarred the government from expending as much labor and money as would be unhesitatingly bestowed on an inquiry into the causes of an outbreak of diphtheria or typhoid fever in a country town or village.-British Medical Journal.

A NEW MEDICAL MARQUIS.

Dr. Matias Nieto Serrano, founder, proprietor and editor of the leading Spanish medical paper, El Sigle Medico, has had the title of Marquis of Guadalerzas conferred on him "in recognition of the numerous and eminent services rendered by him to science, to his country, and to the state." The Marquis of Guadalerzas, who is now 80 years of age, has been a member of the Royal Spanish Academy of Medicine, since 1839, and has been Perpetual Secretary of that learned body for thirty-nine years. He has also been a member of the Council of Public Instruction for nearly twenty years. He is the author of numerous works on "Medical Re-

form," "Medical Philosophy," "The Biology of Thought," etc., all marked by philosophic breadth of view and scientific precision of thought. He is at present engaged in writing a "History of Philosophic Systems," which is looked forward to with special interest as likely to prove the most important work of its distinguished The title conferred on Dr. author. Serrano is hereditary, and the Minister of Public Instruction, Senor Moret, in communicating to him the intention of the Government on the subject, took occasion to say that in bestowing such a title the Spanish Government "was imitating the great example of England, which is careful to ennoble men who, like you, make of science a true priesthood." In this matter, however, England appears to have a good deal to learn from the "great example" of Spain. Baronetcies, indeed, come to us like angels' visits, but we have no medical marquises or even barons, and Lord Kelvin is the only priest of science who has so far been "ennobled" in this country. Spain, on the other hand, has several medical grandees-the Marquis de San Gregorio, the Marquis del Busto, and the Marquis de Toca, besides the most recent addition to the order, the Marquis de Guadalerzas, who, we hope, will enjoy his well-earned honors for many years to come.-British Medical Journal.

A THIRD ATTACK OF MEASLES.—M. Duchesne related at a recent meeting of the Paris Societe de medecine et de chirurgie pratiques the case of a man, forty-two years old, who had three well-marked attacks of measles within the space of two years. Some authors, he remarked, according to the report in the Progres medical, denied the possibility of the recurrence of the disease. In the discussion M. Dignat reported a case of two attacks at an interval of eleven months.— N. Y. Med. Journal.

TREATMENT OF GONORRHIEA.

H. M. Christian, in the *Therapeutic* Gazette, of March 15th, compares 150 cases of gonorrhœa treatment by ordinarily accepted methods, viz., at first by alkaline diuretics followed by mild injections, later the balsams and stronger injections with 150 cases treated at first by balsams and no injections until the end of third or fourth week when discharge became thin and mucoid in character.

Summary of both Methods of Treatment.—Number of cases of acute gonorrhœa treated by injections at a comparatively early period of the discese, 150; uncomplicated with posterior urethritis or epididymitis, 85; developing posterior urethritis, 52; developing epididymitis, 13.

Acute gonorrhœa treated without injections till the subsidiary stage was well developed, 150; uncomplicated with posterior urethritis or epididymitis, 134; developing posterior urethritis, 12; developing epididymitis, 4.

After a comparison of the results obtained by these two methods of treatment, it would seem that there is but one conclusion to be drawn, namely, that the use of injections, prior to the subsiding stage of acute gonorrhœa, acts, in quite a large proportion of the cases, as an exciting cause in the production of posterior urethritis and epididymitis, and on this account is not to be considered as the best treatment of the disease.

Capsules made by Park Davis & Co., containing five drops of oil of sandalwood and five drops of oil of cinnamon are employed. Four to eight are taken daily for the first three weeks.

When the "morning drop" persists, an injection of sulphocarbolate of zinc and hydrastis is used.

It is not claimed for this plan of treatment that it in any way cuts short the duration of the disease, but only that it aids in preventing the frequent



Cocaine, Chlorate of Potash, and Borax.

We doubt if any happier or more efficient combination has been devised than the above, embracing as it does the Anti-Sialics, Borax and Chlorate of Potash,—both inducing, as is well known, a healthy condition of the mucous membrane, thus lessening any irritation. The addition of a minute quantity of Cocaine greatly enhances their remedial value, soothing as well as stimulating the vocal chords or larynx.

The most convenient and efficient mode of employing this remedy is in the form of our

COMPRESSED TABLETS.

These have been extensively used by many of our most eminent throat specialists, with most gratifying results; indeed, the combination was suggested to us by an authority on throat affections.

They are peculiarly indicated in all cases of huskiness, loss of voice and weak or irritated condition of the vocal chords and throat generally. For public speakers, clergymen, lawyers, singers, teachers, the theatrical profession, and indeed to all who are compelled by business or professional duties to unduly exert, strain, or exercise their voices, these Tablets will prove invaluable—allaying all irritation, stimulating the organs, and giving a fuller, richer, clearer tone to the voice, without subsequent distress or debility.

DIRECTIONS

A Tablet should be held in the mouth and allowed to dissolve slowly, to be repeated every three or four hours, or immediately after any great effort or exertion of the voice.

Price 35 Cents per 100.

John Wyeth & Brother.

DAVIS & LAWRENCE COMPANY, Limited, MONTREAL.

GENERAL AGENTS.

SYR. HYPOPHOS CO., FELLOWS

CONTAINS THE ESSENTIAL ELEMENTS of the Animal Organization-Potash and Lime;

THE OXIDISING AGENTS-Iron and Manganese.

THE TONICS-Quinine and Strychnine ;

х

AND THE VITALIZING CONSTITUENT—Phosphorus; the whole combined in the form of Syrup; with a SLIGHT ALKALINE REACTION.

IT DIFFERS IN ITS EFFECTS FROM ALL ANALAGOUS PREPARATIONS; and it

possesses the important properties of being pleasant to the taste, easily borne by the stomach, and harmless under prolonged use.

IT HAS GAINED A WIDE REPUTATION, particularly in the treatment of Pulmonary Tuberculosis, Chronic Bronchitis, and other affections of the respiratory organs. It has also been employed with much success in various nervous and debilitating diseases.

ITS CURATIVE POWER is largely attributable to its stimulant, tonic, and nutritive properties, by means of which the energy of the system is recruited.

ITS ACTION IS PROMPT; it stimulates the appetite and the digestion, it promotes assimilation, and it enters directly into the circulation with the food products.

NOTICE-CAUTION.

The prescribed dose produces a feeling of buoyancy, and removes depression and melancholy; hence the preparation is of great value in the treatment of mental and nervous affections; From the fact, also, that it exercises a double tonic influence, and induces a healthy flow of the secretions, its use is indicated in a wide range of diseases.

The success of Fellows' Syrup of Hypophosphites has tempted certain persons to offer imitations of it for sale. Mr. Fellows, who has examined samples of these, finds that no two of them are identical, and that all of them differ from the original in composition, in freedom from acid reaction, in susceptibility to the effects of oxygen when exposed to light and heat in the property of retaining the Strychnine in solution, and in the medical effects.

- As these cheap and inefficient substitutes are frequently dispensed instead of the genuine preparation, physicians are earnestly requested, when prescribing the Syrup, to write "Syr. Hypophos. FELLOWS."
- As a further precaution, it is advisable that the Syrup should be ordered in the original bottles; the distinguishing marks which the bottes (and the wrappers surrounding them) bear, can then be examined, and the genuineness—or otherwise—of the contents thereby proved.

FOR SALE BY ALL DRUGGISTS.

DAVIS & LAWRENCE CO., Ltd.

MONTREAL.

WHOLESALE ACENTS.

Please mention "The Maritime Medical News."

occurrence of posterior urethritis and epididymitis, the two most troublesome complications of gonorrhœa.

-+48+4

MEDICINE AS A CAREER.—Dr. J. S. Billings, in a recent article on "Medicine as a Career," arranges the preparatory years of one who would fit himself for the medical life, as follows :

"My young friend whose attention I wish to direct to medicine as a career will have spent five years at a good intermediate school as a preliminary to entering the university, which he does when he is about seventeen years old. He has spent three or four years at the university, four years at the medical school, one and one-half years in the hospital, and two years in travel and special studies. When, therefore, he is ready to begin work he will be about twenty-eight years old, and his education, living, books, etc., will have cost about eight thousand dollars from the time that he entered the university. It can be done for less, but this is a fair average estimate."

If this imaginary young friend went to Harvard, he would be more nearly nineteen than seventeen on entering the undergraduate department; he would be about twenty-three on entering the Medical School with an A. B. degree; he would be twenty-seven when he secured his M. D. degree; and if he spent eighteen months in a hospital and two years in travel and special studies, he would be fully thirty years of age when ready to begin the practice of an arduous profession, the first years of which are apt to be years of patient drudgery. For turning such years to profitable account, the hopefulness, the enthusiasm, the elasticity of youth are most essential. But at the age of thirty, for most men, the sun is already high above the horizon, the dew is off the grass, and the first freshness has gone from the morning air. - Boston Med. and Surg. Journal. ها كانت ا

LIMIT PAPERS TO TEN MINUTES .-The New York Academy of Medicine, and especially the section on Pediatrics. has found it an excellent plan to limit the time of reading of papers in medical societies to ten minutes. In large and crowded meetings the long sessions consequent upon thirty or forty-five minute papers become wearisome, and interest is bound to flag. By beginning without excuses or preambles, by condensing the substance of the offering. and by ending when done, few or no papers would suffer by limitation to a ten-minute presentation. Explanations, notes, and details may, if desired, be printed, but busy men want the essence of the matter promptly and clearly. But whether ten or fifteen, or even twenty minutes, be allowed, let the rule never be broken to pass no vote to give a reader more time. given to one for the sake of courtesy. it must be to others-with the result we all know !- Medical News.

A MEDICAL FACULTY FOR THE UNI-Medical College and the College of Physicians and Surgeons of Chicago have offered to give up their property to the Chicago University, and their faculties have expressed their willingness to resign unconditionally in order that a medical department may be organized on a level with the other departments in the University. It is stated that 1,000,000 dollars will be available for the endowment of the new medical department. The members of the faculties that are thus sacrificing themselves for the greatest good of the greatest number are showing an example of public spirit, which is worthy not only of admiration but of imitation.

The operating room of the Victoria General Hospital is now arranged on modern lines, with facilities for attaining a very near approach to perfect asepsis,

DIABETES MELLITUS AFTER EXTIR-PATION OF THE PANCREAS --- Minkowski (Centrabl. tur allgem. Pathologie, B. iii, No. 9) has endeavored to ascertain whether the diabetes mellitus which supervenes in dogs after extirpation of the pancreas can be prevented by transplantation of a small portion of the gland to some part of the abdominal cavity; this experiment is justified by the observation that diabetes does not appear when portions of the panereas are accidentally left behind in the operation for removal. Dogs rendered diabetic by removal of this organ succumb readily to operation. The proposed experiment was therefore conducted thus: A healthy dog was selected, and from the tail of the pancreas a portion, connected with the body merely by a vascular stalk, was cut off and fixed to the peritoneum of the abdominal wall and also to the skin, a fistula being established. Having assured himself that no atrophy of the transplanted portion had taken place, Minkowski next extirpated the remainder of the pancreas. The dog remained free from diabetes. The disease appeared, however, when the transplanted portion was removed or when the vessels supplying it were ligatured. - British Medical Journal.

EXERCISE.—The Right Honorable Joseph Chamberlain, in a speech at Birmingham, England, in presenting the prizes after an athletic competition, told his audience that he, personally, did not much believe in exercise. He then went on to say that he never rode a bicycle or a horse, or played cricket or football or tennis, or even golf, in spite of the fact that the latter game was considered almost indispensable for British statesmanship. He does not even walk if he can belp it, and in fact, takes no exercise at all, in spite of which there is no doubt that he is in as good physicial condition as could be desired.-Boston Medical and Surgical Journal.

BOOKS AND PAMPHLETS RECEIVED.

International Clinics (second series, 4 vols.), edited by John M. Keating, M. D., Judson Daland, M. D., J. Mitchell Bruce, M. D., F. R. C. P., London, England, and David M. Finlay, M. D., F. R. C. P., Aberdeen, Scotland. J. B. Lippincott, Philadelphia, publisher.

Handbook of Insanity, for Practitioners and Students. By Dr. Theo. dore Kirchhoff, Physician to the Schleswig Insane Asylum and Privatdocent at the University of Kiel. Price \$2.75. Wm. Wood & Co., New York, publishers.

Treatment of Diseases of the Respiratory Organs by Butcher's direct cantact method. By F. M. R. Spendloue, C. M., M. D., Montreal.

Tubercular Ostitis of Tarsus-Rheumatoidal Arthritis of Tarsus. By H. Augustus Wilson, M. D.

A Case of Sarcoma of the Choroid and Ciliary Body. By David Webster, M. D., and W. A. Holden, M. D.

Mechanical support in fracture and dislocation of the sixth cervical vertebra. By H. Augustus Wilson, M. D.

At what age should the first treatment of congenital club-foot be instituted ? By the same.

Victor Horsley reaches the following conclusions in summing up a recent address on the origin and seat of epileptic disturbance. "Whatever be the point which the epileptogenous agency first attacks, we must conclude that the principal seat of disturbance of a general or idiopathic fit must be the cerebral hemispheres, and especially their cortical mantle. Further, that the condition of the cortex during the attack is one of congestion and not anæmia; and finally that in all probability this portion of the encephalon is actually the place of origin of the disturbance."

FEB., 1893.

CHOLERA

Horsford's Acid Phosphate.

 \mathbf{R}^{Y} the researches of Koch and others, it is found that the cholera bacilli require for their growth, a mild alkaline nutrient medium, and that acids are most useful to kill them.

Horsford's Acid Phosphate has been successfully employed by the Physicians in Europe and America, and possesses special advantages over other acids, because of its beneficial action upon the nerves and process of digestion, and its tonic and general strengthening effect upon the whole system.

Half a teaspoonful in half a tumbler of water, with sugar if desired, will make a palatable drink.

Send for descriptive circular. Physicians who wish to test it will be furnished a bottle on application, without expense, except express charges. Prepared under the direction of Prof. E. N. HORSFORD, by the

Rumford Chemical Works, Providence, R. I. BEWARE OF SUBSTITUTES AND IMITATIONS,

New York Post-Graduate Medical School and Hospital. ELEVENTH YEAR-SESSIONS OF 1892-93.

ELEVENTH YEAR-SESSIONS OF 1892-93. The Post GRADUATE MEDICAL SCHOOL AND HOSPITAL is entering upon the eleventh year of its existence under more favorable condition than ever before. Its classes have been larger than in any institution of its kind, and the Faculty has been enlarged in various directions. Instructors have been added in different departments, so that the size of the classes does not interfere with the personal examination of cases. The institution is in fact, a system of organized private in-struction, a system which is now, thoroughly appreciated by the profession of this country, as is shown by the fact that all the States, Territories, the neighbouring Dominion and the West India Islands are represented in the list of matriculates. In calling the attention of the profession to the institution, the Faculty beg to say that there institution of the kind in this country. Not a day passes but that an important operation in sur-gery and gynecology and ophthalmology is witnessed by the members of the class. In addition to the clinics at the school published on the schodule, matriculates in our own Hospital. An out-door midwifery department has been established, which will afford ample opportunity to those desir-ing special instruction in bedside obstetrics. Every important Hospital and Dispensary in the city is open to the matriculates, through the Instructors and Professors of our schools that are attached to these Institutions. **FACULTTY.**

FACULTY.

Discases of the Eye and Ear.-D. B. St. John Roosa, M. D., LL.D. : President of the Faculty : W Oliver Moore, M. D., Peter A. Callan, M. D., J. B. Emerson, M. D.
 Discases of the Nose and Throat.-Clarence C. Rice, M. D., O. B. Douglas, M. D., Charles H. Knight, M. D.
 Venercal and Genito-Urinary Discase.-L. Bolton Bangs, M. D.
 Discases of the Stin and Syphilis.-L. Duncan Bulkley, M. D.
 Discases of the Mind, and Nervous System.-Professor Charles L. Dana, M. D., Graeme M. Ham-mond M.D.

 Discasses of the Mind and Nervous System.—Professor Charles L. Dana, M. D., Græme M. Hammond, M. D.
 Pathology, Physical Diagnosis, Clinical Médicine, Therapeutics, and Mcdical Chemistry.—Andrewi H. Smith, M. D., Wim, H. Porter, M. D., Stephen S. Burt, M. D., George B. Fowler, M. D., Farquhar Ferguson, M. D., Reynolds W. Wilcox, M. D., L.J. J., West Roosevelt, M.D., Surgery.—Lewis S. Pitcher, M. D., Seneca D., Povell, M. D., A. M. Phelps, M. D., M. D., Willy Meyer, M. D.
 Discasses of Women.—Professors McEvers Emmet, M. D., Horace T. Hanks, M. D., Willy Meyer, M. D.
 Discasses of Women.—Professors McEvers Emmet, M. D., Horace T. Hanks, M. D., Charles Carroll Lee, M. D., J. R. Nilsen, M. D., H. J. Boldt, M. D.
 Discasses of Children.—Henry D. Chapin, M. D., J. H. Ripley, M. D., August Caille, M. D.
 Hygiene.—Edward Kershner, M. D., S. N.
 Pharmacology.—Frederick Bagoe, Ph. B.
 Electro-Therapeutics and Discases of the Mind and Nervous System.—Wm. J. Morton, M. D., Sort Y., F. E. FARRELL Superintendent. F. E. FARRELL, Superintendent. 226 East 20th Street, New York City.

xi

WHEELER'S TISSUE PHOSPHATES.

WHI ELER'S COMPOUND ELIXIR OF PHOSPHATES AND CALISAYA. A Nerve Food and Nutri-tive Tonic for the treatment of Consumption, Bronchitis, Scrofala, and all forms of Nervous Debility. This elegant preparation combines in an agreeable Aromatic Cordial, acceptable to the most invitable conditions of the stomach: Cone-Calcium, Phosphate Ca3 2PO4 Sodium Phosphate Na2 HPO4, Eerrous Phosphate FeS 2 PO4 Trih ydrogen Phosphate H PO4 and the active Principals of Calisaya and Wild Cherry. The special indication of this combination is Phosphate in Spinal Affections, Caries, Necrosis, Ununi-

The special indication of this combination is Phosphate in Spinal Affections, Caries, Necrosis, Ununi-ted Fractures, Marasmus, Poorly Dereloped Children, Retarded Dentition, Alcohol, Opium, Tobacco Habits, Gestation and Lactation to promote Development, etc., and as a physiological restorative in Sexual De-bility, and all used-up conditions of the Nervous system should receive the careful attention of therapeutists. NOTABLE PROPERTIES,—As reliable in Dyspepria as Quinine in Ague. Secures the largest percent-age of benefit in Con-umption and all Wasting Diseases, by determining the perfect digestion and ans-similation of food. When using it, Cod Liver Oil may be taken without repugnance. It renders success possible in treating chronic diseases of Women and Children, whio take it with pleasure for prolonged periods, a factor essential to good-will of the patient. Being a Tissue Constructive, it is the best general utility compound for Tonic Restorativ-purposes we have, no mischievous effects resulting from exhibiting it in any mossible morbid condition of the system. it in any possible morbid condition of the system.

Phosphate being a NATURAL FOOD PRODUCT no substitute can do their work.

Dosg.—For an adult, one table spoonful three times a day, after eating; from 7 to 12 years of age, one dessert-spoonful; from 2 to 7, one teaspoonful. For infants, from five to twenty drops, according to age. Prepared at the Chemical Laboratory of T. B. WHEELER, M. D., Montreal, P. Q. APT To prevent substitution, put up in bottles only, and sold by all Druggists at ONE DOLLAR.

BELLEVUE HOSPITAL MEDICAL COLLEGE, CITY OF NEW YORK. Sessions of 1893-94.

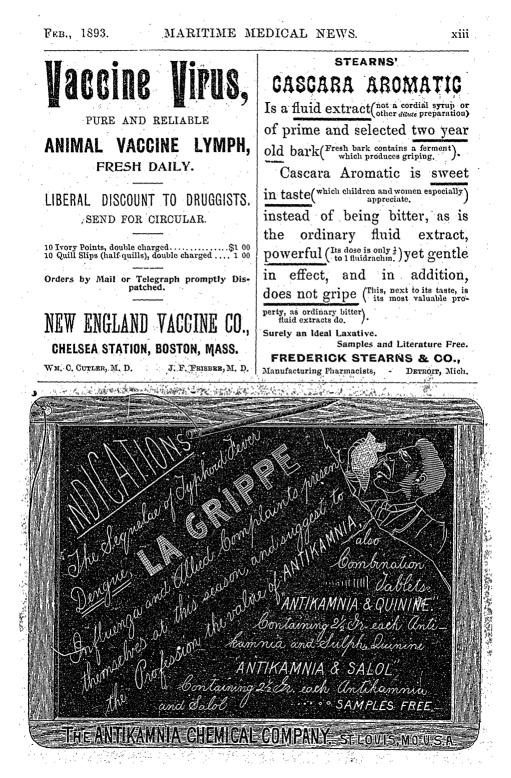
The REGULAR SESSION begins on Monday, September 25, 1893, and continues for twenty-Lsix weeks. During this session, in addition to the regular didactic lectures, two or three hours are daily allotted to clinical instruction. Attendance upon three regular courses of lec-tures is required for graduation. The examinations of other accredited Medical Colleges in the elementary branches, are accepted by this College.

The SPRING SESSIOF consists of daily recitations, clinical lectures and exercises and didactiv lectures on special subjects. This session begins March 26, 1894, and continues until the middle of June.

The CARNEGIE LABORATORY is open during the collegiate year, for instruction in microscopical examinations of urine, practical demonstrations in medical and surgical pathology, and lessons in normal histology and in pathology, including bacteriology.

For the annual Circular, giving requirements for graduation and other information, address Prof. AUSTIN FLINT, Secretary, Bellevue Hospital Medical College, foot of East 26th Street, New York City.





HALIFAX

MEDICAL COLLEGE.

THE TWENTY-THIRD SESSION of the Halifax Medical College will be opened on MONDAY, NOVEMBER 2ND, 1892.

The regular order of lectures will begin on that day and will be continued during the six months following.

The College building erected for the special purpose of medical teaching is in every way fitted for the object in view. It is situated in an open, airy locality, in close proximity to the Victoria General Hospital and the new City Alms House. The lecture room, dissecting room, etc., are well lighted, warmed and ventilated, and are fitted with appliances for impuring knowledge in the different subjects of medical education.

Students have access also to the Halifax Dispensary where they have an opportunity of seeing daily cases of such diseases as are usually treated in the different departments of such an institution.

Certificate of attendance on the various courses are accepted as qualifying candidates for examination before the licensing bodies of Great Britain and Ireland, and the Medical Schools and Universities in Canada and the United States.

The Course in Pharmacy has been re-established and regular lectures will henceforth be given in the different subjects of the curriculum.

For Annual Calendar and all information, address.

DR. LINDSAY,

Secretary of the Faculty.

ADVERTISING. Methods exact formulas unique United States and Germany---New York, Chicago. Montreal, ocket, bound in flexible covers. every MAINE. behind the times in therapeutical methods. expense in collecting the more recent IF you wish to advertise anything anywhere at any time, write to GEO. P. ROWELL & CO., No. 10 Spruce Street, New York. by. should be *in the* pocket of c be sent s. EVERY one in need of information on the subject It L'ANT DIE INCLUY HINDINATOR OU UN SUCCE advertising will do well to obtain a copy of "BOOK TOR ADVERTISERS," 368 pages, price S1.00. Mailed, postage paid, on receipt of price. Contains a careful compliation from the American Newspaper DEARTH, M. D., Augusta, AN IMPORTANT WORK Compiled by W. S. DEARTH, A. M., M. D. If book for the pocket, bound in s for additions. There are many country. subscription or will Directory of all the best papers and class journals; gives the circulation rating of every one, and a good deal of information about rates and other matters Address ROWELL'S ADVERTISING BUREAU, 10 Spruce Street, New York. Latest Therapentical 193, leading specialists in this Box r physicians in the hospitals in Boston, Boston, Scientific American and pages for additions. Agency for ஞ் little volume Sold only on õ Address-W. to be time Prof. Dearth has spared no wide awake physician. Sol No physician can afford a smal CAVEATS, TRADE MARKS, DESIGN PATENTS COPYRIGHTS, etc. showing *exact methods* of and almost indispensible the leading methods used in leading and Vienna. It is a There are a few blank For information and free Handbook write to MUNN & CO., 361 BROADWAY, NEW YORK. Oldest bureau for securing patents in America. Every patent taken out by us is brought before the public by a notice given free of charge in the j methods Largest circulation of any scientific paper in the world. Splendidly illustrated. No intelligent man should be without it. Weekly, \$3.00 a year; \$1.50 six months. Address MUNN & CO-PUBLISEERS, \$361 Broadway, New York.

MALTO PEPTONIZED PORTER

FOR INVALIDS, CONSUMPTIVES, AND DYSPEPTICS.

THIS combination, containing the finest quality of PORTER imported from the Messrs, A. Equinness, Son & Co., Limited, of Dublin, together with PEPSIN (the digestive power of 10,000 grains of albumen to the bottle), EXTRACT OF MALT and DANDELION, appeals to the understanding of the Profession as being well adapted to a numerous class of cases.

In 1409 bottles given to medical men, as sening well adapted to a numerous class of cases, given from over 200 answers received from those by whom Malto Peptonized Porter has been thoroughly tested and used. There has NOT BEEN ONE SINGLE FAILURE reported, but all pronounce that it is the most perfect concentrated liquid food, tonic, and antidyspeptic preparation ever put before them.

In no single instance has it been rejected by the most delicate stomach.

Where the stomach has been so irritable that no food could be retained, Malto Peptonized. Porter has acted like a charm, and there has been no difficulty thereafter in the stomach retaining food.

In the many cases in which Malto Peptonized Porter may be indicated are the following

(a) Convalescence from acute diseases—such as typhoid feaver.

- (b) Atonic Dyspepsia.
- (c) In persons of consumptive tendencies. Here it has been found to be a most perfect substitute for Cod Liver Oil—the malt giving the fatproducing elements necessary to the supply of the wasted tissues, with the other ingredients furnishing the tonic and stimulating effects required.
- (d) In the treatment of cases of Alcoholism. In all cases in which it has been used it has answered admirably in allaying the irritation, vomiting, and consequent desire of stimulants of an unhealthy nature.
- (e) In wasting diseases of children.
- (f) For administration to nursing mothers.
- (g) Where there is sleeplessness from flatulence, over-taxed brain and nervous system.

SAMPLES CAN BE OBTAINED FREE BY THE PROFESSION

ON APPLICATION TO

The Malto Peptonized Porter Company,

(LIMITED.)

TRURO, NOVA SCOTIA,

Please mention "The Maritime Medical News."

ELIGIBLE MEDICINAL

Among remedies which are always in demand are alteratives, laxatives, and tonics.

SPECIALTIES.

We have a most eligible and therapeutically satisfactory line of these, and we claim that our facilities for securing the highest quality of drugs and their preparation are unequalled. We guarantee every unopened package from our laboratory absolutely as represented.

Among these classes of preparations we may commend especially as tonics, Coca Cordial, Pepsin Cordial, Esencia de Calisaya, Weld's Syrup of Chloride of Iron.

Of the alteratives, Syrup Trifolium Compound, Syrup of Hydriodic Acid [2 per cent.].

Among laxatives we have many formulæ. As a general laxative, Cascara Sagrada stands easily first. Many of the laxative formulæ meet special indications.

History, literature, and all experience indicate that Medication has to play its part, and that Nature cannot alone restore lost function. The duty of the doctor to the patient is, in prescribing, to specify drugs the purity of which he can vouch for.

A physician with life dependent upon his efforts, equipped with a thorough medical education, with a full appreciation of the case in hand, and who with reliable drugs could effect a cure, often prescribes his remedies with no knowledge of their manufacture, and therefore of their quality.

We invite correspondence from the profession concerning our products, and will afford all information regarding them desired.

PARKE, DAVIS & CO.,

DETROIT AND NEW YORK.