
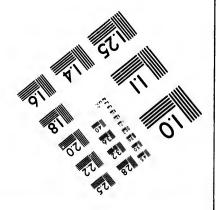
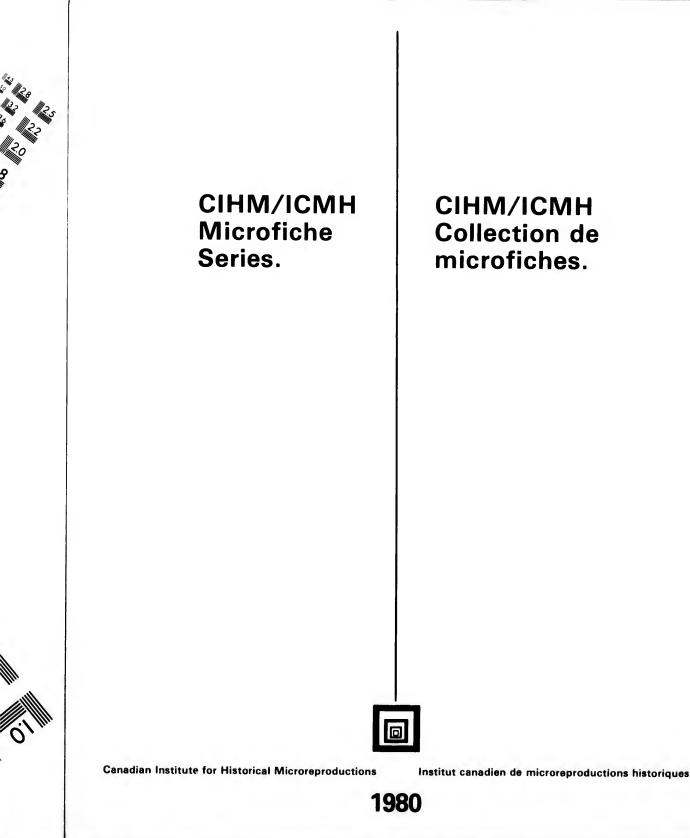


### IMAGE EVALUATION TEST TARGET (MT-3)









#### Technical and Bibliographic Notes/Notes techniques et bibliographiques

The Institute has attempted to obtain the best original copy available for filming. Features of this copy which may be bibliographically unique, which may elter any of the images in the reproduction, or which may significantly change the usual method of filming, are checked below. L'Institut a microfilmé le meilleur exemplaire qu'il lui a été possible de se procurer. Les détails de cet exemplaire qui sont peut-être uniques du point de vue bibliographique, qui peuvent modifier une image reproduite, ou qui peuvent exiger une modification dans la méthode normale de filmage sont indiqués ci-dessous.

$\checkmark$	Coloured covers/ Couverture de couleur	Coloured pages/ Pages de couleur
	Covers damaged/ Couverture endommagée	Pages damaged/ Pages endommagées
	Covers restored and/or laminated/ Couverture restaurée et/ou pelliculée	Pages restored and/or laminated/ Pages restaurées et/ou pelliculées
	Cover title missing/ Le titre de couverture manque	Pages discoloured, stained or foxed/ Pages décolorées, tachetées ou piquées
	Coloured maps/ Cartes géographiques en couleur	Pages detached/ Pages détachées
	Coloured ink (i.e. other then blue or black)/ Encre de couleur (i.e. autre que bleue ou noire)	Showthrough/ Transparence
	Coloured plates and/or illustrations/ Planches et/ou illustrations en couleur	Quality of print varies/ Qualité inégale de l'impression
$\checkmark$	Bound with other material/ Relié avec d'autres documents	Includes supplementary material/ Comprend du matériel supplémentaire
$\square$	Tight binding may cause shadows or distortion along interior margin/ La reliure serrée peut causer de l'ombre ou de la distortion le long de le merge intérieure	Only edition available/ Seule édition disponible Peges wholly or partially obscured by errata
	Blank leaves added during restoration may appear within the text. Whenever possible, these have been omitted from filming/ Il se peut que certaines pages blanches ajoutées lors d'une restauration apparaissent dans le texte, mais, lorsque cela était possible, ces pages n'ont pas été filmées.	slips, tissues, etc., have been refilmed to ensure the best possible image/ Les pages totalement ou partiellement obscurcies par un feuillet d'errata, une pelure, etc., ont été filmées à nouveau de façon à obtenir la meilleure image possible.
	Additional comments:/ Commentaires supplémentaires;	

$\checkmark$	This item is filmed at the reduction ratio checked below/ Ce document est filmé au teux de réduction indiqué ci-dessous.								
10¥	14X		18X	22X		26X		30X	
[									
	12X	16X	20X		24X	<u></u>	28X		32X

ils lu lifier ne age The copy filmed here has been reproduced thanks to the generosity of:

Saint John Regional Library

The images appearing here are the best quality possible considering the condition and legibility of the original copy and in keeping with the filming contract specifications.

Original copies in printed paper covers are filmed beginning with the front cover and ending on the last page with a printed or illustrated impression, or the back cover when appropriate. All other original copies are filmed beginning on the first page with a printed or illustrated impression, and ending on the last page with a printed or illustrated impression.

The last recorded frame on each microfiche shall contain the symbol  $\longrightarrow$  (meaning "CON-TINUED"), or the symbol  $\nabla$  (meaning "END"), whichever applies.

Maps, plates, charts, etc., may be filmed at different reduction ratios. Those too large to be entirely included in one exposure are filmed beginning in the upper left hand corner, left to right and top to bottom, as many frames as required. The following diagrams illustrate the method:

1 2 3

L'exemplaire filmé fut reproduit grâce à la générosité de:


Saint John Regional Library

Les images suivantes ont été reproduites avec le plus grand soin, compte tenu de la condition et de la netteté de l'exemplaire filmé, et en conformité avec les conditions du contrat de filmage.

Les exemplaires originaux dont la couverture en papier est imprimée sont filmés en commençant par le premier plat et en terminant soit par la dernière page qui comporte une empreinte d'impression ou d'illustration, soit par le second plat, selon le cas. Tous les autres exemplaires originaux sont filmés en commençant par la première page qui comporte une empreinte d'impression ou d'illustration et en terminant par la dernière page qui comporte une telle empreinte.

Un des symboles suivants apparaîtra sur la dernière image de chaque microfiche, selon le cas: le symbole → signifie "A SUIVRE", le symbole ▼ signifie "FIN".

Les cartes, planches, tableaux, etc., peuvent être filmés à des taux de réduction différents. Lorsque le document est trop grand pour être reproduit en un seul cliché, il est filmé à partir de l'angle supérieur gauche, de gauche à droite, et de haut en bas, en prenant le nombre d'images nécessaire. Les diagrammes suivants illustrent la méthode.




1	2	3
4	5	6

rata )

elure, à

32X



# ADDRESS

UPON THE

20030

David Ranse

# PROGRESS OF MEDICAL SCIENCE,

READ BEFORE THE

NEW BRUNSWICK MEDICAL SOCIETY,

#### BY

### WILLIAM BAYARD, M.D., EDIN.

President of the Society, Vice-President of the Canadian Medicat Association, Correspond ing Member of the Gynæcological Society of Boston, Chairman of the Board of Health, and President of the Hospital Board of St. John, N. B.

## EX LIBRIS 一合D R JACK会体 CASE, 4 No. //

St. John, N. Z.: PUBLISHED BY REQUEST.

1871.




# David Russell Jack Begu David Russell Jack Bequest. ADDRESS

UPON THE



# PROGRESS OF MEDICAL SCIENCE

READ BEFORE THE



NEW BRUNSWICK MEDICAL SOCIETY,


BY

### WILLIAM BAYARD, M.D., EDIN.

President of the Society, Vice-President of the Canadian Medical Association, Correspond ing Member of the Gynacological Society of Boston, Chairman of the Board of Health, and President of the Hospital Board of St. John, N.B.

> St. John, N. B.: PUBLISHED BY REQUEST.

> > 1871.



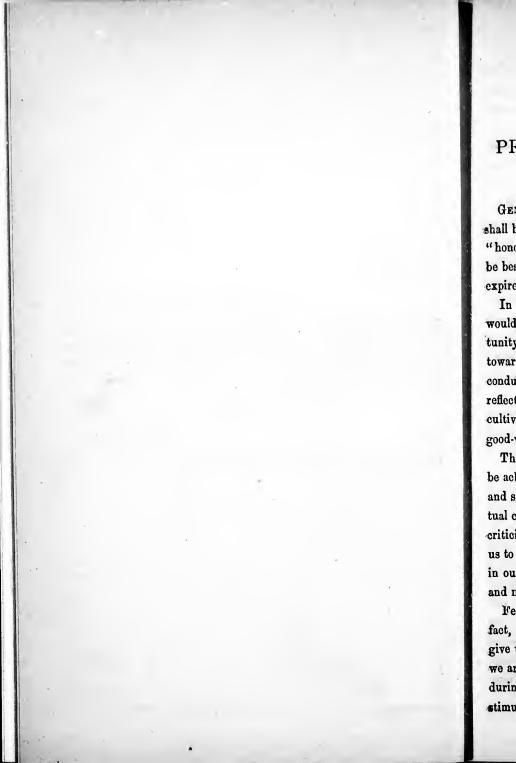
### ST. JOHN, N.B., February 5th, 1871.

MY DEAR SIR.—I have to inform you that, at a meeting of the Medical Society in this city held on the 1st of February, a resolution was unanimously passed to secure the publication of the address upon "The progress of medical science" read by you before the Society on the 18th of January; and that 500 copies be obtained.

I am Sir, yours &c.,

CHAS. HOLDEN, Secretary.

Dr. W. Bayard, President N. B. Medical Society.



### PROGRESS OF MEDICAL SCIENCE.

GENTLEMEN.—The By-Laws of our Society direct that the president shall be elected annually; the rule is a good one, placing, as it does, the "honourable situation" into the hands of those who gave it, perhaps to be bestowed upon a more worthy member: and my term of office having expired, I must this evening call upon you to select another in my stead.

In retiring from the chair in which you have so kindly placed me, I would do injustice to my feelings, did I not avail myself of this opportunity to thank you for the courtesy that has been universally exhibited towards me, and let me add, that our meetings and debates have been conducted in a spirit of fraternity and kindness highly pleasing to reflect upon; illustrating the fact that associations like this tend to cultivate the heart, as well as the head, and 'to promote professional good-will, and genuine brotherhood among their constituent members.

That the study of medicine is vastly promoted by such associations must be acknowledged. For the stimulus of mind upon mind, invigorates and sharpens the intellectual faculties, and produces a kind of intellectual contagion stimulating members to exertion. Our mutual intercourse, criticisms, and discussions, form "at once a school and an ordeal," teaching us to become more rigid observers of the medical phenomena occurring in our practice, more careful in our classification of these phenomena, and more perfect in our deductions from them.

Few of us leave this room without having heard some new professional fact, or idea, calculated to arrest our attention, and perhaps destined to give us a new and increased interest in some particular disease. And we are justified in assuming that the progress made in the healing art during the present century, may be attributed, in a great measure, to the stimulating and regulating influence of medical association. Most of us have heard it broadly asserted that the healing art has remained comparatively stationary during the present century, while other departments of science and art have, during the same period, advanced with great rapidity.

It is true the marvellous applications of steam are creations of the present century. Watt and others have taught mankind to subdue and harness that "docile monster" to different kinds of machinery. By the steamboat we are safely wafted from shore to shore independent of wind or tide, and with the swift rush of th, "iron horse" we are conveyed from place to place with the speed of the bird. It is also within the memory of most of us, that a greater feat has been achieved; the Electric Telegraph, that "railway of the mind," has annihilated space, and enabled us, instantly, to whisper our very thoughts from one extremity of the world to the other. And the "science of chemistry has taught the artist to convert that sun himself into a matchless painter," who, with wonderful rapidity, can elaborate the most difficult portraits and complex landscapes, with a degree of perfection unattainable by the human hand.

Yet it may be confidently maintained, that during the period in which these brilliant discoveries have been taking place, medicine has advanced in various directions and forms, by strides as marked and as great as those belonging to any other department of art.

To prove this statement let me endeavour to recall to your recollections some of the *principal* advances and changes that have been produced during the present century. Time will not permit, even were I able to discuss in detail, however briefly, the alterations that have occurred in some of the branches of medical study. As for example, in chemistry, a science, the very language of which has become revolutionized under the guidance of the atomic theory. Physiology has greatly improved, and is daily gaining additions to its domain. And anatomy itself has advanced in modern days, as is evidenced by the discovery that almost all, if not all the component elements and tissues of the human body, and of the bodies of other organized beings, do either consist, or have originally consisted, of nucleated cells.

۰.

art has: y, while period,

s of the due and y. By dent of we are t is also chieved; ihilated om one emistry atchless difficult nattain-

n which dvanced great as

llections roduced able to red in istry, a ider the ed, and elf has almost n body, or have.

I need not tell you that Pathological Anatomy was known and in some degree appreciated in olden times. But it is within the present century, that, by its light, the nature of discases previously all but unknown have been explained, such as Bright's disease, morbus Addisonii endoearditis, ramollisement of the brain, phlebitis, œdema glottidis, emphysema of the lungs &c., &c. It has enabled us to separate into specific diseases, affections formerly confounded together; as, for instance, the different diseases of the heart, various kinds of tumours, inflammatory affections of the lungs, pleurisy, pneumonia and bronchitis, &c., &c., and it has corrected our ideas respecting the nature of some maladies, by teaching us, for example, that delirium tremens is not to be confounded with inflammation of the brain and treated as such; that hydrocephalus, which was formerly recognised as pure dropsy, is the result of inflammatory or acute tubercular disease; that gangrena senilis is caused by obstruction and arterial inflammation, and not the result of weakness; and that cirrhosis should not be confounded with pleurisy. It has also taught us that in hysterical subjects, affections strangely resembling destructive disease of the synovial membrane of the joints, may occur, without the existence of such disease, and it has enlarged our knowledge of the causes and consequences of pyzemia. By it we have recently learned that the parasites infesting some of the brute creation used as the food of man, when taken into the human stomach alive, will produce a parasite of a different character, namely the tape-worm. For example, the bladder-worms growing between the fibres of the lean flesh of a measly pig constitute a preparatory stage of the common human tape-worm, the "toenia solium," and in systematic zoology are described under the name of cysticerci cellulosœ, when eaten by man, are transformed into It is stated by Küchenmeister that on the 24th of tape-worms. November, 1859, he gave a prisoner 20 measles, and 20 more on the 18th of January 1860, in sandwiches made with sausage. The prisoner was executed on March 31st, 1860, that is, four months after the first, and two months and a half after the second eating of the measles. A, the post-mortem examination 19 tape-worms, 11 of them 5 feet long

A detect as pr diseas which so oft vexcd mater and a logica

Th the hy hydra The introd round after Imme to the The a the ga the he tion of respect logical Wh was siz tioner physic which Ap patholo nosis 1 patholo

8

were found in the small intestines. If the meat containing the pa asite is thoroughly well salted or cooked, no injurious consequences will resul<sup>t</sup> from eating it.

The microscope has changed and corrected our ideas respecting certain maladies, by proving the vegetable or cryptogamic structure of various eruptions upon the cutaneous and mucous surfaces of the body. It has revealed to us affections, the existence of which was previously unknown, as leucocythæmia, sarcinæ ventriculi, &c. It enables us to ascertain the malignant character of certain tumours and discharges. By it we learn that most of the entozoa found in the interior of the human system, enter it in the form of ova, along with our food and drink, thereby enabling us to modify our sanitary system, and it has greatly enlarged and will doubtless continue to enlarge our knowledge respecting the different morbid states of the urinary sections. Indeed the microscope in the hands of the modern practitioner, answers in a moment questions unanswerable without it.

The department of *Pathological Chemistry* has advanced much within the present century. It is advancing daily, and a herculean amount of work and information may be expected from it. We have reason to believe that if we knew the pathological chemistry of the blood and fluids as well as we know the pathological anatomy of the solids of the body, then medicine as a science and an art would make advances of the greatest moment.

Pathological chemistry and pathological anatomy together, enabled Dr. Bright to establish the great importance of albumen in the urine, as connected often, though not always, with organic changes in the kidney, but always indicating change in the pathological chemistry of the blood itself. And the recent researches of Dr. Richardson and others, have established that in very many inflammatory diseases, the fibrine of the blood is increased in quantity, and that the change of the fibrine from a fluid to a solid state is caused by increment of heat. Pathological chemistry has also proved to us that the fibrine in the blood is increased in cholera, while it is decreased in malarial and typhus fevers. And recent experiments have demonstrated the fact that the white corpuscles escape from the blood-vessels in inflammation. pa asite ill resul<sup>t</sup>

especting acture of he body. reviously les us to scharges. or of the food and d it has nowledge Indeed wers in a

ed much herculean We have ry of the ny of the uld make

, enabled urine, as he kidney, the blood hers, have ine of the ne from a thological increased ers. And corpuscles A higher and more refined organic chemistry may yet enable us to detect the presence of special toxicological or morbid states of the blood as producing the characteristic inflammations of the skin in eruptive diseases, puerperal and other fevers. May it not be a blood poison which gives rise to the numerous local, serous and other inflammations so often observed in patients suffering under albuminuria, and by it that vexed question may be settled, as to whether rheumatic fever is due to a *materies morbi*, and whether such *materies morbi* is lactic or acetic acid; and a higher chemistry may perhaps enable us to neutralize these pathological poisons in the system, or eject them from it.

The recent beautiful theory of Liebreich suggesting the adoption of the hydrate of chloral as a therapeutic agent, when he says that "the hydrate treated with an alkali is resolved into chloroform and a formate, The blood being an alkaline fluid, therefore when the hydrate is introduced into the organism, every particle of it will consume the surrounding quantity of alkali, and the decomposition will be completed only after the required amount of alkali has been furnished by the blood-Immediately a minimum quantity of chloroform is formed, and passes to the first place of action, viz., the ganglionic cells of the cerebrum. The action with the increase of chloroform in the blood extends to the ganglia of the spinal cord, lastly, it extends to the ganglia cells of the heart. The researches of Dr. Richardson, based upon the suggestion of Liibreich, and the practical experience of the medical profession respecting its use, illustrate what may be expected from a higher pathological chemistry.

When we contrast medical practice at the present day with what it was sixty years ago, it must be acknowledged that the modern practitioner is greatly assisted by the late improvements in the means of *physical diagnosis*. By it he endeavours to discover during life, that which was formerly revealed only by the scalpel after death.

A perfect diagnosis cannot be arrived at, till we have an exhaustive pathology—for without a knowledge of what is possible in disease, diagnosis must be defective. Moreover, that which might be considered a pathological fact to-day, by changing circumstances may be proved erroneous to-morrow. Therefore, in the present state of our knowledge, we must be guided by the *probable* in disease. That experience which is able to anticipate causes, and from causes their effects, often enables the practitioner, as by prophetic insight, to diagnosticate conditions which neither direct physical examination nor the most systematic arrangement of symptoms would explain.

But, as aiready stated, modern invention and research have greatly contributed towards determining the true nature, and consequently in fixing more accurately the true treatment in different diseases; as, for example, Laennec and a host of subsequent observers have taught us how to map out the condition of internal parts, the action of which we hear, but cannot see. Czermak and others, by the application of optical instruments, have exposed to view organs of the body before inscrutable; the pharynx, the vocal cords, the trachea, the vagina, the uterus, the bladder, &c.; so that many of the hidden causes of disease are no longer a matter of conjecture, but of sight and demonstration.

The ingenuity of Helmholtz has disclosed the secrets of the eye; and it is not asserting too much to say that the *ophthalmoscope* has done more to increase our knowledge of discases of that organ than has been accomplished during a century by all other means; and that the oculist can point to brilliant triumphs over discases hitherto deemed incurable; and he is not now obliged to class a number of deep-seated diseases of the eye under the head of amaurosis—to which the remark of Walther is so applicable—"a condition where the patient sees nothing, and the doctor also—nothing." The opthalmoscope also teaches us that some states of he eye are pathognomonic of suspected conditions of other parts of the body.

The Sphygmograph of "Marey" has so supplemented the sense of touch that the wave phenomena of the pulse and heart are registered by which we can fathom the secrets of the circulatory apparatus,

The thermometer has been brought to our aid with good practical results illustrating the temperature in different diseases.

And the test tube ably assists us in diagnosticating morbid conditions of the urine, &c.

of Ga estab of sul its val emplo Th tion t its pr iron and w of the Ap his tr now woun comp years forefa

gery

the of

owledge, e which ables the ns which angement

e greatly uently in s; as, for aught us which we of optical serutable; terus, the no longer

eye; and done more cen accomoculist can cable; and sof the eye lither is so the doctor ne states of arts of the

ne sense of e registered tus. d practical

l conditions

Materia medica has greatly improved during the present century. Many new medicines have been added to the Pharmacopæia, and some have properly been expunged from it. The modern discovery of the active principles in our vegetable medicines under the form of the alkaloids, as quinine, morphia, minime, atropine, &c., &c., has given the palafor practitioner of the present day the means of exhibiting some of the most powerful and useful medicines in a concentrated form; not in the shape of large powders and nauscous tinctures, infusions and decoctions. And we have reason to hope that the work has only commenced, and that the chemist may further assist us by disarming most of our drugs of their revolting and disagreeable taste—a boon to both practitioner and patient.

Possibly most of the indications in therapeutics may yet be attained by the administration of medicines in other and less repulsive modes than through the stomach. While *inhalation* has been practised since the time of Galen, still modern chemistry and ingenuity have done much towards establishing it as *one* of the methods of exhibiting medicine. The method of *subcutaneous* injection is of modern creation,—daily experience proves its value,—by it we obtain a more rapid and certain effect from the remedy employed.

The practitioner of the present day can point with pride and satisfaction to the late improvements in *Practical Surgery*, without comparing its present state with the period at which the chafing-dish and the searingiron were as indispensible to arrest hæmorrhage as is now the ligature; and when the cries of the sufferer were smothered only "by the hissing of the heated cauteries against the surface of the bleeding wound."

Appreciating the wonderful powers of nature in the cure of disease, his treatment of wounds and injuries is more simple and rational. He now allows the bleeding to cease, washes away all coagula, closes the wound and applies light water-dressings instead of the complex ointments, compresses, pledgets of carded tow, rollers, straps, &c., in use forty or fifty years ago. Nor has he the same dread of the appliance of stitches as his forefathers had. In fact, some of the greatest triumphs of modern surgery are associated with this simple mechanical process, as for example, the operations for cleft-palate, vesico-vaginal fistula, ovariotomy, &c. The antiseptic system of treating wounds, recently suggested and put in practise by Lister, commends itself to the consideration of every surgeon; though a difference of opinion exists as to it<sup>o</sup> merits, still experience may establish it as superior to all other modes of treatment.

There has been a great improvement in the treatment of sores "tending to heal," by the substitution of moist applications, instead of the ointments formerly employed, and in the "callous or indolent" uleer by the application of blisters to the surface of the swollen part. I must also mention a very recent practice of M. Riverden, of Paris, that of transplanting portions of the skin for the closure of large granulating surfaces of uleers, following burns, &c.

The substitution of effectual drainage in sinuses that remain after the evacuation of abscesses, for stimulating injections, sponge tents and pres sure, is an improvement. And the drill, in deep-seated abscesses of bone, has, of late years, saved many a limb.

In few matters has surgery more improved than in the treatment of diseased joints; formerly recovery was considered almost hopeless, under the use of caustic-issues, &c.; whereas we now confidently look for recovery under perfect rest and extension. And should bony anchylosis take place, an artificial hip-joint may now be produced, by an ingenious operation suggested and recently performed successfully by Professor Sayre, of New York.

Since the commencement of the present century, many new operations have come into practice, as ovariotomy, the operation for vesico-vaginal fistula, cleft palate, removal of the tongue, the radical cure of hernia excision of the upper and lower jaw, perineal incision in aggravated urethral stricture, delegation of the carotid, subclavian and other large arteries; in ophthalmic surgery, iridectomy, &c., and lithotrity, an operation characterised as one of the greatest additions to modern surgery, and one that must largely supersede the cutting operation of lithotomy, for while the mortality from lithotomy ranges from one in six to one in ten, that from lithotrity, according to Sir H. Thompson, is about one in thirteen, and from present experience, it may be assumed that all stones weighing less than one ounce, in grown persons, should be removed with the lithotrite.

bunctur

emove

etained

Acup

v Prot

and put very surill expeit.

the ointer by the nust also of transsurfaces

after the and pres of bone,

ttment of ss, under look for nchylosis ingenious Professor

perations co-vaginal of hernia ggravated ther large an operagery, and tomy, for ne in ten, ne in thirall stones pyed with Increased knowledge of anatomy, physiology, and parhology, has enabled surgeons, within the same period, to remedy distortions and deformities arising from cutaneous and joint contractions. by subcutaneous incision and plastic operations.

Prior to 1809, when MacDowell, of Kentucky, first performed the operation of ovariotomy, every woman labouring under ovarian dropsy was looked upon as doomed. And when Lizars, of Edinburgh, first operated in Great Britain, he was assailed by a certain amount of ridicule I need not say to you that it is now one of the established operations and for one of such magnitude marvellously successful, with a mortality of less than thirty-five per cent.

The experience of the practical surgeon teaches him to rely upon the powers of nature, and that it is his duty to assist and oftentimes to guide her, in other words, he is the pilot who can steer the ship, but who cannot make the wind blow. Knowing the wonderful assistance that nature will afford him, it is his boast that, in the present day, he can treat diseases without operative interference, where formerly the knife was considered indispensible; that he can substitute minor operations for more severe ones; that he can often save limbs by the removal of diseased joints, where years ago amputation was deemed inevitable; for example I need only mention excision of the hip, knee, ankle, shoulder, elbow and wrist joints, to prove the wonderful benefits of conservative surgery of Removal of the ends of the Lones in compound dislocations late years. and fractures, instead of the limb, are examples of modern conservative I may also mention the treatment of aneurism by compression, surgery. acupressure, flexion, manipulation, galvanico-puncture, &c.

Improvements in individual operations have taken place, as in amputations, in the operation for hernia, that of removing cartilaginous bodies from the knee-joint, that of opening the canal from the inferior punctum, so as to obtain room for the passage of probes large enough remove the obstruction in fistula lachrymalis, instead of styles permanently retained.

Acupressure, a new mode of restraining hæmorrhage, as recommended y Professor Simpson, is well worthy of practical application by the surgeon, for by experience alone, its value can be tested; it has its advocates and its opponents, so had the discovery of John Hunter; and who can say that it may not, at some future day, supersede the use of the ligature.

The most brilliant discovery in modern medicine, and one of the greatest boons ever conferred upon mankind, is the power the surgeon possesses of wrapping the patient in a painless sleep, while he is subjected to the horrors of the operating table. Yet, while accepting immunity from suffering, the patient incurs a certain amount of risk—statistics having proved that death has resulted from anesthæsia, regardless of the agent used, once in between 2,000 and 2,500 cases. The mortality is small, but let us hope that a substance may yet be discovered that will produce the effect required with impunity. Local anesthæsia, by freezing the part, is of modern origin, and is suitable for minor operations.

*Practical Medicine* advances by the discovery of new facts, and by the application of such facts to the treatment of disease. During the present century its advance has been quite as great as that of surgery.

The means of diagnosis at the command of the modern practitioners —his increased knowledge of the nature of disease,—and the improvements in chemistry and materia medica, enable him to apply his remedies with greater judgment, and to combat disease with more confidence of success than did his forefathers.

It would be hard to find a medical man in the present day recommending "Lizards" for the cure of cancer and venereal disease, as did Dr. Lettsom—a practitioner of standing in London—who read a paper to the medical society of that city in 1783 recommending them. Well may the following lines be attributed to him. He is made to say :

> When patients come to I, I physics, bleeds and sweats 'em, And if they choose to die, What's that to I, I lets 'em.

> > I. LETTSOM.

Let us glance at the treatment of disease by *bleeding*. It is not many years since the lancet was in the hands of every practitioner, in daily, and I might say almost hourly use, whereas now it is one of the rarest operations; and instead of the loss of blood, we have the exhibition Man to a pe accuse patien being f In p

ments a disea " grad and all cod-liv longer failing calcula the ave two yea he add " arres of oxa the ur potass i many a success

advocates and who use of the

ne of the e surgeon subjected immunity --statistics less of the ortality is that will by freezing ons.

ts, and by buring the of surgery. actitioners e improveapply his more con-

day recomase, as did ad a paper em. Well p say :

s not many r, in daily, one of the exhibition of stimulants ;---and in place of almost starvation, we have the abundant use of nutriment. Now the question may be asked, what is the cause of this great change ? It has certainly brought upon our predecessors, -by some,-the charge that they were ignorant and blind followers of error. But the reflecting man cannot bring his mind to believe that the fathers of British medicine were always bad observers and mistaken practitioners, consequently he is forced to look for the cause, in the "change of type of disease." There are many strong arguments in favour of this doctrine,-arguments difficult to controvert, and when such men as Allison, Christison, Stokes, Graves, and Watson, give their strong adhesion to such belief, we may readily pause before denying it. Many of us can call to mind the time when cold water was forbidden to a person with fever, and as for milk, he who gave it would have been accused of "feeding the fever" and thereby endangering the life of his patient. I need not say to you that such notions exist no longer, both being freely used.

In proof of the progress in practical medicine I may refer to improvements in relation to particular diseases. Consumption,-for examplea disease in which the physician's duty consisted in watching the slow "gradations of decay,"-making a prognosis of two years duration,and alleviating suffering as best he could. But now, under the use of cod-liver-oil, mineral acids, bitters and supporting nourishment, he no longer regards the disease as hopeless, and treats it looking for a cure; failing that, he confidently expects to prolong life. The experience and calculations of Dr. Williams justify the expectation, for he informs us that the average duration of life of phthisical patients has been extended from two years, the limit assigned by Laennee and Louis, to eight years. And he adds, that "in not very few cases, the disease is so permanently "arrested, that it may be called cured." I may mention the treatment of oxaluria, phosphatic, and other diatheses indicated by the state of the urine, the use of iodine in goitre and other affections, iodide of potass in syphilis, gout, &c., bromide of potass in epilepsy, &c., arsenic in many affections of the skin, the alkaline treatment of rheumatism, the successful use of nitrite of amyl in tetanus, and in angina pectoris, of hydrate of chloral as a narcotic, of quinine in acute lumbago, of drachm doses of tincture of henbane, with a little sulphate of magnesia three times a day in orchitis, of large doses of quinine in military surgery as a remedy for pyæmia; the banishment of scorbutus from our ships, &c, &c., also the vast improvement that has taken place of late years in the treatment of diseases of the womb and its appendages, and in diseases of the eye, I may refer to the use of atropia as a substitute for belladonna, and the calabar bean as a local application to contract the pupil.

Formerly all infantile diseases were considered by some as the results of febrile action, and treated as such, by others, as the results of weakness and treated with tonics and stimulants, and by a third class as the results of the irritation of worms and treated with anthelmintics. Modern investigators have proved that the different organs of the child are liable to nearly the same diseases as the adult, and should be treated accordingly.

The nortality of infants is still very large, but of late years it has greatly decreased. Towards the middle of the last century, 60 out of every 100 children born in London, died before they had reached their **free** year of age; but the mortality has steadily diminished, so that now, about 35 in every 100 die at that period. About 600,000 are born annually in Great Britain; of these 300,000 would have perished. Now about 200,000 die, thus showing a saving of at least 100,000 human beings a year. In New York the mortality is still very large; one-third of the children born, die in the first year, and one half before they have attained their fifth year of age. In Geneva, records have been kept since 1590, and it has been ascertained that a child has now five times greater chance of living to the age of twenty-one years than it had three centuries ago.

rifth

About the middle of the seventeenth century, one in every forty or fifty women delivered in London, died of child-birth and its consequneces; but as medical science has advanced, that mortality has decreased, till now about 1 in 150 or 200 die. There are about 600,000 accouchments yearly in Great Britain, still about 3000 mothers perish. If the old mortality held good, not less than 11,000 or 12,000 maternal lives vould n

dvancer

saving

The n

race to

d appea

when Mi

which pr

ut in fo

h the G

nd the

he sick

hile in

ons of z

The p

popula

nd at th

uses in

the pr

55 to 1

om 184

In pur

natic of

capable

th chai

his fel

man be

is is nov

or suffe

rrounde

t under

The pr

, are ty

ects ar

drachm ia three surgery ur ships, years in discases ladonna,

e results of weakss as the Modern are liable ed accor-

rs it has 0 out of hed their that now, are born ed. Now 0 human one-third hey have een kept five times had three

forty or onsequnelecreased, aecouch-If the rnal lives would now be lost. Consequently we may proudly point to this modern dvancement in medical science, effecting, as it does, in this item alone, saving of the lives of 7000 or 8000 mothers a year.

The mortality in the army, years ago, was immense. It was a disrace to those in authority who positively refused to listen to the repeatd appeals of the medical staff. And it was not till after the Crimean War, when Miss Nightingale brought the fact before the nation, that the laws which preventive medicine had established and applied in civil life were out in force. The result was that since the period named, the mortality in the Guards has fallen from 20 to 9, and in the infantry from 18 to 8and the improvement in war is still more striking. In the Crimean war he sick in hospital were nearly seven times the number of the killed, thile in the Chinese war they were nearly equal. The relative proporons of zymotic sickness in the two campaigns were as 6 to 60.

The present death-rate of fever in En gland amounts to 385 per 10,000 population, while a century ago, its death-rate was nearly 539, and at the middle of the last century the annual death-rate from all uses in London, was 355 per 10,000 of population, but in the middle the present century, it was only 249. In Sweden, in the period from 155 to 1775, the death-rate was 289 per 10,000 of population, while om 1841 to 1850 it was reduced to 205.

In pursuing this subject let us contrast the state of the unfortunate natic of the present day with what it was sixty years ago, when deemed capable of human feelings he was incarcerated in a dungeon, bound th chains, surrounded by filth, cut off from the friendship and charity his fellow mortals, and treated with contumely, scorn, and stripes, a man being buried, yet living. Need I say to you how changed all is is now, and with what happy results? With the knowledge that the or sufferer possesses the feelings, impulses, and affections of man, he is trounded by comfort, all restraint is, or should be removed; and he is t under proper medical and moral management.

The preservation of human health, and the prolongation of human , are two of the great and noble objects of practical medicine. These ects are to be attained more by the prevention of disease than by

its cure. But to enable us to prevent diseases, we should be well acquaisted with their causes. These causes and the best means of avoiding them, have in a special manner engaged the attention of th physician of modern days. By it he has learned the vast importance of sanitary measures. His investigations have taught him that the attack age, a of almost all discases are increased in intensity and frequency, in our discover households and communities, by the want of sufficient air, light, water entruste and drainage, as well as by the deleterious effects of decomposing animal speck of and vegetable matters allowed to remain within and around our dwelling mof the m and by the human effluvia concentrated in small and stifling bed-room They have taught him also that when the preceding causes of disease we take i have been abated, in special localities, by proper sanitary arrangement, introduce human life as a consequence has been saved, misery avoided, and manki pauperism prevented.

We find the mortality in country districts always less than in town In the country districts of England, it is about 1 in 58, while in the towns it seldom falls below 1 in 45. In all large towns where properiod in sanitary measures have been adopted the mortality has decreased. example in London, in 1840, the death rate was 1 in 40, it is now 1 45; so in Boston, in 1855, it was 1 in 39, it is now 1 in 41.

As a further proof of the influence of sanitary measures upon certain eaths, and ocalities in towns, I may mention that St. Giles, in London, formerly filthy parish, now since every street and court has been brought und control, the mortality has been reduced from 50 in the 1000 to 15 the 1000.

Class and occupation exercise their influence upon mortality, for are told by Dr. Lyon Playfair that in Liverpool the average age at dea of the gentry was 43 years, tradesmen 19, and laborers 16, the avera age of all classes being 22 years.

In pursuing this subject I may mention that it is estimated that the are 8000 preventable deaths in New York, yearly. It is further e mated that for every death there are 27 cases of sickness, which wor Doctor F give a total of 216,000 cases of preventable sickness to be treat scarlati When we reflect upon the misery, wretchedness and pauperism produce, small-po

by thes ample c Let which th

The v lown pri uddenly 563 it e Fe hat in I 0,000; tl ere swep Europe tacked d ankind. Let us ortality f ations sel e mortali d since t Sweden Westph Moravia

J John Rigional Lig

No

means of ortance of

eased.

00 to 15

d that t further which w be tre sm prod

be well by these 216,000 cases of sickness capable of being prevented, it affords ample occupation for the physician, the philanthropist and the statesman. on of the Let us look at one other advancement of practical medicine, one to which the physician may proudly point as the greatest discovery of the ne attack age, a victory of medicine over disease and death. I allude to the y, in our discovery of vaccination by Jenner, to whom Providence, as it were, t, water entrusted the office of teaching the surgcon, with an almost invisible ng animatespeck of matter upon the point of his lancet, to defy, in a measure, one dwelling of the most fatal diseases that ever afflicted the human race.

bed-room: The vast importance of this discovery can only be appreciated when of disease we take into consideration the ravages produced by small pox prior to the ingement, introduction of vaccination. We are told that this disease was a terror pided, and o mankind, "sweeping over the land like fire over the prairies, smiting lown prince and peasant;" that about the year 1519 in Mexico, it a in town uddenly carried off 31 millions of population; that in Brazil in the year hile in the 563 it extirpated whole races of human beings; that about the same here properiod in the single province of Quito, it destroyed 100,000 Indians; Funat in Iceland in 1707 it carried off 18,000 out of a population of is now 1 10,000; that in Greenland in 1737, nearly two thirds of the population ere swept away by it; that in France it caused one-tenth of all the pon certaineaths, and in England one-fourteenth; that the annual mortality from it , formerly Europe alone amounted to half a million; that one-third of those ught und stacked died, and that it destroyed, maimed or disfigured one-fourth of ankind.

Let us now look at the pleasing side of the picture, and see what the ality, for prtality from this loathsome disease is at present. The following illus. nge at destructions selected from various sources, give an approximative idea of the average mortality from small-pox in each million of the population before d since the introduction of vaccination.

the	Sweden	2050	185	1	Copenhagen	3128	286
	Westphalia	2643	114		Berlin	3422	176
e es	Moravia	5402	255		England	3000	200
WOU	Doctor Farr tel	lls us t	hat the c	eombir	ed mortality of s	mall-po	x, measle <sup>8</sup>
eat	l scarlatina at	present	, is only	half a	s great as the mo	rtality	occasioned
duc,	small-pox alon	e, befor	re the in	troduc	tion of vaccinatio	n.	

Experience and statistics teach us that small-pox occasionally occur among those who have been vaccinated; that if 1,000 persons who have been well vaccinated should be exposed to the contagion of the discas about twenty-six will take it; that among vaccinated persons infected with small-pox, the danger of the disease is chiefly determined by the badness and insufficiency of their vaccination; that the fatality of small pox when it attacks the unvaccinated is 350 per 1,000; that its fatality to such vaccinated persons as it infects is, taking them indiscriminated 70 per 1,000, but, distinguishing vaccinated persons into two classe first, those who have been vaccinated in the best known manner, a second, those who have been badly vaccinated, the fatality of small-po if it infects the former, will be 5 per 1,000, if it infects the latter, 15 per 1,000; and that the risk of the one is 30 times that of the othe Or, in other words, let an unvaccinated person contract small-pox, and the chances are more than one in three that he dies. Let a very bad vaccinated person-a person with one imperfect cicatrix-contract smal pox and the chances are not quite one in eight that he dies. Let person with two good vaccine cieatrices have small-pox, and his chance of dying are less than one in forty. But persons who have been vac nated in the best and most complete way, will, if they ever get small pox afterwards, not die of it at the rate of much more than one in the hundred.

It may be safely asserted that the lancet of Jenner, armed with a cow-pox matter, has saved in the world more human lives than gu powder and the sword were ever successful in slaying, during any centur in the history of mankind. And let us say, honour to the man w found the way to arrest this dreadful scourge, and who taught us th the seeds of the disease transferred to another soil might be made germinate with a healthy and saving influence—a glory to our art, a to the nation claiming him as a son. Yet that nation neglected bestow any mark of distinction upon the doer of all this good. Su favours being reserved for the inventor of instruments for the destruct of human life—the user of them—the courtier, and the politician; man whose life is spent in ministering to the suffering of his fellow-m however successfully, being generally the last to receive such honours. small-por ies. Let a one in t

ed with t s than g any centu ne man w ught us th be made neglected good. St e destruct litician ; 1 s fellow-m h honours.

ally occur. It is to be regretted that notwithstanding the facts before us, men are who have be found ignorant and weak-minded enough to deny the benefits of ne disease is wonderful agent. And we hear of "anti-vaccination societies," infecter mposed, I am happy to say, with very few exceptions, of men not ned by the longing to the profession ; men whose prejudices must have destroyed y of smalley reasoning power they might have possessed.

its fatalit According to Short's mortality bills of London, plague, dysentry, riminately hall-pox, ague, and child-birth were the most destructive diseases in the wo classe me of Sydenham. It is needless for me to say that they sustain their anner, and rmidable and fatal character no longer. And docs not the history of e past encourage us in the belief that perhaps in 60 or 70 years hence latter, 15 der the guidance of hygienic and medical means, the same may be the other d of those discases that are at present the most destructive and deadly all-pox, and their effects upon our population; namely, consumption, convulsions, very bad phus-fever, scarlet-fever, pneumonia, and bronchitis. We have the tract smallest of small-pox by vaccination as a stimulus to induce us to follow footsteps of Jenner. And who can say that means may not should be his change vised to arrest the ravages of scarlet-fever, measles or whooping-cough? been vacuum the conquest of small-pox appeared to our fore-fathers-judging from r get small writings of Dr. Mead-as impossible as the conquest of these maladies appear to any one now.

While we contend that medicine has advanced we must also acknowge the uncertainty of the art. The source of this uncertainty may be nd partly in its imperfections, but more in the intractability of intense ns of disease, the ferments of which poison the system to such an ent that death must inevitably be the result. Take as an example, ignant scarlet-fever; observe the utter prostration, rigors, stupor, llen throat, offensive breath, and thready, failing pulse, which indiour art, and intense blood-poisoning. Here death is as certain as if the patient taken a poisonous dose of prussic acid. Medicine is foiled by the whelming power of its antagonist.

> n consilusion let us hope that enough has been shown in this paper. erfect as I freely acknowledge it to be, to prove that the science of icine has kept pace with other sciences in the march of improvement,

Yet, in the face of such facts, the workers in our noble profession are too often told that they are not advancing because they cannot conque death, or triumph over all forms of disease. I do not allude to believers in "isms" or "pathy's," it is their interest to say so, and we can afford to treat them with silence. But, I grieve to say it is the fashion now-a days to hold up the stumblings and uncertainties of medicine to the public gaze; to invoke ridicule and censure, and should a practitioner get into the hands of a jury, here again he has to contend against ignorance of medical power and responsibility, and expects to be told that if he does not save life or limb he must pay the penalty.

St. John, N. B., January 18th, 1871.

ofession an ot conquer to believen e can afford nion now-aine to the titioner get t ignorance that if he

