

FOOD AND FEEDING IN HEALTH AND DISEASE



FOOD AND FEEDING

HEALTH AND DISEASE

A MANUAL OF PRACTICAL DIETETICS

BY

CHALMERS WATSON, M.D., F.R.C.P.E.

Assistant Physician, Royal Infirmary, Edinburgh Editor of the "Encyclopædia Medica"

DEPART. PHARMO?OLOGY, WESTERN UNIVERSITY, LONDON, ONT.

SECOND EDITION-REVISED

McAINSH & CO. LIMITED TORONTO



PREFACE

THE aim of this work is purely practical. It aims at providing a complete and practical epitome for the dietetic student. It is now many years since the late Sir Henry Thompson, a distinguished authority on dietetics, pointed out that no one can be a really accomplished practitioner who has not made dietetic principles and practice an important part of their professional education, yet the subject of dietetics has still no recognised place in medical teaching, and the facilities for the student acquiring a practical knowledge of it can hardly be described as adequate,

The first thing necessary for food and feeding in health and disease is to be well instructed in the elements of physiology, the nature of foods, the normal laws of feeding, as well as in the deviation by which the action of these laws is modified. To this must be added some practical acquaintance with kitchen usage and processes. A certain familiarity with the resources of the cook is essential to provide a suitable daily menu which will be agreeable to the invalid, and as much as possible varied within the narrow limits induced by the circumstances of each case. In the following pages an attempt is made to present this information concisely, and applied, so far as possible, to the everyday requirements of the medical practitioner.

In the preparation of the work I have derived much help (more especially with the data of the chemical composition of foods) from many sources, special mention being made of the writings of Atwater, Langworthy, and of the analytical reports published from the *Lancet* laboratory. The reader will observe that in the section on disease, less attention than is usual in $\frac{1}{2}$

PREFACE

works on diet is devoted to the details of the chemical composition and heat values of the food, and more to its influence on the digestive and bacterial processes in the gastro-intestinal tract. This plan has been deliberately adopted as being in strict accordance with the general trend of recent advances in our knowledge of the physiology and pathology of digestion, and also more in harmony with the teaching of everyday clinical experience.

It is both a duty and a pleasure to me to express my very great indebtedness to my wife for invaluable assistance in this work. In my capacity as editor of *The Encyclopadia Medica*, I received many requests from its readers for the republication of the article on invalid feeding, arranged for that work and written by her. This experience confirmed me in thinking that there is room for a work on dietetics which deals more fully with the practical aspects of the subject than other works with which I am familiar, and it is impossible for me to overestimate the assistance gained from her in my endeavour to supply this deficiency.

I have also to acknowledge my indebtedness to Dr Dingwall Fordyce for the section on infant feeding in health and disease. Keeping in view the practical nature of the work, I felt I could not do better than entrust this section to one of his recognised abilities, both in the scientific and practical aspects of this subject.

I have taken the opportunity of republishing in the form of an appendix the results of the experimental researches carried out by myself and others in collaboration, in the Physiological Laboratory of Edinburgh University since 1900.

It is hoped that the practical value of the book as a work of reference may be enhanced by the inclusion of an exhaustive index.

II WALKER STREET, November 1910.

viii

PREFACE TO THE SECOND EDITION

As a medical text-book the present work is an acknowledged departure from long-established routine. In the section on Disease less attention than is usual in works on diet is devoted to the chemical composition of the heat values of food, and more to its influence on the digestive and bacterial processes in the digestive tract. This plan has been deliberately adopted as being in strict accordance with the general trend of recent advances in our knowledge of the physiology of digestion, and also more in harmony with the teaching of clinical experience. The very gratifying reception which the book has received may be taken as a proof of the soundness of this plan.

In the last year or two special attention has been directed to the important subject of the adulteration of some common foodstoo, for example—bread. An account is here given of the present-day methods of the bleaching of flour, and of other methods, which, there is good reason to believe, impair the nutritive properties of some every-day foods.



CHAPTER I

PAGE

13

5

FOOD	AND ITS FUNCTIONS-									
	Classification of Foods									
	Methods of Determining the	he Nut	ritive V	alue						
	Physiological Properties									

CHAPTER II

DIGESTION, ABSORPTION, AND METABOLISM OF FOODS-Rôle OF BACTERIA-

Digestion						7
Absorption						IO
Metabolism						13
Rôle of Bacte	eria in	n Digesti	ion.			15

CHAPTER III

DAILY AMOUNT OF FOOD REQUIRED, AND FACTORS MODIFY-ING IT-

The usually Accepted Standard			20
The Chittenden Standard .			22
The Influence of Various Conditions			24

CHAPTER IV

MILK AND ITS PRODUCTS-EGGS-

Composition	of Milk						28
Cow's Milk							30
Digestion, A	Absorptio	n, and	l Nutriti	ve Val	ue of N	lilk	33
Milk Adulte	ration an	nd Imp	ourities				37
Milk Deriva	tives						38
Eggs .							45
ix							

CHAPTER V

Composition of Meats50Fish58Digestibility of Meats65Cooking of Flesh and Fish65Soups72Home-made Beef-Teas, Extracts, and Essences75

CHAPTER VI

VEGETABLE FOODS-

ANIMAL FOODS-

Breadmaking	90
Digestibility and Varieties of Breads	2
Other Preparations of Wheat	95
Other Consols Onto all	97
Pulses	IC
Fruits, Nuts, and Fungi	05
Roots and Tubers	14
Green Vegetables	17
Methods of Preparing Vegetables	22

CHAPTER VII

MINERAL CONSTITUENTS OF FOOD-FOOD ACCESSORIES-

Mineral Salts .	•				125
Acidity and Alkalinity	of H	oods			127
Food Accessories					127

CHAPTER VIII

BEVERAGES-WATER, AERATED WATERS, TEA, ETC.-ALCOHOL-

Water .					132
Aerated and	Mineral	Waters			134
Tea, etc.					136
Alcohol.					139

х

PACE

CHAPTER IX

PATENT, PROPRIETARY, AND PREDIGESTED FOODS-

1. Nitrogenous Foods.				155
2. Carbohydrate Foods				168
3. Cow's Milk with Cereal .	Addition	ıs.		168
4. Combined Foods .				170
Predigested Preparations				171
(a) Ferments .				171
(b) Predigested Milk P	roducts			175
(c) Predigested Meats				176
(d) Malt Extracts .				178
Invalid Foods				183
				-03

CHAPTER X

FOOD PRESERVATIVES, FOOD ADULTERATION, AND DISEASES CAUSED BY FOOD—

Methods of Preservation			187
Food Adulteration .			190
Diseases Caused by Food			191

CHAPTER XI

DIET AT DIFFERENT PERIODS OF LIFE-

Childhood .				193
At School .				201
Diet in Old Age				203
During Pregnancy				211

CHAPTER XII

UNDER-FEEDING AND OVER-FEEDING-

Under-feeding						215
Over-feeding						217
General Rules	for	Framing a	Die	tary		219

CHAPTER XIII

GENERAL SERVING OF FOOD FOR INVALIDS-RECTAL FEEDING-

General Serving of	Food fo	or Inval	lids		220
Rectal Feeding					221

xi

PAGE

CHAPTERS XIV AND XV

CHAPTER XVI

DIETARY IN FEVERS AND ACUTE INFECTIVE DISEASES-

Principles of I						267
Milk and its I	Perivativ	es				268
Eggs, and Me	at Prepa	aration	ns.			270
Farinaceous F						274
Thirst-quench	ers					275
Stimulants						276
Typhoid Feve	r.					277
Pneumonia						288
Acute Rheuma	atism					288
Scarlet Fever						289
Whooping-cou	igh					289
Measles						290
Influenza						290
Diphtheria						290
Smallpox						290
Typhus Fever						291

CHAPTER XVII

DIET DURING CONVALESCENCE-

Princip			ng .			292
	Daily Dietaries . Farinaceous Puddings					293
	ceous	Puddi	ngs			297
Soups						300
Fish	•					303
Meats						305
Vegeta	bles					310

xii

CHAPTER XVIII

xiii

Indi	gestion						314
Chro	onic Indi	gestion	n in Ch	ildren			320
Gast	ric Cata	rrh					322
Hyp	erchlorh	ydria					326
Gast	ric Ulcer	r .					330
Gast	rorhexis						337
Dila	ted Ston	nach					339
Can	cer of Sta	omach					343
Gast	roptosis						344

CHAPTER XIX

DISEASES OF THE INTESTINE-

DISEASES OF THE STOMACH-

Auto-intoxicati	on				346
Acidosis					349
Constipation					352
Diarrhœa					354
Enteritis					355
Colitis .					357
Intestinal Colic	2				363
Intestinal Ulce	ration				364
Intestinal Obst	ruction				364
Meteorism					364
Appendicitis					365
Hæmorrhoids					366
Sprue .					366
					9

CHAPTER XX

DISEASES OF THE LIVER AND PANCREAS-

Biliousness					370
Jaundice					371
Gall-stones					373
Cirrhosis of t	he Live	۲.			375
Pancreatitis					377

CHAPTER XXI

ANÆMIA AND DISEASES OF THE BLOOD-

Anæmia in	Children				381
Chlorosis					384
Pernicious	Anæmia				388
Leukæmia					391
Scurvy .					392

CHAPTER XXII

Dietetic Errors as a C	Cause	of.			394
Illustrative Dietaries					396
Hyperpeiesis .					398

CHAPTER XXIII

DISEASES OF THE HEART-

ARTERIO-SCLEROSIS-

Functional Heart Dis	ease				399
Acute Pericarditis and	d En	docarditis			401
Chronic Heart Diseas	e				402
The Senile Heart					407
Diet in Aneurism			,		408

CHAPTER XXIV

DISEASES OF THE KIDNEY-

TUBERCULOSIS-

Acute Nephri							411
Subacute and	Chronic	Nephr	itis				412
Treatment of	Chronic	Nephr	itis by	a Chlor	ide-free	Diet	416
Other Renal 1	Disorder	5					417
Albuminuria							417
Lithæmia							418
Oxaluria							418
Phosphaturia							419

CHAPTER XXV

Principles of Feeding421Dietaries423Diet for the Poorer Classes425Tuberculosis in Cases with Impaired Digestion428Tuberculosis of Intestine433Hæmoptysis435Laryngeal Tuberculosis and Dysphagia436Tuberculosis in Children440

xiv

	(CHAP	TER 1	XXVI				
OUT	RHEUMATISM, AND	RHE	UMATO	ID ART	HRITIS	_		PAGE
1001	Gout							444
	Rheumatism .		•	•	•			463
	Rheumatoid Arthriti						•	403
	Ruleumatoru Artmiti	5.	•			•	•	405
	C	HAPT	TER X	XVII				
GLYC	OSURIA AND DIABET	ES						470
	C	нарт	ER X	XVIII				
BESI	TY—	IIAI I	ER A	A VIII				
	Principles of Treatm	ent						493
	Banting Method							494
	Oertel System .							495
	Ebstein Regime							496
	Salisbury Diet, etc.							498
	Fluids in Obesity			,				498
			TER	XXIX				
DIET	IN NERVOUS DISEA	SES-						
	In Organic Disease							501
	In Nervous Children							504
	Headache, Insomnia	, etc.						505
	Apoplexy .							507
	Neurasthenia .							508
		CHAI	PTER	vvv				
DIET	IN DISEASES OF SKIN-	THE 1	LUNGS,	THYR	DID G	LAND,	AND	
	Diseases of Lungs							512
	Thyroid Gland .						÷	515
	Skin Affections		÷			÷.		517
		CHAP	TER	XXXI				
SPECI	IAL DIET CURES-							
	Vegetarianism .							520
	Lacto-Vegetarian Di	iet						529
	Purin-free Diet							531
	Salisbury Diet .							534
	Fruit Cures .							538
	Milk and Whey Cur	es.						538
	Buttermilk and Lact		paratio	ns .				540

xv

CHAPTER XXXII

HOSPITAL DIETARIES-		PAGE
Classification		545
Comparison of Official and Actual Dietaries		547

APPENDIX

RECORD OF EXPERIMENTAL OBSERVATIONS ON THE EFFECT OF DIET ON THE STRUCTURE OF THE TISSUES . 551-615

INDEX	17	1
-------	----	---

xvi

FOOD AND FEEDING

CHAPTER I

FOOD AND ITS FUNCTIONS

	PAGE				2	AGE
Classification of foods-		Method of determini	ng th	ne nu	tri-	
I. As tissue-builders	2	tive value-contin	nued.			
2. As sources of heat and energy	2	(b) Heat value .			0	3
Method of determining the nutri-		(c) Physiological	prop	erties		
tive value-		digestibility	and	rate	of	
(a) Chemical composition.	3	absorption				4

FOOD is required for two purposes—to build up the body and repair tissue waste, and to supply potential energy, which can be converted into heat and work. Foods are classified as follows:—

Proteins	e.g. {Myosin of meat and casein of milk Albuminoid, e.g. gelatine
	e.g. Sugars and starch
	e.g. Butter, cream
Mineral matter.	Sodium, potassium, calcium, mag- nesium, iron, phosphorus, chlo- Inorganic,
Water	rine, sulphur

The proteins contain carbon, hydrogen, nitrogen, oxygen, and a small amount of sulphur. Carbohydrates and fats contain carbon, hydrogen, and oxygen only.

Almost all articles of food are complex substances containing both nitrogenous and non-nitrogenous ingredients, and the element which predominates in the food gives it its distinctive class. The various foods perform the functions of supplying building material, muscular energy, and heat in different degree.

617

;1-615

545 547

FOOD AND ITS FUNCTIONS

Ó

The building material for forming and repairing tissue is commonly supposed to be supplied only by the

to t lun Th bin in t

wa

in

the

an

inc

in

Proteins			•)	
Mineral	salts		.}	Tissue-builders,
Water			. J	

the carbohydrates and fats not ranking as tissue-builders. In recent years, however, it has been shown that a carbohydrate radicle enters into the composition of the protein molecule, and this suggests that carbohydrates may play a much more important part in the growth and repair of tissue than has formerly been supposed. The second great function of food—source of heat and energy—is shared by all the organic foodstuffs—

These possess potential energy. The force which holds the food elements together in combination is called potential energy. In the body the proteins, fats, and carbohydrates undergo oxidation, the oxygen necessary for their combustion being taken in with the inspired air. The oxidation processes are attended by the liberation of energy, which may take the form of heat or work. Fats require the greatest amount of oxidation, and are thus the most important fuel food. It is owing to fat's great value as a heat producer that it forms such a prominent article of food in the dietaries of the inhabitants of the Arctic regions.

The animal body has been aptly compared to a steam engine. The fuel, the source of energy, is represented by the food. The inlet for the draught of air and the outlet for the waste gases, the products of combustion, are combined in one organ, the lungs, which we use to take in Oxygen, and give out CO_2 and H_2O ; and just as the coal used in engines has some incombustible constituents which remain as ash and have to be raked out, so there are parts of our food which the body cannot make use of, and which leaves the body as excrementitious matter or faces, having passed through the digestive tract without at any time having formed part of the tissues,

THE NUTRITIVE VALUE OF FOODS

There are still two constituents of foodstuffs which have to be got rid of after the elimination of CO_2 and H_2O by the lungs, viz., the nitrogen and sulphur present in proteins. This function is served by the kidneys. The nitrogen is combined in the body with carbon and oxygen and forms urea, and in this form is excreted by the kidneys, together with salts and water as urine. The sulphur is oxidised to a sulphate, and in this form appears in the urine. The income and output of the body may be arranged in the form of an equation—

Food + Oxygen taken up = $Fæces + CO_2 + H_2O + Urea$; and in the same way we may make an equation of the income and output of energy—

 $\left. \begin{array}{l} \text{Energy set free by the} \\ \text{combustion of food} \end{array} \right\} \; = \; \left\{ \begin{array}{l} \text{Work done by the body,} \\ \text{and heat given off.} \end{array} \right.$

Methods of Determining the Nutritive Value of Foods. —A knowledge of the nutritive value of food may be gained in the following ways :—

- I. By a study of its chemical composition.
- 2. By ascertaining its heat value.
- By reference to its physiological properties—the ease with which it is digested and absorbed.

Chemical composition of food.—Chemical analysis of a food tells us the proportion of protein, fat, carbohydrates, salts, and water present in its composition. The results of chemical analysis, therefore, give us some information as to the value of food, both as a tissue-builder and as a source of energy or heat production.

The heat value of a food — Physical and physiological heat values. — The heat value of different foods may be determined experimentally by the use of an instrument known as the Bomb calorimeter, the result being expressed in calories. The standard of heat production is the calorie, which means the amount of heat required to raise the temperature of I kilogram of water I° centigrade. The amount of heat evolved by the combustion in a calorimeter of I gramme of the different foodstuffs is as follows:—

I gramme of Carbohydrate produces 4 calories.

- I " Protein produces 4 calories.
 - " Fat produces 8.9 calories.

1

3

FOOD AND ITS FUNCTIONS

These figures represent the amount of energy set free by I gramme of the foodstuff combining with oxygen to form the end-products of its combustion. This constitutes *the physical heat value of the food*—that is, the amount of heat produced by complete combustion of the food in a special calorimeter chamber. *The physiological heat value* of the food is the amount of heat produced by the complete combustion of the food in the living tissues. Carbohydrates and fats are completely oxidised in the tissues; their physiological and physical heat values are therefore the same. Proteins, on the other hand, are not completely burnt up, urea, the end-product of nitrogenous metabolism in the tissue, being an incompletely oxidised product. The physiological heat value of protein is, therefore, less than the physical heat value by the extent to which urea is capable of further oxidation outside the body.

The physiological properties of food.— The digestibility of food and the ease with which it can be absorbed in the intestine are the most important facts to be considered in connection with any food. The time required for food to be digested in the stomach can be gauged by the time which elapses before it passes into the intestine. During this time the food is being converted into a fluid condition, and the more rapidly this is done the greater the digestibility of the food. The following table gives the results of some standard observations on the rate of digestion of some common foods :—

(a) One to two hours.

7 oz. boiled milk.7 oz. beef-tea.Whites of 3 eggs.7 oz. water, tea, coffee, and cocoa.

5 oz. white fish. 7 oz. cauliflower or asparagus. $2\frac{1}{2}$ oz. toast, rusk, biscuits.

(b) Two to three hours.

5 raw or poached eggs. $3\frac{1}{2}$ oz. raw meat. 9 oz. sweetbread. 21 oz. oysters.

51 oz. bread or biscuits.

5½ oz. rice, spinach, apples, or carrots.

(c) Three to four hours.

8 oz. stewed or roast chicken.

31 oz. beefsteak.

(d) Four to five hours.

Roast beef, goose, or duck.

Mashed lentils, peas, French beans.

4

ABSORPTION OF FOODS

The most easily digested foods are not necessarily the most easily absorbed. Information as to the ease and completeness of absorption of different foods is obtained by a comparison of the results of a joint analysis of the food and fæces. The figures gained by analysis of the fæcal matters are, strictly speaking, not entirely reliable, since some of the nitrogen in the faces is an excretion from the epithelial lining of the bowel. Proteins are less completely absorbed than fats and carbohydrates. Carbohydrates are the most completely absorbed. Experiments on the absorption of fats have shown that as much as 1 lb. of butter can be absorbed daily by individuals in health, but when taken in excess of that amount the balance appears in the fæces. The percentage of protein absorbed is greater when taken in a mixed diet. On a diet of beef, bread and butter, milk, oatmeal, potatoes, and fruit the percentage absorbed has been found as follows :----

Prote	in .			91.3 p	er cent.	
Fat				95.9	59	
Carbo	ohydra	ites.		97.7	22	

The proteins of vegetable food are less easily absorbed than the proteins of animal foods. This is well brought out in the following table :—

Table showing	percentage a	of I	Proteins,	Fats,	and	Carbohydrates
	absorbed f	for	different	Food	ts.	

	Proteins.	Fats.	Carbohydrates.
Animal Foods	98	97	100
Cereals and Sugars	85	90	98
Vegetables and Fruits .	80	90	95

The bowels require a certain amount of residue (ballast) to act as a stimulus to peristalsis. In "invalid" feeding it is sometimes imperative to take advantage of the different absorptive powers of the intestine for various foodstuffs. For example, in cases of diarrhœa where peristalsis is excessive, foods like rice, milk, white of egg, pounded meat, which leave little residue, are indicated.

FOOD AND ITS FUNCTIONS

On the other hand, constipated subjects require a certain proportion of food to act as ballast for the intestine—these being taken from wholemeal bread, coarse oatmeal porridge, green vegetables, and the like. These points are further considered in the sections dealing with the treatment of disease.

In health, diet is usually prescribed in one of two ways, either by using tables of percentages by weight of proteins, fats, and carbohydrates - known as the weight per cent. method; or by using tables with the number of calories in form of proteins, fats, and carbohydrates per ounce of foodknown as the *calories per ounce* method. These methods are necessary for the formation of dietaries for healthy people in large institutions, such as the army, navy, prisons, and workhouses; they are also of some value in the framing of hospital dietaries. Their value in clinical work is, however, much less than is commonly supposed. In diseased conditions the diet has to be adjusted in each instance from a knowledge of the digestive and assimilative power of the patient, special reference being paid to the influence of the food on fermentative and putrefactive processes in the intestine, little clinical importance attaching to the caloric value of the food.

Before passing to the more detailed consideration of the nutritive constituents of food, it is advisable to give a résumé of our present knowledge of the processes of digestion, absorption, and assimilation of food. This is given in the following chapter.

6

CHAPTER II

DIGESTION, ABSORPTION, AND METABOLISM-RÔLE OF BACTERIA

				P	AGE	PAGE
Digestion .					7	Metabolism
The changes un						Rôle of bacteria in digestion of-
food in the	alin	nenta	ry ca	nal	8	Carbohydrates
The fæces .					10	Proteins-putrefactive bacteria. 16
Absorption of-						Influence of various factors on
Proteins .					II	digestion
Fats					II	Influence of diet on resistance to
Carbohydrates					12	disease
Water and salts					13	

Digestion.

UNDER the vague term digestion all these processes may be included to which the food substances are subjected and the resultant changes which the various food constituents undergo in order to prepare them for assimilation by the tissues. It therefore comprises a series of changes all tending towards the same point, namely, the transformation of substances which in their original state could not be made use of by the cell into pabulum which can be easily taken up, assimilated, and used for the nutrition of the tissues. The changes which the food undergoes are brought about by secretions, which special glands elaborate, and are carried out mainly by the action of enzymes (ferments). The decomposition of the food principles into smaller molecules takes place gradually, the final products of metabolism being found in the tissue cells. The final transformation always results in the production of work and heat, and products which cannot be used further by the organism are excreted. The food

8 DIGESTION, ABSORPTION, AND METABOLISM

principles are the following :--Proteins, fats, carbohydrates, mineral matter, water.

In order to prepare the food for absorption it is necessary to break it down and transform it into material which can pass into the blood or lymph. This is effected in the alimentary canal, where the food is subjected to processes of two great types —mechanical and chemical. A short summary of the changes which the food undergoes in the alimentary canal is here given; this is followed by an account of the manner in which the food is absorbed, and of its fate after absorption, those points only being considered which are of practical importance in dietetics.

The changes undergone by the Food in the Alimentary Canal.—In the mouth the food is broken up into small particles by mastication, and moistened with alkaline saliva, in order to fit it for deglutition. A small part of the starch is converted into dextrin or maltose under the influence of the ferment ptyalin in the salivary secretion. Thorough mastication of the food is of the first importance, not only for enabling this oral digestion to be normally carried out, but as an aid to healthy gastric and intestinal digestion. Defective mastication with impaired oral digestion from a septic condition of the teeth or guns, is frequently referred to in later chapters as an important contributory factor in the etiology of disease.

In the stomach the action of the saliva may go on for an hour. At the end of this time the secretion of gastric juice excited by the presence of food and of alkaline saliva in the stomach is sufficiently abundant to neutralise and render acid all the gastric contents, and so stop the action of the ptyalin. Under the action of the gastric juice the greater part of the protein is dissolved and converted into syntonin. albumoses, or peptones. The connective tissues are also dissolved, setting free the fat, which floats about in a free state. At the same time some of the salts and sugar which have been swallowed, and the peptones formed from the food, are being absorbed by the gastric mucous membrane. For the first half-hour after ingestion of a meal of solid food the pylorus is firmly closed. At the end of this time it relaxes at intervals to allow the passage of the fluid parts of the gastric contents, which are spoken of at this period as chyme

The p or eigl end of allower As the du mucous pro-sec by the causing of bile. the acid the pyle pancreat that has pylorus forced tl secretion is neutra activities all the foc the pancr intestinal kinase ne of the par In the bile, the fl of the sec This cause acids, synt later on by the remain proteins at resulting fi and partial bodies (an and maltose iuice into emulsified. Through

DIGESTION OF FOODS

The passage of food through the pylorus goes on for seven or eight hours after the ingestion of food, and towards the end of this time larger lumps of undigested material are allowed to pass on into the duodenum.

As the acid chyme is squirted through the pylorus into the duodenum, it comes into contact with the cells of the mucous membrane, and in them causes a conversion of pro-secretin into secretin (Starling). The latter is absorbed by the blood-stream and carried to the pancreas and liver, causing a flow of pancreatic juice and an increased secretion of bile. The strongly alkaline pancreatic juice neutralises the acid chyme. So long as the duodenal contents are acid the pylorus remains closed, but opens as soon as sufficient pancreatic juice has been secreted to neutralise the chyme that has already passed through. When this happens the pylorus relaxes, a fresh quantity of acid gastric contents is forced through, more secretin is formed, and the pancreatic secretion is again excited until the second amount of chyme is neutralised; and this self-regulating mechanism of the activities of the stomach, pancreas, and intestines goes on until all the food has passed through the pylorus. At the same time the pancreatic juice poured into the gut evokes a secretion of intestinal juice (Succus entericus), which supplies the enterokinase necessary for the formation of the proteolytic ferment of the pancreatic juice.

In the duodenum the chyme comes into contact with the bile, the flow of which is also quickened under the influence of the secretin which is being poured into the circulation. This causes a precipitate in the chyme consisting of bile acids, syntonin, and albumoses. This precipitate is dissolved later on by the further operation of the pancreatic juice. Here the remaining digestive processes take place; the undigested proteins are dissolved, and the acid albumin and albumoses resulting from gastric digestion are converted into peptone and partially into leucine, tyrosine, and similar nitrogenous bodies (amino-acids). Starches are changed into dextrin and maltose, and under the further agency of the intestinal juice into dextrose. The fats are partially split up and emulsified.

Throughout the whole of the small intestines active secre-

9

10 DIGESTION, ABSORPTION, AND METABOLISM

tion and absorption are taking place, so that the amount of water in the intestinal contents in the lower part of the small intestine is about the same as in the upper part. The contents of the lower part acquire a distinct fæcal odour from the indol and skatol produced by the action of putrefactive bacteria on the proteins of the food. In this part of the intestine carbohydrates are also acted on by bacteria, which produce from them organic acids, which exercise a restraining influence on the putrefaction of the proteins. In the large intestine the processes of absorption predominate over those of secretion; hence that part of the intestinal contents which has not been absorbed becomes less and less watery, and acquires the character of faces, in which form it is periodically expelled from the body.

The *faces* consist mainly of the indigestible residue of the food, or of substances which have been taken in too large quantities to be digested, and contain—

- (a) Cellulose, woody fibre, elastic tissue, keratin, and remains of muscle fibre, starch grains, and fat.
- (b) The unabsorbable part of the digestive juices, such as mucin, bile pigments, cholesterin.
- (c) Disintegrated epithelial cells from the intestinal mucous membrane, and indol and skatol, decomposition products derived from the proteins of the food.
- (d) Various forms of bacteria, and especially members of the Bacillus coli group. The influence of bacteria on the digestive process is further considered on p. 15; their importance becomes much more pronounced in various pathological conditions.

Valuable information as to the motor power of the stomach and bowels is given by the use of bismuth test meals. Precise information as to the existence of gastric stasis, and stasis in the small or large intestine, is afforded by this means.

Absorption.

There are two main paths by which the food constituents are absorbed into the circulation—the blood-vessels and lymphatics. The blood-vessels pour their contents into the radicles of the portal vein, which carry them to the liver. The lymphatics in the submucous coat of the intestine join to form larger trunks, which run between the two layers of the mesentery to a collection of lymphatic glands at the back of the peritoneal cavity. The lymph, after flowing through these glands, is collected into a large vessel, the receptaculum

ABSORPTION OF FOOD

chyli, from which it is carried in the thoracic duct to be discharged into the blood-stream at the junction of the left jugular and subclavian veins.

Absorption of proteins.—The most recent investigations render it probable that proteins are not absorbed in the form of peptones, as was formerly supposed, but in the form of amino-acids and bases, products which represent an even more complete disintegration of the proteins. These amino-acids are absorbed as such into the blood, and built up again into proteins in the living cells of the tissues, the extent to which any individual protein is broken down during digestion being determined by the degree in which its composition approximates to that of the normal proteins of the digesting animal.

Absorption of fats .- It has been shown that the greater part of the fat is absorbed by the chyle, and 60 per cent. of the absorbed fat can be obtained from the chyle through a canula placed in the thoracic duct. It has not been found possible to trace the mechanism of absorption of that portion of the fat which does not enter the blood by way of the lacteals. It is believed that it may be utilised or built up into more complex compounds in the tissues of the intestinal mucous membrane. In what form is the fat taken up by the epithelial cells covering the intestinal cells? It was formerly thought that the digestion of fat essentially consisted in a splitting up into particles fine enough to be taken up by the epithelial cells, but this is now disproved, and it is now believed that fats, like proteins and carbohydrates, are absorbed in a state of solution. In the digestion and absorption of fat there is a concerted action of the pancreatic juice and the bile. The pancreatic juice splits about 6 per cent. of the neutral fat-which forms the great proportion of the fat of food-into fatty acids and glycerine. In the presence of excess of alkalis the fatty acid forms a soluble soap, which, together with the glycerine, is absorbed by the epithelial cells, and reconverted in the body of the cell into neutral fat. If, as is often the case with a highly fatty diet, the reaction of the small intestine be acid, the formation of soaps can no longer go on. The fat-splitting action of the pancreatic juice, however, continues, and the fatty acids set free are dissolved by the bile acid and taken up by the

12 DIGESTION, ABSORPTION, AND METABOLISM

epithelial cells. Here the synthesis of the neutral fat once more occurs, and the bile acid is carried by the portal blood to the liver, to be resecreted with the bile into the intestine, where it may aid the absorption of a further amount of fat. As the free fatty acids and soaps are absorbed, the pancreatic juice is able to split up a further portion of the neutral fat until the whole of the neutral fat of the food has been absorbed by the epithelial cells of the intestine in a state of solution as soaps or fatty acids. It is partly on this account that, after extirpation of the pancreas, fats are not absorbed, even if administered to the animal in the form of a fine emulsion containing neutral fat suspended in a solution of soap. If, however, to this emulsion chopped-up pancreas is added, a large proportion of the fat is absorbed.

Absorption of carbohydrates.-It is generally believed that the blood in the capillaries of the intestinal wall takes up sugar in the form of dextrose, and carries it to the liver, where the excess of sugar is taken up by the hepatic cells, and converted by them into the colloid carbohydrate glycogen which is deposited in the substance of the cell. In this way the liver acts as a storehouse of carbohydrate material, and prevents the sugar in a rich carbohydrate meal from escaping into the general circulation. According to Pavy, this view of the manner of absorption of carbohydrates is an erroneous one. This author believes that the main channel of absorption of carbohydrates is the lacteal system, the sugar being absorbed in a combined state, a synthesis between the carbohydrate and protein radicle taking place in the intestinal villi through the agency of the leucocytes. Our knowledge of the exact mechanism of absorption of carbohydrate foods is as yet uncertain. Viewed from the clinical standpoint, there is much to be said in favour of the general correctness of Pavy's view.

Absorption of water and salts.—Water and salts are absorbed almost entirely by means of the blood-vessels. The rate of absorption of water by the alimentary canal increases from above downwards. No water or dilute saline solution appears to be absorbed by the stomach. In the small intestine the process of absorption is much more rapid in the ileum than in the jejunum. In consequence, however, of the continual secretion of the Succus entericus the intestinal

METABOLISM OF FOOD

contents reach the ileo-cæcal valve in a fluid condition, and the excess of water is only absorbed in the large intestine. The absorption depends on two factors, a physical and physiological one. When the salts are of small or of no physiological importance the cells appear to have little power of physiological absorption, and the salts exert their full physical influence, absorbing water or retaining that by which they are dissolved, so that they act as saline purges, *e.g.* sodium or magnesium sulphate.

Metabolism.

Proteins.—The combustible parts of the food are built up together with oxygen into the living protoplasm of the cell to form a highly unstable molecule with large potential energy. In the breaking down of this molecule there is a rearrangement of atoms to form more stable compounds, the carbon and oxygen combining into carbon dioxide with the evolution of energy, which may be displayed either as heat or work. The earliest scientific observations concerning nutrition were founded upon the commonly noted fact that in spite of large quantities of food eaten, a normal man did not vary greatly in size from year to year. The weight added by the ingestion of food and drink is lost in the urine and fæces and in the excretions of the lungs and skin. The expenditure of the body must balance its income; it must lose as much nitrogen as it takes in, otherwise it would put on flesh; it must lose as much carbon as it takes in otherwise it would put on fat. Again, the body may be losing or gaining fat, giving off more or less carbon than it takes in, while its "flesh"-its protein constituents-remain constant in amount, the expenditure of nitrogen being exactly equal to the income. In both cases we say that the body is in nitrogenous equilibrium. A starving animal or a fever patient, on the other hand, is living upon capital-the former entirely, the latter in part; the expenditure of nitrogen is greater than the income. A growing child is living below its income, and is increasing its capital of flesh. In neither case is nitrogenous equilibrium present. Where fats or carbohydrates are given in addition to proteins, nitrogenous equilibrium is attained with a smaller quantity of the latter. Fats and carbohydrates

14 DIGESTION, ABSORPTION, AND METABOLISM

therefore economise proteins to a certain extent, and are spoken of as *protein-sparers*.

The greater part of the living structure of the body is composed of proteins, or of more complex nitrogenous bodies in the building-up of which the proteins play a preponderating part. In the young and growing animal these tissues are constantly being added, and the raw material for growth can be supplied by proteins, and by proteins only. Moreover, in the period of adult life when the body is neither gaining nor losing weight, every vital act is associated with a certain degree of what we may term "wear and tear" of the living structure. Most of the cells are continually dying and being replaced by fresh ones. For this nutritional metabolism a supply of proteins in the food is an absolute necessity. Every diet therefore must contain a certain minimum amount of protein to supply the nutritional needs of the organism, while the energy requirements can be supplied at the expense of either proteins, fats, or carbohydrates. Feeding an animal with excess of protein only leads to increased excretion of urea. If, for instance, a man were taking 10 grammes of nitrogen in the form of protein in the day, with a sufficiency of fats and carbohydrates to maintain his weight constant, he would probably excrete also 10 grammes (9 grammes in the urine, 1 gramme in the fæces), and would therefore be in a state of nitrogenous equilibrium. On doubling the protein intake, the nitrogenous excretions would rise in proportion, and the man would remain in a state of nitrogenous equilibrium, however much his protein intake were increased. The increased protein diet would, however, raise his energy income above his daily requirements. A certain amount of the fat and carbohydrates would therefore escape oxidation, and would be stored up in the form of fat, and the man would therefore increase in weight. In these circumstances there has also to be considered the extent of the wear and tear of the tissues involved in eliminating the excess of proteins.

Gelatine is a special type of protein, with interesting and valuable properties. When used alone it has little nutritive power, but in proper combination with other foods it is a most useful aliment. It has been shown that by the addition of gelatine very large quantities of albumin can be spared in

METABOLISM OF FATS AND CARBOHYDRATES 15

the body or devoted to increase of bulk, just as by the supply of fats and carbohydrates.

Fats.—The fats absorbed as food may subserve several purposes. Through its oxidation it is a source of heat energy; it may be stored in the tissues as part of the body fat; it may be synthetised with other substances to form more complex constituents of the body, such as lecithin; and in view of the fact that fats economise proteins to a certain extent, they play an important part as protein-sparers. The final fate of fat in the economy is its transformation through oxidation into carbon dioxide and water. The exclusion of fat from the dietary leads to the development of cold extremities, notably the fingers, feet, and ears; also a liability to chilblains.

Carbohydrates.—The carbohydrates of the food may be stored up as glycogen or be converted into fat. As in the case of fat, the final end-products resulting from its oxidation are carbon dioxide and water. In the metabolism of carbohydrates the internal secretion of the pancreas plays an important part. The function of carbohydrates in the economy are—

- (a) A source of energy for muscular work.
- (b) Source of heat production; each gramme of sugar yields 4 calories of heat.
- (c) Oxidation of the sugar protects the proteins of the body; like fats, they are protein-sparers.

It has long been taught that carbohydrates, like fats, are of no value as tissue-builders. Some doubt has of late been thrown on the correctness of this view by recent researches, which go to show that there is a carbohydrate radicle in the protein molecule. These researches seem to point to the necessity of additional importance being attached to the carbohydrates of the food as tissue-builders, as well as sources of energy and heat production. When carbohydrates are given in excess, actual or relative, their metabolism is incomplete, and sugar appears in the urne.

Rôle of Bacteria in Digestion.

It is becoming increasingly recognised that the rôle of bacteria in digestion is, from the clinical standpoint, a much

16 DIGESTION, ABSORPTION, AND METABOLISM

more important one than formerly supposed. Active bacteria are numerous in the alimentary canal. These include :— Bacteria, spores of fungi, yeasts, sarcinæ.

:

a

n

tł

fle

ar

ba

ra

A

fa

th

di

arth

foi

rec

an

me

So

abo

cat

SOI

lars

acio

Ag

Since many bacteria can break up carbohydrates, and also proteins, in a manner similar to that of the intestinal ferments, it is admittedly difficult to say where pancreatic digestion ends and bacterial activity begins. The chief points of importance in regard to bacteria and their action in digestion are as follows.

Bacteria acting on Carbohydrates.—Lactic acid bacilli of many kinds are introduced with the food. These make lactic acid from cane sugar and milk sugar as follows :—

 $\begin{array}{rll} & {\rm Cane \ Sugar.} & {\rm Lactic \ Acid.} \\ & {\rm C}_6 {\rm H}_{12} {\rm O}_6 & = \ 2 {\rm C}_3 {\rm H}_6 {\rm O}_3 \\ \\ & {\rm Milk \ Sugar.} \\ & {\rm C}_{12} {\rm H}_{22} {\rm O}_{11} + {\rm H}_2 {\rm O} & = \ 4 {\rm C}_3 {\rm H}_6 {\rm O}_3 \end{array}$

There are also several varieties of *butyric acid* forming bacteria in the alimentary tract. These change lactic acid and cane sugar into butyric acid, hydrogen, and carbonic acid. *Yeasts* change dextrose (grape sugar) into alcohol, succinic acid, and glycerine; and the *Mycetoma aceti* and other bacteria convert carbohydrates and alcohol into acetic acid, carbonic acid, and water, and also change acetates into carbonic acids produced by decomposition of carbohydrates inhibit or reduce the activity of the putrefactive bacteria.

Putrefactive bacteria.—Putrefactive bacteria are numerous. These split up proteins into the following :—

- Fatty acids and amino-acids, e.g., leucine, tyrosine, indol, skatol.
- 2. Other aromatic bodies, e.g. phenol and cresol.
- Various ptomaines, e.g., neurine, choline, cadaverine, and other ammoniacal compounds.
- 4. Various gases, e.g. sulphuretted hydrogen.

Putrefactive bacteria also split up fats into fatty acids, which are later changed into volatile acids.

In health the decomposition products arising from the influence of bacteria on carbohydrates and proteins are either removed or neutralised by the liver or other gland, or are

RÔLE OF BACTERIA IN DIGESTION

changed into harmless compounds, as in the ethereal sulphates in the urine. As already mentioned, the organic acids produced from the decomposition of the carbohydrates exercise an inhibiting influence on the putrefactive bacteria.

In various diseased states these decomposition products are produced in excess, with the result that they are absorbed into the system and induce various manifestations of disease (see Auto-intoxication). The products of bacterial activity may be roughly grouped as follows:—

- Gases and acids which are produced chiefly from carbohydrates.
- 2. Alkaloids produced from decomposition of proteins.

The recently published results of Herter and Kendall on the influence of dietary alternations on the types of intestinal flora are of great interest. Experimenting with monkeys and cats, these observers showed that on a protein diet the bacterial flora was of a strongly proteolytic character, but that on a change to a carbohydrate diet these organisms were rapidly replaced by others of a non-proteolysing type. Associated with this change there was a change in the putrefactive products of the urine and fæces, and a reduction in the indol, skatol, phenol, and sulphuretted hydrogen, and diminution in the indican in the urine. These observations are of great value, as from analogy there is every likelihood that similar results hold good for man.

It will be obvious from the foregoing that diet may profoundly modify the bacterial activity in the intestinal tract. Speaking generally, a restriction in the amount of protein reduces the formation of putrefactive decomposition products, and a reduction in the carbohydrates lessens the development of gases and acids which are injurious to the system. Some authors consider that the administration of any protein above 70 grammes is bad, as inevitably tending to auto-intoxication. Further, the kind of food has to be considered. In some patients a milk diet may be unsuitable because of the large amount of lactose leading to the formation of lactic acid, and later, butyric acid, carbonic acid, and water. Again, certain carbohydrates such as potatoes are by many digested with difficulty, being carried well down into the

R

18 DIGESTION, ABSORPTION, AND METABOLISM

ileum before digestion, thus forming a suitable nidus for abnormal bacterial activity. On the other hand, in certain cases the administration of stewed fruits may be advisable, on account of the organic acids present. These points are further referred to in discussing different diseases.

Influence of various Factors on Digestion.

Reference must be made to various conditions which interfere with normal digestion. One of the commonest is unduly hurried meals. The bolting of imperfectly masticated food is a fruitful cause of indigestion. Irregularity in meals is another factor which may derange digestion. This irregularity may take the form of unequal and irregular hours between meals, as, for instance, allowing six hours to elapse between the first and second meal of the day, and three hours between the second and last, or it may take the form of want of regularity in the size and nature of the meals, as the partaking of a heavy middle-day meal by a person who has accustomed himself to a light luncheon in the middle of the day. Constipation interferes with healthy digestion, more especially if it be associated with *auto-intoxication* such as frequently arises from altered bacterial activity in the digestive tract, the result of a septic condition of the teeth (oral sepsis). Lack of appetite may lead to a weakening of the digestive powers, but in this connection we have to note that in some people the introduction of food into the stomach seems to induce an appetite. A sudden change in diet may adversely affect digestion. The researches of Pawlow have shown that the digestive juices adapt themselves in a remarkable manner to the kind of food-a protein diet leading to the development of juices specially adapted for the digestion of proteins, a carbohydrate diet similarly inducing secretions specially adapted to digest carbohydrates. It is therefore easy to understand that any sudden and complete change of diet may for the time being interfere with normal digestion. The digestive powers may also be modified by the nature of the food. For example, a fatty diet interferes with the action of the gastric juice; excess of fluid may lead to an impairment of its action, through over-dilution; or new bread, new potatoes, and the like may throw a strain on the

INFLU]

gastric : The ten stimulat iced food ally whe physical . stages of for the d Sleep quantity before go restless n ordinarily that time of the day is disturbe the prece new scone often obse evening n food at be gruel.

The et

Dr Rei to our kno the resista earlier exp in the res entirely by able to res poisons fat obtained b specific acti confirm in experiment secretion m: Appendix). suggesting r ¹ Bulletin 1 Washington, 1

INFLUENCE OF VARIOUS FACTORS IN DIGESTION 19

gastric secretion which it is unable adequately to deal with. The *temperature of the food* is of some importance, hot food stimulating the flow of the salivary and gastric secretions, iced foods sometimes arresting the digestive process, especially when taken immediately after hot foods. Lastly, *active physical or mental work* should be avoided during the earlier stages of digestion, as the blood is then primarily required for the digestive processes.

Sleep in relation to meals. — Sleep is affected by the quantity and kind of food taken. A heavy meal taken shortly before going to bed may be followed by a disturbed and restless night, and sleep of an unrefreshing character. As it ordinarily takes three hours to complete gastric digestion, that time at least should elapse between the las: regular meal of the day and bedtime. Many patients find that their sleep is disturbed after taking certain articles of food or drink in the preceding afternoon or evening, e.g., strong tea or coffee, new scones, and the like. On the other hand, sleeplessness is often observed in elderly subjects who have taken only a light evening meal, and may be promoted by taking a little fluid food at bedtime, e.g., cup of hot beef-tea, malted milk, or thin grueL

The effect of Diet on the Resistance of Animals to certain Poisons.

Dr Reid Hunt¹ has recently made a valuable contribution to our knowledge of the specific action of various foods upon the resistance of animals to certain poisons. Dr Hunt's earlier experiments showed some very striking alterations in the resistance of animals to certain poisons produced entirely by changes in diet, animals on certain diets being able to resist as much as forty times the amount of certain poisons fatal to animals fed upon other diets. The results obtained by Dr Hunt were attributed by him largely to a specific action of the diet upon the thyroid gland, and they confirm in a striking manner the results of the author's experimental observations in illustrating how an internal secretion may be modified in a definite manner by diet (*see* Appendix). Dr Hunt's experiments are of much value in suggesting new lines of research by the experimental method.

¹ Bulletin No. 69, Hygienic Laboratory, U.S. Public Health Institute, Washington, 1910.

These

Pr Ca Fa

If exp

12 50 5

or, in the No single proportion as by tha one or oth Expre is approx

101-14 1 101-14

or, if exp Breakfast-2 sli 2 eg Dinner-

I pla Larg 4 mc I thi Tea-Glass

Supper-2

In the it has lon

CHAPTER III

DAILY AMOUNT OF FOOD REQUIRED, AND FACTORS MODIFYING IT

		1	AGE			P	AGE
The usually accepted stand	ard	diet	20	Rest and exercise			25
The Chittenden standard			22	Climate and season			26
Influence of age and sex			24	Idiosyncrasy			26

Amount of Food required.—The amount of food required varies under different conditions. Thus, the growing child requires relatively more than the adult, old people need less than the middle-aged, and the food requirements of a stout muscular subject engaged in active physical work are greater than those of a thin weakly subject leading a sedentary life. We will here consider the minimum diet required for a man of average build and weight, doing a moderate amount of muscular work-in other words, the standard amount of the different nutritive constituents required daily. At the outset it must be clearly indicated that no final statement can yet be made on this important point, since the results of recent researches have thrown considerable doubt on the correctness of the teaching that has long been regarded as definitely established.

A healthy man of average weight and doing a moderate amount of muscular work, excretes from 16 to 20 grammes of nitrogen and about 320 grammes of carbon daily. The investigations of Atwater, Rubner, Voit, and others, until lately regarded as classical, established the standard amounts of the nutritive constituents required to make good this loss daily, as foll

Protein	n.		125	grammes,	or	41	ounces.
Carbol	hydrate		500	32	or	18	33
Fat			50	33	or	Iđ	33
20							

lows	:					-	
ein .			125	grammes,	or	41	oun
ohydi	rate		500	12	or	18	

DAILY FOOD REQUIREMENTS

These yield the following amount of heat in calories :---

					5 5	
Carbohy Fat	drate	:	:	:	$500 \times 4 \cdot I$ $50 \times 9 \cdot 3$	
Protein					125 × 4·1	512.5

If expressed in terms of nitrogen and carbon :---

					Ni	trogen.		Ca	rbon.
125	grms.	of protein		-	20	grms.	and	62	grms.
500	>>	carboh	ydrate	-				200	22
50	**	fat .		=				38	,,,
					20	grms.	and	300	grms.

or, in the proportion of I gramme N to 15 grammes of carbon. No single article of food contains these elements in a proper proportion, and for this reason a mixed diet is necessary, as by that means only can we avoid taking too largely of one or other ingredients.

Expressed in terms of ordinary foods, the above dietary is approximately as follows :---

		(GARBON. grms.	NITROGEN. grms.
I lb. Bread,	containing		117	5.5
1 lb. Meat	52		34	7.5
1 lb. Fat	**		84	
I lb. Potatoes	55		45	1.3
1 pint Milk	55		20	1.7
1 lb. Eggs (2 0	eggs) "		15	2.0
1 lb. Cheese	>>		20	3.0
			355	21

or, if expressed in meals :---

Breakfast-

2 slices of thick bread and butter.

2 eggs.

Dinner-

I plateful of potato soup.

Large helping of meat with fat (about 6 ounces of cooked meat).

4 moderate-sized potatoes (3 lb.).

I thick slice of bread and butter.

Tea-Glass of milk and 2 thick slices of bread and butter.

Supper-2 thick slices of bread and butter and 2 ounces of cheese.

In the case of subjects engaged in severe muscular work, it has long been taught that the amount of food required is

DAILY AMOUNT OF FOOD REQUIRED

greater than the above, the increase being shared by all three food constituents so as to furnish an energy value of 4500 to 5000 calories.

In recent years the researches of Chittenden have thrown considerable doubt on the correctness of these views. Chittenden's observations were made on three classes of subjects:

- (I) Men engaged in mental work,
- (2) Soldiers engaged in moderate exercises, and
- (3) Highly skilled athletes,

22

his experiments being conducted with great care and over long periods. Chittenden's work has rightly attracted a very large amount of attention, because of the very large number of persons simultaneously experimented upon, and the completeness of the experiment from the point of view of chemical analysis. Chittenden found that a state of nitrogenous equilibrium and good bodily health was maintained on a diet which contained from $\frac{1}{2}$ to $\frac{1}{3}$ of the protein in the standard diet.

It will be seen that Chittenden's results throw much doubt on the correctness of the teaching hitherto regarded as well established. There is no question that the ideal diet consists in the smallest amount of protein food, together with non-nitrogenous food, that will keep the body *in a state of vigour*. The question is whether it is right to accept as correct, for protein consumption,

- (I) The minimum of 100 to 120 grammes of the commonly accepted standard dietary; or
- (2) The minimum of 50 to 70 grammes of the Chittenden standard.

These figures refer to men of average size and weight. Strictly speaking, the amount of proteins should be indicated in terms of so many grammes per kilogram of body-weight, since we must recognise the need for varying the amount of food taken with the size of the body to be nourished.

Chittenden's explanation of the advantages of a low protein is that the protein food when metabolised yields a number of crystalline nitrogenous products which are excreted through the kidneys. If proteins are taken in excess protei deposi (see A whole. before standa opinio of Chi requir health as ess is inju by cli protei the re: W

has to in the the pr protein diet as the die itself, I Mi:

withhe and re indicat that the matter *Calciu* abund in calc tea, co anima and an ant in deriva time c might excess, the kidneys are overworked, and the end-products of protein metabolism either surcharge the blood or are deposited in the tissues, giving rise to various diseased states (see Auto-intoxication, p. 346). Reviewing the position as a whole, it may be said that further observations are required before we can finally accept Chittenden's results as giving a standard for universal application. There is, in the author's opinion, however, no doubt whatever as to the correctness of Chittenden's main contention that the amount of protein required daily to maintain the body in a satisfactory state of health is considerably less than the amount hitherto regarded as essential; and secondly, that some at least of the excess is injurious to health. This view is now very largely held by clinicians. Some of the directions in which excess of protein may injuriously effect the tissues are indicated in the results of the author's investigations (see Appendix).

With regard to the amount of *carbohydrates and fats*, it has to be borne in mind that the more fat and carbohydrates in the diet, the less is the protein of the food used up for the production of energy. Carbohydrates and fats are both *protein-sparers*; and one cannot replace the other in a mixed diet as a source of energy. Any excess of protein-sparers in the diet may produce similar results to an excess of protein itself, by protecting the latter from complete oxidation.

Mineral Constituents of Food .- Death ensues if salts are withheld from the food. They are essential for the growth and repair of the tissue. There are no exact data available for indicating how much is required, but we know from experience that there is enough in an ordinary mixed diet, the mineral matter being present, as a rule, in organic combination. Calcium is specially required for the growth of bone-it occurs abundantly in milk, eggs, and rice : meat foods are deficient in calcium. Oxalate of lime is present in certain foods, notably tea, coffee, spinach, rhubarb, and pepper. It is absent in animal foods. About 10 milligrams of iron are required daily, and are taken in organic combination. It is relatively abundant in meat and yolk of eggs; it is deficient in milk and its derivatives. For this reason, persons who are kept for a long time on a purely milk diet are apt to become anæmic. It might be assumed that the paucity of iron in milk is a

DAILY AMOUNT OF FOOD REQUIRED

24

disadvantage in the feeding of infants and young children, but this is not so, as the young child has a large reserve store of iron in the liver which it has obtained from the blood of the mother.

Vegetable foods, e.g., green vegetables and fruits, are rich in potassium; animal foods are rich in sodium. It is probable that the potassium in vegetables and fruits acts beneficially, largely because of the vegetable acids with which it is combined, and which by oxidation assists in maintaining the normal alkalinity of the blood. Sodium is taken abundantly in the form of common salt, of which about 20 grammes are taken daily in a mixed diet, this amount being considerably above the actual body requirements. Phosphorus is one of the most important mineral ingredients in the food, more especially for growing subjects. It is present in organic form, and also in an inorganic form as phosphates of the alkalis or earthy metals, and there is reason to believe that the former are the more valuable. Animal foods are much richer in phosphorus than vegetable foods. The foods richest in phosphorus in combined organic form, are fish roe, thymus, calves' brains, and the germ of wheat.

The Influences of various Conditions upon the Amount of Food required.

Influence of Age and Sex.—The age of the individual not only modifies the absolute amount of food required, but also the relative quantity in proportion to body-weight. The rapid growth of children in early life necessitates a relatively larger consumption of food than at any other period of life; more especially it calls for a large supply of building material, *i.e.* proteins.

A child under 2 requires 0-3 the food of a man doing moderate work.

A child of 3 to 5 requires .4	57	33	55
A child of 6 to 9 requires .5	**	**	99
A child of 10 to 13 requires .6	>>	55	>>
A girl of 14 to 16 requires .7	**	22	72
A boy of 14 to 16 requires .8	22	>>	53

In old age the processes of assimilation are less active and the bodily activities are restricted, hence less food is required.

FOC

Oversubje-U men, less n

weigh there consu not e be ind make Re

than c staten for we

Th to, thi Chitte eight : being value Simila prescri Breakfd

(

Lunch–

Dinner-

In the

FOOD REQUIREMENTS FOR REST AND EXERCISE 25

Over-feeding is a fruitful cause of serious trouble in elderly subjects.

Under similar conditions women require less food than men, for the reason that they are usually smaller, and do less muscular work. Given precisely similar conditions as to weight of subject and amount of physical work performed, there is probably no difference in the amount of food consumed. The diet in pregnancy should be liberal but not excessive. During lactation the amount of food must be increased, more especially in protein and fat, in order to make good the nutritive elements lost in the milk.

Rest and Exercise.—Much less food is required during rest than during exercise. The following is the generally accepted statement of the number of calories which must be supplied for work of different degrees of severity (Rubner).

	Calories.
Rest, e.g. a child at a desk	. 2500
Moderate muscular work, e.g. house-painter	. 3121
Severe muscular work, e.g. shoemaker	. 3659
Hard labour, e.g. blacksmith	. 5213

The researches of Chittenden, however, already alluded to, throw great doubt on the correctness of this teaching. Chittenden found that the average daily nitrogen excretion of eight athletes on a reduced protein diet was 8.8 grammes, this being obtained from a protein intake of 55 grammes, the caloric value of the total food being from 2500 to 2800 calories. Similar results were obtained in the case of the soldiers on the prescribed diet. The meals were selected from the following:--

Breakfast-

Coffee, rolls and butter, bananas, fruit, hominy with sugar and cream, farina, Indian meal, baked potato, boiled rice or oatmeal.

Lunch-

Coffee, bread and butter, sphagetti, potato, stewed tomato, boiled onions, string beans, fruit, hominy and syrup, oysters, cold tongue, baked apple.

Dinner-

Soup, pea, cream of celery, bean, tomato; fish, bacon, sausage, chicken, lamb chop, steak, fried or boiled potatoes, spinach, lettuce, celery, apple salad, Lima beans, cream puffs.

In the present state of our knowledge it is not possible to be

DAILY AMOUNT OF FOOD REQUIRED

26

too dogmatic on the subject, but there is in the writer's view little doubt that, just as the hitherto accepted standard of 3000 calories for a man engaged in light work has been proved by Chittenden to be excessive, so the above increase of over 2000 calories is materially greater than is necessary or advisable for subjects engaged in hard physical labour. It is probable that an increase of food by one-fourth or one-third of the normal is all that is necessary for subjects engaged in severe muscular work.

The question arises as to whether the increase of food undoubtedly necessary for subjects engaged in hard physical work should affect mainly the proteins, fats, or carbohydrates. There are no data by which this can be precisely determined. By those engaged in training for athletics, proteins are largely relied on to supply the extra energy; but for ordinary purposes it is certainly advisable that the increase should be equally distributed among the proteins, fats, and carbohydrates of a mixed dietary, sugar being specially advantageous.

Climate and Seasons .- Climate and temperature influence the quantity and quality of food required. In tropical countries the natives live largely on vegetable foods and fruits, and consume less animal food and fat; in the Arctic regions the inhabitants consume enormous quantities of flesh and fat. The explanation of this is to some extent to be found in the fact that the natives of any country eat what they can most easily obtain. At the same time, the necessity for supplying the body with a large proportion of combustible food, such as carbohydrates and fats, when the external temperature is very low is obvious; and it is also clear that less food of this kind is required when the external temperature is high. In this country common experience has shown the advisability of modifying the diet in the heat of summer, less animal food being taken, vegetable substances and fruits entering more largely into the dietary.

Personal Idiosyncrasy.—It is a matter of common observation that some people habitually eat much less than others, although living under the same general conditions. This is, in all probability, to some extent a result of habit and general training. At the same time there is no reason to doubt t with co idiosyn Some p take mi These n growth

EFFECT OF IDIOSYNCRASY

doubt that some tissues work more economically than others, with corresponding advantage to the individual. Many special idiosyncrasies with regard to diet have to be considered. Some persons cannot take eggs in any form; others cannot take milk; some are made ill by certain kinds of fruit or meat. These may be the result of inherited tendencies, or may be the growth of habit.

CHAPTER IV

MILK AND ITS PRODUCTS-EGGS

	P	AGE	PAGE
Introduction		28	Methods of increasing the digesti-
Composition of milk of differen	nt		bility
animals		29	Adaptations of milk for the sick . 34
Cow's milk v. Human milk .		29	Methods of altering the taste 34
Milk, composition of-			Uses of milk
Proteins, fats, etc		31	Milk adulteration and impurities . 37
Other milks-Mare's, goat's .		32	Milk derivatives - Cream, whey,
Clotting and curdling of milk		33	butter, cheese, koumiss, etc 38
Digestion and absorption of milk		33	Eggs 45

MILK is the type of a complete food provided by nature. In early life it forms the exclusive food of all young mammals. It can also be employed as the chief food for adults under certain pathological conditions, which will be referred to in later chapters; but on account of the large amount that is required for daily consumption, it is not a very practicable food for healthy adults.

It is in the highest degree important for the well-being of young children to have milk which is of excellent quality at its source; and, secondly, it is equally necessary that it should not be adulterated or infected in the process of transit and distribution. Since the sources of contamination are numerous, the task of obtaining an absolutely pure supply is a difficult one, and in recent years the question of the milk-supply of our large towns has engaged more and more the attention of the profession and of civic authorities.

The milk of all animals contains the elementary substances—proteins, fats, carbohydrates, salts, and water—combine duri thes follo

> Hun Cow Goat Mare Ass

N pend

J

feren neuti stanc lactic milk. cow's

are tl

COMPOSITION OF MILK

bined in such proportions as are best adapted for the period during which growth is most active. The proportions of these elements vary in different milks, as shown in the following table:—

Composition of milk of different animals .--

			Protein.	Fat.	Sugar.	Ash.	Other Nitrogenous and Unknown Bodies.
Huma	n		0.9	3.52	6.75	0.19	0.6
Cow			3.0	3.55	4.51	0.70	0.3
Goat			2.8	3.40	3.80	0.95	
Mare			1.9	I.00	6.33	0.45	0.49
Ass			1.6	0.93	5.60	0.36	

Milk is an emulsion consisting of fine oil globules suspended in a colourless liquid or plasma—

	Suspended matters	{Oil globules. Fine granular casein.
Milk an emulsion	l _{Plasma}	$\begin{cases} Proteins \\ Sugar \\ Salt \end{cases}$ in solution.

When freshly drawn, the reaction of milk varies in different animals. Human milk is alkaline; cow's milk is neutral; and the milk of carnivora is acid in reaction. On standing, all milk becomes acid, owing to the formation of lactic acid, through the action of bacteria normally present in milk. The average proportion of the chief ingredients in cow's milk and human milk are here given for comparison:—

Proteins-	—Casein Lactalbu	imin	:	Cow's Milk. $3 \cdot 25$ $\cdot 75$ $4 \cdot 0$	Human Milk. $2 \cdot 0 \begin{cases} \cdot 6\\ 1 \cdot 4 \end{cases}$
Fat .				3.5	3.5
Sugar.				4.0	7.0
Salts .				•7	0.2
Water				87.8	87.3

It will be seen that the chief differences in composition are the much larger amount of protein and the smaller proportion of sugar present in cow's milk. There is further an

important difference in the nature of the proteins, for while in cow's milk they consist chiefly of casein, the proportion of casein to lactalbumin being 4:1, in human milk lactalbumin is the chief protein, the proportion of casein to lactalbumin being approximately 1:2. The practical importance of this is readily appreciated if samples of the two milks are treated by the addition of weak hydrochloric acid. Large masses of curd are at once formed in the cow's milk, while the human milk shows a fine flocculent precipitate. Similar changes occur in the stomach. Another important difference is the sterility of human milk in contrast with the large number of bacteria normally present in cow's milk as it reaches the consumer. Human milk is further considered on p. 231. We will now consider cow's milk and its derivatives.

ST

es

m

of

SC

p

У

h

b

1

r

Cow's Milk.—The composition of milk varies within wide limits, so that it is impossible to gauge within 20 per cent. the amount of nutritive materials contained in a given quantity. The main variations are in the amount of fat and protein present. The composition, quality, and quantity of milk are influenced by a variety of circumstances :—

- The influence of breed. Alderneys give a milk rich in fat; Longhorns a milk proportionately rich in casein.
- (2) The milk with a first calf contains less water, and is richer, but the quantity yielded is less than in subsequent pregnancies.
- (3) The oftener the mammæ are emptied the richer the milk becomes in casein, and the milk withdrawn at the end of milking is always richer in butter than at the beginning. The evening milk contains a larger proportion of butter than the morning.
- (4) The nature and quality of the food exercise considerable influence over the amount and quality of the milk. Fresh green pastures produce the sweetest flavoured and best milk. Beetroot and carrots increase the amount of sugar. Turnips, brewers' grains, and oilcake impart a peculiar flavour and deepen the colour. The colour, the odour, and even poisonous properties may pass from the vegetables or plants consumed into the milk secreted.

COMPOSITION OF COW'S MILK

(5) The degree to which the milk has been adulterated by the addition of water, sugar, or of preservatives such as formalin, salicylic acid, and the like.

The specific gravity of milk is from 1026 to 1035. This is, however, of no value as a test of its quality, because skimming milk raises the specific gravity, since fat is lighter than water. Hence, milk can be skimmed and water added to keep the specific gravity the same. An estimation of the fat is essential for determining the nutritive value of milk. Good milk should contain 4 per cent. of fat.

The proteins of milk consist of casein and a small amount of lactalbumin.

Casein is the principal protein, and is kept in a state of solution by the phosphate of lime present in milk. This protein is distinctive in containing no nuclein, and seems to yield no uric acid when split up. Casein further differs from other proteins in not being coagulated by heat; it is readily coagulated by acids and also by rennet, a ferment secreted by the stomach. From casein a substance resembling flour has been prepared, and is in the market under the name protene. Another substance—Nutrose—is casein in combination with a soda salt. Plasmon is a similar preparation. These preparations of casein are used to increase the nutritive value of gruels, soups, teas, and puddings. They are further referred to on p. 158.

Lactalbumin is present only in very small quantity in milk; it coagulates slowly when boiled, and forms the "skin" on boiled milk.

The carbohydrate of milk is in the form of lactose or *milk sugar*. This is less soluble than ordinary sugar, from which it also differs in having no sweet taste. Unlike glucose, it is not readily fermented by yeasts, but it is readily split up by certain micro-organisms, with the production of lactic acid, a process which occurs in the souring of milk. Many cases of diarrhœa in infancy are due to the irritation of lactic acid produced in this manner. The absence of carbohydrate in milk makes it a specially useful food in cases of severe diabetes.

The fat of milk is in the form of an exceedingly fine

emulsion, being suspended in the plasma of milk in the form of globules, which impart to milk its white, opaque appearance. The proportion of fat should not be less than 3 per cent. On standing, the fat globules run together and float on the surface in the form of cream. This finely divided form of fat is one of the most easily digestible fats. When the cream is removed skimmed milk is left ; this, however, may still contain $\frac{1}{2}$ to I per cent. of fat. If the cream be removed by a separator, the fat is much more completely abstracted, and the milk so prepared is known as separated milk.

The *mineral matters* are of great importance, the most important salts being the phosphate of lime and phosphate of potassium. The one important mineral constituent that milk lacks is iron, and this has to be borne in mind when giving a prolonged course of strict milk diet to adults. The deficiency of iron in milk is of less importance in the feeding of infants because of the large reserve amount of iron normally stored in the feetal liver.

Citric acid is present in milk, chiefly combined with lime as calcium citrate. This is only sparingly soluble. It is stated that a good cow yields as much citric acid in a day as would be found in two or three lemons. It has been suggested that the citric acid is the antiscorbutic element of milk.

The remaining ingredient is *water*. This keeps the solid constituents in solution, but makes milk a dilute and bulky food.

As was shown by table on p. 29, the relative proportions of the different constituents of milk vary considerably in different animals.

Goat's milk is rich in fat and protein. It is poor in sugar, and is not much liked on account of its peculiar smell, due to the characteristic acid. Still records the case of an infant who was fed on goat's milk for several months; the goat cost fourteen pence a week to keep, and yielded at least two to three pints of milk twice a day. Goat's milk requires dilution in the same way as cow's milk.

Mare's milk resembles human milk very closely, but is rather poorer in fat and proteins. Like human milk, it is richer in sugar than the other varieties. The richness in sugar is ferment Ass' The def infants The sm continue Cow' protein sugar. Clotts Milk is the storr juice cha about un of milk is This coa from the separatin unaltered lactic acie combinati the other new and solidified . gradually digested. the alimer enfeebled indigestibl irritant to lence, diar able uncha Variou curd, and s (a) By diluting the a mixture (The additic firstly, by d

THE CLOTTING OF MILK

sugar is taken advantage of to prepare koumiss by alcoholic fermentation.

Ass's milk is the poorest in solids, but it is a sweet milk. The deficiency of fat and casein makes it easily digestible for infants and invalids who are unable to digest cow's milk. The small amount of fat present makes it unsuitable for continued use.

Cow's milk is remarkable for its large proportion of protein and fat, and the comparatively small amount of sugar.

Clotting of milk, and its effect on the digestibility.-Milk is not truly a fluid food, for whenever milk enters the stomach the ferment rennin and the acid of the gastric juice change the milk into a solid curd. This is brought about under the influence of the salts of lime. The clotting of milk is well illustrated in the making of curds or junket. This coagulation or clotting of milk must be distinguished from the curdling of milk. Curdling is due to the casein separating out of the milk in the form of a fine precipitate of unaltered casein, this taking place under the influence of lactic acid fermentation, which removes the casein from its combination with lime salts. In the process of clotting, on the other hand, the casein is profoundly changed, and acquires new and distinctive characters. The clot consists of the solidified casein with fat entangled in its meshes. The clot gradually shrinks and becomes more tough and less easily digested. Under normal conditions this clot redissolves in the alimentary tract; but in pathological conditions, such as enfeebled states of the digestive ferments, a hard, firm, indigestible mass forms in the stomach, which proves an irritant to the whole intestinal tract, inducing pain, flatulence, diarrhœa, or constipation, and sometimes is recognisable unchanged in the fæces.

Various methods are adopted to control the density of the curd, and so improve the digestibility of milk.

(a) By reducing the proportion of casein; this is done by diluting the milk. The diluent may be simply plain water; a mixture of half and half will materially lessen the clotting. The addition of an aerated mineral water acts in two ways; firstly, by dilution, and, secondly, the aeration makes the clot

more friable; potash, seltzer, soda, or Salutaris may be used. The admixture of barley-water, toast, rice, or oatmeal water is also useful; the thickened fluid hinders the formation of large curds and makes the clot more friable. Gelatine jelly, using it in the proportion of I teaspoonful to 2 ounces milk and 2 ounces of water, is also useful.

(b) By reducing the toughness of the clot, the addition of *lime-water* in the proportion of I in 3 acts in three ways on the milk. It dilutes it; the addition of lime renders some of the soluble lime salts insoluble, and so neutralises the acidity of the milk; this effects the desired result of lessening the toughness of the clot. Lime-water causes constipation, and if the patient is suffering from diarrheea, this may be an advantage, but in other cases it is prejudicial. *Sodium bicarbonate* in solution (4 drams to I ounce) can be used in the same proportion as lime-water (I in 3), and does not produce constipation.

The method of preparation of the diluents is as follows:-

I. Thick Barley-Water.

(Barley can be used twice.)

2 ounces pearl barley. 2 pints cold water. Rind and juice of half lemon. Sugar to taste.

Method.—Wash the barley well, put it into a saucepan with cold water to cover it, Bring the water to the boil, and then pour it away. Wash again with cold water, and rinse out the saucepan. (This is to blanch the barley, and if it were not done, the colour of the water would be dark.) Return the barley to the saucepan with 2 pints of cold water and the thinly peeled rind of half a lemon. Simmer slowly for two hours, strain, sweeten, and strain in lemon juice. This is served hot or cold. Time, two hours.

Note.—This is a refreshing drink, and a favourite with most invalids. The lemon juice must be omitted if it is to be used as a diluent for milk.

2. Clear Barley-Water.

2 ounces pearl barley (Robinson's). I pint boiling water. Rind of half a lemon. Sugar to taste.

Method.—Wash barley well, and put into a jug with thinly peeled rind of a lemon and a little sugar. Pour freshly boiled boiling water on barley. Cover jug, and stand till cold. Strain, and it is ready for use. Methe sour so so Toast Have the put into i muddy m the water

Wash the fire fo

Mix th adding wa

Soak water for is dissolve

The easily di remains and boild Nutr a food f article o sufficient required with mo can read it does no is therefe that elen and if ta suffice. I pint of s tion of a In states

NUTRITIVE VALUE OF MILK

3. Toast Water.

I slice crust of bread.

I pint cold water.

Method.—The crust of bread is better than the crumb, as it does not sour so soon.

Toast well on both sides until dry and nicely browned—not burnt. Have the fresh cold water in a jug, and break the toast into pieces and put into it. (If the water is poured on to the toast it makes a thick muddy mixture.) Cover the jug, and let the toast remain soaking until the water is the colour of sherry wine.

4. Rice Water.

I tablespoonful rice.

r quart water.

Wash the rice, then allow it to soak in a quart of water at the side of the fire for two hours, then boil for one hour, and strain.

5. Oatmeal Water.

I tablespoonful oatmeal.

I pint water.

Mix the meal and boiling water, and then boil for one hour. Keep adding water to keep the quantity up to a pint. Strain.

6. Gelatine Jelly.

Soak a teaspoonful of chopped leaf gelatine in half a pint of cold water for three hours, then stand it over boiling water until the gelatine is dissolved.

The boiling of milk does not apparently render it more easily digested. It has been found that a pint of buttermilk remains three hours, raw milk about three and a half hours, and boiled milk four hours in the stomach of a healthy man.

Nutritive value.—With regard to its nutritive value as a food for adults, milk cannot be recommended as the sole article of food, for the following reasons:—In order to get sufficient carbohydrates a very large quantity of milk is required (8 pints). This means that the body is supplied with more fat, protein, and fluid than is necessary, or than can readily be digested. Further, although milk is bulky it does not supply sufficient residue to set up peristalsis, and it is therefore constipating. If combined with a carbohydrate, that element in which it is defective, milk is an excellent food, and if taken with bread a smaller quantity of milk would suffice. A combination of 10 ounces of bread ($1\frac{1}{2}d$.) and I pint of skimmed milk ($\frac{1}{2}d$.) may be cited as a practical illustration of a cheap meal, with a fuel value of over 900 calories. In states of illness or during convalescence these objections to a milk dietary largely disappear, and milk at once takes its place as the most useful food.

The chief clinical uses of milk may be summarised as follows:---

- In fever, milk acts as a quencher of thirst as well as a food.
- (2) Milk, from the large amount of fluid present, acts as a diuretic; it is the main article of food in inflammatory conditions of the kidney.
- (3) In patients requiring extra nourishment, milk may be taken with meals in the place of other non-nutritive fluids.
- (4) The digestibility of milk is increased by the addition of substances which tend to make a finer clot, such as barley-water; also the administration of some solid food, such as bread.
- (5) Milk is of special value in cases of hyperacidity of the stomach and other gastric disorders, since the casein is an efficient neutraliser of the acid. Skimmed milk is here of very special value.
- (6) Owing to the lack of residue from this food, milk is of great value in states of catarrh and ulceration of the gastro-intestinal tract.
- (7) In patients at rest in bed the bulkiness of milk is no drawback, as not more than 3 or 4 pints are required.

To vary the monotony of a milk diet the following recipes will be found helpful:—

1. Milk Bovril.

Make a meat-extract preparation as directed upon the bottles, but use boiling milk instead of water. This quite disguises the taste of the milk.

2. Milk Tea and Milk Coffee.

Two teaspoonfuls of tea in a warmed teapot, and pour over it a small quantity of boiling water, about 3 tablespoonfuls. Allow to stand for three minutes, then add a pint of boiling milk. Stand another minute, pour off, and strain. Hot milk flavoured with coffee may also be used.

3. Milk Fortified with Starch.

Milk, I pint. Cornflour, arrowroot, or farina, 2 ounces. Benger's liquor pancreaticus, I teaspoonful.

Mix the cornflour into a thin paste, with a little milk ; boil the rest of

the mi the wh ously t boiled

Boi pleasar of bran

It comm comm When when. source by the little s charac tion of of foor added and fe digest The n by th magne substa may a gravit

Mi

the co

Extras

contac

dilutio

so ind

diarrhe

tious n

descrit

"guar:

" E

MILK CONTAMINATION

the milk and pour it upon the mixed cornflour, stirring continually until the whole mass thickens. Add the liquor pancreaticus, stirring continuously until the preparation is the consistence of cream, when it is again boiled for five minutes.

4. Milk and Cinnamon Drink.

Boil I pint of new milk with sufficient cinnamon stick to flavour it pleasantly; slightly sweeten with sugar. Taken cold, with a teaspoonful of brandy, this is specially valuable as a nutritive drink in diarrhœa.

Milk Adulteration and Impurities.

It is advisable to refer very briefly to some of the more common defects in milk as an article of food. The most commonly encountered adulteration is dilution with water. When the dilution is made with pure water it is a fraud, and when, as sometimes happens, the water is from an impure source, it is a crime. Milk is sometimes artificially coloured by the addition of minute quantities of colouring matter, a little special pigment being added to impart the vellow colour characteristic of good cream. A pinkish or reddish coloration of the milk may arise from the ingestion by the animals of food rich in pigment. Various preservatives are frequently added to the milk, notably borax, boric acid, salicylic acid, and formaldehyde, and these may be very prejudicial to the digestion of milk in the case of infants and delicate children. The milk, after a preliminary dilution, is frequently fortified by the addition of flour, farina, whiting, tragacanth, or magnesium carbonate; the addition of one or other of these substances gets rid of the thin colour of diluted milk. Sugar may also be added to the diluted milk to raise its specific gravity to a satisfactory standard.

Milk contamination.—Milk may be contaminated by the cow's disease germs, e.g., tuberculosis and diphtheria. Extraneous disease germs may find their way into milk through contact with unclean hands, or from polluted water used for dilution or for washing cans and pans. Examples of diseases so induced are typhoid fever, scarlet fever, gastro-enteritis, diarrhœa, etc. The milk is often tainted with excrementitious matter from the cowshed. Professor Silvanus Thompson describes the ideal system of cleanliness which provides a "guaranteed milk":—

"Each milkman, before milking, is required to cleanse his

hands in hot water with soap and a nail-brush; he then dons a clean white linen suit from the sterilising chamber, and takes a clean towel and milking stool; he is not allowed to moisten his hands with the milk in milking, and he must wash his hands each time before milking another cow. All cows must have given a negative tuberculin test, and all are groomed twice a day before milking. The milk is drawn into pails with small openings, and exclude droppings from the animal's belly. The milk is strained through sterilised absorbent cotton, and placed in a cooler, which reduces the temperature to 40° F. within twenty minutes after leaving the udder. It is then bottled and stored in ice water ready for shipment."

Good, clean, uncontaminated milk should keep fresh, exposed in a clean room at ordinary temperature of 68° F., for forty-eight hours, without *souring and coagulating*. But if the air is warmer, or if the milk be in any way contaminated, it will sour in a few hours. Boiled milk will keep fresh about half as long again as fresh milk. A large number of bacteria are capable of inducing lactic acid fermentation of the milk sugar, and some of them carry the decomposition further, to the development of carbonic acid and alcohol. This latter interferes with the normal digestion of milk. Lastly, it is important to bear in mind the absorbent power of milk: it may acquire a flavour or odour from substances in its vicinity. It should not, therefore, be kept in a pantry beside such foodstuffs as stale cheese or onions, and it should not be left exposed in a sick-room or anywhere near a waste-pipe.

Milk Derivatives.

			1	AGE				Ŧ	AGE
Cream .				38	Cheese				42
Whey .				40	Buttermilk				43
Butter .				41	Koumiss				44
Margarine				41	Kephir				44

Cream.—Cream consists mainly of the fat of milk. It, however, also contains protein and sugar in the same proportion as milk. The real difference between cream and milk is that cream contains less water.

When milk is allowed to stand for some time the fat globules in the milk rise to the top, forming cream. The

thicl quar milk belo wate vario Alde The more riche of th of a the c 7 as in by c the . per (adva V gene ordir L by ce withi The milk

crean are fo

T when almos mann it is of ba

Ci

Ci

and t

havin and i:

thickness of this layer of cream varies. The normal average quantity of cream is over 8 to 9 per cent. of the volume of the milk, but there may be over 20 per cent. If the cream falls below 5 per cent. of the volume of milk, the milk has been watered. The proportion of cream in milk is dependent on various factors, such as the breed, age, and food of the cows. Alderneys and Guernsey cows give a milk very rich in cream. The milk which comes towards the end of milking contains more fat than that which is first drawn. Afternoon milk is richer than morning milk, both in protein and fat. The rise of the cream is favoured by a cool temperature; the addition of a little warm water added to the milk hastens the rising of the cream by altering the specific gravity of the milk.

The percentage of fat in cream may be 10 to 20 per cent., as in cream obtained by skimming milk; cream produced by centrifuge may contain from 40 to 60 per cent.; and the clotted Devonshire cream may contain as much as 70 per cent. or more. A legal standard for cream would be advantageous.

Varieties of Oream.—*Tea cream* as sold in the dairy is generally a thin cream produced by skimming milk in the ordinary way.

Double cream, or separator cream, is obtained from the milk by centrifugal force. A small and large drum are placed one within the other, leaving a space of a few inches between. The inner drum is made of porous material. It is filled with milk and set in rapid revolution. The lighter portion, the cream, remains in the inner drum, while the other ingredients are forced through it into the outer drum.

This method of obtaining cream is far more rapid than when it is allowed to rise by standing, and also it obtains *almost all* the fat from the milk. Cream procured in this manner does not remain fresh so long as ordinary cream, for it is separated at a temperature favourable to the growth of bacteria.

Condensed or evaporated cream consists of one-fourth cream and three-fourths other ingredients of milk, the whole milk having been evaporated. It is, therefore, a natural product and is not artificially sweetened.

Clotted or Devonshire cream is a special variety prepared

by heating the milk in deep pans over a slow fire not above 150° F. This causes a rapid and complete separation of fat. The proportion of fat in such cream is about 60 to 70 per cent. Devonshire cream contains only about half as much sugar as ordinary cream, and it is peculiarly suited to be a source of fat in the dietary of diabetics. Fothergill wrote: "Devonshire cream is delicious with preserved ginger, while cream and maraschino form a nutritive drink for the affluent consumptive."

Cream is one of the most wholesome and agreeable forms of fat. It is often eaten too rich and may disagree on that account, whereas diluted with an equal bulk of water or of lime-water it can be easily digested.

Where there is difficulty in digesting milk, 3 or 4 tablespoonfuls of cream in a tumblerful of Vichy makes a nourishing and digestible beverage. The nutritive value may be increased, if desired, by the addition of half an ounce of sugar of milk. It may be used along with or to replace cod-liver oil in pulmonary tuberculosis, and it is an admirable food in any case of long-continued suppurative disease, e.g., hip joint, empyema. It must be avoided in cases of flatulent indigestion, in most forms of gastric disorder, in obesity, and in gall-stones

In the feeding of infants who cannot readily take diluted milk, and in infants suffering from diarrhœa, marasmus, and the like, cream given in well-diluted form is of great value.

The addition of strong liquors to cream lessens its digestibility: the alcohol coagulates and toughens the envelopes of the fat globules.

Ice cream is a frozen mixture of cream, sugar, and flavouring agent. When very simply made it is nutritious, and may be allowed to many patients. It is soothing to inflamed throats, and is enjoyed by convalescents from fevers. It should be eaten very slowly, so that it may get warmer in its passage to the stomach, and not retard digestion by a cold mass being suddenly introduced. The nutritional value of ice cream can be increased by the addition of egg or plasmon.

Whey.—When milk has been standing for some time a spontaneous coagulation occurs, and whey is squeezed out of the contracting clot. Whey so prepared has a sourish taste, and is less palatable than the artificially prepared varieties. Whey is also artificially prepared by the addition of rennet.

7 100°

place occur stirri has p ash · sugar W lemon lemon curd.

beate W milk W laxati whey

the tr Bu churn of wat comm impro made The r due to ferme: easily ounce be tak

Ma

fats so made i melteo variou stearir pressu vegeta stitute

BUTTER AND MARGARINE

To the pint of fresh milk warmed to blood heat (98 to 100° F.) add 2 teaspoonfuls of rennet, set it aside in a warm place for a quarter of an hour, when clotting will have occurred. The clot is then very thoroughly broken up by stirring, and the whole strained through muslin. The whey has percentage composition of water 93, lactose 5, albumin .8, ash .6, fat 3. It is practically an aqueous solution of milk sugar. It is apt to turn sour.

Whey can also be prepared from milk by boiling with lemon juice, *e.g.*, boil a pint of milk with 2 teaspoonfuls of lemon juice. Strain in muslin; squeeze out all fluid from the curd. The whey can be added to beef-tea, or yolk of egg beaten up in hot water.

Whey may be similarly prepared by boiling two parts of milk with one part of white wine, e.g., sherry.

Whey makes a palatable drink, with slightly diuretic and laxative properties. Whey cures, where up to 5 pints of the whey are taken in twenty-four hours, have been established for the treatment of renal and dropsical affections (see p. 538).

Butter.—Butter is made from the cream of milk by churning. It consists of about 80 per cent. of fat, 15 per cent. of water, with a little casein and sugar. A certain amount of common salt is added to increase its keeping qualities and to improve its taste. Pure cultures of certain organisms are made use of to ripen butter, and so impart a constant flavour. The rancidity which develops when butter is kept too long is due to the casein, the protein decomposing and liberating a ferment which separates fatty acids and glycerine. Butter is easily digested and absorbed. Most persons eat about an ounce a day of butter, but two or three times that amount may be taken by some people.

Margarine and Butterine.—These are purified animal fats so made up as to closely resemble butter. They are made by melting down and clarifying various animal fats. The melted fat is allowed slowly to cool, and in the process the various fats solidify at different temperatures. After the stearin and palmitin have solidified, the olein is removed by pressure, churned up with a little milk, and tinted with a vegetable dye, and is then ready for use. These butter substitutes, in comparison with butter, contain fewer soluble and

volatile fatty acids. The absence of butyric acid and casein is a distinct advantage, as these two ingredients are the main cause of butter becoming rancid, and therefore the substitutes "keep" much better. They have been declared to be perfectly innocuous, and are an admirable and cheap substitute for a necessary but expensive food. They could with advantage be made more use of, especially in cooking. The legal control of their sale is mainly intended to prevent them from being fraudulently offered as butter.

Cheese is another milk derivative, consisting of casein of the milk, separated by rennet, with some of the fats or oils. Cheese, as a foodstuff, presents a large amount of nutriment in small bulk, one pound of cheese containing as much nitrogenous food as two pounds of meat. In countries where meat is scarce and dear, the country people consume large quantities of the heavier, less highly flavoured cheeses. The wealthy classes eat cheese more as an extra taken after meals, and employ the higher flavoured varieties.

Method of preparation.—In all cheese the method is to take the milk, either whole, skimmed, or fortified with cream, heat it to about 80° F., and then curdle with rennet. The curd is then minced, strained, coloured, salted, and finally pressed into shape, the whey being thus expelled. The varieties of cheese depend upon—

- (a) The quantity of water they contain; this chiefly determines the hardness or softness.
- (b) The quantity of fat present, this being small in amount in cheese made from skimmed milk, and large in amount in cheese made from milk fortified with cream.
- (c) The kind and degree of the fermentation processes, upon which the flavour largely depends.

The nutritive value of cheese depends largely on the proportion of fat present in its composition. There are three leading varieties—soft, hard, and skimmed milk. A fair average for the fat and nitrogen present in these three types, *when fresh*, is as follows (Fleischman):—

			Soft.	Н	ard.	Skimmed Milk.
F	at .		31 to 4	14	29	2 to 3
ľ	Vitrogen		13 to 2	24	28	19 to 33
C	-	 C+ 11	CI		0	1 51

Such cheeses as Stilton, Gloucester, Gorgonzola, Edam,

analys.

CHEESE

Cheshire, and Roquefort, are examples of rich cheese made from milk fortified with cream; while skimmed milk is chiefly used in the manufacture of Single Gloucester, American, Dutch, Suffolk, and Parmesan. The fat present in the "rich cheeses" makes the cheese soft and friable, and they decompose more rapidly. This process is called "ripening."

The fatty acids present in cheese have been considered detrimental, but, on the other hand, it is possible that in some cheeses, especially the richer varieties, the acids formed by bacteria in them may be inimical to other putrefactive processes going on in the alimentary canal. If so, this would explain the absence of injurious effects from the taking of these cheeses, noted in some cases of otherwise weak digestion.

Cheese cannot be regarded as an article of diet suitable for patients with a weak digestion. This is specially true of the richer cheeses, in which the large amount of fat interferes with the ready digestion of the casein. It is well to recommend patients who are very fond of cheese to partake of one of the softer varieties, as, although less digestible, they are much less likely to be taken to excess. The addition of an alkali (e.g. bicarbonate of potash) makes it more easily digested, the alkali forming a soluble compound with the casein. This is best done by adding a pinch of the salt to 1 lb. of grated cheese, which may then be mixed with another foodstuff, such as milk or eggs. The large number of bacteria in ripe cheese is another factor which makes cheese an unsuitable article of diet for invalids. The recently introduced lactic St Ivel cheese is a very palatable cheese, rich in lacto-bacilli. It has undoubted advantages over other cheeses for patients not endowed with a robust digestion (see p. 544).

Buttermilk.—Buttermilk is the milk left after churning, and removing the fat. Its sourness is due to the presence of lactic acid, derived from the conversion of sugar. Chemical analysis gives the following average composition :—

Water				91
Lactos	e and la	actic acid		4.0
Casein	and all	bumin		4.0
Fat				•3
Ash				.7

The case is present in a flocculent form, and on this account buttermilk is a readily digested food. It is a cheap food, since it is a good source of protein. A pint of it contains as much nourishment as 2 ounces of bread. It is a wholesome drink, with diuretic and special medicinal properties. These are specially considered on p. 540.

Koumiss.—Koumiss is a fermented milk, prepared by both lactic acid and alcoholic fermentation. It is made from the milk of a certain breed of mares in South-eastern Russia; it is also made from cow's milk, to which an artificial ferment has been added. The milk is mixed with a koumiss ferment, the lactic acid ferment changing some of the sugar into lactic acid, while another part of the sugar is converted into alcohol and carbonic acid. Koumiss is an acid effervescing drink, with an agreeable bitter taste, and contains from I to 2 per cent. of alcohol. The strength of koumiss varies with the duration of fermentation, as shown in the following table. It is very sensitive to temperature changes, and its composition is always changing, unless the fermentation is controlled by extreme cold. It is very easily digested, being much more digestible than milk (see also p. 540).

			6 hours.	18 hours.	30 hours.	4 days.
Carbonic aci	d.		3.8	6.0	7.0	11-0
Alcohol .			18.5	19.5	30-0	30-0
Lactic acid			3.9	5.6	6.4	6.4
Milk sugar			18.8	16.3		
Albumin			22.5	22.6	20.0	16.1
Fat .		•	18.9	20-0	19.0	0-01
Salts .			4.5	4.0	4.0	4.0

Koumiss-Duration of Fermentation.

Kephir. — Kcphir is another form of fermented milk, resembling koumiss. It is made from cow's milk—alcohol, lactic acid, and albumin being formed as a result of the fermentative process. The casein is partly digested. Tablets of the kephir ferment are sold for the home manufacture of the milk; it may also be made as follows:—

Boil fresh milk, and when nearly cold put into quart bottles, leaving room to shake. Add half an ounce of crushed lump sugar and a piece of Vienna yeast the size of a hazel nut cool will | weat skim

Nutriti E and d Fi how t treatr childl Cc whole follow

Compe

Th as me: The n follows

The enclose beaten is set fi bility c when re Fro

nut (*i.e.* 20 grammes), cork with new corks, tie down, keep cool; lay the bottles horizontal, but shake twice daily. It will be ready to drink about the sixth day, or earlier in hot weather and later in cold weather. It can be made with skimmed milk (see also p. 540).

Eggs.

				. 5	PAGE						1	AGE	
Composition of						Substitutes	for	egg;	070,	etc.		47	
Nutritive value	and	digesti	ibility		47	Recipes						47	

Eggs contain all the ingredients necessary to support life and develop the organism.

From their chemical composition it is readily understood how they are such valuable articles of food in the dietetic treatment of disease, especially in some ailments occurring in childhood and youth.

Comparing the composition of the edible part of the whole egg with that of moderately lean meat, we find as follows:-

		Egg.	Lean Meat.
Water		73.7	73.0
Protein		14.8	21.0
Fat		10-5	5.5
Ash		I.O	I.O

The nutritive matter is thus seen to be almost the same as meat, eggs being poorer in protein but much richer in fat. The nutriment found in the yolk and white of the egg is as follows:—

		White.	Yolk.
Water		85.7	50-9
Protein		12.6	16.2
Fat		6.25	31.75
Ash		0.59	1.09

The *white of egg* contains its protein in a solution enclosed in numberless little cells. When white of egg is beaten up, the walls of the cells are ruptured and the protein is set free. The result of beating is to increase the digestibility of egg-white, the protein being more easily broken up when released from the cell.

From this table it is evident that the yolk of the egg is

much the most nourishing portion. In its ash there are some very important mineral constituents, viz., phosphoric acid, lime, and iron. The phosphorus and iron are almost entirely present as organic compounds. As mineral matters are most easily absorbed when combined with an organic substance, it follows that yolk of egg is a useful adjunct in the treatment of several forms of nutritional and blood diseases. In chlorosis and some other forms of anæmia, and also in rickets, the great richness of the yolk in lime, phosphorus, and iron make it most valuable.

The fats present are the same as those present in butter. They appear in emulsion form, and are thus very easily digested. Eggs, from their chemical composition, should be used with a carbohydrate diet. The usual custom of preparing rice and starchy preparations, such as arrowroot, tapioca, cornflour, with eggs in the making of milk puddings is a perfectly right one, the result being a perfect food. The nutrient value of an egg corresponds approximately to a full half-tumblerful of milk, or to $1\frac{1}{2}$ ounces of fairly fat meat.

The *digestibility of eggs* varies, depending on the form in which they are taken. From results of experiments by Penzoldt, it is surprising to find that a raw egg takes longer to leave the stomach than a lightly boiled one; a raw egg is hardly digested by the stomach, being passed into the duodenum almost unchanged. A raw egg, therefore, is probably the better article of diet for a stomach requiring rest. Hard-boiled eggs are much more indigestible than those lightly boiled.

Eggs are very constipating for some people. This is partly due to the large amount of lime present, and partly to the fact that absorption in the intestine goes on to such an extent that only a very small residue remains.

Some patients show a remarkable *idiosyncrasy* to eggs, being unable to take any without acute symptoms of gastrointestinal derangement supervening. Others are unable to take eggs in a plain form, but can take them in the form of a pudding or cake. If the absorption of eggs from the intestine is delayed, decomposition ensues, with production of sulphuretted hydrogen and ammonia with accompanying intestinal derangement.

for e

redis eggs eggs equa little give

tube

T water soluti comm T one o in ho from to an decid

> P once. and r ? eggs

cinn

B fork s a sma all th Juice. milk.

METHODS OF USING EGGS

Ovo, a powder made up in packets, is sold as a substitute for eggs; each packet containing the equivalent of one egg. It is the egg dried, and on the application of water is redissolved. Its only use is for cooking purposes if fresh eggs are not obtainable.

Egg and custard powders are also sold as substitutes for eggs. These have no nutritive value, and are in no way equal to genuine custard. They consist chiefly of starch, a little baking soda, tartaric acid, and some vegetable dye to give the yellow colour.

Raw Eggs are of special value in the treatment of tuberculosis. They are given in the following ways :---

Water of Egg-white, or Albumin Water.

Take the white of an egg, and to this add twice its own volume of water and strain it through muslin. This gives about 3 ounces of a clear solution, containing as much protein as is found in an average sample of commercial beef juice.

This fluid added to a beef extract—either home-made beef-tea or to one of the many beef extracts in the market (lemco, etc.), just dissolved in hot water—makes a very nutritive solution almost indistinguishable from beef juice, and at a fraction of the cost. Egg-white water added to any of the beverages (see p. 275) makes them at once possess a decided nutritive value, and is useful especially in pyrexial conditions.

Prairie Oyster.

I tablespoonful of vinegar.

Put the vinegar into a small cup and break the egg into it. Serve at once. This is a very digestible way of serving an egg, and it is very cool and refreshing.

The next three recipes give the way of making up raw eggs into nourishing stimulant drinks. By adding nutmeg, cinnamon, or lemon juice, the flavour can be altered.

Egg Drink.

1 egg. 1 teacup of milk.

I fresh egg.

I teaspoonful sugar. I tablespoonful sherry wine.

Beat up the egg, add to it the wine and sugar, beat together with a fork slightly, and strain through a fine wire strainer. Heat the milk in a small saucepan, and when almost boiling pour it on to the egg, stirring all the time. Serve hot.

This can be made without wine, flavouring with cinnamon or lemon juice. The yolk of the egg only may be used, and soda-water instead of milk.

Plain Egg Flip.

I teacup of milk.

1 teaspoonful sugar.

I white of egg.

Boil the milk or make it thoroughly hot; beat up the white of egg to a stiff froth. Pour the boiling milk over the white of egg, stirring all the time. Add sugar to taste, and serve.

Rich Egg Flip.

1 white of egg. 1 tablespoonful cream. t tablespoonful brandy. Sugar to taste.

Beat up the white of egg stiffly. Add to it the brandy and cream, with a little sugar if wished. Mix very thoroughly, and serve.

Egg with Brandy and Cream.

I white of egg. I tablespoonful cream. I tablespoonful brandy.

Beat up the white of egg stiffly. Add to it the brandy, cream, and a little sugar. Mix very thoroughly, and serve.

Caudle.

Beat up an egg; add a glass of sherry and half a pint of gruel; flavour with lemon peel, nutmeg, or sugar.

Cooked Eggs appear as the main basis in custards, soufflés, and omelets. They are also used with carbohydrates in the making of puddings, and for the thickening of soups and sauces. Eggs cooked by themselves can be used in the following ways:—

Boiled Egg.

Put enough water into a small saucepan to entirely cover the egg. Allow the water to boil; lower the egg gently into it. Draw the pan to the side of the fire, and allow the water to simmer slowly. Cook the egg for three and a half to four minutes, then lift out and serve at once. If it is allowed to stand it becomes hard.

Poached Egg.

1 egg. Boiling water. Lemon juice.

Pinch of salt.

Round of toast.

Break the egg into a cup, keeping the yolk whole. Into a small saucepan of boiling water add a pinch of salt and a squeeze of lemon juice. Draw the water to the side, and when just off the boil slip the egg carefully into it. Cook slowly for three minutes, when the white should be qui trim of toast, a If r toast, a 2 table

Hea beaten it begin until it and ser leathery

Grea fully bre Place in set, and

Add salt to t stand in

METHODS OF USING EGGS

be quite set. Lift it out with a small fish-slice or perforated spoon, and trim off any ragged edges of white. Place on a square of newly-made toast, and serve at once.

If required, this egg can be made richer by being served on buttered toast, or a little hot cream poured over it. A poached egg served on 2 tablespoonfuls of carefully prepared spinach is also a very nice dish.

Rumbled Egg.

I egg. I tablespoonful milk.

ioua Egg.

Pepper and salt.

A piece of toast.

Heat in a small saucepan the milk. Pour into the hot milk the egg beaten up in a cup with pepper and salt. Stir quickly over the fire until it begins to thicken, remove it then from the fire and continue stirring until it forms a creamy mixture. Put on a piece of newly-made toast, and serve at once. If cooked too long, or allowed to stand, it becomes leathery and indigestible.

Baked Egg.

Grease a china or paper ramekin case thoroughly; into this carefully break an egg. Add pepper and salt and a teaspoonful of cream. Place in a moderate oven and bake three or four minutes until lightly set, and serve at once.

Savoury Custard.

Add the yolk of two eggs and a cupful of beef-tea, with pepper and salt to taste; butter a cup or jam-pot, pour the mixture into it, let it stand in a pan of boiling water till the custard is set.

CHAPTER V

an ret arc ha alt fat

be

go be: mc ex ani ve:

fro

rah

acc

Sei

by

i.e.,

als

flar

60

tab

Le

Fa

wat

abs

niti

ANIMAL FOODS

			PAGE		PAGE
Composition of flesh			50	Comparative digestibility of meat	
Varieties of meats-				foods	65
Beef, mutton, etc.			54	Cooking of flesh and fish-	
Poultry, game, etc.			58	(a) When juices retained.	67
Fish-				(b) When juices extracted .	70
Varieties of .			60	Soup and soupmaking	71
Crustacea and mollus	ca		63	Home-made beef-teas and extracts	75

Animal Foods.

THE term animal food is popularly used to denote the flesh of animals, birds, and fish only, though it ought also to include soups (made from meat or bones), beef extracts, beef-teas, beef juices, jellies, *i.e.* food prepared from gelatine; milk, with its derivatives of cream, butter, skimmed milk, cheese; and eggs.

Composition of Flesh.—The flesh of animals comprises muscle with the connective tissue, fat, nerves, and bloodvessels supplying the muscle. Microscopic examination shows the muscle to be made up of fibres. The length of the fibre varies in different varieties of animal flesh; *e.g.*, very short fibres are present in the breast of a chicken, and very long fibres in the limbs. For this reason the former are more easily digested.

The fibres are held together by connective tissue; this connective tissue yields gelatine on boiling. The amount of connective tissue is proportionate to the age of the animal, being large in amount in old animals. Everyone is familiar with the difference between a chicken and an old hen; the latter, however, makes better soup.

The composition of meat is affected by various factors, such as the age of the animal, breed, condition, and feeding;

and whether the blood has been drained off, as in veal, or retained, as in beef.

In young animals the muscles are not fully formed, and are more watery, so that young meat (lamb and veal) loses half to three-quarters of its weight in cooking; the muscle albumin is replaced by gelatine-forming substances, and the fats and salts are also smaller in amount. Veal is known to be very indigestible to some people, but it is useful for making soup, as the protein-forming gelatine, on boiling, produces good jelly stock.

The best beef is obtained from a two-year-old ox, and the best mutton from a two-year-old sheep. In addition to being more digestible, the flesh of full-grown animals is richer in extractives and has more flavour than the flesh of an immature animal; this explains why lamb is eaten with mint sauce and yeal with mixed herbs.

The influence of feeding, on the flavour of the flesh, is illustrated in the difference between the flavour of mutton from hill-fed sheep and from sheep fed on turnips. Wild rabbits are much more palatable than tame ones, probably on account of the aromatic herbs, such as thyme, in their diet. Seabirds have a fishy flavour, and are not easily digested.

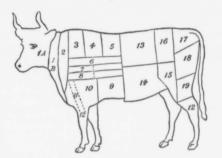
The chemical composition of the meat is greatly influenced by the breed, the condition, and general health of the animal, *i.e.*, the degree to which the animal has been fattened, and also by the particular part from which the cut is made. The flank contains 43 per cent. of water, and the round of beef 60 per cent. (see fig., p. 52).

The average composition of meat is given in the following table :---

1	Beef		Water.	Nitrogenous Matter.	Fat.	Ash.
Lean			76.5	21	1.5	I
Medium			73	20.5	5.5	I
Fat			53	17	29	I

Note the relationship between water and fat—the less water the more fat. Fattening, therefore, represents an absolute gain of nutritive value, and not a replacement of nitrogenous matter by fat,

ANIMAL FOODS



THE USUAL SCOTCH MODE OF CUTTING-UP AN Ox. (More economical than the English mode.)

- IB. Chip, generally used for hare-soup.
- 2. Neck, used for soups, stews.
- 3 and 4. Spare ribs, generally roasted ; sometimes stewed.
- 5. The ribs, roasted ; sometimes boned, rolled, and salted.
- First runner. This is cut close by the shoulder-bone, and is used for boiling or stewing.
- 7 and 8. Also runners. These two are sometimes divided across by the dotted line, and the fleshy end (next the head) used for stewing, boiling, or beefsteak pie, and the thin end salted. Sometimes only two runners are cut, sometimes only one.
- Nine holes, used chiefly for pickling, sometimes for plain boiling or stewing; not so fat as the brisket.
- 10. Brisket, stewed or corned.
- II. Marrow bone.
- 12. Hough or shin, used for soup; the fleshy end is good for stewing.
- 13. Sirloin, cut generally into three parts, called the double side, middle cut (or Scotch and English), and the thin end.
- 14. Thin flank, used for boiling ; often salted.
- Thick flank or fleshy end of heuck-bone, used for stewing steak, or salted and rolled, also for pies; no bone in it.
- 16. Heuck-bone, best for gridiron steak.
- Rump, generally boned and salted; sometimes stewed with the bone in, or boiled. It is used in France for pot-au-feu.
- 18. The round. This weighs about 30 to 40 lbs.; the upper part is sometimes cut into steaks. Sometimes the whole is cut into two rounds; a thick flap of fat, called the shaugh, is left to roll round the bare side of the bone.
- 19. Used for mince, stew, or beef-tea.

phos colou impo I lowin Myos rigor this killin shoul clima imme

of the mortis incipie flavou Th of the water; sents t The re

due to

water, Th extract value, flavour section

Fai

fibres i game, a white salmon digestil the fibr Mea

axis of is bette The

COMPOSITION OF BEEF

The chief *mineral substances* present in meat are salts of phosphoric acid and potassium. Iron is present in the red colouring matter. These mineral substances are of great importance in nutrition.

The nitrogenous part of flesh consists chiefly of the following *proteins*: Myosin, muscle albumin, and hæmoglobin. Myosin coagulates after death, this condition being known as *rigor mortis*. Meat in this state is tough and indigestible; on this account meat should either be eaten immediately after killing, before rigor mortis has had time to supervene, or it should hang until the stiffening has passed off. In hot climates, where decomposition sets in rapidly, flesh is cooked immediately on being killed. The disappearance of rigor is due to sarcolactic acid being formed, and the transformation of the myosin into an acid albumin. Whenever the rigor mortis is over, the flesh begins to decompose slowly, and this incipient decomposition makes it more tender and better flavoured for a time.

The serum albumin of muscle is one of the most soluble of the muscle proteins, and this albumin can be extracted by water; and this extract, amounting to 5 or 6 per cent, represents the maximum strength of an aqueous extract of beef-tea. The remaining 14 or 15 per cent. of proteins are insoluble in water, though dissolved by the digestive juices.

The *extractives* in meat are substances which can be extracted by boiling water. They have no direct nutritive value, but are important since they impart the characteristic flavour to meat. These are more fully considered in the section on beef-teas and extracts on p. 75.

Fat is embedded in the connective tissue between the fibres in mutton and beef. Fat is almost entirely absent in game, and in the breast of chicken, and in most varieties of white fish. In pork, duck, goose, herring, mackerel, and salmon the fat is abundant. The fat seems to lessen the digestibility of the meat, possibly by forming a coating round the fibres.

Meat should be cut or carved at right angles to the long axis of the fibre. It is then more easily chewed, the flavour is better, and the digestive juices reach the fibres more easily.

The acids which develop in meat while hanging improve

ANIMAL FOODS

the flavour, and also help to increase the digestibility. This effect can be brought about by various devices, such as the addition of vinegar to boiling meat, the rubbing over veal with lemon juice before frying or stewing, and by eating vinegar with crab and lobster.

Varieties of Meats.

Parkes gives the following characteristics of good meat :--The flesh should be firm, elastic, of a bright, uniform colour; in fresh meat the outside is lighter than the inside, owing to oxidation of the hæmoglobin of the blood; lean meat is paler than blood, so that a dark purple colour shows that the blood has not been properly drained away; when fresh meat is placed on a plate it should always part with a slight amount of reddish juice; the flesh of young subjects is always paler than that of the mature animal. The muscle should be finegrained, have a slight, pleasant odour, becoming savoury when heated; the flesh should present a marbled appearance, owing to the admixture of fat with the muscular fibres. On cutting, the interior should show no softening of the connective tissue, as this indicates the commencement of decom-The "knife-blade" test is easily applied : push a position. clean knife-blade down to the bone, and any internal softening will be detected by lessened resistance, and by an unpleasant smell of the blade on withdrawal. The fat should be healthylooking, free from bleeding, and firm, not jelly-like in texture ; its colour varies from straw-white to pale yellow, being whiter in young animals. The state of the marrow is often a good test of the condition of the meat. It should be light rosy red in colour, and in the hind legs solid and firm twenty-four hours after killing, while in the fore legs it is rather softer. like honey.

Beef is at its best when got from an ox of two years of age. Besides being affected by the factors already mentioned, it varies in quality according to the part of the animal used, and also to the style of cooking employed. The best parts are the rump, sirloin, and ribs (see fig., p. 52). Ox fat is softer than mutton fat, on account of the larger proportion of olein in it.

Mutton is generally considered to be more easy of digestion

than nect this than prop is ir in c mos

E1 1. 2. 3. 4. 5.

9. O sweet parts A in coi

7.

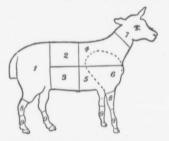
8.

made

VARIETIES OF MEAT

than beef; this may be due to the finer fibres and looser connective tissue. Experiments, however, do not seem to prove this conclusively. The flesh of the sheep is usually much fatter than beef, and the fat is hard and solid, owing to the greater proportion of stearin. There is no doubt that hot mutton fat is irritating to some digestions. Mutton differs very greatly in quality and flavour; when of the best quality, it is a most excellent form of animal food.

THE USUAL SCOTCH MODE OF CUTTING-UP A SHEEP.



Explanation of Scotch mode of cutting-up a sheep :---

- 1. Gigot, leg, or haunch ; roasted or boiled.
- 2. Loin. This is the finest piece for chops ; sometimes roasted.
- 3. Flank or flap, used for soup or cheap stews.
- 4. The back-ribs and neck, used for chops, stews, and soup.
- 5. The brisket or breast, generally stewed.
- 6. The shoulder. When 4 and 5 are not cut through at the black line which separates them, the shoulder may be removed at the dots, and it is generally baked, sometimes roasted. If a large shoulder is wanted, cut it off close to the bone; if, on the other hand, it is desired to leave the meat beneath for chops, the shoulder should be taken off by the seam.
- 7. The head, boiled ; used for broth.
- 8. The shank, used for soup ; sometimes stewed.
- 9. The trotters, made into broth with the head ; sometimes stewed.

Of the breeds of sheep, the black-faced stand first in sweetness of flavour; then come South Downs. The best parts of mutton are the leg or gigot, and thick rib chops.

A leg of mutton improves by hanging. It should not be in contact with other food. Before cooking, the meat can be made more tender by being smacked (beaten with a wooden

56

roller). The probable explanation is that some of the fibres are broken.

Lamb greatly exceeds mutton in its proportion of fat, and is correspondingly less digestible. The flesh is more watery than that of the mature animal. Lamb needs to be freshly killed, as it does not keep well.

Veal is much less nutritious than beef, containing more gelatinous and fewer albuminous substances. In spite of its fibres being softer, experience and experiment show that it is not so easily digested as beef. When the same quantity of beef and veal are taken, it is found that the former takes two hours, while the latter takes two and a half hours to digest.

Hare, when young, is very tender, and possesses an excellent flavour. The fibres are short, and the flesh is very digestible.

Rabbits, when young and cooked with plenty of gravy, are very digestible; they are the better of the addition of a little fat in the form of streaky bacon.

Tongue.—The tongue of the ox, sheep, and pig is eaten both fresh and pickled. It is very tender, and is quite suitable for invalids and children if the tender central part is used; the base contains much fat, and the fibre is indigestible.

Tripe.—This is the name applied to the stomach and intestines of the ox or sheep; the mucous lining is scraped off, leaving connective tissue, fat, and muscle. The latter is very easy of digestion, and the large proportion of fat in it makes tripe one of the most nutritive diets, and most suitable for those with a weak digestion. It is rather deficient in flavour, owing to the want of extractives. The average composition of tripe is as follows :—

 Water.
 Proteins.
 Fat.
 Salts.

 68
 13.2
 16.4
 2.4

The special points to be noted in the preparation of tripe will be found on page 309.

Sweetbreads.—Under this term two distinct organs are referred to—the thymus or "throat sweetbread," and the pancreas or "stomach sweetbread." Both glands are cellular organs, held together by a loose connective tissue. They are very rapidly digested by the stomach—nine ounces being dig ten The whi mal

con

no as pro the

cart

hyc ma for feve

> bor ove

con ord bec

valı

eas

bor

ver

tha ind

puc

ANIMAL VISCERA, ETC.

digested completely in two and three-quarter hours, while a similar quantity of beefsteak demands four and a half hours. Sweetbreads require great care in the preparation for cooking, so as to rid them of the masses of fat mixed in the connective tissue.

Liver and Kidneys.—These are compact solid organs containing little connective tissue. They are not very digestible. The livers of the calf and lamb are the most tender; these parts should be used very shortly after killing. The protein contained in these organs is nucleo-protein, which yields nuclein on digestion. The glycogen in liver makes it an unsuitable article of food for diabetics.

Bones.—All the connective tissues, including bones and cartilages, yield gelatine on boiling. Gelatine itself can take no part in the repair and growth of tissue, but it is valuable as a protein-sparer. By adding gelatine to the diet the protein in the food can be spared in the body, or devoted to the increase of bulk, just as by the supply of fats and carbohydrates. It is specially useful in soupmaking and for making jellies. Well-prepared jellies are very useful foods for invalids, and may be administered with advantage in feverish states.

In order to get the maximum amount of gelatine, the bones are broken up into small pieces, and cooked in the oven with a high-pressure pot (see p. 76).

Bones are a really cheap source of gelatine, as they contain gelatine to the extent of 15 to 50 per cent.; the ordinary jelly, such as calf's-foot jelly, is an expensive food, because, as already indicated, it has little or no nutritive value, and as a source of energy it ranks very low.

The marrow of bone has much nutritive value. It is an easily digested fat. It can be used in the form of marrow bones or marrow toast, and has the advantage of being a very cheap food (see p. 197).

Heart.—The heart of an ox or sheep is denser in structure than ordinary beef, but forms an admirable diet for the healthy individual. It has the merit of cheapness.

Blood.—Blood is sometimes used in the form of black puddings. It is not an easily digested food, nor is it at all palatable.

Poultry. — These are characterised by short muscular fibres and a small amount of fat. Birds like the common fowl and turkey, which have a white flesh, are the most easy of digestion, being tender and of a delicate flavour. A young, well-fed chicken is the most digestible of all animal foods. Short-legged fowls are more delicate in flavour, and as for age a one-year-old cock will be found too tough for roasting or brazing, and only edible when stewed for soups. The flavour and tenderness of the flesh is greatly increased by removal of the sexual organs—the capon is the term for this. Ducks and geese have more fat, are generally richer, and have a stronger flavour than fowls. Their flesh is darker in colour, and is more difficult of digestion.

Game.—Partridges and pheasants, when young, are very delicate in flavour; pigeons less so. Grouse, woodcock, snipe, quail, ptarmigan, and wild duck have muscles with a very firm, close fibre, and on this account are generally "hung," to impart tenderness and develop flavour. The best portion for people with delicate digestion is the breast.

Pork is indigestible on account of the large amount of fat present. The amount of fat may be greater than the amount of protein in the pork.

Bacon is much more digestible than pork, and ham occupies an intermediate position. The fat in bacon is friable, and much more easily acted on by the digestive juices, and for this reason bacon is an admirable food for delicate children, and invalids in general, who require abundance of fat in the dietary.

Sausages.—In this country these are made of uncooked meat, and various carbohydrate substances such as bread are frequently added; the vegetable matter is not infrequently disguised by the addition of colouring material. Seasonings of various sorts also enter into their composition. As sources of protein they are not more economical than ordinary meat, and their uncertain composition makes them unsuitable for invalids.

Fish, including Crustacea and Mollusca.

A distinguished authority on dietetics long ago pointed out that a large proportion of our town population would

profit daily open and c if, as the c suffer be dis energy alterat tuents of ext heavie lean n Th the fa those physic amoun form w most ticular extract since t greater lose m boiled cheape cost of Fis varying to the gelatin cartilag to the

Fish turbot, Fish mullet.

divided

profit by exchanging some of their meat as an article of diet daily for fish. There is no doubt that without exercise in the open air the digestive system is apt to become overloaded and oppressed by meals consisting chiefly of meat, and even if, as often happens, the primary digestion of the meat is, in the circumstances, fairly accomplished, many constitutions suffer from an over-supply of nutritive material which cannot be disposed of easily without considerable habitual muscular energy. In comparison with meat, fish is characterised by an alteration in the relative proportion of nitrogenous constituents, fish containing more gelatine and a smaller amount of extractives than meat. The proportion of water in the heavier varieties of fish is, moreover, much greater than in lean meat.

The special value of fish as an article of diet thus lies in the fact that it contains, in smaller proportion than meat, those materials which, taken abundantly, demand much physical labour for their complete combustion. The moderate amount of flesh-forming material present in fish, and in a form which entails little labour on the digestive organs—for most persons certainly less than meat—render fish a particularly valuable article of diet. The smaller amount of extractives present in fish is in one respect no disadvantage, since this diminishes the tendency to indulge in excess. Its greater richness in gelatine-yielding substances causes fish to lose more in boiling than meat does, and on this account boiled fish is an insipid and unattractive article of diet. The cheapest fish are cod, ling, herring, mackerel, and sprats, the cost of course varying with the supply.

Fish as a foodstuff contains a large proportion of water, a varying amount of fat and protein. The latter belongs chiefly to the gelatine-forming order. Isinglass, the finest form of gelatine, is obtained from fish bones, but more especially from cartilaginous fish, like the skate and sturgeon. According to the proportion of protein and fat in fish, they may be divided into two groups of "fat" and "lean."

Fish with more than 5 per cent. of fat-eel, salmon, turbot, herring.

Fish with from 2 to 5 per cent. of fat—halibut, mackerel, mullet.

Fish with less than 2 per cent. of fat-cod, whiting, haddock.

" wh

the

the

be posi

> Brill Cod Eels Gur Hac Hal Hal Her Johi Len Mac Oys Plai Rec

Roa

Salı Sarı

Sme

Spr

Tro Tui

Tur

Wh

It i

ver

fles

one

had

bili

qui

Fish are at their best just before spawning, when they are said to be in season (see table); later they become poor and flabby.

	Jan.	Feb.	Mar.	Apr.	May.	June.	July.	Aug.	Sept.	Oct.	Nov.	Dec.
Bloater .	+	+	+						+	+	+	+
Cod	+	+	+							+	+	+
Crab .				+	+	+	+	+	+			
Flounder.		+	+	+			+	+	+	+		
Haddock .	+							+	+	+	+	+
Halibut .	+	+	+							+	+	+
Herring .					+	+	+	+	+	+	+	+
Ling .	+	+	+	+							+	+
Lobster .	+	+	+	+	+	+	+	+	+	+		
Mackerel.	+	+	+	+	+	+				+	+	+
Oysters .	+	+	+	+					+	+	1 ÷	+
Plaice .	+	+	+	+					+	+	+	+
Salmon .		+	+	+	+	+	+	+	+			
Skate .	+	+	+	+							+	+
Smelts .	+	+	+	+						+	+	+
Sole	+	+			+	+	+	+	+	+	+	+
Trout .		+	+	+	+	+	+	+				
Turbot .	+	+	+	+					+	+	+	
Whitebait	+	+	+	+	+	+	+					
Whiting .	+	+	+	+				+	+	+	+	

	Season.	

Fish decompose readily, and cannot be cooked too fresh. The perfection of fish-cooking is obtained when the fish is transferred immediately from the water to the pot. Keeping in ice deteriorates the flavour. Skate and sturgeon are exceptions; they improve by being "hung," the muscular fibre becoming softer. Smoked, salted, and pickled fish are much less digestible than when fresh, and in this form they are better avoided by dyspeptics. The fish best suited for smoking are firm, oily fish, like the salmon and herring.

In selecting fish, the following are the main indications of freshness:—The flesh is stiff and firm, the animal being in a state of rigor mortis; the skin should be well covered with scales, and there should be no disagreeable smell. A most important point is that the eyes and gills are bright, while the tail is firm and not drooping. Cod, haddock, and whiting keep best, then flat fish; mackerel and herrings very rapidly get soft.

Varieties .- The edible fishes fall into two groups-

"white" and "oily"—the difference being whether they have the fat stored in the liver or distributed throughout the body.

The white fishes are the most digestible; they comprise the whiting, haddock, cod, brill, sole, plaice, flounder.

The following analysis of the flesh of cooked fish may be taken to represent approximately their average composition:—

	Water	lucing tances in Matter lucose.	Ash in Dry	Solids in Dry Substance.			
	in Flesh.	Reducing Substances in Dry Matter as Glucose.	Substance.	Nitrogen.	Fat.	Protein.	
Brill	. 62.74		4.42	15.49	1.62	93-9	
Cod	. 76.32	6.67	3-31	15.30	1.15	91.5	
" (salt) .	. 72.35	7.14	14.26	12.4I	0.94	76.0	
Eels	. 61.08	8.91	2.11	7.36	44.68	42.8	
Gurnet	. 73.77	14.77	3.53	14.24	1.81	89.1	
Haddock .	. 72.37	13.15	3.28	13-11	1.29	79.5	
Hake	. 84.88	13.64	3.90	12.86	5.67	81.3	
Halibut	. 74.46		4.11	13.32	15.81	79.6	
Herrings .	. 60.54		5.56	II.II	25.25	67.0	
" (salt)	. 46.03	17-59	19.69	7.12	21.90	38.8	
John Dory .	. 77.89	14.29	2.06	13.32	8.52	79.5	
Lemon Soles.	. 78.11	14.80	4.42	11.04	12.96	69.8	
Mackerel .	. 73.13	13.93	4-07	10.46	25.73	62.3	
Oysters	· 77.71	18.32	12.16	11.85	7.77	65.4	
Plaice	. 76.86	11.56	4.06	13-02	9.84	75·I	
Red Mullet .	. 68.26	9.79	5.43	11.59	24.52	66.2	
Roach	· 75·37	6.28	1.08	13.03	15.03	79·I	
Salmon	. 65.32	14.89	4.94	10.70	29.43	56.6	
Sardines .	· 44·35		12.03	8-54	33.49	55.4	
Smelts	. 80.73	2.17	4.73	11-61	9.76	82.0	
Soles	. 79.20	11.87	3.47	14.00	1.71	86-0	
Sprats	· 75.77	9.88	6.42	9.26	27.37	57.9	
Trout	. 73.58	4-68	6.60	11.96	8.84	80.0	
Tunny	. 63.49		5.52	10.55	30.68	66-0	
Turbot	. 77-84	11.81	2.41	13.76	4.75	84.7	
Whiting .	. 78.78	17-54	1.92	13.28	1.86	79.5	

Analysis of Flesh of Cooked Fish.

The *Whiting* has been termed "the chicken of the sea." It is very light, easily digested, and when fresh possesses a very delicate flavour.

Haddock, when fresh, possesses a very delicate flavour; the flesh is firmer and harder than whiting. It is best to select one of medium size; when large, their flesh is coarse. Smoked haddocks are very well known, and vary greatly in digestibility. The small sort, known as the "Aberdeen findon," are quite tender; they are smoked with peat smoke. The

Arbroath smokies are also easily digested. The larger forms, smoked with petroleum, are tough, and have not nearly so fine a flavour.

and

by

im

fou

tha

oth

and

bri

bet

do

and

wa

Th

CO

fisl

cai

no

ne

reash

mi

for

"h

pt

se: Sa

of

lol

fle

of

Cod is the toughest of the white fish. Its quality varies at the different seasons; sometimes the flesh is hard and full of fibre. In selecting cod a plump one of medium size, the head and tail small in proportion, and the sides looking as if the ribs were in the flesh, should be selected. The tail portion is the most tender, but has least flavour.

Ling.—A cheap fish, not unlike cod; rather tasteless; requires a good sauce.

Trout.—A fresh-water fish. The body has a silver and golden appearance when fresh. Those weighing about one pound are best. When in condition have excellent flavour, and very digestible.

Smelts.—A very small fish, but much esteemed. When fresh, have a silvery hue.

Whitebait.— A very small fish, of silvery appearance. Highly esteemed. Must be used quite fresh. Best in May, June, and July.

John Dory.—The flesh is rather tough, and it is the better of being kept a day or two before being cooked. It is an unsightly fish, but of good flavour. It is best baked.

The flat fishes form another section of the white fishes, and comprise—

Sole.—Very delicate, and easily digested. It is a fish of excellent quality. Medium size is best.

Plaice and Flounders.—Flat fish of rather poor quality and flavour, easily digested. Moderate price. Choose one with a thick, firm body. They are best boiled, fried, or baked *au gratin*.

Skate.—Tough. A very decided flavour; improves with keeping for a day or two. The flesh should be firm and creamy in appearance. It requires to be skinned; unwhole-some when out of season.

Brill.—Like turbot in appearance, and much cheaper. When fresh, the flesh should be of a yellowish tint; if blue, it is not good. It is generally boiled.

Halibut.—A flat fish, like turbot in appearance. Its flesh is very wholesome, and of excellent flavour. A middle cut of this fish is the best.

The oily fishes comprise-

Turbot.—The best of all flat fish. The flesh is firm, rich, and white. The thick part of the fins is especially favoured by the epicure. A middle-sized fish is the best. This fish improves by keeping for a day.

Salmon.—A red fish; this is very rich in fat, which is found most abundantly on the under side. Its flesh is so rich that most people require a corrective in the way of vinegar or other acid sauce. In selecting salmon, one with a small head and tail and broad shoulders is best. The scales should be bright and silvery. The more freshly a salmon is cooked the better.

Eel is exceptionally rich in fat, the proportion being about double that of proteins. Although oily, it is readily digestible and possesses a delicate flavour. There are salt- and freshwater eels. The conger eel is a favourite with many people. The flesh is firm and hard, and requires long and careful cooking.

Herring is the cheapest and most abundant of the oily fishes. West coast fishes are the richest and largest; those caught off the East coast are smaller, seem less fat, and are not so indigestible. This fish should be cooked fresh; when newly caught they have a bright and silvery appearance. If red about the eyes they have been dead some time. It should be well covered with scales, and plump. Herring are much used in the salted and smoked forms. When smoked for an hour or two they are called "bloaters." As the smoking continues, they become "kippers," "red herring," or "black herring."

Mackerel readily taints, and gives rise to symptoms of ptomaine poisoning if eaten in this condition. The mackerel seasons are spring and autumn; the latter fish are the finer. Sardines, sprats, and pilchards belong also to this group of fish.

The Crustacea require a few words; the edible forms are lobster, crab, crayfish, shrimps, and prawns.

The lobster and crab consist of two distinct parts. The flesh, which is contained in the claws, legs, and tail, is very indigestible, mainly on account of the density and coarseness of the fibres. The habit of eating vinegar with lobster and

Tł

da

wa

inı

pro

sal

dit

dif

die

vai

ma

no

the

ave

foc

Ta

Oy:

Sof

Wh

Chi

Lea

Eg: Mu

Par

Bac

Ro:

Tri

Ro

the

em

20

lar

hei

ani

crab is perfectly sound, the acid helping to soften the fibre. The body of these animals is also eaten. This is composed mainly of liver; it contains a considerable quantity of fat, and is very rich.

Lobster.—The lobster is more digestible than the crab; the flesh of the claws is better than that of the tail. It decomposes rapidly, and therefore is best bought alive. The bright red part within the body is the ovary; their spawn is very nutritious, and is often used in sauces for the sake of its flavour and colour.

Crab is inferior to lobster; the flesh is tougher and more indigestible. The medium-sized ones are best. Choose a heavy one, for if light it is watery. The male crab is best for table, and may be distinguished by the large claws.

Crayfish.—Used principally as a garnish, or for making soup. Like lobsters in appearance, but smaller and of more delicate flavour.

Shrimps and Prawns can scarcely be classed as a food. They are best cooked in salt water, and have a distinctly appetising effect.

Mollusca are represented by the oyster, mussel, whelk, periwinkle, and cockle. The oyster is the most typical and popular, and is the only one described. Oysters are in season from September to April. There are several kinds; the "Natives" are considered the best.

The composition of *oyster* is mainly water, over 88 per cent.; proteid, 6 per cent.; and carbohydrates, 3 per cent. The proportion of solid nutriment is not large, three dozen moderate-sized oysters only containing $5\frac{1}{3}$ ounces of solids. The carbohydrate is present in oysters in the form of glycogen; this makes oysters unsuitable in diabetic cases where a rigid dietary is being enforced. When eaten raw, oysters are an exceedingly easily digested food, three medium-sized oysters being completely digested in three-quarters of an hour. Cooking tends to make them tough and leathery.

In recent years oysters have fallen into some disrepute, as they are known in some cases to have been the cause of typhoid fever. If oysters are grown in the mouths of rivers, they can easily be contaminated by typhoid germs in the sewage.

DIGESTIBILITY OF MEATS

This risk can be avoided by keeping the oysters alive for a day or two in salt water which is frequently changed. This washes out and destroys the bacilli. Cooking renders them innocuous, but they are rendered less digestible by the process.

The roe of the sturgeon is known as caviare, when highly salted. It should be of a greyish colour when in good condition. Fresh roe of herring, haddock, and cod, prepared in different ways, are a very pleasant addition to an invalid's dietary, being both nutritious and easily digested.

Digestibility of Meats.—The digestibility of meat foods varies so much according to the quality of the meat, the manner of cooking, and the state of the digestive organs, that no very precise statements can be made on this subject. At the same time, the following table may be taken as an average of the ease of digestibility of the different animal foods referred to :—

Table of Comparative Digestibility, commencing with the Most Digestible and ending with the Least Digestible of Meats and other common Animal Foods.

Oysters, raw.	Chops, mutton or lamb.
Soft-cooked eggs.	Corned beef.
Sweetbread.	Veal.
White fish, boiled or broiled.	Ham.
Chicken, boiled or broiled.	Duck, snipe, venison, rabbit, and
Lean roast beef or beefsteak.	other game.
Eggs, scrambled, omelet.	Salmon, herring, mackerel.
Mutton, roasted or boiled.	Roast goose.
Partridge.	Lobsters and crabs.
Bacon, crisp.	Pork.
Roast fowl, chicken, capon, turkey.	Smoked, dried, or pickled fish and
Tripe, brains, liver.	meats in general.
Roast lamb	

Cooking of Flesh and Fish.

The chemical composition of meat is modified by cooking, the results varying according to the method of cooking employed. Cooking abstracts a large amount of water, about 20 per cent, also part of the extractives, salts, and fat. A large amount of the extractives are removed by boiling; hence boiled beef is deficient in flavour. The cooking of animal food develops in it new flavours and a greatly im-

E

proved appearance-two factors of importance in promoting the digestibility of meat, the attractiveness of well-cooked food producing an increased secretion of gastric juice. The functions of digestion and assimilation are best carried on at a blood heat, therefore another object of cooking is to raise the food to a suitable temperature. The application of heat exercises a mechanical and also a chemical action on all foodstuffs. The mechanical action is more important when the question of cooking vegetable substances is considered. The prolonged heat acts by softening hard tissues and preparing tough tissues for mastication. Cooking of food is also of value in destroying parasites and pathogenic bacteria. With regard to the influence of cooking on the digestibility of meat foods, it is probable that most forms of cooking tend to lessen the digestibility of meat, the reverse holding good for vegetable foods.

The effect of heat on the proteins is to coagulate them the connective tissues being transformed into gelatine, and the protein of the meat at the same time developing odorous substances (extractives) which impart flavour and stimulate the appetite.

The fats of food do not appear to be much affected by heat. Fat which has been heated and allowed to cool again is often found to become more granular than before. This is probably due to the driving off of water, which tends to make the fat more brittle and therefore more digestible. This change is well seen in fried bacon.

The effect of different degrees of heat on albumin is the keynote of all the various culinary methods, which are variations of one another, depending on whether the meat juices are to be retained or extracted.

(a) When the meat juices are to be retained there is first a preliminary case-hardening of the albumin by intense heat; after which, cooking proceeds at a lower temperature, rising in the interior of the meat just to the coagulating point of albumin. This object may be carried out by any of the following methods:—

(1) Roasting, grilling, baking.—The heat being radiant heat and hot gases.

(2) Steaming and boiling.—In this the heat is hot water.

(3) Frying, wet or dry.—This process is carried on by hot oil or hot oil and conduction.

By following these methods we retain all the nutritive sapid qualities within the portion, leaving none of them, or very little, in the medium used.

(b) When the juices are to be extracted from the meat, the result is a stew or a soup. Stewing first extracts the juice and then cooks the meat in it, and is thus conducted slowly and over a long time. Soupmaking aims at extracting as much as possible, and therefore begins in the cold, never rising above 160° F. The processes will now be referred to in detail.

When the Meat Juices are Retained.—When this is the main object there is first a preliminary case-hardening of the albumin by intense heat; after which cooking proceeds at a lower temperature, rising in the interior of the meat just to the coagulating point of albumin. This object may be carried out by :—

I. Roasting.—In this method of cookery the meat is cooked by the radiant heat of a fire from a large glowing surface free from smoke. The meat is exposed to this heat, a few inches from the fire, for five to ten minutes, and is basted with melt d dripping, the surface albumin being coagulated to the thickness of a sixpence. After this has taken place the meat is removed one-half to one foot farther from the fire, and the cooking process is continued slowly at a greatly reduced temperature, the meat being slowly cooked in its own juices.

If the heat is too great the hardened case is apt to crack, allowing the juices to escape. To prevent this the meat is basted with hot dripping, which prevents charring and cracking of the surface. If properly done, this fat does not soak into the meat. Although the surface heat is very great, the heat in the interior of the joint should not be much above the coagulating point of albumin, and any rise above this renders the meat less digestible, the albuminous matters becoming hard and horny. The inside parts of a properly roasted joint are the best for a weak digestion.

This process requires a quarter of an hour per pound for beef and mutton, but longer for veal and poultry. The meat loses weight from expulsion of water—from about 20 to 25 per cent.

2. *Baking*.—Joints of meat can be well cooked in the oven of an ordinary kitchen range or in a gas-cooker, and the results are very similar to roasting.

If the heat of the oven is not properly regulated the results are different, the meat being richer, more flavoured, but more indigestible. This is owing to the process being conducted at too high a temperature after the preliminary case-hardening.

3. Broiling, grilling, or brandering.—This is a similar process to roasting, and is admirably adapted for quickly cooking a chop, steak, kidney, fish, fowl, or mushroom. The object is the same as in roasting—the formation of a surface skin of coagulated albumin, and the retention within this of all the juices of the meat. The effect of the heat on a thin piece of meat seals the surface, but also coagulates the protein throughout, so that the meat is practically cooked at once. This happens when a chop is cooked on a grill; the completeness of the sealing is shown by the fact that the water-vapour produced from the fluids is unable to escape, and causes the chop to assume the puffy form characteristic of good cooking.

A clear smokeless fire is required, and the process of cooking is carried on by holding the article to be cooked over the fire. To avoid breaking the coagulated layer of protein, steak-tongs should be used instead of a fork for turning the meat. This form of cookery is so rapidly carried out that there is not much time allowed for softening the food, so that, unless the meat is very tender, this process is not to be recommended.

4. Boiling and steaming, as described here, consists in cooking meat or fish, either with hot water or steam, with a view to retain in the meat all the flavours, and is the opposite of soupmaking, which aims at withdrawing the meat juices. Here, again, the first step is to coagulate a surface layer of albumin by plunging the joint into a large pot of boiling water to which has been added a handful of salt. Salt is added on account of the boiling-point of salt water being higher than that of fresh water. The formation of this hardened case takes about seven minutes; the pot should then be withdrawn and kept at the side of the fire, the temperature not higher that 180°. This method is not only

METHODS OF COOKING

much more economical, but the meat is very much more tender if the cooking is slowly conducted over a period of five or six hours. The best method of slow cooking is by steaming the article of food in its own juice ; this can be done most satisfactory in a Warren cooking-pot or Bain-Marie. This is a pot consisting of three compartments connected by a steam chimney. Water is put into the lowest pot, in the second the meat and its flavourings, and in the top the vegetables. The food is thus cooked by steam ; less fuel is required, and therefore it is more economical; all the juices of the meat are retained; and the meat will be found to be much more succulent, tender, and digestible than if simply boiled in water. If the boiling is carried to excess and the water really boils. the meat is boiled to shreds. In these circumstances the connective tissue has become gelatinised, and the muscle fibre has become tough like leather, and may often be recognised in the fæces.

Steaming is an excellent way of cooking fish. It retains the flavour and also preserves the shape.

5. Frying is boiling in oil, but as practised in this country is a dirty and wasteful method, being usually a combination of broiling and scorching. There are two forms. In dry frying—which is our national form of frying—a shallow fryingpan is used, and the food is either cooked in its own fat or with the aid of sufficient fat to prevent burning. It is only suitable for fatty food like herrings and sausages, but the products of this form of frying are often greasy, and for many persons exceedingly indigestible.

Wet frying or sautéing is, essentially, boiling in oil. For this there is required a deep pan of clarified dripping, or of olive oil. If the process is properly carried out, the food is deliciously cooked and absolutely free from grease. The temperature of the fat is important. When fat is placed on the fire and reaches 212° F. (the boiling-point of water), it bubbles and makes a hissing sound, due to a small portion of the water in the fat becoming steam and being got rid of. Fat, however, does not boil until it has reached a much higher temperature. At a temperature of 340° F. a slight bluish vapour is given off, and this is the time when, if a piece of bread be dropped in, it becomes brown in a second

or two; on being taken out of the fat, it almost instantly loses its greasy appearance. If the fat gets hotter and begins to boil—a state of affairs to be avoided—it begins to smoke and decompose.

The principle on which the success of frying depends is that at the moment of contact with the almost boiling fat a thin film is formed over part of the surface of the fish or other object to be fried, and all the juices and flavours are retained. The food is kept in until it has a golden brown colour, when it is removed from the oil bath. It may look greasy for a moment, but this drains off very quickly if put on a piece of paper near the fire, and it is absolutely free from grease when it appears at table. If the object to be fried is coated with egg and breadcrumbs, the crumbs should be very fine, and firmly pressed down, to prevent the grease adhering to the surface and being absorbed by it.

The best substance to use is second quality of olive oil, or roast-beef dripping; clarified lard should never be used, as the other media for frying are as easily obtained, and are much better.

When the Juices are Extracted.—Stewing and braising are processes by which meat and poultry can be prepared and served in the most tender condition possible.

I. Stewing aims at making an extract of nutritive juices of the food, which are then used for cooking. A low, steady heat is wanted, and since nothing is lost in this process, it is one of the most economical ways of preparing food. The meat is chopped into convenient-sized portions, seasoned (if there are bones, they are also broken up and put into the pot); the whole is covered with cold water and a tight-fitting lid put on to the pot, which is placed near the fire but never allowed to boil. The old saying, "A stew boiled is a stew spoiled," is a true one. If vegetables are to be added, they are best put into the pot after the meat is half-done, as the flavours of the vegetables are lost with too continuous cooking. The more slowly the stew is cooked the better it is done. Tough meats are rendered more digestible by the addition of a little vinegar to loosen their fibres and to convert them into acid albumoses.

2. Braising is very much the same as stewing. The meat

SOUPS

is again slowly cooked in a closed vessel, the meat being just covered with an extract of animal and vegetable juices (stock) instead of water, and by this means the flavour of the meat is improved, the meat becoming impregnated with the flavours. This method is best adapted for foods somewhat insipid in themselves, like veal, poultry, and sweetbreads. At the end of the process the meat should be browned; this is carried out by having a concave lid in which hot cinders can be placed, or it may be done by radiation before the fire.

3. *Boiling.*—This brings us to the consideration of Soup and Soupmaking.

Soups.

Nutritional value.—The amount of nutriment to be got from a simple soup is very small. Soupmaking proceeds upon the principle of taking as much as possible from the materials, the extraction being effected by the use of a considerable quantity of water at a very moderate heat, extending over a long time. A clear soup contains the flavouring constituents and some of the salts of the meat of which it is prepared, also a very small proportion of soluble protein, all the coagulated protein having floated to the top and been removed as a brownish scum during the making; there is also present a small quantity of fat. Most clear soups contain a little more, as may be seen from the following analysis by König:—

	Water.	Matter.	Fat.	Other Nitrogen- free Substances.	Cellu- lose.	Mixed Substances
Pea Soup .	88-26	3·38	0.93	5-60	0.70	I·I 3
Potato Soup	90-96	1·37	1.53	4-87	0.26	0·99

If soup is to be made even moderately nutritious, the soup must simply be used as a vehicle by means of which other food materials can be made use of. The following ingredients are frequently used to thicken soup:—Starchy materials, such as cornflour, barley, rice, and potatoes; macaroni and vermicelli, both containing a good deal of gluten. The pulses, *e.g.*, lentils, peas, beans, added to weak stock, produce the most

nutritious soups to be found on the table. Eggs, grated cheese, and cream have all their places in the preparation of nutritious soups. Purées of meat, chicken, game, and fish can also be added to soup.

In spite of its low nutritional value, clear soup has its own place in dietetics. To begin dinner with, a small quantity (8 to 10 oz.) of soup is a good method; it promotes the gastric secretion, and consequently aids the digestion of the meal that follows. A larger quantity may be a drawback to digestion, on account of diluting the gastric juice. For some invalids a strong soup is useful as a stimulant for rousing the appetite and increasing the digestive powers, but it does not count for much as nutriment.

v

S

C

t

0

N

tl

1

SI

d

Sź

T

by

da

of

in

an

im

th

tiv

Soupmaking.—In order to expose as large a surface to the water as possible, the meat is cut up into pieces; the solvent power of the water is increased by the addition of a little vinegar to the water. The temperature is kept at a little below 160° F. for several hours. As vegetables require a very much greater heat than this to soften them, they should either be first boiled, and then the meat should be added, or the vegetables can be cooked separately, and only added to the soup when it is almost ready; this preserves the colour best. Flavouring herbs should be put in at the last moment. In all soups made from meat, great care should be exercised in the removal of the fat. This is done by the soup being made the day before it is required, put aside in a basin to cool, and, when quite cold, the fat carefully skimmed from the top.

Varieties of Soup.—The term "stock" is usually given to the liquid part, to which the nutritious thickening and other ingredients are added.

Stock is the foundation of soups, and to be successful in soupmaking the manufacture of stock is necessary. There are varieties of stock, *i.e.*, *white*, *brown*, and *fish* stock. Of white and brown a first and second stock is made.

White stock is made principally from beef, with sometimes a little mutton or veal added.

Brown stock is made in the same way as white, but more vegetables are added to colour it.

Fish stock is made from fish and fish trimmings.

* Meat boilings" is the name given to the water in which a joint of meat, fowl, or rabbit has been boiled.

Consommé is a clear soup made from first stock, and served with different garnishes.

Purée is a thick soup made from first or second stock. The thickening may be either meat, game, or vegetables, the substance with which it has been thickened being first rubbed through a sieve.

Stock may be made in a proper stock pot, or in a large goblet. The stock pot should receive all scraps of meat and vegetables that are over from the preparation of other dishes; also any meat boilings. A sufficient quantity of fresh cold water must always be added, and a little salt to throw up the scum.

A stock pot should be kept slowly boiling, gradually concentrating its contents, and should not stand by the side of the fire in a lukewarm condition. Skim the stock thoroughly once or twice. A few washed egg-shells put into the stock will help to clear it. One whole day is sufficient to boil stock; then strain thoroughly, wash the pan, and set it outside to air. These precautions are necessary to prevent the stock becoming sour from fermentation.

The bones and any pieces of the meat may be put on next day with any fresh scraps. The vegetables are useless once the flavour has all been extracted.

Stock and soup should never be allowed to cool in the saucepan, but should be poured into basins and left uncovered. The grease that rises to the top should not be removed before the soup is used, as the covering of fat helps to preserve it.

If the stock has to be kept some time, it is best preserved by putting into a saucepan and bringing it to the boil each day.

The next variety of soup is that which is made on the lines of a good Scotch broth, of meat and vegetables, either boiled in stock or in water. This is known in France as *pot-au-feu*, and here the boiled meat is intended to be eaten with or immediately after the soup.

Grand bouillon is a stronger extract than pot-au-feu. In this, to the meat and vegetables are added bones and connective tissue for the sake of the gelatine. This, when cold and

strained, forms a slightly firm jelly, which can be cleared and flavoured in many ways. (This variety is usually "clear soup.") If an extract sufficiently strong to be termed grand bouillon be taken, and to this is added extract or purée of roast meat, fowl, or vegetable, the result is known as a consommé. This form of soup is the most nutritious, because it contains most albumin.

In framing a diet, due weight must always be given to the composition of the particular soup to be taken.

METHOD OF MAKING STOCK.

First Stock for Clear Brown Soup.

3 lbs. shin of beef, or 2 or 3 stalks of celery, or teaspoon-2 lbs. " " and ful celery seed. I lb. knuckle of veal. 2 doz. peppercorns. 3 quarts cold water. 8 cloves. I blade of mace. I carrot. A few parsley stalks. I turnip. I teaspoonful mixed herbs. I dessertspoonful of salt. 2 small onions.

Method.—Wipe the meat with a damp cloth, and remove all marrow from the bone. Take a very sharp knife and cut the meat into small pieces, keeping back any fat, but using the skin. Put the bones and meat into a stock pot with the cold water and salt, and let them soak for half an hour; then put the pot on the fire, and bring the contents slowly to the boil. Simmer for half an hour, and then remove any scum that may be on the top. Add the vegetables, prepared and cut rather small, and the herbs, celery, seed, and peppercorns, etc., tied in a small piece of muslin. Simmer slowly from four and a half to five hours, never letting it go off the boil. Then strain through a hair sieve or cloth stretched over a colander into a basin, and stand until cold.

A darker coloured stock may be obtained by frying the meat in a little dripping or butter before pouring on the water.

Do not throw away the meat or vegetables left after straining, but put them on again with the same quantity of water as before, and boil again for second stock.

First Stock for White Soup.

3 lbs. knuckle of veal, or 2 lbs. knuckle of veal and 1 lb. neck of mutton. 3 quarts cold water.

Make in the same way as first stock for brown soup, but use fewer vegetables. Rabbit or chicken may be used along with the veal. A piece of lean ham or a small ham bone will improve the flavour.

BEEF-TEAS

Second Stock for Purees, Gravies, and General Use.

After the first stock is made, the meat and vegetables should be put on again with the same quantity of water, and boiled as before. This has not the fresh flavour of first stock, but is useful for making sauces, gravies, and many soups for which a good stock is not required. Sometimes the meat and vegetables are fried in a little dripping first. This gives the stock a darker colour and a richer flavour.

Home-made Beef-teas, Extracts, and Essences.¹

Meat Infusions or Teas.—Home-made infusions of beef, mutton, veal, and chicken are always in demand for the sickroom. They are to be regarded more in the nature of pleasant, palatable, and stimulating beverages than as foods. Their nutritive value depends entirely on how they are made. If the cooking is carried out so that the infusion contains some of the protein of the meat, then there is some nutritive value; but, on the other hand, if made as ordinarily done, only the extractives and salts of the meat are dissolved out, and it cannot rank as a food. There is evidence that the meat extractives are capable of removing the effects of muscular fatigue, and enabling an exhausted muscle to become active again. On this account they can claim to be stimulating.

Preparation of meat infusion or tea.—When it is possible to select the portion of meat to be used, it is best to order for beef-tea, meat freshly killed, from the buttock, rump, or thick flank in preference to the shin of beef. In the same way fillet of veal is preferable to the knuckle or neck. For chicken-tea a full-grown fowl should be selected; the legs and dark part of the fowl can be used for soup, while the white portion can be served in some other way. In mutton and veal tea equal parts of the meats are used: this gives a very delicate flavour, and is often a pleasant change. In the process of cooking, the tea must not be allowed to boil, otherwise the juices are not extracted, owing to the insoluble albuminous coating formed on the surface of the meat. In every case care must be taken to insure that all the fat is removed from the surface before serving.

¹ The patent and proprietary meat extracts are described on p. 161.

Beef-tea.

Method 1.—The following recipe gives method of extracting the greatest possible quantity of nutriment :--

I lb. lean juicy beef. I pint cold water. I small teaspoonful salt.

Wipe the meat with a damp cloth, and then place on a board, and with a sharp knife shred down as finely as possible. Keep back any pieces of connective tissue and fat. In this way all the fibres of the meat are removed from the connective tissue which holds them together. Place the shredded meat in a basin with salt and water, stir it well up, cover the basin with a plate, and let it stand for half an hour. While the mixture is standing most of the soluble proteins of the meat will be dissolved out along with the extractives and salt. By the end of the half-hour the solution is practically a raw-beef juice. Then pour the contents of the basin into a clean, lined saucepan, place the pan over a slow fire, and whisk it well until it almost reaches boiling-point-on no account let it boil. Draw the pan to the side of the fire, put on the lid, and allow the beef-tea to simmer as slowly as possible for about fifteen minutes. Strain through a coarse strainer, pressing the meat as dry as possible with a wooden spoon. Skim all the fat off carefully before serving. After cooling, the tea will be found to have settled into two layers, a lower layer composed of flocculent particles and an upper layer of brown fluid. The lower flocculent layer consists of the protein which has been slightly coagulated by the heat. If the tea has passed through a muslin or fine strainer these particles would have been kept back and the value of the infusion lessened. The upper or fluid layer consists of a solution of the extractives and salts of the meat only.

Method 2.—The same proportion of meat and water are used. The meat is prepared in the same way, but is placed, after standing in water for half an hour, in a beef-tea jar, and cooked in a very cool oven for two hours. The jars are strong stone jars, with a strong screw lid, and can be obtained from Dale & Co., Edinburgh. This method of making beef-tea gives the best flavour. It may be too savoury for a delicate palate.

(*Caution*.—After making beef-tea in this way the jar must not be opened until the contents are cold. If opened too soon the steam rushes up, and it is very apt to scald the cook's face and arms.)

Varieties of teas. — There are various ways in which beef-tea may be thickened, e.g., with tapioca, breadcrumbs, or baked flour, thus adding considerably to the nutritive value. When permissible, the flavouring can be improved by the addition of vegetables and celery seed; or a muslin bag containing a variety of vegetables can be cooked with the beef-tea and afterwards removed.

BEEF-TEAS

(1) Thick Beef-tea.

¹/₂ pint of made beef-tea. r yolk of egg. I teaspoonful tapioca groût.

Warm the beef-tea and sprinkle in the tapioca, stirring all the time. Let it simmer slowly by the side of the fire until the tapioca turns quite clear. This will probably take about fifteen minutes. Beat up the yoik of an egg in a cup, pour the beef-tea gradually over it, stirring all the time, and it is ready for serving.

(2) ¹/₂ pint of made beef-tea. I teaspoonful of arrowroot. I teaspoonful cold water.

Mix the arrowroot and the water in a small basin until quite smooth. Then add it to beef-tea that is being warmed in a pan; stir well for a few minutes to prevent it becoming lumpy. Then simmer slowly for fifteen minutes.

(3) Beef-tea Gruel.

I tablespoonful fine oatmeal. I gill cold water or milk. 1 gill beef-tea. Salt.

Make the gruel (see p 296). When cooked, add it to the beef-tea; stir them together until quite hot, but do not boil. It is then ready for use.

(4) Beef Purée.

1 pint good beef-tea.

1 lb. lean juicy meat.

Warm in a pan the beef-tea. Wipe and shred very finely $\frac{1}{4}$ lb. of meat, pound it well, and rub it through a fine wire sieve. Take a cup, make it thoroughly hot, put in the pounded meat, and pour on the hot beef-tea. Stir it up well, and serve at once.

Beef Essence.—One pound of meat will make I gill of essence. Chicken can be prepared in a similar manner.

Prepare meat as in last recipe, shredding it down very finely. The chicken is jointed and meat chopped down finely. Place in a jar with a pinch of salt, cover with a strong piece of greased kitchen paper. Place the jar in a saucepan containing sufficient cold water to reach fully halfway up the jar, and let it steam slowly from four to five hours. When ready, strain through a coarse strainer, and press the meat well with the back of a wooden spoon to extract all the juice. This liquid is thus pure extract. When cold, this is in the form of a jelly.

Meat Juices. — This variety of food differs greatly in nutritive value from the beef-teas and essences previously mentioned. The meat juice is extracted without any heat and under strong pressure, and thus a large portion of the albumin is present. The preparation and value of the pro-

prietary meat juices, such as Brand's and Wyeth's meat juices, will be later referred to (p. 161).

Home-made Meat Juice

is cheaper than the proprietary preparations, and is more valuable on account of its freshness and the absence of preservatives. It contains a relatively small quantity of extractives, and can be given in considerable amounts without causing diarrhœa or thirst. The great drawback to the home-made product is its red colour, which is decidedly objectionable. This can be partially overcome by serving in a red glass or a cup.

Method of Preparation-

1 lb. best rump steak. r gill cold water. Pinch of salt or sugar to taste.

Wipe and shred very finely $\frac{1}{2}$ lb. of meat, pound it well, and rub it through a fine wire sieve. Place the meat in a basin with water and salt, let it stand, stirring occasionally, for a couple of hours. The liquid will then be a bright red colour. Strain through a fine strainer, pressing the meat with the back of a spoon. The fluid obtained will contain 4 to 5 per cent. of protein.

Meat juice should be made in very small quantities as it very soon becomes rancid. Another method, such as squeezing the meat in a lemon squeezer, may be tried, but this is wasteful, as the pressure is not sufficiently powerful to extract all the juice.

CHAPTER VI

VEGETABLE FOODS

			PAGE	PAGE
Introduction			79	Classification of vegetable foods-
Starches and Sugars .			81	Tubers and roots—
Classification of vegetable	foods		85	Tubers : potatoes, artichokes,
Seeds and Fruits-				yams 114
(a) Cereals : wheat,	oats, e	tc.		Roots: carrots, turnips, radishes 116
Breadmaking			86	Stems and leaves-
(b) Pulses: peas,	beau	ıs,		Green vegetables
lentils			IOI	Methods of preparing vege-
(c) Fruits and nuts			105	tables 122

THE large and varied class of foodstuffs derived from plants have a strikingly common feature as far as their chemical composition goes. They are all very rich in carbohydrates, and as a rule are poor in fats. They contain vegetable proteins in different proportions.

Richness in protein and fat is the characteristic of animal foods, while the vegetable kingdom yields carbohydrates in abundance in the form of starch and sugar.

Vegetable proteins exist as vegetable albumin and vegetable casein. Vegetable albumin is not unlike egg albumin, and is congulated by heat. Legumin or vegetable casein is coagulated by rennet and by acids, and is not coagulated by heat. There is a striking difference in the protein from animal and vegetable sources, the former yielding II per cent. glutaminic acid on decomposition, the latter 37 per cent. Little is known as to the significance of this. Vegetable proteins do not contain many of the substances known as "nucleo-proteins," and are therefore considered by some authorities as a more suitable source of protein in gout. Extractives are present in vegetables in abundance, and belong to the group of

VEGETABLE FOODS

chemical substances called amines. Asparagin, found in the potato, is one of the best known; these are of no value as foods.

Though there is no true gelatine substance in carbohydrates, there is a peculiar group of bodies known as "pectoses." These substances give to fruits their power of forming jellies when boiled. Little is known of their exact chemical nature.

The salts of plants exist largely as salts of potash and phosphorus; in many of the cereals (ϵ .g. wheat) iron is also present in combination with phosphoric acid. This differs from animal food, where the salts are mainly chlorides; thus in the eating of vegetables it is important to add sodium chloride (common salt).

Vegetable proteins are not so easily digested and assimilated as animal proteins. The proteins in peas and beans are rich in sulphur, and are therefore prone to induce flatulence.

On the whole, plant life is not rich in fats. The fat resembles in chemical composition the animal fats, but contains as a rule more of the oily constituent (olein) and less of the solid components. The solid vegetable fats are cocoa-nut oil, palm oil, and cocoa butter, none of which are in great use as foods. The fluid oils are classed as drying and non-drying oils, owing to the fact that on exposure to air some absorb oxygen and become dry and solid, e.g., linseed, hemp, walnut, and poppy; others are non-drying oils, e.g., olive oil, cotton-seed oil, and almond oil.

Vegetable butters are now made from mixtures of these fats, and closely resemble cooking and table butter. In addition to the oils obtained by pressure, most plants contain volatile or essential oils, to which they owe their fragrance. These oils are diffused through every part of a plant, but are more concentrated in certain parts. Thus in the orange and lemon they are found in the rind, in the rose tribe they are found in the petals, in the umbelliferæ chiefly in the seeds. They are mainly used in perfumery, but they enter also largely into flavouring agents, and act as condiments to excite the appetite and stimulate the digestive juices.

The carbohydrates form the great bulk of vegetable food,

CARBOHYDRATES-CELLULOSE, STARCH

and are represented by starch, sugar, and cellulose. There is a framework of cells and binding tissue known as cellulose; starch is the substance stored in the cells; and sugar is the partially digested starch which circulates through the plant. These will be shortly considered.

Cellulose belongs to the carbohydrate group, but is characterised by its extraordinary insolubility: neither cold or hot water has any effect upon it, and in order seriously to influence it, prolonged boiling with a dilute acid is necessary. Cotton wool may be taken as almost pure cellulose, and paper is just felted vegetable fibre. When a plant is young its cellulose can be digested readily by man, but as the plant grows older the cellulose becomes more woody in structure and gets enveloped in resinous material, so that it is indigestible like paper or sawdust. It is this peculiarly insoluble envelope that makes the whole vegetable group difficult to digest unless very thoroughly cooked.

The nutritive parts of the plant are the starch, which is stored up in the cells, and the sugar, which circulates through the framework. The starches and sugars are convertible: the sugar is the digested nutriment of the plant, while the starch is the form in which the nourishment of the plant is stored for further use. It is also interesting to note that all starch eaten by animals has first to be converted into sugar before it can be used for the needs of the body.

Starch is really made up of a number of minute cells; microscopically they are of various shapes, depending on the plant from which they are taken, $e_{\mathcal{S}}$, round, oval, polyhedral. The starch granules show concentric markings, showing that the cells have been built up layer by layer. Starch grains are insoluble in cold water; when boiled, the starch grains swell up and burst the cellulose envelopes, and forms with water the sticky substance used in laundry work. Cooking is essential for vegetable foods in order to rupture the starch granules so that the broken-up grains may be brought more readily into contact with the digestive juices. Dry heat applied to starch, as in baking of bread, pastry, tartmaking, partially converts the carbohydrate into another form known as dextrin (British gum). A temperature of about 300° F. is necessary to produce this. Dextrin differs

VEGETABLE FOODS

from starch in being very soluble in water, and gives a reddishbrown instead of blue reaction with iodine.

Sugars.

Sugars are crystallisable carbohydrates with oxygen and hydrogen existing in proportion to form water. There are several varieties of sugars, e.g., cane sugar, grape sugar, milk sugar, fruit sugar, and malt sugar. They present slight differences in their physical properties, such as specific gravity, solubility, and effect upon polarising light. They also differ in taste and digestibility.

Sugars have essentially the same use as starches, for all starch must be converted into glucose or dextrose before it can be made use of in the body.

Sugars are of value as energy and heat producers, and they also can be transferred into fat; they are, however, not essential for this purpose, as they can be replaced either by starches or fat. They are largely used for preserving purposes. Thus, sugars and syrups are used to preserve fruits in solution, or in the dried form as preserved cherries and crystallised ginger.

Cane sugar requires to be converted into grape sugar before it is absorbed, and therefore grape sugar may be considered a predigested carbohydrate.

There has been a very striking increase in the consumption of sugar in recent years; the immoderate use of sugar gives rise to flatulent dyspepsia and disorders of nutrition (see Glycosuria).

There are three groups of sugars :---

- I. Sucroses, or di-saccharids, examples of which are cane sugar, beet sugar, maple sugar, and malt sugar.
- Glucoses, or mono-saccharids, grape sugar (dextrose), fruit sugar (levulose).
- 3. Invert sugar, best known as honey.

I. **Sucroses.**—(a) *Cane sugar* is the clarified and crystallised juice of the sugar cane, but may be made also from beetroot. To the ordinary consumer the source of the sugar, whether from cane or beet, is indistinguishable, but for the manufacture of fruit syrups and British wines sugar from

SUGARS

cane is said to be less liable to fermentation. Commercial sugar is extracted from sugar cane and the juice of the compressed beetroot by a process of refining which produces commercial white sugar of various grades. The principal steps in this process are as follows:—(I) Melting of the sugar; (2) straining through filters; (3) filtering through charcoal; (4) boiling or evaporating the decolorised liquid in vacuum pans; (5) separation of crystallised sugar by centrifuge.

Coarse brown sugar is somewhat impure and has a slightly laxative action; it is not cheaper than the more refined varieties.

Maple sugar is derived from the sap of the sugar maple of North America. The bark is tapped in early spring, and allows the sap to escape as it flows upwards. The sap is evaporated, the sugar crystallises out, and the residue is used as maple syrup.

There is no chemical difference between maple sugar and the other two described above, but it contains certain ethereal substances which give it its peculiar flavcur. Maple sugar is chiefly used as a confection.

Molasses, treacle, and syrup are by-products formed during the process of refining the above sugar. The first two, owing to impurities, are more laxative than golden syrup, but all contain besides sugar—acids, extractives, salts, and more or less impurities.

Heat applied to sugar makes it change its crystalline form. When strongly heated it melts into a yellowish liquid, and on cooling it does not crystallise, but forms a transparent, brittle mass—familiar as barley sugar. Sugar candy is made by extremely slow crystallisation. Caramel is made by heating refined cane sugar to about 400° F, when it is melted, browned, and converted into a non-crystallisable fluid with a distinctive "caramel" flavour. Caramel may be added to insipid invalid foods such as milk, custard, farina, arrowroot, and the like.

Confectionery and sweets are made from cane sugar or glucose (grape sugar), with the addition of butter or other fats, nuts, fruits, starch, and flavouring extracts. Sweets in moderation are good for growing children. There is no proof that sugar is harmful to the healthy, although doubtless

VEGETABLE FOODS

sweets which adhere to the teeth undergo fermentation with the production of acids which attack the teeth.

(b) *Maltose.*—Though one of the same group of sugars as cane, etc., it varies very considerably in chemical and physical properties. When taken in the form of malt extract the sugar is less apt to irritate the stomach, and although not capable of direct absorption as such, maltose may yet be regarded as a partially digested form of carbohydrate. Malt sugar is formed in the process of malting. The grain is roasted in a kiln till it shows signs of sprouting, when the temperature is raised to arrest further growth. The grain is now called malt, and is brownish, some of the starch having been changed into dextrin and part of it into sugar. The object of the malting is to convert the insoluble starch into the soluble sugar and dextrin (see Malt Extracts, p. 178).

(c) *Lactose*, or milk sugar, is the carbohydrate of milk. It differs from cane sugar in its flavour, being almost tasteless. It is hardly possible to ferment it by yeasts. It is therefore very useful in cases of stomach derangement with fermentation. It is readily split up by micro-organisms to form lactic acid.

(d) *Mannite* is obtained from the sweet juice of the stems of the ash tree; it is found also in beetroots and some other vegetables. Like sucrose, it crystallises and is white. It does not ferment with yeast. It is laxative, and may be used in diabetes, not being excreted in the urine as glucose.

2. Glucose, or grape sugar, is present in almost all fruits, in some in abundant quantities. In peaches, pineapples, and strawberries it is found with cane sugar, and in grapes and cherries it is combined with other varieties. Grape sugar is known by the name of *dextrose*. When grapes are dried to form raisins, the little dried masses on the outside are dextrose. Commercial glucose is usually obtained by boiling starch with acid, and it is sold in a syrupy form. When heated it turns brown and is used as sugar-colouring. Glucose mixed with egg albumin is largely employed by confectioners in the preparation of icing and fondants.

Levulose, or fruit sugar, is found in most fruits; it is difficult to crystallise. It is now sold under the name of "Diabetin," for the use of diabetics, on the ground that it is better borne

SUGARS

than any other form of sugar. Diabetin is sweeter than cane sugar, and has a somewhat fruity taste. It may be taken in considerable quantities without disordering digestion, as saccharin is apt to do.

3. Invert Sugar is a mixture of dextrose and levulose. It can be prepared from cane sugar by the action of ferments, or by boiling. Inversion goes on rapidly if cane sugar is boiled with fruit juice. A large proportion of cane sugar is converted into invert sugar in the process of jam-making. Honey is "an invert sugar" prepared by bees from the cane sugar of flowers; the insect transforms a part of the sugar into dextrose. Honey is a vegetable product manufactured by an insect, and contains besides the sugar-wax, gum, pigment, and odorous substances. Honey was more in demand for sweetening before the discovery of sugar-refining. It is a wholesome, fattening food. Artificial honeycombs are now made from paraffin stamped into cells, which allows the bees more time for the storage of honey. Run honey is mixed with fluid glucose and sold as honey; it is innocuous, but should be sold at a cheaper rate. Honey gathered from poisonous flowers has occasioned symptoms of poisoning.

Saccharin and **dulcin** (sucrol) are chemical substitutes for sugar. They have many hundred times the sweetening power of sugar, but are of no use as foods. They are used to replace sugar as a flavouring agent in diabetes, gout, and obesity.

Vegetable Foods Proper.

Almost every part of plants furnishes food, but more especially seeds, roots, stems, leaves. These may be classified as follows :—

A. SEEDS AND FRUITS.

(a) Cereals.-Wheat, oats, maize, etc.

- (b) Pulses .- Peas, beans, lentils.
- (c) Fruits and Nuts.—Oranges, almonds, walnuts.

B. TUBERS AND ROOTS.

Tubers.—Potatoes, Jerusalem artichokes, yams. *Roots.*—Carrots, turnips, radishes.

C. STEMS AND LEAVES. Green Vegetables.

VEGETABLE FOODS

A. Seeds and Fruits.

CEREALS.

(a) The Cereals, from Ceres. goddess of corn, comprise all grains or corn-bearing plants. They are really grasses cultivated so as to develop the maximum of food material with a minimum of husk-the growth of millet, lentils, and barley being prehistoric in origin. In geographical distribution they extend over the whole globe-sorghum and millet growing at the tropics, while barley, oats, and rye are grown in the extreme north of Europe. The seeds dry easily, and can be stored and shipped without loss. They contain from 5 to 14 per cent. nitrogenous matters, chiefly in the form of gluten, while the bulk of the grain consists of starch, the whole enclosed in a covering of cellulose. The proportion of fat varies in different members of the group. It is interesting to note that it tends to be most abundant in those cereals which grow in the temperate or cold zones, e.g., oats, whereas in cereals of tropical growth, e.g. rice, there is hardly any present. Wheat and rye, owing to peculiarities in their gluten, are the only ones suitable for breadmaking, but all of them can be made into cakes, porridge, puddings, or soup.

The process of grinding first removes the outer coats of cellulose, and an unbroken meal or flour is obtained. The gluten lies next the outer surface. The salts in grains amount to about 2 per cent. This amount depends largely on the kind of soil and manure employed—they consist chiefly of phosphates of soda and potash, with lime and magnesia, and a little silica and iron. The organic salts are almost absent.

The average composition of cereals is as follows :---

Water			IO to	12	per cent.
Proteins			IO to	12	**
Carbohyd	rates		65 to	75	"
Fat .			1/2 to	8	33
Mineral n	natter			2	39

The average composition of the more important individual cereals may be taken as follows :---

WHEAT

			Water.	Protein.	Fat.	Carbo- hydrates.	Cellulose.	Mineral.
Barley	,		12.3	10-1	1.9	69.5	3.8	2.4
Buckwheat ,			130	10+2	2.2	61.3	II.I	2.2
Maize			12.5	9.7	5.4	68.9	2.0	1.5
Millet			12.3	10.4	3.9	68.3	2.9	2.2
Oats			10.0	10.9	4.5	59·I	12.0	3.5
Oats, hulled .			6.9	13-0	8.1	68.6	I-3	2.I
Rice in the husk,	pad	ldy	10.5	6.8	1.6	68-I	9.0	4.0
Rice, polished			12.4	6.9	0.4	79.4	0.4	0.5
Rye			II-O	10.2	2.3	72.3	2.I	2.1
Wheat			12-0	II-O	1.7	71.2	2.2	1.9

Composition of Cereals.

Parkes gives the following order of merit of the common grains, in respect of proximate principles :---

Proteins.	Fats.	Starch.	Salts.
Wheat	Oats	Rice	Barley
Barley Rye	Maize Barley	Maize Wheat	Oats Wheat
Oats	Rye	Rye	Rye
Maize	Wheat	Oats	Maize
Rice	Rice	Barley	Rice

The cereals contain a great excess of carbohydrate, and mankind has instinctively added fat and protein; so that we eat butter with bread, milk with porridge, and make cereal puddings up with eggs and milk.

Wheat.—The first place among the cereals must be assigned to wheat.—it is estimated that 6 bushels per head each year are consumed. There are two varieties, summer and winter wheat. The following is the average composition :—

Water		13.56	
Nitroge	nous	12.42	Higher in Italian and Russian wheat.
Fat		1.70	
Sugar		1.44)	
Gum		2.38	Varying from 60 to 90 per cent.
Starch		64.07	
Cellulos	se	2.66	
Ash		1.79	Chiefly phosphates of potash, magnesia, with lime, soda, and silica in small quantity.

Russian wheat is richer in nitrogenous matters, ranging up to 21¹/₂ per cent. The hard Italian and Hungarian wheats

VEGETABLE FOODS

are also rich in nitrogenous matters, containing soluble albumin as gluten. In order to transform wheat grains into a useful domestic substance, the grains have to undergo the process of grinding or milling. It is necessary, in order to follow the processes of grinding, to have some knowledge of the different parts of the wheat grain. These are :—

- I. The husk, or cuticle.
- 2. Kernel, or food supply.
- 3. Germ, or young plant.

The husk consists of three layers, consisting mainly of cellulose with some pigment. When the wheat is decorticated the product is known as bran. Wheat-bran contains about 15 per cent. nitrogen, 3.5 per cent. of fatty matter, and 6 to 7 per cent. mineral matter, mainly phosphates; all of which materials should be nutritious, but very little bran can be absorbed, and it is irritating except to patients with a robust digestion. The kernel or endosperm: this consists of the nutritive material for the young embryo, and makes up 85 per cent, of the grain. Microscopically it is found to consist of a honeycomb of cellulose, into which is packed starch cells and gluten granules. Gluten is a mixture of proteins, viz., gliadin and glutenin, which have the peculiar property of becoming viscid when mixed with water. This important feature will be mentioned again under Breadmaking. The relative proportions of starch and gluten differ in different kinds of wheat. It may be said that the hard, translucent, horny grains are rich in gluten, while those that are soft, opaque, and floury on section are rich in starch.

The germ or young plant represents $1\frac{1}{2}$ per cent. of the whole grain. This is very rich in nitrogen and fat. The germ in removed as well as the bran in the preparation of flour, for the following reasons:—The abundant supply of fat in the germ may become rancid, and so spoil the flour, and the soluble proteins present are apt to act on the starch of the flour, converting part of it into soluble forms (dextrose and sugar), which darken in colour in the oven and detract from the appearance of the cooked flour.

Thus, in the process of milling to which the wheat is subjected, its different parts are broken up and various mill

PREPARATION OF FLOUR

products are produced. The outer coats yields bran, fine pollards, sharps, and middlings; the germ is removed as offal, while the flour is derived solely from the kernel.

Flour, according to the amount of grinding, is yellowish white, from the presence of gluten; or pure white, in which case it is likely to contain little except starch. Good flour should have a pleasant smell, and should have no acid or rancid taste. It should not contain more than 15.2 per cent. water. The flour itself is classified and divided into two parts : the larger part, known as "bakers" or "household," and a smaller portion, very white in colour, and therefore poor in proteins, known as "patents"; from the latter, genuine Vienna bread is made, and also the best class of fancy breads and pastry.

The "bakers" or "household" flours are still further divided, but as they are again blended before being sold, it is not necessary to follow the commercial terms.

By removing the germ and the bran, the most useful constituents of the wheat are lost, viz., germ protein and fat, and the bran minerals and protein matter. Whole wheaten meal baked is more nutritious, much better flavoured, but is apt to be irritating on account of the indigestible outer coat, consisting of cellulose and silica, etc., and while it is useful as a laxative its use has not become general.

Other flours are obtainable where only the two outer layers of the husk are removed. Bread made from these is not nearly so indigestible as bread made from whole wheaten meal.

Two patent processes have also been devised to prevent the waste. *Smith's patent* takes the separated germ and partially cooks it by means of superheated steam. This kills the ferment, which otherwise acts on the starch and at the same time sterilises the fat, and so prevents it becoming rancid. The germ so heated is ground to a fine meal, and of this one part is added to three of ordinary flour, and the mixture is known as Hovis flour. It is much richer in protein and fat than ordinary flour. There are now several germ breads in the market, in all of which the germ is treated much along these lines. The *Frame food* process treats the bran. The bran is boiled under high pressure, the mineral matters and

VEGETABLE FOODS

part of the nitrogen are recovered. The watery extract is filtered and evaporated to dryness. This is Frame food extract. This extract forms the basis of preparations prepared by the Frame Food Manufacturing Company.

This brings us now to the cooking of flour, or breadmaking; but before taking up this point, I would direct special attention to the present-day methods, largely in vogue, of artificially bleaching flour. This is really a form of adulteration.

Cookery of Flour.

(a) *Breadmaking.*—The making of bread is possibly the most important of all cooking processes now in use.

Bread is a mixed food containing fat, protein, salts, sugar, and starch; it does not contain enough fat to be a perfect food, and hence the almost universal custom of using butter with it.

The chemical composition of bread is thus given by Atwater:---

	Water.	Protein.	Salts.
White Bread .	35·4	9·5	1.1
Brown Bread .	40·0	5·0	1.9

The whole process of breadmaking aims at converting the dough (flour and water) into a porous mass.

Dough is prepared by kneading together by hand or machinery the necessary proportions of flour and warm water. A pound of bread is made from $\frac{3}{4}$ lb. of flour by the addition of 25 per cent. of water. The porosity of bread, which distinguishes it from biscuit, is obtained by the disengagement within the mass of carbonic acid gas, according to one of three methods :—(1) Fermentation, the carbonic acid gas being produced by the use of yeast, or by a leaven of dough already fermenting; (2) by the use of baking powders, the ordinary domestic baking powder being bicarbonate of soda and tartaric acid; and (3) by the use of carbonic acid gas under pressure, by means of machinery, giving aerated bread.

ADULTERATION OF FLOUR

The Adulteration of Flour by Bleaching.

All who appreciate the value of pure food will welcome the announcement made by the President of the Local Government Board a short time ago, that a Bill was in preparation designed to render illegal the bleaching of flour and the addition of phosphates as "flour improvers." It is not generally known that the bulk of flour used in this country is not the natural product of the wheat, but is flour which has been submitted to various forms of special treatment for the purpose of whitening it and otherwise increasing its commercial value, these processes being, there is good reason to believe, not without risk to the consumer. In view of a recent test case on "Bleached Flour" which has created widespread interest in the milling and baking trades, the present work is an opportune time for laying before the profession a short account of the process of bleaching.

The United States Government have previously taken up the subject of Bleached Flour. A public hearing on this subject was held by the Secretary of Agriculture and the Board of Food and Drug Inspection in 1908, and at this hearing those who favoured the bleaching process and those who were opposed to it were given equal opportunities to be heard. The conclusion was arrived at that flour bleached by nitrous oxide fumes was an adulterated product, and its sale in the United States is now illegal. In this country, the subject was first seriously taken up by Dr Wilson, Medical Officer of Health for Lanarkshire, and as a result of representations made to the Local Government Board in 1909, that body undertook an investigation into the subject, the results of this investigation being embodied in two reports, "On the Bleaching of Flour and the addition of so called 'Improvers' to Flour," by Dr J. M. Hamill, and "On the Chemical Changes produced in Flour by Bleaching," by Dr E. W. Monier-Williams.

Dr Hamill's report, which was adverse to the process of bleaching, aroused widespread interest in the trade, meetings of millers and of bakers being held at which the bleaching of flour was specially discussed. At a meeting of the National Association of British and Irish Millers, held in April 1911, the following resolution was made and agreed to: "That in the opinion of the Association wheaten flour sold as such, without any qualifying designation, should be the unbleached and untreated product of properly cleaned and 'conditioned' wheat only." At a later date, the Council of the National Association of Master Bakers appointed a Committee to report on flour treatment, and this Committee arrived at the conclusion that the bleaching of flour was objectionable, and recommended that no bleached flour should be

The case which was recently concluded in the Sheriff-Court of Lanarkshire is of interest and importance to the public. This was a prosecution at the instance of the County Council of Lanarkshire against Uddingston Co-operative Society, charging the respondents with having sold for 1 lb. of flour a quantity of material which purported to be flour but which was not genuine flour, in respect that it had been bleached with peroxide of nitrogen, a poisonous noxious gas, and contained 3.43 parts or thereby of nitrites per million parts of

flour, which was in excess of that found in genuine flour. The prosecution was the first of its kind in Scotland, and being a test case, it has aroused universal interest in the milling and baking trades. After a lengthy hearing, Sheriff Shennan found the charge not proven. His conclusions that the prosecution was based on apprehended evils rather than proved deterioration, and that no proof had been tendered of deleterious results due to bleaching, will appeal to most medical men as sound. But it must be borne in mind that in the circumstances there can be no direct and conclusive proof as to the prejudicial effects of bleached flour as an article of diet. The indirect evidence, however, is conclusive that flour so treated is not so easily digested and is therefore less nutritive, and, in the interests of growing children more particularly, it should not be substituted for the genuine product of the wheat.

Rice flour boiled is sometimes added in breadmaking, causing the bread to become more adhesive and to hold more water. Hence bakers sometimes resort to this means to make their bread heavier when it is sold by weight.

Fresh-baked bread is less digestible than stale bread, the moist new bread forming a tenacious mass in the mouth which is not readily penetrated by the saliva and other digestive juices. Stale bread crumbles into small particles and is easily attacked. Similarly, the crust is more digestible than the interior part of the loaf.

Spoiled bread.—Bread may be unfit for use from being made with adulterated or old flour, sour from bad flour, bitter from yeast, and may be sodden from insufficient fermentation; and it may grow mouldy from exposure to warm, damp air when it is moist.

Digestion, Absorption, and Nutritive Value of Bread.

The digestion of bread commences in the mouth, where, under the influence of the saliva, the starches are converted into dextrin and maltose. Thorough mastication is all-important tor this process. The crust of bread, and also various special forms of bread, such as rusk, are more easily digested, because their starch has been already partly converted in the process of manufacture. New bread is indigestible because of its liability to form doughy masses, which interfere with the ferment getting proper access to the ingredients. Bread is very well absorbed ; the proteins in bread, however, are less completely absorbed than are the proteins in meat. Brown bread and wholemeal breads are less completely absorbed, on account of their greater richness in cellulose. The nutritive value of bread is considerable. The ratio of

VARIETIES OF BREAD

proteins and carbohydrates (I:8) is too low to be a perfect food, and its deficiency in fat has already been referred to. Various means are adopted to increase the nutritive value of bread, *e.g.*, baking the bread with skimmed milk, adding pease meal, meat, or casein. A good example of a bread with increased nutritive value is Hovis, a germ bread containing extra proteins and also fat (p. 89).

Varieties of Breads.

Bakers produce various types of loaves—pan, household french, cottage, etc. The chief difference is the type of crust and the porosity of the bread. The pan loaf is generally the most porous, and consequently makes the best toast.

Toast is bread browned by heat in front of an open fire, the starch being partly converted into dextrin in the process. The additional caramel or flavour and dryness acquired lessen the time of digestion of toasted as compared with fresh bread by about one-third. A slice of bread if cut sufficiently thin toasts dry and crisp throughout, but if thick the outer layers are scorched while the mass within may become softer than before toasting.

Baked bread.—Slices of bread put into a cool oven and slowly dried, and very slightly browned, make a very pleasant change. The slow baking transforms the starch into dextrin. The bread is hard and needs a great deal of mastication, and with a plentiful supply of butter makes an excellent food for children. Many rusk biscuits are prepared in this way.

Dinner toast.—Another method of presenting bread to people with weak digestion is by giving very thin slices of bread dipped in milk and slowly browned in the oven.

Buttered dry toast is still another way of serving bread. The crisp toast is buttered when hot, and the fat droplets penetrate it. This is a good method of giving an extra supply of butter.

Brown breads.—This is an elastic term, meaning that a certain proportion of bran or germ, or of both, have been added to the flour. It is also applied to bread made from whole-wheat meal. Any bread made with the addition of bran is richer in mineral constituents. Another difference is

the amount of water present. The protein of bran converts some of the starch into dextrin, and this keeps the brown bread moist. There is a smaller proportion of carbohydrates in brown as compared with white bread, and a larger amount of cellulose. For this reason brown bread is recommended in constipation.

Of the *patent breads* the most are of the brown variety. They are made from flours prepared by various patent processes. Some are wholemeal breads, with the bran reduced to varying degrees of fineness. Others contain the germ in various proportions (see Hovis, p. 89).

Others are malted, e.g., Bermaline, Carr's, Veda, etc. The malting consists in adding malt extract. When the malt extract is mixed with the dough, the latter is ultimately converted into malt sugar and dextrin. This makes the bread keep moist, but its activity is stopped as soon as the bread is placed in the oven, the ferment being destroyed by the heat. Thus malted bread does not aid digestion of other starchy food.

Vienna bread is made from the whitest flour (the patents) fermented with compressed yeast, and milk often added to the dough. The crust is glazed by being subjected to the action of overheated steam before leaving the oven.

Pumpernickel is German black bread made with sour dough; it is somewhat laxative.

Zwieback is a thoroughly dry form of aerated bread which is very wholesome for invalids.

Gluten bread.—Bread made from gluten flour is useful where there is diabetes, and in some cases of obesity. It is very unappetising. The best breads contain 40 to 50 per cent. of gluten, but some only contain 16 per cent. of gluten, and the rest starch. It can be toasted like ordinary bread.

Poluboskos (meaning "much nourishment") is a gluten food which claims to contain only 0.4 per cent. of starch. It is given to diabetics in doses of one or two teaspoonfuls in milk.

Rusks may be regarded as a kind of toast. They are made in much the same way as bread, with the addition of butter and milk, and sometimes sugar. They are twice passed through the oven, which thoroughly dries them.

BISCUITS AND PASTRY

Biscuits are made from flour, but no yeast is used in the manufacture. They are made from fine starchy flour, and worked into dough, either with water, as ordinary ship biscuits, or with butter, milk, and sugar, in the case of table biscuits. All their starch is converted into dextrin, and many good infants' foods are made up largely of biscuit powder. Biscuits contain less water than bread, $\frac{3}{4}$ lb. biscuit being equivalent to I lb. bread. Biscuits and are thus not a suitable diet for constant use. Biscuits claiming to be starch- and sugar-free are made, for use in obesity and diabetes.

The bread supplied to sailors at sea has to be of the unleavened sort, and takes the form of "ship biscuits" or "hard tack." These biscuits are exceedingly hard and tough, and require soaking before they can be eaten.

Most biscuits if kept long exposed to the air become exceedingly tasteless and soft, though they do not mould.

Pastry and Puddings and Cakes.

These are prepared in innumerable variety from flour, in various proportions, with milk, cream, butter, sugar, eggs, flavouring agents, nuts and fruits (such as currants, raisins, pineapple, cherries, ginger). The dough is usually raised by baking-powders or whipped white of egg; sometimes alcohol or yeast are used. For puddings a hot fire is used, and the mixture is either baked, boiled, or steamed, so that the flour is altered by the heat in much the same manner as in the manufacture of bread. The digestibility of these foods cannot be classified; they are rich, and on the whole not easily digested, except the farinaceous puddings. Sago, semolina, and the like, when simply made and thoroughly cooked, are useful in the feeding of invalids.

Pastry, even when well made and light, is a buttery compound, and the temperature at which it is cooked prevents the whole of the flour being properly cooked, and the uncooked buttery starch is almost always indigestible.

Preparations of Wheat other than Flour.

The *wheat grain* may be used as a food in its entirety. It is soaked in water till it swells up and bursts; it is then

boiled in milk with the addition of sugar, so forming a nourishing dish called *frumenty*.

Wheaten groats are made by crushing, and this can be made into porridge, used like oatmeal.

Wheatena is a nutritious food containing all the wheat germ excepting the husk, and is finer than crushed wheat, and more easily digested. The starch granules are partially cooked. It is eaten as a porridge.

Granose and Granola are flaky forms of the entire wheat grain. They are palatable and nutritious, are ready cooked, and are eaten with cream or hot milk.

Shredded wheat, Trisket, and pulled bread are all prepared much in the same way. The shredded wheat biscuit is made of wheat, thoroughly cleansed and cooked, and treated by machinery, which draws out the wheat kernels into long continuous filaments without separation of the parts. The shreds are folded into oblong biscuits, which are cooked at successive temperatures until they are quite dry and ready for use. They may be eaten with butter, or soaked in milk, cream, or soup. They are easily digested; they require mastication, and are quite palatable.

Farina is a general name meaning flour, but sometimes it is also applied to potato flour, which forms a jelly like arrowroot when cooked.

Farola is another granular preparation, but is made from the endosperm or germ, and is specially rich in proteins and mineral matters.

Florador, another granular wheat preparation, is recommended for puddings and shapes; it is certainly more nutritious than cornflour.

Semolina is prepared from the central part of hard wheat, and is rich in gluten. It contains about II per cent. of protein, or half the amount contained in an equal weight of beef. It is thus a fairly rich nitrogenous food, and is used for making puddings and for thickening soups. It is also used extensively in the manufacture of the alimentary pastes, such as macaroni.

Macaroni, vermicelli, and spaghetti, etc., are made from mixing different flours rich in gluten (e.g. semolina). The flour is made into a paste, kneaded, put into a cylinder the

OATS-OATMEAL

bottom of which is pierced with holes. A piston descends in the cylinder and the paste comes out from the perforations in the form of long tubes, which are cooled, cut in lengths, and dried. It contains 16 to 18 per cent. of gluten as against 10 and 11 per cent. in the case of white bread.

Weight for weight, macaroni may be regarded as not less valuable for fleshmaking purposes than beef or mutton. Most people can digest it easily and rapidly.

After thorough soaking, and when well cooked by boiling or stewing in milk or stock, it is very nutritious, and it is often agreeably combined with cheese. The other pastes are much the same in composition; they are wholesome, but tough, and require prolonged cooking.

OTHER CEREALS.

Oats contains more protein and fat than flour and meal from other cereals. Maize meal is the most closely allied to it. Starch is present in proportion of about 38 per cent. The nitrogenous portions contain 94 per cent. protein, which is thus all available for tissue-building. There is great difficulty in completely getting rid of the husk, so a good deal of cellulose is left in the meal in the form of sharp particles. Oatmeal is obtainable in coarse, medium, and fine varieties, the two latter being those in household use. To those with a delicate digestion this makes oatmeal an unsuitable food: but for constipation oatmeal is an excellent article of diet. Oatmeal is an excellent food for the growing child. This may probably be explained by the stimulating effects of the oats on the thyroid gland (see Appendix). In some subjects it heats the blood, causing rashes and gastric derangement.

If oats are simply cleaned and ground, the result is oatmeal of various degrees of fineness. Oat flour, *e.g.* Scott's oat flour, is the product after the branny particles are removed—this is the best form for infants and invalids. Groats, *e.g.* Robinson's groats, consist of oats from which the husk has been entirely removed.

Rolling oats is another method of preparation instead of grinding. Rolled oats are more easily softened by cooking; probably the great pressure between the rollers breaks

down the cell envelopes. In some of the rolled oats preparations heat is also used. This requires less cooking in the house, and sterilises the fat, so that there is no fear of the abundant fat present turning sour and altering the flavour. "Rolled oats," Quaker oats, Avenine, Provost oats, and Porrage oats are all examples of this preparation.

Oatmeal is unfitted for breadmaking, owing to the absence of gluten. It is made into oatcakes by mixing the meal with water, fat in some form (dripping or butter), and salt. Made into cakes and baked on the girdle in the form of breadstuff, it is much used in Scotland as a breakfast breadstuff, and can either be home-made or bought in tins. Oatcake is as nutritious as bread, and contains a great deal higher food value.

Oatmeal needs prolonged boiling to soften the cellulose. For persons with limited digestive power oatmeal should be cooked so as to acquire a consistence which enables it to pour readily, and on cooling it should form a soft, gelatinous mass. (For making of gruel and porridge, see p. 296.)

Brose is an old Scotch dish made by stirring oatmeal into boiling water. It is not a food for a delicate digestion.

A soupplateful of porridge is equivalent in protein to two slices of a large loaf $\frac{3}{4}$ to I inch thick. If the bread is buttered, it would be equal in food value to a plateful of porridge and $\frac{1}{4}$ pint of good milk.

Maize or Corn may be dried, parched, and roasted, whole, or ground into meal of various degrees of fineness. Its chemical composition shows it to contain a considerable amount of fat and protein (three globulins, one or more albuminoids, and maize fibrine, or zein) as well as starch, and it furnishes abundant energy and heat. It is very fattening both for man and the lower animals. There are innumerable varieties, but the common kinds are known as white, yellow, and red. As a fresh vegetable, sugar corn, unless eaten very young and tender, is indigestible, and canned corn is notoriously so—chiefly on account of the husk of the kernel. It may give rise to flatulency, indigestion, and diarrhœa. When maize becomes mouldy it causes a disease known as "pellagra." The chief preparations are :—

MAIZE PREPARATIONS

Cornmeal.—This is digestible, and like oatmeal somewhat laxative. It makes a dry, friable bread, for it contains no gluten. As compared with wheat flour, it contains more fat but is deficient in salt. It is not largely used in this country.

Polenta.-A maize meal largely used by the Italians.

Cornstarch is very white and soft; contains 53 per cent. of starch; contains proportionally little nourishment. May be used instead of arrowroot.

Indian meal is yellow, granular, and coarser than cornstarch.

Hominy, cerealine, and samp are preparations of broken or split maize of various degrees of fineness. Samp is very coarse, and can only be used when well boiled. The first two make excellent puddings.

Cornflour, maisina, oswego.—These are made from maize by washing away the protein and fat. They contain very small quantities of nitrogen, and are therefore only agreeable forms of starch, and are generally taken with a protein and fat, such as eggs or milk.

Popcorn.—A small variety of maize that is roasted and swells up and bursts; it is then known as popped popcorn; it is the basis of many sweetmeats.

Mush is made of well-ground Indian meal or cornmeal boiled in salted water. It mixes well with cream, and is very digestible and nutritious.

Buckwheat or blackwheat is used in Russia, Siberia, and Brittany. The meal has less protein and more carbohydrate than flour. It is usually eaten as porridge, and can be made into griddle cakes. It is not used in this country.

Millet or Sorghum is used in Africa, Southern Europe, and in China, but not in this country; it is similar in composition to buckwheat. White sorghum is a grass or corn, and can be converted into a flour—"dhoora"—much used in India. A fine quality of alcohol may be made from it. In the United States it is grown chiefly for molasses and syrup, and sugar is made from it.

Bread made from millet or sorghum meal when warm is fairly palatable and nutritious, and is used in China. When it grows cold it darkens and crumbles.

Rye may be said to stand very close to wheat in importance as a food. It is in use in Europe, and mainly in

Germany. In Germany the rye production is double that of wheat, and in Russia it is even greater.

Rye flour yields a coarse, dark, less well-raised bread than wheat, but is equally nutritious, though not so digestible; it contains less gluten than wheaten bread, and it takes less time to raise and bake it, provided the oven is hot. If properly made it is easily assimilated, and to many people its flavour is agreeable.

Rye is often combined with wheat in France, under the name *méteil*, and the Spaniards combine it with barley. Rye flour is poorer in protein than a wheat flour of a similar grade. It is very apt to be attacked by the fungus known as ergot, which causes the grain to swell up and become dark purple.

Rice is the poorest cereal in protein and fat, and contains 76 per cent. starch. Rice, when boiled, swells up and absorbs nearly five times its weight of water, while some of the mineral constituents are lost in the water. It should therefore be steamed, or if boiled the water it has been boiled in should be used as stock. Rice is only moderately easy of digestion, and often gives rise to flatulence; this is probably owing to the stomach not being the place to digest starch, and hence it takes a considerable time to leave the stomach.

Its poverty in protein and fat does not adapt it for an exclusive food. It is rarely taken alone, but combined with other foods like meat or legumes rich in proteins, or made into puddings with eggs or milk.

It cannot be made into bread, but *rice flour* is often added to wheaten flour. Rice forms the staple food of about onethird of the human race. The whole grain is called paddy, and is coloured in various shades of yellow; when this coloured skin is removed the grain is known as rice. Ricewater makes a cooling drink (p. 35).

Barley contains more salt, fat, and cellulose than wheat, but less protein and carbohydrate. The ash of barley is rich in phosphates and iron. The proteins resemble those of oats, and do not form gluten but remain soluble; thus it cannot be made into bread, but is used as barley scones and cakes and barley meal porridge.

PULSE FOODS

In the preparation of barley the whole grain is ground to form barley meal. When stripped of the husk and roughly ground it is called pot barley or milled barley; when the grains are further rounded and polished it is known as pearl barley. In the form of barley broth it forms a common article of diet.

Barley-water made from pearl barley or Robinson's patent barley is a useful sedative in all irritable states of the urinary passages. Barley-water is often added to cow's milk in infant feeding.

LEGUMES OR PULSES.

Peas, Beans, Lentils, Pea Nuts, Butter Beans.

The ripe seeds of pulses rank next to cereals in importance as vegetable foods. They are especially rich in nitrogen, the chief proteins being legumin or vegetable casein. They are also rich in starch, but deficient in fats. They are richer in salts than in cereals, especially in potash and lime, but poorer in magnesia and phosphates.

The leading points in the composition of pulses may be stated as follows :---

Advantages.	Disadvantages.
Rich in proteins. Rich in carbohydrates.	Deficient in fats. Contain much cellulose.
Rich in calte	

Dried peas, like dried beans, contain a large amount of nourishment. In this respect dried beans, dried peas, and lentils are practically equal, the peas and lentils containing rather less fat and more cellulose than the beans. Dried peas are not readily digested. Very special care is necessary in the cooking, so as to promote digestibility.

The protein present is rich in sulphur, which tends to produce sulphuretted hydrogen and similar compounds, so that a leguminous diet tends to cause flatulence. Pulses are rather indigestible on account of the leathery external envelope which they possess when old. Hence they require prolonged cooking in order to promote digestibility. They require to be cooked in soft water, since the lime and

magnesia found in hard waters form insoluble compounds with legumin. An analysis of the chief pulses is given by Bauer as follows, the average composition of wheat being given for comparison:—

		Water.	Protein.	Fat.	Starch.	Cellulose.	Ash.
Peas		14.3	22.6	1.7	53.2	5.4	2.6
Beans Lentils		13.6	23·I	2.2 1.8	53.6	5.4 3.8	3.5
Wheat	:	12.5	24·8 12·4	1.0	54·7 67-8	3.5	2.4

It will be seen from the above table that their nutritive value is considerable, especially as regards the amount of proteins. They are a cheap and efficient method of supplementing the deficiency of nitrogen in a vegetable diet, and on account of the large amount of proteins they contain, they are admirably adapted as food for the poorer classes. Their defects as compared with the cereals are their relative indigestibility, their unsuitability for breadmaking, and their less agreeable taste. About 6 per cent. of the ingested pea passes out unchanged, and starch cells giving a blue reaction with iodine are found in the fæces.

The *pea nut* is not a nut but a legumen. It resembles nuts in the large percentage of fat in its composition. It is used largely as a diabetic food, and it also enters largely into the composition of the patent food "Nutrose."

Peas.—*Varieties of fresh peas.*—Fresh peas are sweetish, and should be cooked by boiling in water with a little salt; when old they lose water, become very dry, and require prolonged steeping so as to soften them. When old they lose their colour, and copper is sometimes added as a preservative, and cases of copper-poisoning have been ascribed to this source. Garden peas are sometimes served up in an immature state, with the pods included, as "haricots rus."

Dried peas are met with in two forms, the split yellow pea and the dried whole green pea. Split peas are chiefly used to make pea soup; or are ground into pea flour or pease meal, from which pease brose and pease pudding are made. *Pease brose* is made from the fine flour of the white pea by forming it into a mass merely by the addition of boiling-

BEANS

water and a little salt. It is eaten with milk or butter, and is a good nourishing article of diet specially suitable for persons of a costive habit. *Pease pudding* is made by soaking a quart of peas in water for twelve hours, throwing away those then found floating on the top. The peas are then drained into a pudding cloth, put into cold water, and boiled for two to three hours till tender. They are then rubbed through a wire sieve. About one and a half to two ounces of butter with some pepper and salt are then added to the mass, which is then tied up again in a cloth dusted with flour, and boiled for another hour, when it is ready for serving. This is a cheap food for persons of robust digestion, but the cost of cooking adds materially to the price.

Beans.—There are several varieties. The chief are :--

- (I) The kidney or haricot bean.
- (2) The broad or Windsor bean.
- (3) The scarlet runner.

Haricot beans almost rank first among vegetables as a nourishing article of diet. It holds its own against the beef and mutton of the animal kingdom. By most stomachs haricots are more easily digested than meat, while the comparative cost is greatly in favour of the former. The average composition of the haricot bean is as follows:—

			Per cent.	6
Water .			13.6	
Proteins			23.1	
Fats .			2.2	
Carbohydrates			53.6	
Cellulose			3.8	
Ash .			3.2	

Haricot beans are only good when fresh, and the younger they are the better. When old they require prolonged boiling. If old beans are not tender after half an hour's boiling they should be made into a purée or pudding, dishes which are only suitable for a strong digestion. They must be eaten immediately after cooking. A stew made up of one part meat with ten parts of haricots is a much more nutritious and wholesome dish than a stew of all meat and no haricots. They are very useful for thickening soup or using as a salad flavoured by adding tomato or similar

vegetables. Beans form the basis of a great many useful vegetarian dishes.

The "scarlet runner" is chiefly used as a green vegetable, being served up in the pods under the name of "haricots rus."

Soya beans are specially rich in proteins, contain a large amount of fat, but are deficient in starch. They are largely used as a bread substitute in diabetes. Several varieties of cheese are made from its vegetable casein.

Lentils are one of the most nutritious pulses. Their general composition is as follows :--

				Per cent.
Water				12.5
Proteins	5			24.8
Fats				1.8
Carbohy	drates			54.7
Cellose				3.5
Ash				2.4

They contain little sulphur, and are therefore less liable to cause flatulence than peas or beans. They have the further advantage of being specially rich in iron. There are two kinds of lentils, German and Egyptian. The former are green or olive coloured, the latter are red and smaller than the German. The German lentils are very savoury, and have a "meaty" flavour. Either kind can be used for making excellent soup and purée; like all legumes, they require to be steeped in water for twelve hours before boiling. They are sold as split lentils and also as lentil flour. They are an economical as well as a highly nutritious food.

Revalenta arabica is a patent preparation composed largely of lentil flour, mixed with pea or bean meal, to which oat and barley meal are sometimes added.

Butter beans resemble small haricots, but are finer and boil down more quickly. They make a rich white soup, and may be used for savouries. They are also very good as a simple stew.

FRUITS

Fruits, Nuts, and Fungl.

	PAGE				1	PAGE
Fruits-		Nuts-				
General composition .	. 105	Composition of .				III
Varieties of	. 105	Varieties of .				112
Chemical composition	. 106	Fungi - including	mus	hroo	ms,	
Uses of fruit	. 107	lichens, and al	gæ			113
Fruits in detail	. 108					

FRUITS.

Fruits, speaking generally, are composed largely of water, with starches, sugar, organic acids, pectin, cellulose, essential oils, and ethers. Some fruits contain a little protein, chiefly as albumin. Fruit sugars are sucrose and invert sugar, containing dextrose and levulose in equal amounts.

Fruits are valued chiefly for the water in them and the vegetable acids, free or in combination, upon which depend their valuable properties as antiscorbutics. These acids are chiefly malic acid in apples, tartaric acid in grapes, and citric acid, found in lemons, oranges, and kindred fruits. They are generally combined with potash or soda so as to form acid salts. The organic acids in the case of fruit are rich in potash salts, and contain also those of lime, magnesia, and iron; apples, and more especially strawberries, have also much soda. Fruits all contain pectin, or vegetable jelly, cellulose, and an insoluble substance—pectose—which, by the action of a ferment in the plant, is converted into pectin in the process of ripening. This pectin forms the main constituent of fruit jellies.

Fruits may be classified as follows :---

- I. Apple, pear, quince.
- 2. Orange, lemon, lime.
- Stone fruits—e.g., plum, peach, apricot, cherry, olive, date.
- 4. Acid fruits-e.g., grape, gooseberry, currant, cranberry.
- Fleshy fruits—e.g., strawberry, raspberry, blackberry, mulberry.
- 6. Pineapple, banana.

7. Nuts.

The composition of the edible part of fruits is given in

the following table. The carbohydrates include sugar and cellulose and vegetable gums. As a general rule, it may be taken that about 60 per cent. of the total carbohydrates consists of fruit sugar or levulose :---

		Water.	Protein.	Carbo- hydrates.	Cellulose.	Acids.
Apples .		82.5	0.4	12.5	2.7	1.0
Apricots .		85.0	I·I	12.4		I-O
Bananas .	.	74.0	1.5	22.9	0.2	
Blackberries		88.9	0.9	2.3	5.2	
Cherries .		84.0	0.8	10.0	3.8	I.O
Cranberries		86-5	0.5	3.9	6.2	2.0
Currants .	.	85-0	0.4	7.9	4.6	I .4
Figs, dried .		20.0	5.5	62.8	7.3	1.2
Gooseberries		86.0	0.4	8.9	2.7	2.5
Grapes .		79.0	I.O	15.5	2.5	0.5
Lemons .		89.3	IgO	8.3		
Nectarines .	.	82.9	0.6	15.9		
Oranges .		86.7	0.9	8.7	1.5	1.0
Peaches .		88.8	0.5	5.8	3.4	0.7
Pears		83.9	0.4	11.5	3.1	O.I
Pineapples .		89.3	0.4	9.7		
Plums .		78.4	I-0	14.8	4.3	I-O
Prunes, dried		26.4	2.4	66.2		2.7
Raspberries		84.4	I.O	5.2	7.4	1.4
Strawberries		39·I	1.0	6.3	2.2	1.0

In the following table there are given the proportions between acid, sugar, and pectin in some common fruits :--

		Acid.	Sugar.	Pectin.
Apples .		I	11.2	5.6 6.1
Apricots .		1	I.7	6.1
Blackberries		I	3.7	1.2
Currants .	. 1	I	3.0	0-I
Gooseberries		I	4.9	0.8
Grapes .		I	20.2	2-0
Peaches .		I	2.3	11.9
Plums .	.	I	1.6	3.1
Prunes .		I	7.0	4.4
Raspberries		I	2.7	I-0
Strawberries		T	4.4	0.1

When to eat Fruit.—The laxative effects of fruit are most obtained if the fruit be taken alone the first thing in the morning on an empty stomach, half an hour before breakfast, with a little water.

USES OF FRUIT

The Uses of Fruits are as follows:—To supply nourishment—the greatest amount is contained in the banana, date, fig, prune, and grape, this being due to the large proportion of sugar which they contain.

They are thirst-quenchers, and supply water, the most watery fruits being melons, oranges, lemons, limes, and grapes.

They possess well-marked antiscorbutic properties, especially those which have an abundant supply of potash salts as well as lime and magnesia— e_{g} , apples, lemons, limes, and oranges. There is also a diuretic influence, partly due to the water, but chiefly to the organic acids and salts, which stimulate the circulation and also probably the activity of the renal epithelium.

The acidity of the urine is lessened or even made alkaline by the ingestion of fruit, the alkaline salts are broken up in the blood or tissue, and re-formed into alkaline carbonate and as such are excreted. Their laxative action is due to the cellulose and seed, and to the special influence of their organic ingredients : the best fruits to attack constipation are fresh apples, figs, oranges, grape fruit, prunes, and peaches.

Their *digestibility* depends on the fruit, its ripeness, freshness, and the personal idiosyncrasy of the consumer. The most easily digested are grapes, oranges, grape fruit, lemons, cooked apples, figs, peaches. Somewhat less digestible are water-melons, prunes, pears, apricots, bananas, raspberries, currants, pineapples. The best for invalids are juice of lemons, oranges, baked apples, pulped stewed prunes grapes, and pineapple juice.

Preserving and Cooking of Fruits. — This is most commonly done by drying, or by making jam, just before they are fully ripe. Dried fruits are more nourishing, but less digestible. Of these mention may be made of currants and citrons; figs, prunes, raisins, sultanas, and dates contain much nourishment; all are preserved in their own sugar (glucose).

Evaporated apples, pears, peaches are preserved by the evaporation of the excess of water which they contain.

When dried fruits have become too hard they can be softened by pouring boiling-water over them and allowing

them to soak for a few hours. Stewed fruits are much used; the cooking sterilises and softens the fruit.

Fruits are made into jams and jellies. The fruit is boiled with equal weight of sugar in the making of jams, and in the making of jellies 14 oz. to I lb. are allowed for each pint of juice. If the cooking is carried out successfully the jelly and jam should stiffen from the pectose present. These conserves are good for children, satisfying the natural craving of children for sweets. They are wholesome, and their flavour may encourage the eating of more nutritious but less agreeable flavoured food, such as rice, semolina, etc.

Fruit syrups are made with about half as much sugar as fruit juice.

Fruit soups are common in Germany, and are prescribed in fevers when there is no diarrhœa. Bauer recommends soups "made by boiling fresh or dried fruits with water, with or without sugar, lemon peel, and freed from all solid residue by pressure."

When fruits are exposed to the sun and to considerable changes in temperature, they are liable to decompose and undergo fermentative changes which make them injurious to health. Insufficiently ripe, or over-ripe, soft, decomposing fruits are certain to cause diarrhœa, colicky pains, cramp, and sometimes nausea and vomiting. Gastritis may be induced in young people by indulgence in unripe apples, pears, cherries. This condition is best treated by a dose of castor oil to remove the irritating matter in the intestines.

GROUP I.—*Apple, Pear, Quince.*—Good apples are a wholesome fruit. They are useful for their antiscorbutic and also for their laxative properties. They should be given to invalids only when cooked. When well masticated they are one of the best forms of fruits for children, being specially valuable for cleansing the teeth. They are better avoided by the diabetic. Crab apples are used to make a jelly, with a distinctive sweet acid taste and beautiful colour.

Pears and quinces are less digestible than apples, and should not be given to invalids.

Guavas are a wholesome and nutritious fruit. There are many varieties. In the tropics they are used largely, and

FRUITS

they are imported into this country in the form of a table jelly.

GROUP II.-Orange, Lemon, Lime, and Grape Fruit.-Oranges and other members of this family are specially rich in free citric acid, and their chief value in therapeutics lies in their well-known antiscorbutic properties. Sweet oranges are eaten raw. Bitter oranges are used for making marmalade. When oranges or lemons are wanted for flavouring, as in Russian tea or lemonade, the juice alone should be Orange juice is laxative, especially for infants. used. Small unripe oranges, known as orange-berries, are used in making curacao. Lemon juice is useful in cleansing the tongue and assuaging the thirst in fevers. It is also of value for imparting flavour to otherwise tasteless foods, such as rice or barley water. (For Lemonade drinks, see p. 276.) Lime juice, sweetened and unsweetened, is used largely as a beverage, especially in warm weather The shaddock and grape fruit are useful for their laxative and slightly diuretic properties, when taken early in the morning. The somewhat bitter taste may be disguised by the addition of sugar and a little brandy.

GROUP III., Stone Fruits.—Plum, Sloe, Damson, Greengage, Bullace, Peach, Apricot, Cherry, Olive, Date, and Prune. —Damsons, greengages, bullaces, and sloes may be regarded as varieties of the plum. Plums are a wholesome fruit when wholly ripe and not over-ripe. If consumed in the over-ripe or unripe state they are very liable to induce colic, diarrhœa, and other evidences of gastro-intestinal derangement. A special variety of plum forms, when dried, the medicinal prune. Common prunes are dried plums, and are largely used in desserts; they are useful for constipation. The ratio of sugar to free acid in plums is low, I-6: I, but in damsons it is higher, 7: I.

Peaches, apricots, and nectarines do not contain so much sugar as apples and some other fruits, and are useful in diabetes. Peaches contain less than 2 per cent. of sugar. These fruits do not keep well; their juice has a distinctly laxative action in many subjects. Cherries, in this country, are eaten fresh, stewed in tarts, or preserved. Cherry brandy is made by mixing brandy with cherry juice. Maraschino is

similarly prepared, specially fine sugar being employed in its preparation.

Dates are the fruit of the date palm. They rank in nutritious value with grapes; dried dates contain from 50 to 60 per cent of sugar and allied substances. The fruit is eaten fresh or dried, and in the latter state is made into flour. It forms a staple article of diet to the Egyptians. Figs, though hardly a stone fruit, may conveniently be referred to here, since they rank with dates in nutritive properties. Dried figs are a highly nutritious carbohydrate food, containing from 50 to 60 per cent. of carbohydrate and 3 to 4 per cent. of protein.

Olives are little used in dietetics except as appetisers. The taste is an acquired one. Olive oil is largely used as a salad dressing.

GROUP IV., Acid Fruits.—Grape, Gooseberry, Currant, Cranberry, etc.—Grapes are specially rich in sugar, in this respect resembling dates. The amount of sugar present is always high, and ranges from 10 to 30 per cent.; the ratio of sugar and acid in good grapes being 25:1; and in slightly sour grapes, IO:1. The acid in grapes is mainly tartaric acid, combined with potash, lime, and magnesium. Grapes have laxative properties. The "grape cure" is sometimes employed for constipation and obesity (see p. 538). Raisins are dried grapes, and are prepared in two ways, the finest—Muscatels—being dried on the growing plant; other varieties—Uxias—being dried after collection.

Currants, raspberries, barberries, gooseberries, cranberries, blackberries, mulberries, all contain considerable free acid. The ratio of sugar and acid is, as a rule, about 4 : I, and they are therefore eaten with sugar. They are used to make refreshing beverages, or to make jelly or jam.

These may be usefully employed, especially in the feeding of children. The fruits in the following section also come into the category of acid fruits.

GROUP V., Fleshy Fruits.—Strawberry, Raspberry, Blackberry, Mulberry.—The ratio of sugar and free acid in strawberries ranges from 2 to I up to 7 to I in the pineapple

BANANA, PINEAPPLE-NUTS

strawberry. They are rich in potash and soda salts. When taken in moderation, they are a wholesome and very agreeable food. Many people have an idiosyncrasy against them, manifested by the development of urticaria or gastrointestinal trouble. Gouty subjects should partake very sparingly. Strawberries have special value in the treatment of sprue (see p. 369).

GROUP VI.—*Banana, Pineapple.*—Bananas are very rich in carbohydrate, and for a fruit contain also a high proportion of protein. A diet consisting solely of this fruit will maintain life for long periods. In its ordinary form, however, it is too bulky to serve as the staple constitutent of food. Dried bananas are now imported into this country, and form a pleasant, highly nutritious dessert food. Dried bananas are also ground into a meal or flour, which has valuable properties as a food. It can be made into a thin gruel or porridge, and when taken with cream is a very nutritious foodstuff. The cheapness of bananas is another point which adds greatly to their value as an important food. Torrefied bananas ground down make a coffee which is a wonderfully good substitute for ordinary coffee.

Pineapple is one of the less digestible fruits, on account of its fibrous nature. Its juice is pleasant and wholesome, and has the power of digesting protein. It enters into the composition of Mosquera's beef meal.

NUTS.

Nuts contain a large quantity of fat, protein, some starch, and very little water. The shell forms on the average about half the nut. Nuts are not easily digested, owing to the dense cellulose framework which surround the kernel of the nut. They can, however, be bought prepared (cleaned), and can be ground down; in both cases this renders them more easily digestible. Protoid nuts, prepared by Christian, are an excellent sample of a highly nutritious and easily digested food. Most of the nuts are eaten raw, but chestnuts and cocoa-nuts, almonds and walnuts are used also in confectionery. For some specially prepared nut preparations and butters, see Vegetarian Cookery, p. 522.

The composition of the common nuts is given in the following table. Their very high proportion of fat and proteins make them a very valuable foodstuff if carefully employed.

			Edible	Con	parative V	alue of	Edible Porti	on.
		Refuse.	Portion.	Water.	Protein.	Fat.	Carbo- hydrates.	Asb.
Almonds .	,	64.8	35.2	4.8	21-0	54.9	17.3	2-0
Brazil Nuts .		49.6	50.4	5.3	170	66.8	7.0	3.9
Filberts .		52·I	47.9	3.7	15.6	65.3	13.0	2.4
Hickory Nuts		62.2	37.8	3.7	15.4	67.4	II.4	2.1
Pecan Nuts .		53.2	46.8	3.0	II.O	71.2	13.3	1.5
Chestnuts .		16.0	84.0	45.0	6.2	5.4	42.I	1.3
Walnuts, English	1.	58.0	42.0	2.8	16.7	64.4	14.8	1.3
Letchi		41.6	58.4	17.9	4.9	0.2	77.5	1.5

Composition of Nuts.

Almonds (sweet and bitter) contain a large amount of fat and protein, but no starch and very little sugar. The small proportion of sugar makes them of great use in the treatment of diabetes. They are ground and made into almond cakes and biscuits. Salted almonds are eaten with dinner as an aid to digestion. Macaroons are a pleasant form of cake, composed of almonds and sugar. The bitter almonds contain hydrocyanic acid, and are only used medicinally.

Walnuts contain a large proportion of protein and fats; eaten freely between meals, they sometime have a very laxative effect. They are usually eaten ripe and dry with dessert; the unripe fruit is made into walnut ketchup. The walnuts are taken before the shell has hardened; they are beaten to a pulp and the juice separated by straining; salt and vinegar are added, also spices, and after considerable boiling down the ketchup is bottled and may be kept for years. The green walnut is used as a salad in France, mixed with onion, vinegar, salt, and pepper.

Chestnuts contain a small amount of oil and a large amount of carbohydrates. In Italy they form a valuable adjunct to the food supply. They may be boiled, roasted, or ground. When mixed with flavourings and maize meal, they form polenta. Flat cakes are made from chestnut flour and water, and baked between flat stones. The meal may be used for soups, puddings, and as the basis of the stuffing of poultry.

FUNGI

Brazil nuts, pecan nuts, beech nuts, hazel nuts, hickory nuts, pine kernels, filberts, all contain much oil, and are imported in enormous quantities from Spain for the sake of their oil. Barcelona nuts are kiln dried before export, and keep indefinitely; if hazel nuts or their cultivated varieties, cobs and filberts, are not dried, they lose their flavour unless kept in airtight vessels. Butternuts easily become rancid after being shelled.

Gocoa-nuts are very indigestible even when thoroughly desiccated and grated. The nuts are eaten both ripe and unripe by the natives of the tropics, and the juice (cocoa-nut milk) is drawn out and drunk. They contain fully 70 per cent of cocoa-nut oil or cocoa-butter, which is used as a food or for lighting and lubricating purposes. The butter is suitable for cooking, and can be used instead of margarine. *Acorns* are used as food in some countries. They are used like chestnuts, and like them contain starch. They are described as a very good fruit, savoury to the taste and healthful to the body.

Pistachio, a nut native to Syria, has a green-coloured kernel; it is much used on account of this for confectionery and for ices.

FUNGI.

Fungi are largely employed as food in Southern Europe. They are eaten raw. They are also dried or preserved by cooking in vinegar, brine, or olive oil, which takes away the characteristic acrid taste of some of them. They are fairly rich in nitrogenous matter, but experimental observations have shown that this is imperfectly absorbed. They also contain fat, sugar (mannite and dextrose), fungic acid, and an acrid ingredient. They are used in this country chiefly for their flavour, and also for pickling and making ketchup.

A good brief description of the poisonous fungi is given by Knight as follows:—

Poisonous fungi are comparatively few, but as they closely resemble the edible forms, some distinctions must be observed. The common notion that poisonous fungi might be detected by discolouring a silver spoon, owing to the presence in them of sulphur compounds, is unreliable. The poisonous varieties are recognised generally by their high colour, scaly or spotted

н

surface, and flesh either tough or watery. They usually grow in clusters upon wet or shady ground. On bruising they show a play of colours and yield a pungent milk, while their taste is bitter or burning the throat; on drying they become bluish. The poisonous matters in these belong to the class of narcotico-irritants, and cases of poisoning are best treated by the free use of emetics and castor oil. Edible fungi, on the other hand, are seldom high-coloured, scaly, or spotted, but are generally red or brownish. They break with a brittle fracture, retain their colour on drying, and grow best upon open, dry pastures. They have an agreeable smell and taste, but in some species any acrid taste may be dissipated by heat.

The chief edible fungi are the common *mushroom* generally used for making savouries and ketchup. The latter is made from the common mushroom by breaking it into small pieces and mixing with salt, which reduces it to an almost liquid state, then straining and boiling down to half the bulk. Spices of different kinds are added, and occasionally wine.

Lichens.—Iceland moss is a lichen found in Arctic regions. It contains 70 to 80 per cent. of a starch (lichenin) which is not very easily digested. Its nutritive value is therefore of a low order.

Alge.—Irish or carrageen moss is a seaweed. The chief ingredients present is a vegetable jelly, the chemical composition of which is not fully known. It is specially noteworthy for the manufacture of a pleasant drink, made by adding cold water in the proportion of half an ounce of carrageen and 3 pints of water, then boiling and straining. It may be flavoured by spices if desired. If more carrageen is employed, the result is a mucilage which yields a jelly on boiling, which may be used as a nutritious and pleasant article of food which is fairly easily digested.

B. Roots and Tubers.

The roots and tubers used for food comprise the potato, turnip, carrot, parsnip, artichoke, onion, with the different plants yielding arrowroot, tapioca, and sago. The main nourishment of these plants is stored up almost entirely in the form of carbohydrates, chiefly starch. They contain very

POTATOES

little protein and fat, and are therefore vastly inferior in nutritive value to the cereals and pulses. Some of the members of this group contain vegetable acid chiefly combined with potash, and these salts give them their recognised antiscorbutic properties. A considerable amount of the salts, however, is usually lost in the process of cooking.

The potato is the most important member of this group. About 95 per cent. of the potato, consists of water and starch, the rest of the solids being made of fibre, sugar, vegetable jelly, and pectin. It is very poor in nitrogen, and contains practically no fat. The richness of the potato in starch-about 20 per cent.-is its most marked characteristic, starch being largely extracted from potatoes for commercial purposes. Of the total amount of nitrogen in potatoes only one-half is in the form of protein, the remaining half being in the form of ammonia compounds, e.g. asparagin, which are not available for food. Owing to this poverty in protein and fat, potatoes are not suitable as an exclusive food, but they are a valuable adjunct to other foods rich in nitrogen. In the process of cooking the albuminous juices are coagulated, the starch granules swell up and absorb the watery juices, and the potash assumes a mealy appearance. In this form it is easily digested. If the changes described do not take place, as happens with young potatoes, the potato has a more solid and waxy consistence, and in this form is much less digestible. As ordinarily cooked, some of the salts are lost, and to avoid this potatoes should be cooked in their jackets, or else steamed. The relatively large amount of alkaline salts in potatoes makes them specially useful in the treatment of scurvy.

The sweet potato is not used as an article of diet in this country, but is largely used in France, Spain, and the United States. It contains about 16 per cent. of starch, and 10 per cent. of sugar. It is too sweet to eat with meat as a vegetable. It is a most wholesome article of diet.

The yam is a tuber of a tropical climbing plant. It contains much starch. When cooked it becomes mealy and like the potato in flavour.

Beetroot.-Beet contains 80 to 90 per cent. of starch and

sugar, and is one of the chief sources of cane sugar. Young beets are eaten boiled, and served with salad or eaten with vinegar.

The turnip.— The nutritive value of the turnip is very small. It contains about 91 per cent. of water, and 5 to 6 per cent. of carbohydrates, chiefly in the form of pectin bodies, and about 1 per cent. of nitrogenous substances, most of this being in non-albuminoid form. Turnips have a marked tendency to cause flatulence.

Carrots are more nutritious than turnips, having about 8 to 10 per cent. of carbohydrates, chiefly in the form of sugar. They are not readily digested nor easily absorbed.

Parsnips closely resemble carrots in composition. They are rich in starch and sugar, the latter being largely lost in the process of cooking.

Jerusalem artichoke is a tuber. Like turnips, it contains no starch, but is rich in carbohydrates, chiefly a variety of sugar belonging to the gummy series. It has a sweet taste, and remains watery after cooking. It is of no great importance as a food, but is of value for making good soups and sauces.

Onions are of value both as flavouring agents and as vegetables. They impart a strong typical odour to the breath, due to the presence of a pungent oil. The large Spanish onions are used as food. They have a moderate laxative action, due to their richness in cellulose.

Arrowroot is derived from the tuber of a West Indian plant (Maranta arundinacea). The roots are dried and pulverised to a fine starchy flour, which consists of practically pure starch, with 15 to 20 per cent. of water. Its quality is judged by its whiteness, and by the ease from which there is made from it a firm, transparent, pleasant-tasting jelly, which remains firm and of good taste for three to four days.

It is easily digested and very completely absorbed, and is therefore of special value in the treatment of diarrhœa and some gastro-intestinal derangements. In cases where there is difficulty in digesting starches or sugars, arrowroot is an unsuitable food. It is also used to thicken clear meat soups and extracts.

Tapioca.-Tapioca is also a pure starch obtained from

GREEN VEGETABLES

the tuber of *Manihot utilissima*, cultivated in South America. Its grains are small. It contains over 85 per cent. of starch. It is not quite so easily digested and absorbed as arrowroot. It is useful for adding to soups, and for making into pudding with milk.

Sago is another starch obtained from the pith of the stems of several species of palm. In its composition and uses it is similar to tapioca.

C. Stems and Leaves-Green Vegetables.

Green vegetables are even less nutritious than roots, and are chiefly valued for their mineral salts, especially salts of potassium, and as a source of ballast, their indigestible residue stimulating intestinal movements. These vegetables contain about 90 per cent. of water and only from $1\frac{1}{2}$ to 3 per cent. of nitrogenous matter, probably only half of this consisting of protein (see table). In addition they contain cellulose in large amount, chlorophyll, sugars, gum, pectin, and sometimes traces of fat.

		Edible Portion.								
		Water.	Protein.	Fat.	Carbo- hydrates.	Calories per lb.				
Cabbage .		77.7	I-4	0+2	4.8	115				
Celery .	.	75.6	0.9	O.I	2.6	65				
Cucumber		81.1	0.7	0.2	2.6	65 65 65				
Lettuce .	.	80.5	I.O	0.2	2.5	65				
Onions .		78.9	I-4	0.3	8.9	190				
Rhubarb .		56-6	0.4	0.4	2.2	60				
Spinach .		92.3	2.I	0.3	3.2	95				
Squash .		44.2	0.7	0.2	4.5	IOO				
Tomatoes	.	94.3	0.9	0.4	3.9	100				

Composition of Vegetables.

The young vegetable has a bitter flavour and is more digestible than an old one. As age advances they become tough and stringy from the increase in cellulose. Their digestibility is increased by careful cultivation in suitable soil. They should be eaten fresh, for owing to the large quantity of water which they hold, they soon dry when stored, and so loose their freshness. Celery and winter cabbage are exceptions, as they may be kept for weeks. Before use they should be carefully cleaned, not only by removal of dead and

decaying parts, but by careful washing and soaking in salt and water: the latter to kill any embryos of tapeworms, etc.

Vegetables as a whole are not very easily digested, on account of the large amount of cellulose. In the process of cooking, vegetables gain much water and lose some of the carbohydrates and proteins, and much of their salts. As the nutritive value and digestibility of vegetables depend largely on their careful cooking, and special attention should be directed to this, a short account of the best methods of preparation is given later (p. 122).

The Cruciferæ tribe of green vegetable, to which the cabbage and its varieties belong, furnish a large proportion of the vegetables for table use.

Cabbages.— There are many varieties, but they all contain a large quantity of sulphur, which tends to cause flatulence, hence they are not suitable for invalids. When fresh and tender, cabbage is a wholesome food for the healthy, and has decided antiscorbutic properties. When young, they can be eaten raw with vinegar. They may be used in broth, or boiled and made into a purée.

Cauliflower is the flower of a variety of cabbage grown large and tender by cultivation. It is one of the most easily digested green vegetables. It is boiled and eaten with white sauce or cheese sauce; or if shredded down and dressed with vinegar and oil, it can be added to salad, and it is also used as a pickle. Broccoli is a variety of cauliflower, but inferior in flavour.

"*Greens*" or *Kale* have open heads of leaves. German greens are the most delicate. They should be boiled and mashed like cabbage.

Seakale are the tender young sprouts of the sea cabbage grown in the dark, so that there is no chlorophyll. The presence of the green colouring matter gives a disagreeable acrid taste. When properly cultivated they are as easy to digest as the cauliflower.

Brussels sprouts are clusters of leaves resembling miniature cabbages growing in the axils of the main leaves. They are very nice when thoroughly cooked.

Savoy is another variety of cabbage.

Sauerkraut, a German dish. The leaves of the white

CELERY, ASPARAGUS, SPINACH

cabbage, when fully grown, are taken out, layers of salt laid between them and pressed; this bruises the leaves and squeezes out the juice; it is then set aside until fermentation commences. It is generally eaten boiled, like fresh cabbage.

Celery is much cultivated for the blanched leaf-stalks or for the root. It is eaten raw, alone or in salad. It may be cooked in milk and used as a vegetable, or used in the flavouring of soup. It can also be made into a purée, and used as celery cream.

It is not easily digested, but its aromatic flavour makes it very popular. Celery salt and celery seeds are much used as flavourings. It has a great reputation for rheumatism; the reason for this is not quite clear.

Green artichoke.—A cultivated thistle. The heads are cut before they expand. They are either boiled or eaten raw with salt and pepper. The vegetable contains tannin, and is easily digested, but has a curious flavour and is not in common use.

Asparagus is considered a great delicacy, and was even cultivated by the Romans. There are two varieties, white and green—the green is probably the finest. This vegetable possesses a very delicate flavour, and is much appreciated by invalids. The seeds are sometimes used on the Continent instead of coffee. The ingestion of asparagus has a diuretic effect, largely increasing the quantity and imparting a strong and disagreeable odour to the urine; it appears within one hour after it is eaten, and may persist from twelve to twenty hours. It is due to a sulphur product, a methyl mercaptan which is formed in the intestine during digestion and is excreted by the urine.

Spinach is a favourite vegetable, but contains no nutriment. It is used for improving the complexion, and it is certainly of benefit in relieving chronic constipation. If the leaves are young and tender, and if they are cooked until they are quite soft and then rubbed through a sieve, it is a very easily digested vegetable.

"Beet tops" turnip tops, and dandelion leaves can all be used in the same way as spinach.

Salad vegetables (lettuce, endive, cress, green peppers, mint, tarragon, parsley, chevril, borage, chive, horse-radish, etc.). This

is a group of vegetables, lettuce being the chief type, the leaves of which are eaten raw. These are not very easily digested, they are cooling, antiscorbutic, nutritious, and gently laxative. They furnish a pleasant variety during a meal. They are usually eaten with oil and vinegar or some other salad dressing. Some of these salad vegetables are used for pickles and relishes as well as for salad. They stimulate the digestive secretions and give a fillip to the appetite.

Onion family are all nutritious—containing a quantity of nitrogenous materials and sugar in the colloid form as well as a pungent oil rich in sulphur, to which they owe their pungency and smell. The parts used are the bulb, young leaves, and seedlings.

Onions when scalded, *i.e.*, covered with boiling-water and a pinch of salt, are not nearly so strong in flavour as unscalded ones. Boiling makes them much milder in taste than when raw. Onions are valuable as blood-purifier. They are edible as fresh vegetables, *e.g.*, spring onions in salads, and after long keeping are useful as flavouring agent for salads, stews, and soup, etc. There are a good many varieties.

The onion proper is of two sizes: the strong, small, onion largely used for flavouring; and the Spanish onion, much milder in flavour. Syboes are the young seedlings, and much esteemed for soups and stews. Shallot or eschalot is a delicate onion with a strong taste, but wanting the pungent smell of onion. Chives, a smaller variety, where the leaves and bulb are both used. The Welsh onion or cibot is larger than the chive, and is also valued for its tender leaves. Leek belongs to the same class, and the leaves and bulb are also both used.

All onions impart a strong typical odour to the breath. It appears in two or three hours, and may persist for twentyfour hours or more. This is due to volatile substance absorbed by the blood from the digestive tract and excreted by the lungs.

Garlic belongs to the onion family, but instead of having a bulb it is composed of small bulbs known as "cloves." In Spain it forms part of every dish, and is very nutritious. Used as a condiment, it is stimulant and tonic and aids digestion. Garlic odour is due to oil of garlic, which is a sulphide of allyl, found also in watercress and radishes.

RHUBARB, TOMATO, VEGETABLE MARROW 121

Rhubarb is composed of the stems of the leaves, and is used more as a dessert, being eaten with sugar and cream. Its flavour is tart; cooking renders it soft and easily digested. It tends to produce calcium oxalate in the urine when eaten to excess, and it is not good for gouty and rheumatic people.

Tomato, although a fruit, is generally used as a vegetable. It is becoming very much appreciated. It may be eaten raw with green salad vegetables, or alone with pepper and salt; it can be baked, fried, stuffed, and used in innumerable ways. The skin should be avoided, the pulp only being eaten. As a flavouring agent, such as tomato sauce, tomato ketchup, tomato beans, an enormous amount of tomatoes are canned every year; they retain more of their original flavour than do most other vegetables treated in this way.

Egg plant is allied to the tomato, but contains many seeds and is not so easily digested.

Vegetable marrow is the best-known member of the gourd family in the British Isles. The pumpkin is a large-sized variety, and so is the squash. Marrow is a succulent whole-some vegetable with an agreeable flavour. It may be baked, boiled, or stuffed, or made into preserves. It is an easily digested vegetable.

Cucumbers are mainly eaten raw, they are generally used in salad. Immature young cucumbers are pickled as gherkins. Cucumber may be cooked and served in the same way as vegetable marrow, and is then easily digested.

Melon is more of a fruit, but belongs also to the cucumber family. It is more a drink than a food, since the solids only amount to 5 per cent. The juice of the water-melon makes an agreeable cooling drink. Melons are eaten raw either with sugar or with ginger and pepper. The seeds of the Indian melon (*kaukoor*) contain a great deal of starch and vegetable fat; they are ground into meal.

In health, vegetables, and especially green vegetables, should enter into the daily dietary, as their richness in alkaline salts makes them a useful food, and at the same time gives them valuable antiscorbutic properties. As has been indicated, their nutritive value is very low. Their relative indigestibility, on account of the large amount of cellulose

present, and liability of the latter to undergo abnormal fermentation, restricts their value as a food for invalids.

The following are a few good methods of preparing vegetables for those with weak digestion :---

Spinach.

One of the most easily digested vegetables if properly cooked. The preliminary difficulty in thoroughly cleaning spinach and the removing of the tough stalks are the two important points in its preparation. It also reduces enormously in cooking, and I lb. will make a very small dish. Double the leaves lengthways and strip off the stalks, then wash the spinach thoroughly in several waters until all the grit is removed ; place it in a saucepan without any water except that which adheres to the leaves, sprinkle it with salt, and put the lid on the pan. Spinach is the only green vegetable which is cooked with the lid on the pan, as no water is used. Were the lid off, the spinach might burn from evaporation. Cook until it is quite tender for twenty or thirty minutes, stirring it occasionally with a spoon. When ready, drain off the water in a fine wire sieve with a basin below, then remove the basin and rub the spinach through the sieve on to a plate. Scrape the sieve well beneath. Return the spinach to a saucepan with a small piece of butter, pepper and salt, stir over the fire until thoroughly hot, add a squeeze of lemon juice or a little cream. This can be eaten with small pieces of toast or fried bread. If served with a poached egg upon it, it forms a very light and easily digested dish.

Boiled Lettuce.

Wash a couple of lettuces thoroughly, and remove any discoloured leaves, or let them lie in water for a short time. Drain the water off and put them in a pan of boiling water and a little salt. Boil quickly for about twenty minutes, when they should be quite tender. Keep the lid off the pan. Remove any scum that rises. When cooked, drain, and chop up the leaves on a board. Return to the saucepan with a small piece of butter, pepper, and more salt if required.

Tomatoes.

These have most flavour when baked, but can be boiled or stewed. Wipe them first and remove the stalks. Put them on a greased baking tin or fireproof dish, a little pepper and salt, and cover with a piece of greased kitchen paper. Bake for ten minutes until they feel soft; lift on to a clean bot dish, and serve.

Steamed Asparagus.

Trim the asparagus, and steam by putting it in a jam-pot nearly filled with boiling water, placed in a large saucepan half-full of boiling water and lightly covered. The asparagus will take nearly an hour to

PREPARATION OF VEGETABLES

cook in this manner. Serve with a sauce made of I ounce of melted butter, I tablespoonful of cream, the yolk of an egg, and 5 drops of lemon juice. Stir the mixture for a few minutes over the fire until thoroughly warmed.

Celery, Seakale, Young Leeks.

For celery, choose it when fresh and crisp. Remove the coarse outside leaves, as they can be used for flavouring. Put away the root, separate the stalks, wash and brush them well in cold water, and scrape off any brown or discoloured parts with a knife; cut the stalks equal length, tie them together with tape (string would cut through), and throw them into a basin of clean water, and allow to soak in this for a few moments before cooking.

To cook all these vegetables :--

Place in a saucepan of freshly boiling mixture of equal parts of milk and water and a little salt. Boil with the lid off for about half an hour, when they will be quite tender. Drain well, remove the tape, and serve on a small piece of toast. This is not meant to be eaten, but it is for the purpose of more thoroughly drawing the moisture from the vegetables. All these vegetables can be served with a little well-made white sauce poured round them. If improperly made this sauce is a compound of uncooked flour and milk, and is indigestible.

White Sauce.

 $\frac{1}{4}$ ounce butter. $\frac{1}{4}$ ounce flour. I gill of milk or white meat stock. Squeeze lemon juice.

Pinch of salt.

Take a small lined saucepan; rinse it out first with cold water to prevent the sauce sticking to the foot of it, and melt in it the butter over the fire, being careful it does not brown. Then add the flour, and mix with a wooden spoon until smooth; cook it for a minute or two over the fire to give it a glossy appearance. Draw the pan to the side of the fire, add the milk or stock, and then stir constantly over the fire until boiling. Boil for two or three minutes in order to thoroughly cook the flour, and season to taste.

Cauliflower.

Select a young cauliflower with a firm close head. Trim off the thick part of the stalk and nearly all the leaves. Split the stalk, so that the water may get in and cook it well. Wash in cold water, and let it lie in fresh water and I teaspoonful vinegar to draw out any insects. Have on the fire a deep saucepan three-quarters full of briskly boiling water, add salt to it, and put the cauliflower in head downwards. Let it boil from twenty minutes to half an hour, until the flower feels tender but not broken up. When ready, lift it out and drain for a minute or two on a sieve, and then serve with white sauce or white sauce and grated Parmesan cheese.

Onions.

Spanish onions are by far the best for eating as a dish, the flavour not being so pungent. When onions are plain *boiled* they are best served on dry toast without any sauce. A large Spanish onion takes about three hours' boiling to become tender. To *bake* onions, the onion should be partly boiled, and then placed on a baking tin with a little butter and basted occasionally. When finished they should be of a nice brown colour. If softened by two hours' boiling, one hour in the oven will be sufficient. To stew, place a large Spanish onion in a saucer at the bottom of the saucepan, and put sufficient equal parts of milk and water to reach the edge of the saucer. Keep the lid of the saucepan tightly closed, and let it steam about three and a half hours until quite tender. The water from the onion will prevent the necessity of adding fresh water.

Vegetable Marrow.

Wash the marrow, cut it in quarters, remove the seeds, and peel it very thinly. If large, cut it into neat-sized pieces and throw them into cold water until wanted. Place the marrow into a saucepan of salted water (r dessertspoonful of salt to the quart). Boil gently with the lid on the pan for half an hour or more until the marrow feels tender when pierced with a fork. Drain well in a colander, and serve in a hot vegetable dish with white sauce poured over it. The marrow may be boiled in milk, the milk afterwards used for making the sauce.

CHAPTER VII

MINERAL CONSTITUENTS OF FOOD-FOOD ACCESSORIES

					1	PAGE								PAGE
Their impo	rtance	in :	nutriti	ion		125	The	acidi	ty	and	alkal	inity	of	
Calcium, se	odium	, po	tassiu	m, i	ron,		f	loods	٠.					127
etc.						126	Food	acces	sori	es .				127

MINERAL salts are of very great importance in nutrition. This will readily be understood if we bear in mind that analysis of the tissues yields 5 per cent. of ash. Death occurs in a few weeks if salts are cut out of the diet. The two most important salts are calcium phosphate, which enters largely into the composition of bones, and sodium chloride, which occurs in all the tissues and fluids of the body. Mineral substances are of great value as tissue-builders, and indirectly are sources of energy. We have no very precise knowledge as to the exact amount required daily, but we know that an ordinary mixed diet contains sufficient for the body requirements. Salts enter the blood in organic combination, and much importance attaches to the special form in which the different mineral substances are combined with the other food constituents. They pass into the blood as a rule unchanged by digestion. The chief mineral constituents are calcium, sodium, potassium, magnesium, and iron; phosphorus, chlorine, and sulphur; traces of silica, iodine, fluorine.

The chief uses of the salts may be summarised as follows:---

- I. They enter into the composition of the tissues, *e.g.* the bones and teeth.
- They subserve special functions, such as the iron in hæmoglobin, calcium in coagulation of the blood, and 125

MINERAL CONSTITUENTS OF FOOD

sodium chloride in the production of hydrochloric acid in gastric digestion.

3. They exercise a powerful influence on the chemical composition of the blood, this being effected by their influence on processes of secretion and excretion.

4. They control the rate of absorption by osmosis.

The order in which foods stand as regards richness in salts is as follows :---

(I) Pulses and cereals rank first; (2) vegetables; (3) meat comes next; and (4) fruits and nuts contain the least amount of salts.

Calcium. — Foods rich in lime are milk, eggs, cereals (especially rice), vegetables (especially asparagus and spinach), and drinking-water, when that is of the hard variety. Foods poor in lime are meat, fish, potatoes, and fruits. An adequate supply of foods rich in lime is essential, and more especially during the growing period. Deficiency of lime leads to softness of the bones, and changes of a rachitic-like nature. Excess of lime salts in the diet is supposed to predispose to renal and vesical calculi. Reference may here be made to oxalic acid, which is present in food as oxalate of lime. It occurs specially in tea, coffee, rhubarb, spinach, and pepper. Cereal foods contain little; this knowledge is of value in the treatment of calculus.

Sodium and Potassium.-Salts of sodium are specially required for the fluids of the body, salts of potassium for the cellular constituents, notably the red-blood corpuscles and muscles. Vegetable foods are, as a rule, rich in potassium salts; animal foods, on the other hand, have a larger proportion of sodium salts. Green vegetables and fruits are the chief sources of these salts, these foods being valuable on account of their containing vegetable acids with which the minerals are combined, the presence of the salts tending to maintain a proper degree of alkalinity of the blood. A deficiency of alkaline salts in foods leads to scurvy. Sodium chloride is the most important salt. It supplies chlorine for the production of the hydrochloric acid of the gastric juice, it stimulates appetite, it promotes renal secretion, and it induces thirst, which is of value in encouraging the drinking of fluid. On an average more than 10 grammes are taken in the daily

SODIUM CHLORIDE, IRON, PHOSPHORUS 127

dietary, this representing an amount which is far in excess of the actual body requirements. This excess of salt above the real requirements is more particularly observed in people who live largely on vegetarian foods. There is an ample supply of salt in a mixed diet without adding salt as an extra. There is no certain evidence that the excess of salt ordinarily taken is on the one hand of special value, or on the other injurious. The therapeutic effects of a salt-free diet are described on p. 416.

Iron.—Beef, eggs, oatmeal, and lentils have a relatively large amount of iron; milk and its derivatives are poor in iron. A prolonged milk regime leads to anæmia in some people. Iron exists in food in organic combination. A knowledge of the amount of iron in the food is of little practical value, since we cannot influence the state of the blood as regards iron by that means alone. Iron is of value in chalybeate waters.

Phosphorus. — Meat and vegetables are rich in phosphorus. It occurs usually in organic form, and to a less extent in inorganic form as phosphates of the alkalis and earths. It is especially valuable for growing children.

Acidity and Alkalinity of Foods.

Foods may be classified according to the reaction of the ash left after incineration, into acid, neutral, or alkaline foods. Foods which give an acid reaction include meat, oats, barley, wheat, eggs, and rice; an alkaline reaction is given by milk, peas, and beans, potatoes, lemon and orange juice; animal fats and sugar have a neutral reaction. According to Wright, a deficiency of foods which yield an alkaline ash is a cause of scurvy.

Food Accessories.

-		PAGE		PAGE
Condiments		. 127	Ginger, cinnamon, etc	129
Vinegar, mustard, pe	pper	. 128	Aromatic herbs, curry, horse-radish	130

Condiments.

A large number of sapid substances are added to the foods to stimulate the saliva and gastric juices. They add flavour, and relieve the monotony of diet. MINERAL CONSTITUENTS OF FOOD

It is easy to fall into the habit of taking condiments to excess, especially vinegar, pickles, and strong curries. This is sometimes met with in the case of Anglo-Indians. If used in excess they may over-stimulate gastric secretion and derange the intestinal digestion.

Flavourings.

Those in common use are salt, vinegar, mustard, pepper.

Vinegar.-Among all the different condiments there is none so useful as vinegar. Its flavour is stimulating, and in addition vinegar has an important action in softening the fibres of hard meat and the cellulose of green vegetables hence it is eaten with lamb in the form of mint sauce, with salmon as vinegar sauce, and is also added to salads. Vinegar is acetic acid; it can be made from wine, beer, various fruits, and from the distillation of wood. Good French vinegar contains 5 per cent, of acetic acid. Genuine vinegar is produced by oxidation of alcohol by a fungus (Mycoderma aceti); wood vinegar is produced by the destructive distillation of wood, the product being often coloured by burnt sugar. This lacks the volatile ethers which characterise pure vinegar. Malt vinegar ought to be made from the fermentation of malt, but it is frequently made from dilute spirit got from sugar or molasses. Vinegar has also an antiseptic and preservative action-and it is largely used for pickling fish, ovsters, and vegetables.

Vinegar enters largely into sauces—Worcester sauce, Yorkshire relish, ketchup, etc. These are useful to give flavour to an insipid dish, or to add to soup. Taken in moderation they are harmless. For invalids for whom strong sauces are not desirable, a little harmless flavouring can be added to the food by boiling a few aromatic herbs, *e.g.*, parsley or mint with water, adding pepper and salt.

Mustard simply stimulates the salivary and gastric glands, and thus increases the digestive juices. Mustard owes its properties to an oil of mustard which is in combination with a nitrogenous ferment; from these, on the addition of water, the oil is gradually formed, hence mustard should be made freshly so as to secure the full flavour. It is used to

FLAVOURINGS

advantage in moderation in salad dressings and with cold meat. Mustard seeds ground would be unpalatable, hence the commercial article is always diluted with starch. Its use as a counter-irritant applied to the skin is well known, and a useful emetic can be readily prepared by adding a tablespoonful of mustard to a tumbler of lukewarm water.

Pepper occurs as peppercorns, the natural berries in their dried and shrivelled state; also as black pepper, where the whole berry is dried and ground for use. White pepper is made from the same berry, ground after the outer husk has been removed. The pungent property is due to a volatile oil containing peperine; this is more irritating than oil of mustard.

Cayenne pepper is made from the crushed pod of various species of capsicum. The red pods of the capsicum are used in pickles, and are called chilies. It is a strong irritant to both skin and mucous membrane. It is generally eaten with raw oysters and whitebait. It is used as a substitute for alcohol for dipsomaniacs, and is used as a tincture to relieve the drink craving.

Spices are solely of value in giving variety of taste to food. Tasteless farinaceous foods can be made attractive by spicing. The simplest flavourings are vanilla, ginger, and cinnamon, and these may be used for invalids and children.

Ginger is a rhizome or underground stem; it contains starch, which makes the substance a food as well as a condiment.

The rhizome is scraped and dried, and sold as "root ginger," or it is afterwards powdered and sold as powdered ginger. The young roots boiled and preserved in syrup constitute preserved ginger, or if the substance is boiled in sugar it becomes crystallised ginger. Ginger owes its properties to oil of ginger, from which the essence of ginger is made; this is much used in flavouring and in the making of ginger beer, syrup ginger, and aerated water. Homebrewed ginger beer is made from ginger roots, sugar, lemons, cream of tartar along with yeast, and bottled before fermentation is complete. Ginger wine is made like ginger beer, with the addition of spirit, and, like true wines, improves with

FLAVOURING SUBSTANCES

keeping. Its action may be described as stimulating and carminative.

Cinnamon.—An aromatic; it owes its properties to oil of cinnamon, which is got from the bark of a small tree. Its action is tonic, stomachic, and carminative; it is also a strong disinfectant and germicide. Its odour and flavour are delightful, and it is used medicinally and as a flavouring agent.

Nutmegs and mace are got from the same plant. Mace is the surrounding membrane of the nut. They are aromatic substances imparting a very characteristic flavour.

Cloves are flower buds of a plant taken and dried. About one-fifth or one-sixth of their weight consists of oil of cloves, and to this they owe their hot taste and characteristic smell.

Allspice.—Jamaica pepper, or pimento, is a fruit grown in the West Indies. The name comes from the aroma resembling a mixture of cloves, cinnamon, or nutmeg. Like cloves, it is aromatic.

Caraway seeds are from an umbelliferous plant; they are carminatives and tonics. Oil of caraway is given for flatulence. They are used in confectionery and for flavouring cordials.

Coriander seeds are carminative and aromatic, and used in the same way as caraway seeds.

Vanilla is obtained from vanilla beans, the pods of an orchid grown in Mexico and other tropical regions. Its essence makes a very agreeable flavouring agent for puddings, custards, and ices. Its chief use is in the manufacture of chocolate.

Aromatic herbs are used for flavouring in various ways. These are: parsley, chopped and added to soup or sauce; mint, either spearmint, used in mint sauce, or peppermint, an aromatic carminative much used; thyme and marjoram, used for seasoning; sage, chiefly used in the stuffing of geese; dill, a member of the umbelliferæ—the leaves are used to flavour pickles, and the fruit made into dill water makes a favourite carminative for infants; fennel is another herb of the same family, used as a flavouring for salads and sauces.

Curry powders of various sorts are prepared by mixing

CURRY

strong aromatics and condiments with starchy substances. It owes its peculiar odour and bright colour to the presence of turmeric, a variety of ginger largely cultivated in the East Indies. Thorough cooking is absolutely necessary to develop the full flavour of the various ingredients in curry powder. Two recipes for curry powder may be given (Knight):—

		ι.						2.		
Turmeric po	wde			60	unces	Turmeric			5	ounces
Coriander se	eed	powd	ler	8	22	Coriander			3	33
Black peppe	r			4	**	Black pepp	er		I	39
Fenugreek				2	33	Ginger			I	39
Ginger .				2		Cayenne			I	33
Cayenne				12	33	Mustard			1	33
Cinnamon se	eeds			1	33	Mace .			I	dram
						Cinnamon			I	
						Cardamom			2	33

Horse-radish is a condiment which increases the saliva; may be eaten shredded down with meat or oyster, or made into a piquant sauce.

CHAPTER VIII

BEVERAGES-WATER-AERATED WATERS-TEA, ETC.-ALCOHOL

				1	PAGE				PAGE
Water					132	Cocoa .			. 138
Aerated					134	Chocolate			. 139
Tea			e		136	Alcohol			. 139
Coffee					137				

Water.—Water is indispensable to life. About twothirds of the total body-weight is composed of water, and water also enters largely into the composition of all foodstuffs. It is useful as a solvent, carrying nutrient material to the tissues and effete material to be eliminated by the kidneys and skin.

Daily requirements .- On an average, about 4 pints of water may be taken as the daily requirements of the tissues, of which about one-fourth is ordinarily taken in solid food. The best way of supplying water to the body is by drinking it in its pure state, when its useful solvent and eliminant properties can be fully utilised. The equivalent of the 4 pints ingested is excreted daily, 50 per cent. being voided in the urine, about 28 per cent, by the skin, 20 per cent, by the lungs, and 2 per cent, by the fæces. The amount of water required daily in fluid form varies with the amount of loss by the excretory organs, skin, kidneys, and lungs; and this in turn depends to an important extent on the outside temperature, on the amount of muscular activity, and on the nature of the food. In hot weather there is a free diaphoresis, and more fluid is called for ; whereas in cold weather the skin is less active, and less fluid is necessary. Active muscular exercise promotes diaphoresis and diuresis, hence

WATER-DRINKING

abundance of fluid is desirable. If the diet is a solid and dry one, and rich in nitrogen, more water is necessary, in order to eliminate the extra amount of urea and other nitrogenous products; whereas if vegetables and fresh fruits enter largely into the dietary, less water is required. Natural foods which are specially rich in water are milk and succulent fruits, such as grapes, oranges, melons, and plums; also vegetables, such as cucumbers, tomatoes, and salads. All vegetables contain more water than meats, and fresh fruits as a rule contain more water than vegetables.

The effects of drinking water on the tissues.—The ingestion, even of a large amount of water, has very little effect on the tissues other than of a temporary character, this being due to the remarkable tendency on the part of the blood to maintain equilibrium as regards its composition. After the ingestion of a large amount of water the blood is very temporarily diluted, the blood-pressure slightly raised, and, in proportion as the latter is present, there is a slightly increased activity of the heart muscle. These effects quickly subside, coincidently with the rapid withdrawal of the water from the tissues by means of the kidneys and skin. Metabolism of proteinis not notably affected.

Deficiency of water a common dietetic error.—One of the commonest dietetic errors is taking too little water. The important influence of water on nutrition is shown by a study of the influence of water starvation. Water starvation leads very speedily to the development of thirst, a dryness of the mucous membranes, constipation, defective absorption from the gastro-intestinal tract, with resulting impaired nutrition, emaciation, muscular weakness, convulsions, coma, and death. It is important to bear in mind that many patients are willing to take water in the form of a tablewater who will not readily take it in the form of ordinary drinking-water.

Drinking-waters are spoken of as hard and soft, according to the proportion of mineral matters present in the water. Hard water contains excess of lime salts, the drinking of which may induce constipation, indigestion, and disturbance of the general health. In some people the use of hard water in the cooking of food is sufficient to upset the general

health. By boiling the water, its hardness, which is due to the presence of earthy carbonates, is diminished, as the carbonic acid which assists in holding the carbonates in solution is driven off. Boiling is also the most effective way of ridding the water of organic impurities. Boiled water when cooled has an insipid taste, but this may be largely got rid of by subsequent aeration in a gazogene, or by simply shaking up the water with air in a stoppered bottle.

Water, then, is an indispensable beverage. It is absorbed quickly, and as rapidly eliminated. As a general rule, it may be said that at least $1\frac{1}{2}$ to 2 pints of pure water should be taken daily. This amount, it may be added, is considerably in excess of that taken by the average man. A useful method of prescribing water is to give a full tumblerful of hot or cold water on an empty stomach—

- (a) The first thing in the morning;
- (b) An hour before the midday meal; and
- (c) The last thing at night.

The addition of water to the dietary is a valuable therapeutic agent in many diseases. Special value attaches to its use in fevers, where it assists in eliminating the toxins by means of the kidneys and skin. Further reference to its use in disease will be found in the sections dealing with individual diseases.

Aerated and Mineral Waters.—Artificial aerated waters are made by charging water with carbonic acid gas at high pressure. The chief varieties of artificial aerated waters are as follows :—

- Aerated distilled water, e.g. Salutaris water. Here all the mineral substances have been removed by distillation prior to being charged with gas.
- 2. Ordinary water impregnated with carbonic acid gas.
- 3. Alkaline waters, such as soda, potash, or lithia water. These contain on an average about 5 to 10 grs. of alkaline salt to the bottle.
- 4. Seltzer water, an imitation of the natural mineral water of Seltzer (in Nassau). This contains common salt, bicarbonate of soda, carbonate of magnesia, and hydrochloric acid.

MINERAL WATERS

5. Sweetened waters, such as lemonade, ginger beer, ginger ale, and the like. It is important to note that these are very acid drinks, and also rich in sugar.

Natural Mineral Waters.—Mineral waters are frequently taken as substitutes for ordinary water. They differ from ordinary water in the greater amount of gaseous and solid matters they contain. The gaseous constituents are mainly carbonic acid gas, and in much lesser degrees sulphide of hydrogen; the solid constituents are salts of sodium, potassium, magnesium, aluminium, iron, iodine, bromine, chlorine, and sulphur. Some waters have a purgative action, others a laxative, and others a diuretic effect, according to their composition. For ordinary table use a water must not contain more than I per cent. of mineral matter, otherwise the specific effect of the saline ingredients present may be obtained.

The natural mineral waters most largely used as tablewaters in this country are *Apollinaris*, *Johannis*, *Seltzer*, *Kronthal*, *St Galmier*, and *Vichy* (*Celestin*). These are all alkaline, well-aerated waters, containing carbonate of lime and soda, and also sodium chloride. According to their chemical composition, mineral waters may be classified as follows:—

> Purgative, Laxative, Diuretic and medicinal.

The *purgative* waters are characterised by the large amount of sodium sulphate and magnesium sulphate in this composition, the chief among these being Apenta, Hunjadi Janos, Friederichshall, Kissingen, Franz Josef. These are bitter waters.

The *laxative* waters are less rich in the salts which induce active peristalsis of the bowels. These include waters of Harrogate, Kissingen, Kronthal, Seltzer, Wiesbaden, Contrexeville. These are relatively rich in sodium chloride.

The *diuretic and medicinal* waters include the ordinary table-waters above mentioned, also special waters rich in bromine, iodine, iron, and sulphur, which are found in different health resorts.

Uses of mineral waters.-When taken before meals. waters containing carbonic acid have a soothing effect on the gastric mucous membrane. At the same time, carbonic acid acts as a stimulant to the movements of the stomach, and may thus aid digestion. If taken in excess, all carbonated waters are apt to produce indigestion, with flatulent distension of the stomach or bowel. The slight alkalinity of some of the table-waters has led to their being used to neutralise the acidity of some of the more acid wines. In practice we find that many patients will not readily take ordinary water, but are willing to take an alkaline table-water. Probably the greatest use of aerated and simple mineral water in therapeutics is to be found in the treatment of this class of patient. Many of the natural mineral waters have been found to be distinctly radio-active, and recent observations suggest that some therapeutic value may attach to this property. In this respect the natural mineral waters have a distinct advantage over the artifically prepared waters. The sweetened mineral waters have no therapeutic value ; they may be pleasant drinks to people in health, but should be avoided by gouty and rheumatic subjects, on account of the acid and sugar present in their composition.

Beverages may be classed into the following two groups:---

- Those whose stimulant qualities depend on an alkaloid, e.g., tea, coffee, cocoa, kola, coca.
- Those whose stimulant qualities depend on alcohol, e.g., spirits, wine, beer.

These will be in turn considered.

Tea is a preparation made from the leaves of the young shoots of an evergreen plant, "Thea." It is grown chiefly in China, India, and Ceylon. There are two varieties, black and green tea. In the former the leaves are allowed partly to decompose, and the black colour is due to their incipient decay due to fermentation. As in the process of fermentation the tannic acid becomes less soluble, black tea contains much less tannic acid than green tea, with the result that black tea has now the market practically to itself. The chief ingredients of tea are caffeine, tannin, and traces of TEA

volatile oils. The average composition of tea may be given as follows :---

Caffeine		2 to 4 p	er cent.
Tannic acid		10 , 12	39
Volatile oils		호	99

Extractives and gummy substances are present in small amount. As a general rule, we may say that China teas have a delicate flavour, with little astringency; Indian teas have more body and astringency; Ceylon teas are also rich in caffeine, but not so strong as Indian teas. Most ordinary teas are blends.

Composition of an infusion.- As caffeine is very soluble, all the caffeine present is dissolved at once on the addition of hot water. Tannin is much less soluble, the result being that prolonged boiling increases the amount of tannin present in the solution. This is specially true of all the cheaper teas. In some high-class China teas, costing 5s. per lb., the proportion of tannin extracted may not be appreciably greater after ten or fifteen minutes' infusion. On an average, it may be said that a teacupful of tea, after a few minutes' infusion, contains about I gr. of caffeine to rather more than 2 grs. of tannic acid. Tea should be prepared with water that has just come to the boil, and is best after from three to five minutes' infusion. If extracted too long, it contains more tannin, and a greater proportion of bitter principles. It is important that the water used should not be too hard or too Excessive hardness may be neutralised by adding soft. a pinch of soda to the teapot. A very soft water extracts more fully the bitter principle from the leaves.

Tea is not a food, but a pleasant beverage which has a stimulating effect on the nervous system. If made with boiling milk it possesses nutritive properties. When taken to excess it deranges the digestive, the cardio-vascular, and the central nervous systems. Various symptoms of indigestion, excitability, sleeplessness, anæmia, constipation, and rapid, feeble pulse are the chief symptoms induced by excessive indulgence.

Coffee is prepared from the seeds of *Caffea arabica*, the seeds being stripped of their covering and dried, and specially prepared by a roasting process, in which the berries lose

about 20 per cent. of their weight by water, and about half the caffeine present in their composition. The roasting process sets free a volatile oil which imparts the characteristic aroma of coffee. After grinding, this volatile oil tends to disappear; hence the importance of using freshly ground coffee. The essential constituents of coffee are :—

> Caffeine. Tannin and caffeo-tannic acid. Fat.

Gummy matters. Cellulose. Ash.

The relative proportion of these is shown in the following tabular analysis (Blyth) :---

			Tannin an	d Caffeine.	Gummy		Ash.	
		 Caffeine.	Tannic Acid.	Fat.	matters.	Cellulose.	Asu.	
Finest Jamaica.		1.43	22.7	14.76	25.3	23.8	3.8	
Finest Green Mod	ha	0.64	23·I	21.79	22.6	29.9	4.I	
Ceylon		1.53	20.9	14.87	23.8	36.0	4.0	
Washed Rio .		1.14	20.9	15-95	27.4	32.5	4.5	
Costa Rica .		1.18	21·I	21.12	20.6	33-0	4.9	
Malabar		0.88	20.7	16.80	25.8	31.9	4.3	
East Indian .		I.OI	19.5	17.00	24.4	36.4	4.0	

When coffee is made by infusion, in the ordinary ways of this country, there is extracted about 20 per cent. To obtain the full strength of the coffee, the example of the East should be followed, and the beverage prepared by infusion and decoction combined. When so prepared, coffee should yield fully one-third of its weight of extract. Like tea, coffee is not a food, except for the milk and sugar added to it. As ordinarily prepared, the amount of caffeine and tannin in a cup of coffee is very similar to that in a cup of tea. The most common adulterant is chicory, and many people prefer coffee with a chicory flavour. It differs from coffee in having very little caffeine, tannin, or volatile oil, and it is much richer in sugar, having over 10 per cent. of sugar, whereas ground coffee has less than 1 per cent.

Cocoa is prepared from the seeds of *Theobroma cacao*, deprived of their outer pulp and roasted, in which form, as in the coffee bean, the starch of the seed is changed into dextrin. The peculiar aroma is due to a volatile oil. The striking feature in its composition is the high percentage of fat. It is

COCOA

also rich in starch and albuminous matter, one-fifth of the latter, however, being of an indigestible nature. König gives the following analysis :---

Water					3.25	Nitroge	enou	s.		14.76
Theobr	oma				1.6	Other n	ion-i	nitrog	enous	12.35
Fat					49.0	Cellulos	se			3.68
Starch					13.31	Ash				3.65
	Chi	iefly	salts	of p	ootassiu	m and pl	losp	horic	acid.	

In many commercial cocoas there is a large addition of sugar and starch. Cocoa thus ranks as a foodstuff of distinct value. By reason of the large amount of sugar and fat present, if used in excess, it is liable to upset digestion. When not too rich, it forms a nutritious drink especially useful for children and convalescents. The special preparation of cocoa advertised by Sandow contains less fat than most other cocoas, and is on that account a valuable preparation for many subjects with a delicate digestion.

The kernels when finely ground constitute cocoa nibs; if boiled in water for about two hours and the fluid strained off, a decoction of pure unadulterated cocoa is obtained which is a nutritious and easily digested drink. For children and invalids peptonised cocoas are undoubtedly the best forms. Savory & Moore and Allenbury supply good brands.

A "fortified cocoa" can be prepared as follows :---

I	teaspoonful of peptonised cocoa.	1/2 cup of water.
2	tablespoonfuls of milk sugar.	1 ounce of cream

Mix the cocoa and sugar, add the water, and boil for four or five minutes; then add the cream, plain or whipped.

Chocolate is cocoa to which has been added starch, sugar, and flavouring substances, generally vanilla. It contains about 1.5 per cent. of theobromine, 15 per cent. of fat, about 60 per cent. of sugar, and 5 per cent. of nitrogenous substances.

Plain Chocolate (a good make).

To $\frac{1}{2}$ oz. allow $\frac{1}{2}$ pint of water and $\frac{1}{2}$ pint of milk. Make the milk and water hot, break the chocolate into small pieces, add it, and stir until quite dissolved. Bring to boiling point, then straun, and serve with sugar. (Excellent drink in cold weather.)

Alcohol.

			PA	A G R				PAGE
Introduction			. I	39	Malt liquors			. 145
General effects				41	Wines .			
Nature and sour	ce		. 1	43	Therapeutic	uses		. 151
Spirits			. I	44				

Introduction.—A remarkable change has occurred in the past twenty years in the attitude of the medical profession on the question of the value of alcohol in the treatment of disease. Whereas formerly wines and spirits were largely used in the treatment of many acute and chronic diseases, the present tendency is more and more to discard alcohol in the treatment of disease. This change in the custom of the profession is very well shown by a reference to the following figures. In the year 1890, the annual cost of wines and spirits per occupied bed in the Royal Infirmary of Edinburgh was 12s. $10\frac{1}{2}d$.—10s. for spirits, and 2s. $10\frac{1}{2}d$. for wines. In 1908, the annual cost was 1s. per head per annum for spirits, and nothing for wines.

Additional evidence of the general trend of medical opinion upon this matter is found in the steady fall in the amount of alcohol used in seven of the London hospitals in the past forty years. Quoting from a diagram in Horsley and Sturge's book on Alcohol and the Human Body, we find that whereas in 1862 the cost of alcohol for the year in the seven main London hospitals was a little under £8000, in 1902 the cost is under £3000. The extent of this decrease is enhanced by the fact that in the later period a very much larger number of patients were treated than in the earlier This decrease of alcohol has been seen alike in vears. surgical and medical cases. In surgery it is probable that the development of the antiseptic system has been to a great extent responsible for the diminished use of alcohol in recent years. The only surgical condition in which alcohol is still considered by some to be of use is "shock," and even here it is largely giving place to other forms of stimulant. The decrease of alcohol in medical cases is very well illustrated by a reference to its use in fevers, which are generally the main class of disease for which alcohol has in the past been

ALCOHOL

extensively used. In the year 1894 the cost of stimulants in the hospitals under the Metropolitan Asylums Board, London (quoted by Horsley), was 1s. 4d. per head; in 1904 this had fallen to 4d., a very pronounced reduction. This reaction against the prescribing of alcohol in the treatment of disease has been very general, both in this country and abroad. There is little doubt that this movement is in the right direction.

The reason for this change is found in the fuller knowledge we now possess of the unfavourable effects of alcohol, on the structure, function, and resisting power of the body generally, and also to some extent to the recent discovery of valuable medicinal substances which have taken the place of alcohol in the treatment of certain diseases. While the use of alcohol in the treatment of disease is now very restricted, there is no question as to its undoubted value in the treatment of certain diseases, more especially in their critical stages, and we have to consider shortly the physiological effects of alcohol, its therapeutic uses, and the composition and characteristics of the leading alcoholic beverages.

General effects.—Alcohol is a general stimulant, small doses exciting, larger doses paralysing the nervous system, beginning with the higher centres; it also stimulates the cardio-vascular system, accelerating the circulation, but not notably increasing the force of the heart. In large doses the blood-vessels are paralysed, thus becoming dilated, resulting in a fall of the body temperature. It also stimulates primary digestion to a slight extent, due to its influence on the gastric vessels, and on the muscle wall of the stomach. It does not increase the amount of the gastric juice. Alcohol cannot be regarded as a food. It is beyond the province of this work to describe in full the toxic effects of alcohol, it will suffice to refer briefly to the facts regarding it which bear on its use in the treatment of disease.

Is Alcohol a Food ?—Influence on metabolism.—When taken in moderate amount, alcohol is completely oxidised in the tissues; when taken in larger amounts, it escapes unoxidised with the breath and urine. It is therefore clear that alcohol can furnish energy to the organism, and in virtue of this, alcohol is by some writers regarded as a food. There

is no doubt, however, that the fact of a substance being burnt up in the body with the liberation of a certain amount of energy does not entitle it to be regarded as a food. Alcohol does not produce energy for muscular work; on the contrary, the reverse is the case. It is not a physiological source of heat production, because the heat produced by its oxidation is at once lost by the marked dissipation and loss of heat which Alcohol possesses no power of occurs through the skin. repairing tissue. Liebig, the renowned chemist, stated that o quarts of the best ale contain as much nourishment as would lie on the end of a table knife. And lastly, there is little or no evidence that alcohol has any effect in the prevention of tissue waste. We must, therefore, conclude that when judged by the requisite standards alcohol cannot be regarded as a food. It may be true that in a very acute illness a patient may live for some days on nothing but large quantities of whisky, brandy, or champagne, and may apparently not emaciate in that time as much as he would have done if he had been living merely on his own tissues ; but even if this be so, it does not justify us in regarding alcohol as in any real sense a food.

A further effect of alcohol has to be noted, viz., alcohol as a cause of deficient oxidation of tissue. In virtue of its affinity for oxygen it interferes with the process of oxidation in the tissues, and so leads to fatty degeneration and infiltration of the tissues. Hence the obesity observed in many subjects who take alcohol to excess.

Action of alcohol on the cardio-vascular system.—Small doses increase the frequency of the heart-beat, partly indirectly through stimulating the gastric mucous membrane, and partly directly through acting on the nerves and muscles of the heart. There is no evidence, however, that alcohol strengthens the force of the heart-beat; on the contrary, the available experimental evidence rather points in the opposite direction. In disease, however, when the heart is beating quickly but feebly, alcohol may diminish the number of beats, and at the same time increase its force. Alcohol dilates the peripheral blood-vessels, with the result that more heat is given off by radiation than is produced by its own combustion, so that the body temperature is lowered. It is therefore a mistake to take alcohol in any form with the object of

ALCOHOL

"keeping out the cold," as the initial feelings of warmth are soon followed by a lowered temperature from the increased radiation of heat from the skin that immediately ensues. If taken in excess, a state of chronic congestion of the peripheral vessels is induced, hence the purplish appearance of the face seen in subjects who take much alcohol. Degenerative changes in the vessels are also induced by the immoderate use of alcohol in any form.

Action on the nervous system.—Alcohol induces a temporary initial stimulation or excitation of the central nervous system. It is now known, however, that this is the result of a deadening of the higher centres, and is in no sense due to a real stimulant action, as was formerly supposed. The effects of small quantities of alcohol on the more highly specialised functions of idealism, reasoning, etc., have been very minutely investigated in a very ingenious manner in recent years by Kraepelin, whose researches have clearly proved that there is no real quickening of brain activity under alcohol, but the reverse.

Action on the digestive system.—The chief effect of alcohol when taken in small doses is to increase the motility of the stomach, and thus indirectly stimulate digestion. There is no evidence that it otherwise improves the powers of digestion.

Action upon the muscular system .- As in the case of the nervous system, there is an initial apparent increase in the muscular activity. This is not a real increase, however. An interesting experiment on the sustaining power of alcohol was made upon three British regiments, and reported in 1800 (quoted by Thompson). The men were subjected to fatiguing exercises. To one regiment a ration of whisky was allowed, to a second a ration of malt liquor, and to the third no alcohol. The men taking whisky exhibited more energy for about four days than either of the other groups, but then became fatigued and weak; whereas those taking none steadily gained in endurance, and those taking malt liquor showed an intermediate condition. Alcohol is usually forbidden to athletes in training, for although it may temporarily lessen muscular fatigue, it soon reduces the power of endurance.

Alcohol—Nature and Source.—Alcohol is obtained from fermentation of grape sugar by means of yeast. The source of the grape sugar is grain, especially barley, grapes, and in some instances potatoes—the different kinds of alcoholic liquors obtained depending to some extent on the particular kind of sugar, and also the special yeast employed. The various by - products in the process of fermentation also materially influence the nature of the product. The strength of alcoholic liquors is usually expressed as the percentage of alcohol by volume, the percentage of alcohol by volume in some of the commoner alcoholic beverages being roughly as follows :—

Whisky]			Champagne	IO tO I	5 per cent.
Brandy	. *	• 43 per cent.	Hock .	10	3,
Rum . J Gin .		• 35	Claret .	9	99
Port .	:	· 35 m	Bottled beer	7	99
Sherry		. 21 "	Lager .	4	99

We have to consider shortly the three different classes of alcoholic beverages: spirits, malt liquors, and wines.

Spirits .- Spirits are obtained by distillation of the products of fermentation of different saccharine substances, the alcohol and various volatile substances being separated by distillation. Distillation of malted barley furnishes whisky, malted grape yields brandy, and malted molasses give rum as a distillation product, the flavour in each instance being due to the by-products of fermentation. The by-products can be entirely removed by means of patent stills, leaving an almost pure spirit, known as silent spirit, because its source cannot be traced. Amongst the by-products of fermentation there are alcohols in a higher series, a mixture of which is known as fusel oil (amyl alcohol). Fusel oil is the last product of distillation, and it is formed especially when spirit is made from grain or potatoes instead of malt. It should be noted that all spirits are free of sugar, and all have a very low degree of acidity : brandy with I gr. per ounce (reckoned as tartaric acid), and whisky and gin having only .2 gr. per ounce.

Whisky.—Whisky is a spirit made from malt, or malt and grain. It is of two kinds. Malt whisky, made in pot stills, and grain whisky, made in patent stills, ordinary whisky being

BRANDY_RUM_GIN

usually a blend of the two. In the case of malt whisky the by-products of distillation give the whisky a raw and disagreeable taste; this, however, gradually mellows, the percentage of alcohol diminishing by 5 to 8 per cent. in the course of a few years. Irish malt whisky differs from Scotch whisky in being prepared from a mixture of malted barley with unmalted grain, the malt not being dried over peat, as in the manufacture of Scotch whisky.

Grain whisky is made from a mixture of grains, barley, rye, and maize, with a little malt to convert the starch into sugar. It is distilled in patent stills, in order to separate to a large extent the by-products of fermentation, including fusel oil. Its method of manufacture makes it soon ready for use, and, unlike malt whisky, it does not improve on keeping. Most commercial whiskies are blends of malt and grain whisky. In recent years, the introduction of patent stills and the extended scale of manufacture has led to an increase in the amount of potato and grain spirit, and it is in these spirits, made from unaltered starch, that fusel oil is specially found. The legal limit for dilution of whisky is 42-7 alcohol by volume.

Brandy.—Genuine brandy is a product of the grape, and is prepared from the distillation of wine. Good brandy keeps on improving, due to the formation of the volatile ethers. Most commercial brandies, however, are not genuine brandies, but are made from silent spirit, the product of potato or grain coloured with burnt sugar, and flavoured by special essences in imitation of genuine brandy. The alcoholic strength of brandy and whisky is the same. Good malt whisky is more likely to be pure than brandy, and it has the advantage of being much cheaper.

Rum is the product of distillation of fermented molasses obtained in the manufacture of raw sugar, the by-products of fermentation giving rum its characteristic flavour. The best varieties are made from fermentation of the juice of sugar cane; much of the commercial rum is made, as in the case of brandy, from silent spirit, flavoured with special essences, the colour being imparted to it by the addition of burnt sugar. The alcoholic strength of rum is rather greater than whisky—about 50 to 60 per cent. by volume.

Gin is a product of fermentation of a mash of rye and

K

malt, and distillation of the product, juniper berries, a little salt, and occasionally hops being added in the final distillation. Genuine gin is made in Holland. Much of the commercial gin is made, as in the case of brandy and rum, from silent spirit, flavoured with juniper berries, salt, turpentine, etc. The legal strength of gin is 37 per cent. by volume, the usual strength being about 50 per cent. A sweetened and diluted gin goes by the name of Old Tom. Unlike the other spirits, it is not coloured by the presence of oil of juniper or similar oils, which cause a milkiness when diluted with water, since they are insoluble in water. The oil of juniper gives gin distinct diuretic properties.

Liqueurs are spirits sweetened with cane sugar, and flavoured with aromatic or other herbs or essences. The proportion of alcohol in them is high, ranging from 35 to over 55 per cent.; they are usually rich in sugar, such liqueurs as Chartreuse, Kümmel, Anisette, and Benedictine having about 30 per cent. of cane sugar in their composition.

Beer is the product of fermentation of malt (barley) with hops. In the preparation of most commercial beers, however, cheaper substitutes for malt are employed. Those include potatoes, maize, and rice. The quality of beer depends largely on the temperature at which the "mashing" is carried out, the higher the temperature the greater the proportion of malt sugar in the beer; also on the temperature at which the fermentation process is conducted; as this is usually high, most of the sugar is broken up, and beer is, therefore, fairly rich in alcohol. In Germany the fermentation is carried out at a lower temperature, with the result that German beers contain less alcohol and more carbonic acid. A light beer is one which contains more malt and less hops, and in its preparation the malt is dried at a higher temperature. Some beers, e.g. India pale ale, are very thoroughly fermented, and therefore contain very little sugar. The essential substances in beer are four in number: alcohols, sugars, free acids, and bitters. The proportion of alcohol varies from about 2 to 7 or 8 per cent. in the stronger British beers (Bass's and M'Ewan's).

Stout and Porter are made in the same way as beer, but the malt is first subjected to a roasting process,

WINES

which induces the formation of caramel, to which the colour is due. Caramel is added artificially in the preparation of many commercial liquors. Porter is a mixture of dubious composition, containing often liquorice, treacle, linseed, etc.

The approximate composition of beer is given in the following table :---

	Water.	Alcohol. Per cent. per vol.	Total Extract.	Protein.	Sugar.	Acidity.	Ash
English ale and porter }	89-1	4.89	6.03	0.53	0.84	0.31	0-31

The composition of stout is given as follows (Lancet analysis):-

		(Dat Stout.	"Nourishing" Stout.
Extract			6.3	8.0
Alcohol b	y volume		6.24	6.55
Acidity			0.90	
Ash .			0.45	0.35

Alcohol .	I	fluid	ounce.	Free acids		25	grains
Extract .	I	to 2	39	Salts .		13	22

Wine.—Wine is (or should be) the product of the juice of the grape by fermentation. When so prepared, it is an alcoholic solution varying in strength from 6 to 25 volumes per cent, and containing flavouring and other substances. The chief chemical constituents of the juice are sugar, for fermentation of alcohol; organic acids or their salts, chiefly of tartaric, citric, or malic acid; and albuminous substances. The stones or seeds furnish essential oils, which are largely responsible for the bouquet of wines, and the skins and stones furnish pigments and tannin. The quality of wine depends on the amount of sugar and albumin in the juice. In the process of fermentation the yeast germs split up the sugar, with the formation of alcohol. If there is a small amount of sugar and a large amount of albumin in the juice, fermentation goes on till all the sugar is split up. This furnishes a

dry wine with a slightly acid taste, e.g. hock. If, on the other hand, there is a large amount of sugar and much smaller amount of albumin, the fermentation is less complete, some sugar is left in the wine, as in "sweet wines." When as a result of fermentation the proportion of alcohol has risen to 15 per cent. by volume, the process of fermentation is arrested by the alcohol, hence a natural wine never contains more than 15 per cent. alcohol. Wines are often fortified by the addition of spirit. This has the twofold effect of adding to their strength and preserving them from further fermentation, and so preventing the production of acetic and other acids.

Red Wines.—Dark grapes are used in the making of red wines, the skins and stones being left to ferment with the pulp, to which they yield tannin, pigment, and extractives. The average composition of red wines may be taken as follows :—

White Wines are usually made from white grapes. They are produced in great variety, and they have as a rule a rather higher percentage of alcohol than red wines.

General Composition of Wines.—The important ingredients in wines, from the medical point of view, are the following :—

Alcohol,	Sugars,
Acids,	Ethers.

There are in addition slight amounts of extractives, chiefly of a carbohydrate nature, and of glycerine, produced in the process of fermentation, but these are of little practical importance.

Alcohols.—The amount of alcohol (ethylic) present in wines ranges from 8 to 11 per cent. or thereby in the case of natural red wines, to 20 per cent. or more in fortified wines, *e.g.* port. All natural wines are comparatively poor in alcohol, and thus readily undergo the acetic fermentation. A fortified wine therefore keeps better, subsequent fermentation being restrained. Amyl alcohol and other higher alcohols are present in traces even in sound wines. As is invariably

COMPOSITION OF WINES

the case when alcohol is formed by fermentation, carbonic acid gas is given off, and if a wine is bottled when this action is all over, the product is a "still wine"; if, on the other hand, the wine is bottled, like beer, before the fermentation is quite over, then the liquor becomes charged with carbonic acid gas, which effervesces or liberates, producing a "sparkling" wine. Sparkling wine may also be made on the principle of aerated waters, by passing carbon dioxide into the wine under pressure.

Acids.—In a good wine the total acidity should be not more than 0.3 to 0.7 per cent. The taste of a wine cannot be regarded as a criterion of its acidity, as the acid may be masked by a high proportion of sugar. The acidity is due to natural acids and acids produced by fermentation. The natural acids in wine are tartaric, tannic, and malic acid. Tartaric acid exists in combination with potassium in the form of potassium bitartrate. As the proportion of alcohol in wine increases with age, the bitartrate becomes less soluble, and settles out in the form of "tartar." The tannic acid in wine is responsible for the astringent taste of certain wines.

Acetic, formic, succinic, and other fatty acids are produced in wines by fermentation. Red wines usually contain rather more of these volatile acids than white wines. If present in excess, the wine is slightly "turned," that is, on its way to become vinegar.

According to Dupre, the amount of acid, reckoned as tartaric, in a bottle of wine is as follows :---

Claret . 65 to 77 grains. Sherry . 54 to 61 grains. Hock . 57 , 70 ,, Port . . 49 , 62 ,, Marsala 39 to 46 grains.

Sugars.—A natural wine should contain about $\frac{1}{2}$ per cent. of sugar. Fortified wines may contain 2 per cent. or more, and sweet wines as much as 20 per cent. The following analysis is given by Dupre :—

Hock .			1.4	to	8.6	grains	per bottle.
Claret.			II	22	18		"
Sherry			217	32	421		33
Port .	,		221	.,	519	73	33
Old Marsala			388		451	32	**
Sauterne				125	;	37	**
Champagne			500	gra	ins	down t	o almost none.

Ethers.—The ethers present in wine impart to it its bouquet. The volatile ethers are derived from the volatile acids, *e.g.* acetic acid; the fixed ethers are the product of the fixed acids, *e.g.* tartaric acids.

As already stated, wines are divided into two great classes, natural wines and fortified wines. The *chief natural* wines are claret, hock, and the Hungarian, Italian, Australian, and Californian wines; the principal fortified wines being port, sherry, Marsala, Madeira, and, as a rule, champagne. A few short notes on these various wines are appended, attention being chiefly directed to the points of practical importance from the medical point of view, viz., the proportion of alcohol, sugar, and acid present in each.

Claret.—A natural wine containing from 8 to 13 per cent. of alcohol, about $\frac{1}{4}$ per cent. of sugar, and about $\frac{1}{2}$ per cent. of acid.

Burgundy.—Similar to claret, rather higher percentage of alcohol as a rule, and richer in extractives, and has therefore more body. Chablis, a white Burgundy made from white grapes.

Hock.—Similar alcoholic strength to claret; only traces of sugar, and acidity about the same as claret; very small amount of acetic acid; good keeping qualities.

Hungarian Wines.—Two varieties; red and white; alcoholic strength as in claret; almost free of sugar.

Italian Wines.—Red and white; rather low percentage of alcohol, and relatively high acidity.

Californian and Australian Wines.—Full-bodied natural wines; red and white variety.

Port.—A fortified wine, containing from 15 to 20 per cent. of alcohol; full of body, on account of large amount of extractives; relatively low acidity, but good deal of tannic acid, which diminishes with age. Rich in sugar (from I to 6 per cent.), giving a strong, dry wine or strong, sweet wine respectively.

Sherry.—The white wine of Spain. A fortified wine; percentage of alcohol similar to port. Amount of sugar varies very greatly; may contain mere traces or as much as 4 per cent., giving a strong, dry wine or strong, sweet wine respectively. Low acidity; improves greatly with age.

THERAPEUTIC USES OF ALCOHOL

Madeira.—Similar to sherry; rich in volatile ethers. Dry and sweet varieties, as with port and sherry.

Marsala.—A Sicilian wine resembling sherry, but contains on an average more sugar; very slightly acid.

Champagne.—A fortified sparkling wine; may be dry or sweet. Sugar varies from nothing to 12 or 14 per cent. True dryness is the result of age, and is due to a very slow conversion of sugar into alcohol; in many commercial preparations the "dryness" is attained artificially, and really represents very varying degrees of acidity. Acidity, about $\frac{1}{2}$ per cent; alcohol, about 10 to 12 per cent.

Cider and Perry.—Made from apple and pear respectively; very mildly alcoholic, 2 to 8 per cent. Sugar, ·2 to ·6 per cent.; slightly acid, ·I to ·6 per cent., chiefly malic acid. The more acid wines may contain as much as 20 grains of tartaric acid per tumblerful.

Medicated Wines.—There are several varieties of "medicated wines" in the market, such as "meat and malt wine," made from extract of meat, malt extract, and sherry or port; and "coca wine," made from cocoa leaves and sometimes cocaine. The use of these wines is to be strongly deprecated from every point of view.

It is, perhaps, hardly necessary to say that many of the cheap wines imported into this country are artificial, being made from cider or ordinary potato and grain spirit, flavoured with cenanthic ether, and coloured by aniline dyes or by vegetable extracts like madder, beetroot, or logwood. As an example, the following is a recipe for making "port" (Knight):--

Cider			3000	Old hock with	cider		3000
Kino			8 .	Brandy .			1000
	Nitri	c eth	er alcohe	olised.		8	

For the detection of these impurities, elaborate schemes are given in analytical works.

Therapeutic Uses of Alcohol.—As already indicated in the introduction to this section, alcohol is now very much less employed in the treatment of disease than it was some ten or twenty years ago. There is little doubt that this restriction in its use has not been attended with any disadvantageous results to such patients as would in former years have been

freely "stimulated." On the contrary, there is reason to think that this alteration in the custom of the medical profession regarding the use of alcohol in disease has been a factor of some value in diminishing the number of those who ultimately fall a victim to its effects. We must, at the same time, recognise that alcohol is a very valuable therapeutic agent in the treatment of some diseased conditions. These call for detailed consideration.

In acute diseases .- In certain acute fevers, such as pneumonia, diphtheria, and the like, when the circulation is distinctly failing, as shown by a rapid, weak, and irregular pulse, the administration of alcohol in doses of I dram to I ounce every two or four hours, according to the age of the patient and the severity of the fever, is followed by a very material improvement in the general condition of the patient. It should be noted, however, that the proportion of cases of pneumonia which call for its administration is a really small one. In the general run of cases occurring in healthy subjects of non-alcoholic habits there is no necessity to have recourse to stimulants. In exceptional cases, however, and in those who have been previously addicted to its use, the free use of stimulants is necessary. Diphtheria is such a treacherous condition, and the risks of establishing a habit from its use are here so remote, that it is advisable to have recourse to the use of stimulants if there is the least dissatisfaction with the general state of the patient or the condition of his circulation. It may be given in doses of I to 4 drams or thereby every two or four hours, according to indications. In weak elderly subjects suffering from bronchitis with congestion of the lungs, and in elderly subjects with chronic heart disease, a little whisky, brandy, or dry champagne is often of very great value as a stimulant. It may have at the same time a sedative effect on the nervous system, as it often tends to promote sleep.

In chronic diseases.—Alcohol is sometimes of considerable value in cases of failure of digestive power, as indicated by inability to take and enjoy food, and also in states of general weakness. Here it may be given in the form of a little whisky ($\frac{1}{2}$ ounce), twice or three times a day with meals, or as a glass of dry champagne or other sound wine, given with

ALCOHOL AS A TONIC IN CONVALESCENCE 153

luncheon and dinner. Great care is, however, necessary in prescribing alcohol in these cases, more especially in the case of female patients suffering from general nervous exhaustion, as these are so prone to become permanently addicted to its use. The use of all medicated wines, elixirs, and the like cannot be too strongly deprecated. A glass of beer or stout given with one or two meals daily for a time is occasionally of distinct value, acting as a bitter tonic, and at the same time supplying a relatively large amount of nutriment in a fluid form.

Gout and rheumatism.—Patients afflicted with gout or rheumatism are, speaking generally, better without alcohol in any form. This, however, is often a counsel of perfection, and as such impracticable. Such patients should therefore be advised to abstain from malt liquors, and all wines rich in sugar, and also those with a high degree of acidity. Whisky is for them the safest drink, and after that a dry sherry or Madeira or sound claret, and these should not be taken every day.

As a tonic in convalescence.—In protracted convalescence from some acute diseases, a glass of beer, a little whisky in water, or a glass of wine taken with the chief meals, may improve the tone of the digestion and accelerate the rate of recovery. The advantages of these are perhaps best seen in some cases of influenza.

CHAPTER IX

PATENT, PROPRIETARY, AND PREDIGESTED FOODS

		1	PAGE	PAGE
Classification			155	Combined foods 170
Nitrogenous foods-				Predigested foods-
(a) From milk			155	I. Ferments
(b) From meat .			161	2. Predigested milk foods . 175
(c) From eggs.			167	3. Predigested meat prepara-
(d) From vegetables			168	tions 176
Carbohydrate			168	4. Malt and malt extracts . 178
Cow's milk with cereal a	dditions		168	5. Invalid foods 183

THERE are numerous patent and proprietary foods in the market, many of which are largely advertised and extensively used by the public and the profession. It is therefore necessary to investigate their claims. These foods are made by processes of concentration, evaporation, and condensation, from meat, eggs, milk and milk products, cereals, vegetables, fruits, and nuts. In some, partial or complete predigestion of the natural food is carried out. Some foods claim to be specially suitable for feeding infants and invalids, by being made less bulky, and simpler in composition, and therefore more digestible. Others claim simply to lose their bulk, and to be suitable for travellers and the like. With regard to the value of such foods, it may be definitely stated that proprietary foods are not necessary in health, but are of very great value in cases of sickness. At the same time it should be added that the more knowledge we possess of the composition of natural and proprietary foods, and of the effects of cooking natural foods, the less often will it be found necessary to have recourse to the more expensive patent preparations. In the following pages an account is given of the leading facts in the composition and uses of the best-known proprietary foods. The data given under the heading of composition have been taken partly from the results of

CLASSIFICATION OF PROPRIETARY FOODS 155

the analysis recorded by the makers, and partly from the analyses of the individual foods published from the *Lancet* and other laboratories. Proprietary foods may be classified as follows:—

Classification of Proprietary Foods-other than Predigested.

A. NITROGENOUS FOODS.

- Prepared from cow's milk.—(a) Condensed, with or without sugar; (b) dried milk preparations; (c) modified milk.
- 2. From meat.-Meat teas, extracts, juices, powders.
- 3. From eggs, usually in combination with milk protein or animal protein.
- 4. From vegetables, either alone or in combination.

B. CARBOHYDRATE FOODS.

Starch, unchanged, or partially changed into soluble carbohydrates, or completely changed.

C. COW'S MILK WITH CEREAL ADDITIONS.

D. COMBINED FOODS.

A. Nitrogenous Foods.

(1) Foods prepared from Cow's Milk.

Condensed milk.—The importance of studying condensed milk is evident when we realise that we import 500,000 cwt. of it into this country every year, and that among the poorer classes there is no commoner substitute for cow's milk. The condensed milks are all made from cow's milk, either whole or skimmed. It is prepared by slowly evaporating the water off the milk by moderate heat *in vacuo* to the consistence of honey. As a rule, the milk is only reduced to one-third of its original volume. Most brands of condensed milk have cane sugar added to help in its preservation. We have thus three types of condensed milk :—

> Whole milk, condensed and unsweetened. Whole milk, condensed and sweetened. Skimmed milk, condensed and sweetened,

156 PATENT, PROPRIETARY, AND PREDIGESTED FOODS

I. Whole milks, condensed and unsweetened.—The following are the chief brands: Ideal, First Swiss, Peacock, Viking, Hollandia. Their composition is as follows:—

		Water.	Protein.	Fat.	Lactose.
Ideal .		62-00	8.3	12.4	16.00
First Swiss		62.15	9.9	11.33	14.44
Peacock .		64.05		10-04	1.28
Viking .			8.9	9.9	
Hollandia		57-00	II.3	9.8	3.4

These are prepared by evaporation by heat sufficiently strong to render the milk sterile, so that no preservative materials are added. This milk is open to the same objections as the use of sterilised milk, but it is better for infants than those forms of condensed milk in which preservation is secured by the addition of too large a proportion of cane sugar. A dilution with two parts of water makes the mixture approximate more or less closely to cow's milk Further dilution and the addition of cream and sugar are necessary to make the fluid at all similar in composition to human milk.

The unsweetened milks tend to go bad quickly when opened. For this reason they should be kept in a cold place after being opened, and the smallest size of tin should be procured.

2. Whole milks, condensed and sweetened. — These are made from whole milk, with the addition of cane sugar to such an extent that the cane sugar added is greater than the solids of the milk—its function is to act as a preservative. The following is the composition of some of the best brands :—

	Solids.	Protein.	Fat.	Milk Sugar.	Cane Sugar.
Nestlé . Rose .	. 77.2	9•7 8•3	13.7	15.0	37-2 36-1
Milkmaid . Full Weight	76-3	9·7 12·3	11+0 11-0	14.6	38.7
Anglo-Swiss	. 74.4	8.8	10.8	13.5 16-0	37·2 37·1

On account of the large amount of sugar present in these

CONDENSED MILKS

preparations, in order to make the milk palatable a degree of dilution is required which makes it impossible for the resulting mixture to be at all like cow's milk in its proportion of protein and fat.

Humanised condensed milk is prepared by the addition of cream and lactose, before condensation, in such quantities as to form a solution when suitably dilute equivalent to human milk in percentage composition.

3. Sweetened and condensed skimmed milk.—The chief characteristic of the condensed separated milks is its poverty in fat — as a rule, not exceeding 1.5 per cent. When suitably diluted these milks are very deficient both in protein and fat, and are thus foods not well adapted for infant feeding. Such brands may be useful as food for culinary purposes and for addition to tea, but should certainly never be given to infants.

Advantages and disadvantages of condensed milks .- Condensed milks are more easily digested than cow's milk, due to the fact that in the process of preparation the casein is altered in some way unfavourable to the development of a hard curd. For this reason, condensed milk is occasionally of much value in the treatment of infants who are unable to digest ordinary milk. The great popularity of condensed milk is chiefly due to the ease with which the infant's meal is prepared. The disadvantages are marked. They contain, as a rule, too little fat. The unsweetened milks are alone satisfactory in this respect. In suitable cases this can be remedied by the addition of cod-liver oil to the diet. In the dilution recommended they are usually deficient in protein, this holds good very specially for the skimmed milk preparation. This deficiency may be remedied by the administration of protein in other forms, e.g. egg albumin. Further, they are not fresh foods. They all lack the important "antiscorbutic" element present in fresh milk. This can to some extent be counteracted by adding to the dietary a little fruit juice every second day. The nutritive value of any preparation depends on the quality of the milk, the degree of condensation, the addition of cream (if any), and the amount of cane sugar added. It need hardly be added that only the best brands should be

158 PATENT, PROPRIETARY, AND PREDIGESTED FOODS

used. It should also be noted that condensed milks are expensive in comparison with ordinary milk. As a rough computation, it may be said that the price of the milk diluted and ready for use works out at 4d. per pint.

Dried milk preparations.—There are a large number of preparations of dried milk in the market; they belong to various groups :—

I. Milk powders, composed of milk modified by the abstraction of casein or addition of sugar, or both. Allenbury No I Food is a food of this sort—it is made from cow's milk from which the excess of casein has been removed and the deficiency of sugar and fat corrected. It is free from starch, and is often very useful during the first three months of infant life, when a temporary change from fresh cow's milk mixture is indicated.

2. Dried milk, made from whole or skimmed milks. Whole milk dried is sold as Glaxo (Nalhan & Co.), and Lacvitam (Prideaux), at Is. to Is. 3d. per lb. Dried skimmed milk is sold as Lacumen, at 5d. to 9d. per lb.

3. Casein preparations.—There are a large number of these preparations. The nutritive value is high, containing as a rule over 90 per cent. of pure protein. Their great value consists in that they can be added to other foods, thus "fortifying" them with protein. The preparations are tasteless, compact, easily digested, and soluble. Their solubility enables them to be added to other food, such as soups, jellies, milk puddings, greatly raising the nutritive value of the diet.

Dried casein is a product of the Protene Company, and forms the basis of many of the patented preparations. It is in the market as *Protene flour*. Casein is purin-free, does not clot, and is easily digested and absorbed. It is indicated in all affections in which additional protein is needed, and is useful as a means of giving phosphorus in organic combination. It is specially valuable in acid dyspepsia, the protein fixing the acid.

Casein combined with ammonia is sold as *Eucasin*, and with sodium as *Nutrose*. *Sanose* is a mixture of casein 80 per cent. and egg albumin 20 per cent. *Sanatogen* is a

PROTEIN-PLASMON

valuable casein preparation with 5 per cent. sodium glycerophosphate added.

Plasmon is a tasteless, odourless, white powder, entirely soluble in water; it is casein of milk made into a readily soluble powder by the addition of an alkali, and it contains phosphorus in organic form. It is one of the cheapest of the dried milk preparations.

One teaspoonful of plasmon powder is equivalent to the protein value of about 2 pints of milk. Plasmon is best added to soups, milk gravy, etc., after it has been dissolved.

Plasmon, 3 teaspoonfuls. Prepared plasmon. Water (tepid), $\frac{1}{2}$ pint.

Add 3 tablespoonfuls of tepid water to the plasmon, stir and rub into a paste; then gradually add the tepid water, place on the fire, bring to the boil, stirring well all the time, and boil for two minutes. This can now be added to milk or other liquid beverage. When cold, the dissolved plasmon will form into a jelly, which when whisked will turn into a thick cream. The jelly or cream can be added to all food—liquid or solid.

Plasmon Milk (hot).

Plasmon, 3 teaspoonfuls. Water, 3 ounces.

Milk, I pint.

In a clean enamelled saucepan mix the plasmon into a smooth paste with the tepid water, then place on the fire, stir in gradually the pint of milk and boil all together for two minutes, stirring continuously.

Plasmon Milk (cold).

Dissolve the plasmon as directed above, then stir in slowly the pint of milk until all is well mixed, and allow to cool.

Plasmon Snow Cream.

Dissolve the plasmon as above. When cold, whisk the jelly thoroughly for a few minutes, and a beautiful firm snow cream will result. Sugar, flavourings, or cream may be added during the whisking, which allows a large variety of dishes to be prepared. If the plasmon be dissolved with milk instead of water, the snow cream is richer, and can be made into a very nutritious ice cream.

Plasmon Porridge

is simply ordinary porridge to which has been added I teaspoonful of dissolved plasmon to every plate of porridge, and then boiled.

Plasmon Butter.

A teaspoonful of plasmon may be thoroughly kneaded into $\frac{1}{4}$ lb. of butter, and be used for making sandwiches.

160 PATENT, PROPRIETARY, AND PREDIGESTED FOODS

The following articles are also on the market already combined with plasmon—plasmon cocoa, chocolate, arrowroot, oats, tea, biscuits, blancmange custard.

Casumen (Prideaux) is a white, flake-like powder, odourless, tasteless, and soluble, and miscible with ordinary food and drink. It is free from starch and sugar, and keeps indefinitely. It is combined with other foods in much the same way as plasmon is. A diabetic milk can be made from it by the addition of water, a weak alkali, and saccharin.

Protein and Tilia are also similar preparations.

All these casein foods are of great service in improving the protein value of the diet. They are superior to meat preparations. They are useful in the treatment of acute fevers, diabetes, and many conditions of debility. They have a special value in the treatment of hyperchlorhydria, as the casein fixes the acid more effectively than other forms of protein.

Modified milk—milk laboratories.—The establishment of milk laboratories is a recent development of practical value for the feeding of infants. The milk is designated modified milk, the process consisting in separating the chief components of cow's milk and recombining them, to the proportion present in human milk. This system of feeding infants is known as percentage feeding, and was first introduced by Rotch, in America. In order to prepare modified milk by Rotch's method, we require:—(1) Pure cream containing the fat; (2) pure milk containing the albuminoids and no fat; (3) distilled water; (4) a 20-per-cent. solution of milk sugar, made fresh daily with distilled water; (5) lime-water.

As an example of prescribed diet of modified milk, Rotch gives the following prescription :—

For Girl æt. 6 years-Catarrhal Jaundice.

₿¢	Fat .		0.50	
	Milk sugar		6.00	
	Albuminoids		4.00	

Give 4 ounces every 2 hours. Send 12 tubes, each 4 ounces. Lime-water, 10.

Various preparations of modified milk are sold as humanised milk. These consist of ordinary milk which has

BUDDISED MILK

been modified in some way, as by the addition of cream or whey, or by a reduction in the amount of casein and the addition of lactalbumin, albumins, or peptones.

Buddised milk.—The addition of peroxide of hydrogen to milk has been worked out scientifically as well as practically by Dr Budda of Copenhagen. It is claimed that by the use of the nascent oxygen, as evolved from peroxide of hydrogen in contact with milk at a suitable temperature, the milk is rendered practically sterile, and that its nutritive properties otherwise are unaltered. This milk is prepared on a commercial basis, at a cost very little in excess of ordinary milk. It is as yet too soon to say whether the claims for this preparation are as well founded as is claimed for it. Some cases of well-marked scurvy have been ascribed to its use.

(2) Foods Prepared from Meat.

These exist under the name of meat teas, meat extracts. meat juices, peptones, peptonoids, dried meat powders, and lozenges. A large number of meat preparations do not contain the nutritive constitutents of meat, or only contain them in very small proportions; on the other hand, they contain large amounts of extractives which may derange digestion and impair the action of the kidneys. Meat contains on an average about 20 per cent. of protein. It is, therefore, impossible to concentrate meat down to less than one-fifth of its bulk, if the total nutritive value of the protein is to be retained. When it is stated that I lb. of meat extract is equal to 34 lbs. of meat, it should be clearly understood that I lb. of the extract contains only the whole flavouring matter from 34 lbs. of meat, and nothing more. These extractives have no nutritive value as tissue-builders or energy producers, but have some value as stimulants of the digestive secretions and for removing temporarily muscular fatigue. Such preparations, therefore, as contain little or none of the nutritive constitutents of meat are to be regarded as flavouring agents rather than as foods. If given in too large amount they may induce thirst, diarrhœa, and other evidences of deranged health. It will

162 PATENT, PROPRIETARY, AND PREDIGESTED FOODS

be convenient to discuss these preparations in the following order :—

- I. Meat teas and meat extracts.
- 2. Meat juices.
- 3. Meat powders and lozenges.
- 4. Partially digested preparations.

Meat teas and meat extracts.- A meat tea or meat extract is prepared by cutting up the meat into small pieces, heating slowly in water, then boiling quickly; the product is then strained, the protein (which is coagulated by heat and which forms a nutritive sediment) is thrown away, and the result is a fluid with an agreeable flavour, consisting of water, extractives, salts, and a very small amount of gelatine. One pound of lean beef extracted with I pint of water, yields about 25 to 30 ounces of good beef-tea, which contains about 11 per cent. of protein and extractives. Some commercial meat teas are strengthened by the addition of some of the shredded-down meat fibres. Meat teas are often made from one of the proprietary meat extracts in place of fresh meat, and a meat tea so prepared compares very favourably with the home-made preparations, alike as to flavour, stimulating properties, and expense. The better known of these preparations are as follows :----

Mason's home-made beef-tea. Composition-

The directions are :—Dilute a tinful with a pint of water. This reduces the nutritive value to one-third, and brings it in strength to much the same proportion as in good homemade beef-tea. The cost works out at about $3\frac{1}{2}d$. a pint. A comparison of the cost of this with that of other preparations may be given in tabular form :—

Lemco .		Id. pe	r pint.
Oxo		2d.	**
Invalid Bovril		21d.	22
Mason's Beef-tea		31d.	33
Brand's Beef-tea		41d.	33

The cost of home-made beef-tea varies with the quality of meat used. One pound of meat yields 1¹/₂ pints, and the cost

MEAT EXTRACTS

can be calculated from the quality of beef. On the whole, home-made beef-teas as ordinarily prepared are more expensive than those made from the above meat extracts.

All beef-teas have little nutritive value, but are useful stimulants. They are therefore an expensive form of diet. In fevers and certain debilitating conditions associated with impaired digestion, poor appetite, and furred tongue, the patient can take a hot, clear, more or less nutritive drink more readily than any other form of food. The rest to the digestive organs associated with the use of such a diet for twenty-four or forty-eight hours will be helpful in restoring the patient's capacity to digest and assimilate a really nutritive diet such as milk.

Of the *pure meat extracts*, Liebig's is the most representative: 34 lbs. of pure beef yield I lb. of extract, which makes 70 pints of beef-tea, each pint containing the extractives from $\frac{1}{2}$ lb. of meat. The composition of the extract is roughly as follows:—

Moisture		16 to 21 p	er cent.
Mineral salts		18 to 22	**
Extractives		56 to 60	39

It contains no protein and no fat. Numerous modifications of Liebig's process have been introduced since it was recognised that the fluid had practically no nutritive value. These modifications consist in the addition of meat fibre, so as to give the extract some definite nutritive value. The following table gives the approximate composition of the chief meat extracts:—

	Water.	Proteins and Gelatine.	Extrac- tives.	Nitrogen from Substances.	Salts.
Armour's Extract	24.3	16-0	20.5	20.0	19-0
Bovril	39.5	9·I	34.1	I.2	13.5
Bouillon Fleet	61.9	11.8	9.8	3.8	12.5
Brand's Beef Bouillon .	36.2	9.5	19.3	19.7	15-0
Brand's Essence	87·I	10.4	I-0		1.3
Hipi (mutton preparation) .	35-0	38-0	16-0	1.5	8.4
Lemco	17.8	16.4	38-I	6.0	21.5
Liebig's Extract	20.0		55.7	0.9	24.0
Mason's Essence	77-0	3.0	7.4	2.9	9.5
Oxine Extract	62.9	13-0	4.5		19.6
Oxo	38-1	18.9	20.3	5.3	17.3
Viking Beef Essence ,	90.6	3.6	1.8	2.4	1.4

These extracts have considerable value as stimulating, and *in proportion to the protein present*, nutritive beverages. They can advantageously be used to add to other foodstuffs. The following recipes will be found useful :--

I. Extract Soup.

Make according to directions, and add albumin water (p. 47), made from the white of one or two eggs.

2. Extract Soup.

Beat up egg, place it in a soup bowl and pour over it a pint of hot (not boiling) extract soup, as directed.

3. Milk Bovril.

The taste of milk can be completely disguised by making Invalid Bovril or other meat extract as directed on the bottles, but using boiling milk instead of water.

4. Extract Custard.

Take "Milk Bovril" and to this add one or two eggs as directed under Custards, boiled and baked (p. 49), and a delightfully flavoured dish is prepared.

5. Meat Juice with Milk.

Three-quarter pound rump steak of fillet of beef free from fat, τ pint of milk. Armour's beef extract or any other meat extract for flavouring.

Pass the steak through a fine mincing machine, or scrape very finely; this should give 7 oz. of meat pulp. Mix thoroughly with the milk, and pass through a fine strainer or muslin. This should give about a pint of fluid of the consistency of cream. Half a teaspoonful of extract is to be used for flavouring.

The preparation can be warmed by standing the vessel in hot water; excessive heat causes curdling (coagulation).

There are a number of methods of cooking eggs with meat extracts—which make a pleasant variety.

6. Steamed Egg.

I fresh egg.

I tablespoonful milk.

teaspoonful of meat extract. Salt

Grease a cup, into this add the milk in which the extract has been dissolved; break the egg gently and drop it in; sprinkle over with salt. Place the cup in a saucepan and pour enough boiling water to come up half-way. Boil slowly for ten minutes, and turn on to a slice of toast or buttered toast, and serve hot.

7. Savoury Scrambled Eggs.

Beat up an egg; to this add $\frac{1}{2}$ ounce of milk to which has been added a $\frac{1}{2}$ teaspoonful meat extract. Melt a little butter in a saucepan, and

MEAT JUICES

when thoroughly hot pour in the egg and milk mixture; keep beating with a fork until the egg has set. Serve on slice of hot buttered toast.

8. Savoury Veal Jelly.

A pint of jellied veal stock, I egg, I teaspoonful meat extract. Melt the veal stock, dissolve the meat extract, and beat up the egg. Mix the three ingredients, add salt to taste. Place in a basin, and when cold a nicely flavoured jelly will turn out.

Meat juices.—Meat juices are quite different from the extracts. They consist of the fluid substance contained in the muscle fibre. They are prepared by extracting the juice by strong pressure, and subsequently concentrating the product by evaporation *in vacuo*. Heat has to be avoided, as it coagulates the soluble proteins. The process is expensive, and the product is liable to decomposition. Glycerine, salt, or other preservative is added. A true meat juice should yield a spectrum of oxyhæmoglobin.

Home-made fresh meat juice is cheaper, and, on account of its freshness, more valuable than the proprietary preparations. The blood-red colour characteristic of many of the meat juices is repugnant to many patients. This difficulty can be overcome by serving in a red glass or cup. The preparation of home-made beef juice is given on p. 77.

	Water.	Proteins and Gelatine.	Extrac- tives.	Nitrogen from Substances.	Mineral Substances.
Armour's Beef Juice .	74·I	8.3	9.5		7.5
Armour's Soluble Beef .	23.0	33.31	13.4	6.7	13.2
Bovinine	81.0	13.9	3.4		I-0
Bovril Beef Juice	52-0	7.2	14.0	20.7	5·9 8·8
Brand's Meat Juice .	59·I	15.42	16.5		8-8
Burgoyne's Meat Juice.	49.5	I3-0 ³	8.1		14.2
Esco Beef Juice	52.4	7.6	5.9	13.6	20.3
Lipton's Fluid Beef .	42.9	22.1 4	18.7		16.2
Liquor Carnis	56.0	6.9	5.0	28.4	3.5
Puro	36.6	30.3	19.1		9.7
Valentine's Beef Juice .	60.3	0.5	29·I		11.3
Vitalia Meat Juice .	66-5	21-0	6.0		6.5
Wyeth's Meat Juice .	44.8	38-05			17-1

The approximate composition of the beef juices is given in the table (Sutherland) :---

¹ Thirty-two per cent. soluble. ² Five per cent. coagulable. ³ Three per cent. coagulable. ⁴ Six per cent. coagulable. ⁵ Including extractives.

Puro is extremely rich in protein, which is present in the

form of egg albumin. It is a dark brown fluid, becoming red on the addition of water. Its colour is repugnant to many patients, but the flavour is agreeable. However, if such a food is necessary, it is cheaper and just as efficacious to take the white of an egg (which contain approximately 12 per cent. of egg albumin), with this prepare albumin water (p. 47), and add to it either a few drops of meat extract or home-made beef-tea. In this way a nourishing fluid rich in protein is prepared, at a much less cost than by the use of the proprietary preparations.

Bovinine is one of the cheapest meat juice preparations, it contains a large proportion of protein, and when examined with the spectroscope gives the spectrum of methæmoglobin. It probably consists of blood and glycerine. There is no doubt its nutritive value is high, but its flavour is not very agreeable. The amount of coagulable protein is much less in Brand's beef juice, Bovril Company's juices, Liquor carnis, and Wyeth's, though all show signs of unaltered blood and may rightly be regarded as uncooked juices.

Special attention may be made of Valentine's meat juice, which according to Chittenden only contains .55 per cent. proteins, and has therefore no more claim to being a nourishing meat juice than many of the beef extracts and soups.

Vinsep is made of blood, boric acid, and a little alcohol, and contains 16 per cent. of protein; the flavour is not agreeable. Alcoholic compounds of meat extracts should all be condemned—even if strengthened with malt or other carbohydrate food. These are apt to induce the alcoholic habit.

Dried Meat Powders.—These can be made at home by mincing cold boiled beef, drying it thoroughly in a slow oven, and grinding it up in a coffee-nut mill. These can also be bought in the form of various proprietary foods, such as Brand's nutrient powder, Pemmican, Mosquera beef meal, Meatox, and others. In the preparation of a meat powder, nothing is removed except the water of the fresh meat and the tough, stringy, and indigestible portion rejected in sifting. One ounce of the powder is equivalent in nutritive value to 4 ounces of fresh lean meat. A meat powder may be utilised to increase the nutritive value of soup, or given in the form of sandwiches.

DRIED MEAT POWDERS

Pemmican.—To every fifty parts of powdered meat forty parts of fat are added, the resulting product being a food rich in both proteins and fat.

Mosquera beef meal is a preparation of high nutritive value. It contains 90 per cent. of nutritive material, 13 per cent. of this being fat. The meat is partially digested by the ferment of pineapple juice.

Meatox is a powdered beef which contains above 75 per cent. of nutritive matter.

Brand's nutrient powder consists of powdered muscle fibre from which the moisture has been removed at a temperature below the coagulation point of the muscle proteins; it is readily digested and assimilated. Reference is later made to *Somatose*, a similar preparation, in which the proteins are partly transformed into albumoses.

Marvis is a dried fish powder, consisting largely of proteins; it can be used in the same way as other meat powders.

Meat losenges, beef-tea tabloids, and all combinations of meat extracts with other foodstuffs are not to be commended. They are quite useless as a food, and are simply concentrated salts and extractives.

(3) Proprietary Foods made with Eggs.

These exist usually as combinations with milk proteins, animal proteins, and fat; the most useful are the following :--Virol, made from marrow fat, yolk of egg, egg-shells, malt extract, and lemon juice, is a palatable preparation of considerable nutritive value. The maker's analysis gives the composition as 20 per cent, of fat and 60 per cent, of malt extract. Virvis is a similar preparation of much the same composition. Sanose is a powder consisting of about 80 per cent, casein and 20 per cent, of albumose, derived from white of egg. Muffler's food, sold by the Aylesbury Dairy Company, consists of desiccated milk, powdered white of egg, wheaten flour, and lactose. Puro, a meat juice preparation (p. 165), contains much egg albumin. The preparation prepared by Brand, termed Fever food, is most nutritious; it consists of essence of beef, eggs, and cream. In appearance it resembles custard, and has a very agreeable flavour,

167

which is quite distinct from the meaty flavour of the beef juices and extracts.

(4) Proprietary Foods made from Vegetable Proteins.

The chief vegetable protein foods are :- Aleuron, prepared from the proteins of wheat-a white, tasteless, fairly soluble preparation; also Aleuronat, a yellowish-brown powder, almost insoluble in water. These are extremely rich in protein, fairly cheap, and are valuable in the feeding of diabetics. Glidine, a concentrated protein food is prepared wholly from wheat; it is absolutely free from carbohydrate, and is easily digested and assimilated. Legumin, a vegetable casein, is made from pulses, and is a useful vegetable protein food. Roborat is made from cereals; it is the most soluble of all the vegetable protein preparations. Tropon and Vegox are two preparations of recent introduction, in which the protein of vegetables is combined with the protein of animals, chiefly fish. They are used chiefly stirred up in thick soups and purées. Further reference is made to proprietary vegetable preparations in the vegetarian section, under Nut meats, and Nut butters (p. 522).

B. Carbohydrate Foods.

Many of these foods are made from wheat flour or mixed flours, and consist of *practically unchanged starch*.

As examples, mention may be made of Albany food, Marr's food, Ridge's, Robinson's patent barley, Scott's oat flour, Hovis oats, Quaker oats, and other varieties. Sometimes the flour is baked, the heat converting a small amount of the carbohydrates into a soluble form. In other foods of the same kind a small amount of fat and a pulse food are added, e.g., Falona, consisting of baked cereals and bran flour; also Nutrox, made from cereals and a pea flour. Sugar may also be added, as in Frame food (see p. 89). The composition of these foods is given in the table on the following page.

C. Cow's Milk with Cereal Additions.

Mention must be made of some proprietary foods made with cow's milk to which has been added carbohydrate from cereals. There are three varieties :—

I. Foods with the starch practically unchanged.

	Water.	Proteins.	Fat.		Carbohydrates.		Remarks.
	Water.	1000000		Soluble.	Starch.	Ash.	
Albany	8.6	9.5	2·I		79-4	0.4	Much unchanged starch.
Chapman's Whole Flour.	8-4	9.4	2-0		79.3	0-9	A wholemeal flour.
Falona	7-0	8.4	3*5		79.9	I-2	Cereals and a fat containing bran.
Frame Food	7.6	13.6	0.4	22.3	54.9	0-9	
Imperial Granum	11.5	10-9	0.6	5.7	70-2	I-O	
Marr's	5-0	13.2	1.7	4.7	74-2	I-O	Practically all starch.
Nutrose	6-8	15-9	10-3		66-0	10	Cereals and pea-nut flour. Rich in fat. Said to be completely converted during preparation.
Ridge's	9-2	9.2	0.6	5-1	77.9	0.6	Mainly starch.
Opmus	10-9	9-1	1-0		78-6	0-4	A granulated wheat flour.
Robinson's Patent Barley	10-1	5-1	0.9	4.1	77.7	1.9	Ground pearl barley.
Robinson's Groats	10.4	11.3	1-6		75-0	1.7	Ground oats without husk.
Scott's Oat Flour	5-8	9.7	5.0		78.2	1.3	A fine oat flour.

Table showing Composition of Various Carbohydrate Foods (Proprietary).

- 2. Foods with the starch partly or entirely converted into soluble carbohydrates.
- 3. Foods partially predigested.

Foods with the starch practically unchanged.—The chief ingredients of these foods are condensed milk, baked wheat flour, and sugar. These foods are rich in starch and sugar and deficient in fat and proteins, and from their composition are unsuitable foods for infants. The chief varieties are Anglo-Swiss, American-Swiss, and Franco-Swiss foods.

		Protein.	Fat.	Carbohydrates.				
	Water.			Soluble.	Starch.	Ash.	Remarks.	
Anglo-Swiss . American-Swiss Franco-Swiss .	6.5 5.6 4.4	10.26 10.54 13.0	4.91 5.81 3.70	46.4 45.3 46.0	29·4 30·0 30·8	2.02 1.2 1.4	Much cane sugar.	
Muffler's Food.	5.6	14.3	5.8	27-4	44-4	2.3	{Contains powdered white of egg.	

Combination Foods.—*Virol* is a good example of a combined food. It is made from malt extract, marrow fat, yolk of egg and egg-shells, and lemon juice. Its approximate composition is as follows:—

Water. Protein.		Fat. Carbohydrates, Soluble.		Ash.	
24-0	24·0 4·I		59.2	1.8	

This is an excellent preparation. *Cremalto* is a mixture of Devonshire cream and malt, with the following composition:—

Water.	Protein.	Fat.	Carbohydrates.	Ash.
22.2	6•4	20-2	44-6	1.7

Pemmican consists of the dried product of the best beef and fat, in the proportion of 50 of the former and 40 of the latter. This is also a useful compound. *Mostelle grape juice* is a nutritive, wholesome, non-alcoholic drink, made

PREDIGESTED FOODS

from the pure fruit of the grape, procured by pasteurisation before fermentation has taken place. It contains about 25 per cent. of sugar, and has a very low degree of acidity. This may be used to replace fresh fruit if the latter is not available.

Classification of Predigested Preparations.

- I. Ferments for predigesting foods at home.
- 2. Predigested proprietary milk foods, either alone or in combination with starch.
- 3. Predigested proprietary meat preparations.
- 4. Malt and malt extracts.
- Malted foods, in which starch is partially changed or completely changed into soluble carbohydrates. "Invalid foods."

I. Ferments.—In the preparation of predigested foods two classes of agents have to be relied upon: the action of the digestive ferments, of which pepsin and pancreatic extract are best known, and which act upon the proteins and carbohydrates of the food; and secondly, the vegetable ferment diastase or malt, which has the property of converting starch, an insoluble substance, into the soluble sugar maltose.

The digestive ferments find their use in the following directions—(a) as therapeutic agents, being used as remedies for indigestion; (b) as peptonising agents, for the artificial digestion of food. These ferments are obtained by simple infusion of the fresh gland or the secreting membrane, and in the proper media behave in the same manner as the natural juices. They may be dried and made into powders. These digestive ferments possess enormous energy, being capable, even when only in an infusion, of converting into solution many thousand times their weight of alimentary substance. Pepsin is found only to be active in an acid medium, pancreatic ferments in neutral, alkaline, and feebly acid solutions. The dried powders are preferable to the fluid preparations, being more constant in their action. An additional point of importance is that the dried powders hardly effect the flavour of the food treated, while the infusions all tend to impart their peculiar repulsive taste to the food.

Pepsin can be administered by the mouth to aid feeble digestion or to relieve indigestion, but it is not available for peptonising food for the sick, its action being restricted to albuminous substances in an acid medium. This has to be remembered, since the words peptonised and peptone are erroneously associated with pepsin. Practically all predigestion of foods is done with pancreatic ferments. Pancreatic extract contains a ferment capable of transforming proteins into peptones like pepsin, but it acts in a neutral or alkaline or faintly acid medium; another ferment, trypsin, has a special power in digesting milk; there is in addition a starch-digesting principle.

Peptonised foods should only be employed when it is necessary to assist the digestive organs for a time by giving the alimentary canal some degree of physiological rest.

They are indicated in many acute diseases associated with impairment in the gastric functions, such as gastric ulcer, cancer of the stomach, and some severe constitutional diseases in which irritability of the stomach is a prominent feature. Some of the so-called humanised milks are prepared by partial peptonisation or pancreatisation of the milk proteins.

Pepsin in the form of pepsin powder or tablets, Pepsencia (Fairchild's), or Liquor pepticus (Benger's) is administered directly after a meal, and is not mixed with the food before being swallowed, because, as already explained, to get it to act on the food the pepsin must be mixed with dilute hydrochloric acid, and this spoils the flavour of the food.

Savory & Moore have produced a saline essence of pancreatine, and saline essence of pepsin; these have an agreeable ketchup odour and flavour, and may be used with roast meat or fowl as a sauce, or a small quantity may be added to beef-tea, soup, or broth. In actually peptonising milk and foods by means of pancreatic ferments there are several reliable preparations that may be employed. Liquor pancreaticus (Benger's), Allenbury's Extractum pancreaticum and peptonising powders, and Byno pancreatin are all reliable; the latter can be used either for peptonising food or can be taken with meals. Fairchild's "Zymine" powder and peptonising tubes are always reliable. Savory & Moore manufacture peptonising pellets, each weighing 5 grammes. This form of powder does not require a large excess of alkali, and the flavour of the foodstuff is hardly altered.

All these peptonising preparations give full directions for their use on their wrappings; in addition the following recipes may be given:—

Peptonised Milk.

I pint milk. 2 teaspoonfuls Liquor pancreaticus. 20 grs. (¹/₂ small teaspoon) bicarbonate of soda.

Allow the milk to stand. Skim off the cream. Dilute the skimmed milk with $\frac{1}{4}$ pint of water, and heat to a temperature of 140° F. Mix with the warm milk the Liquor pancreaticus and 20 grs. of bicarbonate of soda. The mixture is poured into a covered jar, with a tea-cosy over it, and put near the fire. Let this stand for one and a half hours. Bring the mixture to the boil for two or three minutes to arrest any further fermentative action, which will make the milk unpalatable. Now add the cream that was removed, and it is ready for use.

When peptonised by the cold process described below, the milk has no taste or evidence of the presence of the peptonising agent, and is especially suitable for dyspeptics.

Method.—Mix the peptonising agent in cold water and cold milk as above, and immediately place the bottle on ice without subjecting it to any heat. When needed, pour out the required portion, and use in the same manner as ordinary milk.

It is recommended to try the milk by the cold process in those cases in which food is not quickly digested, and in which the digestive functions are impaired or even practically suspended. It has been found in many such cases that the peptonising principle exerts sufficient action upon the milk in the stomach to ensure its digestion and proper assimilation.

Effervescent Peptonised Milk.

Put some finely crushed ice in a glass and then half-fill it with Apollinaris, Vichy, or carbonated water as preferred, and then quickly pour in the peptonised milk and drink during effervescence. Peptonised milk may be made agreeable to many patients by serving with a little grated nutmeg, sweetened, or flavoured with a little brandy.

Peptonised Gruels are acted upon by the ferment, the

starch being transformed into sugar, and the albuminoid matters are peptonised.

The gruel may be made from any farinaceous article in use-oatmeal, Quaker oats, etc. The gruel should be thoroughly well boiled. It is placed in a covered jar when it is below the temperature of 140° F., the pancreatising agent is added, and the jug is covered and kept warm as before. After standing two hours, boil the mixture for five minutes, and then carefully strain.

Peptonised Milk Gruel.

This was a favourite preparation of Sir W. Roberts. It is an artifically digested milk, and forms a complete and highly nutritious food for weak digestions.

A thick gruel is made from farinaceous material (see p. 296). To the boiling gruel add an equal quantity of cold milk. This will then have a temperature of about 140° F. To each pint of the milk gruel add 3 teaspoonfuls of Liquor pancreaticus and 20 grs. of sodium bicarbonate (or other peptonising agent). Let it stand covered in a warm place for two hours, boil for five minutes, and then strain. The peculiar flavour of predigested milk is quite masked by this process, and most invalids will take it without the least objection.

Peptonised Milk Lemonade.

Juice of I lemon.

I gill effervescing water.

I gill peptonised milk.

I tablespoonful of sugar and rice.

Fill a small tumbler one-third full of crushed ice, add the water, lemon juice, and the sugar to the ice, and fill up the glass with milk.

Peptonised Milk Punch.

Take a small tumbler and fill it about one-third full of crushed ice. pour on to this a tablespoonful of St Croix rum, and half a tablespoonful of brandy ; then fill the glass with peptonised milk, stir it well, sweeten to taste, and sprinkle over the top of the mixture a little grated nutmeg.

Peptonised Meat.

Add 4 ounces of minced meat to 1 a pint of water, and gradually bring to the boil. Then add $\frac{1}{2}$ a pint of cold water, so as to reduce the temperature to about 140° F., and add 30 grs. of Zymine or other peptonising agent, and 20 grs. of bicarbonate of soda. Keep warm for three hours and the meat will be peptonised.

Peptonised Meat, Broths, and Teas.

1 lb. lean beef, finely minced. I pint water.

I tablespoonful Liquor pancreaticus. 20 grs. bicarbonate of soda.

Mix together and simmer slowly for one and a half hours ; when it has cooled down to 140° F., add Liquor pancreaticus ; keep it warm under a cosy for two hours; occasionally shake it up, then decant off the liquid portion and boil for five minutes.

This has a relative value in nitrogenous materials almost equal to milk. The tea can be flavoured with celery seed or vegetables, or thickened with sago, breadcrumbs, etc. (see p. 75).

Peptonised Soups, Blancmanges, and Jellies. — With a little ingenuity a variety of peptonised dishes can be obtained. There is no difficulty in doing this if it is always remembered that any peptonised fluid after standing at most two hours must be boiled, in order that the action of the ferment may be arrested. For the making of soups, use peptonised gruel (p. 173) instead of water. For the making of blancmanges, peptonised milk is added to the cream. For jellies, mix the Liquor pancreaticus with gelatine in the proportion of 2 teaspoonfuls to the pint, allow it to stand for one and a half hours in a warm place, and then check the further action by boiling.

Peptonised Oyster Soup.

Take half a dozen large oysters with their juice, and $\frac{1}{2}$ a pint of water. Heat in a saucepan until they have boiled briskly for a few minutes. Pour off the broth and set aside.

Mince the oysters finely, and reduce them to a paste with a potato masher. Place the oysters in a jar with the broth that has been set aside, and add Liquor pancreaticus 2 teaspoonfuls, sodium bicarbonate 15 grs. Let the jar stand in hot water or in a warm place for one and a half hours, then pour into a saucepan, and add $\frac{1}{2}$ a pint of milk. Heat over the fire slowly to boiling point, flavour with salt and pepper, and serve hot. Any undigested oysters may be strained out. The milk will be sufficiently digested during the few minutes which will elapse before the mixture boils, if heated gradually.

2. Predigested Milk Products.—Mention must be first made of Fairchild's peptogenic milk powder. By means of this powder and process cow's milk is so modified as to conform remarkably to normal mother's milk, thus affording a food for infants exactly suited to the powers of infant digestion; the amount of the predigesting process can be gradually reduced until the infant can digest normal milk. Savory & Moore supply a number of concentrated peptonised milk preparations—viz., condensed peptonised milk peptonised cocon and milk, a really excellent and highly

nourishing preparation; Café zylak, a peptonised coffee and milk (this when diluted with hot water makes a superior cup of café au lait); milk chocolate peptonised is a specially good sweetmeat for children; all are palatable and nutritious foods, which can be very readily prepared. Some of the milk companies prepare a predigested milk, and predigested varieties are sold under the name of Loeflund's peptonised milk and Backhaus milk. These are not to be recommended, as there is no means of knowing how far the predigestion has been carried.

Milk in combination with cereals with the starch partly or entirely converted into soluble carbohydrates.—The chief foods in this group are given in the table on the following page, which gives also the composition.

From the point of view of infant foods these foods have all the disadvantages of condensed milk, in respect of lack of freshness and deficiency of fat. The chief difference between these and condensed milk preparations is the form of the soluble carbohydrates in place of the cane sugar.

3. Predigested Meats and Peptones.-The advantages of having a meat nutriment which contains the albumins in a soluble and readily assimilable form is obvious in the treatment of those patients in whom the digestive powers are more or less in abeyance, either in acute or chronic medical conditions or in some surgical emergencies. Predigested soups and meats can be prepared at home (see p. 175); there are also many preparations in the market in which the proteins have been largely converted into albumins and peptones. These include various preparations of peptones, peptonoids, fluid meats, meat jellies, and meat powders The strong meaty odour and bitter taste of the peptones is an objection to their use to many patients. A further difficulty sometimes encountered is the occurrence of vomiting and diarrhœa induced by the albuminoids and peptones. The composition of the various preparations varies widely, the amount of protein-albumins and peptones--varying from .5 per cent. in Valentine's meat juice, to over 70 per cent. in Somatose. In some of the preparations, e.g. Carnrick's, a large amount of carbohydrate is present, this being derived

	Water.	Protein.	Fat.	Carboh	ydrates.	Ash.	Remarks.	
		-		Soluble.	Starch.			
Allenbury's No. 2 Food .	. 3.9	9.2	12.3	72·I		3-5	A malted meal and No. I Food.	
Horlick's Malted Milk .	. 2.5	15.4	8-8	69-2	٥·١	3.8	{Desiccated milk, wheat flour, barle malt, and bicarbonate of soda.	
John Bull No. 1 Food .	. 3.9	21-0	11-8	54.2		5+3	{ Maltose, 21.3; lactose, 29.4; dex- trin, 3.5.	
Loeflund's Cream Emulsion	. 24.3	8-2	15-3	49.4		2.6	{Made from milk and malted whea extract.	
Maltico	. 1.6	15.1	17-1		63-0	2.9	{ Contains milk and malted cer { eals; no starch.	
Manhu Infant Food .	. 8-8	8.7	5-6		75-9	I-0	(Desiccated milk and malted cere eals; much starch.	
Milo Food	. 3.8	14•3	5•5	58-9	15.3	2-0	Desiccated milk, with maltose and dextrins 27 per cent., and can sugar 25 per cent.	
Theinhart's Infantina .	. 5-0	16-1	5-0	53.6	16.7	3.4	{Desiccated milk and malted cer- eals, lactose, and cane sugar.	
Theinhart's Hygiama .	. 4.7	21.2	10-0	19•I	11.3	3.5	A richer food ; contains cocoa and cocoa butter.	

MILK WITH CEREALS

177

from wheat. The approximate composition of the chief peptone preparations is given in the table on p. 179.

Somatose is a meat preparation in which the albumin of the meat is mainly converted into albuminoids. It is a greyish powder, freely soluble in water, forming a practically tasteless solution. It contains from 60 to 70 per cent. of protein. It can be given in water, in tea, in soup, or in milk, in which it readily dissolves. One teapoonful is equal to about a $\frac{1}{2}$ ounce of lean meat. It costs 18. 8d. per ounce, and yields from that amount only as much nourishment as is present in about $\frac{1}{4}$ lb. of beef. It is a valuable preparation for increasing the nutritive value of other foods. Somatose is supplied in three forms: (a) somatose; (b) iron somatose, an organic combination of somatose and iron; (c) milk somatose, which contains somewhere about 5 per cent, of tannin.

Savory & Moore's meat peptone is another useful concentrated form of nourishment. It possesses a full, meaty flavour. It may be used as soup, or spread between bread and butter as sandwiches.

Benger's peptonised jellies.—These consist of meat and chicken respectively, boiled and digested by means of the tryptic ferment in the Liquor pancreaticus, by which means almost all the flesh is converted into soluble bodies. The fluid is then made into a jelly by the use of gelatine. These jellies can be used cold, or dissolved with hot water to form a soup.

Panopeptone is made from both meat and cereals, and claims to contain the nutritive principles of beef and bread.

4. Malt Extracts—Diastase and Maltose.—Diastase or malt is a vegetable ferment which has the property of converting starch into the soluble maltose. In nature it is the action of diastase which causes the ripening of fruits and vegetables by converting their starches into dextrins and sugars. Diastase is soluble in water and weak alcohol, and insoluble in strong alcohol; it is much more powerful than the ferments in saliva and the starch-splitting ferment of the pancreatic juice. It acts in alkaline solutions, but unlike the above ferments it continues to act in acid media, hence its action is not disturbed by the gastric juice.

		Water.	Meat Proteins.	Proteins, Albumins, and Peptones.	Extractives and other Matter.	Salts.	Remarks.
Antweiler's Peptone		6.9	3.2	74-6	1.7	13-0	
Armour's Wine of Peptone	.	83-0		3.0	12.9	I·I	and a second second
Benger's Peptonised Beef Jelly		89-0		7·I	2.2	0.8	Served in glass jars.
Brand's Beef Peptone .		84-6		7-0		I-4	{Made from beef, mutton, veal, and chicken.
Carnrick's Liquid Peptonoids	.	5-4		24-0	65.0 (chiefiy sugar)	5-2	Made from beef, meat, and milk ; nutritive value largely due to
Carnrick's Peptonoids .		2·I	12.2	4.0	77-0	4.5	carbohydrates.
Darby's Fluid Meat		25.7		30.6	30-I	13.5	
Denaeyer's Peptone		78.4					
Fairchild's Panopeptone .		81-0		3-0	15-0	1-0	Non-nitrogenous substances, chiefly sugar.
Kemmerich's Meat Peptone		33-3	1-1	47·I	10-2	7-7	(
Koch's Meat Peptone .		40-1	1.4	34.7	16-7	6.8	
Liebig's Peptone		31.9		33-4	24.6	9.9	
Mosquera Beef Meal			48-0	29-0	13-0		
Savory & Moore's Fluid Beef		27-0		8-1	(fat) 52.7	12·I	
Somatose		14-2		62.2	2.6	5.3	
Valentine's Meat Juice ,		59-0		6.6	22.7	11.5	

Approximate Composition of Peptone Preparations.

179

PEPTONE PREPARATIONS

Farinaceous meal of any kind mixed with one-eighth of its weight of ground malt forms a highly digestible combination. These malted foods are in great demand for the feeding of invalids and children in any condition where the digestive power has been weakened, *e.g.*, convalescence from fever, tuberculosis, sepsis, neurasthenia, and disorders of digestion. Malt extracts can also be made and added to any ordinary farinaceous dish.

Malt extracts are malt infusions evaporated down *in* vacuo at a low temperature in order not to destroy the diastatic ferment; this makes them expensive. The average percentage composition of malt extracts is as follows:—

Protein			5	to	6	per cent.
Soluble star	rch		10	33	15	33
Sugar			50	19	55	33
Ash .			I	22	2	39
Water			22	39	34	33

Malt extracts and malted foods in general are simply predigested starches, with other nutritive substances as above. A variety of malt extracts and malted foods are in the market, and these are of decided value in the treatment of many subacute and chronic diseases, such as neurasthenia, tuberculosis, and some forms of gouty dyspepsia. As foods they are, however, deficient in fats and proteins. A useful combination would be a farinaceous meal of any kind mixed with one-eighth of its weight of ground malt. The chief proprietary extracts of malt are :—

I. *Kepler's malt extract* is a thick, treacly preparation, and can be given in teaspoonful doses after meals in milk or sodawater, or it may be spread on any form of starchy food. This type of extract is a very good one to mix with cod-liver oil. It is rich in diastase.

2. Hoff's malt extract (or Homax) is given as a wineglassful with meals. It is a liquid preparation not unlike beer, and to many people is more easily taken than the sticky preparation. It can be taken diluted with water, soda-water, or milk. It contains considerable diastase, and not more than IO per cent. of alcohol. In the author's experience it is of special value in the treatment of some forms of indigestion in gouty subjects.

MALT EXTRACTS

3. *Trommer's diastatic extract of malt*, made from barley malt—very syrupy in consistence, and sweet. A teaspoonful dose at first is enough to start with.

4. *Maltine* is made from three cereals—barley, wheat, and oats. It is rich in diastase. It is frequently given mixed with equal parts of wheat or barley flour, the mixture being used as a diluent of milk. It may be taken after meals, either plain or in various combinations, such as cod-liver oil, hypophosphites, etc.

Bynin, a fluid malt extract prepared by Allen & Hanbury. In the desiccated malt extracts all the water has been removed, *e.g.* Curtis' desiccated malt extract and Gramalt.

Malt may also be made as an infusion at home, and can be prepared freshly; it is much cheaper than the preparations above mentioned.

Malt Infusion (Sir W. Roberts).

Crushed malt, 3 ounces.

Cold water, ½ pint.

Mix the malt thoroughly with the cold water in a jug. Let the mixture stand nine hours. Decant off the liquid carefully, and strain this through muslin until it comes out clear and bright.

This has a colour like dark sherry, and a faint maltish taste. It should be freshly made, as it is liable to ferment.

Malted Gruel.

The gruel may be made of any farinaceous substances—oatmeal, Quaker oats, Farina, arrowroot, barley or lentil flour, preferably those from prepared flour. (For method of making gruel, see p. 296.)

When cool enough to swallow, add the malt infusion or an extract of malt. About one tablespoonful of the infusion or a teaspoonful of the extract is sufficient to digest a plateful of gruel. The action is very rapid, and in a few moments the gruel becomes thin from the transformation of starch and maltose.

The malted proprietary foods in the market may be only partly converted (as in Table A, p. 182), into dextrins, maltose, and dextrose.

In some members of this group (Table A), the starch is little altered; in others, Allenbury's No. 3, Hovis babies' No. 2, and Moseley's food (Table B), considerable conversion has taken place; and it is stated that some of them, *e.g.* Coomb's malted food, are completely changed during the preparation, and therefore rank as *completely malted foods*. Mellin's food.

	Water.	Protein.	Fat.	0	arbohydrates		Bemarks.
		2 rootain		Soluble.	Starch.	Ash.	
		A. ST	ARCH 1	ITTLE A	TERED.		
T. & T. Food	5-5	10.3	2.3		80-5	1-4	Mainly starch.
Nicholl's Food of Health	11.9	7.7	I-7		76-9	I.7	33
Triticumina	8.6	12.5	2.2		75.7	1.0	59
Worth's Perfect Food	2.4	II.I	2.0		83-5	0.5	
				1			
Allenbury's No. 3 Food	3-0	10.3	1.0	22-2	62-9	0.6	Partly malted wheaten flour.
	3-0 7-2	10·3 16·2	1.0 3.9	22-2	62-9 71-0	0.6 1.8	Contains much starch.
					-		
Chiltine's Infant Food	7-2	16-2	3.9		71-0	1.8	Contains much starch. [Contains much starch. Said to b
Chiltine's Infant Food Coomb's Malted Food	7-2 7-9	16-2 12-1	3·9 2·8		71-0 76-8	1.8 0.4	Contains much starch. {Contains much starch. Said to b completely converted during mixing
Chiltine's Infant Food Coomb's Malted Food Hovis Babies' Food, No. 2 .	7-2 7-9 2-4	16-2 12-1 5-7	3·9 2·8 0·I		71-0 76-8 90-1	1-8 0-4 1-7	Contains much starch. {Contains much starch. Said to b completely converted during mixing

5. Partially Malted Foods.

182 PATENT, PROPRIETARY, AND PREDIGESTED FOODS

BENGER'S FOOD

Horlick's food, Hovis babies' food, No. I, are examples of completely malted foods.

Of foods which are *completely malted* or nearly so, the best are Mellin's, Horlick's, Paget's malted farina, Chiltine maltose food, Diastased farina, Hovis babies' food, No. I. The composition of these is given in the following table:-

	Water.	Protein.	Fat.	Carbohydrates.		Ash.
		Frotein.	rat.	Soluble.	Starch.	Asn.
Chiltine Maltose Food	4.6	5.3	0.2	87.6		2.2
Diastased Farina Horlick's Malted Food	8·3 9·7	7.6 10.4	I•3 0•3	81.7 76.8	2.2	I·I
Hovis Babies' Food, No. 1	3.7	7.7	0.3	86.6	2.2	1.8
Mellin's Food (maker's analysis)	5.6	7.5	0.3	59.6		5.6

C. STARCH COMPLETELY CONVERTED.

 Invalid Foods.—These are a group of foods of various composition that are of great use in the dietary of invalids.

Benger's food contains ferments which convert the proteins and starch during the preparation. It consists of cooked wheaten meal, to which is added the natural digestive ferment of the pancreas.

			Carboh	ydrates.	
Water.	Protein.	Fat.	Soluble.	Starch.	Ash.
11.2	10.4	I.I	9.9	66.3	0.9

When mixed with warm milk, as recommended, the carbohydrates are nearly all converted into soluble dextrin and sugar, and the proteins are also partially peptonised. This is certainly one of the most useful proprietary foods on the market. It is specially useful in the feeding of weakly infants, and in cases of acute gastric intestinal derangements such as typhoid fever and malnutrition generally.

Benger's pancreatised lentil flour is specially prepared for children and invalids. Lentils form a highly nutritious food, being rich in nitrogenous matter, and the method of preparation of the flour makes it easy of digestion.

Savory & Moore's best food for invalids.—The manufacture

of this food was originally suggested by Liebig, but the process has since been much improved. The flour is specially prepared and then partially malted. On mixing in the manner described on the label of directions, the diastase converts the carbohydrates into soluble forms. It is very digestible, and may be given in all cases in which a milk diet is indicated. Its pleasant malty flavour makes it a favourite food.

Savore is another nutrient food prepared by Savory & Moore. The carbohydrates are partially malted and contain active diastase, assisting enfeebled digestive function. The milk and cereal proteins are not peptonised, so that the digestive apparatus has little work to perform.

Allenbury's malted food, No. 3, like the above, is a farinaceous food which requires the addition of cow's milk. It is a partially digested food composed chiefly of carefully cooked wheaten flour; to this is added malt in a soluble form. This food, though intended primarily for the use of infants after the fifth or sixth month, is of great value for invalids and convalescent patients who require a light and easily digested diet.

Carnrick's soluble food is another preparation in this class :-

			Carboh		
Water.	Protein.	Fat.	Soluble.	Starch.	Ash.
5.17	16.6	5.5	28.1	41.5	3.0

It consists of desiccated milk, malted wheat flour, and milk sugar. In the preparation the starch granules are partially digested, but much starch remains unchanged. This preparation is not so valuable as those mentioned above, as the latter have the advantage of being made with fresh milk.

By the use of the above-mentioned foods in combination with milk, a variety of dishes can be made. The special directions for each food are detailed on the tins, but the following notes will be found useful:—

I. Invalid Food.

I ounce of invalid food. 4 tablespoonfuls of cold milk, $\frac{1}{2}$ pint boiling milk.

INVALID FOOD PREPARATIONS

Mix the food into a paste with 4 tablespoonfuls of cold milk. Add this gradually to the $\frac{1}{2}$ pint of milk, which should be almost boiling; keep stirring all the time. Set aside in a warm place for twenty minutes; then boil the whole for a minute, stirring all the time, and strain if necessary. This can now be taken as an invalid food, or used in the making of various dishes. The following are useful recipes.

2. Custard Pudding.

$\frac{1}{2}$ pint of invalid food made with milk. 2 eggs. 2 teaspoonfuls of sugar.

Prepare the food according to direction on the tin ; after it has cooled, add to it the sugar and the eggs well beaten. Four into a greased piedish and bake in a moderate oven from ten to fifteen minutes. Flavouring, such as nutmeg, cinnamon, or grated lemon rind, may be added. It can be served hot or cold.

3. Batter Pudding.

pint of invalid food made with milk.

2 eggs. A pinch of salt.

Take the prepared food and let it boil up. Allow to cool, add the salt and eggs, well beaten. Pour the mixture into a well-greased basin, cover with greased paper, and steam slowly for half an hour. Do not fill the basin too full, as the pudding will rise. When ready it will be firm to the touch. It can be served with sugar, preserves, or meat gravy.

4. Invalid Food Jelly.

 1/2 pint of invalid food with milk.
 1/2 ounce French leaf gelatine.

 2 teaspoonfuls of castor sugar, and flavouring.

Make the invalid food. Add while hot the gelatine, and stir over the fire until dissolved. Add the sugar and any suitable flavouring—port, sherry wine, lemon, vanilla. Pour into a wetted mould until set. Turn out and serve cold.

5. To prepare Peptonised Cocoa and Milk with Invalid Food.

Take I tablespoonful of the food ($\frac{3}{4}$ ounce) and I or 2 teaspoonfuls of cocoa (any good brand). Mix together in a basin and add gradually 8 tablespoonfuls of cold water. Then add slowly a pint of boiling milk and water (say half and half). Set aside to digest for ten or fifteen minutes, then pour into a clean saucepan and bring to the boil. When cool it is ready. Sweeten to taste. Take half the above quantities for a breakfast cup.

The natural digestive principles contained in the Benger's food digest the cocoa as well as the milk with which it is mixed. The Benger's food is also partially digested.

6. Invalid Food with Chocolate.

Prepare the food in the usual way according to the directions on every tin, then add your chocolate grated. Those who are not fond of

chocolate may relish the food better if it is flavoured with cinnamon, and for this an inch or so of cinnamon stick will be sufficient for a breakfastcup of invalid food. Others again prefer the flavour of lemon, and in this case a small piece of lemon rind, pared off very thinly, is better than essence of lemon.

In these ways one is able to vary the taste of the food to please even the most fastidious invalid.

7. Invalid Food and Raw Egg.

Beat up a fresh egg to a froth, then add the prepared food, gradually stirring the while. Brandy, sugar, or other flavouring may be added if desired.

N.B.—The prepared food should not be hotter than can be sipped comfortably, when the egg is added.

8. Arrowroot Pudding, made with Prepared Invalid Food.

I tablespoonful arrowroot.	A sprinkling of nutmeg.
2 teaspoonfuls sugar.	I egg.
1 what we wanted	town lid for al

pint prepared invalid food.

Method.—Mix the arrowroot with a little cold water, add the prepared food to the mixture whilst stirring ; return the whole to a saucepan and boil three or four minutes, add the sugar and nutmeg, beat up the egg and add to the mixture. Pour into a buttered dish and bake in a slow oven.

9. Queen Pudding, made with Prepared Invalid Food.

h pint prepared food.	1 tablespoonful jam.2 tablespoonfuls castor sugar.
2 eggs.	$\frac{1}{3}$ pint of white breadcrumbs.

Flavour with vanilla or lemon rind.

Method.—Mix the breadcrumbs, I tablespoonful sugar and butter, together in a basin, pour over these the prepared food, stir in the yolks of the eggs, previously well beaten, and the flavouring ; pour the whole into a buttered dish, and bake twenty or thirty minutes, or until set. Then spread the jam on the top, beat up the whites of eggs to a stiff froth, add to them the remainder of the sugar, pile this on the top of the pudding, and return to the oven until set. Serve hot or cold.

10. Sago Pudding, made with Prepared Invalid Food.

I ounce of sago.	A little grated lemon rind.
I ounce of castor sugar.	A pinch of salt.
1/2 ounce butter.	$\frac{1}{2}$ pint of water.
1 nint pre	pared food.

Method.—Put the sago into a saucepan with the water and salt, and slowly simmer for twenty minutes to half an hour. Then add the prepared food, sugar, lemon rind, and the egg, previously well beaten. Pour into a buttered dish and bake in a slow oven for about half an hour. Semolina may be used instead of sago if preferred.

CHAPTER X

FOOD PRESERVATIVES, FOOD ADULTERATION, AND DISEASES CAUSED BY FOOD

I. FOOD PRESERVATIVES

PAGE	PACE
1. Drying, smoking, and salting . 187	4. Antiseptic and preservative sub-
2. Freezing and cold storage . 188	stances · 189
3. Exclusion of air-canned foods . 188	General effects of preservatives . 189
	Food adulteration 190

PRESERVED foods of all kinds now enter so largely into the daily dietaries of nearly all classes of the community that some reference must be made to the different methods of preservation of foods, and to their effects on the nutritive value of the food.

I. Drying, Smoking, and Salting.

(a) Dried foods. — Milk, vegetables, and fruits are preserved in this way. The watery constituents of the food may be partially removed, as in the case of condensed milk, or completely removed, as in the desiccated form, where the dried powder is used to increase the nutritive properties of other foods. Tea and coffee are examples of foodstuffs prepared in this way, so also are peas, beans, grapes (raisins), apples, prunes, and figs. Sugar or salt are frequently employed to aid the drying and to assist in preventing the decomposition of the food. Pemmican is a good example of a concentrated food of a mixed kind. It consists of slices of meat cut and dried in the sun, to which is added fat, sugar, and dried fruit.

(b) *Smoked food*.—The process of smoking is applied to beef, fish, tongue, ham, and bacon. It consists in hanging

187

188 FOOD PRESERVATIVES, FOOD ADULTERATION, ETC.

the meat in a chamber, in which the air is saturated with wood smoke, the antiseptic substances derived from the combustion of the wood impregnating the outer layers of the meat and so preserving the whole. This process is usually employed after salting. Meat so prepared is not so easily digested as fresh meat.

(c) *Salting*.—The addition of salt to meat or fish absorbs the moisture, and dries and preserves the meat. In the process some of the extractives and salts of the meat may be removed. Food so prepared is rather less nutritious and digestible than fresh meats. Salted meat requires prolonged cooking.

2. Freezing and Cold Storage.

(a) The process of freezing consists in subjecting meat to a temperature of about 26° F. below zero, the meat when hard being transferred to a refrigerating chamber. Meat so prepared can be kept almost indefinitely. Frozen meat should be cooked when thawed, as decomposition sets in more readily than in non-frozen meat. Frozen meat loses some of its nutritive value in cooking, this loss being greater than in the case of non-frozen meat; it also loses a little delicacy of flavour. These disadvantages, however, are more than outweighed by the diminished cost.

(b) Treatment by refrigeration.—Here the meat is not actually frozen, but is kept in chambers maintained at a temperature a few degrees above freezing point. The temperature is maintained by a draught of cold air. This process involves less alteration in the meat than freezing. In addition to meat, fish, eggs, fruits, and vegetables can be so treated.

3. Exclusion of Air-Canned Foods.

The decomposition of all foods is prevented or retarded by excluding air from the food. This is done by the process of canning, or by varnishing the food, or by covering it with a substance of an impermeable nature, such as melted fat.

Canned foods are very extensively used at the present time. The food is first made sterile by heat, or by the use of chemicals—the latter method being often abused in the

CANNED FOODS

hands of unscrupulous people. After the fresh food is placed in the new tin can, the lid is soldered on, leaving a minute hole on the top for the escape of air and steam. The can is then immersed in a bath of boiling fluid which has a higher boiling point than the water in the food. The latter boils, expels at first air, then steam, and so cooks the food, rendering it aseptic. The lid is then soldered, so as to render the can airtight. It should be noted, however, that the presence of anaerobic bacteria in the food may induce decomposition of the food so treated. Canned foods are on the whole less digestible and also less tasty than fresh foods. It has also to be borne in mind that some people may have an idiosyncrasy to the preservative used. The possibility of the occurrence of copper, tin, lead, or zinc poisoning from the prolonged use of canned meats must be borne in mind. The ingredients in many foods have a solvent action on the cans, as a result of which toxic symptoms are set up.

4. Antiseptic and Preservative Substances.

A large number of substances are used for this purpose. Many of these are innocuous, *e.g.*, sugar, salt, oil, and vinegar; others are harmless in minute doses, but injurious in the amounts that are occasionally present, such as salicylic acid, formalin, borax, sulphuric acid.

The process of food adulteration has called for legislative action, but the condition is not always easily detected by any analytical method. It has been shown experimentally that the addition of boric acid to the food in the proportion of $\frac{1}{2}$ per cent. is not injurious to health; this would be equivalent to the consumption of about $7\frac{1}{2}$ grains of boric acid daily. In conditions where the excretory functions of the kidneys or bowels are defective, smaller amounts of salicylic acid, borax, formalin, and the like in the food would produce injurious results more readily than order normal conditions. The injurious results that may be induced are gastro-intestinal derangement, albuminuria, and an impairment in the general health.

General effects of preservatives on the food. — Generally speaking, the effects of preservatives are to render the food a little less nutritious, probably by interfering with the normal

190 FOOD PRESERVATIVES, FOOD ADULTERATION, ETC.

action of the digestive ferments. In some cases the food is rendered less tasty, and its nutritive value thereby impaired.

2. FOOD ADULTERATION.

Food may be adulterated either by the fraudulent substitutes of cheaper foods, or by the addition of substances which have a deleterious action. The objects arrived at by the manufacturer who engages in this malpractice are-(I) to increase the bulk of the food; (2) to give an erroneous impression as to the strength of the food; and (3) to alter the appearance in a manner favourable to the manufacturer. An instructive table illustrating the extent to which adulteration of food was practised in America prior to the passing of the Pure Foods Act is given by Thompson as follows. This shows that about 40 per cent. of foodstuffs were adulterated. The forms in which food may be adulterated are legion. As common examples, mention may be made of wheat flour with bran, milk with water and sugar, powdered sugar with barium sulphate, honey with glucose, coffee with sugar and caramel, oleo-margarine as butter, pickles with copper and iron; wines and liquors with hæmatoxylin, alum, and other salts; olive oil with cotton-seed oil. The adulteration of flour by bleaching is fully dealt with on p. 90.

			Total.	Adulterated.	Unadulterated
Baking-powder .			50	45	II
Butter			147	29	118
Canned Goods .			6		6
Catsups, Pickles .			57	45	12
Coffee		.	3	I	2
Cornstarch			ĩ		I
Flour (Wheat) .			20		20
Jellies, Preserves .			23	18	5
Lard			40	II	29
Milk (Sweet and Bu	uttermi	lk)	150	35	115
Mince Meat			7	7	
Oleo-margarine .		.	18	16	2
Olive Oil		.	2	I	I
Pepper, Spices, etc.			14	II	3
Sweet Cider and G	rape Ju	lice	3	3	
Syrups, Honey, and	1 Sugar	r .	50	9	41
Vinegar			126	59	67

Table illustrating Adulteration of Foods.

DISEASES CAUSED BY FOOD

3. DISEASES CAUSED BY FOOD.

PAG	PACE
Ptomaine poisoning 19 Food-poisoning due to poisoned	Food-poisoning due to grains . 192 Foods containing parasites or their
non-putrefying meat 19	embryos 192

In other sections we have considered diseased conditions induced by over-feeding, over-drinking, and under-feeding; reference must now be made to some special diseases dependent on dietetic sources.

Ptomaine Poisoning .- This may arise from tainted meat. milk, or fish, more especially shellfish. Ptomaines are alkaloidal substances produced by decomposition, or putrefaction of proteins under the influence of bacterial action. The bacilli specially associated with meat-poisoning include some members of the anaerobic group, e.g. Bacillus botulinus, which occurs notably in tainted ham and sausages; also bacilli of the protein group, such as Bacillus butyricus, which normally cause putrefaction in wholesome food; and various members of the para-typhoid group, especially the Bacillus enteritidis of Gärtner. Serious and even dangerous symptoms -pain, sickness, vomiting, collapse-may arise from eating food tainted as above. In the case of poisoning from eating tainted fish or mussels, the symptoms may arise within an hour or two, and affect mainly the central nervous system. Ptomaine poisoning more commonly arises from eating canned meats which have stood some time after opening. In these cases it may not be easy to determine whether the poison is derived from the tainted meat, or is due to metallic poisoning from ingredients used in the process of tinning. It is well also to keep in view the possibility that it is the result of the "preservative" used. In addition to meat-milk, cream. ice cream, and cheese may also be tainted and induce acute ptomaine poisoning. In connection with ptomaine poisoning, it is important to keep in mind the frequency with which idiosyncrasy is met with to special articles of diet, such as shellfish, strawberries, and the like,

Food-poisoning due to poisoned non-putrefying meat.— Reference must be made to the occasional occurrence of cases of this kind, e.g., turkey eating deadly nightshade leaves,

192 FOOD PRESERVATIVES, FOOD ADULTERATION, ETC.

followed by symptoms of atropine poisoning in the human subject; grouse and hares have been known to be poisoned through eating the tender shoots of the laurel and rhododendron shrubs; oysters similarly may be the cause of typhoid, from being taken from contaminated oyster-beds.

Food-poisoning due to grains.—Mouldy flour and unripe grains when old develop poisons from decomposition of their gluten. The more common diseases that are so induced are ergotism and pellagra. The symptoms of ergotism may be of a gangrenous or convulsive character, and are due to the action of the fungus *Claviceps purpurea*, which grows on rye. Pellagra is a disease of Southern Europe which arises from eating fermented unripe maize or Indian corn made into polenta. It is characterised by an erythema of the skin accompanied by severe mental symptoms. The disease is said to be preventable by the addition of salt to the commeal.

Lathyrism is a condition analagous to ergotism and pellagra, but resulting from the adulteration of flour with a grain called the chick-pea vetch; it is met with in India, Italy, and France.

Foods containing parasites or their embryos.—Food sometimes serves as the medium for the introduction of parasites or their embryos, such as tapeworm, roundworm, echinococcus, and trichina. The chief source of infection is the use of raw or imperfectly cooked flesh, a rarer source being the ingestion of vegetables that have been tainted from the excrement of infected animals. Trichinosis is acquired from eating ham or pork infected with the parasites. It may be a serious, and is sometimes a fatal disease.

DEPART. PHARMOGOLOGY, WESTER. UNIVERSITY, LONDON, ONT.

CHAPTER XI

DIET AT DIFFERENT PERIODS OF LIFE

			PAGE				PAGE
Childhood							
School age	٠		. 201	Pregnancy			. 211

Diet during Childhood, from Two Years to Seven Years of Age.

PAGE	PAGE
Importance of promoting mastica-	Meat foods
tion , 193	Foods to be avoided 199
Normal weights and heights . 195	Daily dietary 199
The food requirements of children 195	Diet for a "gouty" child 200
Proteins, fats, carbohydrates 196	Diet for a child predisposed to
Milk, eggs, bread foods 196	tuberculosis 200
Cereals, vegetables, fruits 198	Diet for a "nervous" child 201
Puddings	

(See also Infant Feeding, p. 226.)

A COMMON fault in the feeding of children is giving a diet which consists too largely of pultaceous foodstuffs, which require little or no mastication. Such foodstuffs are usually of a kind which lead to acid fermentation. Serious consequences follow this defective system of feeding. In the first place the muscles of mastication and the jaws are imperfectly developed, with the result that the post-nasal space is small in size and liable to be further encroached on by excess of lymphoid tissue (adenoids), with resulting unfavourable effects on the growth and general nutrition of the child Secondly, the carbohydrates of the food lodge round the teeth and undergo acid fermentation, with resulting dental caries. A first essential in the feeding of children, therefore, is to see that the food is of a nature that demands mastica-

198

N

194 DIET AT DIFFERENT PERIODS OF LIFE

tion. At each meal the child should receive one or other of the following articles of diet, baked bread (slice of ordinary bread placed in a quick oven until it is quite dry and crisp), milk toast (thin slice of stale bread dipped in milk and baked in a slow oven until it is brown), unsweetened rusks, unsweetened biscuits, oatcakes, unfired bread (Christian's, p. 529), apples, bananas, and nuts. As these forms of administering carbohydrates tend to lessen the bulk of food consumed, it is important to supplement it by extra fat or sugar. The latter is unfavourable to the teeth, and an extra supply of fat or cream should therefore be given. After a meal which contains much carbohydrate in the form of cakes, or sweets, the acid in the mouth may advantageously be neutralised by the salts present in a little raw fruit, such as apples, bananas, or nuts.

There is another point of great importance in the diet of children at this period of life that is usually lost sight of, viz., the necessity of adapting the diet to the diathesis of the child. The diet of a child of tuberculous stock, of say five years of age, is different from that of a gouty child of the same age. This point is one of great practical importance. The former child is usually of comparatively feeble development, shows relatively little muscular activity, is slightly anæmic, and altogether forms a marked contrast to the welldeveloped, muscular, active child of good colour that is characteristic of the gouty diathesis. Attention will first be directed to the dietetic management of the average child, one with no specially pronounced diathetic tendency, and thereafter to the diet appropriate to the child of gouty stock, to the highly nervous child, and to children predisposed to tuberculosis.

From two years of age onwards the normal child has a well-developed digestive apparatus and a keen appetite, and is well able to digest most foodstuffs if given in moderation. The teeth by this time are through the gum, and it is of the greatest importance that they should get a diet which develops the art of mastication. The movement of the jaws in mastication in growing children promotes the development of the muscles of the tongue, palate, and naso-pharynx; it, at the same time, favours the normal development of the nasal

FOOD REQUIREMENTS OF CHILDREN 195

and naso-pharyngeal cavities, which is of so great importance for the purposes of respiration and general nutrition. Too much importance, therefore, cannot be devoted to the question of a proper diet in the developing period.

The following table gives the average weights and heights of children at different ages. It should be borne in mind that these averages are calculated from tables of the weights and heights of a large number of persons, and though accurate as a general guide, are not necessarily true for each person. A deviation of 15 per cent, in either direction from the standard is not seriously regarded. Of more importance than the actual weight is the proportion between height and weight. Care must be taken that patients who are weighed periodically should always be weighed under precisely corresponding conditions as to scales, clothes, etc.

MALES.			FEMALES.			
Age last birthday. Height.		Weight.	Age last birthday.	Height.	Weight.	
	ft. in.	st. 1b.		ft. in.	st. 1b.	
I	2 51 2 81	I 41	I	2 33	I 4	
2			2	2 7	I II	
3	2 11		3	2 10	2 31 2 8	
4	3 I	2 9	4	3 0	2 8	
5	3 4	2 12	5	3 3	2 II	
6	3 7	3 21	6	3 3 3 6 3 8	2 133	
7	3 10	3 74	7 8	3 8	3 5	
8	3 II	3 13	8	3 101	3 10	
9	4 17	4 41	9	4 01	3 13	
IO	4 34	4 II1	IO	4 3	4 6	
II	4 51	5 2	II	4 3 4 5	4 12	
12	4 7	5 64	12	4 71	5 6	
13	4 9	5 123	13	4 94	6 3	

The Food Requirements of Children.—The quantity of food required by children is out of proportion to their size and weight, for the following reasons: the *rapid growth* taking place requires muscle-forming protein material for the constructive processes; the *incessant activity* calls for an abundant supply of energy-producing food—carbohydrates and fat: the *loss of heat* in children is more rapid than adults, and an abundant supply of heat-forming food is necessary. The general principles of treatment are as follows:—

I. An abundant supply of protein, carbohydrate and fat.

DIET AT DIFFERENT PERIODS OF LIFE

196

- 2. The meals to be given at regular hours, nothing being given in the interval.
- 3. The diet should be simple, nothing being necessary to tickle the palate or stimulate the appetite.
- The diet should include a sufficient amount of hard food, so that the habit of proper mastication may be acquired.

Proteins are best supplied in the forms of milk, eggs, and the proteins in the various cereals and legumes. The proteins of red meat and white meat are very appetising, and much relished by children, but they should be used sparingly. Fish, chicken, and rabbit are preferable to red meats. Meat soups thickened with various cereals and vegetables may be recommended.

Milk should be the great standby; in the feeding of children the allowance of 2 to 3 pints of milk daily, according to age, is not at all too much for a child. Some of this can be taken plain, some mixed with cocoa to make a hot drink, and the remainder used in the cooking of gruels, puddings, custards, etc.

Carbohydrates are mainly supplied by bread in all its varieties, also by the different cereals, and by vegetables properly prepared.

Fats.—Cream, butter, bacon fat, dripping, suet, yolk of egg, are all forms in which fat can be presented to children in an appetising form. Fat is a most important element in the food of children at this period of life. Cream and butter are excellent forms of administering fat to growing children. From I to 3 ounces of cream may be given daily, this being given in the form of creamy milk, or with puddings or stewed fruit. Bacon fat and marrow fat are excellent forms of fat administration. Good recipes are here given :—

Bacon Rashers.

Choose a piece from the back or streaky part of the pig for these. Remove the rind (which should be reserved for the stock pot), and cut the bacon *in very thin*, even slices, with a very sharp knife. These may be fried, toasted, or baked.

To fry bacon.—Place the slices in a cold frying-pan and cook until the fat is transparent, turning the rashers once or twice. It must be cooked slowly or the fat will become scorched and toasted. If not wanted crisp

and dry, turn the slices before they look clear, and remove them before all the fat is run out.

Toasted bacon is easily done by means of a Dutch oven or a toaster or toasting-fork in front of the fire, putting a plate underneath to catch the fat. The fat of the bacon when cooked should look transparent and crisp. The flavour of toasted bacon is superior to that which is fried or baked.

Baked bacon.—Melt a little fat in a dripping tin ; when quite hot but not scorching, lay in the slices of bacon. Place them overlapping each other so that the fat of one piece rests on the lean of another ; cook about ten minutes in a good oven.

Bacon rolls, which are used as a garnish for many dishes, are made by cutting the bacon very thin, then rolling the slices up neatly, and slipping several together on a thin skewer. These should be baked or toasted.

Bacon should be served on a hot-water dish if possible, and it may be served on small pieces of bread which have been fried in the bacon fat. Eggs and bacon served together are too rich a dish for invalids, and not necessary for children.

Marrow Bones.

Ingredients: Marrow bones, flour, dry toast. Saw the bones into short lengths, cover the ends with a paste made of flour and water, tie them in a floured cloth, and boil from one and three-quarters to two hours. Remove the cloth and crust, set the bones upright on a dish covered with a hot napkin, and serve with dry toast.

Marrow Toast.

Marrow from two beef bones, buttered toast, salt and pepper. Soak the marrow in tepid water for two hours. About fifteen minutes before the dish is wanted, cut the marrow into inch lengths, place them in cold water, and bring rapidly to boiling point and drain well. Have some squares of very hot, well-buttered toast, put the marrow on them, breaking it up and spreading it with a fork, and season with salt and pepper. Place the toast before the fire or in a hot oven until the marrow is thoroughly melted. Then serve as hot as possible. When savoury marrow is prepared, sprinkle the above with chopped parsley, chives, and lemon juice, just before serving.

Eggs are excellent for children; given every day, a child tires of them, and in some children they cause "biliousness." Very occasionally children cannot take eggs.

Bread and biscuits form the staple method of administering carbohydrates. The bread should never be new. It should be given twice daily as dry, crisp toast, or as baked bread, as these promote mastication. Dry, crisp rolls are also advisable. New scones and buns are not advisable, but on

198 DIET AT DIFFERENT PERIODS OF LIFE

the second day are very good if toasted. These different bread foods promote mastication, if care be taken to see that the child is not allowed to swill them down with fluid. Plain biscuits should always be available, but rich sweet varieties should only occasionally be given. Plain sponge cake and biscuits are also allowable. But all rich cakes with fruit, rich butter pastry, and heavily iced cakes should be withheld.

Cereals.—Almost any kind of cereal may be given for breakfast, and a sufficient variety should be given to prevent the child tiring of them. The following may be recommended :—Oatmeal, whole-wheat flour, as Wheaten groats or Artox, Hominy, puffed rice; pease flour, lentil flour, maize flour, are also good. (See also Cereals and Legumes, pp. 86, 101.)

Vegetables may be given for dinner, such as plain boiled or mashed potatoes, plain boiled and well-cooked cauliflower, spinach, cabbage, or lettuce rubbed smoothly down and well boiled.

Meat foods.—Fish of the white varieties, boiled, broiled, and fried, are always allowable. Chicken and rabbit may be given twice a week. Beef and mutton boiled and roasted is quite digestible, but it is generally advisable not to start with red meats until towards the end of this period.

Broths and soups should not be made too strong, or thickened with meat purée; but meat stock can be added to good vegetable soup made with carrots, turnips, onions, leeks, potatoes, lentils, peas. This may be thickened with barley, rice, tapioca, groats, sago, macaroni, yolk of egg, cream. A nourishing fish soup can be prepared and thickened by adding a purée of the fish.

Puddings should be taken once daily, the most suitable being custards, plain, baked, or boiled; milk puddings of different grains made with or without eggs; jelly (lemon or orange or other fresh fruit); curds with cream. Suet puddings are less digestible, and should certainly not be given frequently.

Fruits are good for children; the fresh juice contains properties which are good for the blood, and they contain sugar in an easily assimilable form. Some fruit should be taken daily. Of fresh fruits, oranges, apples, grapes, bananas, may be taken, avoiding the skin and stones. The fresh berries—raspberries, red and white currants, brambles, etc.—are best cooked and the juice eaten with a pudding. Strawberries should be given very sparingly, as in many children they disagree.

Stewed fruit—apples, prunes, rhubarb, apricots, pears—may all be given as an agreeable change to the milk puddings.

Sugar.—The growing child demands sugar, and usually shows a great craving for it. It is best to supply this in the form of sweet pudding or stewed fruit. Honey, syrup, jam, eaten with bread and biscuits, are also good. A little good chocolate or pure plain toffee drop can do no harm in moderation, but the indiscriminate partaking of confectionery is prejudicial to the teeth and to the general nutrition.

It will be convenient at this stage to indicate the special articles of food which may with advantage be withheld from children under seven years of age.

Meats.—Sausage, pork, salted fish, corned beef, goose, kidney, liver, stewed meats.

Vegetables.—Fried vegetables of all varieties, raw or fried onions, raw celery, radishes, lettuce, cucumbers, beetroots.

Bread and cakes.—All newly baked bread, rolls, scones, buns. All rice cakes containing dried fruits and thick icings.

Dessert.—Candies, pies, tarts, pastry of every description.

Drinks .- Tea, coffee, wine, beer, cider.

The following diet sheet is adopted for a child at this period of life. The actual amount of the foodstuffs to be given will vary with the age and size of the patient :---

Meals.

If child awake early (6 to 6.30 A.M.)—Drink of milk, a piece of dry bread, or plain biscuit.

Breakfast: 8 A.M.-

Milk to drink, or cocoa made with milk.

A well-cooked cereal with salt and cream (no sugar or syrup).

Toasted bread and butter (with crusts), a little jam.

This should be a sufficient breakfast for children up to seven years, but if more is found necessary it should not be more than an egg boiled, poached, or scrambled, or a little fish. A little fresh fruit may be taken after breakfast or during the forenoon,

During the forenoon, about 11 A.M., a drink of milk and a biscuit is advisable, or fruit may be taken.

Dinner—Milk to drink and toast to eat (with crusts); and a two-course dinner as follows. As the child get older, soup and a more liberal supply of vegetables may be added.

I	2	3	4	5
Soup, well thickened,	Eggs with a vegetable,	Fish, Potatoes,	Chicken or rabbit,	Roast meat, Potatoes,
Milk pudding.	Junket.	Suet pud- ding.	Stewed fruit.	Custard.

Tea-Milk, or milk and cocoa; bread and butter, biscuits, plain scone, jam.

Supper-Milk and bread and butter, with a cereal (e.g. gruel).

The child should be taught to eat slowly, and to chew the food well. In this connection attention may again be directed to the importance of such articles of diet as crusts of bread, crisp rolls, and the like being given daily, care being taken that the child chews the food and does not merely wash it down with fluid. The importance of this can hardly be overestimated. The quantity of food depends largely on the appetite of the child. The appetite should not be forced,

If the food is not all taken, it is well to wait until the next meal. Loss of appetite is often an indication that the digestive organs require a rest. This rule does not apply to sick children.

Diet for a "Gouty" Ohild.—In families where there is a marked gouty tendency the diet of the children should be carefully regulated, since it is certain that with care much can be done to eradicate the tendency. The special points to observe are :—(1) The necessity of bringing up the child very largely on a lacto-vegetarian diet; red meats of all kinds should be withheld, or, at most, given very occasionally; and (2) sugar and foodstuffs rich in sugar should be given sparingly. If the child is carefully dieted along these lines during the growing period, he will be much less prone to develop gouty symptoms in later life (see also p. 526).

Diet for Children predisposed to Tuberculosis. — In families where there is a marked tendency to tuberculous disease the question of diet is a highly important one, since, as in the case of gout, much can be done to eradicate the tendency. The special feature about the diet in such cases is

DIET FOR CHILD OF TUBERCULOUS TENDENCY 201

the necessity of an increased amount of animal protein food, and more especially meat or raw-meat juice. The beneficial effects of a properly planned dietary in these cases are very remarkable. Needless to say, the appropriate diet must be continued for many months, or even for a year or two, if the best results are to be obtained. The following diet sheet is adopted for a child of five or six years of age with a strong hereditary tendency to tuberculosis :---

Diet for a child of five years, of tuberculous stock.-This dietary contains a more liberal supply of animal proteins in the form of milk, eggs, meat, and soup than an ordinary diet, the diet including 2 pints of milk, and meat foods at least three times daily. This point should be insisted on and continued during the growing period.

6.30 A.M.-Milk, biscuit and butter.

Breakfast-Milk, butter, bread, egg, fish, or bacon.

Lunch-Cup of soup (meat stock), or egg flip.

Dinner-

Soup, with raw Pounded meat meat. Curds and cream, Stewed fruit cream, Custard pudding, Vegetable, Glass of milk. Glass of milk.

Fish, with and vegetable, Glass of milk.

Chicken. sauce, potato, Bread sauce, Blancmange cream, Glass of milk.

Tea-Milk, bread and butter.

Supper-Good meat soup, thickened with milk ; or egg, or meat puree, or lentil purée.

Diet for the "Nervous" Child .- In children, where there is a family history of nervous disorders, including mental derangements, careful regard must be paid to the diet. It must essentially be of a non-stimulating character; meats and meat foods must be withheld, milk, farinaceous foods, fruits, and vegetables forming the dietary. The diet should be of the lacto-vegetarian character described on p. 526.

Diet during School Life.

During this stage of life the rapid growth and incessant activity still continue, and to this is now added the brainwork. It thus follows that growing boys and girls require a large amount of nourishing food.

If a child has been wisely brought up and has a duly proportioned amount of work and play and sleep, his appetite is the best guide to the amount of food required. The appetite of a child that has been pampered, and has not been brought up on plain, wholesome food is not a reliable guide to the amount of food required.

A very important point in the diet of young subjects is that of not starving the growing child in any one foodstuff. A requisite amount of proteins, fats, and carbohydrates is essential. To stint is very often to starve, therefore in arranging the diet the meals should be at regular intervals, three good meals being given daily. A due amount of consideration must be given to the whole diet. Abundance of milk, a fair supply of fresh meat, and a liberal amount of vegetables and fruits, are the essentials in the dietary of this period. The question of hours is important. Breakfast should be punctual, to allow the child to have time to eat a good hearty meal, and have time before starting for school to get the bowels attended to. Day scholars are often much upset through neglect of this wholesome rule. The meals should not be bolted, ample time being taken to effect proper mastication of the food The following dietary may be recommended :---

The breakfast should be the heartiest meal of the day. Begin with a small plate of porridge and glass of milk; this followed by an egg or fish, bread and butter, or toast and butter, and tea or coffee largely made with hot milk; jam or marmalade and oatcake.

- II.30 A.M.—A dry biscuit and a drink of milk (not hot scones, buns, or pastry); a little fresh fruit, e.g., apple, orange, or banana.
- Dinner, in the middle of the day, should consist of soup, meat, vegetables, and pudding. The soup does not require to be made of rich meat stock—lentil, pea, broth, or rice soup are all excellent, giving a good foundation for the meat course.
 - Meat.—Roast, boiled meat, and stews are the best, served always with potatoes and a vegetable.
 - *Pudding* should be varied : suet puddings with fruit or jam, milk puddings, or stewed fruit. A glass of milk may be given with this meal, and as much bread as the child wishes to take.

Tea should not be later than 5.30 P.M.-to consist of :

Beverage, milk or cocoa (not tea as a rule); as much plain bread and toast as the child can eat; plain cake, sometimes an egg, or fish, or potted meat, marmalade, jam, or honey.

Supper.—A drink of milk and a biscuit is all that is necessary. A large supper is not advisable. It is better for all children to go to bed with the stomach comparatively empty.

In growing boys and girls with a tuberculous tendency, special care is necessary in regard to their feeding. A practical difficulty sometimes encountered is fastidiousness of appetite or want of appetite. The particular point to be attended to here is the administration of ample proteins in the form of milk, eggs, and meat. These cases demand ample fresh air, little mental work, and appetising foods (see also p. 421).

With regard to *alcohol*, it cannot be too strongly emphasised that alcohol in every form should be avoided by the growing boy. The habit of allowing schoolboys beer regularly or occasionally is a very pernicious one.

Diet in Old Age.

PAGE

Principles of treatment . . . 203 Points re individual foodstuffs . 205 A typical dietary 204 Liquids and stimulants 210

Diet in Old Age.-Increasing years are associated with diminishing activity and a lessening demand for energy. Less nourishment must therefore be taken in proportion as age advances, or the individual will suffer. If a man of sixty continue to take the same abundant breakfast, substantial lunch, and heavy dinner, which he indulged in at the age of thirty or forty, it will lead to serious trouble. He may accumulate fat which will still further diminish his general activity, and will lead to serious heart mischief. Or he will develop various symptoms of gout or rheumatism, which will be in turn associated with evidences of kidney weakness and marked liability to apoplexy. We must bear in mind that the tissues in later life have less power to eliminate, and that the excretory activity of organs like the kidneys diminishes with increasing years. The amount of food therefore consumed in old age must be proportionate to the lessened demand of the tissue, and to the diminished powers of elimination. The total intake of food must be reduced. For the same reasons a man of seventy requires less food than a man of sixty years of age, and an octogenarian less than a man of seventy. It is often difficult to get the relatives of

PAGE

an old man to believe that it is inadvisable to "support" the weight of years by liberal feeding. The attempts to strengthen the old man by giving extra nourishment in the form of strong beef-teas, egg flips, and the like, cannot be too strongly deprecated. Such liberal feeding merely goes to overcharge the blood with impurities, and to accelerate the decay of the tissues. Given a fair constitution, the use of a physiological diet in old age promotes a comfortable life, and is attended by a freedom from serious trouble which is of the greatest advantage both to the individual and to his relatives. It will be convenient to give the guiding rules for the dietetic management of a person of seventy years of age. Care has to be taken in the following directions :—

- i. To restrict the total amount of food.
- ii. To make the diet simple and nutritious, avoiding excess of animal food.
- iii. To pay special attention to the form of administration of carbohydrates; old people are specially prone to flatulence.

Diet.—The food should be given at short intervals, say five to six times in twenty-four hours; the diet should be simple; by this it is to be understood that not only is the quantity of food taken to be gradually diminished in proportion to decreased activity of body and mind, but that not more than two or three different forms of food should be served at any one meal. There is no objection to variety in the choice of foods. All food must be in a form admitting of easy mastication.

Any system of diet must be varied according to the circumstances and personal idiosyncrasies of the individual, but the following arrangement of meals can be recommended. If the patient is markedly obese, the diet must be restricted and modified along the lines laid down for Obesity on p. 500.

6 A.M.—Cup of tea freshly made ; nothing to be eaten with it.

Breakfast: 8.30 A.M.—A small cup of tea or coffee; breadstuff should not be hot rolls, or indigestible new bread; eggs or fish cooked in various well-known ways. Lunch: I or I.30 P.M.—Fish and a farinaceous pudding; or, fish and biscuits and cheese. It is, in most cases, better to reserve the meat or fowl to the evening meal.

4 P.M.—A cup of freshly made tea.

Dinner: 7 P.M.—Should generally commence with a little soup, a vegetable purée, or a good fish soup (vide infra).

Fowl or game, red meat only occasionally, and one dish of vegetable. Pudding of a light, farinaceous variety, or stewed fruit.

IO P.M.—A cup of good consommé, or beef-tea or chicken tea, with a thin slice of toasted bread, is a very good thing tor an old person just as they get into bed.

Milk and cream.—Cream is a capital substitute for other forms of fatty food, and should be taken with tea and pudding.

Milk, if it can be digested, should always form a part of the dietary of the aged; the tendency should be to increase the amount of milk used as the vegetables and fruits are diminished. Milk is, of course, used in the cooking of gruels and farinaceous foods. As a beverage, milk can be taken with cocoa or coffee, or warmed and taken with a little saline or effervescing water.

Bread.—White or brown bread should always be toasted, and some forms of bread are found to be more digestible than others, *e.g.* a "pan loaf." The toast should be thoroughly toasted through, and quite brittle; two to three slices crisply toasted should be sufficient. Dry biscuits and rusks have also special value in the diet of the aged (see also p. 93).

Butter.—Fresh butter is the most wholesome of all fat foods; I ounce being taken in some form in the twenty-four hours.

Soups.—The light forms of consommé, vegetable purées, and fish soup are all appreciated when taken in small quantity. Rich animal purées, hare soup, kidney soup, ox-tail and turtle, all throw too much strain on the digestive glands, and should be avoided. (See also Soups for the Gouty, p. 448.)

Chicken, veal, and beef-teas may all be used for the light supper meal at night. A few additional recipes may be given for useful soups. These are supplementary to those recommended under the section on Convalescent Diet (p. 302), which have also special value in the dietary of the aged.

Brunoise Soup.

I carrot, young. turnip, young. 2 leaves celery. Flower of small cauliflower. I onion

I ounce butter. I pint water. I pint milk. I teaspoonful salt. Pepper. 2 ounces of stale bread, toasted.

Stew the ingredients, except the toast, together for one hour, then break the toast in pieces, add it to the rest, and stew all together for another hour. Pass all through the sieve, and return to the stewpan to get hot.

Lentil Soup.

Wash the lentils thoroughly in cold water, and add the lentils to water in the proportion of 3 lb. lentils to a gallon of water or of second stock. Add pepper, salt, onion, turnips, carrot, and celery. Boil all for three or four hours. Pass through fine wire sieve or colander, put on a few minutes to heat, and send to table with toast cut in dice. A little curry powder may be added if desired.

This soup is somewhat flatulent to those of weak digestion, but if made with Benger's pancreatised lentil flour and without the additional vegetables, it will be found very acceptable to the most delicate stomach.

Pea soup served with dried mint, and haricot bean soup, can be made in the same way. Potato Sout

	a critic womp.	
I lb. potatoes.		1 ounce butter.
1 leek.		I pint milk.
I onion.		I pint water.

Stew the potatoes, put them with leek, onion, and butter into a pint of boiling water in a stewpan. Boil until the vegetables are soft, then pass them through a sieve, adding a pint of hot milk. Put them all into the stewpan until it boils, then serve. Serve with dice of fried bread.

Rice and Tomato Soup.

I pint of mutton, veal, or chicken broth. I dessertspoonful Patna rice.

3 fresh tomatoes. A little salt.

Put the broth into a clean lined saucepan, with the rice well washed, and the tomatoes wiped and cut in slices. Boil slowly for half an hour, stirring occasionally. Then rub through a hair or fine wire sieve. Heat again, season to taste, and it is ready for serving.

Fish.-Fish are allowable for old people. The oily fishes -such as salmon, herring, mackerel-are the only ones that are apt to disagree with digestion, unless taken in small quantities.

DISHES FOR THE AGED

In addition to the usual methods of boiling, frying, and baking fish already described, a variety of dishes may be made from this class of food that are found to be appetising as well as quite satisfying.

Boiled Cod or Boiled Haddock Roes.

Wash the roe well; then weigh it and tie it up in a piece of muslin or a pudding cloth. Put it into a saucepan or fish kettle, with enough boiling water to cover it. Add I teaspoonful of vinegar and $\frac{1}{2}$ teaspoonful of salt to each quart of water. Boil slowly, allowing twenty minutes to the pound, or until the roe feels quite firm to the touch. Lift out, drain well, and serve as much as will be required at one time. It can be served with plain cold butter or white sauce.

Grilled and Fried Roe.

The roe must be boiled first. When it is cold cut into slices half an inch thick with a sharp knife.

To grill, grease the grill or gridiron with a little butter, and make it quite hot. Lay the slices of roe on it, and broil in front of a clear fire for five or seven minutes. Serve this very hot.

To fry, melt I ounce butter in a frying-pan when smoking hot; put in the pieces of roe. Fry them a nice brown colour on both sides. When ready, lift out and drain on a piece of double paper. Serve very hot.

Fish Baked in Batter.

 1 lb. uncooked fish, haddock, or sole.
 1 egg.

 1 ounce flour.
 1/2 ounce butter.

 1/2 gill milk.
 Pepper, salt, and lemon juice.

First make the batter; rub the flour through a wire sieve, make it free from lumps, and put it into a basin. Beat up the egg with a fork and add it to the flour; beat with a wooden spoon until quite smooth and free from lumps. Then add the milk and beat for a few minutes longer. The more the batter is beaten the lighter it will be.

Have the fish free from skin and bone, and cut into small pieces. Lay these at the foot of a small greased pie-dish, and season with pepper, salt, and a squeeze of lemon juice. Pour the butter over, and put the rest of the butter in small pieces on the top. Allow this to stand for a few minutes before cooking; this gives time for the flour in the batter to swell, and it will be lighter when baked. Bake in a quick oven from twelve to fifteen minutes until well risen and nicely browned. Serve at once, as the batter quickly falls.

Fried Haddock and Tomatoes.

I dried haddock.I small onion.2 tomatoes.I ounce butter.

Pepper, salt, and parsley.

Soak the fish for three hours ; then skin it. Take out all the bones,

and break up the fish into flakes. Slice the onion and tomatoes; chop up the parsley; sprinkle with pepper and salt, and cook all in the butter until quite soft; then add the fish, and cook for ten minutes longer. Dish up in a border of boiled rice or mashed potatoes.

Fish Soufflé.

1 uncooked fish.	1 gill fish stock or milk.
1/2 ounce butter.	2 eggs.
$\frac{1}{2}$ ounce flour.	Pepper, salt, and lemon juice.

First make a panada with the butter, flour, and fish. This is done by melting the butter in a small saucepan, adding the flour, and mixing until it is smooth with a wooden spoon. Then pour on the milk or fish stock, and stir until the mixture is thick and free from lumps, and leaves the sides of the pan quite clean.

Scrape the fish down finely with a knife. Put the panada into a mortar with the fish, seasoning, and yolks of eggs. Pound well together and rub through a sieve. Beat up the whites of eggs to a stiff froth, and stir lightly into the fish mixture with an iron spoon. Pour into a greased basin, which should be only half full. Cover with a greased paper. Steam for twenty minutes. When firm, lift it out and turn out on a hot plate.

Curried Fish.

A very nice way of having fish is to curry it and serve it with a border of rice. The following ingredients should be put into the curry :--

- I lb. fish. 2 ounces fat or butter.
- I apple, or stick of rhubarb. I small onion.
- I tablespoonful flour.

- I tablespoonful curry powder. 1 teaspoonful lemon juice or vinegar. Salt and pepper.

Scalloped Fish.

1 lb. cold cooked fish. Breadcrumbs. I ounce butter. Pepper and salt.

Fish stock or milk

Butter a scallop shell of fireproof china; sprinkle on it a layer of breadcrumbs; then a layer of fish broken up into pieces; some pepper, salt, and piece of butter. Cover this with more breadcrumbs and bits of butter, and pour on a few drops of fish liquor or milk. Bake ten minutes.

Kedgeree.

1 lb. cold fish or dried haddock. 1 lb. boiled rice.

I ounce butter.

I egg.

Cayenne pepper and salt.

Wash and boil the rice ; boil the egg very hard ; break the fish into pieces and carefully remove all the bones; take the egg, break off the shell, and cut the whites into small square pieces. When the boiled rice is dry melt the butter in a stewpan, add the rice, then the fish, chopped white of egg, cayenne pepper and salt. Mix them well together and serve on a hot dish, and sprinkle the yolk of egg over it.

DISHES FOR THE AGED

Steamed Sole or Whiting.

Skin and fillet the fish; wash and dry the fillets, and put in a jam-pot which is placed in a saucepan half-full of boiling water. Cover tightly, and let it boil for ten minutes. Mix I ounce of butter with I ounce of flour in saucepan over the fire. Add I gill of milk and liquor from the fish, and cook for ten minutes, stirring well. Pour this sauce over the fillets, and garnish with slice of lemon.

Meat Dishes.—Chicken and tongue are useful in the dietary of the aged. The receipts in the Convalescent section (pp. 305 *et seq.*) may be supplemented by the following :—

Chicken Purce.

Remove all the skin and bones from a part of roast chicken. Chop the meat and pound it in a mortar, and rub through a sieve. Take the bones of the chicken, boil for several hours with onion, carrot, two leaves of celery, and enough water to cover them. Strain through a sieve, and remove all the fat. Add the pounded meat, and simmer until it is sufficiently thick. Add $\frac{1}{2}$ gill of cream, a few drops of lemon juice, and a small lump of sugar.

Creme de Volaille.

Melt $\frac{1}{2}$ ounce of butter and $\frac{1}{2}$ ounce of flour in a saucepan, and add $\frac{1}{2}$ gill of white stock. Take the flesh of half a chicken, chop, pound it, and rub it through a sieve. When the sauce is cool, add one egg, $\frac{1}{2}$ pint of cream, and mix well together. Put into buttered mould; steam for quarter of an hour.

Tongue.

In choosing a tongue, find out how long it has been pickled or smoked. Select one with smooth skin, which denotes it being young and tender. If a dried one and rather hard, soak it at least for twelve hours previous to cooking it; if, however, the tongue is fresh from the pickle, two or three hours will be sufficient for it to remain to soak. Wash the tongue well, and trim it neatly at the root. Put the tongue into a stewpan with plenty of cold water and a bunch of savoury herbs, and a few pieces of vegetable for flavouring ; let it gradually come to the boil, skim well, and simmer very gently until tender. A large smoked tongue will take four to four and a half hours, a small unsmoked one would take about two to two and a half hours. When the tongue is tender, take it up, plunge it into cold water, and then skin it carefully. If to be eaten hot, cover the tongue with greased paper after skinning, and heat in the oven for a few minutes. Then glaze it or cover with browned breadcrumbs. Garnish with greens and tufts of cauliflower, and serve good brown sauce in a sauce-boat. If to be eaten cold, after stewing turn it into shape on a board by fastening it down at root and tip with fine skewers, and leave it until cold. Glaze it or not as preferred. Put a frill round the root, garnish with paisley, and serve.

Vegetables and Fruits.—Old people are very apt to give up vegetables, owing to their flatulent properties. This practice is not a good one, for if persisted in, some minor symptoms of scurvy not infrequently develop. Everything depends on the form in which the vegetables are administered, and on the amount and nature of the other ingredients of the meal.

A small quantity of potato should be taken every day if possible, and also a certain amount of well-cooked vegetables. Spinach, stewed lettuce, stewed or baked tomatoes, vegetable marrow, cucumber, boiled or stewed celery, seakale, asparagus, leeks, the flower of cauliflower, large Spanish onions, and French beans are all suitable. Uncooked vegetables as partaken of in salads are not very satisfactory, since they are apt to cause fermentation. The same holds good for cabbage, greens, brussels sprouts, turnips, parsnips, and old carrots. For methods of preparation of the vegetables, see p. 122.

Fruit taken in small quantity is also permissible. It is best to take it cooked, either stewed or baked, and eaten with cream. This gets over the difficulty of eating a crisp apple when the teeth are imperfect.

In stewing fruit, if cane sugar is added by the cook the resultant product is very apt to turn acid. It is therefore better to neutralise the acidity with an alkali rather than to attempt to mask the flavour with sugar. Thus, to each pound of fruit add as much bicarbonate of soda as will lie on a shilling. The bitterness of the fruit will be gone, and the natural flavour of the fruit will become apparent, which is usually quite sweet enough. If this simple method be adopted, many old people will find they can enjoy stewed fruit without the annovance of acidity or heartburn afterwards.

If there is a desire for sweetness, saccharin can take the place of sugar. The usual rule, however, will be found that the desire for sweetness disappears, and that food with a relish has to be provided instead.

Liquids.—Very weak tea is generally best at breakfast, with a good proportion of milk and cream. This should be drunk at the conclusion of the meal. At lunch a cup of coffee and milk, or cocoa and milk may be taken, or a glass of water may be taken after the meal is finished.

DIET DURING PREGNANCY

Stimulants in Old Age.—The question of the advisability or not of giving stimulants to old people depends largely on the previous habits of each individual. In the case of those who have not been accustomed to liquor in any form, no advantage is to be gained by recommending it—they are better without it. For those who have been accustomed to indulge in a little wine or spirits, a small amount of alcohol may be advisable daily. This should be given with the chief meal of the day. A tablespoonful of whisky in a little water or table-water is probably the best form in which the stimulant may be administered. There is no reason why a glass of sound wine of any variety should not occasionally be taken in place of the whisky, but it is not advisable to take wine daily—this almost inevitably leads to manifestations of "rheumatism" or deranged digestion.

Diet during Pregnancy.

				PAGE		PAGE
General directions				211		. 213
Diet adapted to modify	the	size	of		Diet during abnormal pregnancy	214
the child				212		

Diet during Pregnancy.- A good mixed dietary is the one best adapted for the normal pregnant woman. If the bowels are kept regular, and if the patient take the requisite amount of fresh air and exercise, no special dietary precautions are called for. Too much importance cannot be laid on the necessity of preventing constipation, and on the value of fresh air and exercise for the parturient woman. In many pregnant women, however, it is advisable to modify the diet. The necessity for this is shown by the presence of certain symptoms or physical signs in the patient which indicate the existence of a special strain on the kidneys and other organs of excretion. Thus, morning sickness in an exaggerated degree, albuminuria, and dropsy are serious symptoms in pregnancy, and their presence calls for very special attention being directed to the diet. In these circumstances the lightest possible diet, one that throws the least strain on the kidneys and other glands, must be given. Such a regime is a milk diet. In severe cases it may be necessary

to have recourse to an exclusive milk regime; in less severe cases, a diet of milk, bread, farinaceous foods and fruits may suffice, while in the milder forms of derangement all that is necessary is that the patient should avoid red meats and richer dishes of all kinds, and live on the lacto-vegetarian diet described on p. 526. The quantity of nourishment must not exceed what is usually required by a healthy woman; the meals should be taken at regular intervals, and all indigestible articles of food and any that are known to disagree with the patient should be avoided. The morning sickness and pyrosis of pregnant woman are not markedly affected by diet, small simple meals at frequent intervals are the best.

In the later months it is necessary to take food in smaller quantities, more frequently, since over-distension of the stomach causes discomfort, owing to the size and position of the uterus. "Longings" for particular foods, so far as they are kept within reasonable bounds, can be gratified; but there is no evidence that the refusal to satisfy unreasonable caprices has any effect on the physical or mental development of the child.

Pregnancy may be associated with glycosuria, diabetes, heart disease, tuberculosis, obesity, and other disorders. These must be treated along the lines laid down in these sections. In glycosuria and diabetes, special restrictions are called for in the sugars and starchy foods; in heart disease, on account of the dangers associated with over-distension of the stomach from flatulence or food, very special care is necessary in regard to the forms in which starchy foods are taken, and also to the amount and nature of the fluid taken with meals. In tuberculosis a special supply of protein is called for, but the extra strain thrown on the kidneys by a diet rich in protein food must be kept in view. Pregnancy complicated by obesity should be treated by gentle exercises. massage over the abdomen, and a careful restriction of the carbohydrates and fluids in the dietary. Further details on these points will be found in the sections dealing with these diseases.

Diet adopted to modify the Size of the Child.—The trend of modern thought, experience, and to a certain extent scientific research, tend to show that diet to a certain extent can modify the maternal and foetal tissues in such a way as to

DIET IN PREGNANCY

make the labour more easy, and to increase the probability of a viable child being born. This is of special importance in the case of women who have a small pelvis, and who have in consequence of the dangers associated with this, given birth to one or more still-born children.

According to Prochownick, Paton, and other investigators, a diet deficient in carbohydrates and fluids will result in a small child, which is otherwise perfectly developed. Prochownick claims that with a conjugate diameter of 8 cm. a difficult labour can be obviated, and even induction of premature labour can be rendered unnecessary. A special diet should be begun three months before labour is expected, and should be rigidly followed out, more particularly for the last two months. The diet he recommends is as follows:—

Breakfast-

Small cup of coffee, 3 ounces. Breadstuff, 1 ounce, with a little butter.

Dinner-

Meat, eggs, or fish, with a little sauce. Green vegetables, prepared with cream. Salad cheese.

Supper, much as Dinner—I to $1\frac{1}{2}$ ounces of bread with butter. (Water, soups, potatoes, desserts, sugar, and beer are strictly withheld.)

Thirst is complained of during the earlier part of this treatment, but passes off. The large amount of animal food was objected to by some patients. All the confinements reported were much easier than on former occasions, even when the child was large and fat. All the children were born alive. The children were usually lean at birth, with the bones of the head unusually mobile; they were apparently mature in every way, and in the majority of cases the child gained normally after birth, and the diet had apparently exercised no injurious effect whatever on the child, or on the mother during pregnancy or the lactation period. On such a diet it is essential that the condition of the urine should be carefully observed, the amount of urea and the presence or absence of albumin in the urine being specially noted. Unlike what might have been expected, it was found that this diet did not apparently favour the onset of eclampsia.

Diet during the Puerperium.-After labour the exhaustion

of the patient may be relieved by the administration of a cup of beef-tea or warm milk, and for the first twenty-four hours the diet should be restricted to milk and beef-tea. During the second day it is advisable to keep mainly to fluid food, with a little bread and butter. After a thorough clearing out of the bowels has been effected, there is no reason why we should not begin a light convalescent diet, including plenty milk. The amount of milk and milk foods can be overdone; the addition of one good meat meal a day (rump-steak, grilled chop, or underdone roast beef) is advantageous for the milk supply, probably on account of its stimulating effect on the thyroid gland (see Appendix). No benefit is obtained either to the mother or infant by attempting to stuff the patient.

Diet during Abnormal Pregnancy .- The diet for cases complicated by heart disease, glycosuria, diabetes, and tuberculosis has already been referred to. The pernicious vomiting of pregnancy is a condition which may be very intractable. In bad cases it is essential to keep the patient at complete rest, and administer food in little more than teaspoonful doses at a time. Milk and beef-tea preparations strengthened by the addition of plasmon, sanatogen, or other concentrated foodstuffs are the mainstay in treatment. In exceptional cases nothing arrests the vomiting, and it becomes necessary to terminate the pregnancy by inducing labour. Pronounced salivation is another condition which is occasionally a troublesome feature in pregnancy. There is no evidence that diet plays any special rôle in connection with this; a lactovegetarian diet is probably the best. The dietetic treatment of chorea in pregnancy is on the same lines as for chorea in the non-pregnant individual. Any mental disorders developing during pregnancy should be treated by a meat-free diet. the food consisting of milk, farinaceous foods, and fruits.

Special attention must be paid to the *albuminuria of* pregnancy. This is frequently only discovered by the practitioner in the course of his examination of the water; in its earlier stages the patient may show no symptoms, but later there is great liability to eclampsia. The diet for this condition is the milk diet of acute nephritis (p. 410).

CHAPTER XII

UNDER-FEEDING AND OVER-FEEDING

			PAGE		1	PAGE
Under-feeding			215	Over-feeding and over-drinking		217
Illustrative	cheap,	nutritio		Seasonal over-indulgence .		218
dietaries			216	General rules for prescribing	a	
				dietary		219

Under-feeding.—The effects of under-feeding may reveal themselves as a result of, on the one hand, an insufficient diet, and, on the other, an ill-balanced one. The latter is the more common cause, as owing to the lack of knowledge among people of the poorer classes as to the principles and practice of sound feeding, children are often fed on a relatively expensive and innutritious or actually injurious dietary. For these patients some reference may be here made to various cheap and good sources of food supply. The most useful foods are the following : oatmeal, meat of the cheaper varieties, herrings, skimmed milk, cheese of the cheaper sorts, lentils, peas, and margarine. Of these, oatmeal is the most useful, especially during the growing period.

Meat may be quite wholesome and nutritious and yet of an inferior quality. The flesh of cows is commonly sold at a low price. For strong soups and stews there is no advantage in choosing the best quality of meats. Foreign meats are now imported in large amount, and it is by no means easy to tell the difference between home - fed and foreign mutton. The latter is considerably cheaper than the former. The cheap parts of beef are "thick flank," which is coarse in fibre, contains no bone and little fat, and is sold at a reasonable price, and is a good, economical piece for pies, puddings, and stewing. The "thin flank" is also cheap, but is rather fatty. It is best salted and pickled, and eaten cold. "Leg of meat" is also low in price, and is good for slow stewing and for soupmaking. "Brisket" is also good for

216 UNDER-FEEDING AND OVER-FEEDING

stewing, and is cheap. Ox cheek is a cheap and nutritious Allowance must always be made for the amount of food bone in the meat purchased. Thus, ribs of beef are cheaper than beefsteak, but there are 2 to 3 oz, of bone in the pound. Rump-steak, beefsteak, and loin are all solid, without any bone. One shilling will purchase 2 lbs. of loin, I lb. of beefsteak, or 12 oz. rump-steak. Of mutton, the leg is the most economical joint; though higher in price than shoulder, it contains less bone and fat, and cuts up better. Sheep's head makes excellent broth, and also supplies a fair amount of good meat. Haggis made from "pluck" is one of the cheapest forms of nourishment. Pig yields a cheap food in the form of pig's "cheek" and pig's "trotters"; other parts are rather expensive. Sheep's trotters and pig's trotters yield a gelatine of considerable value as a food, because of its protein-sparing properties.

Of fish, herring—e.g., kippers, bloaters, red herrings—are the cheapest fish. Sprats, eels, mackerel, pilchards, ling, and John Dory are other varieties of cheap nourishing foods.

Of vegetables, pulses are the most economical and nourishing. Peas, beans, and lentils are to be commended. Of fruits, mention may be made of rhubarb, apples, oranges, and bananas. An intelligent housewife selects her vegetables and fruits from those which are at the time plentiful and cheap.

Illustrative Cheap Dietaries.

Breakfast—Cereal—Porridge and skimmed milk. *Dinner*—To be selected from the following :—

Soup made from-

- (1) Peas, beans, or lentils.
- (2) Sheep's head, flavoured with rice or barley and vegetables, turnip, or cabbage.

(3) Fish soup made from cod's head or "trimmings." Meat courses selected from—

- (a) Liver, tripe, neck of foreign mutton, mince (made up with breadcrumbs and potatoes).
- (b) Fish, either haddock fried in batter, herrings with potatoes, ling or John Dory fried in batter or made into fish potato pie.

Bread with skimmed milk, margarine or dripping toast, and cheap skimmed milk varieties of cheese.

Supper, selected from-

Bread and butter, cocoa, cheese as above, fried potatoes, or porridge and skimmed milk.

OVER-FEEDING

Such articles of diet as eggs, sardines, and pastry foods, which are largely bought by the working-classes, cannot be regarded as *cheap* good foods.

From an ill-balanced diet.—This is a common cause of under-feeding. As examples of diseased conditions arising from this cause, we find anæmia induced by a diet consisting largely of tea and bread, to the exclusion of good animal foods; scurvy from a dietary deficient in fresh fruit or vegetables; and rickets from deficiency of fat, proteins, and salts, with excess of carbohydrates. Under-feeding lowers the resistance of the tissues to disease generally. More particularly, a deficiency of animal protein food meat, eggs, and pure milk—is a predisposing cause to tuberculosis.

Over-feeding and Over-drinking.

Insufficient attention is sometimes paid to the effects of over-drinking in forming dietaries. Quite apart from the abuse of alcohol in the form of whisky, beer, and the like, ill-health not infrequently results from excessive tea or coffee drinking, more especially the former. It is no uncommon thing to find patients who drink tea in large quantity, three, four, or five times daily, the tea not being freshly prepared, which increases its liability to cause ill-health in the form of palpitations, indigestion, anæmia, insomnia, and general weakness. In patients with atony or dilatation of the stomach special precautions have to be taken not to over-distend that organ by excess of fluid.

The injurious effects of over-eating are of far-reaching importance. It has been said that more harm results from over-eating than by over-drinking. Be that as it may, there is no question that over-indulgence of the appetite is the most important factor in the development of many serious diseases. Occasionally the excessive ingestion of protein food induces a temporary albuminuria; similarly, glycosuria, pentosuria, and obesity arises from over-indulgence in sugary and starchy foods. Apart from these conditions, however, there is no question that prolonged over-eating tends to promote serious disease of the cardiac, vascular, and renal systems, and is also an important factor in

218 UNDER-FEEDING AND OVER-FEEDING

the development of the common diseases of metabolismgout and rheumatism. It cannot be too strongly emphasised that very many of the cases ordinarily met with of heart disease, kidney disease, cerebral hæmorrhage, and the like, are a direct outcome of long-continued errors in feeding. These points are more fully dealt with in the sections dealing with these various disorders. Excess of proteins, and more especially animal proteins, is, generally speaking, a more serious defect than excess of carbohydrates and fat. This is due to the fact previously pointed out, that proteins are incompletely oxidised, and any increase in the products of imperfect metabolism of proteins tends to the accumulation of the waste products in the blood, and these act as poisons, acting injuriously in the different directions already indicated. In this connection we must bear in mind that an excess of carbohydrates and of fats may produce similar results through shielding the proteins from complete oxidation.

There is no end to the forms in which over-eating is met with in everyday practice. The appropriate dietary for any given case can only be framed after full knowledge of the feeding habits of each individual. In this connection it is wise not to lay too much stress on what the patient says. Few will admit that they habitually over-eat, and the most that many gourmands will admit is that they "enjoy their food." The patient's statements have therefore to be qualified by the impression gained by the practitioner from the general appearance and history of the patient. The writer finds it useful to get the patient to give in writing a full statement of his or her ordinary diet for one or two days.

A word should be said about seasonal over-indulgence. To err is human, and to err occasionally in feeding is not only human, but is for the time being exceedingly pleasant. In the spring-time the advent of vegetables leads to a slight over-indulgence, with resulting development of indigestion, or, as in the case of rhubarb, to calculus formation. In early summer the too frequent indulgence in the luscious sugar-coated strawberry induces lumbago, neuritis, pruritus, and other so-called gouty manifestations. Similarly, in the autumn, ill-health may arise from too freely partaking of pears, plums, and other autumn fruits. It may be useful to give a few general rules that should be kept in mind when framing a dietary.

General Rules to be kept in mind when framing a Dietary in Disease.

- (a) Directions should not be of a general nature; all directions should be made specific, and in writing.
- (b) The relation of the meals to rest, exercise, and work should be clearly defined.
- (c) The quality and quantity of fluid ingested may be as important a consideration as the solid constituents of food.
- (d) Keep in mind that in many instances the patient is simply giving free play to his appetite, and all that is necessary is to get him to stop over-eating. This may require a little tact, as in (e).
- (e) Begin by cutting off some of the "extras" in the dietary. Tell the patient that these are bad for him. These may not in themselves be injurious, but as a part of the whole they are throwing an unnecessary strain on the digestive functions.
- (f) The patient's previous experience of the food recommended should be investigated. Regard must be paid to any idiosyncrasy, if such really exist.
- (g) All meals should be taken slowly, special attention being directed to efficient mastication of the food.
- (*li*) It may be advisable to make any radical change in diet slowly; a return to a normal diet should certainly be made gradually.
- (i) If you decide to put the patient on a special system of diet, and more especially a restricted diet, and a satisfactory result is not obtained within two or three weeks, the diet is unsuitable and should be changed.
- (j) Keep in mind the season of the year with its associated proclivity to over-indulgence in certain articles of diet, especially fruits.
- (k) The application of the pancreatic reaction in the urine is of value in indicating whether the sugars and starches should be specially restricted (p. 377).

CHAPTER XIII

GENERAL SERVING OF FOOD FOR INVALIDS—RECTAL FEEDING

THE manner in which the food is served is of great practical importance. A meal served in a careless, slovenly manner may disgust the patient and seriously retard convalescence.

Everything should be served as daintily as possible, the dishes, glasses, and traycloth being thoroughly clean. To most invalids the meals are the events of the day, and too much care cannot be exercised to ensure that all the details should be done in as attractive a way as possible. Patients should not, as a rule, be consulted as to their meals, but there should be an endeavour to ascertain beforehand what the patient likes. Any particular fancy as to sweetness or otherwise should be remembered. Untouched food should never be left in an invalid's room, but should be put aside in a cool place; and no food should be cooked or prepared in the invalid's presence if it can be done elsewhere. Food should never be tasted in presence of the patient, and it should not be cooled by being blown upon, as this naturally disgusts the patient.

In the case of helpless patients who cannot feed themselves, nourishment may be given by the spoon or the feedingcup. When the patient is very helpless, a useful device is to pull out the cheek, by inserting the finger between the gum and the cheek, and thus introduce the fluid nourishment slowly at one side. A teaspoon is the most convenient size of spoon for child-feeding, and a dessertspoon for the adult. As to drinking-cups, the shape made with three handles is very convenient for the patient to use when feeding himself;

RECTAL FEEDING

but when the services of a nurse are required, a small boatshaped feeding-cup with a curved spout, and about 3 inches of rubber tubing attached, is the most useful. In the case of the latter, great care must be taken to maintain thorough cleanliness of the apparatus in use.

In feeding with a spoon or feeding-cup, it is certainly easier for the patient to have the head raised, if this is permissible; the nurse in these cases passes the left arm under the pillow on which the patient is lying, and gently raises the head.

Rectal Feeding.

		PAGE		PAGE
Nutritive value .		221	Recipes	. 224
Details of management		221	Forced feeding (Gavage)	. 224
Foodstuffs used .		222		

Artificial feeding-rectal alimentation.-Rectal feeding is a method of alimentation of great value in the treatment of some diseases. It is indicated in many disorders of the stomach or other part of the upper alimentary tract, such as gastric ulcer, œsophageal and gastric cancer, and acute gastritis resulting from the action of corrosive and other poisons. It is also useful in cases of prolonged reflex vomiting, such as occurs in some cases of pregnancy, and in other conditions in which the power of absorbing food is temporarily suspended, as in cases of severe cerebral hæmorrhage and the like. A vast amount of investigation has been carried out on the subject of the amount of proteins, fats, and carbohydrates that are absorbed from the large bowel, when food is introduced into the system in this way. The results obtained from these investigations are somewhat conflicting, and are not always in accord with the results of clinical experience. This much is certain : sufficient nourishment can be absorbed from rectal alimentation to maintain life and fair nutrition even for some weeks; and as in the great majority of cases it is not necessary to have recourse to this system of feeding for more than eight or ten days at the outset, it is certain that rectal alimentation, when carefully carried out, is of very great value in treatment.

Details of management.-Great care is necessary with

222 GENERAL SERVING OF FOOD FOR INVALIDS

regard to certain details in the management. In the first place, it is essential to clear out the bowel as a preliminary measure. All mucus and fæces must be removed by an injection of soap and water, preferably followed by an enema of plain water. In the next place, the nutrient enemata must be carefully regulated, both in number and amount, so as to diminish the irritation in the bowel and avoid excessive peristalsis. The nutrient enema should be preferably given by a long flexible tube, which is inserted, in the case of adults. 8 or 10 inches into the bowel. By this method the injection is less likely to be rejected, and the food constituents are absorbed into the inferior mesenteric vein, from whence they pass to the liver via the portal vein, in place of passing direct into the inferior vena cava, as they do when brought into contact with the lowest part of the rectum only. Not more than 4 to 6 ounces should be given at a time, the patient being instructed not to strain during administration. The patient should lie on his left side with his hips raised. Care must be taken not to inject air. The temperature of the food is important, it should range from 95 to 100° F. If too hot or too cold, absorption is interfered with, and undue peristalsis may be induced. As a general rule, the frequency of administration should not exceed one every six hours. The bowel should be thoroughly cleansed out once daily. the tube being connected with a funnel to a height of 2 to 3 feet. The addition of ten to twenty drops of tincture of opium to the nutrient enema once a day, or every second day, is of value in diminishing the irritation in the bowel.

Foodstuffs employed.—All the various classes of food may be employed in rectal feeding. Proteins are supplied in the form of milk, white of egg, meat juice, peptones, and various concentrated protein foods such as Plasmon, Protene, and Somatose. Carbohydrates are given in the form of lactose in milk, dextrose in its pure form, and grape sugar (glucose). Care has to be exercised not to administer too much sugar, as this may induce pain and diarrhœa. Not more than from 4 to 6 ounces of a 10 per cent. solution of sugar should be given. Starch may also be employed, and appears to be fairly well absorbed, even when given in the raw state. Fats

RECTAL FEEDING

have a more restricted value, and the best form of administration is the yolk of eggs. The recent investigations of Koester have shown that more than 50 per cent. of cream is absorbed when emulsionised with Pancreon.

Reference must be made to the digestion and absorption of nourishment from the bowel. There is little or no power of digestion in the large bowel, hence protein foods should always be administered in a predigested form. Pancreatised preparations are here of the greatest value (see p. 173).

Probably about one-fourth of the nutriment required by the body can be absorbed by the large bowel, and this suffices to tide patients over a critical period, extending it may be over several weeks. Absorption of all the food constituents in the enema is facilitated by the addition of common salt, this probably being due to the action of the saline in inducing reverse peristalsis. From 1 to I teaspoonful of common salt should therefore be added to each nutrient enema. The recent investigations of Boyd and others appear to show that protein foods are less completely absorbed than has hitherto been supposed, and increasing attention is now being directed to the special value of the sugars when given in pure form. Dextrose and glucose should therefore enter largely into the dietary of a patient who is being fed entirely by the bowel. The chief food constituents of value for rectal alimentation may be tabulated as follows -----

Fats.

Yolks of eggs.

Proteins, Carbohydrates. Milk. Dextrose. Beef juice. Milk sugar. White of eggs. Concentrated proteins, such as Plasmon, Somatose, and the like.

As the addition of common salt facilitates absorption of the nutrient elements of food, a good pinch of salt should be added to each nutrient enema. The addition of alcohol, notably in the form of whisky or brandy, is also of much value in treatment. Some authorities attach more value to the use of the injection of 15 to 20 ounces of normal saline, containing from $\frac{1}{2}$ to 1 ounce of pure dextrose, twice or thrice

224 GENERAL SERVING OF FOOD FOR INVALIDS

daily, than to the use of ordinary nutrient enemata. The following series of recipes will be found of value :---

. Plain m	uilk.					
	Pancreatised milk					Ziv to Zvj.
	Common salt					3j.
e. Milk in lants,	combination with eg e.g.—	rgs, n	neat pr	eparati	ons, sug	zar, and stin
<i>(a)</i>	Pancreatised milk Whites of 2 eggs	٠	·	•	·	živ to žvj
	Common salt 3ij of milk	suga	Ir may l	be adde	ed.	3j.
(b)	Pancreatised milk a	nd pa	ncreati	sed bee	f	
.,	juice, each	. '				Ziij.
(c)	Pancreatised milk Beaten-up egg	•		•	•	ziv.
	Brandy or whisky	(dilut	ted with	n equal	amoun	t of
	water) .					3j.
	Common salt	•				.3j.
(d)	Pancreatised milk					Ziv.
	Peptone .					₹j.
	Common salt		•			3j.
(e)	Pancreatised milk					živ to žvi
	Grape sugar .					Zij.

3. Dextrose. This may be given either in normal saline, or as a constituent of a nutrient enema, as follows :--

(a)	Dextrose .				Zss. to Zj.
	Normal saline	•			Ξx to Ξxx.
(b)	Dextrose .				žss.
	Pancreatised milk		•	•	živ to žvj.

As already stated, the total amount of nourishment absorbed from the judicious use of these enemata is very small. But it amply suffices in the great majority of cases to tide the patient over a critical period in his illness.

Nutrient suppositories.—There are numerous nutrient suppositories in the market, their chief basis being peptone. These are not as a rule readily absorbed, and their use is rarely advisable.

Forced feeding by the stomach tube (Gavage) .- In

GAVAGE

asylum practice and in certain medical affections of the tongue, pharynx, and œsophagus which render deglutition impossible, recourse is had to forced feeding by the stomach tube. This is inserted either through the nose or mouth, and food is administered two or three times in twenty-four hours. Milk, eggs, beef juices, and concentrated meat teas are suitable foods for administration. A good mixture to employ consists of I pint of milk, one egg, I ounce of milk sugar, and a pinch of common salt. This mixture can be fortified if desired by the addition of a dried milk preparation, *e.g.*, Plasmon, Somatose (p. 158). The food should be introduced slowly.

In *nasal feeding* the above rules apply. The apparatus is simple: the small glass barrel of a urethral syringe with about to inches of narrow rubber tubing attached. This is well oiled, and passed gently along the floor of the nose in a backward and slightly outward direction; it slips over the posterior surface of the velum palati, and from thence into the pharynx and gullet. Patients soon become tolerant of this method, provided there is no obstruction in the nasal passages.

CHAPTER XIV

INFANT FEEDING-DIET IN FIRST TWO YEARS OF LIFE¹

A. Infant Feeding in Health

	AGE	PAGE
General	226	Artificial feeding-continued.
Physiological characteristics of		Condensed milk 240
	227	Proprietary foods 241
	227	The practice of artificial feeding . 241
	230	Tabular scheme 242
	231	What is the most satisfactory
(I) The mother	231	artificial diet for the average
(2) The child	232	9
(3) The practice of breast-feed-		baby?
ing	233	The manner of modification of
Artificial feeding		the milk 244
Cow's milk		Cleanliness of utensils 245
(1) Modifications to counteract		The dilution of the milk 246
impurity	237	The number of daily feeding
(2) Modifications to alter the		periods, and the amount to
percentage composition of		be given at each time 247
the different constituents .	238	The prescribing of the diet . 248
(3) Modifications to increase or	- 0 -	The weakly baby 248
favour the digestibility .	220	The big, strong baby 250
internet the digestibility i	-39	and ong, onlong baby

IN all civilised countries the subject of infant feeding has, of late years, been attracting much attention, and in Germany, France, America, and our own country much has been done to unravel medical difficulties, to avert unnecessary sources of evil, and to grapple with many of those social and economic problems which are so intimately bound up with the supply and administration of nourishment for the young child.

In our own country, all the different conditions connected with the subject—the conditions of life, of food-supply, climate,

¹ By Dr Dingwall Fordyce.

environment in general—all, naturally, vary to a certain extent from those in other countries.

Thus, while at the base of the subject of the scientific practice of the feeding of infants and young children there rest broad laws applicable on all occasions, yet it is not surprising to find that the methods successfully employed in one country vary considerably from those employed in another, where the various factors entering into the life of the child are modified to a considerable degree. The broad basal laws, the scientific principles, are, however, such as demand consideration and recognition from all medical men to whose charge is entrusted the medical supervision of early childhood.

Physiological Characteristics of Early Childhood-(1) The digestive powers.-At the period of birth, and immediately after it, the secretion of saliva by the infant is small in amount. As the weeks pass, this amount rapidly increases, and by the time the infant is two or three months old the secretion Yet its digestive power is still limited, and its is free. composition is different to that in adults. The starchsplitting ferment, ptyalin, is a constituent of the salivary secretion which is present in extremely minute quantities during the early weeks and months of life; as life advances it increases in amount-by the third or fourth month it may be present in quite considerable quantities, and at about the period of the commencement of the primary dentition (the sixth to the tenth month) it increases rapidly to large proportions. Starch, therefore, if occurring in the infant's food, will, up to at least the sixth month of life, pass into the stomach very largely unaltered by the salivary secretion ; while, after this period, the average infant will be found to possess, in its saliva, the means of initiating the digestion of a not inconsiderable amount of starchy food.

During the early months of life the natural food of the infant is his mother's milk. This milk is obtained by the process of sucking from the maternal breast; mastication is unnecessary, the jaws are not called upon for active exercise, and the secretion of saliva is comparatively small in amount and poor in digestive capacity. With the development and eruption of teeth, marked changes occur. The

INFANT FEEDING

masticatory powers now call for development, the jaws demand exercise for proper growth, and the digestive quality and the quantity of the saliva increase markedly. With the eruption of succeeding teeth the masticatory and digestive capabilities progressively increase, and by the end of the second year are in an advanced stage of development.

The position of the stomach in infancy is more upright than that which it ultimately assumes, and as a consequence the regurgitation of the gastric contents is a simple process. Of the ingredients of the gastric juice, rennin is present from birth in considerable amount; while pepsin and hydrochloric acid, though secreted shortly after birth, are present at first in only small amount. The digestive powers of the gastric juice are therefore at first very limited, and it appears that at this period the greater part of digestion is carried on in the intestine. The reaction between human milk and rennin results in but very fine curd-formation, and, consequently, a large quantity of the milk passes rapidly through the pylorus to undergo the major part of digestion in the small intestine. The gastric mucous membrane is sensitive and intolerant of the presence of foreign bodies, particularly during the early months of life, and large, tough curdssuch as those of cow's milk-and, at a later period, lumps of food or irritating liquids are badly borne, and usually quickly rejected by vomiting.

The secretion of bile is, on the other hand, free from birth onwards. The liver is comparatively large at birth, its activity considerable, and its digestive powers well developed. Likewise, the digestive powers of the pancreatic secretion are considerable, with this marked limitation, however—the starch-digesting power is largely in abeyance. Amylopsin in the pancreatic juice, like ptyalin in the saliva, is, during the early months of life, chiefly conspicuous by its absence; the bodily powers of digesting starch develop gradually only after birth, and, until the period of the commencement of the first dentition, are extremely limited. In the small intestine the greater part of digestion takes place. The intestines in infancy are very freely movable, and as this is a period when musculai spasm and muscular inco-ordination are of common occurrence, it is readily seen how yomiting.

PHYSIOLOGY OF DIGESTION

diarrhœa, and intussusception easily occur. Examination of the fæces of a breast-fed infant shows that bacteria are present in abundance, and that they are mostly positive in reaction to Gram's stain. *Bacillus bifidus* is here the dominant form (Herter); it is anti-putrefactive, does not attack protein, and forms lactic acid on sugar media.

A variety of other organisms are also present, among them *Bacillus coli* (Gram negative) and *Bacillus lactis ærogenes*.

In the case of bottle-fed infants the number of bacterial forms present is greater than in breast-fed infants, and the dominant type is not the *Bacillus bifidus* but the *Bacillus coli*. The difference in the bacterial flora in the two cases is important, because of the tendency of *Bacillus coli* to further putrefactive changes.

In both breast- and bottle-fed babies very little putrefactive decomposition ordinarily occurs in the intestine, and it is well here to note that milk has a restraining effect upon intestinal putrefactive processes. With an increased and varied diet different bacterial conditions are obtained in the intestine, although putrefactive processes as compared with adult life are not active. During the first few weeks of life the infant has three or four movements of the bowels daily; later, two movements daily are common. It is important to note the character of these stools: they consist of some 2 or 3 ounces of a light yellow, homogeneous, semisolid fluid, with a faintly acid reaction to litmus paper.

As regards the digestive processes, from the point of view of the foodstuffs it has been shown that the power of the newborn baby to digest starch is very limited. Normally this power gradually increases in amount until the period of the first dentition, when its development takes place rapidly. Sugar is readily digested even in early infancy, and forms an important part of the infant's diet. The readiness with which it undergoes fermentative change—more particularly under the action of the lactic acid bacillus—results in its tendency, when present in excess in the food, to cause gastro-intestinal disturbance, and such disturbances associated with, or caused by, fermentative processes are, consequently, common in early childhood.

Fat and carbohydrate are the chief sources of animal

INFANT FEEDING

heat: in the adult the value of fat in this respect is, in an ordinary diet, markedly less than that of carbohydrate; in the infant the conditions are reversed, fat being of greater value than carbohydrate. Fat is urgently needed by the body cells in childhood; it is as a rule readily digested at this period, and it assists in the absorption of mineral salts.

At no period of life are the differences between the varieties of protein more clearly demonstrated than in earliest infancy. The greater bulk of the curd resulting from the ingestion of cow's milk compared with that of human milk is largely due to the difference in the relative proportions of the protein constituents in the two milks, and is a cause of many of the difficulties associated with the artificial feeding of infants. The digestive functions of the stomach are constantly stimulated to fuller development as age advances, owing to the ever-changing amount and quality of the fluid secreted and the consequent changing reactions between it and the milk. By the period of the first dentition all the digestive juices are fully active, and are secreted freely : the stomach is capable of containing larger meals, and the intervals between meals can be considerably lengthened. The anatomical peculiarities of the infant stomach have become less marked, the susceptibility of the gastro-intestinal mucous membrane to local sources of irritation is much diminished, and the general muscular tone has developed considerably.

(2) The bodily needs.—In practice, the correct recognition of the individual influences which affect the amount of food required, and of the nature of these influences, is necessary for the regulation of a suitable dietary.

Of such factors bodily growth is one of the most important. In childhood, assimilative powers are great and growth is active—so powerful, indeed, is this tendency towards nitrogenretention that even in times of illness, when the child is receiving a meagre diet, poor in protein, and emaciation is occurring, yet nitrogen is retained by the cells, and growth takes place.

In the case of a child the calls of the organism for growth necessitate an ample diet, and, more particularly, an adequate supply of nitrogenous material. Owing to the great

BREAST-FEEDING

surface extent of the child in relation to his bulk, and the consequent considerable loss of heat, his need of a relatively large supply of non-nitrogenous food as compared with the adult is also marked. In this relation, as has previously been noted, fat is of geater value than carbohydrate to the infant, and thus we find that abundance of fat is one of the chief characteristics of the food in infancy and early childhood.

Breast-feeding.—(I) *The mother*.—In the case of all healthy mothers, even when it is unlikely that the period of suckling will be long-continued, the full extent of this period should be utilised. Every day of suckling granted to the infant during the first few weeks of life is of immense service to it.

Maternal milk supplies an easily digested form of nourishment to the infant, and one which is specially designed to meet its needs until such time as an artificial diet can readily be made use of. The health of the mother during pregnancy and lactation is, consequently, of the greatest importance. During the first few days after birth a small amount of fluid, colostrum, is secreted by the maternal mammary glands. This fluid differs in composition from the later milk and serves as a preparation for its ingestion.

About the third day after birth the secretion of milk becomes established, and the process of suckling stimulates this secretion. So much is this the case that it is possible for a mother to suckle her infant for a much longer time than is good either for the health of her infant or herself.

Human milk is a fluid of varying composition, and for practical purposes the following figures suffice :---

Approximate Percentage Composition of Human Milk.

Protein				2 pe	er cent.
Fat				4	22
Carbohy	drate			6	39
Mineral	salts			0.2	33

The protein present is largely in the form of albumin, with caseinogen in half this quantity, this caseinogen being peculiar in that it yields no carbohydrate when split up by

INFANT FEEDING

digestion, and contains no nuclein. It forms the curd when acted on by rennin.

Milk varies in quality during each act of suckling; at its commencement the percentage of fat is low and of protein high, while towards the close the reverse is the case; and the frequency of suckling also affects the quality of the milk.

The diet of the mother and the condition of her general health naturally exert a most powerful influence on the composition of her milk. The nursing mother requires a liberal diet of plain food with abundance of milk; she should avoid alcohol, and as a rule all highly spiced or indigestible forms of food. It is possible for a mother in poor health to suckle and rear a healthy infant, yet such a condition is uncommon and the procedure usually inadvisable.

Transitory attacks of acute illness of minor degree have, as a rule, no marked effect upon the milk. If her condition demands it, there is no reason to hesitate in giving any drug to a nursing mother, as it is the long-continued administration of a drug which may injuriously affect the infant through the milk.

The return of menstruation is not uncommon during lactation, and, as a rule, this is an occurrence of no importance to either mother or child. It is not a sign of ill-health on the part of the mother, and though occasionally the child's digestion is disturbed at this period, yet partial or complete artificial feeding for the few days readily counteracts this, and weaning is never called for unless there are also definite signs of ill-health on the part of the mother or the child. Pregnancy may occur during lactation, though it is uncommon before the eighth month, and it is always advisable to commence weaning when this occurs.

Suckling is also contra-indicated when the mother is the subject of serious chronic, organic, or infective disease, of acute mammary affections, and, usually, of serious acute illness.

Wet-nursing is a custom little practised in this country. The social and other difficulties necessarily associated with the procedure are great; yet when these can be overcome, the advantage to the weakly or wasted infant of a diet of human milk is often very marked.

(2) The child .- The capacity of the infant stomach is at

BREAST-FEEDING

birth about I fluid ounce; but as in early infancy the curd which is formed in the stomach by mother's milk is very soft and flocculent, and passes readily through the pylorus, a larger quantity than this can be taken at one feeding. At the age of six months the stomach capacity is about 6 ounces; but as, with advancing age, the secretory powers of the stomach have increased, and their reaction with the milk become somewhat more complicated as a provision for the development of the digestive powers, so the resulting curd becomes ever more solid, and passes less rapidly through the pylorus.

The infant demands that all its sustenance should be derived from its mother up till the close of the eighth month of life, while the value of maternal nursing is greatest in the early days and weeks.

It is important to determine periodically how an infant is thriving, and this is best done by ascertaining the weight of the child and keeping a record of it. When possible, it is well to weigh the infant weekly for the first six months, and every second week during the next six months. A record of continuous gain in weight does not necessarily mean that the infant is growing and developing satisfactorily, though for satisfactory growth and development increase of weight is essential. During the first week of life there is usually a loss of weight amounting to perhaps 6 ounces. Thereafter there is a steady gain in weight, interrupted at times it may be by slight functional disturbances. It is useful to remember that an average baby $(7\frac{1}{2}$ lbs.) doubles its weight at six months (15 lbs.), and trebles it at twelve months ($22\frac{1}{2}$ lbs.).

(3) *The practice of breast-feeding.*—During the first two or three days of life the infant is put to the breast six-hourly as a rule, for a period of five to ten minutes at a time. It thereby obtains colostrum, and the process of suckling stimulates milk-secretion in the breasts. In addition small quantities of warm, boiled water should be given frequently.

The training of the infant should commence as soon as the maternal milk-secretion is established, and regularity in the occurrence of nursing periods and limitation of the time of nursing are, from the first, all-important.

During the first month the infant is given the breast at

intervals of two hours during the day (eight nursing periods), and twice during the night. Each nursing period is limited to fifteen minutes, and the infant should be wakened if necessary at the regular time.

During the second and third months the breast is given at intervals of two and a half hours during the day (seven nursing periods), and once at night. At this time the infant will sleep five or six hours at night without feeding. During the third, fourth, and fifth months the infant is given the breast at intervals of three hours during the day (six nursing periods), and once at night.

After the fifth month the breast is given at intervals of three hours during the day (six nursing periods), and it is unnecessary at night.

The plan of mixed feeding must be adopted when the maternal secretion of milk is insufficient, or when the state of her general health renders it inadvisable that she should bear the whole strain of nursing. In the early days of lactation a little artificial assistance such as this may serve to render full maternal suckling possible later. It is also not infrequently necessary, from social or other reasons, in cases where both mother and infant are healthy, to supplement mother's milk with artificial food. The mother may be able to suckle her child only during part of the day, or during the night and not during the day. Whatever the period of suckling be, the hours for feeding must be adhered to. The infant here begins with a milk-and-water mixture corresponding in strength to that for an infant four or six weeks younger, and this mixture is gradually strengthened till it is of suitable strength for the infant of that particular age (p. 242).

Weaning, when possible, should be a gradual process.

At the beginning of the ninth month one of the nursing periods in the morning is omitted and an artificial feed is substituted: after two or three days the substitution of another feed—in the afternoon—is made, and gradually the infant is entirely weaned from the maternal breast. It is always advisable during lactation to accustom the infant to the bottle—in case sudden weaning may at any time become necessary—by offering it once a day a bottle containing warm, boiled water.

ARTIFICIAL FEEDING

Artificial Feeding.—In the event of mother's milk being unavailable for the infant, it becomes essential to provide a substitute for it, and we look first naturally to the milk of other mammals. Animals, other than the cow, from which milk may be obtained for the nutrition of the infant, are the ass, the goat, and the mare; but for all practical purposes cow's milk is of pre-eminent importance.

The chief characteristics of mother's milk are purity, ready digestibility, and suitability for adequate nutrition and development; and though cow's milk is lacking in many particulars, yet it is the nearest natural substitute for mother's milk. All patent and artificial foods are wanting in the essential quality of freshness. None contain the elements of the foodstuffs necessary for the infant's healthy nutrition, in a form so closely resembling mother's milk, as does cow's milk; many differ from it very markedly in quality, many are deficient in certain constituents, and many contain totally unsuitable constituents.

The composition of cow's milk varies according to many of the conditions of life of the animal, and thus the milk from a herd is more constant in composition than that from a single cow. The milk of Jersey, Guernsey, and Alderney cows is, as a rule, unsuitable for infant feeding, because it contains a high percentage amount of fat, and the nature of this fat is more unlike the fat of human milk than is the fat in the milk of other breeds of cows.

In comparing the average composition of human milk and cow's milk the following figures are sufficiently accurate for all practical purposes, as the variations in the composition of commercial milk are wide.

					Human Milk.	Cow's Milk.
		-	 	_	Per cent.	Per cent.
Protein					2	4
Fat					4	4
Carbohy					6	4
Mineral	Salts				0.2	0.6

Comparison of the Percentage Composition of Human and Cow's Milk,

The varieties of protein present in cow's milk are, like those in human milk, chiefly caseinogen and lactalbumin, but they are present in double the amount of those in human milk. The difference between the protein of the two milks is not, however, merely the amount. The bulk of the protein present in maternal milk consists of lactalbumin, whereas in cow's milk it consists of caseinogen.

Although the amount of fat in cow's milk is approximately the same as that in human milk, yet it differs from the latter in chemical composition and is not so readily digested. Sugar occurs in solution, as in human milk, but in considerably less quantity, and thus, associated with an excess of protein, there is a deficiency of carbohydrate in cow's milk.

The salts in cow's milk are about three times as plentiful as in human milk; but as they occur largely in states of combination different from those found in human milk, their absorption takes place less readily.

Cow's milk, as supplied to the infant, is impure and stale. Fresh milk possesses the property of inhibiting bacterial development, and this power is considerable where the infant receives its mother's milk. Fresh cow's milk has slight power in this respect; but milk which is old, or milk which has been heated, lacks the power, while milk which has been merely frozen after milking retains it to some degree. Owing to the fact that lactic acid bacilli swarm in cow's milk, this milk when stale becomes sour; but even before a degree of sourness has been reached which is readily appreciable by the examiner, these bacilli may have caused such changes in the milk as to have rendered it very indigestible for the infant. Practically all milk as drawn from the udder of the cow contains many bacteria, and milk is a fluid in which bacteria grow readily. The presence of lactic acid bacilli tends to hinder the growth of other organisms, and in the case of an infant large numbers of bacteria are always dangerous, quite irrespective of their nature.

Tuberculosis is a very common disease among cows, and in the milk of infected animals tubercle bacilli are very frequently found. These bacilli from a bovine source are undoubtedly capable of causing tuberculosis in the human being; yet, while milk containing them is a dangerous food

for the infant, a still more dangerous means of infection is through contamination of cow's milk with tubercle bacilli from a human source—e.g. sputum.

With the object of remedying or minimising the disadvantages attendant on artificial feeding, various methods of modification of the milk are commonly employed, and these may be suitably grouped under the following three headings :--

- I. Modifications to counteract impurity.
- Modifications to alter the percentage composition of the different constituents.
- 3. Modifications to increase or favour its digestibility.

I. *Modifications to counteract impurity.*—The danger from impurity of milk is obviated by the application of heat, and to this end various degrees of heat are employed.

Thus we may pasteurise, *i.e.*, heat to a temperature of 150°-160° F. for twenty or thirty minutes; or scald, *i.e.*, heat to boiling-point; or sterilise, *i.e.*, expose the milk to a temperature of 212° F. for forty minutes—in each case rapid cooling succeeding the application of heat.

For practical purposes, scalding is the most satisfactory procedure. The effect of pasteurisation is uncertain, and prolonged sterilisation causes marked changes in the composition of the milk, without satisfactory compensatory advantages in the matter of sterility.

The effects of the three processes may be summarised shortly as follows :---

Pasteurised Milk.		Boiled Milk.	Sterilised Milk.	
	ial destruction of cteria.	Approximate sterility.	Sterility.	
2.		Partial coagulation of protein.	Large coagulation of protein.	
3.			Interference with fat emulsion,	
4.			Caramelisation of lac- tose.	
ca	ht precipitation of lcium salts.	Greater precipitation of calcium salts.	Large precipitation of calcium salts.	
	bable destruction ferments.	Destruction of ferments.	Destruction of ferments.	

The Results of the Application of Heat to Milk.

Consequent on the above changes induced in the milk by the different degrees of heat, alterations occur in its digestion. With large precipitation of calcium salts, rennin curd forms slowly in the stomach, and, consequently, is a softer and more flocculent curd the higher the degree of heat to which the milk has been subjected. The flocculent curd of highly heated milk is not so fitted for gastric digestion as that of milk heated at a lower temperature, and it passes more readily onwards to the intestine.

2. Modifications of the percentage composition of milk.—The usual and most satisfactory method of carrying out this modification is to dilute milk with water, and add cream and sugar. By this means the protein percentage is reduced, while the fat and carbohydrate content is retained. It is unwise to give an infant, for any length of time, a mixture weaker than one part of milk and two parts of water. With such dilution the protein percentage is largely reduced, yet the initial relative preponderance of caseinogen in the protein was such that it is still present in larger quantities than in human milk.

Other diluents frequently employed are lime-water and barley-water. Lime-water, besides acting as a diluent, alters to a slight extent the proportion of lime salts present in the mixture, and also serves to render the mixture more alkaline. This last action is the most important, because rennin only acts in the presence of an acid, and consequently its action is delayed, and a less dense curd is formed in the stomach.

Barley-water contains minute amounts of protein, fat, and mineral salts, and a more considerable, though still small, amount of starch. It consequently possesses a small nutritive value, the most of which, however, is due to its starch content. The power of the infant to digest starch is comparatively weak, though it varies considerably in different children. It is, consequently, always advisable to know the strength of the barley-water which is being employed, and a useful method for its preparation is to add I tablespoonful of prepared barley flour to I pint of water, boil for twenty minutes, and make up with water again to a pint. The barleywater so prepared contains rather less than I per cent. of starch.

Milk may also be modified by separating it into its constituents—whey, cream, lactose, and water—and subsequently

MODIFICATIONS OF MILK

mixing them again, with or without the addition of fresh milk. Such a method of procedure is termed "the percentage method," and for its satisfactory conduct requires knowledge of the original richness of the milk. Lacking such knowledge, accurate percentage modifications are impossible, but the principle underlying the procedure is that which must guide us in our prescription of all milk-mixtures (see p. 242).

3. Modifications to increase or favour the digestibility of milk.—By the addition of sodium citrate to milk, many of the soluble calcium salts are precipitated, and as a result a smaller and softer rennin curd is formed in the stomach. One grain of sodium citrate added to I ounce of pure milk, or to so much of a milk mixture as contains I ounce of milk, serves partially to prevent rennin action, while 2 grains prevents it entirely.

By means of "peptonising powders," consisting of pancreatic extract and bicarbonate of soda, artificial predigestion of milk can be obtained, more or less complete, according to the length of time which the powders are allowed to act.

The method of employment is simple, and consists in mixing the powder with the milk, and placing the bottle containing the mixture in water at a temperature of 110° F. for the length of time desired. Thus, after twenty minutes' heating, partial digestion occurs, and there is no bitter taste in the milk; while the longer it is heated—up to two hours the more complete is the digestive process, and the more marked becomes the development of a bitter taste.

Various other preparations of milk as well as a variety of foods, are frequently used in the feeding of young children.

Buttermilk has practically the same protein and inorganic salt content as the ordinary milk: it contains, however, extremely little fat, and a diminished amount of sugar, as some of the sugar has been changed into lactic acid. Its two chief characteristics are, consequently, a small amount of fat and a large amount of lactic acid. This milk is very digestible, and may be given to the infant in the raw condition, whereby the benefit due to the presence of living lactic acid bacilli will be obtained. It is also frequently given mixed with flour and sugar and then boiled, and in such a case the characteristics of the food are its poverty in fat, its acidity, and its high carbohydrate content.

Condensed milk is cow's milk from which, as a rule, about two-thirds of the water has been removed by heating and evaporation; but as the composition of the original cow's milk is very variable, the composition of different brands of condensed milk is also variable. In addition to condensation of the milk, there is frequently also the addition to it of cane sugar, and we meet, therefore, with three types of condensed milk :—

- I. Condensed whole milk, unsweetened.
- 2. Condensed whole milk, sweetened.
- 3. Condensed skimmed milk, sweetened.

It is obvious that for the use of the infant all types require plentiful dilution. Twofold dilution with water restores the original composition of the milk, with or without, according to the type, the addition of cane sugar. Further dilution, to make the amount of protein approximately correspond to that in mother's milk, results in the amount of fat being reduced to a minimum. The vast majority of all condensed milks are artificially sweetened with cane sugar, and their two outstanding characteristics are, accordingly, lack of fat and abundance of sugar (see p. 157).

Of such milks, two of the best are Nestlé's and Milkmaid. What is their place in the feeding of the infant? In ordinary circumstances these milks are altogether undesirable as part of the diet of a healthy infant. When freely diluted and mixed with cream, the sugar and fat content of the mixture may be rendered satisfactory, but in such a case the protein content is utterly insufficient. If, on the other hand, the amount of protein present is to be satisfactory the quantity of carbohydrate is necessarily excessive. In extraordinary circumstances, however, they have a definite value, and for short periods form a safe and satisfactory diet. For seavoyages and railway travelling, when milk from a Walker-Gordon dairy¹ is not readily obtainable, they are excellent forms of nourishment, as are also the Allenbury foods, and in certain conditions of delicacy and disease in infancy to be mentioned later, their employment is of great value.

¹ From such dairies sterilised milk can be obtained, modified according to prescription.

PROPRIETARY FOODS

An immense number of proprietary infant foods are now on the market, and their composition varies widely. Some are intended as substitutes for cow's milk, and some as additions to it. For the infant under nine months of age the latter are not only unnecessary but harmful; for an older child, however, most of them form a useful and readily digested addition to the diet.

Those forms intended to be used as substitutes for milk are more suitable than the others for young infants, but even with their employment there are associated many drawbacks. All lack the antiscorbutic property, and none are so suitable in composition as carefully modified cow's milk. When the employment of one of these foods is preferred to other methods of feeding the infant, Allenbury No. I is probably the best food for an infant during the first two or three months of life.

For older children, *i.e.* over three months of age, the most suitable foods are Allenbury No. 2 and Horlick's malted milk.

These three foods—Allenbury, Nos. I and 2, and Horlick's malted milk—are intended as substitutes for cow's milk; they consist of desiccated milk with a small amount of cereal—the starch of which is largely converted into malt sugar, and for use they are mixed with water.

Many foods, however, contain no milk in their composition, and are intended as additions to cow's milk. All such foods are composed of cereals, *i.e.* powdered grain, and are consequently rich in starch. In the case of Mellin's food the starch is completely converted into malt sugar, as is also the case in Hovis No. I; in Savory & Moore's food, Benger's food, and Allenbury No. 3 it is partially converted; while in most of the other foods the starch remains almost entirely unconverted. (See also Chapter IX., p. 154.)

The Practice of Artificial Feeding.—Cow's milk, boiled (scalded) and suitably modified, is, however, the best artificial food obtainable for the infant.

This modification as a matter of routine consists of dilution with water, and the addition of cream and sugar; further modification is necessary in special circumstances, and may consist of the addition of sodium bicarbonate sodium citrate, gruel, etc.

Before going into any details of diet, I give the following table, which shows succinctly the diet likely to prove satisfactory for the average healthy infant :---

	Amount at each Feeding.	Number of Feedings in 24 hours.	Relative Amounts of Water and Milk.	Cream and Sugar.
At birth	I oz.	10	Water only.	Cream-Begun
At commencement of 2nd month .	} 2 oz	9 {	Water, 2 parts. Milk, 1 part.	Maximum amount attained to be
At commencement of 3rd month	3 oz.	8		rather over I tablespoon
At commencement of 4th month .	} 4 oz.	7 {	Water and Milk, equal parts.	in a bottle. Sugar.—May
At commencement of 5th month .	5 oz.	7		be begun at birth. Maxi- mum amount
During 6th month	6 oz.	6 {	Water, 1 part. Milk, 2 parts.	attained to be rather over I dessertspoor
During 8th month	7 oz.	6	Pure Milk.	in a bottle.

In the foregoing table the amount of food to be given at each feeding for babies of different ages has been placed in the first column. The figures are only valuable as a general guide, but as such—as an approximate indication of the capacity of the infant stomach—they are certainly of practical use.

In the second column there are placed the number of meals which are to be given in the twenty-four hours—for the first two months the infant is fed twice at night, and afterwards till the sixth month once at night.

In the third column it has to be understood that the food of the infant gradually passes from one strength to the next as age advances.

In the final column it is noted that the amount of cream and sugar administered—which to begin with should be very small (p. 246)—should for a baby under nine months of age never exceed the quantities therein mentioned. The sugar is preferably milk sugar, but cane sugar is also quite satisfactory.

The infant at birth whose future destiny largely depends



ARTIFICIAL FEEDING

upon the contents of its feeding-bottle, requires most careful supervision. Breast-nursing is the ideal condition for the child, but in the vast majority of cases, artificial feeding can be conducted to a satisfactory issue without any serious difficulties. The digestive capabilities of the infant are broad and elastic. and capable of suiting themselves, within limits, to the nourishment presented to them. And this very power is too often its own undoing. Infant feeding is a simple branch of medicine compared with many others; simple, that is to say, in its successful practice, though not, perhaps, in its science. But the subject demands intelligent attention, a little thought, and some clinical experience, and without the two former the latter is totally inefficient. The accoucheur is, as a rule, professedly blissfully ignorant of everything in connection with the subject. The baby introduced by him to the troubles of this world is relegated to some female guardian, "to be fed on Allenbury No. I," "Horlick's malted milk," "boiled milk and water," or its nourishment may depend on the particular fad of that particular female. A little later the general practitioner, or it may be the pædiatric physician, is called in when trouble has commenced, and such an infant starts with a heavy handicap.

Or it may be the general practitioner is acting accoucheur, or he sees the infant at, or shortly after, birth, in which case its chances are much more hopeful. Prevention is always better than cure; but with regard to the digestive functions of the young infant, the alternative-cure-is not infrequently only a possibility. Catastrophes are apt to occur suddenly and with violence, and the issue is taken out of our hands ere ever we are able to influence it. When entrusted with the charge of an infant's diet, we must know what we want to do, how we ought to do it, and see, so far as we can, that our method is carried into practice. To achieve these objects we have, first of all, to decide on the form or forms of nourishment which we consider most suitable, and in making this decision it is absolutely insufficient to be guided by hearsay, fashion, or chance. Definite knowledge of the peculiarities and various reactions of different foods or milks. or on the other hand, wide clinical experience-one or other, but preferably both-mist be the driving force controlling

the decision. No back-door rush to a proprietary food is justifiable, when used as an avenue of escape from ignorance.

Proprietary foods, as is well known, are very largely used in this country in the rearing of healthy children. Many of the foods themselves are most excellent, and, in the hands of different practitioners, give consistently good results. When these foods are definitely chosen by the physician from among the various means at his disposal for the rearing of the infant, with a due appreciation of their composition, characteristics, and peculiarities, and are deliberately employed by him as being the best existent form of nourishment available, one may question the validity of his reasoning and possibly the reliability of his opinion as regards the healthiness of his patients, but the manner of his practice is above all reproach. He has definite, valid reasons for what he does, and these, combined with his clinical results are, to his mind, convincing, or at least sufficient. The science of infant feeding, the scientific substitution for mother's milk of a substance sufficient in all respects for the needs of the infant, is itself in its infancy; circumstances differ in different countries and in different localities, and our knowledge is not vet so profound that any one line of action can be singled out as definitely the best; but in this country at the present day, for the average healthy infant, suitably modified cow's milk and water is in my opinion the most satisfactory diet.

We settle, then, in our own mind that this average baby is to be reared on suitable modifications of cow's milk and water. What do we mean by "suitable modifications"? How is the milk to be modified? Is it to be used raw or heated? And if heated, to what degree, and for what length of time?

Owing to the many sources and forms of contamination of cow's milk which have previously been alluded to, and which, consequently, do not call for recapitulation, raw cow's milk cannot, as a rule, be considered a safe food for a young infant. Doubtless, in certain parts of the country and from a few dairies in towns, milk can be obtained approximately clean, but for the great majority of infants, the possibility of injury resulting from contaminated milk is too great to

SCALDING MILK

justify the physician in prohibiting the application of heat to it. And the drawbacks associated with this process of heating are not in themselves sufficient to warrant such a prohibition.

Rickets and scurvy are both diseases which have been attributed at times to the boiling of the infant's milk, but there is no reason to believe that, given a milk or milkmixture of adequate composition, the application to it of a reasonable degree and time of heating will produce such conditions.

It is an unfortunate necessity we have to face, that the probability of cow's milk being seriously contaminated is so great, the danger must be obviated by boiling the milk. The process of pasteurisation has no advantages over that of scalding; and the latter, as being the more definite procedure, we consequently recommend. The infant's milk, then, obtained from a reputable dairy (preferably from cows tuberculin-tested), requires to be scalded before use. This process of scalding consists in placing the milk in an open dish on the fire, leaving it there till it commences to boil, removing it, putting a cover on the dish, and cooling the milk rapidly by setting the dish in cold water. The whole of the milk for the infant's use can be treated in this way on its arrival from the dairy, and it can be modified later as required, in which case the cream and water will require separate scalding.

Or, on the other hand, the total amount of milk, cream, water, and sugar required for the infant in the course of the day may be mixed together, scalded, and then stored for use. This latter is usually the more convenient method. Immediately after the process has been carried through, the milkmixture is divided into quantities such as the infant is to receive at each feeding period, and into a properly sterilised bottle this quantity is poured. The bottle is then sealed with a rubber cap, and placed in a cool situation till required by the infant, when it is gently warmed by being set in warm water. Care of the milk in the house is of the utmost importance, and contamination must be most zealously guarded against. The bottles, also, and the teats must, likewise, be carefully chosen and attentively looked after. The bottle

should be as simple as possible; it should have no rigidly defined neck, and no internal angles or corners. The neck must not be so narrow as to prevent the ready entrance of a brush to cleanse the interior: it may be an upright bottle with sloping neck and rounded internal curves at the bottom, or it may be a boat-shaped bottle. Either must be thoroughly rinsed and brushed out with boiling water after use, placed in weak boracic or soda solution, and washed out once more with boiled water before being used again. The rubber teats require like careful treatment.

So much, then, for the modification of the milk by heat and its subsequent prevention from contamination. How about the further modification of its composition? Water, as has previously been pointed out, is the best diluent, and cream and white sugar are added as desired. In the case of maternal suckling, the infant, during the first day or two of life, receives from the breast a modified form of milkcolostrum-which contains only a small amount of readily absorbed nourishment, and which acts as a mild purgative. To our artificially fed infant, therefore, during these first few days we give no milk, but only water with a little sugar dissolved in it, and by the third day feeding with milkmixture is commenced. Realising as we do that cow's milk is an unnatural form of nourishment, we accordingly, though confidently expecting that its digestion and assimilation will be ready, and that no untoward results will ensue, wish to commence with as simple a form of food as possible, and to add the ingredients of our milk-mixture one at a time.

Accordingly, on the third day, we add milk to the sugar and water. How much milk and how much water? Rather more than a tablespoonful of water to each teaspoonful of milk, and, with this, just a pinch of sugar. As the days go by and the infant keeps well, we gradually increase the strength of the milk, until by the end of the first week the infant is given a mixture of one part of milk to two parts of water.

All going well and the infant being hungry, and, perhaps, with a tendency to constipation, we add to our mixture during the second week a little cream. How much? To begin with, very little—a teaspoonful in the twenty-four hours

FOOD MIXTURES

—and, if this addition proves satisfactory, the amount may be gradually and slowly increased. From this stage onwards —from the stage when the baby first receives a mixture of milk, water, cream, and sugar—the mixture is slowly and steadily increased in strength.

Thus, while according to the table already given, the mixture consists of two parts water and one part milk at the beginning of the second month, during the second and third months it is gradually strengthened, until at the commencement of the fourth month it consists of equal parts of milk and water, and so on thereafter. In the same manner the amount of cream and sugar is gradually increased.

Should the proportion of the different elements of the mixture be altered separately or simultaneously? Always separately. Here again we guard against unnecessary ignorance in the event of digestive disturbance. If we strengthen the mixture in all or several of its elements simultaneously, and the infant becomes ill, we cannot say with certainty which element is causing the trouble-whether it is the fat, the sugar, or the protein. On the other hand, by increasing each separately, we have a guide to direct us in the event of digestive disturbance. As age advances, then, we gradually strengthen our mixture in all directions, and we increase each element of it separately. But is this all we do? Is this the only possible way of strengthening the nourishment? How about the total amount of food to be given in the course of the day, and the amount at each feed ?

Obviously, we can increase the amount of nourishment we are giving, not merely by strengthening the mixture but otherwise, or also by increasing the amount. Just as it is unwise to increase the elements of the mixture simultaneously, so is it unwise to increase the amount and the strength of the mixture at the same time. During the first two days we give the infant an occasional teaspoonful of boiled water, or of a dilute sugar solution, and on the third day commence feeding with 3 tablespoonfuls of the milk-mixture at each feeding period. This amount at each feeding we continue throughout the first fortnight, and then gradually increase, till by the beginning of the second month the infant receives 2 ounces at each feed, and thereafter the amount is gradually

increased, as set forth in the table. And the number of feeds in the course of the twenty-four hours? We must always strictly enjoin that a minimum interval of two hours must elapse between two succeeding feeds. Human milk passes readily through the pylorus, cow's milk less readily, and even in the case of the most dilute solutions of the latter we calculate that the stomach is not empty until about one and a half hours after a feed. To give the stomach necessary rest, then, a minimum interval of two hours must be demanded, this interval gradually lengthening as the amount and strength of the mixture increases.

Thus, during the first month ten feedings are given, eight during the day at intervals of two hours, and two during the night; by the end of the third month the number of feedings is reduced to seven, of which six are given during the day at intervals of two and a half hours, and one at night; during the sixth month, six feedings are given, all during the day at intervals of three hours, and this procedure is continued thereafter.

The prescribing of the diet.—So much for the diet of the average healthy infant, but how are we to prescribe it? In the first place we do well to remember that we have to prescribe it. A written prescription somewhat after the following form is essential in every case :—

3 tablespoonfuls milk

3 tablespoonfuls water

I teaspoonful cream

To be scalded, and serve as one feed.

I teaspoonful white sugar

Six bottles to be given during the day (a feeding period never to exceed fifteen minutes) at intervals of two and a half hours, and one bottle at night.

Or else this may be stated otherwise as-

- 21 tablespoonfuls milk
- 21 tablespoonfuls water 7 teaspoonfuls cream

This mixture is to be scalded and divided into seven feeds.

7 teaspoonfuls white sugar

Six bottles to be given during the day (a feeding period never to exceed fifteen minutes) at intervals of two and a half hours, and one bottle at night.

The weakly baby.—In the preceding few pages the diet to be recommended for an average healthy infant has been briefly

PRESCRIBING OF DIET

outlined. But some healthy infants are markedly below the average, and others just as markedly above it: they differ from it as regards nutritional needs, and as regards digestive capabilities. We meet, on the one hand, with the unusually small and weak, or the premature infant. The premature infant is frequently unable to suck satisfactorily, and, when possible, the secretion of the maternal breast should be drawn off and given to the infant by the spoon. If, however, artificial feeding is necessary, the infant should be fed by the spoon every hour or one and a half hours, according to its age and strength. It is usually wise to commence with I tablespoonful of sugar and water (I teaspoonful of white sugar in I pint of boiled water) every hour for a day or two, and afterwards to add 1 teaspoonful of peptonised milk to each feeding, and to feed every one and a half hours instead of every hour. The amount of milk is, later on, gradually increased, and the degree of peptonisation gradually decreased. It is frequently advisable to add two or three drops of brandy to each feed. In some cases very dilute condensed milk (I dram Nestlé's milk in 3 ounces of water), given in small quantities (1 ounce) hourly, is also very useful as the initial food.

In the case of an infant which is merely undersized, the food should be that suitable for a younger infant, and, as a rule, it should be adapted more with regard to the weight than the age of the infant.

This, however, does not always result successfully, and when satisfactory gain in weight is not attained, the food must be increased in amount or quality, or some other change must be made. The methods most likely to be successful in such a case are two in number: either a cereal gruel (thick barley water, p. 34, or oatmeal gruel, p. 296) may be added to the milk-mixture, or the milk-mixture may be replaced by Nestlé's milk (one of the best varieties of condensed whole milk sweetened). When the infant is receiving a milk-mixture of a composition suited to its age, and, consequently, somewhat over-strong when consideration is had of its weight, when there are no symptoms of digestive disturbance, and when there is not satisfactory gain in weight, in such a case add a cereal gruel to the food, replace the water with barley-water. When, however, the infant shows in any manner that the digestive powers are being highly taxed, while the addition of a cereal gruel *may* prove of value, it is usually advisable rather to have recourse at once to Nestlé's condensed milk. Give this milk in the proportion of I teaspoonful of the milk to 6 tablespoonfuls of water, and, of this, give at each feeding time the amount suited to the age of the child. This mixture should be continued for ten days, a fortnight, or even longer, and then, if all goes well, cow's milk is gradually added to it. Now, in these two changes—the change from a cow's milk-mixture to Nestlé's milk, and later the addition to this latter of cow's milk—an important principle in infant feeding is involved, and it is this:

In altering the diet of an infant, when the change to be made is that from a food of higher nutritive value and greater digestive strain to that of a lower value and less strain, the alteration may be made suddenly; but when the alteration is in the reverse direction, it must be undertaken slowly and step by step.

The big, strong baby.—In the case of a big, strong infant, the quantities and the strength of the food previously mentioned are insufficient for his needs; the milk-mixture must be more rapidly strengthened, a cereal gruel may be added to it, and to the infant of six months of age and over, a malted food, such as Horlick's malted milk, may be given once or even twice daily.

CHAPTER XV

INFANT FEEDING-DIET IN FIRST TWO YEARS OF LIFE-continued

B. Infant Feeding in Disease, and Diet to Close of the Second Year

PAGE PAGE The dietetic treatment in cases Some further conditions of serious of minor ailment . . . 251 illness in infancy-continued. Constipation 251 The dietetic treatment of con-genital hypertrophic stenosis of the pylorus . . . 260 The employment of sodium citrate 253 Congenital syphilis . . . 261 Peptonised milk . . . 253 Diet till the end of the second year 261 The use of buttermilk . . 253 The foodstuffs 261 Improper feeding 254 Acidosis 262 The general dietary of the second Acute symptoms (acute gastroyear 263 intestinal catarrh) . . 254 Particulars of the diet for average Chronic symptoms (chronic gastro-intestinal catarrh) . 255 healthy children . . . 263 Malnutrition-marasmus . . 255 Forms of sickness in young children 265 Acute illness 265 Some further conditions of serious Gastro-intestinal . . 265 . illness in infancy . . . 256 Non-gastro-intestinal . . 265 Chronic illness 265 Serious cases of vomiting . . 257 Examination of the vomited Gastro-intestinal . . . 265 matter 257 Examination of the stools in Anæmia 266 infancy 258 Tuberculosis . . . 266

The Dietetic Treatment in cases of Minor Ailment.— Of minor ailments occurring in infancy, *constipation* is one of the commonest, and in its treatment diet is all-important.

Constipation frequently occurs in infants who are apparently suitably fed, and in all cases it is necessary to exclude

any local affection of the rectum or anus. Habit is important in the prophylaxis of constipation, and careful training is always valuable in its cure. The addition of a dilute cereal gruel, such as barley-water, to the food, an increase in the amount of cream, a change from milk sugar to cane sugar, a tablespoonful of a fresh fruit juice thrice daily—all are important dietetic methods of counteracting this condition in the case of bottle-fed infants. The employment of citrated milk is frequently associated with the condition of constipation, and the addition of sodium citrate to milk-mixtures must always be only a temporary expedient.

In other cases variation of the food is frequently useful, and a teaspoonful of a proprietary food, such as Benger or Mellin, added to one or two of the bottles in the day, may prove very satisfactory.

The condition is not uncommon among breast-fed infants, and in such cases the digestion and the diet of the mother must in the first place be carefully attended to. Constipation occurs when the baby is not getting enough food, and when its food is not strong enough; in both cases the remedy is simple, when the cause of the condition is recognised.

Enemata should not be continued in routine use. There is a great tendency, when the practice is once started, to continue, daily, syringing out the infant's rectum. This is distinctly inadvisable, and when the condition is not amenable to treatment by dietetic measures, olive oil (I dram) or cascara (5 m.) thrice daily, are more satisfactory.

Vomiting may occur through over-filling of the stomach in cases where the amount of food is too large, or it may be due to the infant drinking too quickly; both conditions, when recognised, are obviously readily remedied. All infants occasionally regurgitate a small quantity of fluid soon after drinking. This condition must not be allowed to continue, as a habit of vomiting is readily developed in certain infants and is often very difficult to treat. If the amount of fluid given at each feeding-time is not too large, and if the infant does not drink too quickly, it is usually sufficient, to stop the habit of regurgitation in early cases, to prop the upper part of the baby's body up in the cot after feeding.

COLIC AND DIARRHŒA

and to avoid rocking, nursing, or moving him about. The chief cause of serious vomiting is irritability of the stomach, due to the presence in it of undigested or unsuitable food, and such cases are dealt with on pages 256 to 258.

Colic and diarrhaa, due, it may be, to a chill, or to some temporary indiscretion in the diet, require, in the first place, satisfactory cleansing of the contents of the alimentary tract, and this is most satisfactorily brought about by a dose of castor oil. Thereafter, for twenty-four or thirty-six hours, the infant is given a food considerably weaker than it was accustomed to; then gradually a full diet is regained. The addition of sodium citrate to the milk-mixture is frequently a valuable dietetic means of treatment (p. 239). It is of use in a variety of conditions. An infant may have to be weaned suddenly, while still in the early months of infancy, owing to the illness of the mother, and this infant may at first bear badly a diet consisting of a cow's milk-mixture. By adding sodium citrate, a milk-mixture of adequate strength can, however, be more readily tolerated, and the infant's nutrition satisfactorily maintained. Again, when breast-nursing has been irregular, when, perhaps, in addition, a proprietary food has been given occasionally, and when, in all probability, the digestive powers of the infant have been somewhat irregularly developed, it is, as a rule, wise to commence milk-feeding with a citrated milk. Or, when a strong infant is recovering from an attack of acute gastro-enteric catarrh, citration of a milk-mixture may permit of stronger and more satisfactory food being given early; while to any infant recovering from such an attack, citrated milk is one of the steps which may be taken on the way to regain a natural diet (p. 255).

The indications for the *predigestion or peptonisation of a milk-mixture* are acute illness, high fever, and in many cases those already mentioned in which sodium citrate is of use.

In chronic conditions peptonised milk is, however, of less value practically than theoretically it ought to be, and not infrequently citration of the milk proves more satisfactory (p. 239).

Buttermilk, prepared naturally or by artificial means, is a valuable form of diet in certain cases. It is, however, not yet possible to lay down any very definite rules as to the

cases in which it should be given. When given raw, its outstanding characteristics are its poverty in fat, and the presence in it of living lactic acid bacilli, and, theoretically, it should accordingly be given in those cases in which there is difficulty in fat digestion, and in which we wish to extend the area of the lactic acid flora. The ordinary putrefactive changes in milk occurring in the digestive tract take place through the agency of organisms acting in an alkaline medium, and the presence of large numbers of lactic acid bacilli in the milk prevent the action of these organisms.

I have found buttermilk—raw commercial buttermilk —of marked value in cases of summer infective diarrhœa. Being a food of low nutritive value, it is well to add to it as the symptoms improve a small amount of barley or oatmeal flour, and as there is a tendency for the infant to become so accustomed to this form of nourishment as to render it unwilling to return to a more suitable diet, the administration of the buttermilk should be of as temporary a nature as possible (p. 239).

Improper Feeding.—The results of improper feeding may display themselves as acute or as chronic symptoms, e.g. acute or chronic gastro-intestinal catarrh. Such conditions may be brought about by other causes also, but, as improper feeding is by far the most common cause, it is convenient to consider the dietetic treatment under this heading. When the condition is acute, one must recognise that the alimentary canal of this infant is intolerant of food ; its digestive power is disordered and, for the time being, inactive; its gastrointestinal tract is unduly irritable, and constantly irritated by obnoxious contents; digestion is at a standstill; diarrhœa and vomiting constantly drain away the strength; vitality is at a low ebb. The two primary indications are to sustain the infant's strength, and to remove the irritating contents of the alimentary canal. No attempts to administer food are, for the time being, permissible, and the length of time during which the administration of food is refrained from, and the nature of the food first given, must depend upon the age of the child and the severity of the condition. A purgative and an enema are always called for; it may be necessary to wash out the stomach; transfusion with saline solution is always

advisable, and brandy well diluted (30 drops in $\frac{1}{2}$ ounce of water) may be given by the mouth.

In commencing nourishment the steps must be very gradual by which we regain the dietetic normal. At the commencement, albumin water and brandy (5 m.) are given to the infant freely-hourly. With improvement in the conditiondiminution of diarrhœa, absence of vomiting, disappearance of felled, toxic facies-whey is substituted for the albumin The period during which all milk or cream is water. excluded from the diet of the young infant in severe cases lasts several days, and it is always prudent to wait for marked improvement in the facies and number of stools before making such addition. On the other hand, it must be remembered that an infant on a diet of whey and brandy is apt to pass numerous liquid stools, and if the general appearance is otherwise satisfactory some more satisfying form of nourishment is called for. A small amount of cream is now added to the food, and an infant of about three months of age now gets 21 or 3 ounces of whey with 1 dram of cream every two hours, brandy being continued if necessary. The amount of cream is slowly increased day by day for two or three days, and this mixture is then replaced by dilute fully citrated milk (I part of milk, 2 parts of water, 2 grains of sodium citrate, to each ounce of milk), or by dilute peptonised (forty minutes) milk. Thereafter the normal diet is gradually regained.

In cases, however, where in spite of acute digestive disorder the general condition of the infant is fairly satisfactory, after six, eight, or ten hours of abstention from milk food, feeding may be recommenced with a dilute milk.

When the symptoms are *chronic*, gradual correction of the causal dietetic impropriety may suffice, but usually more than this is necessary. The digestive powers have, in some manner, been over-taxed, and they must, consequently, be partially and temporarily rested. To this end the food must, in the first instance, be restricted in all its elements, and only gradually strengthened. Many of these cases are extremely intractable, and marked malnutrition occurs. The term *marasmus* is sometimes used to denote a condition of extreme malnutrition whatever the cause may be; it is

frequently used in connection with cases of extreme malnutrition due to prolonged improper feeding or long-standing digestive disorder; it also, however, appears to apply to a condition due to inherent weakness of the digestive powers, and in these latter cases it is occasionally found that small doses of thyroid extract ($\frac{1}{4}$ grain to $\frac{1}{2}$ grain) thrice daily give beneficial results.

In all cases of malnutrition or marasmus, to enable us to judge of the dietetic means most likely to restore or improve the infant's health, we have first of all to seek by all means in our power to discover any underlying cause for the condition. The history must be fully entered into; syphilis, tuberculosis, empyema, etc., carefully excluded, the previous diet of the infant closely considered in conjunction with his present condition, the nature of his stools, vomit, etc. The history may supply us with a hint as to the foodstuff probably at fault, or it may be impossible to lay our finger on any one factor which more than another seems to have brought about the condition. We consequently strive to find the directions in which the infant's digestion is stronger, and to avoid those in which it is weaker. To do so we commence with a food likely to be well within his digestive capacity-it may be whey and brandy-gradually strengthen and add the various milk ingredients to this, keeping a careful eye on the nature of the stools. In many cases ½ grain of grey powder, given night and morning, proves of great value.

It is well to allude here to the condition of scurvy. The infant suffering from early scurvy not infrequently shows no marked physical signs, and displays no definitely characteristic symptoms; it, however, refuses food, or is unable to digest it. In these cases arrangement of the diet is of no avail unless the scorbutic condition is first treated with fruit juices, when digestive difficulties will greatly diminish (see also p. 392).

Some further Conditions of Serious Illness in Infancy.— Vomiting has previously been alluded to as one of the minor ailments of infancy. The act is an easy one; it is a common symptom in a wide variety of conditions, and its nature and significance vary considerably. The common cause of

TREATMENT OF VOMITING

serious vomiting is irritability of the stomach, due to the presence in it of undigested or unsuitable food. It may be that there is excess of sugar, of fat, or of protein, of one or of all in the food; the vomit and the stools require careful examination, and treatment has to be conducted on the lines already laid down.

Now, what may we learn from examination of the vomited material, and what from examination of the stools?

With regard to the *vomit*, it is important in the first place to recognise the manner of the act of vomiting and its relation to the taking of food. Thus the gastric contents may, after a feed, gently trickle out of the corners of the mouth, or they may be forcibly shot out in a stream to some considerable distance; or vomiting may occur twenty, thirty, or sixty minutes after a meal; or the vomiting may occur so irregularly as to have no definite relationship to the taking of food. This last condition is that present when cerebral or meningeal affections lie at the root of the evil, and to it I shall not again refer; vomiting 'as a symptom of acute diseases, such as intestinal obstruction, is also not a condition which permits of dietetic treatment.

The vomiting of early infancy, caused by digestive disorder, is, as a rule, not markedly forcible ; the muscular system in general, and the muscular coat of the stomach in particular, is largely undeveloped, the upright position of the stomach renders regurgitation easy, and consequently, in order to evacuate its contents, no great gastric force is called for. When, however, the muscular wall of the stomach and of the pylorus is abnormally developed or increased, the process of vomiting tends to be much more forcible, and if the food is unable to pass through the pylorus, shortly after a meal very forcible ejection of the gastric contents takes place. Such is the condition of affairs in the affection known as congenital hypertrophy of the pylorus; the vomiting in the early stages always occurs shortly after taking food, and the nature of the vomiting is a more important diagnostic sign than the character of the vomit, as, especially in its later stages, the condition is likely to be complicated with disturbance of gastric digestion. When, on the other hand, digestive disturbance is the

primary cause of the condition, examination of the vomited matter may give assistance, and although in many instances such examination does not greatly facilitate our diagnosis as to the food element with which the disturbance has arisen, and moreover, while in most cases there probably is already difficulty in dealing with all food substances, yet this examination should never be omitted, and is an additional point of possible assistance to us.

Vomiting may be originally due to indigestion caused by abnormal changes in the protein, fat, or sugar of the food occurring in the stomach. In sugar indigestion the vomiting is usually accompanied by much eructation of gas, and the vomited material is extremely acid: when fat is at fault, the vomited matter has a peculiarly sour and acrid odour; and when the protein is the cause of the vomiting, tough curds are vomited, usually, however, with a considerable degree of acidity or sourness. Examination of the vomited material is, of course, only one point in our diagnosis, another point is *examination of the stools.* Here again we have to realise that it is often quite impossible to say what has been the exciting cause of the condition, as the process, once initiated, has caused disturbance of many or of all the digestive functions.

For clinical and practical purposes our methods of examination of the stools are markedly restricted in number. and, in the main, consist in accurate observation and simple chemical reactions. In the case of a healthy breast-fed infant, the stools are acid to litmus-paper, owing to the presence of volatile fatty acids, and more especially to the presence of free lactic acid; when the infant is fed on cow's milk the reaction shows signs of a certain degree of protein putrefaction, and is, consequently, faintly alkaline. In cases of feeding with buttermilk, unless there is much carbohydrate mixed with the milk, the reaction of the stools is naturally alkaline, owing to the presence of ammonia. The vellowish colour of a "normal" stool is undoubtedly subject to considerable variation; it varies within the bounds of normality according to the composition of the milk or milk-mixture employed as food, the amount and activity of the digestive juices, and on the degree of bacterial action which takes

STOOLS AS A GUIDE TO TREATMENT

place during its progress through the alimentary canal. Thus, with a large amount of carbohydrate in the diet, the stools tend to be brown : with an amount of fat bordering on the maximum "normal," or with a tendency to inefficient fat digestion, the colour becomes more grey ; while with an excessive degree of protein putrefaction and intestinal bacterial action, the stools become quickly and markedly green on exposure to the air. In cases where the stools are green, this colour is due to oxidation of the normal colouring matter of the fæces-bilirubin-into biliverdin: such a change is a very frequent accompaniment of various forms of food disturbance, and is very largely brought about by bacterial action. Along with the administration of calomel, green stools are common, the explanation of this apparently being the increased alkalinity brought about in the upper bowel; with various other drugs the colour of the fæces, as in adults, is also affected. Of abnormal constituents, blood is recognisable, as in the case of adults. A small amount of mucus is common in the stools of healthy children, more especially when there is a tendency to constipation, or when the amount of ingested protein material is greater than the digestive juices are capable of dealing with. Much mucus means irritation of the intestinal walls through food or bacteria; the mucus is usually from the large intestine, but when it comes from the small intestine, it occurs as small flakes in a liquid motion.

Fat in the stools occasionally occurs as greasy, opalescent molecules, frequently more or less closely connected with true protein curd, and thus gives to the casual observer an appearance of somewhat massive curds in the stool.

When associated with diarrhœa, fat appears in the stools as yellow lumps in a green fluid motion. Frothy, liquid stools are common along with fermentative changes in the alimentary canal, and are frequently due to excess of carbohydrate in the food.

In the great majority of cases of ordinary infantile diarrhœa, when this diarrhœa is at all profuse, the stools show the following characteristics :—They are acid to litmus-paper, green and watery in appearance and consistence; they contain numerous white solid curds, and there is constantly present a

distinct amount of mucus, which, however, varies considerably in quantity. Towards the diagnosis of the primary cause of the digestive disturbance these stools give, I think, no assistance; they indicate, on the other hand, disturbance of all digestive functions, and emphasise the necessity of digestive rest. When treatment has been commenced, however, examination of the stools is doubly important. By their appearance we are greatly assisted in judging of the wisdom of our dietetic treatment and of the form of food constituents which we may safely increase.

In the digestive disturbances of infancy vomiting is usually associated with a certain degree of diarrhœa; in the important condition to which I have already alluded, however—*congenital pyloric stenosis*—this is not the case, and vomiting here is usually associated with constipation.

The medical treatment of these cases is practically entirely dietetic.

As a consequence of the abnormal condition at the pylorus, food passes with difficulty from the stomach into the duodenum, the hypertrophied stomach wall attempts to forcibly press it through, but its efforts largely result in merely producing vomiting. Some of the milk remains in the stomach, and, in the course of time, fermentation occurs, irritation of the gastric mucous membrane succeeds, and a gastric catarrh is set up.

Medical treatment is naturally most successful when the condition is recognised early, and when, consequently, suitable dietetic procedures are adopted before the development of secondary catarrhal conditions, which in themselves increase the tendency to muscular spasm.

Food should be given in small quantities frequently. The best form of food is mother's milk, but when this is not obtainable, a fully peptonised or fully citrated milk-mixture should be given in tablespoonful doses, hourly. As the condition improves, the amount at each feeding period and the intervals between these periods may be gradually increased.

A very important aid to treatment consists in washing out the stomach. This procedure is usually called for however early the case is seen, and is always necessary when secondary catarrh has been set up.

The fluid used may be plain sterilised water or slightly alkaline water, and the procedure is to be carried out daily.

In the condition known as summer diarrhœa, infective diarrhœa, or acute gastro-enteric infection, the dietetic treatment has to be carried out very largely along the lines already mentioned, when speaking of the acute symptoms resulting from improper feeding (p. 254).

The rearing of an infant suffering from *congenital syphilis* is not, infrequently, a matter of the greatest difficulty. Most syphilitic children brought up on breast milk, and regularly treated with grey powder, do extremely well, and many artificially reared infants also do well when carefully treated. But deprivation of its mother's milk is a much more serious matter for a syphilitic than for a non-syphilitic child, and the artificial rearing of these children is frequently a matter which taxes to the utmost the resources of the physician.

Diet till the End of the Second Year.

During the latter three or four months of the first year, the milk should be strengthened by some farinaceous food. Most of the proprietary infant foods can now be used with advantage, and are a useful means of adding sugar and starch to the food and of lending variety to the diet (see p. 154).

Carbohydrate can, however, be usefully added to the diet in another form. The infant has reached an age at which he demands something to chew, and also at which the eruption of teeth and the development of the jaws is in active process.

A crust of stale bread is now a valuable part of the diet, and it is well to spread this crust freely with butter. Other than milk, which still forms the bulk of the diet, and occasionally a portion of a raw egg, animal food is not advisable at this time.

During the second year, however, animal food in the form of soup, gravy, fish, and minced meat comes to occupy a large and important place in the dietary. Such food is rich in protein, and is a valuable means of securing healthy development.

Carbohydrates at this period, as in later life, are readily digested and readily absorbed. For these reasons it is obvious that carbohydrate is a very valuable form of foodstuff in childhood. But carbohydrate is apt to be given in excess at this time, and sooner or later bacterial fermentation sets in, with its resulting gastro-intestinal symptoms.

Fat is still an important element in the diet, and is usually readily digested in the form of cream or butter. Cream, butter, and eggs are valuable forms of nourishment for the child, and care must be taken that their place is not usurped to any extent by increase in the amount of carbohydrate. But, on the other hand, excess of fat in the food is also associated with danger, and is intimately connected with the extremely complex subject of "*acidosis*" in children. The exact explanation of this condition is unknown. It is invariably associated with the presence of acetone in the urine, and minor degrees of this condition of acetonuria are extremely common.

Owing to the vomiting which accompanies the serious acute condition of acidosis, it is frequently impossible to give the child anything by the stomach. If solution of sodium bicarbonate (15 grains, hourly, for six hours) is not retained, the stomach must be washed out, normal saline solution injected subcutaneously, and attempts made to inject the alkaline solution intravenously if it is still rejected by the stomach.

In the minor cases of acetonuria a purgative should be administered, the diet restricted to milk diluted according to the age and general condition of the child, and alkalis given freely.

With the resumption of a fuller diet, care must be taken to see that the various food constituents occur in their right proportions.

On the other hand, the importance of a sufficiency of fat in the food has been frequently alluded to, and will be considered more particularly later, in connection with the subject of rickets.

In any ordinary diet salts are present in abundance, and during the first two years of life it is important that they should be obtained from milk, which is rich in three of the

substances most necessary at this period—calcium, potassium, and phosphorus. Some of the more important sources of iron are vegetable substances, such as oatmeal, also meat and eggs.

Most healthy children eat more than is absolutely necessary for their bodily requirements, and a small surplus amount of food in general cannot be regarded as other than good for the child. Habitual under-feeding is undoubtedly markedly injurious.

The General Dietary of the Second Year.—What is the average diet for the average child? What is his food to consist of? How often is he to be fed in the course of the day? How much food is he to get at one time?

Before particularising, it is useful to briefly survey the diet for the period. At the age of twelve months and throughout the second year the baby is to be given five meals in the day, although in many cases four are sufficient before the end of the second year is reached. Between meal-times water may be allowed in moderation, but it is of the utmost importance that the hours for feeding be strictly observed, and that no food be given in the intervals. Throughout the second year the child should receive 2 pints of milk a day, a certain amount of which he obtains in the form of milk puddings. whereby he also receives farinaceous food. At this time also he should be given eggs, plain soup or gravy, with a little breadcrumb or mashed potato; and about the eighteenth month a little minced meat or fish. Now also some well-boiled green vegetable should be added to his diet. The digestive powers at this period are comparatively limited, but the child is growing and developing rapidly in every direction : he demands variations in his food and in the nature of the foodstuffs, and it is unwise, for many reasons, to limit his diet to those articles which are most readily and fully digestible.

Stewed fruit, bread and butter, porridge and milk, are valuable forms of food at this period, and animal protein other than that in milk should be given once daily in the form of minced meat, fish, or egg.

About the close of the eighth month of life weaning should be commenced in the case of a breast-fed infant, and by the

twelfth month, at latest, breast-nursing should entirely cease. Whenever possible, the infant, on weaning from the breast, should be fed from a cup and have no intermediate period of bottle-feeding.

At the ninth month the feeding of the average infant is approximately as follows:—Food is given six times during the day, at, say 7 A.M., IO A.M., I P.M., 4 P.M., 7 P.M., IO P.M. At each of these periods the food consists of 6 to 8 ounces of milk, with I dessertspoonful to I tablespoonful of cream. Along with the second and fifth meals there is given a crust of stale bread or a piece of toast well toasted. The milk of the third and fourth meals is strengthened with a tablespoonful of a cereal or of a proprietary food, such as Mellin's, or of some food such as Farola. In addition, a little fresh fruit juice suitably sweetened may be given occasionally, and, should the infant desire it, water may be given freely between meals.

By the twelfth month the food can usually be conveniently given at five meal periods, at, approximately, 7 A.M., 10 A.M., 2 P.M., 5 P.M., 9 P.M. The food is to consist of about 2 pints of milk and 2 ounces of cream, thickened with some food, such as Farola. A crust of bread or a piece of toast covered with a little butter is allowed at any meal. Twice a week, at the midday meal, half a raw egg is beaten up in the milk.

From the twelfth till the eighteenth month, thin porridge and milk or bread in milk forms a suitable breakfast. For the second meal, a good drink of milk—about half a pint and a buttered crust suffice. The third meal consists of either plain soup, with a thin half-slice of bread and butter and a drink of milk; or, a lightly boiled egg, a tablespoonful of mashed potatoes and butter, and a drink of milk; or, a little gravy and breadcrumbs, with a milk pudding. The fourth meal consists of a drink of milk and a buttered crust, and the last meal of the day, of milk thickened with a cereal.

By the eighteenth month many infants will do with four meals daily instead of five, and thereafter, till the close of the second year, four meals are usually sufficient. During this period minced meat, fish, and well-cooked vegetables are added to the dietary, and these should be given at the meal in the middle of the day.

In the case of all healthy children variety in the diet is

SICKNESS IN CHILDREN

important, and to this end it is always wise to allow the mother or nurse a certain reasonable latitude in the ordering and nature of the food, but only in the case of healthy children. Strictly forbid alcohol, tea, coffee, salad, pickles, and all such condiments; salted food, canned food, raw vegetables, pastry, nuts, and unripe fruit.

Forms of Sickness in Young Children.-For delicate children or for sick children, the diet must be prescribed in detail and in writing.

During *acute illness*, at this period the food must consist solely of milk, and it is always well to give the milk diluted with a third or a fourth of its bulk of water or of lime-water.

When the condition is primarily gastro-intestinal, even milk must be temporarily withheld. In these cases immediate treatment is purgative and stimulant, associated in most cases with gastric lavage and hypodermic saline injection. Water is the essential dietetic constituent here; the dietetic ladder must be slowly climbed, rung by rung, and in many cases no milk should be given until the temperature is approximately normal. In the serious condition of *mucous colitis* some form of milk poor in curd is often useful, and Nestlê's milk (1 dram in 4 ounces water) given frequently in small quantities is a satisfactory form.

When the primary condition, on the other hand, is *non-gastro-intestinal*, milk diluted about one-third can, as a rule, be given almost from the commencement. It is inadvisable to give more than $1\frac{1}{2}$ pints of milk in the twenty-four hours to an infant of two years old, but frequent drinks of water are beneficial. Theoretically, milk in these cases should always be peptonised, but this is often quite unnecessary: this procedure should, however, always be carried out when for any reason in the past history, weakness of the digestive powers is to be feared, and, of course, immediately it is suspected that non-peptonised milk is unsuited to the infant.

Of *chronic illnesses* at this period, *gastro-intestinal conditions* are very common, and are to be treated along the lines already laid down. This is the time of life when *rickets* occurs, and the rachitic child requires careful dietetic treatment. He requires regulation of his feeding times, he almost certainly requires restriction of the amount of carbo-

hydrate food which he is receiving, and he usually requires more milk and less of whatever form of improper food it has been his attendant's pleasure to give him. As a rule, the digestive processes in these children are disturbed to a greater or less extent, and caution in the diet is the first indication. Along with reduction of the carbohydrate element in the food and elimination of improper forms of food, gradual digestive improvement occurs, fat in the form of cream, butter, and eggs should be increased in amount, and the protein element in the food well sustained.

Excess of carbohydrate in the food, and more particularly of starch, is the chief cause of rickets. The presence of abnormal amounts of this foodstuff interferes with the digestion of fat, and though lack of fat in the food frequently causes rickets, yet very often rickets occurs although there is an ample amount of fat present in the milk-mixture, and in these cases the condition is usually due to carbohydrate excess. In treating the case, then, while it is extremely important that an ample supply of fat be given, care must also be taken that the amount of carbohydrate is strictly limited.

For many cases of *anæmia* occurring at this period dietetic treatment is all-important, and, in most, dietetic errors succeeded by gastro-intestinal disorders lie at the root of the evil.

To detail the treatment in these cases, therefore, would signify recapitulation of the rules already laid down as applicable to infant-feeding in general.

To no one foodstuff alone can the condition be ascribed. The whole environment, method of life, and dietetic history must be carefully considered, and it has to be remembered that an important factor in the causation of the condition may have been a dietetic error in connection with *any* of the food constituents.

Finally, this is the period of life when the earliest, or it may be only the premonitory, signs and symptoms of *tuberculous infection* disclose themselves, and this, consequently, must be the time when most strenuous measures are undertaken to counteract the infection. Of such measures, not the least important is a plentiful supply of fat in the diet, and cream, butter, eggs, and cod-liver oil must be given to the verge of the child's capacity to utilise them satisfactorily.

CHAPTER XVI

DIETARY IN FEVERS AND ACUTE INFECTIVE DISEASES

Introduction	PAGE . 267	Special fevers-	PAGE
Principles of feeding	. 267	Typhoid	277
Milk and its derivatives .	. 268	Pneumonia	288
Eggs	. 270	Acute rheumatism .	288
Meat infusions and derivatives	. 270	Scarlatina	289
		Whooping-cough .	289
Carbohydrate foods	. 274	Measles	290
Thirst-quenchers	. 275	Influenza	290
Stimulants	. 276	Other infective diseases	290

A HIGH temperature acts on all the tissues of the body, causing alteration in normal metabolic processes, and derangement, more or less severe, of the whole alimentary tract. Associated with the high temperature there is rapid wasting of the albuminous tissues, with an increased combustion of the structural elements of the body.

As a consequence of this, there is an excessive excretion of urea, which is eliminated in the urine, but which may for a time accumulate in the blood. There is, also, although to a less degree, an increased excretion of carbonic acid.

At the same time, the functions of the digestive and assimilative organs are gravely disturbed. There are morbid changes affecting the peptic and other secreting glands in the digestive tract. These changes are usually accompanied by loss of appetite, and even disgust for food, which, if administered, is often vomited.

Principles of Feeding.—The following are the guiding principles in treatment:—

I. An adequate supply of albumins, carbohydrates and 267

268 FEVERS AND ACUTE INFECTIVE DISEASES

gelatines must be given, to neutralise the increased combustion in the tissues resulting from the high temperature.

2. No food should be administered which cannot be readily absorbed and assimilated, for if the enfeebled digestive organs are overloaded, the undigested food will undergo fermentative changes, which will lead to gastro-intestinal irritation. With suitable feeding, the wasting is less, the patient does not become so reduced, and, consequently, the convalescence is more rapid.

3. An abundance of fluid should be given. This overcomes the dry and parched sensation in the throat and fauces, washes out through the kidneys the waste matter produced by the increased rate of metabolism, and promotes the elimination of the toxins.

4. Food must be given in measured quantities at regular intervals, and should be daintily served.

It is specially important to attend to the toilet of the mouth in fever. Regular cleansing of the mouth and teeth with an antiseptic mouth-wash at least three or four times daily checks fermentative processes, and enables the patient to take his food to the best advantage.

Food, in all cases of pyrexia, should be administered in the fluid form, the quantity small, from 3 to 4 ounces at a time, and given at short intervals (every one and a half to two and a half hours) during the day. At night, if the strength is being well maintained, simple drinks to quench the thirst are all that is required; by this arrangement the digestive organs obtain rest.

The diet must be selected from the following substances, viz.—milk, whey, eggs, meat teas, meat infusions, meat juices, meat extracts, soups, meat jellies, calfs-foot jelly, grape sugar, starches, fruit juices, fruit soup, and beverages of low nutritional value. This diet may be suitably varied by changing the flavouring substances.

Milk and its Derivatives.—Milk is pre-eminently the diet for the febrile state. It is also the most convenient form of food, but it must be borne in mind that milk forms a solid curd when acted on by the gastric juice. On this account some persons, even in health, find milk indigestible.

If there is any doubt of the milk being thoroughly

MILK IN FEVER

satisfactory and fresh, it should be scalded. The necessary dilution of the milk depends greatly on the digestive powers of the patient. The effect of the diluent on the milk and its action on the density of the curd have already been considered (p. 33). The milk may be given hot or cold, but it is best to be slightly warmed. The following methods may be adopted :--

(a) Simple dilution with boiling water, clear or thick barley-water (p. 34), toast, or rice-water, in the proportion of equal parts.

 (δ) Dilution with an effervescent water—milk and Vichy or Vals water, equal parts, or milk one part with two portions of potash, soda, or Apollinaris water. In some patients effervescent drinks set up distension of the stomach and troublesome flatulence; this quickly subsides when the aerated water is stopped.

(c) Dilution and mixture with an alkali. This method is advisable if there is pain and flatulence after the simply diluted milk. The addition of 10 grains of soda bicarbonate and 10 grains common salt, added to equal parts milk and water, often prevents pain and lessens the constipation. Limewater, in the proportion of one part lime-water to three parts of milk, is useful if there is pain and a tendency to diarrhœa. As to quantity, 2 ounces of the milk, diluted as recommended, may be given every one and a half hours. If this does not disagree, the amount may be increased. *Three to four pints* of milk daily are readily taken by most adult patients. In those cases where a milk regime for a lengthy period is necessary, attention should be directed to the points in its administration (referred to on p. 278).

Repugnance to milk can be overcome by modifying the flavour of the milk; for example, tea can be infused with boiled milk, or a very weak cocoa made with Allenbury's milk cocoa can be specially recommended for this. Horlick's malted milk made with milk is very palatable. A small amount, e.g. $\frac{1}{2}$ a teaspoonful of a meat extract such as Bovril, Oxo, Lemco, or Vigoral, added to a cup of warm milk or milk and water, is an excellent way of varying the flavour.

(d) Modifications of milk. — Occasionally cases occur where diluted milk is not digested, and whey will then be

270 FEVERS AND ACUTE INFECTIVE DISEASES

found useful. It will also be found an agreeable change in the monotony of a milk diet. The proportions and method of preparation are described in detail on page 40. Whey is practically milk minus the curd and fat, which have been got rid of by a process of coagulation and straining. Its nutritive value may be increased by the addition of strong beef-tea, raw-meat juice, egg-water, or Plasmon. *Koumiss* and *Kephir*, fermented milks (p. 44), can sometimes be retained by an irritable stomach when everything else is rejected.

Eggs.-Eggs form another permissible food, but ought not to be allowed too freely. They may be given as a drink, either alone or in combination with milk, or may be used to fortify other nourishment. As fluid food is preferable for pyrexial patients, eggs are best administered raw. The lightest form of egg drink is an egg beaten up, added to 3 ounces of very hot water, strained and flavoured with vanilla essence or cinnamon, and slightly sweetened. Another form of egg drink, more stimulating and nourishing, is described on page 47, where milk and sherry are added to the egg. Egg flip, rich or plain (p. 48), is the white of egg added, when well beaten up, to milk or cream, and flavoured. A switched egg also may be added to a cup of tea or coffee. A whole egg, beaten up with three times as much water, strained, and added to light broth or clear soup, is also very nourishing. Caution .- Do not add the egg to boiling soup, or it will curdle. Albumin water (p. 47), added to a clear soup or to a cup of Bovril is nourishing and very pleasant.

The patent preparation of Brand's termed "Fever food" is most nutritive; it consists of essence of beef, eggs, and cream. In appearance it resembles custard, and has a very agreeable flavour which is quite distinct from the meaty flavours of the beef juices and extracts.

Meat Infusions, Juices, Extracts, etc.—This group of foods is largely administered, and their usefulness is universally admitted. The actual nutritive value of most of the beef-teas and clear soup is low, but a French authority has pointed out that the most suitable diet for febrile maladies is one that contains only a small quantity of albuminous matter; and it is the possession of the saline principles (chloride and sulphate of potassium, etc.), dissolved in a

MEAT INFUSIONS

large amount of water, which constitute the chief recommendation of broths and beef-teas. In the selection of a beef-tea or beef essence, it is far better to use a carefully prepared home-made beef-tea than any of the expensive patented beef-teas and meat juices, which are purchased at great cost in the belief that they are strengthening. In a previous chapter, p. 75, full directions are given for the preparation of "teas" (beef, mutton, and veal and chicken). There are two methods described; method I is preferable for fever patients, as the flavour is less concentrated. When the "tea" has been made in the closed jars, as described under method 2, it is rather strong for most fever patients.

Special attention should be given to the means of thickening the teas (p. 76) with tapicca, breadcrumbs, baked flour, arrowroot, oatmeal, and yolk of an egg; the last mentioned being specially pleasant to a patient who is improving. The nutritive value of the food may be greatly increased by the addition of one or more of these substances.

Vegetable flavouring can also be added by cooking vegetables with the meat and straining carefully, without in any way injuring the digestibility of the food. Proprietary beef extracts, essences, and juices (p. 161) may also be given, but are not so satisfactory for fever patients as well-diluted foods.

Gelatine is another important item in the diet of these cases. By itself it has not the same nutritive value as the albuminates, and in any case it is necessary to prescribe it in considerable quantities to attain the same end. Gelatine is not a tissue-builder, but it is a means of saving the albuminous waste from the tissues. From this point of view gelatine cannot be too strongly recommended. Gelatine may be administered in the form of a clear soup—"consommé" —or may be given as a meat jelly, calf's-foot jelly, or as a sweet jelly.

Clear Soup or Consommé.

I quart of first stock. (See Stockmaking, p. 74. This should be in the form of a good jelly.)

- 6 ounces lean, juicy beef.
- I lump of sugar.
- 1 white and shell of egg.

Method .- Carefully remove all fat from the top of the stock, and put

it into a clean-lined saucepan. Wipe the beef with a damp cloth, and shred it down finely as you would for beef-tea, removing all fat and skin. Add this to the stock, with the white of the egg and the shell well washed and crushed. Whisk these over the fire with a wire whisk until the soup just comes to boiling-point. Then remove the whisk, and let it boil well up. Draw the pan to the side of the fire, where the soup will keep warm but not simmer, and cover it with a plate. Let it stand there from ten to fifteen minutes. Tie a clean cloth on to the four legs of a chair turned upside down, letting it fall slightly in the middle so as to form a bag. Pour some boiling water through the cloth into a basin to thoroughly heat the cloth. Place a clean, dry basin underneath, and pour the soup gently through the cloth. The soup will not be clear the first time, so change the basin and pour the soup through again, repeating this process until the soup runs through quite clear. In repeating, add a lump of sugar, which makes the soup sparkle.

This soup can be varied by the addition of different garnishes, e.g. :---

Consommé and Egg.

I quart of consommé. I egg.

Method.—Put the clear soup into a saucepan, and bring it to the boil. Beat up the egg in a small cup or basin with a fork, and pour it slowly into the boiling soup, stirring all the time with a spoon. The egg will curdle in the soup, and look like threads of yellow.

Consommé with Custard.

1 pint clear soup.	‡ gill of clear soup.
I yolk of egg.	Pepper and salt.

Take yolk of egg and a small portion of the white, heat up with $\frac{1}{4}$ gill of the clear soup, and season with pepper and salt, and strain into a greased egg-cup. Cover with greased paper, and steam very slowly for ten minutes, or until the custard feels firm to the touch; let it cool, and turn it out. Cut it into small dice. Put these in tureen, and pour boiling hot consommé over them.

Meat, veal, or chicken jelly can be obtained from preparing the meat and chicken, as in beef-tea No. 2 (p. 76), and serving it cold. Also the beef essence (p. 77) served cold makes a very nice jelly, but can only be taken in very small quantities, as it is very concentrated.

Veal Jelly.

I lb. veal.

2 thin slices of turnip.

I teacup of water. Pinch of salt.

Slice the veal very thinly, and place a layer of it in a jar with a layer

of thinly sliced turnip, and ropeat this until all is used up; add the salt and water, cover the jar, put it in a saucepan with boiling water to reach up half-way, and simmer for four hours. Strain and serve cold. It will be in a strong jelly.

Sweet jelly may be made from calves' feet or from gelatine. Calfs-foot jelly is troublesome to make, but if thoroughly well made it is much more delicate in flavour than gelatine jelly. Both methods are given.

Calf's-foot Jelly (Sweet).

I ox foot or two calf's feet.	1 blade mace.
1/2 lb. sugar.	1 inch cinnamon stick.
4 eggs.	4 cloves.
4 lemons.	2 glasses sherry wine.
2 guarts of	water.

Two call's feet are equal to one ox foot, and make the same quantity of jelly; they are prepared in the same way as the ox foot, but need not be boiled quite so long. Get the ox foot broken across several times; split it up between the toes; take out the piece of fat between the toes and all the marrow from the bones. First blanch the foot, by thoroughly washing, cover with cold water, and bring it to the boil. Now place it in a basin of cold water, and scrape well.

After again rinsing in cold water, put it on in a clean pot with 2 quarts of cold water, bringing it to the boil and skimming it well, and boil very gently for about eight hours. If very gently simmered by the side of the fire, the stock does not reduce too much. Strain it into a basin, either through a towel or a sieve, and stand aside to get quite cold. There should be six breakfastcupfuls of stock. When quite cold, remove all the fat from the top; this must be done very carefully.

Now put the stock into a clean saucepan, add the sugar, the flavourings broken into small pieces, the lemon rind very thinly pared off, the juice strained, two eggs and the whites of the other two eggs beaten up and a little egg-shell crushed up.

Put this on the fire and whisk briskly until it comes to boilingpoint. Allow it to boil very gently about seven minutes. Withdraw from the fire, cover it with the lid, and allow it to settle for five or ten minutes.

Have a flannel or felt jelly-bag hanging up. Pour a good deal of boiling water through the bag, to warm and cleanse it. When the water has all run out, put a clean basin under the bag and pour the jelly in. Pour the jelly twice through the bag, when the jelly should be clear and a brilliant colour. This jelly is excellent without wine. But if wine is used, it is best put into the saucepan just before the jelly is poured into the bag.

Wine Jelly (Sweet Wine Jelly from gelatine).

11 ounces French sheet gelatine.	3 ounces loaf sugar.
3 gills cold water.	Rind of I lemon, cut.
+ gill lemon juice.	2 or 3 cloves.
gill sherry wine.	1 inch cinnamon stick.
I tablespoonful brandy.	White and shell of I egg.
The proportion of gelatine	is 2 ounces to 1 quart.

Put all the ingredients into a lined saucepan; whisk until they boil; remove to the side of fire when the scum begins to rise to the top. Cover the top of the pan with a plate, and allow it to stand fifteen minutes. Strain through a hot jelly cloth; run through three or four times till clear, and when cold, mould in a scalded wet mould.

Whipped Jelly.

Melt the jelly by standing the basin containing it in a saucepan of hot water. When dissolved, put into a large basin ; with whisk whip it until it is quite cold, and should become a firm froth and perfectly white. By varying the ingredients in the wine jelly, a good many different forms can be obtained, e_{s_c} —

Port Wine Jelly.

Take 3 gills port wine, 1 gill water, and 1 tablespoonful of red-currant jelly, instead of the sherry wine, lemon juice, and the large amount of water.

Orange and Lemon Jellies

are made by substituting orange or lemon juice for the wine.

Farinaceous Foods containing carbohydrates in the form of starch or sugar can be given in moderation. Thin oatmeal and barley gruel carefully strained and flavoured with salt or sugar is useful (see p. 296). Arrowroot and Farola are also of value (for preparation, see p. 297).

Malt extract, granulated, dissolved in warm water or milk, or with an effervescing water, is good. These supply grape sugar (maltose), soluble dextrin, and a small quantity of soluble albuminoids (see pp. 178 *et seq.*). Among proprietary foods, Benger's food is one of the most useful preparations, especially for cases of continued fever. Small quantities of arrowroot, ground rice, and well-baked flour can also be added to clear soup or beef-tea. Great care must be taken not to make the soup too thick.

Baked Flour.

Spread some white flour thinly on a dish, bake it in a moderate oven for about an hour, until it is a delicate colour. Take it out and place it on a sheet of kitchen paper; when cool, roll it smooth with a rolling-pin, pass it through a wire sieve, and then keep it in a canister or bottle.

THIRST-QUENCHERS

Grape sugar, which is a kind of predigested carbohydrate, is strongly recommended, and may be added to farinaceous foods, and may also be used to sweeten beverages.

Fruit juice, especially the juice of grapes and oranges, is quite admissible, and is usually much appreciated. Special stress should be laid on the point that in grapes the skins and stones are carefully removed, and in oranges that only the juice and pulp are eaten. Fruit soups are commended as agreeable and useful. They are made by boiling fresh or dried fruits with water, with or without the addition of sugar, lemon peel, and freed from the solid residue by pressing and straining.

Thirst-quenchers.—For thirst an abundance of refreshing drinks should be permitted. These all have a very low nutritive value. If made with barley (p. 34) or rice-water instead of plain water, the nutritive value is slightly increased. Again, the addition of a teaspoonful of milk sugar or lactose to the pint increases the value considerably without affecting the flavour. Iced water should not be forgotten as being always much appreciated by fever patients.

Rice-Water.

Take 2 ounces of rice in an enamelled saucepan, with 3 pints of water, and boil for two and a half hours. Stir it frequently and skim carefully. Strain into a jug through a fine wire sieve, and rub through the glutinous parts, but not the hard portion. Add flavouring to taste.

Apple-Water.

I lb. apples. $\frac{1}{2}$ lb. brown sugar. I gallon boiling water.

Cut up the apples into quarters; take them and put into the jug with brown sugar, and pour the boiling water over it. Let it stand until cold; pulp the apples and the fluid through the colander. Bottle for use; do not cork the bottle; keep it in a cool place.

Apple Toast Water.

Toast a piece of bread slowly until it gets quite black. Placed in a jug of apple water for three-quarters of an hour, then strained, makes a very nice and refreshing drink.

Apple Barley and Apple Rice-Water.

Boil $\frac{1}{2}$ lb. of rice or $\frac{1}{4}$ lb. of barley, blend with the apple-water, and then strain.

In spring and summer, rhubarb, green gooseberries, black and red currants, and raspberries may all be made into nice cooling drinks, if used in the same proportion.

Imperial Drink.

1/2 ounce cream of tartar. Juice of 1 lemon. 2 tablespoonfuls of sifted sugar.

Place the ingredients in a jug, pour over a quart of boiling water, and cover until cold.

Lemonade.

Juice of I lemon. I ounce of sugar. I pint of water. I egg.

Dissolve the sugar in the water ; add the juice of the lemon ; beat up the white of egg, and add this.

This makes a very palatable drink, with slight nutritive value.

Lemonade (2).

4 lemons. 1 lb. of loaf sugar. 3 pints boiling water.

Rub some sugar on the rinds of two of the lemons until it is yellow. Strain the juice of the four lemons; put the sugar and juice into a jug, and pour it over the water. Cover it until it is cold.

Orangeade.

2 oranges.	2 or 3 lumps of sugar
Juice of I lemon.	I pint of boiling wate

Wipe the oranges with a damp cloth, and peel the rind of one of them very thinly. Put this into a jug with sugar, and strain in the orange and lemon juice. Pour on the freshly boiled water. Cover closely until cold, and then strain.

Black-Currant Drink.

2 tablespoonfuls black-currant jam. I teaspoonful arrowroot.

Take the black-currant jam and boil it in a quart of water. Cover it and stew gently for half an hour, then strain it, and set the liquor again on the fire. Mix the arrowroot in cold water, pour over it the boiling liquor and keep stirring. Then let it get quite cold. (This is a very pleasant drink, and specially nice for an inflamed throat.)

Tea and coffee freshly made with milk may be given also as beverages with a certain food value. (These are better withheld until pyrexia is gone.) Peptonised foods are not usually called for in fever cases. They are described in Chapter IX.

Stimulants.—The advisability of administering or withholding stimulants depends entirely on the condition of the patient. The indications for its administration are as

USE OF STIMULANTS IN FEVER

follows :—After a long continued pyrexia, if the circulation shows signs of failure, the pulse becoming weak and irregular; or if the digestive powers flag, with sordes forming on the lips, with a foul tongue and loss of appetite. Hyperpyrexia may also necessitate the use of alcohol.

Champagne, brandy, or whisky may be used; the two latter are the best in the acute stages. It may be given in plain water, in milk, or in an effervescing water. When ordered, the exact quantity should be stated: it is best given at regular intervals by day and night. A half to one ounce every two or three hours is usually sufficient; it is seldom necessary or advisable to give more than 6 ounces in twentyfour hours to an adult. A larger quantity causes overstimulation; this can be recognised by a feeling of discomfort, a bad taste in the mouth, and an offensive breath. Children show a distinct toleration for relatively large doses of alcohol. In cases of vomiting, dry champagne is often the best form of stimulant.

Typhoid or Enteric Fever.

					PAGE		- 3	PAGE
Introduction .					277	Other systems of feeding-		
A milk regime				,	278	A liberal diet, with solid foo	d	
Details of .					279	from the outset		285
Indications for	increa	sing	the di	iet		Modification of this system		286
in convales	cence				28I	Treatment on the empty bowe	el	
Value of water-	drinki	ng			284	theory		286
Dietetic treatme	ent of	comp	olicatio	ns	284	Starvation diet		287

In no disease is the question of diet of greater importance than in typhoid fever. The disease is a serious one, on account of its usually protracted nature, with its corresponding drain on the patient's general strength. It is, therefore, of paramount importance to maintain the strength of the patient, but in doing so due regard must be paid to the lesion in the intestine (ulceration) which is usually present, and also to the impaired digestive powers of the patient. At the same time we must recognise that it is perhaps more true of this disease than of any other that we must treat the patient and not the disease. The truth of this is shown by a reference to the different systems of dict

that have proved undoubtedly successful in its treatment. Some recognised authorities find good results from the use of a fairly full diet containing much solid food, throughout the whole course of the illness; others adhere to the timehonoured system of a milk diet during the acute phases of the disease. Both systems appear to be equally successful, and from this we may conclude that the diet has to be judged more from the nature and amount of the residue which it leaves in the small intestines than from the form in which it is taken into the stomach. It is probable that in certain cases a residue of undigested solid curd from an exclusive milk regime produces much more local and general disturbances of an unfavourable nature than the residue from a fish, chicken, or meat diet. In this connection it must also be borne in mind that in some cases the local lesion in the bowel is of a very slight character, there being little or no demonstrable ulceration. In the present state of our knowledge it may be said that the most judicious system of feeding is that which relies largely on a milk regime. We shall therefore first describe this system in detail, and thereafter consider the other dietetic regimes that are recommended.

Milk regime.—Milk should form the chief food, and much attention to detail is necessary in its administration. It is specially important to closely watch the stools. If the motions contain undigested curd, it is clear that the amount of milk given or the form in which it is administered are unsuitable, and an immediate change in the diet is called for on account of the risks to the patient from the mechanical presence of lumpy curds, and from the abdominal distension from the fermentative changes in the food. If attention be paid to the following points, milk will seldom fail as a diet in typhoid fever. It should be given well diluted, it should be administered at regular intervals only, the total amount should not exceed from 2 to 3 pints per day, and the motions should be inspected daily for the presence of undigested curds.

The milk should be diluted with plain hot water in the proportion of one to three, or one to four. The warmth of the mixture assists digestion by not chilling the stomach, and the dilution prevents the curd being too hard. If the bowels are costive, fluid magnesia (Dinneford's) can be used as the

MILK DIET IN TYPHOID FEVER

diluent and added to the warmed milk; if the bowels have a tendency to be loose, lime-water is the best diluent. The amount of milk administered in twenty-four hours is important. It must never be used as a quencher of thirst, but always as a food; it must be taken at regular intervals and in stated amounts. The prescribed quantity should be taken at the proper time, and no milk should be allowed to stand at the bedside; this precaution ensures the stomach having time to empty itself. The amount of milk given should be limited; 3 ounces every two hours, *i.e.* under 2 pints in the twenty-four hours, is enough at first; if this does not cause curd in the stools the quantity may be increased up to 3 or 4 ounces every two hours. No interval of longer than three to three and a half hours should be allowed during the night without food.

The presence of undigested curd, whether in large masses or flakes, shows that either sufficient attention to detail in the administration is not being observed, or that the patient is getting more milk than he can digest. A reduction of $\frac{1}{2}$ ounce from the two-hourly feeds will often be sufficient to stop the presence of curd, and the improved digestion will probably put an end to the slight diarrhoea that may be present. If this does not prove sufficient, malted milk may be used, or the milk may be partially or completely peptonised. These modifications in the manner of administration are helpful in patients troubled with meteorism. Whey is a good substitute for milk if the latter is not tolerated. During this period very special attention is necessary to the toilet of the mouth.

Milk diet is very monotonous, and if a patient is not suffering from diarrhœa or blood in the stools, there is no reason why this monotony should not be relieved after twentyfour hours by the administration of some of the meat broths. An allowance of chicken or beef-tea or clear consommé is much appreciated, and can be given well salted. Most enteric cases crave for salt, and there is no reason why it should not be supplied. The actual food value of these preparations is small, but they help digestion by acting as stimulants. A well-recognised method of administering the meat-tea juices is to give a daily allowance of a pint, divided

into three portions. One portion should be given as the dinner meal, the second portion, given hot about 9 o'clock, helps the patient to go to sleep, and the third quantity may be given in the early hours of the morning.

If diarrhœa is persistent, the warm meat-broths tend only to aggravate it; it is then better to use raw-meat juice, or one of the many meat extracts on the market. Meat juice may be prepared at home, and given in 2 teaspoonfuls, slightly salted. The meat extracts should be given cold, and mixed with a little water. Bovinine and Wyeth's meat juice are excellent, but the strong *meaty* flavour is much disliked by some patients. Brand's chicken jelly is very agreeable, and so is home-made chicken essence.

DIET SHEET I.

The following dietary is suitable for the acute stage :-

3 A.M.—Chicken tea (hot), 7 ounces, with 3 ounces milk; or Bovinine and 3 ounces milk.

5 A.M.-Milk, 3 ounces, hot water, 1 ounce.

7 A.M.-Milk, 3 ounces, hot water, I ounce.

9 A.M.-Milk, 3 ounces, hot water, I ounce.

II A.M.—Milk, 3 ounces, hot water, I ounce.

I P.M.—Hot beef-tea, 7 ounces, milk, 3 ounces; or Chicken essence and milk.

3 P.M.-Milk, 3 ounces, hot water, I ounce.

5 P.M.-Milk, 3 ounces, hot water, I ounce; or

Cup of tea, with 3 ounces milk, freshly made.

7 P.M.-Milk, 3 ounces, hot water, I ounce.

9 P.M.—Hot chicken tea, 7 ounces, milk, 3 ounces; or

Valentine's beef juice, 2 teaspoonfuls, and milk, 3 ounces.

II P.M.-Milk, 3 ounces, hot water, I ounce.

I A.M.-Milk, 3 ounces, hot water, I ounce (if awake).

When there is excessive wasting, or if the fever is very prolonged, or if there has been a relapse after a prolonged first attack, the nutritive value of the diet should be increased. The prepared proteins, *e.g.*, Plasmon, Somatose, Protene, Sanatogen, may be added, 2 to 4 teaspoonfuls being given in the twenty-four hours (see p. 158). Albumin water added to the milk will be found useful. Also half an egg added to milk may be given twice daily in the form of custard boiled or baked, or as egg flip. A small amount of well-boiled sago or arrowroot may be given in the chicken tea. Calfs-

TYPHOID FEVER

foot jelly (p. 273), with fruit or wine flavouring, or blancmange made with milk may be given (p. 301).

DIET SHEET II.

Diet chart for a case of prolonged fever, or for relapse with much fever.

3 A.M.-Chicken tea, 8 ounces.

5 A.M.—Milk (diluted), 3 ounces, with prepared Plasmon, 1 ounce (p. 159).

7 A.M.-Milk, 3 ounces, and albumin water.

- 9 A.M.-Milk, 3 ounces, and half-beaten egg.
- I P.M.—Chicken-broth tea, 8 ounces, and I ounce Plasmon (hot) salted.

3 P.M.-Milk, 3 ounces, and albumin water.

5 P.M.-Calf's-foot jelly, or milk blancmange.

7 P.M.-Milk (diluted), 3 ounces.

- 9 P.M.-Milk, 3 ounces, and half egg (as baked custard).
- II P.M.—Chicken tea, thickened arrowroot, 8 ounces (salted), r ounce Plasmon.

I A.M.-Milk, 3 ounces, diluted (if awake).

Indications for increasing the diet in convalescence.-Assuming a patient has satisfactorily passed through his fever, and his temperature is approaching the normal line, when is the first increase of diet to be made? Much depends upon the circumstances of the individual case. Unless he is really hungry, there is no particular advantage in making any addition to the diet till the temperature is steadily normal. By "real hunger" is to be understood a genuine craving for food; that is to say, it is not enough for the patient to reply that he is hungry when asked. He must volunteer the information himself. If his hunger is real, and all precautions to satisfy a false appetite have already been taken, some addition to his food may be allowed when his temperature is normal in the mornings, the evening readings being disregarded. Should his diet, up to this point, have consisted exclusively of milk and meat broths, with a few extras that may have been permitted in prolonged cases, it is obvious that, before he is allowed solid food, he must be content with semi-solids and "sloppy" materials. Benger's food or boiled bread and milk (p. 439) are usually the first additions, and the effect of even this slight increase of diet on the temperature of the patient should be carefully noted. If the morning temperature remains normal,

the bread and milk is continued for two or three days, the amount given being gradually increased, and a little wellmade oatflour porridge being added to give variety. Diet Sheet III. is a very suitable diet for early convalescence.

DIET SHEET III.

Early convalescence, the morning temperature being normal for five or six days.

3 A.M.-Beef consommé, 10 ounces.

5 A.M.-Milk, 6 to 10 ounces.

7 A.M.-Bread and milk, with milk (special, p. 439).

9 A.M.—Tea, thin bread and butter ; no crusts.

II A.M.-Milk, 6 to 10 ounces.

I P.M.—Chicken tea, thickened with sago (later, some form of powdered fish, e.g. a soufflé in cream); milk pudding or jelly.

3 P.M.-Calfs-foot jelly (lemon, orange, sherry).

5 P.M.-Milk, 6 to 10 ounces.

7 P.M.—Gruel, made from oatmeal, barley meal, or wheat; eaten with milk and cream.

9 P.M.-Beef-tea, 10 ounces.

II P.M.-Milk, 6 to 10 ounces (if awake).

I A.M.-Milk, 8 ounces (if awake).

By this time the evening temperature has also frequently settled ; but even if not, another increase may be safely tried, always provided there has been no rise above normal in the mornings. At this stage the first solids may be given, a sponge biscuit or a small amount of light sponge cake being a quite suitable substance to experiment with. If this is tolerated, on the following day a very small quantity of white fish may be allowed. This should be boiled or steamed, and all skin should be carefully removed. The best fish for this purpose is whiting or sole, but in hospital practice fresh haddock forms an admirable substitute. A very thin finger of bread, from which all crust has been cut, may be given with the fish. On the following day, always assuming the morning temperature remains steadily normal, a little thin bread and butter may be allowed at breakfast and tea time, the patient still receiving a reasonable quantity of milk at definite intervals, and beef or chicken tea being continued exactly as before. For three or four days this diet may be continued, the amount of food given being cautiously

TYPHOID FEVER-DIET IN CONVALESCENCE 283

increased, and such additions as a little baked custard pudding or some well-boiled milk pudding may be permitted. A good dietary for this stage is presented in the following diet sheet:—

DIET SHEET IV.

Full convalescent.

6 A.M.—Tea with milk, bread and butter. 8 A.M.—Oatflour gruel, with milk and cream. 10.30 A.M.—Milk with half egg, beaten.

I P.M.-Soup (strained), 10 ounces.

Fish, or chicken.

Milk-pudding and stewed fruit, or jelly, or custard; eaten with cream.

4.30 P.M.-Tea, boiled egg, bread and butter, jelly, sponge cake.

7 P.M.—Cornflour, arrowroot, or semolina, made with milk; eaten with cream, bread and butter.

IO P.M.-Hot beef-tea.

Should the morning temperature rise above normal, it is wiser to go back to the fluid diet at once, until, at least, the cause of the pyrexia has been ascertained. It is quite possible, of course, that the cause may lie elsewhere than in the diet. Constipation, for instance, is often troublesome at this stage, and the temperature of the enteric convalescent, being extremely mobile, is very readily affected by it. Such complications, moreover, as phlebitis, otitis media, and superficial skin abscesses may supervene in convalescence and cause some degree of fever. In such instances it is rarely necessary to make much modification in the diet, and, the pyrexia being satisfactorily accounted for, the appetite of the patient may be taken as a rough guide to the amount of food required.

Should, however, the addition of solids to the dietary leave the temperature quite unaffected, after a few days of steady increase in the amount of food given, a further step may be taken and the patient allowed a little of the breast or wing of a chicken. Patients, as a rule, are ready to begin this from three to five days after their first allowance of fish. With the chicken may be given a little mashed potato, which may be added when the diet is still limited to fish. A little stewed fruit may now be added. This diet is maintained till all chances of relapse are over, after

which (say after a fortnight's normal temperature) there is no reason why meat should not be allowed in moderation. In moderation, indeed, success in the dieting of an enteric patient usually lies. As much variety of food as possible should be given, but at first only in small amounts.

Value of water-drinking in typhoid fever.—Thirst should be assuaged by the drinking of a large amount of plain water, from 4 to 6 pints of water being given daily. In addition to assuaging thirst, an abundance of water-drinking promotes elimination of the toxins. When an insufficient amount of water is taken, the tongue gets very dry, even when the mouth is being carefully attended to. Aerated waters should be avoided, as tending to induce flatulence. Imperial drink (p. 276), or an acidulated drink made with a few drops of hydrochloric acid and a little syrup of lemons, are also of value in allaying thirst. Weak tea made with milk is permissible, except in cases troubled with insomnia.

Dietetic treatment of complications.—This has already been incidentally referred to, so far as regards the troublesome complications of constipation, diarrheæa, and meteorism. In the treatment of constipation the addition of fluid magnesia to the milk, and of beef-tea to the diet, will prove serviceable; diarrhæa may be combated by the use of lime-water as a diluent in place of plain water. If this does not suffice, the milk should be peptonised, and the amount given should be considerably reduced. Beef-tea should be withdrawn from the diet until the diarrheæ has disappeared. Meteorism is not a common complication in cases that are judiciously fed. It may be combated by peptonising and pancreating the milk, and by making more use of beef-tea and chicken jelly. If necessary, the amount of milk may be for the time reduced, or skimmed milk or whey may be substituted.

Hæmorrhage is treated by starvation for thirty-six hours, and thereafter the administration of teaspoonful doses of concentrated foods every three hours. Peptonised milk and chicken jelly are the best foods for early administration. If no return of symptoms develop, the amount of these are gradually increased, and also the frequency of administration. At the end of the third day the patient may, in favourable cases, be getting a diet consisting of 10 ounces of peptonised

TYPHOID FEVER

milk, $\frac{1}{2}$ ounce of chicken jelly or meat juice, administered in small amounts every two hours. If this is well borne, the diet can be increased daily with fair rapidity.

The question of the use of stimulants in cases of hæmorrhage is a very important one. They should be withheld unless the condition of the patient is one of great collapse, with an extremely feeble pulse. Under these circumstances brandy should be administered in not more than teaspoonful doses at frequent intervals, the effect of this being very closely watched, so as to avoid risk of overstimulation with a recurrence of the bleeding.

In the event of perforation occurring, the dietetic treatment for the first few days after operation should take the form of rectal alimentation. Injections of saline, 8 to 10 ounces, with the addition of dextrose, are of special value. Thereafter oral administration may be begun, a start being made with very small quantities of peptonised milk, chicken jelly, raw-meat juice, given every hour.

Other systems of feeding.—The system of feeding already outlined may be taken as the one generally recognised as the most suitable for the feeding of typhoid fever cases. Reference must, however, be paid to other systems which have found favour with recognised authorities.

Liberal diet, with solid food from the outset.—This treatment was introduced by a Russian physician, Bushuyev. His method is to allow solid food to all who can take it, from the moment they come under observation. The following is the dietary suggested by him for the acute stage :—

7 A.M.-Tea, with a roll.

- 8 A.M.—Oatmeal, barley, or wheat liquid porridge, with butter (about 13 fluid ounces).
- 9 A.M.-One or two boiled eggs, hard or soft as the patient prefers.
- 10-11 A.M.—A glass (about 7 ounces) of milk, a roll, half a cutlet, or a piece of boiled meat.
- 12-12.30 P.M.-A plate (about 7 ounces) of chicken soup, or ordinary soup, and a cupful of jelly.
- 3 P.M.—Tea, with a roll.
- 6 P.M.—A cup of chicken or beef-tea, semolina pudding or milk, and a bit of chicken.

8 P.M.-Milk, with a roll.

During the night-Coffee or tea, with milk, two to four times; coffee with cognac.

It will be observed that the above dietary is a strikingly liberal one. While it has given good results in a large series of cases, and does not appear to have been prejudicial in any recorded cases, it should certainly not be adopted as a routine method. Other authorities, and more especially American physicians, have adopted this system of feeding in a less prominent and more rational manner. They have found, in experimenting with a more varied diet, that no harm accrued from giving meat and milk, beef-tea thickened in various ways, and milk puddings, during the acute stage. Those who have experimented with this more varied diet have not found that its use was followed by a relapse more frequently than the ordinary system of feeding by an almost exclusive milk regime.

Many American authorities approve of a full diet along the following lines :---

- I. Milk in various forms, such as hot or cold, with or without salt; may be diluted with lime-water, magnesia, or plain water, or with the aerated waters, *e.g.*, Apollinaris, Vichy, soda-water. Peptogenic milk, or peptonised milk, milk with white of egg, buttermilk, koumiss, whey; milk with tea, coffee, or cocoa.
- Soups—beef, veal, chicken, tomato, potato, oyster, mutton, pea, bean; carefully strained and thickened with rice flour, arrowroot flour, milk cream, egg, or barley.
- 3. Horlick's malted milk, Mellin's food, Somatose, etc.
- 4. Beef juice, meat juices, Bovinine peptonoids.
- 5. Gruels (strained), barley-water, toast-water, and albumin water.
- 6. Eggs, soft boiled, raw, or with egg flip.
- 7. Finely minced beef, scraped beef, oyster, well-boiled puddings, blancmange, and jellies.

A liberal dietary is a very important factor in the treatment of convalescence. As soon as the morning temperature is satisfactory, solid food should be increasingly given, provided the patient be genuinely hungry. This increased dietary is not only of special service in the treatment of convalescence in cases running a normal course; it may be of great service in cases which show a prolonged swinging temperature in the convalescent period.

Dietetic treatment on the empty bowel theory.—Ewart has drawn special attention to the advantages of a diet which leaves little or no residuum. According to this view, the

TYPHOID FEVER-STARVATION TREATMENT 287

ulceration is regarded as a preventable condition, rather than an integral part of the disease. A good deal can be said in favour of this view. The dietary recommended consists in from 21 to 4 pints of whey in the twenty-four hours, common salt being added in the proportion of 10 to 15 grains to each half-pint, in order to correct the deficiency in mineral salts in an ordinary milk diet. This diet is continued for three or four days. At the end of this period, sugar, albumin, and cream are successively added to the dietary-sugar, in the form of lactose, 2 drams to each half-pint of whey; albumin, in the form of white of egg, which may be given peptonised; and fat, in the form of cream, either taken alone, or in the whey, or as yolk of egg. Maltine is also useful. Thin vegetable soups, fruit juices, and jellies are also recommended. In determining each addition to the diet, we must be guided by the presence or absence of meteorism, the state of the stools, and the general condition of the patient.

Starvation treatment.-With the object of securing complete rest for the affected part of the intestines, and effectually excluding the possibility of fermentation of partially digested food, some writers have recommended systems of feeding which are really treatment by starvation. Thus it has been recommended that the treatment should be entirely rectal, a lemonade drink being the only food given by the mouth. A similar line of treatment has been advocated by Williams. In some cases this author gives water only for days at a time, and he regards half a pint of milk in the twenty-four hours as a liberal diet, which he seldom exceeds until the temperature is normal. In the hands of other clinicians this system of treatment has been found to answer remarkably well in certain cases. The patients so treated have not wasted any more than the patients more liberally fed, which seems to prove that in the latter the food was not being assimilated, and that, therefore, no advantage was gained by its administration. The main lesson which the success of this starvation treatment should convey is the advisability of judiciously starving the patient for a few days at the outset of the illness in cases where the power of digestion and assimilation is in abeyance, as revealed by marked gastric and intestinal disturbance.

Pneumonia or Pneumonic Fever.-In this acute condition, the diet must be fluid and light, and adapted to the enfeebled digestive powers. (The general directions on p. 267 apply.) The food should be given in small quantities and at short intervals. During the fever the total quantity of liquid food in twenty-four hours should not exceed 3 to 4 pints; cold water may be allowed freely in addition. Milk diluted in various ways is the staple diet. If the stomach is irritable, whey in some form is preferable, e.g., whey and egg-water, whey and cream, or whey and white wine with cream. Any of the beef-tea and soup group (pp. 75 and 270) may be used; beef-tea is best given as directed on page 76. Freshly made tea, with cream and a strip of toast or sponge rusk to eat with it, is allowable. Milk flavoured with coffee is an excellent stimulant, and is very refreshing in the morning after a bad night. Fresh fruit juice (grapes, oranges) is much appreciated.

As soon as the fever has abated, the patient may be placed on a convalescent dietary. In judging of the disappearance of the fever, we must remember that the fall of temperature may be a pseudo crisis, and not a real crisis. In the general run of cases, alcohol in any form is not called for. In elderly people and in alcoholic subjects the use of stimulants is more frequently indicated. The early routine use of alcohol in these cases cannot be too strongly deprecated. When the heart's action becomes weak, irregular, and intermittent, and the general condition of the patient indicates increasing weakness, a stimulant is called for. It may be given in the form of whisky, brandy, or champagne. An average dose would be 1 ounce of whisky in twice the amount of water every four hours. In exceptional cases, when distinct benefit is apparently resulting from the stimulant, a considerably larger amount of whisky or brandy may be administered.

Rheumatic Fever—Acute Rheumatism.—The diet for acute rheumatism is the diet of acute fever (p. 267). Strong meat soups, however, should not be given until convalescence is well advanced. The patient should be encouraged to drink a large amount of fluids, which allays thirst and promotes elimination of the rheumatic poison. The imperial drink is a refreshing beverage.

SCARLET FEVER

Scarlet Fever.—In uncomplicated cases the usual fever dietary, with a liberal supply of cold water or lemonade, is sufficient. It is important to keep in view the tendency to the development of acute nephritis, usually about the third week of the illness. The following is a good regime :—

(1) For the first four days the nourishment should consist exclusively of milk, with possibly the addition of some lemonade and soda-water. Plain water may be given freely.

(2) For the next four days an egg and any form of farinaceous food may be added.

(3) During the remaining four days the diet may include some weak broth, fish, fruit, and vegetables (see Convalescent Diet, p. 293).

(4) After this period, poultry, game, and meat may be gradually allowed, and the food administered as freely as desired. In young children and in adolescents it is surprising what amount of food can be consumed with impunity in cases when the diet has been restricted as above during the initial stages of the illness. On the other hand, the administration of a liberal mixed dietary in the initial stages of the disease is prone to induce nephritis, with albuminuria, etc.

If the condition is complicated with severe faucial ulceration, or submaxillary swelling, and swallowing is painful, the food administered should be of the most nourishing character, and given in small bulk, *eg.*, eggs and milk, rawmeat juice, beef or chicken essence. In some cases it is necessary to have recourse to nasal feeding. The onset of albuminuria necessitates an exclusive milk regime. Cardiac weakness calls for a liberal use of stimulants.

Whooping-Gough.—During the whole course of the illness, milk, light soups, and farinaceous foods should form the chief ingredients of the dietary. In cases in which the vomiting is persistent and the paroxysms severe, the child may become greatly weakened. Under these circumstances the child should be fed with custards, rich egg flip, beef and chicken essences, fortified with Plasmon, which should be given *after each paroxysm*. The quantity should not be large, but must be regulated by the length of time between the fits. In very troublesome cases great benefit may be obtained by substituting whey for

diluted milk. Treatment of these patients in the open air makes them much easier to feed.

Measles.—The general directions for a fever dietary apply. During convalescence, special care is necessary in the case of young and weakly children. The too early administration of a strong meat or vegetable soup may induce a severe and troublesome diarrhœa.

Influenza.-The dietetic treatment of influenza varies according to the presence or absence of (a) pyrexia and (b)gastro-intestinal derangement. The leading indication is to have recourse to a generous dietary as soon as the acute stages of the disease are passed. In febrile cases the rules laid down under fever dietary apply. As soon as the fever has abated, a convalescent diet may be given. In other cases a generous dietary is called for from the outset. The appetite of these patients usually requires to be tempted, and assistance in the selection and preparation of suitable foods will be found in the section on Diet during Convalescence. Care must be taken in prescribing alcohol in any form in this disease. It is usually uncalled for, but in certain cases recovery is accelerated by the judicious use of a small quantity of whisky, champagne, or Burgundy, which should be given once or twice a day with meals.

Diphtheria.—The diet in diphtheria is the diet of acute fever. As soon as the temperature is normal, soft solids may be given. Occasionally, even in the acute stages, semi-solids are swallowed with greater ease than liquids, in which case the soups can be thickened with tapicca, sago, or arrowroot. The stock, carefully skimmed from fat, may be given in its jelly form. Veal jelly, custard, and curds are also valuable. In cases with much faucial trouble, nasal feeding may be necessary (see p. 225). If intubation or tracheotomy have been required, it is wiser to have recourse to nasal feeding, owing to the risks of inhalation pneumonia. Stimulants are frequently advisable, and may be given in I to 2 teaspoonfuls of whisky, either diluted with water, or added to the egg flip.

Smallpox.—The general directions for feeding fever patients are again applicable. There should be an abundance of fluids, and the foodstuffs should be those which give

TYPHUS FEVER

least trouble to the digestion. Cold drinks may be given liberally. Patients are usually quite ready for their food; if vomiting is persistent, nourishment must be given in small quantities, and in a concentrated form—eggs, essences, beef jellies; if no nourishment is retained, nutrient enemata should be administered. As the confluent form is exhausting, a generous dietary is called for (see Diet in Convalesence, p. 292). Stimulants must be freely administered if the pulse becomes feeble and rapid.

Tonsillitis (Quinsy) is best treated by a milk and beef-tea regime (p. 268). Semi-solid diets are sometimes taken more easily than fluids, and in these cases the semi-solid diet for dysphagia (p. 438) may be recommended.

Typhus.—Owing to the condition of the mouth and tongue, and in order to promote the elimination of toxines, these patients require a large quantity of fluid. It is absolutely necessary to supply water in abundance; this may be given simply as cold water, or as one of the mineral waters—Salutaris or Apollinaris. The water should be forced on these patients, as they are sometimes unable to ask for it; a quantity of five to six pints in twenty-four hours is advisable.

The digestion is much impaired, and a milk and meat soup dietary, such as outlined on page 268 for fevers in general, should be given. When there is great debility and manifest failure of strength, the more concentrated nourishment, such as essence of meat, or chicken, egg flip, or the prepared artifical foods, such as Wyeth's beef juice, Bovinine, Brand's beef jelly, are necessary. The food in such cases is best administered in small quantities every hour and a half. A dried milk preparation may also be used to further fortify the food (p. 158).

Malarin.—The febrile stages of malarin calls for the administration of the fever dietary, p. 268; in the later stages the diet in convalescence (p. 292) or the light diet summarised on p. 548 is applicable.

CHAPTER XVII

DIET DURING CONVALESCENCE

					PAGE					3	AGE
Princip	les d	of feed	ling		292	Soups					300
Daily d	lieta	ries			293	Fish					303
Farina	ceou	s food	s.		295	Meats					305
Eggs					299	Vegeta	bles				310
Jellies					299						

Diet during Convalescence.-The digestive tract being more or less weakened in all cases of acute illness, patients convalescing from an acute disease may be regarded as dyspeptics for the time being. Great care is therefore necessary in regard to both the quantity and quality of the food. The digestive capacity of convalescents, however, varies widely. There is, for instance, the healthy young adult recovering from some sharp attack of infective fever, in whom the digestive organs are only weakened, not organically affected. His convalescence is rapid, and he is soon capable of eating and digesting everything. In this class of case there is no necessity to try and tempt the appetite; the food can be simply prepared; the danger is that the patient will overeat. On the other hand, the patient may be a delicate child recovering from scarlatina, complicated by nephritis. Here it would be absolutely wrong if we did not limit the quantity, and give very strict injunctions as to the quality of the food. Similarly, after typhoid fever, when convalescence is established, a mass of undigested food, e.g., potatoes or a piece of unmasticated meat, may cause a relapse, by setting up irritation in some recently ulcerated patch.

At first, in all cases, the fever diet should be continued, the milk and beef-tea being gradually reduced, and thickened

beef-teas and soups, egg drinks, and various jellies being mainly given. This can be extended to include the more easily digested starches, either in the form of some invalid food, e.g., a simple, well-cooked gruel, malted gruel, or Benger's or Savory & Moore's invalid food. The next advance would include lightly cooked eggs, either plain boiled, poached, scrambled, or in the form of a custard; or combined, as in milk puddings, with a farinaceous food. For breadstuffs, thin slices of toast, the crusty portion of a Vienna roll, sweetened and unsweetened rusks, toasted sponge, finger biscuits, rice biscuits, and plain biscuits may be recommended. Many of the malted breads now on the market, such as Veda, Hovis, Bermaline, Bipsine, etc., are quite permissible, care being taken that the bread is not new (see Bread).

As the strength of the patient increases a more liberal diet is given, fish, sweetbreads, chicken, game, pigeons, rabbits, being gradually added to the dietary. Then follow mince, beef quenelles, eye of a tender loin chop, a slice of tender beefsteak, or a small piece from the undercut of a lightly cooked sirloin of beef, or a slice from a leg of mutton. The patient should always be reminded of the necessity of eating slowly, and masticating well. Vegetables and fruits must be cautiously added to the dietary.

The following seven days' dietary is sketched to give an indication of what is permissible. Doubtless, in some cases a more rapid return to ordinary diet could be made, while in others the change would require to be more gradually effected. This scheme of dietary is followed by an account of the manner of preparation of farinaceous and other foodstuffs of special value in convalescence.

Seven Days' Dietary.

First Day.

7 A.M.—If awake early, a small cup of freshly made tea, with cream.
8.30 A.M.—Milk and thick barley-water, half a slice of toast, cut in fingers.

II.30 A.M.—Calf's-foot jelly, about 2 ounces.

Thick beef-tea (Egg and tapioca groût, p. 77). A few grapes (juice and pulp only).

DIET DURING CONVALESCENCE

4 P.M.—Cup of tea, with milk and cream, thin slice of bread and butter. 6.30 P.M.—Cup of Benger's food (or other invalid foods). 9 P.M.—Cup of beef-tea (method 1, p. 76).

Second Day.

7 A.M.-A small cup of coffee, with milk.

8.30 A.M.-Malted gruel.

11.30 A.M.—Milk and soda-water, with plain biscuits.

Beef-tea purée (p. 77), with strip of toast. Blancmange.

4 P.M.-

Cup of tea, with milk and cream.

I slice bread and butter.

I sponge finger.

6.30 P.M.-Plain egg flip (p. 48), with biscuits.

9 P.M.-Cup of chicken soup or chicken jelly.

Third Day.

7 A.M.—A small cup of freshly-made tea, with cream and small half-slice toast.

8.30 A.M. : Breakfast—Saucerful of oatmeal gruel, with cream and a little piece of Vienna roll (crusty part).

11.30 A.M.—A teacupful of beef-tea (unthickened), either hot or cold.

Steamed whiting, half-slice of bread.

Semolina or ground rice pudding.

4 P.M.-

Potash and milk, with rice biscuit or sponge cake. A little fruit.

6.30 P.M.-An invalid food, in any form (see p. 183).

9 P.M.-Some variety of meat tea or infusion.

Fourth Day.

8 A.M.-

Saucerful of hominy porridge or barley-meal gruel, etc.

A small cup of tea, toast, and a very little butter.

11.30 A.M.—A teacupful of chicken tea, with milk and potash or a little fruit.

1.30 P.M.-

Baked or steamed fish (p. 306).

Spinach.

Apple cream.

4 P.M.—Potash and milk, or a small cup of fresh tea, bread and butter, and sponge cake.

6.30 P.M.-Peptonised cocoa and milk, or custard.

9 P.M.-Some variety of meat infusion, e.g. veal tea.

DEPART. PHARMOCOLOGY, WESTERN UNIVERSITY, LONDON, ONT. DAILY DIETARIES

Fifth Day

8 A.M.-

- A lightly-boiled egg, toast or roll with butter.
- A small cup of tea.

11.30 A.M.—Teacupful of soup, or a little fruit, and a drink of milk and potash.

- 1.30 P.M.-
 - Rabbit, chicken (roast), two slices from breast, or pigeon served with bread sauce.
 - A small helping of vegetable, e.g., stewed vegetable marrow or cauliflower, not potatoes.

Pudding-apples cooked in water sago, eaten with cream.

6.30 P.M.-Oysters (p. 305).

9 P.M.-Some variety of soup.

Sixth Day.

8 A.M.-

A piece of boiled or steamed haddock, whiting, or sole Tea, bread or toast and butter.

II A.M.-Soup, or egg drink.

I.30 P.M.-

Sweetbread or tripe.

Vegetable, stewed tomato (pulp only).

Stewed fruit with custard.

4 P.M.-Afternoon tea (avoiding rich cakes and pastry).

6 P.M.-

Poached egg on toast or spinach.

- Milk and potash.
- 9 P.M.-Cup of soup.

Seventh Day.

8 A.M.—

A few rolls of well-fried streaky bacon. Toast and tea.

11.30 A.M.-

Egg flip, or soup, or milk and potash.

Fruit.

1.30 P.M.-

A small slice of tender roast mutton, or the eye of a tender mutton chop.

Vegetable.

Jelly.

4.30 P.M.-Afternoon tea (avoiding rich cakes and pastry).

6.30 P.M.-

Fish.

Milk pudding.

9 P.M.-Cup of soup.

Farinaceous Foods.—The value of different farinaceous foods is often much interfered with by defective cooking.

DIET DURING CONVALESCENCE

In the preparation of gruels and other farinaceous foods, prolonged boiling is required in order to burst the starch granules. The stomach can do very little with uncooked, starchy food. There are now many half-cooked cereal preparations in the market which do not require such prolonged cooking (see pp. 168, 183).

Oatmeal Gruel.

I tablespoonful fine oatmeal. $\frac{1}{2}$ pint cold water. Salt or sugar.

Put the oatmeal into a clean basin and pour the water over it. Cover the basin and let it stand for at least half an hour, stirring occasionally, then straining the liquid off into a small clean saucepan, pressing the oatmeal as dry as possible. Stir the strained liquid over the fire until boiling, and let it boil from fifteen to twenty minutes. The thickness of the gruel is very much a matter of taste; if too thick add more water, or if too thin use more oatmeal. Season with salt or sugar. The addition of a little cream is a great advantage, improving the taste and increasing the nutritive value.

Milk Gruel.

I tablespoonful fine oatmeal. $\frac{1}{2}$ pint milk. Salt or sugar.

Made in the same way as last recipe, except that milk is used instead of water.

Malted Gruel.

This gruel may be made of any of the farinaceous substances—Quaker oats, Farina, arrowroot, barley, or lentil flour. Make in the same way as oatmeal gruel. When cold enough to swallow, add the malt infusion or an extract of malt; about I tablespoonful of the infusion or a teaspoonful of the extract is sufficient to digest a plateful of gruel. The action is very rapid, and in a few moments the gruel becomes thin from the transformation of the starch into maltose.

Barley-Meal Gruel.

I dessertspoonful barley-meal.

A small piece of butter. Sugar or salt.

Mix the milk very gradually with the meal, stirring until quite smooth. Take a small lined saucepan, and after rinsing with cold water, pour the barley and milk into it. Stir constantly over the fire until boiling, let it boil ten minutes, season, and serve very hot.

Port Wine Gruel.

Make a gruel with oatmeal or barley-meal and water, then thin it down with a glass of port wine ; heat thoroughly, but do not boil again.

FARINACEOUS FOODS

Caudle.

Beat up an egg to a froth, add a glass of sherry and half a pint of hot gruel; flavour with lemon peel, nutmeg, and sugar.

Water Arrowroot or Cornflour.

$\frac{1}{2}$ ounce arrowroot or cornflour.	I teaspoonful of sugar.
1/2 pint cold water.	Seasoning, either nutmeg, sherry,
	or brandy.

Put the arrowroot into a small basin, add to it a tablespoonful of cold water, break it with a wooden spoon until quite smooth. Then pour on the rest of the water, mix well, and pour into a small lined saucepan. Stir this over the fire until it boils and thickens, then let it boil for ten minutes to thoroughly cook the arrowroot. Sweeten to taste, and serve in a cup or small basin. A little nutmeg may be grated on the top, and wine or cream added if desired.

Milk Arrowroot or Milk Cornflour.

 $\frac{1}{2}$ ounce arrowroot or cornflour. $\frac{1}{2}$ pint milk. $\frac{1}{2}$ teaspoonful of sugar.

Make as above, using milk instead of water.

Water Sago or Tapioca.

 1 ounce sago or tapioca.
 Sugar, brandy, or fruit juice

 2 pint cold water.
 to taste.

Place the sago and water into an enamelled saucepan, and boil gently for an hour and a quarter, adding a little water to make up for evaporation. Skim when it comes to the boil, and stir frequently. Sweeten to taste; this may be flavoured with brandy or sherry, or may have added to it a purée of prunes with a glass of claret, or stewed apples with a few cloves.

Farinaceous or Milk Puddings.—In the following recipes we have boiled farinaceous foods which are further cooked by baking; eggs can be added if desired. The presence of eggs in a pudding greatly improves the flavour and appearance, but they make it richer and more difficult to digest. The essential for a good milk pudding is to have the starchy food sufficiently boiled, and the eggs lightly cooked. It is best to beat up the white of the egg separately, as this introduces air into the pudding and causes it to rise. For flavouring, the most suitable substances are fresh lemon rind or juice, essence of vanilla, grated nutmeg, and ground cinnamon.

Arrowroot or Cornflour Pudding.

 1 ounce arrowroot or cornflour.
 I egg.

 2 pint milk.
 I teaspoonful of sugar.

DIET DURING CONVALESCENCE

Make in the same way as arrowroot and milk (p. 297), and thoroughly boil the mixture for ten minutes. Remove the pan from the fire, add the sugar and any flavouring. Separate the yolk from the white, add the yolk to the arrowroot whenever it has slightly cooled, add a pinch of salt to the white, and beat it up to a stiff froth. Stir this lightly into the mixture, and pour into a greased pie-dish, wiping round the edges of the dish. Bake in a moderate oven until well risen, and of a nice light brown colour. Sprinkle some white sugar over it and serve at once, as it soon falls if allowed to stand.

Semolina or Ground Rice Pudding.

\$\frac{1}{2}\$ ounce semolina or ground rice.I egg.I teaspoonful of sugar.\$\frac{1}{2}\$ pint milk.

Put the grain into a small lined saucepan, and the milk with it. Stir these over the fire with a wooden spoon until boiling, and boil for a few minutes until the semolina swells and thickens. Remove the pan from the fire, add sugar and seasoning, and when it has cooled, mix the yolk of the egg well into it. Beat up the white on a plate to a stiff froth and mix into pudding, pour into a pie-dish and bake for ten minutes, sprinkle with sugar, and serve at once.

Rice Pudding.

I ounce whole rice.

I teaspoonful of sugar. I egg.

Flavouring as required.

Wash the rice thoroughly in water; put it into a lined saucepan with cold water to cover it; bring it to the boil, and pour the water off. This helps to burst the rice more quickly. Then pour in the milk, and let the rice simmer by the fire until quite soft; add the yoke of the egg and the white as described in the last recipe, and bake in a well-greased pie-dish.

Tapioca and Sago Pudding.

 a ounce tapioca or sago.
 I egg.

 b pint cold milk.
 I teaspoonful of sugar.

Flavouring.

Cover the grain with milk, and soak for an hour. Rinse out a small lined saucepan, turn the tapioca and milk into it, and stir over the fire until it comes to the boil. Then simmer slowly until it turns clear, stirring every now and then. This takes from twenty to thirty minutes. If it becomes too thick while cooking, add a little more milk. Then finish off the pudding with eggs, etc., as in semolina. (For water sago or tapioca, see p. 297.)

Baked Bread and Butter Pudding.

I or 2 slices thin bread and butter.1/2 pint milk.I teaspoonful sugar.I egg.

Grated nutmeg.

Cut some bread and butter rather thin, remove the crusts, and cut into pieces about an inch square. Lay these into a small greased piedish, making the dish just about half full; beat up the egg in a small basin and add the nutmeg, sugar, and milk. Mix well together and pour over the bread in the pie-dish. Allow the pudding to stand about ten minutes until the bread gets thoroughly saturated, then bake in a moderate oven from ten to fifteen minutes until nicely browned on the top. Sprinkle with sugar.

Eggs may be given raw or cooked. The method of giving raw eggs is described on p. 47. When given alone they may be given as prairie oyster, boiled egg, poached egg, scrambled egg, or baked egg. They can be added to soups as thickenings, *e.g.*, thick beef-tea, consommé with egg, consommé with custard (p. 48).

The following recipes may be used for custards :--

Custard Sauce.

2 yolks of egg.	I dessertspoonful sugar.
I white of egg.	1 pint milk.
A few drops	of flavouring.

Rinse out a small lined saucepan with cold water, and put the milk into it, and let it heat over the fire. Put the yolks and white of egg into a basin with sugar, and mix them well together with a wooden spoon. Then pour the hot milk gradually on to them, stirring all the time and mixing thoroughly. Return all to the saucepan, and stir very carefully over the fire until the sauce thickens. On no account must it be allowed to boil, or it will curdle. Have ready at hand a clean basin and strainer. As soon as the sauce shows signs of thickening, and it is almost boiling, remove the pan from the fire, continue stirring for a few moments, and then strain into a basin. Add flavouring to taste—lemon, vanilla, nutmeg, or cinnamon. This can be made richer by increasing the proportion of yolks to white. It can be served as sauce, or in a custard glass, with flavouring grated on the top.

Baked Custard.

2 yolks and 1 white of egg. 1 gill of milk. 1 teaspoonful of sugar Flavouring.

Beat up the eggs in a basin with the sugar and flavouring; pour in the milk and mix again; strain the custard into a greased pie-dish. Stand the pie-dish in a Yorkshire pudding-dish with some cold water round it. Bake in a moderate oven from fifteen to twenty minutes until firm and nicely browned. A thin slice of sponge cake may be placed on the top of the custard before baking.

DIET DURING CONVALESCENCE

Omelets.—Eggs may also be advantageously used as omelets, as follows:—

How to make an Omelet.

For an omelet of 2 eggs, break them into a bowl, add salt and pepper, and beat them with a fork for about a minute, not longer as a rule. When the eggs are sufficiently beaten they "run" off the fork in a homogeneous liquid, without any glutinous appearance. It is not necessary to beat for several minutes, with the idea that the more the eggs are beaten the lighter the omelet. This is a great mistake, as too much beating causes eggs to lose their consistency. It is, however, better to beat too much than too little. Place the pan on the fire to warm it, put in a small piece of butter-about the size of a hazel-nut for an omelet of 2 or 3 eggs. Add the contents of the bowl when the butter steams. If this precaution is taken, the omelet will not catch, as the high temperature of the butter isolates the eggs. It is therefore a mistake to shake the eggs directly they are poured into the pan. But a second or two later, the fork must be passed round the sides of the pan to loosen the eggs, and then they are worked in all directions with the back of the fork as if they were scrambled. When they are sufficiently cooked they look in fact almost like scrambled eggs; but now the omelet is shaken on to one side of the pan, and with the fork one half is folded on the other and slid on to the dish. The shape of the omelet is thus obtained without difficulty, and the heat of one half just finishes the cooking of the other as it rests upon it.

Sweet Omelets.

A.-Omelet Soufflé (Sweet).

White sugar, I tablespoonful. Pinch of salt.

2 eggs. A little powdered vanilla.

Take two bowls. Put into one of them I teaspoonful of white sugar; into the other a pinch of salt. Break 2 eggs, separate the yolks, and drop one yolk at a time into the bowl containing the sugar; whip them well with a wooden spoon and they become creamy like a mayonnaise. Add a little powdered vanilla to another $\frac{1}{2}$ teaspoonful of sugar, and mix with the yolks. Put the whites of the eggs into the bowl containing the salt, and whip into a stiff froth. Mix with the yolks as lightly as possible, and pour the contents into a buttered dish in the shape of a pyramid. Cover it with sifted sugar and leave it for three or four minutes on the side of the stove. Then put it into the oven for ten to twelve minutes, turning the dish occasionally to colour it on all sides. Make two or three incisions with a knife, and serve immediately. This omelet must be eaten as soon as it is cooked, or it loses both its shape and its delicacy.

OMELETS

B.-Snowball Eggs.

3 eggs. 1½ tablespoonfuls powdered white sugar. I pint of milk. Rind of lemon, or vanilla. Sugar to taste.

Place I pint of milk in a saucepan on the fire with the rind of a lemon or a little vanilla, and sufficient white sugar to sweeten.

Break 3 eggs, separating the white from the yolk. Put $1\frac{1}{2}$ teaspoonfuls of powdered white sugar on a plate. Beat the whites of the eggs into a stiff froth, adding a small pinch of salt. When sufficiently stiff add the sugar, and mix briskly. Take a teaspoonful of this mixture and throw it into the boiling milk in the saucepan; turn it three minutes later; remove it with a skimmer and place it on a dish. Take as many spoonfuls of the white of egg as remain and cook them in a similar manner, three or four at a time. (If the white has been beaten sufficiently stiffly, when cooked each spoonful will be a compact mass.) Dress the snowballs in a pyramid on a dish. Pour the remainder of the milk from the saucepan into the yolks of the eggs; put this mixture into another saucepan on the fire, turn it constantly with a spoon, and let it thicken without boiling. Pass it through a strainer, and when cold pour it over the snowballs in the dish.

Savoury Omelets.

A .- Omelet with Tomatoes.

Break the eggs into a bowl, with salt and pepper; beat them for a few minutes with a fork, place the omelet pan on the fire to warm, add a lump of butter. When the butter steams pour in the eggs. Make little incisions with a fork to let the heat reach the eggs in all parts; pass a knife round the edge of the pan to prevent the eggs from "sticking"; fold one half on the other as soon as they begin to get firm, and shake the omelet on to a hot dish. Pour over it a good tomato sauce.

B — Bread Omelet.

Put I tablespoonful of crumbled bread into a saucepan with $\frac{1}{2}$ gill of cream, salt, pepper, and nutmeg. When the bread is swollen with the cream, break 3 eggs, beat them, and make an omelet.

Jellies.—Jellies are a pleasant change to the ordinary milky foods, and are much appreciated by invalids.

The directions for calfs-foot jelly and plain gelatine jelly are given on page 273. They may be taken with whipped cream, which increases their value as a food substance.

> Cream Jelly or Blancmange. I gill of milk. I gill of cream. I ounce sugar.

DIET DURING CONVALESCENCE

Rinse out a small saucepan and put into it the milk, isinglass, and thinly-peeled rind of half a lemon. Let this stand by the side of the fire until the isinglass is dissolved and the milk well flavoured with the lemon. Stir occasionally to prevent boiling. Add the sugar, and strain into a basin to keep back the lemon rind. Add the cream, and stir occasionally until nearly cold. If not stirred, the milk and cream will separate. Pour into a small basin that has been rinsed out with cold water, and place in a cool position to set. Turn out and serve with a little red or black-currant jelly.

Egg Jelly.

4 ounce gelatine. 3 ounces lump sugar. 4 pint cold water. 4 pint orange or lemon juice.

Soak the gelatine in water for twenty minutes. Rub the sugar on the oranges to extract colour and flavour. Put the sugar, gelatine, and water into a clean saucepan, and stir it over a slow heat until quite dissolved. Then add the juice (strained), let it just get hot, remove it from the fire, have the egg ready beaten in a basin, pour the jelly over it gradually, stirring well. Let it cool, stirring a few times to let it mix thoroughly with the egg. Pour into a small basin that has been rinsed in cold water to set. Turn out and serve with a little cream.

Soups.—The following recipes are those in which the ingredients are not too rich for the digestive capacity of convalescent patients. They form a delightful change after the monotony of the beef-teas and extracts. These recipes are also useful for the dietary of the aged (see p. 203).

Broth-Mutton, Chicken, or Veal.

1 11	b. neck or knuckle of mutton	1	d
	or veal, or I chicken.	I	t
2 p	ints cold water.	I	t

I dessertspoonful of rice.
 I teaspoonful chopped parsley.
 I teaspoonful salt.

Wipe the meat well with a damp cloth. Cut into small pieces and remove it from the bone, and take away as much fat as possible. Put meat, bones, water, and salt into a clean-lined pan, put on the lid, and bring it very slowly to the boil. Remove with an iron spoon all the scum that rises. Simmer slowly for four hours, skimming when necessary. When cold, remove all the fat. Return it to a saucepan well washed. Allow it to cook again for twenty minutes, until the rice is soft. Add the parsley at the last, and it is ready for serving.

Tapioca groût or arrowroot may be used for thickening instead of rice.

Rice Soup.

I pint of mutton, veal, or chicken soup.

Yolk of egg.

I tablespoonful of Patna rice.

I tablespoonful of cream.

Strain the broth and remove all the fat from it; put it into a clean saucepan with the rice well washed, and boil till the rice is perfectly soft.

SOUPS

Then rub all through a fine sieve, rinse out the pan, and return the soup to it. Beat up the yolk and cream with a fork, strain them into the soup, and stir carefully over the fire until thoroughly hot, but it must not be allowed to boil. Tapioca or sago may be used instead of rice to thicken with. Also three tomatoes might be boiled with the rice, and then rubbed through the sieve. This would make a tomato soup.

Rabbit Soup.

1 rabbit.	1 ounce flour.
11 pints cold water.	A few pieces of parsley.
1 pint milk.	I bay leaf.
a ounce butter.	6 peppercorns.
1/2 teaspoonf	ul of salt.

Wash and clean the rabbit well. Let it lie in salt and water for half an hour. Lift out, dry it, and cut into joints. Cut the flesh into small pieces, and chop the bones. Put all these into a saucepan with cold water, with bay leaf, parsley, salt, and peppercorns. Bring to boil and skim well. Simmer slowly from five to six hours; then strain through a fine sieve. Put the meat into a mortar; pound it well with a little liquid, and rub it through a wire sieve. Rinse out the pan; melt in it the butter; add the flour, and mix till smooth. Then add the sieved meat, soup, and milk, and stir until boiling. Boil for ten minutes.

Game Soup.

I bird (grouse, pigeon, woodcock, ½ teaspoonful arrowroot. partridge), or the remains of game. A pinch of celery seed, pepper, & lb. lean, juicy meat. and salt. I pint cold water.

Wipe the game and meat with a cloth; shred the meat as for beeftea; cut the game into neat pieces. Put all these into a lined saucepan, with cold water and seasoning; bring slowly to the boil, and skim thoroughly. Allow the soup to simmer for four hours. Strain and allow to cool, and then remove the fat. Mix the arrowroot with cold water; add this to the soup. Boil for two or three minutes, until the arrowroot turns quiet clear.

Fish Soup. Small haddock or whiting, or piece of cod. 3 gills or 1 pint cold water. 1 gill of milk. 1 ounce butter. 1 yolk of egg and 1 gill cream. 1 ounce flour. 1 teaspoonful finely chopped parsley.

Wash and scrape the fish very clean; see that there is no black skin lining the inside parts. Remove the eyes. Cut the fish across into several pieces, and put them in a lined saucepan. Cover the fish with cold water, and add the salt. Bring to the boil and skim. After the fish has boiled for a few minutes, lift out a few nice little pieces of fish free from skin and bone, and reserve them for serving in the soup at the

DIET DURING CONVALESCENCE

end. Allow the rest to simmer from three-quarters to one hour. Then strain through a wire sieve, and rub some of the white pieces through. Rinse out the pan the soup was cooked in. Melt in it the butter; add the flour, and mix these two smoothly together, being careful they do not brown. Then pour on the soup that has been sieved, and stir until boiling. Beat the yolk of egg and cream and milk together; and, when the soup is off the boil, beat these ingredients into it; then strain through a fine strainer, stirring all the time. Do not let the soup boil after the egg is added, or it will curdle. The pieces of fish that were reserved and the chopped parsley are now added.

Oyster Soup.

I dozen oysters. I pint fish stock or white stock. I ounce butter. I ounce flour. Pinch of cavenne. gill cream.
 ggg.
 A few drops of anchovy essence.
 A squeeze of lemon juice.
 White pepper and salt.

Place the oysters in a small saucepan with their own liquor, bring them almost to the boil, then strain. Beard the oysters (that is, remove the piece like a fringe that encircles them), cut them in two, and put them aside for stewing in the soup. Put the beards into a saucepan with the liquor and the stock, and let them simmer for half an hour, to extract all the flavour from them. If the stock is not previously well flavoured, small pieces of the different flavouring vegetables (p. 74) should also be cooked in it. Strain through a fine hair sieve or piece of muslin, and rinse out the saucepan ready for use. First melt in it the butter, being careful it does not brown, add to it the flour, and mix together until quite smooth. Pour on the stock, and stir constantly over the fire until boiling. Skim if necessary. Season to taste with a little white pepper, salt, anchovy essence, and pinch of cayenne. Beat up the yolk of eggs in a basin with the cream, strain into the soup. When off the boil, stir all the time. Place oysters in the soup tureen, pour the soup over them, and serve.

Veal Soup.

I lb. veal.I small knuckle of veal.6 breakfastcupfuls water.

I tablespoonful tapioca groût. J gill cream. Is water. Yolks of 2 eggs. 2 square inches of turnip.

Cut the veal up in small pieces, and break the knuckle up well. Put all on with the cold water. Bring to the boil, and skim carefully; add the turnip cut into small pieces, and boil steadily for at least five hours. Strain the soup, then add the tapioca previously soaked in cold water, and again boil for fifteen minutes, stirring frequently. Place the yolks and cream in a basin, and stir well. Gradually add the hot soup to the yolk and cream mixture, stirring constantly to prevent curdling, and season to taste.

FISH

Fish.-Raw ovsters, whiting, haddock, and sole are the most easily digested members of the fish group, and as such should come first in the dietary (see also Chapter V. and p. 207).

Ovsters au Naturel.

Cayenne.

Lemon juice.

Ovsters. Pepper and salt.

Open the oysters carefully and serve them in their shells. Season with pepper, salt, and a pinch of cayenne. Garnish with parsley or cut lemon. Serve directly they are opened, or the flavour will be spoilt. They are best eaten with a little brown bread and butter. Oysters may be peptonised and then given, and are an excellent and easily digested food (p. 175).

This is richer and not so digestible as above, but is quite suitable for many convalescent patients :---

Oysters Scalloped.

$\frac{1}{2}$ dozen oysters.	Breadcrumbs.
$\frac{1}{2}$ ounce butter.	Pepper and salt.
Y and an int	

Lemon juice.

Put the oysters and their liquor into a small saucepan, and bring them to the boil. Remove the beards from the oysters, and strain the liquor. Grease china or well-washed oyster shells. Sprinkle into each dish a few breadcrumbs, then put in three oysters into each shell. Season to taste with pepper and salt. Pour over a little oyster liquor. Cover with more breadcrumbs. Pour some melted butter over the top. Brown in the oven or in front of the fire, and serve very hot.

The white fish can be steamed and served without any sauce, or stewed in a little milk and served with a white sauce, as follows :---

White Sauce (French).

1 ounce butter. l gill cream. ounce flour. Pepper and salt. Small 1 pint fish stock or seasoned milk.

Method .- Melt the butter in a lined saucepan, add the flour, and mix smoothly with a wooden spoon. Cook for four minutes over the fire, but do not brown. Draw the pan to the side of the fire, and add the stock or milk gradually, then return to the fire, and stir constantly until boiling. Add the cream and seasoning, and boil for a minute or two longer. Remove the pan from the fire before adding the lemon juice, and strain before using. More or less milk may be added according to the thickness of the sauce required. If considered too rich, the cream may be omitted.

Seasoned Milk .- Put as much milk as is required into a lined sauce-

DIET DURING CONVALESCENCE

pan, with a small piece of carrot, turnip, onion, and a few parsley stalks. Let the pan stand by the side of the fire until the milk is well seasoned, then strain and cool before using.

Steamed Fish.—This is the lightest and simplest mode of cooking fish for an invalid.

I filleted haddock, whiting, or sole. A small piece of butter.

A pinch of salt and white pepper. A squeeze of lemon juice.

Cut the fillets of fish into neat-sized pieces; grease a soup-plate or muffin-dish with a little butter, and place the fish on this. Sprinkle with a little salt and white pepper if it is allowed, and squeeze over some lemon juice, which helps to keep the fish firm and white. Cover the fish with a piece of greased white paper, and then with a lid or basin. Place this over a pan half-full of boiling water, seeing that the plate fits well on the pan. Keep the water in the pan boiling, so that there may be plenty of steam, and cook from twenty to thirty minutes, until the fish loses its clear, transparent appearance and looks quite white. If the pieces are thick, it is better to turn them while cooking. The liquid that is on the plate when the fish is cooked is the juice from the fish, and should be served with it. Serve the fish with a little plain cold butter and a piece of plain bread or toast.

Stewed Fish.

I filleted fish, whiting, haddock, sole, plaice.

I tablespoonful breadcrumbs.I teaspoonful chopped parsley.

1 gill milk. 1 ounce butter. White pepper.

I gill cold water.

Wipe the fish with a damp cloth and cut it into small, neat pieces. Rinse out a lined saucepan with water, and place the pieces of fish at the foot. Sprinkle over them a little salt and white pepper, pour in the milk and water ; put the lid on the pan, and let the fish cook slowly by the side of the fire until it is ready, which will be in about fifteen minutes. Do not overcook, or the fish will be hard. Lift out the pieces of fish on to the plate on which they are to be served, and keep them hot. Add the breadcrumbs and the butter to the water and milk in the pan. Stir over the fire for a few minutes until the breadcrumbs swell and thicken the sauce. Sprinkle in the parsley, and then pour this sauce over the fish.

Baked Fish.

tb. uncooked fish.
tablespoonfuls breadcrumbs.
Pepper, salt, and a little lemon juice.

I egg. gill milk. ounce butter.

Grease a small pie-dish with a little of the butter. Have the fish free from the skin and bone, and cut it into neat pieces. Lay half of these pieces at the foot of the pie-dish, sprinkle over them a little white pepper, salt, and a squeeze of lemon juice, and then put on a layer of breadcrumbs. Next, put in the rest of the fish, seasoning, and more crumbs. Beat up the egg in a small basin, add the milk to it, and strain this into

WHITE MEAT

the pie-dish. Put the rest of the butter in small pieces on the top and wipe round the edges of the pie-dish, and bake in the oven until nicely browned.

Fried Fish.—Nothing is nicer for an invalid than a really well-fried fillet of sole or small whiting, with a slice of lemon to squeeze over it.

Soles to Fry. I sole. Pepper and salt. A little flour. Egg and breadcrumbs. Frying fat,

Skin and fillet the fish, and wipe the fillets with a damp cloth. Trim neatly and cut across in slanting direction into two or three pieces. Dip each piece in flour mixed with pepper and salt, then egg and breadcrumbs, and fry in boiling fat until well browned. Drain on kitchen paper and serve very hot. Garnish with lemon (see method of wet frying, p. 69).

Small whitings and haddocks, small flounders and plaice, can be cooked whole in this way. Large flounders, plaice, and haddocks are better filleted whole.

Quenelle of Fish.

I lb. haddock.	I	teacupful milk.
I slice bread.	I	teaspoonful parsley.
$\frac{1}{2}$ ounce butter.	I	egg and 1 yolk.

Pepper and salt.

Remove the skin and bones from the haddock, and scrape it down, putting aside any part that is not white. Soak the breadcrumbs in milk, and when quite soaked, strain and place in a small saucepan with the butter, parsley, and the yolk of one egg, and stir over the fire till it becomes a thick paste. Put it in a mortar with the fish, and powder it into a smooth paste; mix in thoroughly a beaten up egg, also pepper and salt. Place in a buttered shape and steam for an hour and a half.

Meats.—Of this class of food, poultry (*e.g.* chicken and turkey), game (*e.g.* pheasant and partridge), tripe, sweetbreads, and rabbit are the most easily digested. They can be served in the usual manner of roasting, boiling, or stewing. Tripe and sweetbreads form most excellent dishes, and only require to be more thoroughly known to be appreciated. Beef and mutton may be served as "minced beef," "meat-juice mince," or beef quenelles, and are very digestible; mutton chops, roast leg of mutton, grilled rump-steak, require more digestive power.

A few extra recipes for the preparation of chicken, game,

DIET DURING CONVALESCENCE

rabbits, and sweetbreads are given, and also the method of preparing and serving tripe.

Broiled Chicken.

I small chicken. I ounce butter. Pepper and salt.

Prepare a young chicken for roasting, split it down the back, lay it open, and take only half at a time. Rub the piece of chicken over with a little butter to keep the skin from cracking, and season with pepper and salt. Grease the gridiron and make it thoroughly hot. Lay the chicken on it with the cut side down to begin with; broil either on the top of or before a clear fire for about half an hour. When cooked, lift on to a very hot plate, and rub the rest of the butter over it. Serve with rolls of bacon round it. If broiling an older fowl, it must be partially cooked first, either by boiling or roasting. It may be eaten with or without bread sauce, made as follows :—

Bread Sauce.

2 ounces breadcrumbs. 1/2 pint water. 1/2 ounce butter. I tablespoonful cream or milk. Salt and pepper.

Pour hot water over the breadcrumbs, cover with a plate, and when quite cool, mash it and put in a pan with the butter, cream, salt, and pepper. Mix all well together and simmer till hot.

Chicken Soufflé.

Breast of chicken.	$\frac{1}{2}$ ounce flour.
I gill cream.	I egg.
Pepper and	salt to taste.

Skin the breast of the chicken, chop it finely, pound well in mortar; melt the butter, and stir it into the flour with a tablespoonful of cream. Let it come to the boil, and pour over the pounded chicken, add seasoning, pound together, and rub through a wire sieve. Switch the remaining cream until stiff, mix gently with other ingredients; butter some cups, half-fill with the mixture, cover the cups with kitchen paper, and set in stewpan half full of boiling water. Steam for fifteen minutes. Serve with white sauce. The boiling water should only come half-way up the cups while steaming.

Chicken or Veal Panada.

 $\frac{1}{4}$ lb. breast of chicken, or $\frac{1}{4}$ lb. fillet of veal.

I tablespoonful cold water. I tablespoonful cream. A pinch of salt.

Wipe the meat and cut it into small pieces; free it from fat and skin. Place it in a cup with a pinch of salt and cold water. Tie over it a greased white paper, and steam slowly from one to one and a half hours. Then lift it out, place the contents of the cup in a mortar, pound

GAME AND TRIPE

well, and rub through a sieve. Put the sieved mixture into a pan, add the cream, and heat thoroughly. This may be served on a piece of toast, or taken cold.

Ragout of Fowl or Rabbit.

Take the wings and breast of a fowl or the back and legs of a rabbit, soak in hot water for five minutes, then put into a jug with salt and mace, or peppercorns. Cover with milk, seal the jar closely, set in an oven, and bake for three hours. Take out the meat. Pour the milk into a basin to cool, so that the fat may be easily removed. Before serving, warm in a cup set in hot water, or warm a little of the meat in the milk, and serve with thin toast or water biscuits.

Stewed Partridge.

I partridge.	I blade of mace.
1 ounce butter.	Lemon.
I teaspoonful of flour.	Pepper and salt.

Cut the partridge into joints and take out the largest bones. Put the butter into a small stewpan; when it gets hot put in the best parts of the partridge and fry it very carefully, then add to this a small bit of lemon peel, a small bit of mace, and pepper and salt; add the flour and I teacupful of water, and the bones that were removed. When this all boils up, put on the lid, and let it all stew slowly for three-quarters of an hour, or till tender. Take up the best bits on a dish and strain the gravy over them. All game is easily digested when cooked in this way.

Tripe.—Methods of preparing :—The best varieties of tripe are those known as the "blanket" (because it has a folded appearance), and the dark variety known as the "monk's hood"; these are best for invalids on account of their tenderness. The other sorts are known as the "book" and the "honeycomb."

If tripe is properly prepared, it is a most delicately flavoured and easily digested article of food, and should be in more constant use than it is at present. It requires, however, very careful cleaning and boiling. In Scotland prepared tripe cannot be purchased at the butcher's, so it is necessary to understand the whole process. Tripe sold in England has generally had a preliminary boiling.

First wash and scrub in several waters and scrape it with a knife, pulling away any pieces of fat from it. Cut it into pieces and put it into a clean saucepan with cold water to cover it, and bring it to the boil. This is called blanching, and is repeated until the water in which the tripe was boiled loses all its heavy smell. This may require to be

DIET DURING CONVALESCENCE

done four or five times. Then rinse the saucepan well, put in the tripe with cold water to cover it, bring to the boil, and cook slowly for ten to twelve hours. If cooked too quickly the tripe will harden. When sufficiently cooked, it ought to be so tender that it will pull easily to pieces. Pour it out into a basin and cover it with the liquor in which it was cooked. This prevents it becoming hard and dry. It can then be made up in any way desired.

The water in which the tripe is boiled should never be thrown away, as it contains a certain amount of nourishment. It is sometimes served as an invalid jelly.

The prepared tripe can be stewed in various sauces for fifteen minutes, and served in one of the following ways :---

I. Tripe stewed in white sauce and onions, and served with sippets of toast.

2. Tripe stewed in a thick tomato sauce, and served with little rolls of bacon and croquettes of fried bread.

3. Tripe heated in a good curry sauce, and served with a border of rice.

4. Baked Tripe.—Grease a small pie-dish, and put the tripe, with thin square pieces of bread and butter, into this, in alternate layers. The last layer should be bread, with the buttered side up. Beat up an egg in a basin until it is frothy, add it to half a gill of tripe liquor, and season with pepper and salt. Strain this into the pie-dish, and then wipe round the edge of the dish with a cloth. Let the mixture stand for ten minutes, until the mixture gets thoroughly soaked. Bake in a moderate oven for about fifteen minutes until nicely browned. Serve hot.

Sweetbreads.—There are two varieties of sweetbread the "throat" sweetbread (thymus gland) and the "stomach" sweetbread (pancreas). The latter is much more digestible. Lamb's sweetbreads are very tender. This article of food must be nicely prepared, or it is very unappetising. The difficulty is to clear off all the connective tissue and fat from between the lobules.

Soak the sweetbread in cold water for one or two hours. Then put it into a saucepan with cold water to cover it. Bring to the boil, and boil for five minutes. Then lift it out and place in a basin of cold water to cool it. This preserves the colour of the sweetbread. Then, with great care, remove from it all the fat and skin, pulling them off with the fingers. It is now ready for cooking.

SWEETBREADS

Braised Sweetbreads.

Prepare the sweetbreads as above. Braise them for one and a half hours—that is, place the sweetbreads unbroken into a saucepan containing a little onion, carrot, turnip, celery, savoury herbs, and seasoning ; add a little meat stock, just enough to cover the meat ; cover with paper and a well-fitting lid. At the end of the time take them out, brown in the oven, and serve on a piece of fried toast or a bed of mashed potatoes. Pour a good sauce round them, such as Italienne, made as follows :—

Sauce Italienne.

I ounce flour.	Onion and sprig parsley.
I ounce butter.	I gill sherry.
1 bay leaf.	1/2 pint second stock.

Melt the butter; fry the herbs and onions and flour to a good brown colour. Add the sherry, and allow it to cook a few minutes; add the stock when boiling, and allow to simmer for an hour. Strain the sauce before pouring round the sweetbreads.

Stewed Sweetbreads.

I	stomach sweetbread.	I teaspoonful arrowroot.
I	gill white stock.	I tablespoonful cream.
	White	nenner and salt.

white pepper and said

Break the prepared sweetbread into small pieces of equal size; put them into a small lined stewpan with the stock; put on the lid, and allow it to simmer slowly until tender.

When cooked, lift the pieces of sweetbread out, place them on a neat square of toast on a hot dish, and keep them warm. Break the arrowroot into a small basin with a little cold water, and add it to the stock in the pan. Stir over the fire until boiling, and boil for five minutes, so as to cook the arrowroot. Add cream, and season to taste. Pour the sauce over the sweetbread, and serve very hot.

See also recipe in diabetic feeding (p. 487) for sweetbreads and tomatoes.

Red Meat.—A slice of plain roasted mutton or beef, or a lightly grilled chop or steak, are easily digested. The following recipes will be found useful :—

Minced Beef.

1/2 lb. best rump-steak.	Pepper and salt.
pint cold water.	Sippets of toast.

Either get the butcher to mince the steak, or, after removing all the fat and connective tissue, put it through the mincing machine.

Never buy so-called mince collops from the shop for an invalid; there is always too much fat in it.

Take a small lined stewpan; put the minced beef into it, with half the water and the seasoning. Put the pan on the stove, and pound the DIET DURING CONVALESCENCE

meat well until it loses its raw appearance. Then add the rest of the water; simmer gently by the fire for twenty minutes. Do not allow the meat to cook too quickly, or it becomes hard. Remove any grease that may rise on it, and serve very hot. Garnish the dish with some neat sippets of toasted bread.

Meat-Juice Mince.

$\frac{1}{2}$ lb. best rump-steak. I small piece of butter. Pepper and salt.

Take the meat and rub through the hair sieve until all the red juicy part has gone through; scrape the bottom of the sieve. Melt a very little piece of the butter in a small frying-pan; toss the meat juice in it for three or four minutes, until it loses its red colour. Flavour, and serve with toast. This looks just like mince, but as none of the fibre is present, it is very digestible. This meat-juice mince can be made more easily digestible by omitting the butter, and adopting the following method :— Take the scraped meat, and add a teaspoonful of beef-tea or simple stock, and stir in an iron pan for three or four minutes, when the juice granulates and becomes brown in colour. If an enamel pan is used, the meat has a very unappetising appearance.

Beef Quenelles.

Salt and pepper to taste.

I lb. beefsteak. Breadcrumbs.

I egg. 2 tablespoonfuls stock.

Pound the beefsteak, half a teacupful of breadcrumbs, salt and pepper, egg and stock well in a mortar, rub through sieve, shape with tablespoons, and poach in shallow pan for ten minutes in boiling water. Serve with sippets of toast, and pour a gravy made of thickened beef-tea round the quenelles.

Vegetables.—The following are the most suitable vegetables for convalescent patients:—Spinach, boiled lettuce, baked tomatoes, steamed asparagus, stewed celery, seakale, young leeks, cauliflower, onions, and vegetable marrow. The most suitable methods of cooking these vegetables have been described on p. 122. All these vegetables can be served with a little well-made white sauce served round them. This sauce must be properly made, as described on p. 123.

Rice and Macaroni.

These carbohydrates are the basis of many nourishing and easily digested Italian dishes. In cooking, the directions for boiling rice and macaroni should be closely followed.

Plain Boiled Rice.

Wash well some Patna rice in several waters until the last water looks quite clean. If there is a pot for steaming the rice in, it is best to use this,

RICE, MACARONI

but if not, boil the rice in a saucepan of boiling water containing salt, which is in the proportion of I teaspoonful to the quart. Boil quickly with the lid off, stirring it frequently with a fork to prevent it sticking to the pan. Cook from ten to fifteen minutes until the grain will rub down easily when one is tested between the finger and thumb. Strain through sieve or strainer, and finish the cooking by drying it, either by putting it into the saucepan by the side of the fire, or putting it on to a plate in a moderate oven. While drying, stir lightly with a fork every now and then to keep the grains separate.

N.B.—The water in which the rice has been boiled contains the best part of the rice, so it should not be thrown away, but kept for the stock pot.

Italian Rice (Cheese and Rice).

Plain boil the rice as directed above. After straining the rice, pour it back into a pan. Put a sufficient quantity of butter into a frying-pan; when the butter is melted add the rice, and mix well together for two or three minutes. Place the rice in a dish, and cover with grated Parmesan cheese.

Milan Rice (Rice with Meat Extract).

Place a bit of butter in a saucepan; when melted, throw in the rice (z oz, is sufficient for one person). Mix rapidly with a wooden spoon to prevent burning. When the rice begins to colour, moisten with good stock, by degrees, until the rice is thoroughly cooked. Then add a small teaspoonful of any meat extract. Mix with it salt, pepper, and grated Parmesan cheese, about 1 oz. A little of the cheese is mixed with the rice and the remainder served separately.

Boiled Macaroni.

Break the macaroni into short lengths, and throw it into a saucepan of freshly boiling water with salt in it.

Boil quickly with the lid off the pan until it has thoroughly swelled and is tender. Stir occasionally, to prevent it sticking. The time depends on the variety of the macaroni—the large pipe will take about half an hour, the small much longer. Keep it well covered with water. When ready, drain, and this may either be served plain with meat, or it may be put back into the saucepan with enough stock to cover it and allow to stew for half an hour.

The pulp of a fresh tomato rubbed through a sieve may also be added to this.

CHAPTER XVIII

DISEASES OF THE STOMACH

		1	AGE			PAGE
Indigestion			314	Gastrorhexis		. 337
Indigestion in children	n.		320	Dilated stomach .		. 339
Gastric catarrh .			322	Cancer of the stoma	ch .	. 343
Hyperchlorhydria.			326	Gastroptosis .		• 344
Gastric ulcer			330			

Indigestion

			PASE						1	PAGE
Introduction			314	Principles	of die	tetic	treatr	nent		318
Diagnosis of the cause			315	Practical p	points	in die	etetic	mana	ge-	
Diagnosis of functiona	l cas	es	316	ment						318

UNDER the vague term indigestion there is comprised a number of disorders which have one feature in common, e.g., the inability to digest ordinary food in the painless, unconscious manner characteristic of health. This indigestion may show itself in a number of different ways. Pain or discomfort after meals is one of the most prominent symptoms; this may be severe or slight in character; it may occur immediately after the ingestion of food, or some hours later. Heartburn and waterbrash are other manifestations which are often very distressing. Flatulence is another prominent symptom; this may take the form of belching up of wind, or of passage of flatus by the bowel, or of a tightness and oppression in the abdomen. Loss of appetite, nausea, general physical and mental depression, and derangement of the bowels, especially constipation, are other subjective symptoms commonly met with. It must be recognised that indigestion is merely a symptom. It may be a symptom of-

 Chronic constitutional disease in which the digestion is involved secondarily, e.g. tuberculosis; or it may result from 814

INDIGESTION—CAUSES OF

- 2. Local disease in the stomach, intestines, or other viscus, of an organic nature; or
- 3. Local disease in the stomach or intestines of a functional character. By that we mean that no structural change is present, so far as can be determined by our present methods of investigation. It is probable that this group depends on alterations in the gastric and intestinal secretions of a nature not yet fully understood.

A few words may be said on the diagnosis of the cause of indigestion.

Diagnosis of the cause of indigestion. - An accurate diagnosis of the cause of indigestion must precede any attempts at its remedial treatment by means of diet. Keeping in view the points already laid down, we must first determine whether the indigestion is an expression of a chronic constitutional derangement. The most important constitutional conditions which give rise to indigestion are tuberculosis, chronic renal disease, and heart disease. In every case, therefore, we must exclude them as the cause; if found to be secondary to one of these conditions, the treatment has to be directed to the primary condition $(a,v_{.})$. Tuberculosis is frequently the cause of indigestion in young people; and with regard to this it should be borne in mind that the indigestion may be an early symptom of the tuberculosis, and may precede by many months the development of active tuberculous disease in the lungs or elsewhere. Chronic renal disease is often responsible for symptoms of indigestion in adult and elderly subjects; it is not infrequent in practice to find that the existence of chronic renal disease is ascertained for the first time by the routine examination of the urine in cases in which the symptoms have been entirely those of "indigestion." In the case of organic heart disease, severe anæmia, rheumatoid arthritis, and some other disorders, we are less likely to overlook the true nature of the indigestion than in cases of tuberculosis and renal disease already referred to.

The second point is to determine whether the indigestion is the result of an organic lesion of the stomach or bowel, or

- Lesions in the stomach or duodenum, especially gastric or duodenal ulcer, hyperchlorhydria, dilatation of the stomach, and chronic gastric catarrh; the last mentioned, it should be noted, may be associated with malignant disease.
- Appendicitis. Pain in the epigastrium and other symptoms of indigestion may be present, and may be the chief indications of appendicular mischief.
- 3. Catarrh of the gall-bladder or bile-ducts, often associated with some pancreatic disease.
- Floating kidney, and various uterine and ovarian disorders may be the cause of the "indigestion."

It is very important to keep these points in mind. If we do so, we will avoid a mistake by no means infrequently made, of treating certain cases—as examples of "functional indigestion"—for weeks or months, with little or no success, which are later cured by other clinicians who have detected the underlying cause in the appendix, kidney, or uterus, etc.

Diagnosis of functional indigestion .- Having now determined that the indigestion is not secondary to some chronic constitutional disease, and further, that it is not dependent, so far as can be ascertained, on organic disease of the stomach or other organ, we now conclude that it is of "functional" origin. By that we mean that it depends, not on any demonstrable standard change, but on some alteration in the secretions of the gastric or intestinal juice, or in the muscle of the stomach wall, of a nature not yet fully understood. Thus the gastric secretion may be increased in amount or reduced below the normal. When it is increased we have the condition of hyperchlorhydria, which is probably the only type of "functional indigestion" which admits of accurate differentiation. The symptoms of this hyperchlorhydria are quite distinctive, and are the subject of special consideration on p. 326. This hyperchlorhydria is often associated with motor insufficiency of the stomach wall, revealed by a state of dilatation of the stomach, hence the

DEPART. PHARMOCOLOGY, WESTERN UNIVERSITY, LONDON, ONT, INDIGESTION—CAUSES OF

inclusion of this in the organic group above described. There remains a very large group of cases which hardly admit, in our present knowledge, of more accurate classification than that of functional dyspepsia or indigestion. The causation of these will soon be shortly considered, the existing cause in the majority of cases being dietetic errors.

Imperfect mastication, defective state of the teeth, hurried irregular meals of an ill-balanced nature, and constipation are probably the most important causal factors. By their action, singly or in combination, the digestive functions are seriously impaired, with the resulting clinical features characteristic of indigestion. Among the dietetic errors which are frequently responsible, mention may be made of excessive tea-drinking, immoderate use of starchy foods, over-indulgence in sweets, and occasionally excess of meat foods. Excess of tea, excess of sweets, and too great use of starchy foods is more frequently the cause of the indigestion seen in young women; in men, excess of tea, or of meat, or of starchy foods is also responsible, and their unfavourable action is in them often intensified by over-indulgence in tobacco or alcohol. Reference should be made to the value of the careful examination of the urine as an aid in diagnosis in certain cases of indigestion. In cases in which the urine gives a marked pancreatic reaction, the indication is to restrict to a marked degree the farinaceous and saccharine foods.

It must be clearly recognised that there are cases of functional indigestion which are not dependent on any dietetic error, but are the result of a temporary lowering of the general nervous tone of the individual. Such cases are cured by measures directed to the improvement of general health, without special reference to dietetic conditions; such measures as rest, change of air, and general tonic treatment alone sufficing to get rid of the indigestion. In the treatment of the general run of cases it is essential to point out that complete rest in bed for a week or two or longer, and attention to the bowels, are points of cardinal importance in the treatment. Clinical experience shows that not a few cases of functional indigestion, are really cases of organic disease. In some respects this is not a matter of great moment, as in cases of doubt the dietetic treatment of the two conditions is essentially the same.

Principles in the dietetic treatment.—In the slighter cases all that is required is to correct the defects in the dietary, which may be ascertained from a careful inquiry into the dietetic history of the patient. Tea must be reduced or eliminated from the dietary, sweets should be cut off, bread and starchy foods must be reduced, and all indigestible articles of food should be avoided. In cases where meat foods have been taken three or four times daily, these must be reduced, and a lacto-vegetarian regimen substituted. If these points are attended to, and three simple meals a day prescribed, recovery soon takes place.

In the more severe cases the above will not suffice. Then complete rest in bed for some weeks is essential, and the diet from the outset has to be adapted to the digestive capacity of the patient. It may be necessary to begin with a diet of 1, 2, or 3 pints of milk in the twenty-four hours, which may require to be given diluted or peptonised. As the state of digestion improves, beef-tea, bread, milk puddings are cautiously added to the dietary. In some cases it is useful to add some extract of malt. If the symptoms persist in spite of treatment carried out carefully along these lines, it may point to the conclusion that the case is one of organic disease—ulcer of stomach or duodenum—which will only be cured by operative treatment.

Reference has already been made to the value of extract of malt in certain cases. This is more particularly applicable to certain cases of a gouty nature, in which the symptoms are in all probability the result of defective pancreatic activity. Malt may be given in the form of Maltine, Extract of malt, and Homax. The last-mentioned preparation has very special value in this class of case.

The only other point to which it is necessary to draw attention is to cases in which flatulence is the predominant feature. In these cases, in addition to attention to diet along the lines already indicated, it is essential to specially restrict the vegetables and pulse foods.

Practical Rules in the Treatment of Dyspepsia.—(a) Small meals, slowly and deliberately eaten, is the first

INDIGESTION

essential. The meals should be small, and very moderate in quantity. A diet should be selected that gives the necessary nourishment with the least labour to the stomach. It is important to remember that the digestive function begins in the mouth. Thorough mastication is, therefore, of paramount importance. Particular attention should also be directed to the state of the teeth.

(b) A sufficient amount of time should be allowed between meals to permit of complete digestion of one meal before the next is taken. When on a fluid diet, and only very small quantities being taken at a time, the meals must be taken more frequently, two and a half to three-hourly; but when solid food is taken, four to five hours should at least elapse before the next meal. This is especially important in dyspepsia in elderly subjects.

(c) Avoid sitting down to food immediately after hard physical or mental work, and do not return to work immediately after a meal, rest for half an hour.

(d) A few notes on the most suitable type of food may be added :---

It is exceedingly important that the food of the dyspeptic should be carefully and skilfully cooked. Of the meats, the shorter-fibred and more easily digested meats and fish should be selected. Chicken, turkey, pheasant, partridge, sweetbread, tripe, mutton, are better than beef, goose, duck, wild fowl, veal, or pork. Lamb and rabbit are not so digestible as is often assumed. Of the fish, the white varieties, as sole, whiting, plaice, flounder, are the best, and fish is best grilled, or plainly boiled or steamed. For cooking, if the meat is tender, grilling is the best method; underdone roast is also good.

As to sauces, it is best for dyspeptics to avoid rich sauces entirely; and when butter is required, as with fish, to use plain fresh butter.

Fat in some forms is difficult to digest. Grilled fat bacon eaten with dry toast is easily digested, tasty, and a good form of fatty food. When taken with bread and yolk of egg it makes a nutritive and compact meal. Breadstuffs saturated with butter, such as buttered toast, hot scones, muffins, pastry, are not easily digested, the saturation with fat preventing the gastric juice getting at it, with the result that these foods undergo abnormal fermentative changes.

Some varieties of bread are indigestible, but often when complained about it will be found that the patient is taking too much. A digestible bread is one that is not new, which breaks short, is open and crumbs easily (pan loaf); scones and wholemeal bread are often very troublesome for people with feeble digestive power (see Bread, p. 93).

Sweet dishes are apt to undergo acid fermentation, and unripe acid fruits, nuts, and the hard coverings of vegetables containing much cellulose are difficult of digestion and must be avoided. Vegetables should be smoothly mashed, or reduced to the form of purées, especially all green vegetables.

Tea or coffee do not always cause indigestion, but are apt to do so in some persons. If they do cause indigestion they should never be taken with or soon after food, but a cup of freshly made tea or coffee three or four hours after a meal will not unfrequently be found to promote the final stage of stomach digestion. No food, however, should be eaten at the same time. Light China teas are much less likely to cause dyspepsia than the stronger Indian kinds. There are other varieties of so-called digestive teas on the market, which are reputed to contain little tannin, e.g. Typho-Tips.

Chronic Intestinal Indigestion in Children.—The clinical picture of a child suffering from chronic indigestion is a varied one. The child may be well nourished, but more commonly it shows wasting, often in marked degree. Listlessness and a general physical and mental apathy are prominent features, and these are associated with loss of appetite, distaste for ordinary food, and often a distinct degree of anæmia. A derangement of the bowels is usually present, the bowels being constipated or loose, the motions being offensive and containing undigested foodstuffs. In rare cases the anæmia may become very pronounced, the condition becoming one of severe anæmia, the treatment of which is discussed in the section on Diseases of the Blood.

The condition arises from over-feeding or injudicious feeding of long duration. Too much tea, excess of sweets, and the too liberal indulgence in carbohydrate foods, especially bread and starchy puddings, are commonly noted causes;

in the children of gouty parents the main defect is usually a general excess of all the foodstuffs, more especially farinaceous or meat foods (see also Food Fever, p. 350). Some cases are associated with hyperchlorhydria, and in these cases treatment must be conducted along the lines laid down for that condition. Whatever the cause may be the indications for treatment can be clearly defined.

Treatment.—The whole digestive tract must get a rest, by the administration of only small quantities of the most easily digested foodstuffs given in fluid form. The benefits of this treatment are often more quickly obtained by keeping the patient in bed for a few days, and clearing out the bowel thoroughly as a preliminary measure.

The diet at the outset should consist of peptonised whey. weak beef-tea, or weak mutton, veal, and chicken soup, given in 3 to 4 ounce feeds, with not more than a finger of crisp toast. In some cases breadstuffs are better withheld till later. In twenty-four or thirty-six hours, skimmed milk, plain or peptonised, may be added to the diet, which may also include chicken jelly, meat juice, and the like. Ordinary milk, plain or peptonised, may soon be given, but the effect of it must be carefully observed both on the patient's symptoms and on the condition of the stools. If it is well tolerated it may then be fortified by the addition of white of egg, Plasmon, Protene, and Sanatogen, and by the addition of simply prepared fish, chicken, or sweetbread. Carbohydrates must be added very cautiously, beginning with a little crisp toast, rusk, or stale bread, going on to a plain milk pudding or prepared invalid food-Savory & Moore's, Benger's, or Allenbury food (p. 183). There is frequently some difficulty in the digestion of carbohydrates, and this may be overcome by the administration of Extract of malt or Maltine. As the state of digestion improves, fat is cautiously added in the form of butter, cream, and yolk of eggs.

To prevent a recurrence.—Special care must be taken with the subsequent feeding of the child. The amount of farinaceous foods and sweets must be carefully regulated, and excess in either avoided. Particular attention must be directed to the thorough mastication of the food. This is of value in two directions. It imitates the normal digestive process in the

x

mouth, and so favours a healthy gastric and intestinal digestion; and it diminishes the risk of eating to excess, Food must, therefore, be selected which promotes mastication. Beef and mutton should be given in the form of roast or boiled, and not mince meat; and the child should be encouraged to take crusts, crisp toast, hard biscuits, and other foods which require chewing.

A diet suitable for a child of seven is here given. It must be observed that the number of meals is restricted, no food is given between meals, and the carbohydrates and fats are especially reduced.

Diet.

8 A.M. : Breakfast-

Cup of milk and hot water (unsweetened), allowing 10 ounces of milk. Bit of fish : or ham or tongue.

Slice of toast, and a couple of rusks or Vienna roll and a very little butter.

12.30: Dinner-

Milk, 6 to 8 ounces diluted.

Fish, with white sauce and potato ; or

Chicken, with bread sauce or cauliflower; or

A good helping Roast mutton, gravy, and a vegetable (cabbage purée).

Pudding, milk pudding, with stewed fruit; or custard, with raw apple ; or jelly, or a meringue ; only a little sugar and cream.

Dry toast or rusks, given as much as the child requires.

4 P.M.-Milk, 10 ounces ; bread and butter, limited to 1 slice ; rusks and dry biscuit, as much as child will take. Sweet cakes to be taken very sparingly.

6.30 P.M.-Cup of soup, thickened with well-boiled sago, macaroni, vermicelli, or barley.

Slice of toast.

Gastric Catarrh-Gastritis.

		PAGE		PAGE
Gastric Catarrh-			Gastric catarrh (continued)-	
Acute gastric catarrh		322	Gastric catarrh in children	325
Chronic gastric catarrh		324		

The indigestion associated with gastric catarrh, and more particularly in its acute form, is distinguished from other forms of indigestion by the suddenness of its onset, and by the fact that a definite cause can usually be assigned for it. The most common causes are irritating or toxic

ACUTE GASTRIC CATARRH

articles of food, and excessive indulgence in alcohol. Contributory causes are defective mastication, hurried meals, and septic state of the teeth. It must be borne in mind that an acute gastritis may be an early symptom of one of the infective fevers, and a late symptom in advanced cardiac or renal disease. In some cases the catarrh spreads to the duodenum and bile-ducts, inducing jaundice, and to the small and large intestines, inducing diarrhoea.

Dietetic treatment of acute gastric catarrh.-Complete rest in bed, with the application of hot fomentations to the abdomen, will give some relief. All food should be withheld for the first twenty-four to thirty-six hours, the nourishment being restricted to the administration of 10 to 15 ounces of normal saline by the bowel every six hours. If the patient is collapsed, it may be advisable to give an ounce of whisky or brandy with each saline injection. Thirst may be relieved by the administration of teaspoonful sips of hot water, or, if preferred, the patient may be given ice to suck. After thirty-six hours, milk is given in 4 to 6 ounce doses, diluted one-third with lime-water or barley-water; I to 11/2 pints may be given in the first twenty-four hours. Milk should be gradually increased by lessening the amount of dilution, and the addition of albumin water, whey, and rawbeef juice. On the third or fourth day, an addition to the food of arrowroot (thoroughly well boiled) or invalid food. crisp toast, or rusks may be made. After this, some of the milk may be used for making into blancmange, or added to an egg, forming a custard, a good meat tea (p. 75) or clear soup, and an egg, lightly boiled or scrambled-i.e., about the fourth or fifth day the diet may be as follows :---

8 A.M.-

I cup of milk, flavoured with tea.

Crisp toast, half-slice.

10.30 A.M.—Cup of clear consommé and toast. 1 P.M.—

I lightly-boiled egg, with toast.

6 ounces milk.

4 P.M.-

A cup of tea, flavoured with milk. Crisp biscuit.

7 P.M.-Blancmange or custard (baked).

9.30 P.M.-Cup of chicken tea.

The diet is gradually increased by the addition of bread, eggs, fish, and chicken, and in favourable cases the patient may, at the end of ten days, be taking a full convalescent diet (p. 295). In cases where the acute gastritis has supervened on a chronic catarrh, the progress may be slower, as there is usually in these cases some slight dilatation of the stomach, with corresponding weakness in the digestive secretions (see Chronic Gastritis).

Dietetic treatment of chronic gastric catarrh.—Chronic gastric catarrh may be primary, when it results from longcontinued excesses in eating and drinking, aggravated usually by hurried and irregular meals, and by septic state of the teeth; it may be secondary, as in advanced heart disease, chronic renal disease, cirrhosis of the liver, and hyperchlorhydia. In the latter group the treatment has to be more particularly directed to the primary disease.

Complete rest in bed for some days is advisable, and a diet of the blandest form is indicated. This should be an exclusive milk diet; about 2 pints of milk, diluted one-third with barley-water, may form the sole food for the first fortyeight hours. In view of the enfeebled state of the gastric secretions, often associated with vomiting, it is sometimes advisable to give the milk peptonised. In cases where the plain milk is for any reason impossible, koumiss, Kephir, or whey may be substituted. Buttermilk is a useful addition to this diet, and should be given in 10-ounce doses twice daily. The diet should be kept fluid until the patient is able to take about 2 pints of milk, or its equivalent, without discomfort. The diet is then added to very cautiously. The digestion is enfeebled, so that the addition of carbohydrates is very apt to cause flatulence. They are best given in the form of a predigested foodstuff, e.g., Benger's or Allenbury. Only easily digested proteins should be given, e.g., white of egg, meat juice, Plasmon, and Somatose. These may be arranged in the following way :--

8.30 A.M.—Milk, 8 ounces, with Plasmon.
11 A.M.—Milk bovril (p. 36), or Allenbury.
1.30 P.M.—
Veal jelly and dry toast ; or

Curds and cream.

CHRONIC GASTRIC CATARRH

4 P.M.-Milk, 8 ounces, with Plasmon. 7 P.M.-Benger's food.

9 P.M.-Milk, with white of egg.

Later, more egg, fish, chicken, underdone meat, butter and toast, and peptonised cocoa may be added. The diet must be kept exceedingly simple, and it is necessary to forbid sugar, spiced condiments, alcohol. Tea and coffee can only be permitted if used as flavouring agents.

8 A.M.-

Peptonised cocoa and milk.

Toast and butter, or stale crisp roll.

II A.M.-Cup of clear consommé or a meat tea, and 1 ounce of prepared Plasmon (p. 159).

I.30 P.M.-

Small cup of chicken or fish soup.

Fish, chicken, tripe, sweetbread, with one well-cooked vegetable. Stewed apples.

4 P.M.-

Cup of milk tea.

Dry sponge cake or biscuit.

7 P.M.-

Steamed fish, or scrambled egg, or chicken soufflé. Toast and butter. Small cup of hot milk.

9.30 P.M.-Consommé or beef-tea,

The diet should be maintained for some weeks along the lines laid down. Thereafter a gradual return to ordinary diet may be effected. Alcohol in all its forms must be avoided, and the patient must realise the necessity of keeping to a simple ordinary diet, avoiding rich dishes, condiments, excess of tea or coffee, and other stimulating foods.

Acute gastric irritation in children.-This condition is usually associated with some gastric catarrh. It arises from an error in diet, and more especially from too many sweets, unripe fruit, or a general excess of foodstuffs. It is important to note that the children of gouty stock are especially liable to attacks of gastric catarrh from chill.

The treatment is simple. All food should be withheld for twelve to twenty-four hours, during which thirst may be allayed by sipping hot water. A dose of castor oil or other aperient should be given at the outset. In older children,

where there is a distinct history of the recent ingestion of unwholesome food, an emetic may be useful. After twelve to twenty-four hours' starvation, a little weak beef-tea, or chicken, mutton, or veal soup may be given, with a thin wafer of toast. If this is well borne, milk in diluted form may be added to the dietary, not more than 2 to 3 ounces being given at a time. The lighter forms of milk pudding and a little fish or chicken can soon be given, the recovery of the patient being usually a rapid one.

In cases of gastric catarrh which develop after a chill, the recovery may be more slow (see also Food Fever, p. 350). This may necessitate a day or two in bed, and the use of peptonised milk, albumin water, and the weaker beef-teas. In these patients a preliminary starvation cure for twentyfour hours is usually advantageous. In the rare cases in which the child is prostrate from excessive vomiting, stimulants may be advisable, champagne being probably the most useful form, given in doses of $\frac{1}{2}$ to I ounce, according to the age of the child.

Hyperchlorhydria.

			PAGE		PAGE
Introduction			. 326	Treatment-	
Symptoms			. 327	(a) Rich protein diet	. 328
				(b) Milk and carbohydrate di	ctary 329

Hyperacidity or Hyperchlorhydria.—Probably the commonest form of indigestion is that associated with and dependent on a hyperacidity of gastric juice (hyperchlorhydria). This condition occurs most commonly in young adults, especially men; some marked examples are met with in schoolboys. In its later stages it is associated with other pathological conditions, such as (1) slight dilatation of the stomach; (2) gastric catarrh, with excessive secretion of mucus; and (3) spasm of the pyloric end of the stomach, of an intermittent character. It is not infrequently associated with a gastric or duodenal ulcer. The symptoms produced by hyperacidity are burning pains in the region of the stomach, heartburn, flatulence, eructation of acid food,

HYPERCHLORHYDRIA

and, as a rule, constipation. The pain has characteristic features. It occurs from one and a half to two hours after food; it is relieved by food—hence the term hunger pain and also by the administration of alkali, *e.g.* bicarbonate of soda or carbonate of magnesia; and, further, the pain develops after a meal of easily digested food as quickly as it does after a heavy meal. Another feature of the pain, in bad cases, is its liability to occur during the night, some hours after the last meal. In these cases the pain may be of a very severe, paroxysmal character, closely resembling the pain of biliary colic.

The cause of this condition is unknown. It is believed that it may arise from long-continued errors in diet, especially the excessive use of protein food, hurried, irregular meals, imperfect mastication, injudicious use of stimulants and tobacco—more particularly in constipated subjects.

Treatment.—Complete rest in bed for one or two weeks or more is an important factor in treatment. Under its influence the gastric pains may greatly diminish, and the general condition of the patient improve. The bowels should be freely opened by a dose of calomel, followed by a morning saline of strength sufficient to clear the bowels out thoroughly. An occasional saline is also of value in the later treatment. In some cases associated with dilatation of the stomach much benefit is obtained from washing out the stomach nightly. Attention to the toilet of the mouth and thorough mastication are important factors in treatment.

The chief principle in the dietetic treatment is the use of such articles of food as combine most readily with the excess of acid. Protein foods meet this requirement. Milk, eggs, and meat should bulk largely in the dietary. It is sometimes contended, on the supposition that excessive use of protein has been responsible for inducing the disease, that it is inadvisable to continue a regime which, while relieving the symptoms, perpetuates the disease; and the supporters of this view recommend a diet less rich in protein, one containing farinaceous foods suitably combined with protein. This objection is really more theoretical than practical;

and, in general, it may be said that a diet relatively rich in protein is pre-eminently the diet for this disease. Large doses of alkalis, *e.g.*, bicarbonate of soda or carbonate of magnesia, given in 30 to 40 grain doses about two hours after food, neutralise the hyperacid state of the gastric secretion, and are a valuable adjunct in treatment.

Fats tend to lessen the acidity of the gastric contents, and are therefore to be commended; they are best given in the form of butter and cream. Milk is valuable, in virtue of its being an efficient acid neutraliser; it is best given with the addition of lime-water, in proportion of one part lime-water and four parts milk. Foods rich in carbohydrates are to be taken sparingly, because free acid appears in the stomach soon after their administration, which interferes with the normal conversion of the starch under the influence of the saliva. The addition of a liquid extract of malt to the food aids the digestion in these cases, and sometimes has a remarkable effect in at once relieving the pain.

The most suitable vegetables are spinach and cabbage, flower of cauliflower, asparagus, stewed onions, vegetable marrow; and potatoes, peas, carrots, turnips may usually be given in moderation in the form of purées. The amount of salt taken in the diet should be restricted, since there is reason to believe that the addition of much sodium chloride favours the formation of hydrogen chloride (hydrochloric acid) in the gastric secretion.

The following dietaries are given as the most appropriate for the treatment. No. I., a rich protein diet, is the one to be most commended; No. II., a less rich protein diet, in which the farinaceous foods are combined with proteins, has advantages in certain cases where the previous history of the patient points clearly to the long-continued excessive use of protein foods as a causal factor in the disease.

It will be observed that in both of these diets simplicity is aimed at, cutting off or restricting the amount of stimulating articles of diet, such as tea, coffee, alcohol, mustard, pepper, and vinegar; soups are not allowed because of their bulk, and, in the main, their poor nutritious value; pastry and savouries are forbidden.

HYPERCHLORHYDRIA

DIET I.

Rich Protein Diet.

Breakfast-

Milk, flavoured with tea.

Two eggs, or steamed fish, or slice of cold tongue, or slice of boiled bacon; one slice toast.

II A.M.—Milk, $\frac{1}{2}$ pint ; or Hoff's malt extract (Homax) ; a biscuit. Lunch—

Steak or mutton chop (grilled), or roast chicken; cauliflower or stewed onions; slice of toast.

4.30 P.M .- Tea made with milk, and a little cream.

7 P.M.—Alternative diets { Fish and chicken ; meat and cheese savoury ; meat and entrée.

9.30 P.M.-Glass of milk.

DIET II.

Milk and Carbohydrate Diet.

8.30 A.M.-

Coffee or cocoa, with plenty of milk. Bread, toast, roll, or rusk. Butter, honey, jam, or marmalade.

II A.M.-Milk, and one egg beaten up.

I.30 P.M.-

Meat, fish, chicken, game, sweetbread; no vegetable. Pudding—milk pudding, or stewed fruit or jelly. Cheese, biscuit, and butter.

4 P.M.-Milk tea, and one rusk or biscuit.

7.30 P.M.-

Small bowl of clear consommé (p. 271). Fish or meat, one vegetable, potato, spinach. Pudding—jelly, custard, blancmange. Cheese, biscuits, and butter ; light cheese savoury.

9.30 P.M.-Milk diluted, in all half a pint.

In persistent cases of long standing, when the general nutrition of the patient is below par on account of his or her attempts to correct the condition by adopting a semistarvation diet, it is advisable to put the patient to bed for ten to fourteen days, and for the first week give an exclusive milk diet—2 to 4 pints of milk daily. A daily dose of Carlsbad salts given on an empty stomach the first thing in the

morning, should also be given. In the second week the diet may be extented by the gradual addition of eggs and malted farinaceous foods, milk still forming the staple of the dietary.

Gastric Ulcer.

	1	PAGE					1	PAGE	
Different stages at which seen		330	Lenhartz system					335	
Diet after hæmatemesis		331	Gastrorhexis.					337	
Convalescent diet		334	Chronic ulcer	of	stoma	ch	or		
Other systems of dietetic	treat-		duodenum					337	
ment	•	335	Post-operative di	etetic	trea:1	nent		338	

In typical cases the diagnosis of a gastric ulcer is easy. Typical cases are those in which hæmatemesis has occurred as a sequel to symptoms of acute or chronic indigestion, which may have been of months or years duration. Atypical cases, however, are common, and in this the diagnosis is often a matter of difficulty. Some of the patients in both groups have to seek relief ultimately at the hands of the surgeon. Medical treatment is sufficient in the majority of cases, and in the medical treatment the most important factor is the diet. The dietetic treatment will necessarily vary with the actual condition of the patient when first seen. Thus, the patient may be seen immediately after hæmatemesis, her condition being one of prostration and collapse; or she may be seen some days or even weeks after the bleeding, by which time the ulcer may have largely healed, and the general condition of the patient is greatly improved. In other cases the patient only comes under observation for chronic symptoms, the condition pointing more or less clearly to a chronic ulcer, the treatment of which is primarily surgical. Yet, again, the condition may be one in which the practitioner is only justified in suspecting the existence of an ulcer, the treatment of the case being, however, essentially the same as for gastric ulcer. Lastly, the case may come under observation for the sequelæ of old ulcerations, adhesions in the neighbourhood of the pylorus. with possibly some pyloric narrowing. In the last-mentioned group the symptoms are mainly those of gastric ulcer, and this treatment, as a rule, is surgical rather than medical.

The general principles of dietetic treatment in these cases will now be discussed.

Dietetic treatment of gastric ulcer after hæmatemesis.-The principle underlying the treatment of a case of hæmatemesis from gastric ulcer is to give the stomach rest. This should be as complete as possible. The patient is kept in bed. absolutely recumbent. If there is the least doubt about the bowels being open, an enema of soap and water should be given, and if necessary repeated, so as to thoroughly clean out the bowel. No food is given by the mouth for the first three or four days, during this period the patient is fed by the bowel. Rectal feeding, if it is to be continued for days or longer, requires great care and attention to details. The food given may be in the form of home-made preparations, consisting of peptonised gruels, and meat teas, eggs, milk, and brandy, or injections of normal saline solution containing I ounce of dextrose in IO ounces of fluid. The nourishment should not be given oftener than six-hourly, even when nothing is being taken by the mouth. Preference should always be given to foods made at home, rather than the so-called nutrient suppositories. (For fuller details on Rectal Alimentation, see p. 221.) If great thirst is complained of, an injection of 10 to 20 ounces of normal saline is given by the bowel; and in cases where the hæmorrhage has been very severe, and the state of the patient is one of great prostration, an intravenous injection of saline may be administered. It is probably better not to allow the patient small pieces of ice to suck, as the swallowing of the saliva induces slight peristalsis of the stomach, which may interfere with the natural healing powers of the ulcer. The dry, uncomfortable condition of the mouth may be alleviated by moistening the lips, gums, and tongue with hot water, provided there is no recurrence of the hæmorrhage. On the third or fourth day a little food may be given by the mouth. To begin with, a tablespoonful of milk diluted by one-third or one-half with barley-water or lime-water may be administered. If necessary this should be peptonised, but as a rule this is unnecessary. If the result is satisfactory, and no pain or sickness is set up by it, this may be repeated every two hours. The main

nourishment of the patient is still, however, derived from the rectal feeding. The amount of food given by the mouth is added to daily. On the fifth or sixth day after the hæmorrhage the patient may in favourable cases be taking from I to $I\frac{1}{2}$ pints of milk, diluted one-third, in the twenty-four hours, this being given in small doses every two hours. The following gives in tabular form the dietary after hæmatemesis, the stomach having had complete rest for the first three or four days.

Feeding by Mouth.	Dilution.	Quantity per feed.	Time interval.	Number of feeds. 24 hours.	Quantity in 24 hours of mixture.	Rectal injections.		
	Pints.		Hourly.		Pints.			
ist day, {	Milk I Barley-water I	} 2	2	9	I	As above.		
2nd day, {	Milk I Barley-water I	} 3	21/2	9	11	***		
temperature {		} 5	3	6	$I\frac{1}{2}$	Reduce.		
4th day $\left\{ \begin{array}{c} \end{array} \right.$	Milk 2 Water I	} 6	3	6	2	Reduce.		
5th day $\left\{ \right.$	Milk 3 Water 1	} 6	3	6	2 {	Continue as 4th day.		
8th day $\left\{ \right.$	Milk · · · 4 Water · · I	} 6	3	6	2 {	Continue as 4th day.		

Dietary in Hæmatemesis from Gastric Ulcer.

Pain and vomiting are the guides to treatment. If either of these recur, it is an indication to reduce the diet, and subsequently to increase it more slowly. If the progress is in all respects satisfactory, the milk may be gradually strengthened by the addition of Plasmon, Casein, Protene, or Sanatogen the first named being probably the most valuable—I to 2 teaspoonfuls of Plasmon being stirred into a paste with I to 2 ounces of tepid water, which is then added to the milk. This may be given three times in the twenty-four hours. Towards the end of the second week the patient is now taking about 2 pints of milk with half an ounce of Plasmon or other protein food in the twenty-four hours, and at this stage a cup of milk,

GASTRIC ULCER

beef-tea, a little chicken jelly, or raw-meat juice may be given twice daily for a change. It is now possible to abandon the rectal feeding, and gradually increase the nourishment given by the mouth. This is done by the addition of Benger's food, cornflour, arrowroot, or breadcrumbs and milk specially prepared (p. 439). At the end of the third week of mouth administration, beef-tea, meat extracts, white of egg, and such preparations as Wyeth's meat juice or Brand's essence may be utilised. The lighter forms of milk pudding may also be given. These should be given tentatively; a recurrence of pain or discomfort after administration indicates the necessity of still withholding protein in these forms. At this stage the daily diet would comprise 2 to 3 pints of milk, diluted one-third, the white of one or two eggs, some chicken jelly, and a beef-tea preparation. In the fourth week, eggs, fish, and chicken may be gradually added to the diet, which may be farther increased by the addition of soups and a little vegetable. If the addition of fish or chicken leads to a recurrence of the abdominal pain, these should be further deferred, and the regime in use in the third week should be continued. There is, however, very seldom any difficulty with fish and chicken diet at this stage, provided these are given in the most suitable forms.

The diet suited to the different periods may be given in the following tabular form :---

Diet at end of first week of oral feeding.

Two pints of milk, diluted, one part in six, given in 6 ounces supplied every three hours, six meals daily. This is an insufficient diet, and requires to be supplemented with one rectal meal daily.

Diet during second week.

During the second week of oral feeding one of two courses may be adopted—either cautiously increase by the addition of a simple nutritious protein dietary of eggs and meat extracts, or keep the patient on milk and carbohydrates. If there is hyperacidity, the former is probably the better plan.

Protein and Milk.

- 7 A.M.—Milk, 6 ounces, slightly diluted.
- 8.30 A.M.—Milk and beaten-up egg, 8 ounces.
- II A.M.—Beef juice, ½ ounce (p. 78).
- I P.M.—Milk bovril, 6 ounces (p. 164).
- 4 P.M.-Custard, 8 ounces.
- 7 P.M.-Junket and cream.
- 10 P.M.-Beef-tea, with toast.

Carbohydrate and Milk.

- 7 A.M.—Milk, 6 ounces, and 3 teaspoonfuls Plasmon, diluted.
- 8.30 A.M.—Benger's food with milk, 6 ounces ; thin slice of bread.
- 12 A.M.—Milk with Plasmon, and cocoa for flavour; bread and butter.
- 4 P.M.—Arrowroot boiled with milk and cream; milk (diluted), 6 ounces.
- 8 P.M.—Benger's food and milk (diluted), and I ounce prepared Plasmon, or junket and cream.
- 10 P.M.—Milk (diluted); bread and butter.

Diet towards end of the third week.

7 A.M.-Milk, with biscuit, 10 ounces.

9 A.M.-

Cocoa made with milk, 8 ounces.

Bread and butter-toast and butter.

I P.M.-

- Soup from a vegetable stock, thickened with milk and cream, 8 ounces; or a weak meat broth, all the vegetables carefully strained.
- Light milk pudding or custard, or blancmange.

Milk to drink, 8 ounces.

- 4 P.M.-Milk, 8 ounces, flavoured with freshly made weak tea; a little cream, sponge biscuit, or rusk.
- 7 P.M -

Soup, as under the I o'clock meal ; or a boiled or scrambled egg.

Pudding-a custard, junket, or well-made milk pudding (p. 297).

IO P.M.-Milk, 8 ounces, with Horlick's malted milk, sponge biscuit, or rusk.

This diet may with advantage be maintained for a week or longer, if there is the slightest pain or discomfort with the food. In the majority of cases the following convalescent diet may be given in the fourth week :—

Convalescent diet.

Breakfast-

Milk, 8 ounces, flavoured with tea, coffee, or cocoa. Bread and butter, or toast, or rusk.

- Egg (boiled, poached, or scrambled).
- 11 A.M.—Milk, 8 to 10 ounces, or milk with Horlick's malted milk, and a biscuit.

Lunch-

Entrées, oysters, fish (steamed or plain boiled); or soufflé, or creams; or

Chicken or game soufflé, or cream; tripe, or sweetbread; one vegetable, potato (mashed), cauliflower, etc.

Milk pudding or custard, or a light savoury made with eggs. Milk, 8 ounces ; dry toast.

4.30 P.M.-Freshly made tea, with milk and a biscuit.

Dinner-

A light soup—consommé, strained mutton broth, or chicken soup; or vegetable stock thickened with milk or cream.

A meat course, as under Lunch, with one vegetable.

Milk pudding, with cream.

9.30 P.M.-Benger's food, with milk.

According to some physicians the rate of increase in the above diet sheets is unduly quick. These would aim at giving the diet allowed at end of fourth week not sooner than the end of the sixth week. Such a slow rate of increase is not as a rule necessary, and the rate of increase indicated in the diet list will be found generally applicable.

Other systems of dietetic treatment.- In 1901 Lenhartz advocated a system of feeding for gastric ulcer based on a radically different principle. He contends that the use of rectal feeding and an exclusive milk diet does not give the stomach the rest that the advocates of these measures claim for them, and that it is better to use a food rich in protein. so as to neutralise the excess of acid that is frequently present in these cases. He recommended immediate feeding and a rapid daily increase of food. For the first week the diet is taken from eggs, milk, and a little sugar; in the second week, chopped meat, milk rice, butter, raw ham and zwieback are added; and at the end of fourteen days the patients are taking a highly nutritive diet, with a caloric value of over 3000 calories. On the first day, 8 to 10 ounces of iced milk with two beaten eggs are given in spoonful doses; on the third day, 20 ounces of milk and four eggs, and 20 grammes¹ of sugar beaten up in the eggs ; on the sixth day. six eggs, 30 grammes of sugar, and 11 to 2 pints of milk, with raw chopped meat from the dietary. On the eighth day the diet is increased to eight eggs, 40 grammes of sugar, 2 to $2\frac{1}{2}$ pints of milk, raw chopped meat, one piece of zwieback,

¹ I ounce avoirdupois = 28.35 grammes.

and milk rice. The amount of food is gradually increased in the second week, until on the fourteenth day the patient is taking eight eggs, 50 grammes of sugar, $2\frac{1}{2}$ pints of milk, raw chopped meat, milk rice, zwieback, and in addition some raw ham and butter. According to this dietary, the food given on the first, eighth, and fourteenth days after the hæmatemesis is as follows:—

Lenhartz diet-First day (all food iced).

7 A.M.-Milk and Vichy, equal parts, 21 ounces.

9 A.M.-Milk and Vichy, and half egg (beaten), 2 ounces.

II A.M.-Milk and Vichy, 22 ounces.

I P.M.-Milk and albumin water (I egg), 22 ounces.

3 P.M .- Milk and Vichy, 21 ounces.

5 P.M.-Milk and Vichy, 21 ounces.

9 P.M.-Milk and Vichy and half egg, 21 ounces.

Lenhartz diet-Eighth day.

7 A.M.-Milk, with 2 eggs beaten up, 8 ounces (sweetened).

9 A.M.-Milk (8 ounces), lightly boiled egg, and toast.

II A.M.-Custard (with I egg, IO ounces milk, and sugar).

I P.M.-Raw-beef (scraped) sandwiches ; 8 ounces milk.

3 P.M.-Benger's food, with milk (8 ounces).

5 P.M.-Custard, 8 ounces.

7 P.M.-Light farinaceous pudding, with milk.

9 P.M.-Raw-beef sandwich and milk.

Lenhartz-Full convalescent diet (Fourteenth day).

Have to supply 8 eggs (4 cooked, 4 beaten-up raw), sugar, milk (4 to 5 pints), raw beef, milk with a cercal, bread, meat, butter, made up as follows :—

7 A.M.—Milk (1 ounce), with eggs, beaten up. 9 A.M.—

Milk-flavoured tea, cocoa, coffee.

Ham, tongue, or eggs ; bread and butter.

II A.M.—Raw-meat sandwiches, with milk (I ounce). I P.M.—

Milk soup, thickened with egg and cream.

Eggs in form of panada, soufflé, omelet, savoury.

Fish or chicken (made as cream, soufflé, or quenelles).

Milk pudding, custard, blancmange-all made with eggs and milk and sugar.

Milk to drink.

4 P.M.-Milk (I ounce), sweet biscuit or sponge cake.

7 P.M.-Same as Dinner.

10.30 P.M.-Milk, with beaten-up egg.

GASTRORHEXIS

The author of this treatment claims, from observation of a large number of cases, that the results are equally satisfactory, and more speedily attained than by the system of graduated feeding which is in general use. The writer has had no practical experience of this specially liberal regime, but in a slightly modified form it has given excellent results in some cases.

Gastrorhexis .- It is convenient here to refer to the dietetic treatment of cases of hæmorrhage from the stomach, unassociated with the presence of an ulcer. This occurs especially in young women, the bleeding being due to a small erosion in one of the capillaries of the gastric mucous membrane. The bleeding is usually small in amount, but may be considerable, the condition then being almost indistinguishable from that of gastric ulcer. The absence of defined localised abdominal pain and of antecedent symptoms of indigestion in gastrorhexis are of value in the diagnosis. Further, gastrorhexis is more prone to occur at or about the menstrual period, when the bleeding may be vicarious in character. The dietetic treatment of the two diseases is different; whereas in gastric ulcer it is, as a rule, advisable to increase the diet slowly after the manner already indicated, in gastrorhexis the diet can be increased rapidly, the patient being able to take at the end of ten days to a fortnight the same diet as is recommended for a case of gastric ulcer at the end of the fifth week.

Chronic Ulcer of the Stomach or Duodenum.

The diagnosis of a chronic gastric or duodenal ulcer is often a very difficult matter. In some cases the symptoms, physical signs, and past history of the patient point conclusively to the existence of an ulcer, and in these circumstances the treatment is essentially surgical. In many cases, however, it is by no means easy to say whether the condition is due to a gastric ulcer or to a so-called functional derangement of the stomach (hyperchlorhydria), and in the latter case the dietetic treatment is of very great importance. If medical and dietetic means fail, reliable evidence is thereby afforded of the condition being one calling for operative treatment. Operative means (gastro-enterostomy) gives immediate and usually per-

¥

manent relief. It is very striking to observe after a case of chronic ulcer has been treated for weeks or even months with all kinds of light dietaries with little or no success, the immediate and as a rule permanent relief which follows the operation of gastro-enterostomy. In this connection reference may be made to the post-operative dietetic treatment of these cases.

Post-operative dietetic treatment of chronic gastric ulcer .-For the first twenty-four hours all food is withheld, the nourishment being restricted to the administration of 10 to 12 ounces of normal saline per rectum every four hours. On the second day milk is administered, diluted one-half or one-third with water or barley-water, and as much as one pint may be given in the twenty-four hours, with 6 to 8 ounces of beef-tea. On the third day the amount of milk and beef-tea can usually be doubled, and a couple of eggs may be added to the dietary. Various invalid foods (like Benger's, Allenbury) can be made use of if desired, and also proprietary meat preparations. A dose of calomel followed by a morning saline should be given on the third night. On the fourth day a slice of bread and a light milk pudding can be added, and on the following day a little porridge and small amount of chicken or fish soufflé may be given once or twice in the course of the twenty-four hours. In tabular form this dietary is as follows :---

Chronic ulceration of stomach, post-operative diet.

1st day.—Milk diluted (1 and 1) with lime-water or barley-water; give 1 ounce every hour=24 ounces=12 ounces milk.

2nd day.—Milk diluted (4 to 1) as above—5 ounces every two hours nine meals, 45 ounces = $1\frac{3}{4}$ pints milk.

3rd day.—Same dilution as second day; add to every second feed, small quantity of carbohydrate—arrowroot, Benger's, Allenbury.

At the end of a week a full carbohydrate diet may be reached (p. 334). By the end of the second week, fish and chicken (pounded) and eggs may be given.

By the end of three weeks the full convalescent gastric ulcer diet can be taken, and this should be maintained for some months after the operation, as follows :—

Breakfast—Porridge and milk, and bread and butter, and cup of tea. *Dinner*—Clear soup, fish or chicken, and one vegetable.

Milk pudding or stewed fruit.

Tea-Tea and bread and butter, with cake.

Supper-Fish or chicken, or milk and bread and butter.

DILATATION OF STOMACH

Dilated Stomach.

				1.40.0		LUCE
Introduction				338	Dietaries-	
General points	in n	nanag	ement	339	(a) In severe cases, at rest	341
Principles of di	ieteti	c trea	tment	339	(b) In less severe cases .	342

The treatment of dilated stomach varies according to the cause. The dilatation may be the result of obstruction at the pyloric end of the stomach—*obstructive form*—which is most commonly due to malignant disease, simple ulceration, or chronic inflammation with adhesions in and around the pylorus; or there may be dilatation with little or no pyloric obstruction—*non-obstructive form*—which may result from (a) a primary defect in the stomach itself, e.g. hyperchlorhydria, or (b) from some general constitutional weakness, such as neurasthenia, anæmia, tuberculosis, or other debilitating illness.

Dilatation of obstructive origin.—The treatment is here mainly surgical. If the cause of the obstruction cannot be removed, the dietetic treatment of the dilatation must be conducted along the lines to be hereafter indicated (p. 341).

Dilatation of non-obstructive origin.—We have in the first place to keep in view the fact that the dilatation may be the result of a primary disorder of the stomach, or it may be merely an expression of the general want of muscular tone present in any debilitating illness.

The primary disorder of the stomach is most commonly of the nature of a chronic gastric catarrh resulting from excessive eating and drinking, and more especially from the injudicious use of alcoholic drinks; another common cause is hyperchlorhydria, which is frequently associated with a lesser degree of dilatation. Of the general diseases which induce dilatation of the stomach in varying degree, special mention should be made of neurasthenia, severe anæmia, tuberculosis, and advanced renal disease; in these conditions the diet is adapted to the general disease; it is not as a rule necessary to pay special attention to the stomach itself.

Before considering the dietetic treatment, reference may be made to other points in treatment which bear directly on the question of food and its digestion. Complete rest in bed

for two to three weeks is essential at the outset of treatment A septic state of the teeth is often an in severe cases. important predisposing cause, and sometimes an exciting cause of the gastric catarrh which has led to the dilatation ; it is therefore essential that the teeth should be thoroughly attended to. An atonic condition of the bowel with constipation is a frequent complication of dilated stomach, and among the measures adopted to relieve this, special mention should be made of massage and physical exercises specially adapted to strengthen the tone of the abdominal muscles. Mild counter-irritation, by means of mustard plaster or small blisters, is often of great value. If there is evidence of an unusually septic state of the intestinal contents, as shown by marked fector of the stools, this should so far as possible be corrected by the judicious use of agents which modify this, more especially the various preparations of lactic acid bacilli (p. 540). And, lastly, the use of lavage-washing out the stomach each night or every alternate night for a week or two, or it may be longer, is often of the greatest service in treatment. The removal by lavage of the numerous toxic fermentation products which accumulate in a dilated stomach leaves the mucous membrane in a healthier condition, and gives an impetus to a more satisfactory digestion of foodstuffs.

General principles in dietetic treatment.—The general principles of treatment are quite clearly defined. We must give the maximum of rest possible to the damaged organ. We must give the stomach as much rest as possible consistent with giving an amount of nourishment adequate to the patient's condition. This must be done by reducing the total bulk of food, by diminishing the amount of solids in the dietary, and giving the food in concentrated form. For the same reason the liquids must be restricted, as they mechanically distend the stomach and over-dilute the gastric juice. In cases of moderate severity, not more than from 20 to 30 ounces of fluid should be taken in the twenty-four hours. All effervescing beverages should be avoided; and stimulants are as a rule contra-indicated.

At the outset, in very marked cases it may be advisable to give no fluid by the mouth, but relieve thirst by ice, and supply the requisite amount of fluid to the tissues by rectal

injection of normal saline. Foods have to be of the unfermentable variety. Farinaceous foods are therefore given in very restricted amounts, proteins forming the chief basis of the dietary. In this connection it is important to bear in mind that Lactose is an unfermentable sugar, and advantage may be taken of this to supply carbohydrate in this form. Vegetables which are not readily converted into a semi-fluid or pultaceous form in the stomach should not be allowed; and as green vegetables come under this category their use has to be carefully restricted, and special precaution taken with regard to the cooking and the form in which they are presented. No stimulants should be given, such as alcohol, tea, coffee, spices, and condiments. Starchy foods should also be avoided. The meals should be small in amount and frequently administered, and in severe cases a complete hour's rest after meals should be enjoined. In the obstructive forms of dilatation which are not amenable to surgical treatment, peptonised and pancreatised foods are of special value (p. 171). Two illustrative dietaries are appended, suitable for a severe case under complete rest and a less severe case respectively.

Diet in dilated stomach—severe form.—In severe cases a complete rest for the stomach for forty-eight hours is advisable, rectal saline injections being administered.

A milk diet is not suitable—a dry diet is advisable so as to reduce the bulk, the fluid being restricted to 20 to 30 ounces of fluid by the mouth in twenty-four hours. To quench thirst, rectal injection of salines may be commended.

Food should be taken hot; meals should be small and frequent. All the nourishment given should be of the highest nutritive value, and the more easily digested the better. It must be slowly masticated, to allow of oral digestion to proceed as far as possible. Meat should take the form of underdone steak, chop, or roast, sweetbreads, oysters; green vegetables are bulky, and not as a rule suitable.

Rest for an hour after the three large meals is a useful measure.

Outline of Treatment-I. Mainly Protein diet.

8 A.M.-

Milk or peptonised-milk cocoa, 5 ounces, not more. Fish (steamed), or boiled egg ; toast and butter. 10.30 A.M.-

Sandwiches made of Plasmon and raw meat, $\frac{1}{4}$ lb. Milk, 5 ounces.

I P.M.-

Sweetbreads cooked with cream; or Chicken cream, or soufflé; or Oysters, or raw-meat mince, $\frac{1}{2}$ lb. Toast and butter.

Milk, 5 ounces.

4 P.M.-

Raw-meat soup, 5 ounces, containing $\frac{1}{4}$ lb. of raw meat scraped; or Savoury custard (p. 49).

7 P.M.-

Fish (steamed); soufflé, pudding, or cream; or Egg and cheese custard (milk, 5 ounces); or Cheese soufflé.

9.30 P.M.-

Veal or chicken jelly (p. 165), with Plasmon added ; or Allenbury food and milk, 5 ounces, with Plasmon.

As the condition of dilatation improves, chicken, mutton, game may be allowed, all being well masticated, also blancmanges, jellies, and cream, potato purée, and vegetable soufflés.

The carbohydrates must be introduced with great caution, the predigested ones coming first (p. 183).

In some cases where the power of digesting proteins is diminished, the carbohydrates may have to form a larger portion of the diet, notwithstanding the flatulence they may induce, as follows :---

II. Mainly Carbohydrate diet.

8 A.M.-Milk, 5 ounces; toast and butter.

Gruel with cream and Plasmon, and Malt extract (p. 181). 10.30 A.M.—Milk, 5 ounces, and 1 egg (scrambled) and toast. 1 P.M.—

Milk, 5 ounces ; custard, flavoured with Bovril, cheese, or sugar ; or Raw-beef juice mince, $\frac{1}{2}$ lb., and slice of toast.

4.30 P.M.—Milk, 5 ounces, with Plasmon, flavoured with peptonised cocoa. 7.30 P.M.—Allenbury food and milk, 5 ounces.

9 P.M.-Beef-tea or chicken tea, 5 ounces, thickened with egg or cream.

Somatose, Carnrick's peptonoids, Fairchild's panopeptone, Denaeyer's albumose-peptone mixture, may be used in the place of some of the milk.

Diet in dilated stomach-less severe form-patient going about.-The meals to be eaten slowly, and the patient to rest for fully one hour after breakfast, lunch, and dinner, etc.

CANCER OF THE STOMACH

8 A.M.-

Milk or milk cocoa, 5 ounces. Toast and butter, one and a half slices. Egg or fish, or crisply fried bacon.

10.30 A.M.-

Milk with Plasmon, 5 ounces. Panopeptone, 1 tablespoonful ; rusk or dry biscuit ; or Raw-meat sandwich.

I P.M.-

Milk, 5 ounces, with a slice of toast and butter, and a two-course dinner, from the following :---

Fish.	Chicken.
Blancmange.	Fruit purée with cream.

Raw-beef juice. Savoury custard, or Vegetable purée.

4 P.M.-Egg beaten up in 5 ounces milk.

7 P.M.-Same as I o'clock Lunch.

9.30 P.M.-Cup of soup thickened with egg or Plasmon.

In convalescence the diet should be largely dry, little fluid being given with meals. The meals should be fairly concentrated, thoroughly masticated, and slowly eaten. Farinaceous foodstuffs should be very cautiously added to the dietary.

With obstructive conditions any dietetic treatment is only a preliminary to operative treatment.

The carbohydrate should be given as Lactose, adding I tablespoonful of milk sugar in 8 ounces of milk. Peptonised and pancreatised foods are of the greatest value, especially Peptonised milk, Panopeptone, Brand's peptonised jelly, Benger's beef jelly (peptonised), Valentine's meat juice (see Predigested Foods, p. 176).

Cancer of the Stomach.

In inoperable cases of cancer of the stomach the treatment is purely palliative. There is usually associated some degree of gastric catarrh, or dilatation of the stomach, which increases the difficulties in the dietetic treatment. In cases accompanied with hæmorhage, the dietetic treatment must be conducted along the lines laid down for gastric ulcer. In other cases, we aim at giving the most nourishing diet that is tolerated by the patient's enfeebled digestive capacity. The diet must be simple and nutritious, and should be given in small quantities at short intervals. Milk, chicken

DISEASES OF THE STOMACH

tea, meat broths, may be largely used; tea, coffee, and buttermilk are useful as accessory articles of diet. The more easily digested forms of meat foods, such as sweetbread, tripe, chicken, and the lighter forms of fish, are all suitable in the earlier stages. Of the vegetables, spinach, flower of cauliflower, and Portuguese onions are the most to be commended. Among bread foods, preference should be given to toast, rusks, and stale dry bread; and puddings made from the invalid foods, and custards and jellies (p. 185), are the most suitable. The pulp of good grapes and various fruit juices are a pleasant change. Any liking which the patient expresses for an article of food should be acceded to, unless there are the strongest reasons for withholding it. It is often surprising what these patients are able to take without any apparent gastric or other disturbance. In the later stages the diet has to be chiefly fluid, consisting of milk, beef-tea, and the like, which may be fortified by the addition of white of egg, Plasmon, Protene, or other concentrated foodstuff. A little whisky or brandy is of great value as an aid to digestion in these cases.

Diet in Gastroptosis and Enteroptosis.

The treatment of the downward displacement of the stomach and bowels characteristic of gastroptosis and enteroptosis is mainly mechanical, consisting of bandages, massage, and in some cases surgical procedure. These conditions are frequently accompanied by a degree of dilatation of the stomach and intestines, and by a condition of general neurasthenia, and when these are present the treatment must be mainly directed to them (q.v.). The symptoms produced by the displacement of these hollow viscera are mainly those of indigestion, notably a sense of weight, fullness and oppression, eructations, with nausea and vomiting. The principles of dietetic treatment are similar to those in dilatation of the stomach. Rest in bed. with general tonic treatment and massage, are important factors in the preliminary treatment. Thorough mastication and slow eating should be insisted upon. The meals should be of moderate bulk, taken at regular intervals, and nothing should be taken between meals. The diet should be largely

344

DIET IN GASTROPTOSIS

a dry one, little fluid being taken with the meals. Light and easily digested foodstuffs only should be taken, special care being taken with regard to the amount and nature of the carbohydrate foods. Buttermilk may be recommended as an accessory article of diet, for its favourable influence on fermentative processes in the bowel. Measures must be taken to correct the constipation usually present, *e.g.*, massage and the use of suitable aperients (see also Dilatation of Stomach, and Neurasthenia).

The Dietetic After-treatment of Operations.

Diet is one of the most important points in the aftertreatment of abdominal and other major operations. For the first twenty-four hours little or nothing should be given except small quantities of hot water, to which a little bicarbonate of soda may be added, and a rectal injection of saline, 10 to 15 ounces. These allay thirst and relieve sickness. On the second day, and until the bowels have been freely opened, usually on the third day, liquid food only should be given, and it should be of a nature little likely to cause flatulence. Milk, diluted, is ordinarily given, but it frequently disagrees.

One of the safest and most reliable diets is albumin water (p. 47). Two pints of albumin water in twenty-four hours represents a fair amount of nutritive material, and are easily digested and non-irritating. Prepared Plasmon (p. 159) is another very useful preparation, and may be given in 2-ounce feeds every three hours. Grape sugar is strongly recommended by Gilford in the form of raisin tea, prepared as follows :-Take $\frac{1}{2}$ ho fraisins, chop them up finely, cover well with boiling water, stew for about two hours, and filter off the fluid. This tea may be mixed with water, and taken either hot or cold; it may also be combined with albumin water or prepared Plasmon, making a nutritive, easily digested, and non-fermentative food. After the bowels have been freely opened, the diet may include an invalid food (p. 183), gruel, bread and butter, a clear soup, e.g., chicken, beef-tea, or consommé, and cup of tea. The diet can then be increased along the lines suggested in the section on Convalescence, p. 294.

CHAPTER XIX

DIET IN DISEASES OF THE INTESTINE

			PAGE		PAGE
Auto-intoxic	ation		. 346	Intestinal colic, enterospasm	363
Acidosis			. 349	Intestinal ulceration	364
Food fever			. 350	Intestinal obstruction	364
Constipation	1		. 352	Flatulence or metrorism .	364
Diarrhœa			. 354	Appendicitis	365
Enteritis			. 355	Hæmorrhoids , , .	366
Colitis .			. 357	Sprue	366

Intestinal Fermentation and Putrefaction-Auto-intoxication .- Intestinal auto-intoxication is a toxæmia resulting from the absorption of abnormal food products under the influence of bacterial action. Intestinal auto-intoxication is responsible for a group of miscellaneous toxæmias which include cases of anæmia, headaches, neuralgia, neuritis, arterio-sclerosis, rheumatism, neurasthenia, and other conditions. Some symptoms are in part mechanical, due to pressure from gas. The toxins may frequently be recognised in the stomach contents (various organic acids), in the urine (excess of ethereal sulphates), and in the breath (acetone and hydrogen sulphide gas). Alcoholic fermentation of the foodstuffs may also occur. The bowels are frequently constipated, and the motions may be ill-formed and very offensive in character. The toxic products produced as a result of fermentation of carbohydrate foods are chiefly CO., and various organic acids, such as lactic acid, acetic acid, butyric acid, and to a less extent formic and valerianic acid and acetone. The end-products of decomposition of carbohydrate foods are CO₂ and water, and no fermentation products are recovered from the urine with the exception of oxalic acid in oxaluria. The toxic products arising from the abnormal decomposition of proteins under the influence of bacterial 846

AUTO-INTOXICATOIN

action are various nitrogen and sulphur compounds, chiefly of the aromatic series, e.g., indol, phenol, skatol, and hydrogen sulphide gas (see p. 16). Other less important products are neurin, lecithin, and cystin. The excess of nitrogen and sulphur in these putrefactive products are eliminated in the urine as ethereal sulphates, and their presence may be detected in the urine.

The dietetic treatment of cases of auto-intoxication is of the first importance. The fermentation cases should be treated with a diet chiefly protein in character. The diet should comprise various meat soups, fish, chicken, eggs, tripe, sweetbread, and scraped beef; farinaceous foods being restricted to dry toast, stale bread, and rusks. The diet must be carefully planned, the food given at regular intervals, and no food of any kind given between meals. The free use of plain water or other diluent should be encouraged. It is necessary to point out the importance of proper attention being paid to mastication of the food, to the state of the teeth, and the careful regulation of the bowels as essential points in the treatment. The special value of the soured milk treatment and of various lactic acid bacilli is separately considered on p. 540. The following dietary is appropriate to cases of auto-intoxication resulting from the abnormal fermentation of carbohydrate foods :----

7 A.M.-Tumblerful of hot water.

8 A.M. : Breakfast-

Tea, I cup without sugar, and milk, not cream.

Good helping of fried bacon or fish, or eggs (plain, poached, or scrambled); or cold ham, or cold tongue, or grilled kidney.

I slice of thin crisp toast, with very little butter.

II A.M.-I tumblerful of soured milk, with plain sweet biscuit.

I P.M. : Lunch-

(a) Fish, or chicken, or game ; or chop, steak, or roast beef, or roast mutton.

(b) Biscuits, or dry roll with cheese, and with butter ; cup of coffee.
 4.30 P.M.—Cup of soured milk, and half-slice sponge cake or biscuit.
 7 P.M. : *Dinner*—

Clear soup, unthickened.

Meat as at Lunch, without vegetables; dry toast, and a simple gravy. Pudding in form of custard, curds, jelly, cream, or stewed fruit, without added sugar : no coffee.

10 P.M.-Drink of hot water.

The *putrefactive* cases are treated with a lacto-vegetarian diet. Meat, and especially red meats, are for the time cut off-from the dietary. Meat soups are similarly withheld. Eggs are also excluded. The diet should comprise bread and milk, farinaceous foods, green vegetables, and fruits. An appropriate diet sheet is here given :--

7.30 A.M.-Tumblerful of hot water.

8 A.M.: Breakfast-

Cereal—e.g., porridge, Hominy, Quaker oats, with cream. Toast or roll with butter, and a little marmalade if desired. 1 cup of tea.

II A.M.—I glass of soured milk with biscuit.

I P.M.: Lunch-

Egg in some form, or vegetable savoury, *e.g.*, cauliflower au gratin, macaroni cheese, tomato savoury.

Plain milk pudding with cream.

4 P.M.-I cup of soured milk, with piece of sponge cake.

7 P.M. : Dinner-

Vegetable or milk stock soup, e.g., tomato, artichoke, potato, lentil, or onion.

Fish occasionally, or egg in some form if not taken at Lunch, or vegetable savoury.

Pudding-simple pudding, or stewed fruit; no savouries and no coffee.

IO P.M.-Tumblerful of hot water.

Foods forbidden in all cases.—Patients who are specially prone to intestinal auto-intoxication have a relatively weak digestive power. Their diet must therefore be a simple one. All foods which are difficult to digest should be excluded from the dietary, and the various "extras" which can be indulged in with impunity by healthy subjects must be rigorously withheld. The following articles should only be given in the most restricted amounts :— Marmalade, jams, sugar, sweets, and confectionery ; pastry, sweet cakes, new bread, and hot rolls ; made-up dishes of all kinds, and all canned foods ; pickles, sauces, spices, caviare, and rich gravies, lobsters, mushrooms, shrimps, sardines, salmon, mackerel, raisins, nuts, pears, and all preserved fruits.

ACIDOSIS

PAGE	PAGE
Acidosis, or acid intoxication-	Acidosis, or acid intoxication-
Nature of the condition 349	continued.
Dietetic treatment in slight cases 349	Dietetic treatment in severe cases 350

Acidosis, or Acid Intoxication.—Acidosis, or acid intoxication, is a clinical condition occasionally met with in children. The condition is one to which increasing attention is now being paid. It is a toxæmia which is recognised by the peculiar smell of acetone in the breath, the presence of acetone in the urine and vomit, and in some cases diacetic acid in the urine—conditions similar to those met with in diabetes.

The symptoms may be very slight or very serious. In the slighter cases the symptoms are those of minor gastrointestinal trouble; the child is off his food, the bowels are deranged, the tongue is furred, and the child is generally off colour. The breath has the distinctive odour of acetone. In the very severe cases, sudden, uncontrollable vomiting is the most prominent symptom, accompanied by constant nausea, retching, and great prostration. These latter cases may be rapidly fatal.

The cause of the condition is unknown. It is believed to be closely dependent on dietetic conditions, but there is great diversity of opinion as to the defects in the diet which may be responsible. It has been variously ascribed to excess of protein, excess of carbohydrates, and excess of fats, this excess being not necessarily absolute, but only relative to the digestive power of the individual. In the writer's view the carbohydrates are chiefly at fault, and the digestive disturbance is mainly the result of deranged pancreatic activity.

Dietetic treatment of the slighter degrees.—A close examination of some cases of acute gastric irritation, chronic indigestion, intestinal indigestion, and food fever will show that these are associated with acetone in the breath, due to acid intoxication. We may therefore conclude that there is a very close relationship between these different conditions. This close relationship is further reflected in the treatment. If the diet in use be carefully studied, it will be found that it is unsuited to the age of the child. It will either have been excessive in amount, or there may have

349

been a special excess of farinaceous foods and sweets. Correction has to be made accordingly.

The diet must be a simple one, made up largely of protein foods, carbohydrates and fats being restricted. *Breakfast* should comprise skimmed milk, fish, ham, or tongue, and stale bread or toast, with a little butter. *Dinner.*—A bowl of clear soup, fish, or chicken, or meat, green vegetables (no potatoes), with toast or rusk; no puddings. A cup of warm diluted milk, with half a slice of toast, may be given for *tea*; and the *Evening meal* should consist of a cup of beef-tea, thickened with Plasmon, and a rusk.

The addition of Extract of malt to the diet is often useful, and the administration of large doses of alkali, *e.g.* bicarbonate of soda (20 to 30 grains), is a valuable remedial measure.

Dietetic treatment of severe cases .- In bad cases the vomiting may be so severe as to preclude the oral administration of food. Nutrient enemata may be necessary, and should consist of peptonised milk, glucose, white of egg, and brandy. Thirst is troublesome, and may be relieved by sips of hot or cold water, or barley-water. When the symptoms mitigate, food of the most easily digested kind is administered. Skimmed milk, peptonised, and perhaps fortified by the addition of Plasmon, white of egg, or Allenbury food, should first be tried. Weak beef-tea, chicken jelly, veal, mutton, and chicken soup may also be utilised. Crisp toast should be the first bread food allowed. A striking feature in these cases is the remarkably sudden recovery often shown. The vomiting and other symptoms may suddenly disappear after a good night's rest, and the patient experiences a sensation of hunger. It is a curious fact that the recovery of the digestive powers appears to take place coincidently, as after the sudden recovery of appetite the patient can digest almost everything. It is, however, advisable to keep the patient on a light diet for at least a week, and for a long time subsequently to pay special attention to the amount and nature of the farinaceous foods and sweets. Extract of malt is of great value as a digestive tonic in these cases.

Food Fever. - Under the term "food fever," Eustace

DEPART. PHARMOCOLOGY, WESTERN UNIVERSITY, LONDON, ONT. FOOD FEVER

Smith has described a condition in children characterised by the following clinical features. The child is suddenly attacked with acute fever, associated with manifestations of gastro-intestinal derangement, vomiting, diarrhœa, headache, furred tongue, and general malaise. The stools are frothy, ill-formed, and offensive. The fever lasts, as a rule, some days, but may persist for a week or two. This condition is chiefly seen in children of a neurotic or gouty temperament, and occurs between the ages of three and twelve years.

This condition is one of acute gastric and intestinal catarrh, its distinctive feature being the liability to recurrence. It arises from indiscretions in the dietary, especially the excessive consumption of farinaceous foods and sweets, which undergo fermentative changes in the bowels, with resulting absorption of toxins, which are responsible for the fever.

The dietetic treatment consists in restricting or cutting off for a time farinaceous foods and sweets. Starvation for the first twenty-four hours may be advisable, and so long as the fever is high, the patient should be on a febrile diet. The diet generally should be selected from skimmed milk, fish, tongue, chicken, meat, eggs, stale bread, toast, rusks, and green vegetables. Plain milk, farinaceous puddings, pastry, sweets of all kinds, acid fruits, sweet drinks, and root vegetables should be withheld during the attack. The administration of Malt extract may prove advantageous. A suitable diet sheet is appended :--

Dietary during an attack, which may last for a week or longer in modified form.

Breakfast-

Cup of skimmed milk, 8 ounces, diluted with hot water (no sugar). Slice of tongue or ham.

Stale bread and butter, or toast and butter.

10.30 A.M.-Dry rusk, with butter ; drink of water.

Dinner-

- Soup, beef-tea, chicken tea, consommé of veal or beef unthickened.
- A helping of fish or poultry, or chop or steak, plainly cooked, and plain clear gravy.
- Green vegetable (sprouts, cabbage, cauliflower, boiled onions, or leeks); no white soup.

(Avoid puddings, bread and butter, and biscuits and butter.)

Tea-

Cup of skimmed milk, or weak tea made with skimmed milk. Slice of toast, or dry biscuit or rusk.

8 P.M.-Cup of carefully skimmed beef-tea, with half-slice of toast.

After the attack is over, the return to the use of starchy foods must be made very gradually, and it should be remembered that these subjects have a limited power of digesting carbohydrate foods; these are sometimes classified as cases of intestinal indigestion.

Constipation .- Food is a factor of some importance in the treatment of constipation. Food may promote peristalsis through a mechanical action, as in the case of foods rich in cellulose, which leave a large residue in the intestine: or it may influence the bowel by a chemical action, through the agency of the organic acids produced by bacterial decomposition of the carbohydrates and cellulose of the food, as in the case of vegetables and fruits. Among foods rich in cellulose, green vegetables, oatmeal, and wholemeal bread occupy a prominent place, and these should enter largely into the diet of constipated subjects. Fruits are also of great value, more especially figs, prunes, dates, apples, pears, oranges, and peaches. Fruit should be taken once or twice a day: it may be taken fresh or stewed, and it is best taken on an empty stomach the first thing in the morning. Fat is useful as a lubricant, and the patient should be encouraged to take plenty butter and cream. A little marmalade, honey, or treacle taken at breakfast has a useful aperient action. A common fault in the dietary of constipated subjects is a deficiency in fluid, and patients should therefore be encouraged to drink 2 to 3 pints of fluid in the day, one tumblerful of hot or cold water being taken the first thing in the morning. Excess of meat and excess of tea are factors in the development of constipation, and the amount of these must be restricted. The main points in the dietary for constipation may be represented as follows :----

Meat foods should be restricted to one meat meal for dinner.

Tea should be taken in moderation, not more than two cups daily.

DIET IN CONSTIPATION

- Foods rich in cellulose should bulk largely in the dietary e.g., porridge, especially that made from Scotch oatmeal and Quaker oats, wholemeal bread.
- Vegetables, especially green vegetables, should be taken freely.

Fruits have a useful aperient action.

- Fats.—The taking of fat should be encouraged, as in the form of butter or cream.
- Water-drinking is in many cases a useful corrective of constipation. Cider and malt liquor have a slight aperient action; red wines have the reverse.
- Milk is constipating to the majority of individuals, but in exceptional cases it has a laxative action. Buttermilk has a laxative effect.

There are many factors at work in the development of constipation, and these require attention as well as the diet. Lack of exercise, too sedentary habits, matetudinal hurry, are important contributory causes. Defective education of children as to the acquirement of the regular habit of going to stool is often the primary cause; this can to some extent be corrected by cultivating regularity in habit in later life. In looking for recovery from constipation in long-standing cases it is essential to point out to the patient the necessity of patience, and the long-continued use of a diet adapted to the condition. Massage and suitable exercises are important aids in treatment.

The following is a suitable dietary for a case of constipation. Importance should be directed to the necessity of taking the food slowly, and of thorough mastication.

7 A.M.-Tumblerful of cold or hot water.

8 A.M.-

A little fruit taken before breakfast.

Bowl of porridge made from Scotch oatmeal, with liberal supply of milk and cream.

Cup of tea; toast or rolls, butter and marmalade.

1 P.M ---

Broth.

Bread and cheese; wholemeal bread, with liberal supply of butter. Stewed prunes.

4.30 P.M.-Cup of tea, and thin slice of bread and butter.

Z

7 P.M.--Plain three-course dinner. Either soup, meat, and pudding; or fish, meat, and pudding; including plenty green vegetables, and stewed fruit.

IO P.M.-Tumblerful of hot water.

Diarrhoea.-It is probable that all forms of diarrhoea, with the exception of the diarrhœa of pure nervous origin, are dependent on the pathogenic action of the bacteria which are usually present in the bowels. These bacteria are divisible into two great groups-(I) a large group, which abound in the small intestine, the cæcum, and first part of the colon, which decompose the carbohydrates, with resulting formation of organic acids. These organic acids normally neutralise the alkaline intestinal juices and keep the contents of the small intestine acid. It is further believed that this acidity is of value in restraining the action of the putrefactive proteindecomposing bacteria to be now referred to; and (2) a large group of protein-decomposing organisms (Bacillus coli and others) which abound normally in the lower two-thirds of the colon, but under pathological conditions are present in the higher parts of the digestive tract. In all probability the diarrhœa which follows the ingestion of some irritating article of food results not from the direct action of the foodstuff, but from its indirect action in promoting abnormal bacterial growth. The different forms of inflammation (enteritis) and ulceration of the small and large intestines are undoubtedly of bacterial origin. These will be referred to later.

Diarrhœa may result from excessive fermentation and acidity in the small intestine, a condition which induces loosening of the bowels, flatulence, and colicky pains, or it may result from abnormal decomposition of proteins, due to excessive activity of the putrefactive bacteria. These are two distinct clinical types which can sometimes be differentiated. The former group must be treated by a reduction of the carbohydrates, and their replacement by proteins and fats; the latter require a milk or lacto-vegetarian diet for their correction. It must be recognised, however, that it is frequently impossible to decide whether the diarrhœa has its origin mainly in the small or the large intestine, and the condition has to be treated on the following general lines.

DIARRHŒA

An attempt must be made to recognise the cause of the diarrhœa, which must be removed. In this, seek to determine whether the diarrhœa results from the derangement of the normal digestion of the carbohydrates in the small intestine. or of the proteins in the large intestine, as the dietetic treatment for the two varies in the manner already indicated. A study of the previous dietetic history of the patient, and of the nature of the symptoms and of the stools, will be of value in this direction. In cases of so-called "acid diarrhoea." the stools are very loose, acid, and usually yellow and frothy. In all forms the chief aim in treatment is to prescribe a diet of the least irritating character, one which will leave as little unabsorbed residue as possible. Articles of diet rich in cellulose-vegetables, fruits, coarse breadstuffs, malt liquors, and sugar-should be avoided. If the diarrhœa be severe, complete rest in bed is essential, and it may be necessary to withhold all food for a day or two, nothing being given but a little barley-water to allay the thirst.

When the symptoms have quietened down, or in milder cases from the outset, the diet should consist of arrowroot, cornflour, rice, sago, one of the patent cereal foods (p. 183), and milk. Milk must be given cautiously, and its effect noted on the stools; it is best given with lime-water, in proportion of three to one, to start with. Raw-meat juice, white of egg, the pulp of underdone meat, and special protein preparations, such as Panopeptone and Plasmon, are also useful. Thirst may be allayed by ice, cold weak tea, diluted red wine, or a lemonade drink.

Nervous Diarrhœa and Lienteric Diarrhœa.—There are subjects in whom the entrance of food into the stomach excites an undue peristalsis of the whole bowel, with resulting diarrhœa (lienteric diarrhœa). Diarrhœa of essentially nervous origin is not uncommon, and this may be accompanied by a sudden influx of fluid into the bowel, with resulting profuse and liquid stools. There are many forms of nervous diarrhœa. None of them are specially influenced by diet. The condition must be treated on general lines. Frequently the patient is the best judge of his diet.

Catarrhal Enteritis .- For all practical purposes the

diarrhœa of catarrhal enteritis may be regarded as merely an exaggeration of the condition (p. 354) already discussed. It is undoubtedly of bacterial origin. It is frequently secondary to and an extension of acute or chronic gastritis. The condition may be acute or chronic. Assistance in framing the appropriate diet may be gained from a study of the stools. They may be very thin and almost colourless; they may be large, pultaceous, and frothy, arising from too much carbohydrate foods ; they may be exceedingly offensive, suggesting putrefaction of protein material. In the former instance the carbohydrates are restricted, the diet consisting of egg-white, albumin water, whey, raw-meat juice, Panopeptone, arrowroot made with water, barley-water, and weak tea; in the latter we give milk diluted with limewater, buttermilk, arrowroot made with milk, cornflour, and various cereal preparations. A diet sheet for each of these conditions in its acute stage is appended :--

Diet in Acute Enteritis.

Protein diet.

Carbohydrate diet.

- 6 A.M.—2 drams of a meat juice. 8.30 A.M.—8 ounces whey, with albumin water.
- 10.30 A.M.—Panopeptone, $\frac{1}{2}$ ounce in alkaline water.
- I P.M.—Arrowroot, boiled 15 mins. with water, eaten with cream and $\frac{1}{2}$ ounce brandy.
- 4 P.M.—Albumin water, added to cup of weak tea.
- 6.30 P.M.—10 ounces chicken tea, thickened with arrowroot.

9.30 P.M.—Meat essence or jelly. 11 P.M.—Panopeptone.

- 6 A.M.—Milk with lime-water, 10 ounces, 4 to 1.
- 8.30 A.M.—Benger's food, made with milk.
- II A.M.-Buttermilk, 10 ounces.
- I P.M.—Arrowroot, boiled with milk, flavoured with brandy or cinnamon.
- 4 P.M.—Tea made with milk ; halfslice toast.
- 6.30 P.M.-Benger's food custard.
- II P.M.—IO ounces milk, with limewater.

In chronic cases we similarly seek to determine whether the condition arises from a defect in the carbohydrate digestion or in the protein. The experience of the patient will be of value in enabling us to form a correct opinion on this point. Having ascertained this, a diet of a largely protein character or of a largely carbohydrate character is prescribed according to circumstances (see pp. 347, 348). **Colitis.**—All forms of colitis are the result of bacterial or parasitic influences. In most cases of acute intestinal catarrh resulting from toxic articles of food, there is an associated inflammatory state of the colon; in these cases a mild degree of colitis is present. This catarrh of the colon readily subsides under the treatment laid down for the correction of the diseased state of the small intestine (p. 356). There is a large group of affections, however, in which the catarrh involves the colon primarily, and here all grades of severity of the disease are met with. Four clinical types are recognised :—

- I. Simple colitis, acute and chronic.
- 2. Ulcerative, acute and chronic.
- 3. Dysentery, acute and chronic.
- 4. Mucous colitis, or muco-membranous colitis (see p. 360).

It is probable that ulcerative colitis and dysentery are really one and the same condition.

The treatment of the different forms of colitis is difficult, and sometimes unsatisfactory. The patient requires to exercise considerable patience in regard to treatment.

Principles of treatment.-Complete rest in bed is essential. Care must be taken that the bowel has been thoroughly emptied by a cathartic or by enema. At the outset the diet should be restricted to fluid foods, and especially milk. Plain milk is not at this stage suitable, but may be given diluted with water or lime-water in proportions of three to one. Where the diluted milk is found unsuitable, skimmed milk, whey, or koumiss may be well borne. Thirst is best relieved by sipping teaspoonfuls of hot water or by sucking ice. As soon as the more acute symptoms have passed off, milk diluted with lime-water, curds, or milk blancmange, Plasmon, yolk of egg, various invalid foods such as Allenbury, Savory & Moore's, and Benger's, and arrowroot, sago, and other simple farinaceous foods, may be added to the diet. Soured milk is also advantageous in some cases. Proteins in the form of fish, chicken, sweetbread, and tripe are then added to the diet. Fatty foods, green vegetables, raw fruits, and any of the less digestible foodstuffs should be avoided for a long time after the disappearance of the acute symptoms. The following dietaries are given as

being appropriate to the onset of the disease, and at the end of the first week of an acute colitis of average severity :---

Diet in Colitis (Acute).

At onset of disease.

- 21 pints of milk in twenty-four hours should be given, slightly warmed, as follows :---
- Every two hours about 5 ounces of sweet milk, either in the form of milk diluted with water or lime-water, or an equal amount of whey, koumiss, skimmed or soured milk.
- The milk may sometimes be fortified by the addition of albumin water (white of 2 eggs), or Plasmon, I to 2 drams daily.

At end of first week.

- 6 A.M.—Milk, 5 to 10 ounces, diluted with lime-water.
- 8 A.M.—Milk, 5 to 10 ounces, with yolk of egg.
- II A.M. Soured milk, 5 to 10 ounces.

I P.M.---

- Rice soup (strained), with yolk of egg.
- Milk blancmange, made with isinglass; or
- Arrowroot, well boiled, with milk.
- 3 P.M. Milk, 5 ounces, with Plasmon.
- 5 P.M.—Whey, 5 ounces, with yolk of egg.

7 P.M.-

- Benger's food, 10 ounces, with Plasmon; or
- Mutton broth, boiled barley (strained), and yolk of egg.

9 P.M.-Milk, 5 to 10 ounces.

Diet in chronic colitis.—Great care is necessary in selecting the diet for these cases. The condition has usually been of long standing, and the patient's attention may be unduly concentrated on the state of his digestion, with the result that he has cut off one article of food after another, and may be living on a semi-starvation dietary. The keynote to the successful treatment is simplicity. It is not, as a rule, necessary to cut off either the proteins, fats, or carbohydrates. It is, however, essential to cut off all the extras in an ordinary dietary, and for each meal to be made up of one or at most two dishes, which must be simply prepared. Lavage on the Plombiere system, is frequently of great value. In certain patients with hypochondriacal tendencies it is better avoided. In most cases it is best to give during the first week of treatment the diet for acute colitis (*supra*). The following points

358

COLITIS

7 A.M.-Small glass of milk (warmed).

Breakfast-

Lightly boiled egg, toast and butter, weak tea with milk (small cup); or Tender streaky bacon, toast (no butter), weak tea with milk (small cup); or

Steamed fish, bread and butter, weak tea with milk (small cup); or Slice of tongue or lean ham, weak tea with milk (small cup).

(Avoid sugar unless in very small amount, jam, marmalade, hot scones, and oatcake.)

II A.M.-Small cup of clear soup, with strips of toast.

Lunch-

Fish (fried or steamed, one of the white varieties); potato; or Chicken (roasted or boiled), with bread sauce; or

Tripe or sweetbread ; or

Broiled chop or steak, or slice of roast beef or mutton, and one plain vegetable.

4.30 P.M.-Cup of freshly made tea, rice biscuit, rusk, or sponge cake.

Dinner-

Not more than two courses.

Soup—any simple good soup (not broth, unless strained); hare, kidney, oxtail, and mulligatawny should be avoided.

Meat, fish, or chicken as above, with one vegetable.

Pudding—a milk pudding made with egg, a soufflé, custard, cream, or jelly.

No suet puddings or pastry.

No extras such as dessert, fruits, sweets, nuts, or pickles.

9.30 P.M.-Cup of Benger's food if desired.

Dysentery.—The dietetic treatment of acute and chronic dysentery is the same as for acute and chronic colitis. Commencing with a mild starvation diet, we make use of milk (diluted or peptonised), whey or koumiss, and pass from these to thin broths thickened with well-boiled starches, *e.g.*, arrowroot, cornflour, potato flour, sago, and tapioca. As a rule, *until the tongue cleans*, barley-water, rice-water, egg albumin water, thin chicken or mutton broth, rice- or barleywater in which chicken has been boiled, or chicken jelly, constitute the most appropriate foods. *When the tongue has cleaned*, milk (at first diluted or peptonised), or raw egg and milk may be gradually introduced, and along with rice- or

barley-water should be for many days the staple and only food. Unlike the simpler forms of colitis, a fluid or semi-fluid diet, as described on pp. 281 and 358, must be continued for a long time. This is a difficulty in the treatment, as the patients get restive under the restrictions.

Mucous colitis				360	Dietetic treatment—continued.	8
Dietetic (reatr					(b) A bland diet with little re-	
(a) A rich	cellul	ose di	iet	362	sidue 36	2

Mucous Colitis, or Muco membranous Colitis.- In health the small amount of mucin secreted by the lining membrane of the colon has a lubricating effect, which is of some value in promoting normal peristalsis, and so preventing constipation. In disease there may be marked hypersecretion of mucin, as in the condition under consideration. Mucous colitis is characterised by the occasional passage by the bowel of a large amount of mucinoid material, which is often present in the form of large tubular casts. The stools are usually frequent and very foetid, and in some cases contain a little blood. In other cases the bowels are notably constipated, and they are usually so in the intervals between the attacks. The attacks are accompanied by a varying degree of abdominal pain-enterospasm. This may be slight, as in the form of slight tenesmus, or may be very severe, simulating the pain present in acute appendicitis. The condition is a serious one, and very troublesome to treat. It is serious, because it is so often associated with a marked degree of hypochondriasis from which the patient can with difficulty be aroused; it is troublesome, because in many cases it is complicated by gastric neurasthenia and general inanition, from which the recovery is at the best slow. The etiology of the disease is unknown. It is by some regarded as of nervous origin, a secretion neurosis; by others as a distinct catarrh, probably of bacterial origin. The latter is, in all probability, the correct explanation; it is a form of catarrh to which people of a nervous temperament are more than usually susceptible.

Dietetic treatment,-The first point which the practitioner

t

MUCOUS COLITIS

should recognise and seek to impress on the patient is the fact that in the great majority of instances the patient's condition is not nearly so serious as he imagines. The attention of the patient should be directed away from the continual daily personal examination of the dejecta; and it should be explained to him that some excess of mucin in the stool is frequently present in health, and may be of no pathological consequence whatever. Attention should be more particularly directed to correcting the form and odour of the fæces, which are usually ill-formed, pultaceous, and fœtid. The diet must be framed to diminish the abnormal fermentative and putrefactive changes which are responsible for this condition. To this end two distinct types of dietary have been recommended: one, a coarse cellulose dietary which leaves a large residue in the intestines; the other, a bland diet which leaves little residue. The former may be beneficial in cases where constipation is a marked feature; its favourable action is, however, probably due to the diminished protein putrefaction associated with its use: the favourable effect of the bland diet, which leaves little residue, is in all probability due to the reduction in the fermentation of carbohydrates, and to the lessened strain on the digestion in general. At the outset of treatment complete rest in bed is for a time advisable.

Meat foods, and more especially red meat, should be restricted or in some cases avoided ; fats should be taken as freely as the state of digestive power will allow: fruits are valuable, but little or no sugar should be added to them. The diet should be essentially simple, free of spices and condiments, and all extras carefully avoided. Alcohol in all its forms is, as a rule, inadvisable. Extract of malt preparations are of great value in some cases where there is deficient power of digesting carbohydrates, and much benefit is often derived from the use of various intestinal antiseptics, especially the lactic acid bacilli group. Lavage is also of value in many cases, but in others its use is distinctly disadvantageous. Two illustrative dietaries are here given ; the first is arranged on the system of the coarse cellulose diet recommended by Von Noorden, the second illustrates the bland nutritious diet which leaves little

residue. The author's practical experience has led him to conclude that, if the points referred to in the text are duly regarded, and if a course of treatment for acute colitis (p. 358) is first carried out for eight or ten days, a judicious compromise gives the most satisfactory results. 7

IC

w

W

ti

th

to

fl:

tc

ra

ef

CC

at

W

fa

a

fo

da

SU

re

m

ca

ce

ba

ar

fo

m

Cellulose diet for Mucous Colitis.

7 A.M.-

Hot water, $\frac{1}{2}$ pint; with apples, oranges, bananas, figs, grapes, strawberries, gooseberries, etc., in their season.

8.30 A.M.-

Tea, coffee, or cocoa, made with milk, one cup.

Fat bacon, fish, or eggs.

Brown wholemeal bread (toast), 2 slices.

Butter, honey, raspberry, strawberry, or black-currant jam.

Lunch-

Egg savoury; vegetable dish, e.g., baked tomatoes, beans and tomatoes, artichokes, salads, green, or with beetroot and celery. Small allowance of water; brown bread.

4.30 P.M.-

Tea, with brown bread and butter.

Vegetable soup—celery, turnip, onion, carrot; broth; bean soup. Fish (fried or steamed), with bread or toast.

Vegetable dish, as at Lunch.

Fruit (stewed), made into fritters or soufflé, with cream. Water to drink.

9 P.M.-Glass of hot water ; rusk, or wholemeal biscuit.

Bland diet for Mucous Colitis.

7 A.M.-Hot water, 1 pint.

8 A.M.-Milk, diluted with hot water or weak tea.

White bread—pan loaf, and not new. Butter, honey, jam, or jelly.

Egg or fat bacon.

II A.M.-Hot milk, 1 pint.

I P.M.-

Vegetable stock, thickened with cream and milk, 1 pint ; toast.

Milk pudding, made with egg and breadcrumbs, sago, tapioca, macaroni; or

Custard or blancmange, flavoured with fresh fruit juice.

4.30 P.M.-

Milk, flavoured with tea or cocoa, I cup.

Bread and butter, toast and butter, or sponge cake-a small supply.

7 P.M.-

Vegetable stock soup, *e.g.*, lentil, pea, milk (also p. 206). Fish or egg or oysters.

Vegetable—potato purée, or balls, or fritters ; spinach, or cauliflower or vegetable soufflé, with beans or peas, celery, cream. Milk pudding or blancmange, with cream and fruit juice. Bread or toast.

10 P.M.-Warm milk alone, or with Horlick's malted milk.

In some cases it is beneficial to commence the treatment with a diet of skimmed milk (2 pints), buttermilk (1 pint), with the whites of two eggs in the twenty-four hours, continuing this regime for six or eight days. In cases where the rich cellulose diet gives at the outset good results, too frequently this diet must be modified on account of the flatulence to which it may give rise. The patient must be told that immediate results are not to be expected, as the rate of recovery is usually slow. At the same time every effort must be made to counteract the hypochondriacal condition frequently present in these patients. Undue attention must not be paid to the patient's own ideas as to what is good or bad for him, as his ideas are often merely fanciful. If the colitis be associated with gastric neurasthenia. and pain in the stomach follows the ingestion of any solid food, an exclusive milk regimen should be given for some days. Gain in weight is the most important criterion of success in treatment.

Intestinal Colic (Enterospasm).—Intestinal colic may result from constipation, or from enteritis or colitis, and more particularly from that form of colitis known as mucous colitis. The dietetic treatment therefore varies with the cause. If due to constipation, the diet should be one rich in cellulose, as given on page 352. If due to catarrh of the bowel, the diet should be a bland one, containing a large amount of fat in the form of butter and cream. The following diet is appropriate: it has ample nutritious material, and leaves a scanty residue:—

Breakfast-

Milk, flavoured with cocoa. Small bowl of gruel, with cream. Slice of toast and butter. Lunch-

Vegetable soup, thickened with milk and egg.

Milk pudding or custard, with cream ; or stewed apples or prunes. Bread or toast and butter.

Dinner-

Vegetable soup-potato, lentil, or vegetable stock, thickened with milk.

Fish or egg, mashed potato, and a vegetable.

Milk pudding or fruit jelly, blancmange, with cream.

Intestinal Ulceration.—The dietetic treatment of *gastric* ulcer has already been fully discussed (p. 330). The dietetic treatment of *duodenal ulcer* is essentially the same as that for gastric ulcer; when associated with hyperchlorhydria, as it frequently is, the dietetic treatment must be adapted accordingly.

Tuberculous Ulceration.—The dietetic treatment of tuberculous ulceration of the bowel is often one of great difficulty. When marked ulceration of the bowel has developed, the general condition of the patient is usually a very grave one. Milk and milk foods should form the basis of the dietary, and it is often necessary to give the milk peptonised and diluted with lime-water. Whey, skim milk, and koumiss are useful forms of administration. Extra nourishment may be given by fortifying the milk with white of egg, Plasmon, or Allenbury food, with the addition of a little Extract of malt. Beef-teas are useful if they do not induce diarrhœa, and chicken jelly may be given. (See also diet on pp. 433 and 441.)

Intestinal Obstruction. — The treatment of intestinal obstruction is essentially surgical, unless in cases due to constipation. In *acute cases*, all foods should be withheld until after the operation. Thirst may be allayed by sipping ice, or washing out the mouth with hot water, or water acidulated with a few drops of lemon. In cases where the operation is deferred longer than twenty-four hours, it may be advisable to administer salines, glucose solutions, and other foodstuffs by the bowel.

In *chronic cases* the aim is to give a diet that will be easily digested and largely absorbed, leaving little residue. The food should be given in small amounts, and at frequent intervals—every two and a half to three hours. The follow-

APPENDICITIS

ing foods are of special value in these cases :---Milk, plain, diluted, or peptonised, and strengthened by the addition of Plasmon, white of egg, or invalid food, Bovinine, chicken or veal jelly, beef or mutton tea, Panopeptone, Brand's chicken jelly. (For post-operative treatment, see p. 345.)

Flatulence or Meteorism.—A flatulent distension of the bowel, with accompanying unpleasant noises (borborygmi), is met with occasionally in young subjects, especially women, and in the later years of life. There may be no other symptoms of indigestion.

Treatment should be directed to improving the general health in every way by the administration of general tonics. Those patients are usually of a nervous temperament, and the condition is aggravated by the attention devozed to it. The diet should be simple and nutritious, farinaceous foods and sweets should be restricted to a great extent, and the bowels must be carefully regulated. The daily administration of some buttermilk or some physiologically active preparation of lactic acid bacilli will be found of value in treatment.

In elderly subjects similar rules of treatment apply. Benefit is also obtained by largely restricting the amount of fluids and soups given at meals. A dry diet is therefore useful, fluid being given on an empty stomach an hour before food. Such articles of food as new bread, scones, potatoes, cabbage, sprouts, uncooked fruit or cooked fruit eaten with much sugar, aerated waters, and beer should be avoided. The dry diet recommended on p. 407 will be found helpful.

Appendicitis.—At the commencement of an attack of appendicitis, or at any rate when the patient first comes under observation, it may be impossible to say whether perforation or gangrene has occurred.

In the event of perforation or gangrene having taken place, it is very important that the stomach and intestines should be as motionless as possible, and this can only be attained by withholding food altogether for twenty-four hours or more, by which time the actual condition of affairs may have been determined. If laparotomy is performed, the subsequent dietetic treatment should be cautiously along the lines laid down for post-operative treatment after abdominal operation, which is given in detail on pp. 338 and 345.

If it be decided that no immediate operation is necessary, 4 ounces of fluid nourishment may be given every two hours, the food consisting of milk diluted one in three with plain water, egg albumin, weak beef or mutton tea. From eight to ten feeds should be given in the course of the twenty-four hours. After a day or so of this diet, when the pain and fever have largely subsided, and all fear of localised suppuration or general infection is over, the diet can be rapidly increased by the addition of gruels made from oatflour, or barley-meal, or prepared invalid food (Benger's or Allenbury); also some of the Plasmon preparations, lightly cooked egg, scraped beef, and fish.

If the attack subsides, and if the appendix is not removed, the question arises as to whether diet will prevent a recurrence of the attacks. A correct diet will certainly greatly diminish the risk of fresh attacks. The diet must be a simple one, not too rich or varied, and should contain little of the canned food preparations. It must be free from excess of foodstuffs that are prone to fermentation or putrefaction. Hence moderation in the amount both of the carbohydrates and proteins in the food is essential. Thorough mastication, attention to the bowels, and the use of various lactic acid bacilli preparations may be mentioned as adjuvant factors in the prophylaxis. a

C

a

Ó

C

a

Ι

Hæmorrhoids .- Hæmorrhoids may result from any cause which interferes with the proper return of the venous blood from the vessels in the lower part of the rectum. Among the more common causal factors, mention may be made of a sedentary occupation, constipation, pregnancy, and intemperance in food and drink, causing chronic congestion of the liver. Whatever the cause, it is essential that the bowels be kept thoroughly regular by the judicious use of mild aperients. With regard to diet, alcohol in all its forms should be avoided; large rich meals should not be indulged in; three simple meals a day should be taken. Red meats and condiments of all kinds should be restricted, the diet being largely a lacto-vegetarian one, with fish and chicken as the main meat foods. For inveterate cases, with a liability to recurring inflammation, a diet framed on the following lines will be found suitable :-

Breakfast-

Porridge and cream. Tea, bread and butter and marmalade. Cup of tea.

Lunch-

Vegetable soup. Fish or chicken, and a vegetable. Glass of buttermilk.

Dinner-

Clear soup. Light entrée, *e.g.* chicken cream with vegetable. Ste ved fruit and cream, or blancmange or jelly.

Sprue.—Various methods of dieting have been advocated, and are used either singly or in combination. These may be classified as follows :—

- I. The milk diet.
- 2. The meat diet.
- 3. The fruit diet.
- 4. The mixed diet.

In all cases the bowels should in the first instance be cleaned out by a dose of castor oil. Should pyorrhœa alveolaris or other condition of oral sepsis be present, as is often the case in this disease, appropriate local teatment must be carried out. Complete rest in bed and warmth are of the utmost importance in treatment.

The milk diet.—This regime is the most generally applicable and effective in this disease. Much attention to detail is essential for its successful application. Written directions are supplied to the patient as follows (Manson and Daniels):—

- Fresh milk, slightly warmed, to be the only food and drink.
- The milk to be taken at intervals of two or three hours, in divided quantities up to the aggregate amount of 3 pints in the twenty-four hours.
- The milk must never be taken hurriedly, but slowly sipped with a spoon or sucked through a strand or fine glass tube, in imitation of the natural way of ingesting milk.

 After each feed the mouth must be rinsed out with an alkaline or antiseptic wash, and the teeth lightly brushed.

SI

Ci

n

g

is

q

le

he

w. sle

Т

sh V

m

da

an

fo

an

nc

T1

th

m

Sr

SV

- 5. Unless the patient is very weak, sleep must not be disturbed for feeding purposes.
- If at any time there is a feeling of nausea or a want of appetite, one or more feeds should be intermitted.
- Throughout the treatment the patient's weight should be taken every three or four days, and accurately recorded.

If after a thorough trial of this treatment for a week there is no marked improvement, the diet must be modified. If, on the contrary, as is usually the case, improvement is marked, attempts to increase the amount of milk must not be made too soon; nor, indeed, till the patient clamours for more food and the motions are solid. In this case, increase to the extent of half a pint per diem may be allowed every two or three days. Not until six weeks after the stools are formed, and the soreness of the mouth and the abdominal distension have disappeared, may any attempt be made to add to the dietary. If things go well, the following may be carefully introduced :- Fruit, especially strawberries or bananas mashed up with a portion of the milk; raw or underdone eggs; well-boiled arrowroot, rice-water or barley-water; rusk, crisp thin toast; custard, malted artificial food, stewed apple, chicken broth in which rice has been boiled and strained out; pounded chicken, chicken cream or panada; boiled sole or turbot; boiled, mashed, and afterwards balled potato; and so gradually, after several months, reverting to regular meals and ordinary diet, not for a long time introducing anything but the simplest and most digestible of food, and avoiding alcohol and beef, and unnecessary fluid at meals.

The milk treatment as above described may fail; but before admitting failure, certain modifications of it should be tried, *e.g.*, peptonising the milk, diluting with water or barley-water, the use of whey, skimmed milk, koumiss, or buttermilk; and occasionally benefit is derived from the addition of a little fruit, especially of strawberries.

368

The meat regime.-This regime is commenced with teaspoonful, gradually increased to tablespoonful, doses of carefully prepared meat juice. If this is well borne, scraped meat, and later minced and lightly cooked meat, may be gradually introduced. At first, an ounce or two of meat is given every three or four hours; if this agrees, the quantity is increased, and the intervals between the meals lengthened, until a pound or more is taken in the twenty-four hours, in three or four meals. Thin, crisp toast may be taken with the meat, and hot water in small quantities, taken slowly, from one and a half to two hours after the meal. The return to a normal diet after a course of meat treatment should be as gradual and tentative as after the milk treatment. Very great benefit sometimes accrues from alternating the milk and meat treatment, e.g. alternating the two every four days. This is a point of great practical importance.

The fruit treatment.—A diet of milk and strawberries, the amounts of both being gradually raised to 5 pints of the former and 3 lbs. of the latter, sometimes tends to a rapid and permanent cure of sprue. When good strawberries are not available, bananas form a fair, though inferior substitute. The fruit, which must be ripe, must be reduced to a pulp and thoroughly incorporated with the milk. Other fruit treatments have been advocated.

The mixed diet treatment has already been referred to. Special mention may again be made of the value of the system of alternating the diets in the manner described.

CHAPTER XX

DIET IN DISEASES OF THE LIVER AND PANCREAS

				P	AGE			PA	GE
Biliousness				. 3	370	Cirrhosis of the liver		. 3	75
Jaundice	,			. 3	371	Cancer of the liver		. 3	76
Diet in chole	elith	iasis		. 3	373	Pancreatic disease		• 3	77

Biliousness.-The term biliousness is a loose one, employed more especially by the public to indicate their condition when they feel sick, off colour, headachy, and the vomit contains bile. The cause of this condition is a duodenal and gastric catarrh, this catarrh being doubtless associated with a general congestion of the liver. This catarrh is doubtless of bacterial origin, previous dietetic excesses on the patient's part being the primary factor in its development. In people predisposed to it, chill acts as an exciting cause, more especially in gouty patients. The dietetic treatment is simple, and consists in starvation for twenty-four hours or so, aided by rest, and the use of a blue pill and saline purge. After a day's starvation the patient should live for a couple of days on the lightest simple food, e.g., beef-tea, chicken jelly, milk diluted, gruel, pounded fish or chicken, and toast or rusks. The later dietetic treatment consists in moderating the diet which has usually been excessive, making it simpler where it has previously been rich and varied, and especially restricting the amount of sweets. This advice is very frequently disregarded. The patients prefer the pleasures of the table, and rely on an annual visit to some spa for the correction of the functional disorders of the liver and other digestive glands induced by their immoderate eating and drinking.

JAUNDICE

Jaundice.-One of the functions of bile is to aid in the digestion and absorption of fats. When from any reason bile is prevented from getting into the intestine, the absorption of fats is interfered with, a state of detective digestion is induced, and the amount of fat in the stools is greatly increased. One is not surprised, therefore, to find that patients with jaundice show a marked repugnance to fat. The diet should therefore contain little or no fat. The diet should be simple, and should be largely protein in character. Milk in the form of skimmed milk, whey, buttermilk, or koumiss; and beef juice, albumin water, and well-cooked barley-water should form the dietary in the more acute stages, and in cases with irritability of the stomach. Later, soups thickened with barley, or sago, or tapioca, the lighter forms of fish, and different varieties of lean meat, with toast or roll, may be added. The more easily digested vegetables and fruits may also be given, such as spinach, onions, asparagus tops, and the flower of cauliflower, stewed apples, prunes, and figs. Potatoes should be given sparingly, and are best given cooked in their jackets, either boiled or steamed. With regard to fluids, the drinking of plain water or alkaline water should be encouraged; as much as 2 pints, or more at the outset, should be taken daily. Tea and coffee may be given in moderate amount; all stimulants should be withheld unless specially indicated. During convalescence the patient should be cautioned against eating to excess, or taking rich, stimulating, or coarse articles of food; and special care should be taken with regard to his return to the use of fats and fatty foods. One of the extract of malt preparations, such as Extract of malt, Maltine, or Homax, is a useful aid to digestion of the carbohydrate foods. The principles of treatment outlined above are applicable to all cases of jaundice. It may be advisable to amplify this by giving detailed examples of a dietary appropriate to two distinct groups of clinical cases, such as simple catarrhal jaundice, and jaundice due to inoperable malignant disease.

Diet in simple catarrhal jaundice—early stages.—The diet here is of a fluid character, easily digested, largely protein in nature, and free of fats. Its nutritive value is small in amount, but is ample for the first three days or so of the

372 DIET IN DISEASES OF LIVER AND PANCREAS

illness. Its use will promote a speedy return to a more liberal regime.

7 A.M.—10 ounces mineral water.

8 A.M.-

10 ounces skimmed milk, thickened with white of egg or albumin water. I slice of toast without butter.

IO A.M.-IO ounces buttermilk.

I P.M.-

Io ounces clear soup thickened with Plasmon; or Io ounces beef-tea thickened with meat juice; or Io ounces beef-tea thickened with scraped raw beef;

Pudding (not made with egg), stewed fruit without cream; a little milk.

4 P.M.—Cup of tea with little sugar ; half-slice of toast.

6 P.M.—10 ounces skimmed milk; a little sherry may be added if desired, as a flavouring agent; an invalid food.

10 P.M.-10 ounces mineral water.

As the stomach becomes tolerant and the appetite returns the diet can be gradually increased, as follows:—

7 A.M.-10 ounces mineral water.

8.30 A.M.---

Freshly made tea, with very little milk.

Roll or crisply made toast, no butter.

Fish (steamed), or slice of ham, tongue, or chicken.

IO A.M .--- IO ounces buttermilk ; I sweet biscuit.

I P.M.-

Cup of barley or sago soup.

Fish (white, steamed or boiled); or

Chicken or pheasant (roast or boiled), slice from breast ; or

Rump-steak, or tender eye of mutton chop ; or

Slice of roast beef or mutton, with gravy.

I vegetable-spinach, or cauliflower, or stewed celery.

Stewed fruit, eaten with milk and biscuit.

(Malt extract with Dinner.)

4 P.M.—Cup of tea ; dry rusk, biscuit, or sponge cake.

7 P.M.—Two courses. Cup of soup, and a little meat or fish. (Malt extract with Supper.)

Diet in Jaundice due to inoperable malignant disease.

7 A.M.-10 ounces plain water or mineral water.

8 A.M.-

Cup of weak tea, with little sugar.

Slice of toast or roll, with a little jam or marmalade; no butter. Fish, ham, or cold tongue.

GALL-STONES

II A.M.—IO ounces mineral water, or an equal amount of buttermilk. I P.M.—

Bowl of clear soup.

Oysters, fish, chicken, or sweetbread, with small amount of mashed potato, and spinach, cauliflower, or asparagus.

Stewed fruit, with very little milk ; no cream.

4 P.M.-Cup of weak tea, with little sugar, and half-slice of toast.

7 P.M. : Dinner (two courses).-Much the same as Lunch.

Steamed fish, or light entrée.

Custard, or curds, or stewed fruit.

A little alcohol, in the form of whisky or brandy.

In this dietary the fats are cut off, the carbohydrates are reduced, and a simple, easily digested diet of protein nature is given. There is no reason for withholding any article of food for which the patient expresses a wish, unless it be of a nature likely to derange or still further weaken his digestion. The meals should not be large.

As the disease progresses the patient becomes unable to digest the above, and a more fluid dietary, along lines similar to that adopted for the earlier stages of simple catarrhal jaundice must be given.

Diet in gall-stones .- The chief causes of gall-stones are inflammation of the bile-passages and gall-bladder, with resulting stagnation of bile. This inflammation of the bilepassages is usually the sequel to a catarrh of the duodenum, which has resulted from long-continued errors in feeding. In some cases it is not so much the amount and nature of the food that is at fault, as other conditions associated with that system of feeding, and more especially a sedentary life and constipation. The dietetic conditions which predispose to duodenal catarrh are excess of food, and more especially a rich, varied dietary containing a too liberal supply of sweets and starchy foods. The digestive powers in these patients are generally more than usually limited, and the first essential is that the diet must be simplified. The amount of fat in the dietary has to be reduced, because in these cases fat impedes digestion. Care has to be taken with the carbohydrates on account of the special rôle which the liver-the bile-producing organ-plays in their metabolism. All foods liable to putrefaction, such as over-ripe cheese, shellfish, and the like, should be avoided, because of

374 DIET IN DISEASES OF LIVER AND PANCREAS

the unfavourable influence on the growth of pathogenic bacteria in the bowel. Stimulants are better withheld, and water-drinking should be encouraged.

The meals should be given at regular intervals, not too far apart, since the introduction of solid food into the stomach promotes the flow of bile—four or five meals in the day. Too long fasting is therefore injurious. The following regime is adapted for a case of gall-stone disease in a middle-aged woman of stout tendency. Special mention may again be made of the value in treatment of exercise in the open air, exercises to promote the action of the abdominal muscles, and the judicious use of laxative salines.

7 A.M.-

Tumblerful of hot water, with I dram of sodium phosphate dissolved in it; or

A Carlsbad mixture. (A useful Carlsbad mixture can be made by dissolving 22 grains of sodium sulphate, 12 grains of sodium bicarbonate, and 10 grains of sodium chloride in a pint of water. Take 2 to 4 ounces at a time, once every fifteen minutes; repeat three times.)

8 A.M.-

One cup of tea, with little or no sugar.

One course of fish, ham and egg, or tongue.

One or one and a half slices of toast, or roll, with butter (jam and marmalade should only occasionally be taken).

11.30 A.M.—Tumblerful of water (either plain, carbonated, or alkaline water). I P.M.—

Fish or chicken soufflé.

Stewed fruit passed through a sieve, or bread and cheese.

4.30 P.M.-

Cup of tea, with little sugar.

Thin slice of bread and butter ; no sweet cakes.

7 P.M. (Plain three-course Dinner) .- Either

Soup,	or Fish,	or Fish or meat course,	or Soup,
Meat,	Entrée,	Pudding,	Entrée,
Pudding;	Pudding;	Savoury;	Savoury.

(The soup should preferably be clear, and not made from rich vegetable stock. A limited amount of potatoes and green vegetables may be given. Rich, oily salads should be avoided. The meat should be freshly cooked or cold—no rich sauces or gravies. Suet puddings and pastry should only occasionally be taken, the best puddings being stewed fruit (without added sugar), custard, curds, jellies, blancmange. Extras in the form of fruits, nuts, and sweets should be avoided.)

IO P.M.-Tumblerful of hot water.

Girrhosis of the Liver.—The most common cause of cirrhosis of the liver is long-continued indulgence in excess of alcohol. The use of highly seasoned foods may also induce it, more especially in children. It may also arise from chronic intestinal fermentation, resulting from the use of a diet which favours abnormal fermentative and putrefactive changes in the bowel. It is usually associated with some degree of chronic gastric catarrh.

The principles of dietetic treatment can be readily defined. Alcohol in every form must be avoided, until at least the later and incurable stage of the disease, when a stimulant may be advisable; all rich and stimulating foods should be withheld. Spices and condiments must be excluded from the dietary; fats and carbohydrates need to be restricted. The diet must be simple, and in the early stages should be largely a milk dietary, or a lacto-vegetarian regime. The bowels must be kept open by the judicious use of saline mineral water. The diet varies with the complications, more especially the presence of marked ascites. An appropriate diet sheet is here given for the early stages of the disease, and also for the later stages associated with pronounced ascites.

Cirrhosis of liver—early stages, without marked ascites.— Here milk should form the basis of the dietary. It may be necessary to give it diluted or peptonised, or in the form of skimmed milk or koumiss, depending on the degree of derangement of gastric digestion :—

6 A.M.—10 ounces of buttermilk.

- 8 A.M.—IO ounces of milk, thickened with white of egg; slice of toast.
- II A.M.—Chicken or veal jelly; or soup thickened with sago, Farina, or barley.
- I P.M.—IO ounces of beef-tea thickened with meat juice, with a dry roll; or pounded fish, or fish soufflé.
- 4 P.M.—10 ounces of milk.
- 6 P.M.-An invalid food-Allenbury, Benger's, Savory & Moore's.
- 9 P.M.-Cup of beef-tea thickened with Plasmon.

A course of six to eight days of this dietary will be of great value in relieving portal congestion, and inducing a healthier state of the whole digestive tract. At the end of this time the diet can be gradually increased.

376 DIET IN DISEASES OF LIVER AND PANCREAS

Cirrhosis of the liver with pronounced ascites.—Keeping in view the general principles previously laid down, a dry diet planned along the following lines is recommended :—

a

0

a w

a

jı

fe

d

0

0

p

t

iı

S

c

a

с

y

t

ť

f

b

h

r

r

a

a

i

u

S

h

a

S

а

C

8 A.M.—Cup of tea; sandwich of potted chicken or raw meat; or fish; or, occasionally, lightly boiled egg.

II A.M.-6 ounces meat soup, thickened with Plasmon.

1.30 P.M.-

Fish quenelles ; fish soufflé.

Pounded chicken, or scraped steak mince with toast.

A small glass of alkaline water.

4.30 P.M.—Cup of buttermilk, or freshly made tea with milk ; dry sponge cake.

7 P.M.-An invalid food, or light pudding.

(Malt extract twice daily.)

In recent years increasing attention has been directed to the occurrence of cirrhosis of the liver in children, under conditions in which alcohol in all its forms can be excluded. These are cases of subacute yellow atrophy, which are in all probability due to a chronic infection from the intestines, arising in association with a catarrhal condition of the duodenum. In these cases it should be kept in mind that an exclusive milk diet, or a diet consisting of bread and milk and milk puddings, is often more indigestible and therefore more prone to maintain a catarrhal state of the bowel than a protein diet made up of beef-teas, pounded fish or chicken, with puddings in the form of custard, rather than farinaceous puddings. In these cases it will be found that the protein diet laid down for cases of intestinal catarrh will prove of value (p. 356).

Cancer of the Liver.—There is no special dietetic treatment for cancer of the liver. In the later stages the digestive powers of the patient are very greatly reduced, and the food must be given in very small amounts, frequently, and in the most easily digestible forms. Plain milk may be too strong, and should be diluted or peptonised. Skimmed milk, whey, and koumiss are serviceable varieties of milk. The nutritive value of the milk may, in suitable cases, be increased by the addition of Plasmon, white of egg, or small amount of one of the invalid foods. The addition of a little malt may be of value. Beef-tea or veal-tea, with chicken jelly, Bovinine,

PANCREATIC DISEASE

and similar preparations may all be utilised, as occasionally one preparation is tolerated when the others induce nausea and vomiting. Pounded fish or chicken, milk puddings made with invalid food, and clear jellies should be given as freely as the state of digestion will allow. Among fruits, orange juice or a few grapes may be allowed. Stimulants in the form of brandy or whisky are of value in improving the digestive power and the general strength of the patient. An occasional day's rectal feeding, to give the stomach rest, is often advantageous (p. 221).

Disease of the Pancreas.-Indigestion of pancreatic origin. -There is little definitely known about the relation of diet to pancreatic diseases, but recent advances in the pathology and treatment of pancreatic diseases clearly indicate the practical importance of this subject. It is known that there is one severe form of diabetes commonly associated with pathological changes in the pancreas, which is consequently spoken of as pancreatic diabetes. These cases run an unfavourable course, and are accompanied by much emaciation. In recent vears Mavo Robson has added largely to our knowledge of the different forms of subacute and chronic inflammation of the gland; he has drawn attention to the comparative frequency of pancreatic disease, and to the clinical methods by which it may be recognised. One of these methods must be here alluded to, as in the writer's experience it is of distinct value in connection with dietetic treatment. The pancreatic reaction in the urine, a test devised by Cammidge for the recognition of inflammatory disease of the pancreas is here alluded to. The crystals are believed to be of the nature of a pentose. The writer has made an extensive investigation into the value of this test, based on the examination of the urine of some hundreds of cases of all kinds, medical and surgical, under different dietetic conditions, and the results have shown that while this test has no special value in the diagnosis of pancreatitis, as was at first supposed, it is of great value as an indication of the toleration limit of the body for carbohydrate foods. His observations on this test, since confirmed by many other observers, have shown that a positive reaction occurs in a very much larger number of "control" cases than was originally described by the

378 DIET IN DISEASES OF LIVER AND PANCREAS

author of the test, and that a positive reaction is in no way to be regarded as pathognomonic of *pancreatitis*, but simply as an indication of derangement of the function of the gland. Further, no clinical significance attaches to the presence of mere traces of a positive reaction as revealed by the presence of only a few crystals on microscopic examination, but much significance attaches to the presence of a marked positive reaction. As the pancreas is the organ most largely concerned in the metabolism of carbohydrates, we are probably justified in concluding that in the clinical conditions which give a pronounced pancreatic reaction in the urine, special attention should be directed to the restriction of the carbohydrates in the food, and practical experience amply confirms this. This view is in conformity with the experience of Mayo Robson, to the effect that not a few of the cases which can now be diagnosed with fair accuracy as subacute or chronic pancreatic disease ultimately develop true diabetes. The treatment of these conditions. whether due to functional or organic disease of the pancreas. is comparatively simple. The difficulty lies in their recognition, which is essential for their successful treatment. The following points will be found helpful in treatment :---

(a) Certain cases of "indigestion," with its varied manifestations, are accompanied by, and in the writer's opinion dependent upon, functional pancreatic disease, which is revealed by the presence of a *pronounced* pancreatic reaction in the urine. When these cases are appropriately dieted, recovery quickly takes place.

(b) Some cases characterised by neuritic-like pains, commonly regarded as of a rheumatic or gouty nature, are in reality dependent on defects in the pancreas, which can only be remedied by proper feeding. Defective circulation in the feet and hands, with coldness of extremities and liability to chilblains, are present in these patients. These cases are comparable, in minor degree, to the forms of neuritis which are met with in true diabetes.

(c) In cases of muscular and nervous asthenia, the primary fault is occasionally to be found in the pancreas. The author has seen cases of neurasthenia of very long standing, which had long resisted the ordinary treatment, recovering ran

ir

a

a

0

0

SI

st

p

a

Π

I

C

a

n

iı

d

d

rapidly when the existence of this relationship was recognised, and the treatment directed accordingly.

General principles of treatment.-The two essential points in the dietetic treatment are to restrict the carbohydrates. and especially the sugars. Give a simple instead of a rich and varied dietary. The diet should be a mild, anti-diabetic one. Sugar, jams, and sweets of all kind should be reduced. or for a time cut off entirely. In many cases this alone suffices to get rid of the patient's symptoms. In others the starchy foods have also to be reduced; potatoes, suet puddings, starchy puddings, such as sago, arrowroot, etc., and perhaps breadstuffs, must be reduced, and their place taken by a more protein dietary. Custards and curds may take the place of the largely carbohydrate puddings. It is also advisable to exercise caution in the amount of fat taken in the forms of butter, cream, and the like. Spices, condiments, and extra articles of food in general should be avoided, as their presence increases the liability to the milder degree of duodenal catarrh which is so often present in these cases, and is the exciting cause of the pancreatic derangement. The addition of Extract of malt or Takadiastase is sometimes of value in aiding starch digestion. The dietary on p. 347 will be found suitable for the average case.

CHAPTER XXI

ir T

ci ti a

ii b l ii ti g p s s fe

n ti

ANÆMIA AND DISEASES OF THE BLOOD

		PAGE	PAGE
Introduction		. 380	Pernicious anæmia-
Anæmia in children-			(a) Cases associated with minor
(a) In milder forms .		. 381	gastro-intestinal disturbance . 389
(b) In severer forms .		. 383	(b) Cases associated with dilata-
Chlorosis-			tion of stomach and bowel, or
	gastri	0	renal disease 390
symptoms		. 384	Other blood disorders-
(b) Without much gastr	ic dis		Leukæmia, scurvy, etc 391
turbance		. 386	

ANÆMIA may be secondary or primary. A secondary anæmia is one in which the blood disorder is the result of a known disease, such as cancer, tuberculosis, rheumatism ; or it may result from a serious bleeding, direct loss of blood from hæmorrhoids, uterine hæmorrhage, and the like. A primary anæmia is one in which no cause for the morbid condition of the blood can be defined. There is good reason, however, to believe that the majority of cases of primary anæmia are the result of a toxæmia, or an infection having its origin in the gastro-intestinal tract, and in these conditions the diet is a most important factor in treatment. The dietetic treatment of the various forms of secondary anæmia calls for little comment here; when the cause has been removed, the blood condition rapidly improves under the influence of rest, fresh air, attention to the bowels, administration of iron and arsenic, with as full and generous a diet as the patient can assimilate. The treatment of the different forms of primary anæmia calls for detailed consideration. These may be considered under the following sections :---

- 1. Anæmia in children.
- 2. Chlorosis, or simple anæmia.
- 3. Pernicious or idiopathic anæmia.
- 4. Other blood disorders, e.g., leukæmia, scurvy, etc.

Anæmia in Children.-There are two factors of special importance in the development of anæmia in children. These are (1) defective feeding, and (2) a chronic intestinal catarrh, which may be latent and only revealed by observations of the stools. Many cases of severe anæmia in children are due to the long-continued use of a diet which is deficient in blood-forming elements, e.g., a diet consisting largely of bread and butter, and pastry, with tea several times daily. This system of defective feeding predisposes to chronic gastrointestinal derangement, which, in turn, reacts unfavourably on the digestive powers of the child. The existence of chronic gastro-intestinal derangement in these cases is shown by the presence in varying degree of the following conditions-constipation, occasional diarrhœa, and, notably, unformed fœtid stools, which may contain excess of mucus and undigested food. A contributing factor may be a septic condition of the mouth, due to diseased teeth. Before considering in detail the dietetic treatment, reference may be made to some preliminary essentials in the management of these cases. These include :---

- I. Thorough clearing out of the bowels by a judiciously selected course of aperients, e.g., a course of calomel, ¹/₈ gr. to I gr., for several nights according to age of child, followed on alternate mornings by a saline aperient.
- Careful attention should be directed to the state of the mouth and teeth. All septic stumps should be removed, and an antiseptic mouth-wash used daily.
- 3. Complete rest in bed is, in some cases, essential to effect a speedy and complete recovery.
- Sunlight, fresh air, and thorough mastication of the food are important factors for successful treatment.

The milder degrees of anæmia.—The first point to determine in these cases is whether the condition is a secondary

382 ANÆMIA AND DISEASES OF THE BLOOD

anæmia or a primary one. The common causes of secondary anæmia in children are tuberculosis, rheumatism, the infective fevers, e.g., scarlet, diphtheria, and worms; if we find the anæmia to be of secondary origin, the indication is to treat the cause. When, after careful examination of the child, none of the recognised causes of secondary anæmia are discovered, the conclusion is arrived at that the case is one of primary anæmia.

The term "primary" anæmia merely means an anæmia of which the causation is at present unknown. While there is no precise knowledge of the cause of primary anæmia in children, there is abundant clinical evidence to suggest that it is very frequently associated with, and dependent on, a chronic gastro-intestinal disturbance of a nature which may have been sufficiently slight to have escaped the observation of the parents. Inquiry into the history of these patients will often indicate that, in addition to living under unfavourable conditions as to fresh air and sunlight, they have for long been injudiciously fed, the diet consisting too largely of tea, bread, and jam pastry, and the like, and containing too little milk, animal food, and fresh vegetables. In the milder degrees of anamia recovery is speedily attained if we stop the unwholesome dietary that has been in use, and restore the proper balance of protein, fat, and carbohydrates in the food. To this end judicious use is made of milk, cream, meat juice, meat foods in moderation, fresh vegetables, and fruit. Complete rest in bed for a short time, careful attention to the bowels, and a diet planned along the following lines, will speedily effect a cure of the condition :--

Anæmia-Child æt. Eight Years.

- Breakfast—Bowl of porridge, gruel, or other cereal; milk, 10 ounces; slice of bread and butter, or toast and butter, or oatcake.
- II A.M.—Cup of clear soup (8 ounces), to which has been added ½ lb. of scraped raw meat ; or
 - Cup of soup (8 ounces), thickened with yolk of egg and a little milk ; a biscuit.
- I P.M.-A good two-course dinner, the meat being plainly cooked. Fish, or chicken, or meat, potatoes, and a vegetable. Light milk pudding, or a custard and stewed fruit.

SEVERE ANÆMIA IN CHILDREN

4.30 P.M.—A good, wholesome tea, plenty of milk to drink, toast, occasionally a bit of plain cake or a biscuit, butter, and a little jam or jelly. Bread foods should not be new.

Bedtime—A cup of soup ; or A cup of peptonised cocoa or milk.

In severe anæmias.-In more severe cases of anæmia in children the treatment may be much more difficult. These may be similar in character to the pernicious anæmias described on p. 388; they are usually associated with the passage of ill-formed, foetid stools. It may or it may not be possible to get the child to take a diet framed along the lines laid down above, but even if this is possible, no improvement results. The condition remains unchanged, or may get worse. A radical change of diet is then necessary. After a preliminary clearing-out of the bowel by one or two doses of grey powder and saline, a diet is selected which will throw the least strain on the digestive tract, and at the same time diminish the fermentative and putrefactive changes taking place in the bowel. For this purpose it is advisable to materially diminish the total amount of food given in the first few days. The carbohydrates are largely reduced, fats are excluded, plain milk is withheld as being for the time unsuitable, and the food is selected from skimmed milk, buttermilk, white of egg, meat juice, and a small quantity of bread or toast-not new.

Plasmon, Sanatogen, and various malted foods, such as Mellin's, Benger's, Allenbury's, or Savory & Moore's food, may be used to strengthen the fluid nourishment. These greatly strengthen the nutritive value of the diet without adding much to its bulk or to its difficulty of digestion. The beef juice can be given in the form of the juice of $\frac{1}{4}$ to $\frac{1}{2}$ lb. good steak stirred into good soup, or as raw-beef mince browned by cooking for three minutes, or as scraped beef sandwiches. The white of egg may be given beaten up in the skimmed milk or beef-tea. The breadstuffs that may be allowed must be stale, and include the following :—Malted bread (not new); Bermaline, Hovis, or Veda; biscuits made of the same materials; a dry sponge cake or sweet rusk and plain toast. A little fruit juice may be given daily.

384 ANÆMIA AND DISEASES OF THE BLOOD

The following dietary may be recommended as most suitable for a severe case of this kind in a child of six to seven years :---

d

п

 \mathbf{T}

r.

e

r

f

00 :1

a

٦

e

n n

f

6 A.M.-Skimmed milk, 8 ounces.

8 A.M.-

Skimmed milk, 8 ounces, with white of egg beaten up. Half-slice of baked bread.¹

II A.M.—Raw-beef juice from 1 lb. of steak given in beef-tea (6 ounces).

I.30 P.M.—

Skimmed milk, 8 ounces, with white of egg beaten up. Half-slice stale bread or crisp toast.

4 P.M.-Buttermilk, 8 ounces, with toast.

6 P.M.-

Beef-tea or chicken tea. Slice of toast. If awake later, drink of skimmed milk, or buttermilk if readily taken.

Under this regime there may be an initial slight increase in the anæmia, but this will soon give place to an improvement which will steadily and in favourable cases will rapidly progress. There is at the same time an improvement in the condition of the stools, which soon lose the unformed foctid character formerly present. As a rule, in about eight or ten days the diet may be gradually increased by the addition of meat in the form of fish, chicken, or minced rumpsteak, more bread, and a milk pudding with a little cream. Later, well-boiled green vegetables may be added. The return to an ordinary diet should be accomplished very slowly, the stools being carefully examined from time to time. The examination of the stools is the most important guide to the successful dietetic treatment of these cases.

Chlorosis.—Many cases of chlorosis are associated with marked subjective symptoms of gastric disturbance, such as sensation of weight after food, flatulence, pain in the epigastric regions, and vomiting, and in these cases the possibility of the coexistence of a gastric or duodenal ulcer has to be borne in mind. In the majority of cases, however, these symptoms are absent. The treatment of these two

¹ Baked bread is prepared by cutting a loaf of stale pan bread very thin, dipping the slices in milk, and placing in a cool oven to become thoroughly crisp and of a light brown colour.

CHLOROSIS

different groups will now be considered in detail, but reference may first be made to certain preliminary essentials in the treatment of all cases, viz. :--

- I. A thorough clearing-out of the bowels by a judiciously selected course of aperients, or enemata of soap and water, or soap and water following small injections of olive oil. Frequently-administered enemata may be required to completely remove the scybalous masses which are so frequently present in cases of anæmia. After the bowels have been cleared out, some tonic aperient medicine, e.g. cascara, should be administered daily.
- Careful attention to the condition of the mouth and teeth.—A septic condition of the mouth and teeth is frequently present in chlorosis, and this should be remedied by appropriate means, the assistance of a dental surgeon being called in, if necessary, to get the mouth into a satisfactory condition.
- Complete rest in bed.—In all pronounced cases, complete rest in bed for at least three to four weeks is essential to a speedy and complete recovery.

Chlorosis with pronounced gastric irritation.-In this condition there is marked hyperæsthesia of the gastric mucous membrane, sometimes associated with an excessive production of hydrochloric acid. The indications for treatment are therefore-(I) To give the stomach rest by giving easily digested food in very small quantity at a time, or it may be by withholding food altogether for twenty-four or forty-eight hours, nutrient enemata being substituted; and (2) Administering an alkali, e.g., bicarbonate of soda, 10 to 30 grs., with fluid nourishment. These indications are fulfilled in the following manner. Milk should be the staple dietary, and should be given diluted with potash, soda, lime-water, Vichy or Apollinaris water, I ounce of milk being given every hour. In some cases it may be advisable to give the milk peptonised. The amount of milk and the proportion of milk should be gradually increased until the patient is taking from 4 to 5 pints of milk in the twenty-four hours. This is best given in the form of 8 to 10 ounces every three hours.

386 ANÆMIA AND DISEASES OF THE BLOOD

As soon as the gastric symptoms have subsided, other nourishment may be given, chiefly in the form of breadstuffs-dry toast, rusks, Vienna rolls, Veda bread : meat juice and beef-tea preparations, and lightly malted invalid foods, such as Savory & Moore's, Benger's, and Allenbury's food. These should be followed by simple farinaceous food. such as semolina, ground rice, arrowroot, and cornflour. The recently introduced preparations of "Puffed rice" and Granose flakes make an agreeable change to many patients. Protein foods should be gradually added to the diet; eggs, soufflés, fish-steamed whiting, plaice, and flounders are the lightest -sweetbread, chicken, fresh game, rabbit : later, mince, beef quenelles, and steak, the patient gradually passing on to the convalescent diet, fully described on page 387. If flatulence is a prominent feature, special care must be taken with the vegetables, the most suitable ones being cauliflower, spinach, and Portugal onions, potatoes being withheld until digestion is stronger. Of the pulses, lentils may be given on account of their richness in iron; the pulses, as a whole, however, are not very easily digested by these patients. At the end of four to six weeks, if the condition of the blood is now improved, the patient may pass to an unrestricted physiological diet, special warning being given against the immoderate use of tea, any deficiency in protein and fat elements of food, and an excess of carbohydrates often in unsuitable forms. The addition of moderate quantities of fresh fruit and vegetables is of value both in general nutrition and for assisting to correct the tendency to constipation.

Dietary in Chlorosis, associated with Gastric

C	ommencement of First Week.		Derangement. Second Week.		hird Week (Full onvalescent Diet).
а.м. б	Milk, 10 oz. (hot or cold).	а.м. б	Milk, 10 oz.	а.м. б	Milk,
8	Gruel and milk, 10 oz. (a little cream).	8	Cup of tea; or Milk and cream. White fish (steamed); or Lightly-boiled egg.	8	Ordinary light breakfast. Milk, 10 oz.

CHLOROSIS

Commencement of First Week.

A.M. 11 Milk, with egg; or Cup of soup.

P.M. 1.30 Milk pudding, made with I egg and milk, 10 oz.; such as Custard. Semolina. Sago. Breadcrumbs, Cornflour. Ground rice.

- Horlick's malted milk : or Peptonised cocoa (Allenbury's).
- 6.30 Benger's food ; or Allenbury's (salted). Both made with milk.

9 Milk, 10 oz.

Second Week.

A.M. II Cup of Benger's, and milk ; or Allenbury's or Savory & Moore.

P.M. 1.30 Soup (see page 302). Chicken, with bread sauce ; or White fish, with white sauce. Slice of toast. I vegetable (cauliflower, spinach, onion). Pudding (not farinaceous).

Tea, with milk. Bread and butter.

6.30 Bowl of gruel ; or Milk pudding, with milk and cream.

Cup of raw-beef

tea.

soup or beef-

Convalescent Diet). A.M. II Soup, with scraped beef; or

Third Week (Full

Milk, with yolk of egg or egg flip.

P.M. 1.30 Soup. Red meat, simply cooked. Potatoes and a vegetable. Pudding,

> stewed fruit. Cream.

Tea, with milk. Bread and butter. Plain cake.

7 Light two-course dinner.

> Glass of milk ; or Soup.

Chlorosis without much gastric disturbance.-Rest in bed. attention to the toilet of the mouth, and the cure of constipation, already referred to, are of prime importance in treatment. After the first few days, when the bowels have been thoroughly cleared, the patient can be placed on a full convalescent diet-which includes meat, eggs, good soup; in the vegetable kingdom, lentils contain a relatively large amount of iron, and can be judiciously made use of in the dietary.

with

388 ANÆMIA AND DISEASES OF THE BLOOD

7 A.M.—Uncooked fruit—apples, figs, prunes, or raisins.

Breakfast-

Saucerful of porridge, with cream and milk. Fish, egg, tongue, bacon, ham.

Cup of tea, with plentiful supply of milk.

II A.M.-Cup of milk, or small cup of soup.

Lunch (two-course)-

- Freshly-cooked fish, chicken, rabbit, sweetbread, red meat, with vegetable.
- 2. Milk pudding, with stewed fruit.

Tea-Cup of tea (made with milk), bread and butter. No new scones.

Dinner (three-course meal)-

Freshly-cooked meats, with one vegetable.

Simple pudding or savoury.

Soup,	Meat,	Soup,	Fish,
Fish,	Pudding,	Meat,	Pudding,
Pudding.	Savoury.	Pudding.	Savoury.

10 P.M.-Milk, one cup, with Horlick's malted milk.

Pernicious or Idiopathic Anæmia.—Pernicious or idiopathic anæmia is essentially a disease of adult life. The cause is unknown; recent advances in our knowledge point to its being, in the vast majority of cases, the result of a chronic absorption of poisons from the intestinal tract. The history of the case usually reveals some gastric intestinal disorder constipation, flatulence, deranged appetite—which has been induced or aggravated by a septic condition of the teeth and mouth (oral sepsis). An examination of the stools shows them to be unformed and feetid in character. The disease is a serious one, and frequently fatal. Diet is a very important factor in treatment. The following points are essential adjuvants in treatment:—

- I. Complete rest in bed is essential.
- Careful attention should be directed to the state of the mouth and teeth. All septic stumps should be removed, and an antiseptic mouth-wash used daily.
- 3. The bowels should be thoroughly cleaned out by the aid of one or two doses of calomel, followed by salts or by enemas of soap and water.

PERNICIOUS ANÆMIA

4. The use of medicinal agents which arrest abnormal bacterial activity in the intestinal tract is usually indicated. These include various preparations of lactic acid bacilli—e.g., Lacto-bacilline, Sauerin, and, to a lesser extent among drugs, salol, sulpho-carbolate of soda, and calomel.

Dietetic treatment.—The diet has to be adapted alike as to the amount and nature of the foodstuffs used, to the impaired state of digestion, to the chronic catarrhal condition of the bowel, and to the correction of the abnormal bacterial activity in the small and large intestines, which are so important features of the disease. The indications for treatment are therefore the following :—

- I. Foodstuffs must be of an easily digestible nature.
- Farinaceous foods to be restricted, because of their liability to undergo abnormal fermentative changes.
- 3. Protein foods to be selected with care, so as to diminish putrefactive changes in the bowel.

The degree of bacterial infection from the bowel depends very largely on the amount of foodstuffs available for them. The multiplication and activity of the bacteria will be proportionate to the amount of foodstuffs presented to them. The aim in treatment is to give a diet of such size and quality as will be rapidly digested and absorbed, thus arresting abnormal bacterial activity in the small and large intestines.

In severe cases associated with gastro-intestinal derangement.—For the first few days a much restricted diet is advantageous. One and a half pints of skimmed milk, $1\frac{1}{2}$ pints of soured milk, and I pint of a meat tea, with two slices of crisp toast or unsweetened rusks, in the twenty-four hours, is a useful dietary for the first few days. This diet is best administered in quantities of 8 to 10 ounces every three hours. Under the influence of this regimen the appetite improves, the abdominal discomfort or pain abates, and the state of the motions becomes more satisfactory. The diet is then cautiously increased. This may be done by the gradual addition of easily digested protein in the form of white of egg, fresh milk, raw-meat juice, either prepared at

390 ANÆMIA AND DISEASES OF THE BLOOD

home or the various meat juices in the market, Wyeth's, Liebig's peptone, etc., or one of the various malted foods, and raw oysters.

Animal food in the form of fish, chicken, sweetbread, pheasant, partridge, rabbit, or tripe; and puddings in the form of sweet jelly, milk jelly, blancmange, lemon sponge, curds, or custard are then added to the dietary. Plain milk puddings should come later, as they are a greater tax on the digestion than those mentioned. Fruit juice may be given in the form of refreshing beverages (p. 275). Special care must be taken with regard to the increase of the farinaceous foods and of vegetables. Simplicity in the meals gives the keynote to successful treatment. In cases associated with acute febrile disturbance it may be necessary to have recourse temporarily to the fever diet described on p. 268.

The following diet sheets may be recommended as being appropriate for a case of an adult man of average size, to be commenced after the few days' fluid dietary recommended above :—

6 A.M.—Milk, 10 ounces (hot or cold).

- 8 A.M.—Cup of Benger's food made with milk, a little milk to drink, and a crisp slice of toast.
- II A.M.—Soured milk, 10 ounces ; dry rusk.
- I.30 P.M.—Beef-tea, chicken essence, etc., strengthened by the addition of white of egg, Protene, Plasmon, or Sanatogen, or by the addition of ¼ lb. raw scraped beef; slice of crisp toast or a roll.

4 P.M.-Cup of milk, or cup of tea made with boiling milk.

6 P.M. -Cup of buttermilk, with slightly sweetened biscuits.

8 P.M.-

Cup of Allenbury's or Benger's food made with milk ; or

Cup of Horlick's malted milk made with milk, and a slice of dry toast.

In cases with atony of the stomach and bowel with dilatation of the stomach, and also in cases complicated with renal disease and dropsical tendency, a very much smaller amount of liquid must be given and food must be administered in a more concentrated form, as in the following diet list :—

6 A.M.—Chicken essence or jelly, 6 ounces; half-slice of toast. 8 A.M.—Cup of invalid food; add to this white of egg, well beaten. 11 A.M.—Soured milk, 10 ounces, and a plain dry biscuit.

1.30 P.M.-

Fish or chicken soufflé, or scraped beef mince. Half-slice of toast.

4 P.M.-Cup of tea made with milk, 6 ounces.

6 P.M.-Soured milk, 10 ounces, and a plain dry biscuit.

8 P.M.-Beef-tea, or strong soup thickened with egg and a little milk, or Plasmon, or Protene.

Later, when the gastro-intestinal condition has improved as shown by the state of the tongue, the return of appetite, and the more normal state of the motions, the diet must be made more liberal and varied, as follows :—

6 A.M.—Cup of tea made with milk, or a glass of hot milk.

8 A.M.—

White fish, or lightly boiled fresh egg.

h pint hot milk.

Slice of crisp toast, or roll with butter ; no jam or marmalade.

II A.M.-Soured milk, 1 pint, with biscuit.

I.30 P.M.-

Clear soup, or meat tea, 10 ounces.

Fish, chicken, game, sweetbread, rabbit, or tripe, simply cooked. Half-slice toast, or rusk.

Pudding, to be preferably jelly, curds, custard, or a little stewed fruit with cream.

Tablespoonful of whisky, or glass of wine if desired.

4 P.M.—Cup of tea or peptonised cocoa, made with milk; one small piece of plain breadstuff.

6 P.M.-1 pint of soured milk and a biscuit.

8 P.M.-Fish or chicken soufflé, slice of toast or roll, glass of milk.

After eight or ten days of the above dietary it will usually be found that there has been a further improvement in the state of the digestive tract, shown by the complete disappearance of subjective symptoms, and a further improvement in the state of the stools. The total amount of food may now be increased, but the diet should be maintained along the lines indicated. Farinaceous puddings, thick soups, pastry, and rich foods of all kinds should be avoided, or, at most, given in the most sparing amount.

Leukæmia.—The dietetic treatment of the different forms of leucocythæmia or leukæmia should be largely conducted along the lines laid down for the anæmias. Subjective symptoms are often absent in the early stages of the chronic

392 ANÆMIA AND DISEASES OF THE BLOOD

leukæmias, but in the later stages disturbances are frequent. These take the form of loss of appetite, flatulence, sickness, constipation, which may alternate with diarrhœa, and the passage of ill-formed, foetid stools. Further, the great enlargement of the spleen which is frequently present may mechanically interfere with gastric digestion. As in the case of anæmias, it is essential (a) to attend to the toilet of the mouth, getting rid of any septic foci there present, and $\langle \delta \rangle$ to avoid constipation by the use of suitable aperients.

In cases not associated with gastric derangement, all that is required is to give the patient a light, nourishing diet; the meals to be simple, not too mixed, not too large, and to be free from all rich and over-stimulating articles of food. Red meats should be given sparingly; farinaceous foods to be restricted in amount; the use of milk, and especially buttermilk, should be encouraged. All meals should be taken at regular intervals, and nothing taken between meals.

In cases associated with derangement of digestion, the diet should be framed exactly along the lines laid down for pernicious anæmia on p. 389.

Sourvy.—The exact etiology of scurvy is unknown. It is variously ascribed to a deficiency in the potash salts of the food, to a deficiency in the alkalinity of the blood (acidosis), to ptomaine poisoning, and to a specific infection. Whatever the cause may be, it is known that a plentiful diet of *fresh vegetables* and of *fresh meats* cures the disease, and it is essentially therefore a dictetic disorder.

In this connection the important distinction between vegetable foodstuffs on the one hand, and meat and cereal foods on the other, must be borne in mind. The former contains an excess of base over mineral acid, the latter contains an excess of mineral acid over base. A diet which contains little or no vegetarian foods will therefore diminish the alkalinity of the blood, tending to produce a condition of acidosis, while a diet rich in vegetables will increase the alkalinity of the blood. In the sporadic cases of adult scurvy met with in this country, we invariably find that the diet has been radically defective in the following directions:-(1) Vegetables and fruits have been absent, or taken in too fractional amounts; and (2) the meat foods taken have not

been sufficiently of the fresh meat variety, tinned foods having been too largely used.

The condition can be easily cured. In severe cases associated with a painful septic state of the mouth and gums, frequently with diarrhœa or constipation, the food should be fluid or semi-solid, so long as mastication is difficult. For such a case, in a boy of twelve or fourteen years of age, the day's dietary may with advantage be—

Fresh milk, 2 to 3 pints, thickened with some invalid food.

Beef-tea, I pint, thickened with some fresh-meat juice, or the white of egg.

The juice of a lemon, or lime, or orange.

As soon as the difficulties in mastication have been overcome, the diet can be increased by the addition of red meat, white meat, and a liberal supply of vegetables. The nature of the vegetables is not material. Cabbage, lettuce, potatoes, cress, and onions are among the most useful, and among fruits, lemons, limes, oranges, and apples may be specially mentioned. A good lemonade drink is described on page 276. The lime juice should be reasonably fresh, as after being stored for a long time it partly decomposes into citric acid and carbonates, thereby losing much of its value. Infusion of malt has been credited with possessing valuable antiscorbutic properties; it must, however, be fresh. The following is a suitable dietary for an ordinary case of adult scurvy in which there is no marked gastric intestinal derangement:—

Breakfast-

 $\bar{\mathrm{Fruit}},$ an apple or orange, taken half-hour before breakfast Tea.

Bacon and eggs, or fish.

II A.M.-Drink of lemonade and a biscuit.

Dinner-

Soup made from good vegetable stock. Red or white meat, green vegetables, and potatoes. Stewed fruit, or milk pudding. Drink of fresh lime or lemon juice in water.

Tea-Tea, bread and butter.

Supper-

Fish or chicken. Bread and cheese, and salad.

CHAPTER XXII

o ti ti d fi h

Po

b

ć

DIET IN ARTERIO-SCLEROSIS

Introduction.—The general thickening of the arterial wall which is characteristic of arterio-sclerosis, is too commonly regarded as essentially a disease of adult and later life. This condition, however, is very frequently present in young subjects, more especially in men who lead a life of physical strain, *e.g.* miners and athletes, and it is occasionally met with in young people in whom it has developed as a sequel of an acute infective disease. In its later stages it is usually associated with chronic renal or chronic cardiac disease, and in practice well-marked cases of arterial sclerosis are frequently met with which have escaped recognition until the onset of symptoms of heart failure or of renal disease. The dietetic treatment in the earlier stages of the disease will now be considered.

Arterio-sclerosis is frequently but by no means invariably dependent on prolonged high blood-pressure, this increase of blood-pressure being due to the action of some poison or poisons in the circulation, which constrict the bloodvessels and induces hyperplasia of the vessel walls. The source of this poison is usually the intestinal tract. Diet undoubtedly plays an important part in the development of arterio-sclerosis, and we must, therefore, look upon diet as a factor with prophylactic and to some extent curative properties. Defective feeding may induce arterio-sclerosis in one of the following ways.

I. By the action of toxins produced by abnormal digestion

ARTERIO-SCLEROSIS

of proteins and especially animal protein foods in the digestive tract, more particularly in constipated subjects.

2. By the action of toxins produced by abnormal fermentation of the carbohydrates of the food. In such cases flatulent dyspepsia and constipation are usually prominent clinical features. In these cases it is possible that the carbohydrates of the food are only indirectly the source of the poison, the toxin being derived from the protein elements of the food, the normal digestion of which has been deranged by the excess of carbohydrate food.

3. By the development of toxins produced either in the digestive tract or in the tissues from an excess of nutrient material — over-eating. Here again constipation is an important predisposing factor (see also Auto-intoxication, p. 346).

As the disease is insidious in its origin, and has, as a rule, been of long duration when the patient first comes under observation, it follows that the full beneficial effects of a more physiological diet may not be attained for many months. *Treatment must therefore be prolonged over a lengthened period*, the state of the blood-pressure serving as a useful guide in the treatment. In addition to diet, it is of the first importance to promote free and regular evacuation of the bowels, and to regulate, or it may be, forbid indulgence in alcohol and tobacco. The main principles to be followed in the dietetic treatment may be summarised as follows :—

- (a) In young subjects there should be a marked restriction in the amount of animal protein foods. In some cases a prolonged course of an exclusive milk diet may be adopted with advantage.
- (b) In adults and elderly subjects a restriction in the total amount of foods is important. Here also a diminution in the animal protein food is advisable.
- (c) Drinking of fluid between meals should be encouraged. The urine of these patients is frequently concentrated, and deficient in quantity, and it is advisable to bring the specific gravity of the water down to about 1016. This is best accomplished by ordering a measured amount of fluid, e.g., half a pint of plain water, hot

DIET IN ARTERIO-SCLEROSIS

or cold, Salutaris, or Apollinaris water to be taken the first thing in the morning and the last thing at night. If this does not suffice to bring down the specific gravity of the urine to 1016 or thereby, another half pint of fluid may be ordered to be taken an hour before lunch and dinner. WE

m

re

th

fo

wi th

as

in

th

A

ja

ta

n

a

t

(d) Thorough mastication of the food, the prevention of oral sepsis, careful regulation of the bowels, with an occasional course of mercurials and salines, and abstinence or moderation in the use of alcohol and tobacco, are essential adjuvants in treatment.

A practical illustration of the foregoing points may be given by a reference to illustrative examples of the disease. In the case of young subjects it may be advisable to prescribe a few weeks' complete rest in bed, with an exclusive milk dietary for this period. When this is not called for, the dietetic regime should be as follows :—

In a youth of 14 years of age, in whom the condition has developed as a sequel to an acute infective disease such as typhoid or scarlet fever. The chief point here is a restriction in the amount of animal protein foods, and especially every variety of red meat. Special injunctions should be given as to thorough mastication of the food, and promotion of a regular action of the bowels.

Breakfast should be largely a farinaceous diet, consisting of porridge and milk, bread and milk, with perhaps fruit.

Dinner.—A simple three-course dinner, with fish, white meat (sweetbreads, tripe, rabbit), and red meat on alternate days.

Tea and Supper should comprise chiefly milk and breadstuffs. Eggs and cheese may be allowed occasionally. Weak tea may be taken in the earlier meal.

In a man æt. 22.—It is not unusual to find that the routine diet of a young man with thickened vessels includes a large amount of meat foods taken three or four times daily, carbohydrates forming a relatively small proportion of the total food. In rarer cases the diet is too exclusively carbohydrate in character, and associated with the drinking of tea, three or four times daily, often with excess of sugar, jams, etc. Both of these extremes are to be avoided. In

well-marked instances it is advisable to place the patient on a milk diet for a month or longer, rest from work and complete rest in bed being at the same time necessary. Subsequently, the chief point to attend to is to diminish the intake of meat foods, substituting soup, thickened with farinaceous substances, with vegetables and puddings. The meals should not exceed three in number. The drinking of water should be encouraged. Alcohol in every form is better withheld. Special injunctions should be given as to thorough mastication of the food, and the promotion of a regular action of the bowels. An appropriate dietary is appended :—

Breakfast.-Bowl of porridge and milk, tea, bread and butter, and jam.

Dinner.—A plain three-course dinner, in which white meat frequently takes the place of red meat.

Tea.-Tea, bread, butter, cheese, with an egg.

A regime along these lines should be continued permanently.

In an elderly subject.—Most elderly people eat more than they require, and more than is good for their arteries. It is therefore advisable to give detailed instructions as to the amount and nature of the foodstuffs appropriate to the age, the body-weight, and the general circumstances of the patient as to work, social conditions, and the like. The leading points in dietetic treatment may here be summarised as:—

- (a) An all-round restriction in the total amount of food consumed.
- (b) Meat meals, and especially red-meat meals, should be reduced to not more than one meat meal a day. In many cases white meats only can be prescribed with advantage.
 - (c) Highly spiced foods should be avoided.

Some patients learn by experience that they enjoy the best health on a diet which is largely vegetarian in character. With regard to alcohol, no universl rule can be laid down. Speaking generally, it is better withheld; but for patients with feeble digestion, and for others who have long been accustomed to take stimulants in strict moderation, it is sometimes advisable to recommend a glass of light wine or spirit to be taken with food.

It is important to bear in mind that there are occasionally met with cases of pronounced arterio-sclerosis, sometimes but not always associated with increased blood-pressure, who have not been in the least addicted to excess of animal protein foods, but who have lived very largely on a carbohydrate regime. In these cases, if there is reason to suspect the immoderate use of vegetable foods these should be restricted, as benefit may undoubtedly accrue thereby. It should be clearly understood that cases of pronounced arteriosclerosis are met with in which the diet does not appear to have been a factor of importance in the development of the disease.

Hyperpeiesis (increased Blood-pressure). — Reference must be made to an important class of case characterised by increased blood-pressure without obvious thickening of the vessel wall, a condition to which special attention has long been drawn by Clifford Allbutt. In these cases the longmaintained increased blood-pressure sooner or later induces marked thickening and degenerative changes in the arterial walls, and for practical purposes they may therefore be regarded as cases of arterial sclerosis. The dietetic treatment of these cases is a matter of great importance; the principles of treatment and the practical details being similar to those indicated for arterio-sclerosis.

CHAPTER XXIII

DIET IN DISEASES OF THE HEART

PAGE	PAGE
Introduction 399	Chronic heart disease-continued.
Functional heart derangement . 400	Diet in cases with failure of
Acute heart disease— Pericarditis and endocarditis . 401 Chronic heart disease—	compensation 404 (a) Moderate in degree 405
General directions 402	(b) Extreme in degree 406
Diet in cases with fair com-	The senile heart 407
pensation 404	Diet in aneurism • • • 408

General Introduction.-It is probably no exaggeration to say that the majority of patients who complain of their heart are really suffering from a derangement of the stomach or liver, which has had its origin in dietetic errors. This will emphasise to the reader the very important relationship which exists between the stomach and the heart, and at the same time will indicate the great importance of diet in the prevention and curative treatment of various cardiac disorders. Cardiac diseases are divided into two great groups, functional and organic. In the former there is a temporary derangement of the nervous and muscular mechanism of the heart; if there is any change in the structure of the heart, it is of a curable character. In the latter there is definite organic disease of the valves of the heart, or of the heart muscle. This is incurable; but when the tone of the heart is restored all the symptoms of the condition may disappear.

Organic disease may be acute or chronic. The acute diseases comprise inflammation of the covering of the heart (pericarditis), and of the lining membrane of the heart (endocarditis), both of which are usually due to the poison of rheumatism, scarlet fever, or Bright's disease. The chronic diseases are the result of a chronic inflammation or degenera-

DIET IN DISEASES OF THE HEART

tion of the valves of the heart or of the heart muscle. These may be the sequel to acute disease; more commonly they are the result of a primary degenerative change due to the poison of gout, alcohol, rheumatism, Bright's disease, arterial sclerosis, syphilis, and influenza. A particular type of chronic organic disease is known as the senile heart; this results from a fatty or a fibroid degeneration of the heart muscle in elderly subjects. A considerable amount of organic disease of the heart may be present without inducing symptoms, and it is only when the heart begins to fail that definite symptoms of heart mischief are manifested.

Three cardinal features of heart disease are breathlessness, precordial discomfort or pain (angina), and palpitation. These are characteristic both of functional and organic disease, but are often most pronounced in functional disorders. In organic disease of the heart, symptoms may be few or absent, so long as the heart has been able to adapt itself by hypertrophy of muscle to the increased strain upon it; in other words, so long as compensation is established. There comes a time, however, when the compensatory mechanism fails, the heart muscle gives out, and the heart dilates, with the result that breathlessness, weakness, and other symptoms develop in proportion to the degree of dilatation. If this dilatation of the heart is very markedin other words, if there is a complete failure of compensation -it induces a pronounced venous congestion of the vessels of the stomach, liver, kidney, and lungs, with resulting gastric catarrh, deranged digestion, albuminuria, and bronchitis. The question of diet becomes one of very great importance in these cases.

Functional Heart Derangements.—As already indicated, the leading symptoms of functional disorder of the heart are precordial discomfort or pain, palpitation, and breathlessness. The more common causes of these derangements may be summarised as follows :—

- I. Errors in diet—over-eating; hurried meals; excessive use of tea and alcohol.
- Indigestion due to slight catarrh of the stomach or congestion of the liver, usually arising from an

injudicious dietary, and more especially the too great use of starchy foods.

3. Nervous disorders, especially neurasthenia and hysteria.

4. Anæmia and debility.

5. Extraneous poisons, e.g. tobacco and drugs.

We are only here concerned with the dietetic treatment of those cases which fall into the first two groups.

The first essential in the treatment of these cases is to ascertain in what way the dietetic habits of the individual have been at fault. It may be that the patient has been in the habit of taking five or six meals a day, tea and starchy foods bulking very largely in the dietary. Irregularity of meal hours and hurried meals are responsible in other cases. Constipation is an important predisposing factor, and worry is often a contributory cause. These defects must, so far as possible, be got rid of. As a rule, no special system of diet is called for. If the above points are kept in view, three simple meals a day will speedily cure the condition.

Acute Heart Disease-Acute Pericarditis and Endocarditis .- These are acute febrile disorders, and the diet is essentially the diet of the febrile state. The most common cause of these affections is the poison of acute rheumatism, which induces rheumatic fever. The diet at the outset should be an exclusive milk diet. From 3 to 4 pints of milk should be given in the twenty-four hours, diluted one-third or more with plain water or potash. This should be given in the form of 8 to 10 ounces every two hours. Abundance of fluid is essential to promote fluidity of the blood, sweating, and free diuresis. The patient should, therefore, be encouraged to make free use of alkaline drinks, I pint or more of plain water or potash or soda-water being taken at intervals in the twenty-four hours. If milk is not well taken, it may be peptonised, or it is sometimes well borne if citrate or bicarbonate of soda are added to it in the proportion of 2 to 3 grains to the ounce. In cases where there is a marked intolerance to the milk, we must have recourse to beef-teas and meat essences. These should not be strong, but may have their nutritive value increased by the addition

DIET IN DISEASES OF THE HEART

of some protein food. Further details, with appropriate dietaries, will be found in the chapter dealing with acute fevers.

If stimulants are necessary, brandy and champagne are probably the most useful. These should be given in doses of $\frac{1}{2}$ and I ounce of brandy, or I and 2 ounces of champagne, once or twice daily.

Chronic Heart Disease .- The diet for patients with chronic organic heart disease usually requires more or less careful regulation, even before compensation is lost, for digestion is always more or less handicapped by the heart lesion, with its resulting venous stasis in the liver and other parts of the alimentary tract. After compensation is lost the question of diet certainly becomes one of the most important factors in the treatment. The gaseously distended abdomen may press up the diaphragm and impede the already embarrassed respiration, thus occasioning great discomfort and restlessness. These symptoms can be greatly lessened and often entirely relieved by a carefully restricted and judiciously arranged dietary. The diet must be regulated to suit the condition of the patient and his special circumstances. General principles applicable to all cases are as follows :---

General directions :--

- I. The meals should be small in amount. More should never be taken than the patient can easily digest. Over-distension of the stomach from food mechanically pushes up the diaphragm and displaces the heart, causing palpitation and dyspnœa. In addition, if the meals are too large, the residue of the digested food in the intestine ferments and causes flatulence.
- 2. The meals should be simple, and well cooked. A simple diet (i.e. not too large a variety of courses) throws less strain on the digestive functions, and also greatly diminishes the risk of eating to excess. Improperly prepared food is a cause of indigestion, and may itself produce flatulence and discomfort.
- 3. Long intervals between the meals should be ordered, and eating between meals should be strictly pro-

hibited, as even a small portion of food taken while digestion is in progress may give rise to flatulence. The object of this restriction is to permit the stomach to have time to enable it to completely get rid of one meal before it is again filled.

- 4. Three meals of about equal size should be taken in the twenty-four hours. The midday meal can be the richest, but the total bulk should be about the same in each.
- 5. The meals should be taken as dry as possible. This lessens the distension of the stomach and does not over-dilute the gastric juice; further, fluid ingested tends to dilate the vessels, to raise arterial tension, and to increase the work of the heart. Fluid need not be restricted to a very small amount unless special indications arise, but it should be taken mainly between meals and sipped slowly. Weak tea or coffee can be taken in small amount with breakfast, and alone for afternoon tea.

In a general way, it may be said that, in all cases in which compensation is satisfactorily established, a diet of plainly prepared food, unencumbered by too many detailed restrictions, is best, but a few hints may be here given as to foodstuffs.

All highly seasoned food and condiments are better omitted, as they tempt the appetite more than is necessary. Stews and badly fried foods are apt to cause derangement of the digestion.

It will also be found advisable to restrict the carbohydrates, especially the starches and sugars; they need not be strictly cut off, unless causing fermentation and flatulence. Toast, dry bread, rolls, biscuits, may be taken, but should never be eaten warm. Lightly made and well-cooked milk puddings can be taken, but pastry and suet puddings are not suitable. Of the vegetables, potatoes (not new), cauliflower, spinach, vegetable marrow and cucumber, stewed tomatoes (the pulp only), boiled onions, stewed celery, asparagus tops, are all easily digested. The root vegetables and stalks of the green vegetables above mentioned should be avoided.

Alcohol is not necessary in the early stages of heart dis-

DIET IN DISEASES OF THE HEART

ease, and if later indicated on account of marked failure of compensation, small doses of good whisky or good old brandy may be given in measured quantity twice daily. Wine and beer are better withheld.

Diet in cases with fair compensation.—The following dietary is suitable for a case of chronic heart disease in an adult subject, when the compensation is not seriously disturbed :--

8.30 A.M. : Breakfast-

Cup of tea or coffee (one cup).

Fish, egg (with or without bacon), ham, tongue, or grilled kidney. Two half-slices of toast and a roll, with butter ; or

A half-slice of toast, oatcake, or crisp rusk, with butter.

1.30 P.M. : Lunch-Alternative meals.

Fish and potato, Fruit, with cream,	Chicken and bread sauce and cauliflower,	Chop or steak, Jelly or cream,
Cheese and biscuits,	Custard,	Fresh fruit,
Small cup of coffee.	Cheese savoury,	Small cup of coffee.
	Small cup of coffee.	

4 P.M.-A cup of tea (nothing solid to take with it).

7 P.M.-A three-course dinner, much the same as given for Lunch.

Diet rules for failure of compensation .- With failing compensation there arise various digestive disorders. Loss of appetite, flatulence, constipation, are the subjective indications which result from the congested state of the liver. stomach, and bowels which are now present. In later stages, albuminuria develops from the venous congestion of the kidneys, and the tissues may now become cedematous or water-logged, from the interference to the free return of blood to the heart.

Diet rules for failure of compensation .- The general directions already given should be closely adhered to. The diet varies according to the degree of severity of the heart failure. The diet appropriate to cases of moderate severity will first be discussed.

The patient, although ill, is not suffering from fever, and there is no necessity to place him upon a fluid diet given at short intervals. It is best to follow his usual habit, and continue having three meals a day. These should be, as before stated, small in amount, simple in character, well-cooked, and nutritive-arranged at sufficient intervals to permit of

DILATED HEART

complete removal of one meal from the stomach before the entrance of the next into it. And, in addition, the meals should be as dry as possible; soup in these cases is better avoided.

Breakfast is generally the best meal, as after the long rest there is more digestive capacity; so with this meal a large cup of tea or coffee may be permitted, and a little carbohydrate foodstuff. *China* tea, apparently, is much better for a feeble digestion than Indian or Ceylon, and should, where available, be taken.

There is no need to give a tumbler of milk, cup of Bovril, or other food at 11 o'clock. It is better to let the patient sip slowly a glass of water about an hour before the next meal is due, at 1 or 2 o'clock. The midday meal should consist of chop or fish or fowl, with some carefully prepared green vegetable (p. 403), cooked with plenty of butter, and rubbed through a sieve. A second course of stewed fruit, sweetened with Saxin, and eaten with cream junket, or custard (baked or boiled) apple cream, lemon sponge, milk blancmange, jelly with cream. Creams flavoured in different ways are allowable. No pudding containing starch is to be allowed. A little cheese, eaten with butter, but no bread or biscuit, should be taken. Half an ounce of brandy or whisky may be allowed with the midday and evening meals.

At 5 o'clock a cup of Chinese tea, unsweetened, or with Saxin, may be drunk, but no breadstuff should be taken with it.

At 7 or 7.30 the evening meal should generally be a repetition of the midday one, but it is best to take chop or other red meat only at one of the meals. The vegetables mentioned above are allowable. A second course may be permitted, and may be followed by cheese, as before, if this agrees.

A glass of whisky or brandy in half a tumbler of hot water, or a small $\frac{1}{2}$ pint of beef-tea, chicken tea, or good consommé may be taken after 10.30, but no breadstuff of any kind should be taken along with it. Three small meals will usually be ample for a cardiac sufferer; there is no question that any laxity from this diet will speedily show itself with increased flatulence.

Those patients who have been in the habit of taking dinner and high tea must give up the habit. It is very difficult to make them understand that the *midday* and *evening* meal should be very much the same in quality and quantity.

An illustrative diet sheet is here given :---

8 to 8.30 : Breakfast-

I large cup of China tea, with plenty of milk and cream.

Thin crisp toast made from "pan loaf," or Veda bread with butter and a little marmalade.

One of the following :--

Bacon (fat, crisply cooked); or fish (steamed or fried or rizzard); egg, plain boiled, scrambled, or poached; tongue, or potted meat. DIET IN DISEASES OF THE HEART

Midday meal and Evening meal-

Choice from-

- I. Fish, rabbit, fowl, game, raw-beef mince, steak, chop, slice of roast beef or mutton (hot or cold).
- 2 Vegetable : One selected from the following— Greens—e.g., cabbage, lettuce, spinach, sprouts—boiled, rubbed through sieve, and heated in butter.

Vegetable marrow or cucumber (stewed).

Cauliflower and asparagus (tops only).

Caulhower and asparagus (tops only).

Celery (stewed).

Onions (Portugal)-long stewing.

 Sweet—Stewed fruit, neutralised with soda bicarbonate, or soufflés sweetened with Saxin.

Roast apples, apple cream.

Custards (boiled or baked), with cream.

Junket, jelly creams.

- Cheese—Eaten with butter or cooked with eggs, if found to be digested.
 - Half a glass of whisky or brandy, with 4 ounces of alkaline water.
- *Evening meal*—A choice from I and 3 in the above midday meal. Two courses only to be taken. White meat in place of red meat should be taken once a day at the midday or evening meal. No cheese.

Diet for failure of compensation-advanced degree.-The feeding of the patient suffering from severe dilatation of the heart is often a very difficult matter. The liver is in a state of congestion, and unable to do its usual share in the digestive processes; the stomach is in a condition of catarrh, which has induced complete loss of appetite, and often sickness and vomiting. In these circumstances it is sometimes advisable to give the stomach complete rest for forty-eight hours, and feed the patient entirely by the bowel (see p. 221). In most cases the diet must for a time subsequently be entirely a fluid one, and should comprise milk (plain or peptonised), koumiss, Kephir, various meat preparations, and invalid foods. The following dietary is given, so as to indicate the amount of food and the variety of foodstuffs that may be recommended in these severe cases. The total nutritive value of this diet is small, but in many cases it is as much as the patient can possibly take for a week or two or more of his illness. In a few cases patients cannot even take as much as is given in this diet sheet, the amount of

SENILE HEART

fluid that can be taken being about one-half of that indicated in this regimen. In all of these cases stimulants are advisable, preferably in the form of best quality whisky or brandy.

6 A.M.-Milk (peptonised), 2 ounces.

8 A.M.-Beef juice, 2 teaspoonfuls in a little aerated water.

IO A.M.-White wine whey, 2 ounces; or koumiss, 2 ounces.

12 A.M.—Allenbury food, 3 ounces.

2 P.M.—Beef juice, 2 teaspoonfuls, either given alone, or in a little brandy and water.

4 P.M .- Milk (peptonised), 2 ounces.

6 P.M.-A few teaspoonfuls of chicken jelly.

- 8 P.M.-Albumin water and milk, I ounce of each; or albumin water and koumiss.
- IO P.M.-Allenbury food, 3 ounces, and brandy.
- 12 P.M.-Beef juice.

I A.M.-Milk (peptonised), and brandy.

3.30 A.M.-Chicken jelly, a few teaspoonfuls.

The Senile Heart.—In elderly subjects suffering from heart disease, the general rules already given are the best guide in the treatment of such patients as are below their usual weight. A smaller number, however, are over their normal weight, and suffer more from breathlessness than the preceding class, these require careful dieting to reduce the obesity without reducing their strength. And for a third class, where the failure of compensation shows itself in dropsy of the tissues, a special " dry diet" is necessary.

Diet for heart disease in obese subjects.—This dietary is also appropriate to the general run of cases of angina pectoris, where there is no serious organic disease of the kidneys.

Breakfast-

Fluid restricted to 4 to 5 ounces-tea, milk, coffee, or cream, and seltzer water.

I slice of crisp toast with butter.

I poached or boiled egg, or I fillet of fish.

I.30 or 2 P.M. : *Midday meal.*—The principal meal of the day ; should consist of two courses only.

Fish, meat, and I vegetable or {Fish and a potato. Light pudding. or {Meat and I vegetable. Pudding.

(Fluid not to be more than 4 ounces of hot water.)

DIET IN DISEASES OF THE HEART

5 P.M.-A small cup of China tea, freshly made, with cream and sugar.

7 P.M. : Evening meal (one course) .--

Fish, with toast ; or beef-juice mince.

Chicken purée, with toast.

Savoury Bovril custard.

Egg in some form.

(Farinaceous foods better avoided.)

IO P.M.— $\frac{1}{2}$ tumbler of hot water.

Dry diet for dropsy (after Balfour) .--

Breakfast-

I slice of dry toast, no butter.

I cup freshly made tea with cream.

Dinner-

4 lb. of rump-steak; or "eye" of 2 mutton chops; or an equal quantity of mutton (roasted); or beef, chicken, game, or fish; as much dry toast as desired.

Brandy or whisky, ½ ounce, and 3 ounces water.

Supper.—As much dry toast as is desired, along with $\frac{1}{2}$ ounce of brandy or whisky in 3 ounces of water; nothing more.

(It is not desirable that patients in this condition drink much, but if thirsty, they may be allowed to sip slowly 4 ounces of water an hour before meals.)

Aneurism.—Rest, a restricted diet with a limited amount of fluid, together with potassium iodide, form the chief points in the treatment of aneurism. The starvation diet recommended by Tufnell is only applicable in a very small proportion of cases. Tufnell's diet is as follows :—

Morning meal.-2 ounces of bread and butter, with 2 ounces of milk or cocoa.

Midday meal.-3 or 4 ounces of meat, with 2 to 3 ounces of bread or potato, and 3 to 4 ounces of water.

Evening meal.-2 ounces of bread and butter, with 2 ounces of milk or tea.

This rigid regime is only advisable in well-nourished subjects, especially those with a plethoric tendency. It is quite unsuitable in debilitated subjects. In the latter there is sometimes an enfeebled digestion, and it may be advisable to have recourse at the outset, to a milk or lacto-vegetarian diet. The important points to attend to in framing the dietary in all cases are the following :—

 Restriction in the amount of fluids of all kinds. Not more than from 20 to 30 ounces in the twenty-four hours.

DIET IN ANEURISM

- Meats and meat foods to be given in very sparing amount, the stimulating effects of these foods on the circulation being prejudicial.
- A light, simple, nutritious diet, given thrice daily, with no food between meals. The meals should be much on the lines of the diet laid down on p. 548.
- Alcohol in all its forms is inadvisable, excepting in cases of feeble digestion where its use in small doses may prove beneficial.

CHAPTER XXIV

DIET IN RENAL DISEASE

	PAGE			1	BOAG
Indications for treatment .	410	Other renal disorders			417
Bright's disease-Acute nephritis	411	Lithæmia-gravel			418
Subacute and chronic nephritis	412	Oxaluria			418
Use of a chloride-free diet .	416	Phosphaturia			419

In health the kidneys extract from the blood the excess of water, and the products of nitrogenous waste-urea, uric acid, etc. There is a definite relation between the quantity and quality of food ingested and the state of the urine. Thus a concentrated dry diet diminishes the amount of urine and renders it more acid; a liquid diet, e.g. milk, has diuretic properties, increasing the amount of urine voided. Animal foods and the more highly nitrogenous vegetable foods increase the amount of nitrogenous waste products in the urine, and also increase its acidity. Vegetable foods, on the other hand, lead to an increase in the salts of the urine ; they tend to make it less acid, or even alkaline in reaction. A dry diet, and one which contains a high proportion of protein, throws a greater strain on the kidneys than one which contains much fluid and in which the proportion of protein foods is small in amount (see Appendix, p. 578). Advantage is taken of these facts in the treatment of nephritis and other kidney disorders, the indications in treatment being—(a) to lessen the amount of work thrown upon the kidneys; this is effected by diminishing the proteins, and especially the animal proteins, in the food; (b) to avoid articles of food which during their excretion may irritate the diseased organs, such as alcohol in all its forms, spices, ginger, and the like; (c) to maintain a permanent modification 410

of exi

exa hea tio

nis ne

tio ke res va esj At

un

as

th

sh

ho

pl

Wá

hc

su

ex

ur

ec

110

ta

tw

qu

in

ea

fr

di

is

a

in

ACUTE NEPHRITIS

of the diet along these two lines from the time that the existence of renal disease has been detected.

Acute Nephritis .- General considerations. - It must be borne in mind that many cases of acute nephritis are not examples of a primary inflammation occurring in a previously healthy organ, but are really examples of an acute inflammation supervening in a patient who was previously the subject of subacute or chronic nephritis. It is important to recognise this, because care must be taken in all cases of chronic nephritis associated with an acute exacerbation of inflammation not to lessen the general strength of the patient by keeping him for too prolonged a period on an unduly restricted dietary. The dietetic treatment of acute nephritis varies slightly according to the type of the disease, more especially as to the presence and severity of general dropsy. Attention will first be directed to the treatment of a simple, uncomplicated case of a primary acute nephritis, such as is associated with not more than a slight degree of œdema of the tissues.

Primary acute nephritis .-- In sthenic individuals all food should be withheld for the first twenty-four or thirty-six hours, during which diluents may be given in the form of plain water, potash or soda water, Salutaris, or Apollinaris water, to the extent of from 2 to 4 pints in the twenty-four Barlev-water, rice-water, or toast-water may be hours. substituted if desired. Thereafter the diet should consist exclusively of milk, from I to 3 pints, increasing, it may be, up to 4 or 5 pints, in the twenty-four hours, diluted with an equal amount of water as above. In cases where milk is not readily digested, whey may be substituted with advantage, and, similarly, I pint or more of buttermilk in the twenty-four hours may advantageously replace an equal quantity of milk, the buttermilk allaying the thirst and improving the state of the digestive tract. The milk is more easily digested when administered in small quantities, e.g. from 8 to 10 ounces every one and a half hours. If there is difficulty with the digestion of milk, it may be given peptonised or pancreatised. As the general condition of the patient and the state of the urine improves, the milk may be reduced in amount and its nutritive value increased by the addition

DIET IN RENAL DISEASE

get

vas

rev

tio

as

In

in

of

116

ti

b

16

d

a

h

ν

p

а

of Benger's food, Allenbury diet, Horlick's malted milk, Plasmon, or similar preparation; and, later, by the addition of bread and butter, milk puddings, fruits, and green vegetables, with, if desired, a cup of tea. Meat in the form of fish, chicken, tripe, or sweetbread may be added to the diet, usually about the fourth week, and may be continued, provided its use is not followed by an exacerbation of symptoms — œdema, albuminuria, hæmaturia. Various vegetable soups, such as tomato soup, lentil or pea soup, are also useful at this period. A full ordinary diet should not be allowed for at least a month after the complete disappearance of albuminuria from the urine.

Acute nephritis, with pronounced anuria and anasarca.— Here the amount of food and drink should be restricted to the smallest possible quantity, e.g., from 2 to 3 pints daily of milk diluted with carbonated water. Buttermilk may be substituted with advantage. This regime should be kept up for four or five days, by which time, in favourable cases, an improvement in the condition of the patient will allow of the treatment laid down in the preceding paragraphs.

Disadvantages of an exclusive milk diet, and means by which overcome.—Some patients show a marked intolerance for an exclusive milk diet, and for these the fermented milks, koumiss or Kephir, may be recommended. Such patients may be able to take buttermilk, whey, or various pancreatised preparations in place of ordinary milk. The addition of rice-water, barley-water, or oatmeal-water to the dietary promotes the toleration of a milk regime, and, in the same way, the administration of an imperial drink is of service. The constipating effects of a milk diet may be counteracted by the use of Philp's milk of magnesia, or Dinneford's fluid magnesia, or plain citrate or sulphate of magnesia. Any tendency to diarrhœa may be checked by the addition of lime-water,

Subacute and Chronic Nephritis, including Granular Contracted Kidney.—The principles underlying the dietetic treatment are essentially the same for the different varieties of subacute and chronic Bright's disease. One important essential in treatment is to bear in mind that the appropriate dietary for these čases frequently depends more on the

CHRONIC NEPHRITIS

general nutrition of the patient, and on the state of his cardiovascular system, than on the condition of the kidneys as revealed by the results of urinary analysis. The great indication in treatment is to relieve the strain on the kidneys so far as possible, compatible with the maintenance of a good condition of general nutrition and a satisfactory blood-pressure. In this connection reference may be made to the great importance of efficiently promoting the vicarious excretions of the skin and bowels in all forms of chronic nephritis. The dietetic treatment of a typical case of subacute or chronic nephritis will first be considered, and thereafter the modifications in this treatment that are called for in certain cases will be referred to.

Dietetic treatment of subacute or chronic nephritis, including renal cirrhosis.—The chief indication in treatment is to diminish the strain on the renal function by restricting the amount of animal protein food, especially meats, and by prohibiting the use of alcohol in all its forms. In sthenic individuals a prolonged course of a milk diet, or a lactovegetarian diet, should be recommended, the diet for these patients being similar to that recommended in cases of arterio-sclerosis (p. 394). The favourable results from this regime may be seen in an improved state of the urine, a lowering of the blood-pressure where that has been increased, and an improvement in the general condition of the patient. A suitable diet of a largely lacto-vegetarian character, appropriate to a working-man who is off work, or engaged in light work only, is as follows :—

Breakfast-Porridge and milk, tea, bread and butter.

Midday—Bowl of soup,¹ bread and cheese, macaroni, vegetables, or fruit. Evening—Milk, egg, bread and butter, cheese or jam, and vegetables or fruit, if these were not taken at the midday meal. Eggs should be partaken of sparingly, and should not form a part of each day's dietary. White meats may later be added to the dietary, in the form of fish, chicken, tripe, or sweetbread. (See also Light Diet, p. 548.)

In the case of well-to-do patients a good alternative dietary is as follows :--

Breakfast-Café au lait, with plenty cream; Vienna rolls or toast and butter, marmalade.

¹ Made entirely from vegetable stock.

a

w

p

to

a

d

d

- Lunch—To be selected from the following (not more than two courses to be taken):—(a) Vegetable soup. (b) Steamed fish, fish soufflé (made up with cheese or savoury sauce); or eggs occasionally in the form of omelet or soufflé. (c) Light farinaceous pudding or stewed fruit, with cream.
- Dinner-Repetition of the midday meal, three courses, however, being allowed. Sweetbread, tripe, chicken, rabbit, or game may occasionally be allowed.

The use of red meats should be restricted, as there is no doubt that red meats are decidedly less suitable than white meats. Highly seasoned foods should also be avoided. since they tend to over-eating. Meat of any kind should not, as a rule, be allowed more than once daily. It will be noted that vegetable soups are recommended in the above diet sheets. Soups made from rich meat stocks should be avoided, because of the large amount of extractives present. Special attention may be drawn to the value of made-up dishes, in which an animal protein food is combined with carbohydrates, such as rice or macaroni, in varying proportions. Other vegetable savouries are given on page 528. By this means the patient gets a meat dish, but, on account of the smaller amount of animal protein, he gets it in a form which exerts a lesser strain on the tissues. The nature and amount of fluid to be allowed is important. Care must be taken that the diet should not be such as to induce a state of hydræmic plethora, which would react unfavourably on the heart and circulation, and further aggravate and complicate the patient's general condition. Alcohol in all its forms should be prohibited; tea and coffee should only be given in small quantity, but the patient should be encouraged to drink fluids in the form of plain water, carbonated water, Salutaris, or Apollinaris water, preferably to be taken on an empty stomach. A good system is the administration of a large tumblerful of hot water, to be taken the last thing at night and first thing in the morning, and again an hour before the midday meal. Care must, however, be taken not to overload the system with fluid, the amount of fluid to be ordered being gauged from a study of the amount of urine excreted and the condition of the blood-pressure. Special care must be taken in this direction in cases associated with

CHRONIC NEPHRITIS

a distinct increase in the blood-pressure, and also in cases with general dropsy. Finally, it should be emphasised to patients with chronic nephritis that they should continue to have regard to their diet along the lines laid down above, even although all the *subjective* symptoms of renal disease may have disappeared. Attention will now be directed to the treatment of special cases.

Cases associated with threatened uræmia.—Here the dietetic treatment is that given for acute nephritis. Food should be given in small quantity at a time, and in cases associated with vomiting or sickness should be given pancreatised.

Cases associated with marked impairment of general nutrition, anæmia with persistence of blood and albumin in the urine.—In this class of case it is important not to starve the patient in our attempt to improve the state of the kidneys. Experience has proved that occasionally a milk diet, or a lacto-vegetarian diet, fails to exercise its usual ameliorating effect on the state of the kidneys, as revealed by urinary analysis, and actual benefit accrues to the patient from the administration of a diet which contains a more liberal amount of animal protein food in the form of fish, chicken, and white meat than is allowed in the dietary given above. Those cases are, however, exceptional, and call for careful experimentation with the diet. In this class of case the writer has found special benefit from the use of buttermilk and lactic acid bacilli.

Cases with marked increase in blood-pressure associated with dropsy.—A special point to attend to here is the amount of fluid to be allowed. This has already been alluded to, as has also the fact that close attention must be paid to the state of activity of the skin and bowels as important adjuvants in treatment.

Cases benefited by alcohol.—While alcohol is better withheld entirely in subacute and chronic nephritis, cases are occasionally met with in which the beneficial effects of a little alcohol on the weakened digestive tract or circulation more than outweigh the baneful effects which it exerts on the kidneys. In these patients half an ounce of whisky may be prescribed, to be taken once or twice daily, at meal times; but this should be discontinued as soon as possible.

DIET IN RENAL DISEASE

es

le

B

L

Treatment of Chronic Nephritis by a Chloride-free Diet .- In recent years attention has been directed to the therapeutic value of a diet prepared, cooked, and taken without salt, in the treatment of chronic nephritis, especially when associated with dropsy. Particular attention has been directed to this subject by Widal, and this system of treatment has been largely used by French clinicians. A salt-free diet is now one of the recognised dietaries in some of the leading Parisian hospitals. The same diet has been recommended for other morbid conditions, notably chronic heart disease associated with dropsy, persistent diarrhoa, and cirrhosis of the liver with ascites. The rationale of a salt-free diet in cases of œdema and dropsy is fairly intelligible. Sodium chloride has a high osmotic equivalent, and it tends to retain fluid in the tissues. Its omission from the diet may therefore be expected to promote the elimination of dropsical effusions. The normal salt requirement in health is from 15 to 30 grains daily, but the majority of persons consume about 1 ounce or even considerably more. In the salt-free diet, foods are selected which contain the minimum of inorganic salts, and no salt is used in the cooking, or eaten as a condiment. A practically salt-free dietary is made up from the following articles of food :--Milk, bread made without salt, eggs, chicken cereals cooked without salt, butter, fruits, jellies, tea, and coffee. The results of treatment by a salt-free diet in cases of renal disease associated with dropsy have been by no means uniformly satisfactory in the hands of those who have tried this system. There is no question, however, that the beneficial effects of this treatment in some cases are quite remarkable, the results of treatment leaving no reasonable doubt as to the profound therapeutic value of a salt-free regime in these cases. In cases of nephritis, therefore, in which the dropsy of the tissues persists in spite of the application of the ordinary measures-dietetic and other-a diet which is largely chloride-free should certainly be tried. The following is an appropriate dietary, a little white meat cooked without salt being allowed occasionally.

Salt-free dietary.—No salt to be used in the cooking, or eaten at table. The best way to get over the difficulty of giving a salt-free diet is to make milk puddings made with

ALBUMINURIA

eggs the staple, the flavouring being varied between vanilla, lemon, orange, nutmeg, cinnamon, chocolate.

Breakfast-

Porridge and cream, flavoured with syrup or sugar ; or

Cup of tea with plenty milk; toast or roll specially prepared, and butter.

Lunch-

Eggs or prairie oysters, or egg flip, or sweet custard; or

Roast chicken, with toast or roll as above ; potato, or tomato. Any farinaceous milk pudding, or jelly, or cream.

Afternoon Tea-Cup of tea, with wafer of toast or sponge biscuit. Dinner-On same lines as Lunch; chicken not to be taken oftener than

once a day.

In cases where a more rigid chloride-free diet than the above is tried without marked benefit speedily resulting from the treatment, the diet should not be indefinitely continued, as the complete withdrawal of chloride of sodium from the food has occasionally been observed to aggravate the condition.

Dietetic Treatment of other Renal Disorders.—No special reference is necessary to the dietetic treatment of other renal disorders. These have all to be treated along the general lines indicated on p. 410. One special point should, however, be noted. In conditions associated with pyelitis, attention should be directed to the reaction of the urine. Benefit is sometimes obtained by prescribing a diet rich in vegetable substances, so as to reduce the acidity of the urine. A meat meal should not be given more than once daily (see also p. 526). In cases of tuberculous disease it may be advisable to ignore to a great extent the condition of the urine, and to concentrate attention on the general condition of the patient.

Albuminuria is merely a symptom, and as such hardly calls for consideration here. The first point to determine is whether the albuminuria is a result of demonstrable organic disease such as acute, subacute, or chronic nephritis, or whether it is of a so-called functional type such as occurs after exertion, or, in a few cases, during the height of digestion. The albuminuria of adolescence is closely related to the albuminuria of posture. When the albuminuria depends on organic kidney disease, the appropriate dietetic treatment should be carried out; in other cases, no special dietetic rules apply,

2 D

ti

a

fe

C

n

d

with the exception of restricting the immoderate use of animal proteins, especially red meat and eggs.

Lithæmia: Uric Acid Diathesis: Gravel.-The uric acid excreted in the urine is derived from two sources: from the food (exogenous purins), and from tissue metabolism (endogenous purins). The former only can be influenced by diet. While the acidity of urine is not due to uric acid but to acid sodium phosphate, the deposition of uric acid occurs in an acid urine, and it may be desirable to make the urine temporarily neutral or slightly alkaline in reaction. In this connection it is important to note that milk and vegetable food favour alkalinity of the urine, while meat foods tend to make the urine acid. The free use of fresh green vegetables should therefore be encouraged, as their alkaline salts are of value in tending to promote an alkaline state of the urine. Moreover, certain articles of diet are rich in purins, e.g., sweetbreads, thymus, tea, coffee, lentils, and meat, and these must be restricted or, it may be, withheld for a time. At the same time it must be borne in mind that an excessive meat diet is not by any means the sole cause of lithæmia; not infrequently the condition arises from the excessive use of farinaceous and saccharine foodstuffs. Abnormal decomposition of these foodstuffs in the intestine is followed by derangement of the liver function, with resultant changes in the blood and urine (lithæmia). Diluents have special value as general diuretics, and are further useful in correcting the catarrhal state of the pelvis of the kidney which is frequently present in these cases, and is a contributory factor in the etiology of the condition. (See also Auto-intoxication, p. 346; Purin-free diet, p. 531; and Gout, p. 444.)

Oxaluria.—In oxaluria the greater part of the oxalic acid excreted in the urine in the form of oxalates is derived solely from the food or from the products of the decomposition of the food in the alimentary tract. The treatment of oxaluria consists, therefore, in withholding from the diet substances rich in oxalic acid, such as cocoa, black tea, spinach, tomatoes, rhubarb, pepper, sorrel, figs, strawberries, apples and pears, and in the administration of a diet little prone to fermentation and decomposition in the intestinal

OXALURIA

tract. Raw fruits and vegetables which contain citric, malic, and other organic acids have an important relation to the formation of oxalic acid. The diet appropriate to this condition, therefore, consists chiefly of various meat foods, milk, eggs without the yolk, and stale bread or rusks; this diet also acts beneficially by increasing the acidity of the urine due to increase of the acid phosphates, which help to keep the oxalates in solution. The free use of diluents, aided by small doses of sulphate of magnesia, is an important adjuvant to treatment. Dilute mineral acids, hydrochloric or nitro-hydrochloric, are of value if taken in 15 to 20 minim doses immediately after food (see also Auto-intoxication, p. 346).

Phosphaturia.—The occurrence of phosphaturia is favoured by a diet rich in fruit and fresh green vegetables, and it is diminished by a diet from which these are excluded. Meat, eggs, milk, cheese, cereals, and legumes should therefore comprise the dietary in these cases.

t

e

CHAPTER XXV

ci m b b a tl

0

od noli a c

TUBERCULOSIS

PAGE	PAGE			
Introduction 420	Diet for feeble digestion-continued			
Principles of feeding 421	(b) A largely meat dietary 431			
Dietary-	(c) Intermediate diets 432			
Practical points in the feeding . 423	Tuberculosis of intestines, etc 433			
Diet for well-to-do classes 424	Hæmoptysis 435			
Diet for working-classes 425	Laryngeal tuberculosis with			
Directions for economical home	dysphagia 436			
feeding	Tuberculosis of kidney and bladder 439			
Diet for cases with feeble diges-	Various forms of surgical tubercu-			
tion-	losis 439			
(a) Fluid dietary-mainly milk. 430	Tuberculosis in children • . 440			

Introduction. — Tuberculosis is essentially a wasting disease, conspicuous features of the condition being loss of appetite, disturbed digestion, interference with assimilation, and a resultant loss of flesh—both muscle and adipose tissue. One essential in treatment, therefore, is to improve the resistant and recuperative powers of the body by getting the patient to eat properly, and to eat a sufficient amount.

There is no hard and fast rule for the dieting in tuberculosis. The disease may show itself at all ages, and in many varied forms; the stage and severity of the disease, and the presence or absence of special complications, have to be considered. Thus the diet of a young subject affected with acute tuberculosis, where there is extensive and active mischief with fever, and general constitutional disturbance, differs from that of a patient whose weight is almost average for his height, and in whom there is a limited and quiescent lesion. Similarly, hæmoptysis, tuberculosis of larynx with difficulty in swallowing, dyspepsia due to general tuberculous intection, tuberculous enteritis with associated gastric disturbance, tuber-

culosis of the kidney and urinary tract, the glandular enlargements due to tubercle, and the various surgical affections of bones and joints, all require a regimen of their own. It will be most convenient first to discuss the Principles of Feeding, and the dietetic treatment of tuberculosis generally, and after that to take up the special indications in tuberculosis of the various organs.

The Principles of Feeding .- In considering the principles of feeding it is necessary to refer to the importance of thorough oxygenation of the blood, a therapeutic factor which bears directly on the processes of general nutrition. As the proper method of oxygenating the blood is by the continual supply of fresh air and sunlight, the patient should, so far as possible, live in the fresh air day and night, irrespective of the weather. This promotes a good appetite, increases the digestive powers, and so enables the full effects of a judicious dietary to be obtained. A further important point is, that breathing should be carried out properly. It is of comparatively little value to put a child or young person who is a mouth-breather on to a proper dietary, if the oxygenating power of the blood and tissues is greatly below the normal, from a cause which can be readily removed. Breathing exercises, carried out in a systematic and thorough manner, are frequently of the greatest value in these cases.

As has been stated above, tuberculosis is a wasting disease, therefore the main point in the dietetic treatment is to *increase* the amount of food, so that the patient's weight shall increase and remain stationary at a little in excess of the patient's highest known weight before becoming infected with tuberculosis. There is great variety of opinions among sanatorium physicians as to the quantity of food necessary to do this, some believing in a process of forced feeding, in which a large excess of food is taken; this system is not to be commended. It is probably safe to assume that those physicians who use the lowest dietary standards consistent with satisfactory gain in weight are adopting the soundest lines of treatment.

While the food as a whole has to be increased, special importance attaches to the increase of the proteins and fats.

Bardswell and Chapman found that by increasing the

amount of protein up to 150 grammes daily, *i.e.*, by an increase of from 25 to 30 per cent. on the amount of protein found in a normal diet (Voit standard, see p. 20), the best results from a clinical and metabolic standpoint were obtained.

she

giv

ea

be

his

cu

th

is

ar

di

m

fa

p

ir

N

t

с

C

Increasing the intake of protein beyond this point, viz., 150 grammes daily, is not associated with any better clinical results, and the extra protein ingested is immediately excreted, throwing a considerable strain upon the excretory organs. With regard to fat and carbohydrates, in the large majority of tuberculous cases, the importance of energy-giving food is recognised, especially when the patient is much below the proper body-weight.

Fat is the best energy supplier, being less bulky, and it is as a rule more readily taken in these cases. For a tuberculous patient not engaged in active muscular exercise, an increase of 30 per cent. of the fat and carbohydrate foodstuffs usually suffices; if the patient is taking muscular exercise, a larger amount of these foodstuffs could be consumed.

As a rough estimate of the extent to which the nutritive material should exceed the normal diet of a non-tuberculous subject, it may be said that the diet in a case of tuberculosis should contain about one-third more. Of this third, the greater part should be given in the form of animal protein, and more especially *meat*, *eggs*, *milk*. Animal proteins are selected because there is good reason for believing that they have a very special value in the treatment of tuberculosis. The explanation of this special value is, I believe, to be found in part in the special influence of a diet rich in proteins on the thyroid gland, as shown by the results of experimental observations (p. 557). The fats and carbohydrates are mainly increased by the addition of milk, butter, cream, yolk of eggs. There is no special virtue in increasing the breadstuffs and farinaceous foods.

The general principles to be followed in the dietetic treatment of tuberculosis have been admirably summed up by Bardswell and Chapman as follows:—

1. The amount of protein in the physiological diet should be increased by 30 per cent., and this increase should be maintained until the disease is obsolete.

2. If the patient is under weight, the physiological diet

GENERAL PRINCIPLES IN FEEDING

should also be increased 30 per cent. in the purely energygiving foods, viz., either in fats or carbohydrates, or partly in each. This increase should be maintained until the weight becomes stationary at a few pounds in excess of the patient's highest known weight before becoming infected with tuberculosis. A decrease of 15 per cent may then be made, and the diet, thus altered, should be continued until the disease is obsolete.

3. Patients with constitutional disturbance associated with anorexia or dyspepsia usually require a somewhat concentrated diet, so as to give the comparatively large amount of nourishment in a but slightly increased bulk of foodstuffs.

4. The meals should be well cooked, varied, and given as far as possible at considerable intervals, and reliance should be placed upon plain foodstuffs whenever possible; proprietary invalid foods should only be used when ordinary foods cannot be taken.

The Diet.—From the outset the patient must be impressed with the fact that the diet is of primary importance in the treatment of the disease, and must be kept up so long as the condition is present. Whenever the patient tends to grow careless, the injunctions concerning the diet must be repeated. Directions should not be given in a general way, but should be detailed, special mention being made of the food to be eaten and the food to be avoided. The hours for taking food and the amount to be taken should be carefully outlined. It is generally better to give written instructions concerning the diet, as the patient is apt to be forgetful, more especially if he has certain likes and dislikes.

The diet should be restricted to three good meals a day, with two snacks at suitably separated intervals. Thus if breakfast be at 9 A.M., lunch at I P.M., dinner at 7 P.M., a light snack may be allowed at 7 A.M. and at 4 P.M. It is unvise in such cases to allow further extras of any kind between meals. If the patient sleep well, it is better not to give anything by night. If wakeful, a cup of beef-tea or diluted warm milk may be allowed through the night. The food must be nicely prepared, daintily served, and varied as much as possible. It is not as a rule advisable to give much fluid at meal-times. Where the extra nourishment required

is given in the form of milk, not more than one tumblerful should be given with meals. The quantity of food should be increased as appetite advances; it is noteworthy that a patient in the most favourable conditions of fresh air and sunlight may be able to digest and assimilate an extra diet of six to eight raw eggs daily, whereas under less favourable conditions in a town, not more than one or two eggs daily could be assimilated without deranging the digestion.

mid

rec

ski

ob

die

Br

Di

Te

Su

fra

m

at

th

di

cl

B

ai

12

Amongst the well-to-do class.—The extra nourishment required can be given either in the form of 3 pints of milk extra daily, or two to three eggs and 2 pints of milk, or as underdone red meat, 6 to 8 ounces. More commonly it is supplied by a judicious combination of these foods. The eggs may be taken raw (p. 47), or added to milk or soup, or $\frac{1}{2}$ lb. raw meat or meat juice may be added to the daily dietary.

A typical dietary, framed for an average case of fair digestive capacity and free from complications, is here given. A choice is given for the chief courses in the menu. It will be observed that the diet contains a restricted amount of bread, breadstuffs, suet puddings, and the like, which predispose to fermentative changes.

8 A.M. : Breakfast-

Coffee, or cocoa, or tea, made mainly with milk-two breakfast cups.

One of the {Egg-plain boiled, scrambled, or poached—one or two. following {Bacon, ham, tongue, herring or fish, meat rissoles.

Toast, two to three half-slices ; roll or oatcake ; plentiful supply of butter.

II A.M.—Milk, $\frac{1}{2}$ pint, to which may be added one or two raw eggs. 1.30 P.M.: Lunch—

Fish or entrée, an ordinary helping.

Meat-roast, grilled steak, or chop (rather underdone), and vegetable.

Custard, curds, stewed fruit and cream, soufflés, or omelets. Milk, $\frac{1}{2}$ pint.

4 P.M.-Cup of tea with cream, bread and butter, slice of cake.

7 P.M. : Dinner-

Soup, about 8 ounces of clear consommé.

Fish or entrée.

Meat and vegetable.

Pudding. Savoury, or biscuits and cheese. Milk, 1 pint.

With any tendency to sleeplessness, a cup of clear soup is of special value, or a glass of hot milk taken at bedtime.

TUBERCULOSIS—DIET FOR WORKING-CLASSES 425

If the custom of the patient is to take the chief meal of the day at midday, and a late meat tea, the evening meal may be as follows :---

Fish or egg.

Meat, ham, sausage, or brawn.

Cold sweet-such as cornflour shape, custard, or stewed fruit.

Milk, 1 pint, flavoured with cocoa or coffee.

Biscuits, butter, and cheese.

Amongst the working-classes.—Here the extra protein required may be got from the cheaper meats and fish, from skimmed milk, and from the pulses. The extra fat may be obtained in the form of margarine. The cost of the following dietary works out at about 1s. the day:—

Breakfast-

Bowl of well-boiled porridge, made with half milk and half water; milk, $\frac{1}{2}$ pint.

Bacon, egg, or fish.

Bread and butter.

Cocoa or coffee, made with milk-breakfast cup.

Dinner-

Meat, potatoes, and green vegetable. Suet pudding, with jam, treacle, or stewed fruit. Milk, $\frac{1}{2}$ pint (skimmed).

Tea-

Tea made with skimmed milk. Bread and butter.

Supper-

Soup, made from pulses (lentil, pea, bean); or porridge and milk; or sausage, ham, or cold meat. Bread and butter.

Milk, ½ pint.

A still cheaper dietary may be necessary, and may be framed by using skimmed milk in place of sweet milk, margarine instead of butter, also by using the cheaper meats at 5d. to 8d. per pound, and making more use of lentils and the cheaper varieties of cheese.

The following directions will be found useful for the dietetic treatment of tuberculous patients of the poorer classes living under home conditions. These are taken from Bardswell's admirable work on this subject.

Directions for economical home feeding for patients living at home—for instance, those attending out-patient departments at hospitals, etc.—It is by no means easy to direct

show

adv

the

and

ioin

con

bul

but

but

or

pin voi

COS

Ar

yo

the

for

or

m

of

m

ei

SU

h:

le

m

Т

a

efficiently the dietetic treatment of tuberculous people belonging to the working-classes, unless they are immediately under supervision, *e.g.* in an institution. In our experience, the prescription of a definite diet to consumptive patients among the poorer classes is not satisfactory, as, for the most part, they have not the means at home of carrying out the instructions at all accurately.

We have obtained more satisfactory results in such cases after giving general directions, as under :---

You require to take much more food than you did before you became consumptive. Do not hurry over your meals; you will feel satisfied frequently before you have eaten enough, and you must continue to eat, even when you do not want more food. Your appetite is no guide as to the amount you need. The best way to find out whether you are eating enough is to weigh yourself every week, always at the same time of day, and in the same clothes. If you have not gained at least one pound during the week, you will know you have not been eating enough.

What food to buy, and how to cook it.—The following is intended to give you a rough idea as to how you can arrange your meals most satisfactorily, and the amounts of the various foods you require :—

Breakfast.—¹/₂ pint of porridge, with milk and sugar ; a rasher of bacon or a herring, etc. ; a round of bread ; tea or coffee.

- Dinner.—Two large chops, or a large plateful of meat, with plenty of potatoes; a teacupful of milk pudding, or a large slice of suet pudding, half a round of bread, and a glass of milk.
- Tea.—At least three rounds of bread and butter, with jam ; or, if you can afford it, other relish.
- Supper.— $\frac{1}{2}$ pint of pea, bean, or lentil soup, or $\frac{1}{2}$ pint of porridge; two rounds of bread, with sufficient cheese for both pieces; and a glass of milk.

If you take this diet, you ought to gain at least a pound a week in weight; but if you do not, your best course is to take more milk until your weight increases.

The above diet should cost you about 6s. 6d. per week, but you will require to be careful as to what you buy, and the following notes will probably be of service to you in

showing you how to spend your money to the greatest advantage :---

Meat.—If you cannot afford to buy English meat, buy the best foreign, which contains just as much nourishment, and will not cost you more than $6\frac{1}{2}d$, per pound for the best joints. If you cannot afford to buy joints, you must be content to buy "pieces." Make full use of tripe, sausage, bullock's liver, and kidney, which are cheap and nutritious, but do not waste money on veal and lamb.

Butter.—Buy butter at Is. a pound, if you can afford it, but if money is scarce, buy good margarine instead, at 6d. or 8d.

Milk.—You can always get new milk at $1\frac{1}{2}d$. or 2d. per pint; but if you cannot afford to buy much new milk, buy what you can afford, and make up with separated milk, which will cost you 1d. or $1\frac{1}{2}d$. per quart.

Cheese.—Dutch cheese will cost you $4\frac{1}{2}d$. to $6\frac{1}{2}d$, and American 6d. to 7d. Do not buy more expensive cheese, as you will get no more nourishment for the extra cost.

Eggs.—Except during the early summer, eggs are always an expensive form of food; therefore, do not spend more on them than you can help.

Oatmeal.—Oatmeal is one of the very best and cheapest foods you can have. Buy coarse Scotch oatmeal, Provost or Quaker oats, and have a plateful of porridge every morning; and, if you like it, occasionally at supper instead of the soup.

Dried Peas, Beans, and Lentils.—These, like oatmeal, are most valuable foods for you, and should be used every day, either boiled as a vegetable for dinner, or as a soup for supper. You can buy them at the grocer's; the peas and haricot beans will cost you $2\frac{1}{2}$ d. per pound or pint, and the lentils 2d.

Potatoes.—These are required every day, and you will save money if you buy at least a stone at a time.

Fish.—Buy fish instead of meat occasionally, for the sake of a change—either cod, plaice, herrings, bloaters, Findon or fresh haddocks, or whatever fish is in season and cheap. Tinned salmon, at 5d. a tin, is a cheap and nutritious food, and makes a good change for supper.

The following rough directions for cooking may be of use :---

Porridge.—Stir oatmeal gradually into boiling water, add a pinch of salt, and cook gently, stirring occasionally, for an hour (Quaker and Provost oats take only 20 minutes to cook). Allow 2 teacupfuls of water and 2 level tablespoonfuls of oatmeal to each man.

Lentil, Pea, or Bean Soup.—Soak the seeds in cold water overnight. Boil gently in plenty of water until soft ; the cooked seeds may either be eaten as a vegetable, or they may be beaten to a fine paste, or, better still, rubbed through a sieve ; add a little of the liquid in which they were boiled, and a flavouring if required. To form a highly nutritious soup, allow 3 level tablespoonfuls of raw seeds for each man.

Suet Puddings.—(1) Allow I level tablespoonful of dripping, 3 level tablespoonfuls of flour, and a large pinch of baking-powder per man. Mix the dripping thoroughly with the flour and baking-powder. Make the whole into a paste with a little water, form into a roll, flour the surface, tie up tightly in a pudding-loth, and boil for 2 or 3 hours. Serve with syrup, gravy, or jam.

(2) Or the above paste may be rolled out flat, and jam or syrup spread upon it. Roll, fold in the ends, flour the surface, tie tightly in the pudding-cloth, and boil for 2 or 3 hours.

(3) Allow i level tablespoonful of dripping, 3 level tablespoonfuls of flour, a large pinch of baking-powder, and a little sugar and fruit for each man. The fruit may be either currants, figs, or dates, chopped up fnely, or raisins. Mix the flour and dripping and sugar, add the fruit, and make into a paste with a little water, flour the surface, and tie tightly in a cloth; boil 2 or 3 hours. Instead of the fruit, a little syrup and a pinch of ground ginger may be used in the above mixture.

Milk Pudding.—Allow for each person 2 level teaspoonfuls of rice, sago, tapioca, etc., and $\frac{3}{2}$ pint of milk and a small teaspoonful of sugar. Put the rice, sugar, and milk, with a pinch of salt, into a pie-dish, and bake slowly in the oven for 2 or 3 hours.

Tuberculosis in Cases with Impaired Digestion.—Tuberculosis is frequently accompanied in its severer forms with anorexia, nausea, vomiting, and fever, and the question has to be faced how a patient with these symptoms can be got to take the above standard dietary.

Anorexia is a marked feature often met with in early tuberculous cases. This anorexia has developed gradually, and is associated with progressive loss of strength and weight, and the patient may be anæmic or obviously run down. In these early cases there is probably nothing organically wrong with the digestive organs. The best treatment for the condition is to place the patient under good hygienic conditions, with the spit stril the

stiti

cult

in t

the be his me but and is ade nai pr(eas pre gri di nu gr th SD of cł

SC

p.

Cź

a

tl

C

p

F

n

with rest, continual supply of fresh air and sunlight, and at the same time give the generous diet above recommended, in spite of the absence of appetite. The result of this is a striking improvement in appetite, the patient soon acquiring the ability to digest and enjoy the food.

A second form of anorexia associated with much constitutional disturbance, e.g., high fever, sweating, is very difficult to feed. In itself, the fever accompanying the anorexia in tuberculosis cannot be regarded as a reason for reducing the amount of food. The patient, however, is often found to be quite unable to take the large bulky meals necessary for his condition, on account of the dyspepsia set up. The meals have then to be presented in a less bulky form, but still containing the necessary increase of protein. The anorexia accompanying a long-standing case of tuberculosis is generally due to impaired digestive power, and has, in addition, symptoms of distension and flatulence after meals, nausea, and vomiting. In these circumstances the increased protein must be supplied, but has to be given in the most easily digested form. In order to do this the food must be presented in smaller bulk, and it is better often to give the greater part in a fluid or semi-solid form, solid food being diminished.

To effect this, all foodstuffs having a large bulk and small nutritive value must be eliminated from the diet, viz., potatoes, green vegetables, porridge, pulses, bread, suet puddings; and this must be replaced by other foodstuffs of equal value, butsmaller bulk. This may be done by increasing the amount of animal foods, giving more raw-meat rissoles, mince, steak, chop, etc.; or the milk may be "fortified" by the addition of soluble casein preparations, such as Plasmon or Protene (see p. 159). As much as I to $I\frac{1}{2}$ ounces of these preparations can be given without causing any disturbance to digestion; and as I teaspoonful of Plasmon powder is equivalent to the protein value of 2 pints of milk, its value is obvious. Casein preparations are best added to soup or to milk puddings; when added to plain milk it alters the flavour. Plasmon bread and Plasmon biscuits can be bought readymade.

Eggs may be added to milk (e.g. egg flip, custard) or to

TT A

I P.1

3 P.

5 P.

7 P.

8 F

11

or

is di

W

fo

m

6

8

soup, thus obtaining extra nourishment with little extra bulk.

Raw Meat.— $\frac{1}{4}$ lb. of scraped beef can very easily be added to a small cup of beef soup; or $\frac{1}{2}$ lb. scraped meat, made into sandwiches with tomatoes, is an exceedingly easy method for some patients to take the extra nourishment. Cream and yolk of erg are the best methods of getting in the necessary fat.

By the use of Benger's, Allenbury's, and other invalid foods, an easily digested starch can be prepared in many ways (p. 183).

A few practical points that may help in the feeding of these difficult cases are here given. Where there is vomiting or a feeling of nausea whenever the stomach is full, it is well to insist on the patient, in addition to resting before and after meals, to take the meal in the recumbent posture; this is sometimes of great value. A great distaste for sweet things is often present with the anorexia. In these circumstances it is well to reduce the sugar contained in the cooking by onehalf; the "invalid foods" are just as nice when flavoured with salt, and the puddings, when very slightly sweetened and well flavoured with lemon, will be quite readily taken. Variety is another most important matter when there is fever. A useful aid to improving the appetite is cold sponging of patients with pyrexia in the course of the hour before the meal; the temperature is temporarily improved, and this allows of the food being taken with less difficulty. This is specially useful before the evening meal.

The following dietaries are examples of diets that may be given when the patient's enfected digestion is unable to take the ordinary tuberculous diet :---

I. Fluid Dietary: mainly Milk.—This is advisable where the anorexia is persistent and severe. In place of giving the usual three large meals and two snack meals in the twentyfour hours, it is advisable to feed oftener and in smaller amounts; also, if the patient is wakeful, to give nourishment in the course of the night.

7 A.M.-Milk, 1 pint.

8.30 A.M.-

Milk, $\frac{1}{2}$ pint; with casein, $\frac{1}{2}$ oz., flavoured with coffee or cocoa. Gruel made with milk, and eaten with cream.

II A.M.-

Soup, thickened with $\frac{1}{4}$ lb. raw beef, scraped; or Soup, thickened with egg and cream; or Milk, with egg.

I P.M.-

Chicken essence, or veal jelly, strengthened with casein, ½ oz., and milk, ½ pint; or

Raw-meat mince, 2 lb., with milk ; or

Raw-meat rissoles, with milk ; or

Raw-meat sandwiches, with milk.

- 3 P.M.-Milk, with egg, or thin custard.
- 5 P.M.-Milk tea, ½ pint, with cream.

7 P.M.-

A meat juice, e.g., Wyeth's, Leube Rosenthal's meat solutions, mixed with port or Burgundy; or

Soup, with raw meat ; or

Beef extract, with egg and milk, forming a custard ; or

Beef extract, made with milk and casein, 1 pint ; or

Milk and arrowroot, with casein and cream, $\frac{1}{2}$ pint. (Brandy may be added.)

8 P.M.—An invalid food, made with milk and case in, $\frac{1}{2}$ pint (see p. 183). 11 P.M.—Milk and egg, or chicken tea with egg.

In very severe cases the milk may have to be peptonised or pancreatised; or fermented milk (koumiss or Kephir) is sometimes tolerated when ordinary milk causes digestive disturbance; whey, also, flavoured with sherry and fortified with casein and cream.

2. A largely Meat Dietary.—This is often of great assistance for a time in cases where dyspeptic symptoms follow the large mixed meals.

6 A.M.-Milk, 1 pint.

8 A.M.-

Milk, I pint, fortified with casein, $\frac{1}{2}$ oz., flavoured with coffee or cocoa (peptonised).

Slice of toast, with butter.

Bacon, ham, eggs, fish, meat rissoles, or steak (taking two things). 11 A.M.—Glass of hot milk, with eggs, or raw-meat soup.

I P.M.: Lunch and Dinner-

Soup from strong stock, or fish soup, or helping of fish.

Mince lightly grilled, tender steak or chop; or slice of underdone sirloin of beef; or roast leg of mutton.

Stewed fruit and custard, or jelly with cream.

Toast ; glass of milk.

4 P.M.—Cup of milk-tea, toast and butter, or biscuit and butter. Dinner—Much the same as Lunch. A little wine.

Intermediate Diets.—It is advisable occasionally to stop this largely meat dietary for a day or so, and give other foods, e.g., egg, fish, a little farinaceous food, and vegetables, just for a change. This gives the kidneys a rest, and diminishes the risk of the development of albuminuria, or other urinary troubles arising out of the large protein diet.

Two further dietaries may be given that are not so specialised as the mainly fluid and the mainly meat diet. They are both more concentrated than the ordinary standard dietary, and are useful steps in the process of getting a patient up to the standard diet.

(A) 7 A.M.-Milk, 1 pint.

Breakfast-

Coffee or cocoa (pancreatised), made with milk, and $\frac{1}{2}$ oz. casein. Well-boiled gruel, made with milk, eaten with cream, or bread and milk.

I egg, lightly cooked, and a small piece of toast and butter.

II A.M.-

Soup, with raw beef; or three raw eggs (p. 424.)

Dinner-

Milk, 1 pint ; toast, or rusks, and butter.

Fish soufflé, or cream, or quenelle ; or

Pounded chicken, or cream, or soufflé ; or

Omelet, with chicken or fish.

(Mince from scraped beef, or meat rissoles; or

Raw-meat sandwiches.

Small helping of pudding.

4 P.M.-Tea made with milk.

6.30 P.M.-

Milk, & pint.

Choice of one light meat, solid, as under Lunch. Custard, cream, or light soufflé. Glass of wine.

9 P.M.-Invalid food, with casein.

During night-Milk, with egg.

(B) Breakfast-

Tea or coffee, with milk, two large cups, with casein. Bacon, eggs, fish, sausages, rissoles (two courses). Toast ; roll with butter.

II A.M.-

Milk, $\frac{1}{2}$ pint, with two raw eggs; or Soup, with raw beef. M M 4 P.M. T B Dinnu S F F IO P.1 N S T M Od T

gene

to c

pres

chie

form

exce

stuff

1 P.M .

S

F

M

a sn sma be § pan whi

pro

of c

bica mai DEPART. PHARMOCOLOGY,

WESTERN UNIVERSITY, LONDON, ONT. INTESTINAL TUBERCULOSIS

I P.M -

Soup from meat stock. Fish, or entrée. Meat, fowl, or game, with one vegetable. Milk pudding with casein, or stewed fruit, custards, creams, or jelly. Milk, ½ pint, with bread or toast and butter.

4 P.M.-

Tea made with milk. Bread, biscuits, and butter.

Dinner-

Milk, $\frac{1}{2}$ pint. Soup and meat, and a vegetable; or Fish, entrée, and a vegetable. Pudding, or a savoury containing casein or cream.

10 P.M.-

Milk, with egg; or Soup, with raw beef.

Tuberculosis of the various organs require special modifications of the standard dietaries.

Tuberculosis of the Intestine.¹—In addition to the general toxæmic state due to the tuberculous poison, we have to consider the inflamed, and it may be ulcerated, surface present in the bowel. Abdominal pain and diarrhœa are the chief symptoms. Nourishment in the blandest possible form should be given, and of such a kind as not to excite excessive peristalsis. To fulfil these requirements the food-stuffs must be fairly completely absorbed, and leave only a small amount of fluid restricted. The food should be given in small quantity, at frequent intervals.

Milk must be given in small quantities, and is best pancreatised, or given with Benger's food or Allenbury's, which when prepared is partly digested and incapable of producing a hard curd.

Eggs are very suitable, and can be used freely. They may be given raw, lightly boiled, or poached, or in the form of custard, omelet, or soufflé.

Cheese, if carefully dissolved and the acid neutralised with bicarbonate of soda, can then be used in the formation of many savoury dishes.

¹ See also "Abdominal Tuberculosis," p. 441.

2 E

Cream and butter should be given freely, and largely replace the carbohydrate as suppliers of energy.

Fish of the lighter varieties and carefully prepared, is useful (pp. 60, 207, 303).

Raw meat, either in soup, milk, or as sandwiches, is one of the best foods; raw-meat juice is easily absorbed, and leaves very little residue.

Underdone meat, as chop, steak, or slice from roast, mutton, or beef, is also easily digested. Well-done meat is not so easily digested.

Proprietary meat juices of various kinds (see p. 165), given in liberal amount, are very suitable articles of foodstuff.

Clear meat consommé may be allowed in a small amount, also home-made meat jelly and essences (p. 77).

di

10

di

th

re

th

ar

re

DI

th

lo

a

-

b

0

a

b

SI

a

i

S

i

Bread should be dry or toasted, and some of the "infant" rusks and plain biscuits (cracknels), eaten with butter, are allowable.

The best class of puddings are custards, omelets, soufflés, creams, and jelly; some of the lighter milk puddings are also permissible.

Tea, coffee, or pancreatised cocoa may be taken as a flavouring agent for the milk.

All the bulky foodstuffs, as porridge and other cereals, green and root vegetables, suet puddings, pastry, and fruit, are inadmissible.

The case in preparations are apt to set up diarrhœa. An illustrative diet sheet is here given :---

Dietary-

6 A.M.—Two teaspoonfuls of Wyeth's beef juice in 2 ounces milk. Breakfast—

Milk, 8 ounces, with coffee.

Egg omelet, or lightly boiled egg.

Toast and butter, roll, or two rusks.

11 A.M.—Soup with $\frac{1}{4}$ lb. raw beef, in all 8 ounces; or milk with 2 raw eggs.

Lunch-

Milk, 8 ounces.

Underdone roast-meat or raw-meat sandwiches; or Chicken cream, made with egg and cream.

Roll or toast.

Pudding, custard, cream $(2\frac{1}{2} \text{ ounces})$, junket ; or Savoury with cheese.

HÆMOPTYSIS

4.30 P.M.-

Milk-tea; or Benger's food, with one or more raw eggs. Toast and butter.

Dinner-

Steamed fish (small helping), or savoury custard. Underdone chop or steak (small helping). Sweet pudding, with cream $(2\frac{1}{2} \text{ ounces})$; or Cheese pudding.

IO P.M.-

Meat juice ; or Bovril, milk ; or Benger's food.

Hæmoptysis.—A slight hæmoptysis, nothing more than a discoloration of the sputum, is probably the result of some local congestion, and does not call for any change in the dietetic required. If, however, after a day or so extra rest, the discoloration continues or increases, the indication is to reduce the blood-pressure. This is best done by restricting the amount of fluid taken. Cut off the milk-supply to I pint, and give no tea, coffee, or cocoa, no soups, and for a few days reduce slightly the amount of solid food.

With a severe hæmoptysis, due to the rupture of a pulmonary aneurism or the ulceration of a blood-vessel, the blood-pressure should be reduced and maintained at a low level for some days after the bleeding has ceased. The amount of fluid given in the first twenty-four hours should be the minimum, I to 2 teaspoonfuls at a time, and not very often —more to allay the thirst than act as a food. The milk may be iced and the mouth washed out with iced water, or lumps of ice given to suck. Half-teaspoonfuls of very hot water are a good thirst-quencher. If the blood-pressure is being treated by free purgation with salts, the patient will probably suffer severely from thirst. On the second day the milk may be augmented by the addition of teaspoonfuls of beef juice in a little milk or water, and the quantity of milk may be I pint in the twenty-four hours.

After this, increase the diet, still giving it cold and in small quantities at a time, up to I_2^1 pints of milk, 3 to 4 ounces of toast and butter, one egg, and $\frac{1}{4}$ lb. shredded meat in sandwiches. The diet should be steadily increased, and in

about ten days after the hæmorrhage the patient should be back to his standard dietary.

m

or

in

W

fli

al

Cá

tł

d

a

p

I

0

S

e

e

ti

b

C

f

The following diet would probably be suitable about the fifth or sixth day, the food being given in small quantity every two hours:—

4 A.M.-Meat juice in milk, 11 ounces.

6 A.M.—Milk, 4 ounces, and 2 teaspoonfuls of Plasmon. 8 A.M.—

Egg beaten into I ounce of milk.

Half-slice of toast well buttered, or two biscuits buttered. to A.M.—Soup from good stock, with raw-meat juice $(2\frac{1}{2}$ ounces). Noon.—Allenbury food made with milk, 3 ounces. 2 P.M.—

Raw-meat sandwiches, made with I ounce bread, I ounce meat, and butter; or

Pounded chicken, 3 ounces, and 1 ounce bread and butter; or Fish cream, 3 ounces, and 1 ounce bread and butter.

4 P.M.-Milk, 4 ounces, and I teaspoonful of Plasmon.

6 P.M.-Scrambled egg on toast.

8 P.M.-Custard, 3 ounces; or curds with cream, 3 ounces.

IO P.M.-Milk with Plasmon, 4 ounces ; one biscuit.

Noon .- Chicken essence or meat jelly, 2 ounces.

2.30 A.M.-Benger's food, 3 ounces.

Some authorities have a great belief in the value of rawmeat juice and raw meat in cases of hæmoptysis. Where there are a succession of hæmorrhages and the patient's strength is much reduced, the diet must be increased, and the blood-pressure reduced if necessary by means other than diet.

Laryngeal Tuberculosis and Dysphagia.—There is no symptom that calls for special treatment in the earlier stages of laryngeal tuberculosis; it suffices to say that the same high standard of nutrition must be adopted as is necessary for tuberculosis generally. Even if slight pain on swallowing is complained of, the patient should be urged to try and take the full standard diet, as in this way his chances of recovery are greater. If any special articles of food are observed to cause more pain or discomfort than others, they should be discontinued and others substituted.

If, however, dysphagia is complained of to such an extent that the standard diet cannot be adopted, a diet composed of semi-solids and fluids must be used until such improve-

ment has taken place that the patient can return to an ordinary diet.

These laryngeal cases, complicated by dysphagia, require ingenuity and care in order to get in sufficient nourishment with the least suffering to the patient.

All foodstuffs should be given cold, and very often if the fluids are iced they are taken more easily.

All condiments such as pepper and mustard are irritating, and must be omitted.

Careful notice should be taken to see if any solid foods can be taken, and the diet should be carefully built up round these.

Semi-solid diets are often taken more readily than fluid diets, and these can be given in smaller bulk than a fluid diet, and therefore are less liable to cause dyspepsia.

When the pain on swallowing is very severe, the following plans may be tried to alleviate the pain of taking food :—(a) Insufflation of the larynx with various anæsthetic powders, orthoform or anæsthesin; or the larynx may be painted or sprayed by a 10 or 20 per cent. cocaine solution, or with eucaine, menthol, and parolene a 20 or 30 per cent. may be employed for spraying with—will often allay pain sufficiently to allow of food being taken more readily.

The application of cold to the larynx by Leiter's laryngeal cell is often of distinct use—or a cold compress with ice may be applied. When there is difficulty in swallowing fluid, the Norris Wolfenden position may be assumed, *i.e.*, the patient lying on the side, and liquid food taken through a tube from a cup placed slightly below the level of the mouth; or Wolfenden's position can be tried, viz., the patient lying on the face with the head over the couch, and sucking up food in the same way.

The food should be concentrated, and given at fairly frequent intervals, and in small quantity. The following diet and recipes will be found helpful:—

I. A Fluid Diet for Dysphagia :-

8 A.M.-Thin gruel, made with milk and cream ; or } I pint.

Invalid food, made with milk and cream \int

IO A.M.-Egg beaten up in milk, ‡ pint.

11 A.M.-Milk with Plasmon or Sanatogen, flavoured with cocoa, 1 pint.

I P.M.—Velvet soup, $\frac{1}{2}$ pint (p. 439), with egg. 3 P.M.—Junket, I pint, with cream. 5 P.M.—Thin invalid food, I pint. 7 P.M.—Milk bovril. 9 P.M.—Egg and milk, $\frac{1}{4}$ pint. 10 P.M.—Beef-tea, with 2 ounces raw meat, $\frac{1}{2}$ pint.

During night-Milk and Sanatogen, I pint.

The fluid dietary for Anorexia of tuberculosis would also be found suitable (p. 430).

2. Semi-solid Diet for Dysphagia :-

7 A.M.-Milk, 1 pint, with egg.

9 A.M.-

Arrowroot or cornflour milk, I pint, with cream. Breadcrumbs and milk, I pint, with cream.

II A.M.-

Milk blancmange (p. 439). Vanilla cream.

Iced vegetable cream.

I P.M.-

Fish or chicken cream. Fish or chicken soufflé. Beef quenelles.

Eggs, scrambled, with butter (four eggs).

3 P.M.-Curds with cream, and iced cream or jelly.

5 P.M.-Bovril custard.

7 P.M.-

Velvet soup, I pint; or Soup with raw-meat juice, I pint. During night—Benger's food, I pint; or Cocoa and milk, I pint.

The following preparations are specially useful in dysphagia:---

Custards.—The custard is made with milk and eggs, as described. The milk used can be fortified with Plasmon, or casein, from z_j to z_iv to the pint. The flavouring can be varied—a sweet custard flavoured with vanilla or lemon, or nutmeg or grated chocolate, or sherry; or a savoury custard, made with the addition of Bovril or Bovinine, or a strong chicken essence, to the milk and eggs.

Cheese can also be added to the milk and eggs. Two ounces of grated American cheese, a pinch of bicarbonate of soda mixed with the milk and eggs, and either boiled or baked.

438

dys

tak

it :

the

ea

wi

tw

m

ha

st

of

th

m

g

e:

0

g

fı

S

n

d

KIDNEY AND BLADDER TUBERCULOSIS 439

Creams and blancmanges are much better taken by dysphagic patients when made with gelatine than with corn-flour or arrowroot.

Jellies, either in the form of a sweet or savoury jelly, are well taken. Gelatine, $\frac{1}{3}$ ounce added to I pint milk, will thicken it sufficiently to enable a patient to take it without pain when the plain milk causes much pain.

Curds and cream, freshly prepared, is sometimes more easily taken than milk.

Velvet soup.—A clear soup very blandly flavoured, fortified with I tablespoonful of Casumen to the pint, may have one or two eggs stirred in when very hot immediately before serving.

Fish soufflé, or cream and chicken treated in the same method, can be taken.

Breadcrumbs and milk, strained, can be often taken. Boil half a round of bread crumbled down in $\frac{1}{2}$ pint of milk, strain through fine muslin, and serve.

Tuberculosis of Kidney and Bladder.—In tuberculosis of the kidney, bladder, or other part of the urinary tract, the feeding of the patient is a more difficult matter than in most other forms of tuberculosis. It is often impossible to give the amount of protein food desirable, because of the extra strain thrown on the kidneys by a diet rich in protein.

Special care has to be taken with the amount and nature of the animal protein foods given. Those meats should be given in carefully regulated amounts. Much assistance in framing the diet is derived from the examination of the urine. So long as the amount of protein being administered does not increase the amount of albumin or pus in the urine, the diet in use may safely be continued.

In general, it will be found that the most suitable diets for these cases are those indicated on p. 432. At the outset the lighter diet (p. 430) should be given; and if the condition of the patient and of the urine allow it, this may give place to the stronger diet on p. 424. In some cases it is necessary to largely ignore the state of the urine, and rather treat the general condition.

Various forms of Surgical Tuberculosis.—The dietetic treatment of tuberculosis of the lymphatic glands, the general health of the patient being good, is to place him in the

the

pre

the

chi

bo

tre

SOI

pre mi

of

th

ad

no

SO

for

M

sh

da

p

W

re

in

m

o

fc

b

11

fi

go s

S

best possible hygienic conditions, and at once begin the standard tuberculous dietary (*q.v.*). Probably it is best to give the extra nourishment in the form of I pint of milk, two raw eggs, and $\frac{1}{2}$ lb. raw-beef juice, in soup or sandwiches, per diem (p. 424).

In tuberculosis of bones and joints, the general state of the patient must be borne in mind; and if the patient is confined to bed, or unable to take any active exercise, probably the "largely meat dietary" (p. 431) will be found most easily digested.

Lupus and other tuberculous lesions of the skin call for nothing special in the dietary, except the importance of getting on to the standard dietary, and maintaining this dietary until the patient's weight becomes stationary at a few pounds in excess of the patient's highest known weight before becoming infected with tuberculosis.

Diet in Tuberculosis in Children.—The most common forms of tuberculosis in children are tuberculous peritonitis, enlargement of abdominal glands (*tabes mesenterica*), tuberculous enteritis, glandular tuberculosis, tuberculosis of bone, and pulmonary tuberculosis. The infection may arise through the food, or by inhalation from contaminated air. The majority of cases occur after two years of age. In the earlier stages the symptoms are often slight, consisting in a general lack of vigour, some degree of wasting, and anæmia. If the temperature be closely observed at this stage, it is found that there is some irregular pyrexia. It will be convenient to treat this subject in the following order :—

(a) Prophylactic treatment of Tuberculosis in general.

(b) Dietetic treatment of abdominal Tuberculosis.

The treatment of the other forms has to be conducted along the lines already laid down.

Prophylactic treatment. — This is especially important in the case of children with a family predisposition to tuberculosis. Here the general circumstances of the child, and also the dietary, must be arranged so as to maintain the healthiest possible condition of the gastro-intestinal tract. Everything which might promote gastro-intestinal derangement, and so allow penetration of the intestines by

ABDOMINAL TUBERCULOSIS

the tubercle bacillus, must be carefully avoided. Strict precautions are necessary in regard to the milk-supply. If the milk-supply is above suspicion, it is no doubt best for the child to take untreated milk, that is, milk which has not been boiled or sterilised. There is no question that the artificial treatment of milk by heat and other methods interferes to some extent with its properties as a food. It does so in all probability by altering some vital ingredient present in fresh milk. Since, however, the danger to the child from the use of artificially treated milk is considerably less than that from the use of fresh milk infected with tubercle, it is, as a rule, advisable to recommend the former. It should, however, be noted that the milk should not be sterilised in the manner sometimes done, by exposing it to a very high temperature for half an hour or more—it should simply be scalded.

An abundance of *fresh* food is an essential in treatment. Milk, eggs, fresh meat, meat juice, fresh vegetables, and fruit should enter largely into the dietary, and an extra amount daily should be insisted upon. Care must be exercised to prevent the immoderate use of farinaceous foods and sweets, which are prone to induce indigestion, and so lower the resistance of the bowels. Lastly, reference may be made to the importance of fresh air, by night as well as by day, regular meals, and thorough mastication of the food, as being factors of importance in the prophylactic treatment.

Abdominal Tuberculosis .- This most frequently takes the form of tuberculous peritonitis, tuberculous ulceration of the bowel, or tuberculosis of the lymphatic glands (tabes mesenterica). The infection comes from the intestine or from the thoracic glands through the lymph channels. The great majority of cases occur after two years of age. The symptoms may be slight, such as a general lassitude, and some anæmia; in other cases wasting is a prominent feature; and in some cases diarrhea, with the passage of blood and mucus, may have attracted the attention of the parent. Some degree of irregular temperature with slight pyrexia is frequently present. When the condition becomes well marked, abdominal distension is the chief feature, this arising from flatulent distension, atony of the bowel, and often catarrh and ulceration of the intestine. These

conditions make the dietetic treatment one of some difficulty.

and of t

will

adn

The special point to be attended to in the dietary is the necessity of the utmost care with regard to the administration of any of the readily fermentable foodstuffs. Bread and milk foods and farinaceous puddings are quite unsuitable for these patients; too often these enter largely into the dietary. The bowels should as a preliminary be judiciously emptied by a dose of castor oil, given two nights in succession. If there is loss of appetite, with pain, the food should for a day or two be restricted to meat soups, chicken jelly, mutton, veal, or chicken tea, which can gradually be strengthened by the addition of Plasmon, Sanatogen, and raw-meat juice. It should be noted that diarrhœa is not a contra-indication to this diet, the looseness of the stools usually resulting from ulceration of the bowel or from fermentation of starchy foods. As soon as the patient can take it, more solid food is given in the form of pounded fish, or chicken, white of egg, and thin slices of toast or rusk. In patients whose appetite at night is deficient on account of the evening temperature, it may be advisable to give fluid food only at night, reserving the solid food for the two earlier meals. When the appetite is restored it is better to give three meals a day only, and nothing but fluids between meals. In cases with feeble digestion and appetite, the more frequent use of smaller feeds is indicated. The following is an appropriate diet for a case of abdominal tuberculosis in a child, in whom the appetite is satisfactory :--

7 A.M.-Glass of milk and a Plasmon biscuit.

8 A.M. : Breakfast-

Milk ; scrambled egg or steamed fish ; toast and butter.

II A.M.-8 ounces meat soup, with juice from 1 lb. raw beef.

I P.M. : Dinner-

Red meat, broiled or roasted, hot or cold, clear gravy; small helping of well-cooked vegetables, not potatoes; slice of dry toast.

Custard, hot or cold; curds and cream; cream or blancmange, in preference to starchy or suet puddings,

4.30 P.M.-Glass of milk and a biscuit,

ABDOMINAL TUBERCULOSIS

Supper-

Milk to drink. Fish, egg, or chicken. Slice of toast.

Fatty foods, such as cream, yolk of eggs, and cod-liver oil and malt, are gradually added to the dietary. An examination of the state of the stools and a consideration of the symptoms will guide us in increasing or otherwise the amount of food administered.

CHAPTER XXVI

GOUT, RHEUMATISM, AND RHEUMATOID ARTHRITIS

Gout

Introduction .			• 444	Beverages			PAGE • 453
Use of meats			. 446	Mineral waters .			. 455
Soups			• 447	Illustrative dietaries			. 456
Milk and milk p	roduc	cts	· 449		•	•	
Carbohydrates			· 451	Chronic rheumatism			. 463
Fruits			· 451	Rheumatoid arthritis			. 465

(See also Purin-free dietary, p. 531; and Salisbury diet, p. 534.)

Introduction.—Derangements in the digestive system play an exceedingly important rôle in the development both of acute and chronic gout, and these derangements usually depend either on immoderate eating or drinking, or on the ingestion of articles of diet especially unsuited to the individual. The relationship of these digestive disturbances to the phenomena of acute and chronic gout is an important one, and the importance of a well-regulated and healthy intestinal mucous membrane cannot be overestimated. Autointoxication or infection is certainly a primary factor in the disease, and has to be guarded against by careful dieting, healthy intestinal secretion, and normal intestinal evacuation. It is advisable to insist at all times on the closest attention being paid to the action of the bowels. While we have yet to learn much about the secretory or excretory influence of the large intestine, we may safely assume that by judicious purgation much more is done than merely free the system of the undigested foodstuffs present in the gut. Not infrequently in the course of subacute or chronic gout there is developed a subacute or chronic catarrh of the gastric and

foo ma intestinal mucosa, which in turn aggravates and complicates the general gouty state. Such a complication merely leads to a more strict application of the general principles of the dietetic treatment appropriate to the disease.

It is sometimes maintained that the influence of different food ingredients on the gouty constitution has been too much magnified, this assertion being based on two clinical factsfirstly, that a child fed entirely on milk may continue to excrete large quantities of uric acid; and, secondly, that an adult patient who has been excreting a similar excess on a light vegetarian diet may speedily improve and return to a normal excretion when his diet is changed to meat. This view is based on too narrow a conception of the problems. The little we know with certainty regarding gout seems to indicate that the radical defect is in the metabolism of the proteins of the food. The metabolic changes of the proteins of milk or vegetables are essentially similar to those in meat, and there is no reason to believe that the decomposition products arising from the normal metabolism of the one are in any way different from those in the other. Any differences there may be are those of degree and not of kind. Everything depends on the form in which the foodstuffs are presented. It sometimes strikes me that in this question of feeding we find an interesting analogy in the art of agriculture. A scientific farmer in the feeding of his land has not only to consider the natural quality of the soil, but also the climate, rainfall, and nature of the product desired. Of the food required by the growing plant the element nitrogen is also one of the mainstays, and it is usually provided in one of two forms-potassium nitrate or ammonium sulphate. Now it is by no means immaterial to him in which of these forms the land is fed. His choice depends on many things, one of the most important from our present point of view being their relative solubility. If the land is badly drained, and especially if the rainfall be considerable, he uses the less soluble ammonium sulphate in order to minimise the risk of the nitrogen being washed away and so rendered unavailable for the growth and maintenance of his grain. So it is with the human subject, but only in a more elaborate way. The individual qualities of the tissues, their drainage system,

446 GOUT, RHEUMATISM, RHEUMATOID ARTHRITIS

and the relative solubilities of the different food ingredients as commonly prepared, constantly demand careful consideration. The question of diet is certainly the paramount one. Its influence is profound, not only on the individual, but on the race, and its importance was well defined by Sir William Roberts, when he wrote that one generation of scientific dietetics would produce an influence upon humanity second only to a new creation of the race.

Meats, etc.—From the earliest times some writers have regarded all or at any rate most kinds of muscle food as injurious to the gouty, and as in other debated points in the subject history of the disease, many experimental observations have been brought forward to prove this point; but as a rule, these observations have been made in the much too narrow field of uric acid excretion. The most recent observations indicate that the commonly accepted view that a meat diet is associated with an increase in the uric acid excretion is an erroneous one, and on the whole it may be taken as definitely shown, both by practical experience and theoretical experiments, that, as a rule, a gouty subject may take a measured quantity of meats in an easily digested form.

In the use of meats it is not only important that these should be taken in an easily assimilable form, but that they should not be accompanied by an undue admixture of other foodstuffs. It is held by some that in such cases the fact of the carbohydrates and fats being more readily oxidised in the tissues, leads to defective combustion of the albuminous foods. We must look for the cause of any injurious effects of meat more in its quality and in the form in which it is administered. If too little nitrogenous food be taken, an increased decomposition of nuclear-holding tissues may result, as has been proved in a case of complete starvation, in a subject in whom typical acute gout developed in the course of the observation.

We must, however, bear in mind that a strong meat diet, that is, meat twice or thrice daily, is an acid food, owing to the imperfect neutralising of the sulphuric and phosphoric acid present in the diet. This may be in part rectified by the consumption of the alkaline table-waters referred to later.

We have also to consider that the tastes and inclinations

bu ele

of t

sup

sup of t

me

of

hul

con

and

wh Th

bil

the

ter

val

we

oth

all

att

dri

en

no

su

be

go

tic

It

su

th

di

nc

MEATS IN GOUT

of the greater number of gouty subjects demand a certain supply of meat, and, by taking it in moderate amount, the supply of nitrogenous food necessary for the maintenance of the albumin in the body is more readily obtained.

With regard to the different kinds of animal food, white meats, e.g. fish and chicken, are more suitable than red meats owing to their more ready digestibility, and also in the case of fish to the smaller proportion of nitrogen present in equal bulk. The confirmed gouty subject is wise to limit his consumption of red meat to one meal in the day or even less, and further, to make as a routine a selection of the red and white meats similar to that indicated in case Mrs D. (p. 460). The whole question of a meat diet is summed up in its digestibility, which in turn bears a definite ratio to the simplicity of the meal in which the meat is a component part. The temporary diet of meat and hot water (p. 534) which is of much value in suitable cases is a simple one, and to its simplicity we must largely look for an explanation of its beneficial effects. What has been said of meat holds also good for other animal foods. The various kinds of fish and game can all be taken by a gouty subject, but what must be specially attended to is the amount of admixture with other foods and drinks. Not infrequently innocent substances taken at the end of a highly nitrogenous mixed meal are regarded as the noxious agents, when in reality they have played a quite subordinate rôle. High game and very fatty meats should be avoided. The relationship of an excessive meat diet to gout is further considered on p. 612.

Under this heading a few practical points may be mentioned about the culinary aspects of soups, meats, and fish. It is impossible to overestimate the importance of this subject; the want of recognition of its importance is, in the writer's opinion, one of the causes of the very diverse differences of opinion entertained as to the beneficial or noxious influence of various dietetic substances.

Soups .-- What soups may a gouty person partake of?

The answer to this question will depend on the digestive capacity, but in coming to a decision we must take into consideration some elementary points in the preparation of the various soups.

It has been stated that there are perhaps not less than 500 soups, but

448 GOUT, RHEUMATISM, RHEUMATOID ARTHRITIS

regarded analytically, there are only a few leading species from which the different varieties are produced by additions and combinations of flavours.

(a) A clear decoction of meat or bones which, when weak, forms a broth or a "tea," and when strong is a consommé or essence. These may be prepared from beef, veal, or mutton, and sometimes pork or ham.

(b) A similar decoction can be made from the various forms of fowl, game, and fish.

(c) A decoction of vegetables, including herbs, roots, grains, and farinaceous substances.

All of these soups may have added to them well-known dried Italian pastes, *e.g.* vermicelli or macaroni, and a consommé of meat or pork or game may be thickened with additions of a meat, fowl, or game purée respectively. In the same way the weaker broths furnish a basis for vegetable purées.

The following highly nitrogenous soups are not as a rule suitable articles of diet for the gouty :— Turtle, mock turtle, hare, kidney, oxtail, mulligatawny. If they are indulged in, the rest of the food and drink consumed at the same meal must be more carefully limited.

Cocky-leeky, giblet, and hotch-potch are almost stews, and should be considered as a meat course. In not a few cases all of these highly nitrogenous soups are contra-indicated.

The great fault to be found with soups usually served is that they are heavy, and contain too many ingredients. The average soup is made up with as many good things as possible, some to make it more nourishing, others to make it more palatable. This is all very well for the healthy, but where, as in gout, the digestive functions in the tissues and alimentary canal are readily disturbed, simple soups are required. The soups without thickening are therefore the most suitable. The thickenings in common use are purces of meat or fowl, flour, tapioca, yolks of eggs, etc.

Roast beef and mutton bones boiled with vegetables, and the fat carefully removed, make a good stock from which soup can be made for the gouty. Excellent soup can also be made from the water in which meat or fish has been boiled.

The various vegetable purées—spinach, artichoke, tomato, carrots, green peas, etc.—are excellent for this class of patient. They are sufficiently sustaining to prevent a feeling of hunger, and if well digested give a fair amount of nourishment. In the case of soups made from the pulses, their high nutritive value should influence the rest of the meal, and in some cases they are better avoided. A very good vegetarian stock can be made by extracting the "goodness" and flavouring from vegetables, the chief ones being onion, celery, carrot, and turnips. To do this take these vegetables and cut them into small pieces, place in a saucepan with sufficient water to cover them, and let them boil gently for several hours. The liquor when strained off is "stock," and can be flavoured with a small quantity of savoury herbs, pepper, salt, and ketchup, and can be coloured a nice brown with a few drops of Parisian essence.

A more detailed account of the methods of preparing the invalid soups (teas and essences) will be found on p. 71.

Me

becaus usually prepar roastir should lamb a that g them allowe Tripe, use, p are gi prepar digest than b Fi dietar nitrog contai red n mode

flesh (seaso has a them.

> meat red-1 of th wate same thre of th 1 food

nece and is ti heal the dige use,

Meats.-Made-up meats are not suitable for the gouty, owing to the greater toughness of fibres induced by the second cooking, and also because of the admixture of rich sauces of various kinds which are usually added for palatability. Meats should be tender and simply prepared. The best ways of preparing are, in order-broiling, steaming, roasting, boiling, baking, stewing, and frying. The last mentioned should be avoided, especially in the case of beef and mutton. Although lamb and veal possess less extractive value than other meats, and are on that ground commendable, yet the gelatinous nature of the fibres makes them more difficult of mastication, and therefore less digestible. If allowed, this danger must be pointed out with a view of obviating it. Tripe, sweetbreads, kidney, and liver may all be allowed for occasional use, provided the very special cleaning and careful cooking necessary are given effect to. Salted meats are rendered more indigestible in the preparation, and should therefore be avoided. Bacon and ham are more digestible than pork. With regard to game, white flesh is more suitable than brown, and water-birds are more fatty than other game.

Fish.—Fish are well calculated to form a large proportion of the dietary of the gouty. They contain on an average one-third less nitrogen than an equivalent amount of ordinary meat, and usually contain little or no fat. Fat fishes (salmon, mackerel, eels, pilchards, red mullets) are equal in nitrogenous value to an equal amount of moderate fat beef. There is a very large proportion of water in the flesh of fish. When ordering, it is well to suggest those known to be in season and plentiful, as they will probably be in the best condition. As has already been mentioned, many nutritious soups can be made from them.

Meat and hot-water cure.—Before leaving the subject of meat, reference may be made to the value of an exclusively red-meat diet in certain cases of chronic gout. The essentials of this treatment are the drinking of three to four pints of hot water daily, a pint to be taken before each meal, and the same quantity at bedtime, and the administration of one to three pounds of meat in the twenty-four hours. The details of this treatment are given elsewhere (p. 534).

Milk and Milk Products.—As in the case of various other foods, there is much difference of opinion as to the value or necessity of a diet composed largely of milk, milk products and vegetables. In many cases a course of a strict milk diet is the most suitable, particularly in young and otherwise healthy subjects, but it is much less suitable for adults and the aged. Milk is highly nutritious, and when it is easily digested and no undue fermentation processes induced by its use, a limited course of milk diet is to be commended, the

2 F

450 GOUT, RHEUMATISM, RHEUMATOID ARTHRITIS

amount and duration being regulated by the effects on the digestive system and by the attitude of the patient towards it. Alkalinity of the urine is favoured or increased by a full milk diet, yet an exclusively milk regime is probably in the main unfavourable. However, there is no doubt that the children of gouty parents should be brought up systematically on a diet in which milk and its products are the staple, and meat given in very limited quantities. This is specially important in those by no means infrequent cases where there is, in addition, a marked neurotic strain in the family. With the active and fixed habits of later life a meat-free diet is very rarely practicable, and is very seldom called for.

Cream, forming as it does the most appropriate form of fatty food in the dietary of the aged, likewise constitutes an excellent form of fat administration in gouty subjects. It should preferably be taken with milk pudding or stewed fruit in an otherwise simple meal, or it may be used in the preparation of chicken cream, fish cream, or in various combinations with vegetables, when it takes the place of butter.

Skimmed milk is more digestible than ordinary milk in all cases where fat is not readily digested, but in recommending it as a beverage or food regard must be paid to the amount of proteins and lactose present in it.

Whey is a useful article in many cases. It is a pleasant and stimulating drink, with a certain food value from the lactalbumin, lactose, and mineral matter present. In some cases whey with cream make an admirable combination.

The pure caseinogen of milk, now prepared by the Protene Company in the form of a flour, and made into biscuits and bread, is an appropriate form of protein administration. The taste, however, is an acquired one (p. 158).

Cheese. — There is no reason why cheese should be forbidden. The ill-effects frequently attributed to it arise from the manner in which it is taken at the end of a meal, already excessive and badly assorted. Being a rich, albuminous food, and varying in the proportion of fat present according to the variety of cheese, it should not be taken in large quantity; it should be well masticated, and it should be carefully distributed through the various vegetables or breadstuffs of the meal.

It is well to recommend patients who are very fond of cheese to partake of one of the softer varieties, as, although less digestible, they are much less likely to be taken to excess (see p. 42).

Eggs.—Eggs are an excellent dish for the gouty, and should form one of the staple breakfast dishes. They also constitute a very appropriate focd constituent for the children of gouty parents, in whom the consumption of meat, and especially red meats, should be very limited indeed. It is well to remember that a hard-boiled egg takes three hours, and a soft-boiled or raw one, from one and a half to two hours for complete digestion.

Carbohydrates. - The fact that gout is unknown in countries like Japan, where a strict vegetarian diet is common, clearly proves that, as a class, carbohydrates can by no means be the direct cause of the disturbance of metabolism characteristic of gout. On the other hand, taken in considerable amount and with rich, nitrogenous foodstuffs, their use is frequently accompanied by some evidence of local disturbance in the alimentary canal, or general disturbance of metabolism in the tissues, either of which may be characteristic of a gouty condition. When this tendency is pronounced, the sum of the local and general effects produces typical gout in a more or less acute form, the manifestations depending on the age and constitution of the individual. In other subjects we find manifestations of irregular gout, and these, when well marked, may be regarded as equally typical of the gouty condition.

Carbohydrates, and especially those of the saccharine group, are as a class to be regarded as more potent noxious agents than meat. A good rule with regard to them is to reduce the amount and simplify their form. Much information as to the diet appropriate for cases of gouty disorders may be obtained from the application of the test of the "pancreatic reaction in the urine" (see p. 377). A marked positive reaction is a special indication to restrict the carbohydrate and saccharine foodstuffs.

Saccharine foods and dietetic accessories, e.g., jams

marmalade, sugar, sweet cakes, are only to be partaken of occasionally and in small quantity, and in not a few cases, especially of stout adults, are to be studiously avoided.

With regard to the strict vegetarian diet so eloquently advocated by Haig and others, the good effects undoubtedly derived in many instances depend, in the writer's opinion, on the simplicity of the whole diet, with the limited quantity of the chief nitrogenous ingredients, these being the two primary essentials in the dietetic treatment of confirmed gout. The following illustration may be given (Haig) :--

Breakfast-

I pint of milk. Bananas Apples Pears Plums (fresh, dried, or cooked) Any other fresh fruit

Lunch-

Vegetable soup made with milk.

Plate of potatoes (with butter, oil, or milk).

2 ounces cheese, eaten with potatoes and any other vegetables in season.

Stewed fruit or tart.

Fresh fruit

I pint of milk drunk during the meal.

Dinner-

Much as Lunch.

I pint of milk.

1 ounce cheese.

A close analysis of this diet, which is recommended for a person in health, shows that it is not quite so simple as at first sight apparent, and while a diet for the gouty framed on very similar lines is undoubtedly a very beneficial method of treatment in some cases, in others it is altogether unsuitable; see also "Lacto-vegetarian diet" (p. 520).

Popular belief, partly supported by medical opinion, condemns potatoes, but if used in moderation, and cooked and served with due precaution, there is no reason for prohibiting them, except in those special cases where they are definitely determined to be unsuited to the digestive capacity.

When new and moist they are indigestible; the best form is a wellboiled mealy potato in its skin, or the same put through a potato masher. A thoroughly well-baked potato is also good. When fried, or roasted in mutton dripping, or mashed with milk and butter, they are unsuitable in most cases. The other roots-turnips, carrots, parsnips, radishes, beetroots (also rich in sugar), artichokes, also cabbages, curly greens, brussels sprouts, broccoli, and the green of cauliflower—should only be taken in small amount on account of their tendency to induce flatulence, etc. The following are more suitable: Spinach, flower of cauliflower, savoys, endive, lettuce, watercress, kale, leeks, onions, celery, cucumber, vegetable marrow, green peas, French beans. Asparagus has been condemned by some writers on account of the nucleins in the young shoots; also tomatoes and sorrel on account of the acids present; but, as many typically gouty subjects can partake of them freely, it is probable that these objections have only theoretical importance.

The green vegetables above mentioned can be freely partaken of in the form of salads, provided oily dressings and hard-boiled eggs are avoided. Mushrooms and truffles and other fungi are quite permissible in small quantities. The pulses (lentils, peas, beans, haricot beans) are not as a rule advisable, because it is not an easy matter to make the patient realise that their nutritive value is such that their use must influence markedly the amount and quality of the other articles consumed.

With regard to *puddings*, the simpler the better. Milk puddings, such as rice, sago, semolina, ground rice, etc., should be made without eggs in many cases. Suet puddings of all kinds are as a class to be avoided. but if made with breadcrumbs in place of flour, well boiled, and unaccompanied by a heavy sauce, they may be taken. If custards and omelets, sweet or savoury, are taken, the nutritive value of the eggs must be recognised. Jellies, blancmanges, lemon sponge, and creams may be taken in very sparing amount, and, as with other foods, a wise discretion is necessary both by the physician and by the patient. Fruits of all kinds in themselves are permissible, but must be taken with caution, especially in later adult life, and it is well to bear in mind the old saying, "Fruit is golden in the morning, silver at midday, and lead at night." Much depends on the amount of sugar used in the cooking and the accessories used at table. Crystallised fruits are quite unsuitable on account of the large amount of sugar present. For the same reason special care has to be taken with regard to dried fruits, such as plums, raisins, dates, and figs.

Beverages.—To the confirmed gouty subject the question of what he may drink is sometimes a more important one than that of what he may eat. Alongside of this question there is another bearing on the time—relationship to meals —at which various liquids should or should not be taken. Thus, it is as a general rule advisable to recommend alcoholic stimulants only to be taken with meals; in other cases the consumption of fluids, of a non-alcoholic nature, may be wisely restricted mainly to the intervals between meals. Fluids may act prejudicially in two ways. In the first place, they may act injuriously in a mechanical way, *i.e.*, by clogging

the food elements, and at the same time diluting the digestive fluids, favour abnormal decomposition of the proteins and also carbohydrates. And, secondly, they may, in virtue of a specific action, lead to faulty nitrogenous metabolism in the digestive tract, and secondarily, in the tissues.

Like the question of diet, it is impossible to lay down definite rules applicable to the disease. Everything depends on the age of the patient, his constitution, his previous history as to consumption of fluids of different kinds, the nature of the symptoms, and the reaction of the tissues to various Specially is this so with the use of alcoholic fluids. stimulants. While there is no doubt that the subjects of inherited gouty tendencies are better without any form of liquor, this is frequently not so in the case of the patients more or less habituated to the use of stimulants. In judging of the suitability of the various liquors, we must have regard to the usual methods of preparation of the individual beverages, e.g., beer, claret, champagne, etc., and to their common defects as recognised by experts in the trade (see p. 147). With regard to alcoholic beverages, points already referred to are of supreme importance. The decision as to what any given subject can take, may only be arrived at after a careful study of the history, diet, and state of muscular activity in each case. There is no doubt that malt liquors and sweet wines are much more injurious than other liquors.

The sweet wines include champagne, Madeira port, sherry, Malmsey, and Tokay; also porter, ale, and eider. Burgundy, Bordeaux, Rhine, and Moselle are almost void of sugar, and are therefore more suitable. The greater acidity of Burgundy and the Rhenish wines makes them, on the whole, less suitable than claret and Moselle wine.

German beer, *e.g.* lager, can frequently be taken with impunity when even one glass of the British beers will induce some acute disturbance.

The free consumption of *water* can be safely recommended to many, but not to all gouty subjects. In the case of stout adult plethoric subjects it may be advisable to restrict its use to early morning and late evening. The water is, as a rule, best taken on an empty stomach. With regard to *tea*, *coffee*, and *cocoa*, when suitably prepared these beverages may be

MINERAL WATERS IN GOUT

partaken in moderate amount, but idiosyncrasies in their use are very often encountered. To some, cocoa is specially injurious, to others the daily consumption of coffee is soon followed by digestive and other disturbances, and in these cases special restrictions are called for. The amount of sugar allowed should be small. All *sweet beverages* should be restricted or cut off, more especially if they be in addition aerated.

The administration of the alkaline and mineral waters is so closely related to the question of food and drink that special attention may be directed to it.

Mineral Waters.—The various waters in common use are recommended for one of the following reasons :—

- i. A purely purgative action.
- ii. A diuretic action.
- iii. A diuretic and medicinal action.

Of the purgative waters.—Franz Joseph is one of the most palatable, and its action is mild. Apenta, a bitter and faintly sulphurated water, is also mild, and much favoured. Hunyadi Janos, Æsculap, Friedrichshall, and Carlsbad are all bitter aperients, with a more powerful action, but are all suitable for occasional use. A teaspoonful each of sulphate of magnesia and sodium phosphate in half a tumbler of water may also be commended The action of these waters is hastened by admixture with hot water, and they should be taken the first thing in the morning. The continual daily use of any mineral water or saline purgative is not, however, desirable.

Of the diuretic waters.—Some are palatable, and are taken as table waters; others are specially suited for a short course of home treatment, and should be taken thrice daily on an empty stomach for a period of two or three weeks. The table-waters, which are aerated, include Apollinaris, Briresborn, Johannis, Seltzer, St Galmier, and Salutaris, which is a distilled water of English manufacture. The other group is represented by Contrexeville, a mild water containing sulphate of lime and magnesia, and Vichy water (bicarbonate of soda the main saline), of which there are several varieties. Célestins is the best known, but the Grand-Grille and

Hauterive may also be employed with benefit. Sulis water from the springs at Bath is also useful.

Diuretic and medicinal action.—Occasionally the presence of anæmia, rheumatism, or some pelvic disorder suggests the use of other waters. Thus Levico (arsenic and iron) is useful in anæmia. So also is Schwalbach (Weissenbrunn preferred) and La Bourbule, the former being especially useful in rheumatic cases. Kissingen, a saline gaseous aperient water, is valuable in various uterine and other pelvic disorders in gouty subjects.

The foregoing only represents a few of the mineral waters available; artificial representations of many of these and other waters are prepared in this country and sold in tabloid form.

Illustrations of Treatment.—From the foregoing outline of treatment it will be evident that the dietetic measures vary enormously with the different stages and very diverse manifestations of the disease. Every case of gout is a new problem in treatment. I have thought it well to give further point to this by recording in detail a series of illustrative cases, and have selected a few which have been under my observation for a lengthened interval, so that I am in the position to speak with accuracy of the effects of the different regime recommended in each case.

I. Mr A., æt. 16, schoolboy.-Marked hereditary history of gout.

- i. Erythematous eruptions.
- ii. Pharyngitis and tonsillitis.
- iii. Nail disorders.

This case is selected to illustrate some clinical features of gout in the young subject, and also to emphasise the rational prophylactic treatment of the disease. The patient is a tall, big-boned, muscular subject whose weight is distinctly above the average for his height and years. He excels in athletics, being an adept football player, golfer, and swimmer. His home surroundings have been of the kind most favourable to the full indulgence of a keen appetite and sound digestion. His diet is plentiful and rich, and all his life he has been in the habit of drinking large quantities of milk independently of much nitrogenous food at ordinary meal-times. Scotch

GOUT-ILLUSTRATIVE DIETARIES

oatcakes, butter and jam are a special weakness. He is a total abstainer

The case admirably illustrates the treatment appropriate to the disease. His symptoms develop after a slight or marked excess in diet, more especially if jams or other sweets have been largely consumed, on which occasions there has been no abatement in the amount of red meats and other nourishing foods. The occasions of these various congestive attacks in a young subject are probably, as with the paroxysms in adults, to be explained as the result of longstanding over-nutrition, with deficient elimination, and the excess immediately preceding the attack has merely strained the capacity of the tissues—intestinal viscera and general cell life—to breaking point. The general plan of treatment appropriate to such a case may be briefly summarised—

(i.) Moderation in diet—a slight all-round diminution of the total quantity of food consumed at each meal; the acquirement of self-control.

(ii.) Restriction and gradual cessation of the milk-drinking between foods, and also a diminution in the amount of fluid drunk at meal-times. His habit is to drink very large quantities of fluid at the different meals, which fluid would be more wisely taken in the intervals.

(iii.) Limitation of the jams, sweets, and fruits, of which he partakes inordinately, also care in the consumption of the various sweet summer beverages. (These patients are as a rule addicted to sweets of different kinds.)

(iv.) Daily satisfactory evacuation of the bowels, by artificial means if necessary. In any case, to be supplemented by an occasional saline (once in eight or ten days).

2. Mr B., æt. 26, mason.

i. Chronic articular gout.

ii. Lithæmia.

iii. Acute exacerbations.

This case is selected to illustrate some points in the dietetic treatment of the disease in its more acute phases. The patient was a hospital one, and I have not the same knowledge of the later history in this case as of the others; but the points that I wish to emphasise are sufficiently

brought out by the notes available. Unlike the others recorded, this patient was in the habit of passing large quantities of free uric acid, and he was thin, weak, and slightly cachectic in appearance.

After recovery from the acute attack patient was gradually put on a light hospital diet, as follows :---

Breakfast-Porridge and milk, toast, tea, and frequently an egg.

Dinner-Soup, bread, and fowl, fish, or red meat, with potatoes; or fish, fowl, or meat and potatoes, with a pudding; occasionally green vecetables.

Tea-Tea, bread and butter.

And in addition a cupful of milk was taken either alone or with soda-water twice daily. During this time patient was making a very slow recovery, being continuously very subject to sharp recurring pains in different regions, excessive weakness in the feet, hands, etc., and he was in this state when he left the hospital to go to the Convalescent Home for four weeks.

His diet then was as follows :---

1. Porridge, tea, bread and butter.

- 2. Fish or fowl, bread, potatoes, rice or other milk pudding.
- 3. Tea, bread and butter.
- 4. Porridge and milk.

The most important differences between this and his former diet were the absence of all soups, red meats, and green vegetables. Under this regime he improved very materially, and, for him, very rapidly. The pains diminished and soon disappeared; he gained $6\frac{1}{2}$ lbs. in weight in four weeks. He now felt well.

On his return to hospital for further observation his diet was inadvertently changed back to his former hospital diet with immediate unfortunate results. The pains reappeared, the stiffness and weakness became accentuated, and at least one of the former weak spots became swollen, red, and tender within thirty-six hours after his return to hospital. His appetite and digestion remained apparently unaffected, the tongue was slightly furred, and the total amount of food consumed was actually less in amount than it had been at the Convalescent Home. No actual acute attack developed, but his whole metabolism was deranged, and he lost 34 lbs. within

GOUT-ILLUSTRATIVE DIETARIES

six days. Even allowing for the change of air incurred on his return to the hospital, the case was a perfect picture of the profound influence of diet on the disease. If we analyse the altered circumstances which led to the derangement of metabolism, there is no doubt that the soup was prejudicial, and mainly because it interfered with the normal local metabolism of the proteins in the diet. There is also every reason to believe that the milk taken in the course of the hospital diet was not calculated to give the various glandular secretions the rest requisite for their due functional activity. Other points there may be, but these will suffice. In gout, as in health, the tissues can cope with a range of diet within which no untoward effects result. The "convalescent" diet was the more physiological one, and a reference to its nature and amount clearly shows what nature is willing and able to do. Further, that diet could certainly be modified in different directions, e.g. to include vegetables without detriment so long as the necessary rearrangement of the diet was made.

There are not a few cases like this one in respect of the noxious influence of soup, but in this connection regard should be paid to the points in the composition of soup already referred to. With regard to the meat, this patient is an illustration of a type in which all red meats are better avoided. Whatever the exact cause may be, there are cases of gout when the reaction of the tissues to intestinal influences is more marked and more unfavourable if red meats are a component of the diet, and these should be dieted accordingly. But such cases are exceptional.

3. Mrs C., æt. 32, married; two children.—Hereditary history of gout.

i. Neuralgia.

ii. Pains in great toe joints and legs.

iii. Acute gout.

This patient is a big, well-built woman of active bodily and mental habits, with keen appetite and excellent digestion, which she is in a position to gratify, although she does not eat immoderately. Her weight well exceeds the average for her height and years. She occasionally has a glass of claret to dinner, and takes very exceptionally a glass of beer to

lunch. The latter is a beverage of which she is particularly fond, but she indulges very occasionally, as she has long recognised that it was prejudicial to her. This case illustrates well the ill-declared type of gout that is more frequently seen in Scotland than the truly typical form.

The special treatment may, then, be summarised as follows:-

(i.) A slight all-round restriction in the quantity of food consumed. The lunch to be mainly if not always a vegetable one, and red meats to be replaced by chicken or fish for dinner, once or twice in the week. Sweets of all kinds only to be partaken of sparingly. The principal meal to be taken dry; one small glass of claret to be taken occasionally at dinner if desired. Beer is better avoided in this case. Water to be drunk freely between meals, and a tumbler of hot water taken at night.

(ii.) More systematic exercise. Sharp walking or cycling in place of driving, supplemented by ten minutes' physical exercise daily, preferably after morning bath.

(iii.) Attention to the bowels. As the bowels move daily without an aperient, all that is required is the use of a mild yet active saline every week or ten days. Further measures will probably be necessary at the monthly periods, as the patient, like many others of a like habit of body, is prone to undue states of depression in the premenstrual period.

5. Mrs D., æt. 55.

i. Peripheral neuritis and vascular disturbances.

ii. Lumbago.

iii. Headaches.

iv. Tophi.

Mrs D. is a stout, typically gouty-looking subject, of plethoric habit, who has lived an active town life and has lived well. Of late years she has restricted her diet slightly, more, however, in accord with the teachings of her own experience than as a result of medical advice, which she seeks but does not readily follow. There is a distinct hereditary history, a brother and two uncles being afflicted with well-defined gouty manifestations. Patient has on the whole been a very healthy woman; she has had ten children.

GOUT-ILLUSTRATIVE DIETARIES

Owing to the long-standing nature of the disease, with the associated greater instability of tissue metabolism and lessened power of resistance in the intestinal tract, the treatment will obviously differ in detail from any of those previously recorded. It may be well, in the first place, to give in full the diet which she has taken and finds well adapted to keep her free from gouty manifestations :--

- Breakfast.—Avoiding kidneys, steak, liver, and all made-up dishes, and only taking one solid, e.g., fish of any kind (except salmon and fatty fishes which do not agree with her), one or two eggs, or bacon and egg; one breakfastcupful of freshly made tea with not more than one piece of sugar. Toasted bread, Vienna rolls, or other bread (not too new or doughy), with butter. Marmalade or jam to be taken only in very small quantity, and even then not to be taken every day.
- Lunch, to be mainly vegetables.—Selections from the following: tomatoes cooked or raw, macaroni dressed in various ways, salads, celery, cauliflower au gratin. Bread, brown bread, Vienna rolls, or any form of unsweetened biscuit; small piece of mild cheese, if desired. Small quantity of fruit, one of the following: an orange, raisins, apples, figs, dates, walnuts. Half an ounce of whisky in half a tumblerful of soda-water.
- Afternoon Tea.—One or two small cups of tea, with a very thin slice of bread and butter, or a piece of very light cake. Very little solid should be taken, and especially no rich cakes.
- Dinner.-The dinner to consist of three courses, to which fruit can be added, if not taken to lunch. The diet to be arranged on the following plan--

1	2	3	4	5
Soup,	Fish,	Soup,	Fish,	Soup,
Meat,	Meat,	Entrée,1	Meat,	Fish,
Pudding,	Savoury.	Pudding,	Pudding.	Savoury.
Fruit.		Fruit.		

Care has to be taken that on the nights when meat is taken the soup should be of a lighter character, e.g., clear brown, rice, or fish soup. Similarly on nights 2 and 4, the fish should be of the lighter kind, e.g., whiting, haddock, or sole. On the 5th night the soup can be richer, e.g. oxtail or kidney with a light fish, or the soup may be light and the fish more rich, e.g., turbot, halibut, or skate. No more than two vegetables are to be allowed, and then in sparing amount—a sauce to be reckoned as a vegetable. (Half an ounce of whisky in not more than half a tumblerful of water the only safe beverage for constant use.) Claret,

¹ Sweetbread, tripe, chicken, rabbit.

champagne, and whisky are the only drinks for which patient has any regard. The puddings recommended are milk puddings of various kinds, and stewed fruits made with small quantity of sugar.

Suet puddings only to be taken in sparing amount, and then only when the other courses are of the lighter nature. Jellies and creams can be taken sparingly, meringues (a special weakness) to be avoided. Bananas and strawberries are best avoided. Small cup of café noir prepared without sugar.

Are any medicinal remedies called for? As the patient is a sensible woman and fully appreciates the very small influence which drugs have exerted in her disease, none should be recommended with the exception of the constant use of a vegetable pill, and frequent use of the saline already referred to.

This case is a fair illustration of a not uncommon type in which the purely vegetarian diet, so eloquently advocated by Haig, is not applicable in treatment, and even if it were advisable, there is not the remotest possibility of its being carried out. With regard to exercise, as the patient is of an active temperament, and has a considerable amount of muscular exercise in connection with her household duties and numerous outdoor interests, no further recommendations are called for. Further, it would be well for her to arrange to have her annual holiday occasionally at a health resort, where a full course of hydropathic treatment under medical directions will be useful in working off the effects of the occasional or frequent deviations from the paths of physiological righteousness, which may be regarded as a part of the clinical history of the disease; and in the intervals, and for the same purpose, an occasional course of diuretic remedies will be found of the greatest service.

Summary.—It may be well now to tabulate the principal points which should be kept in view in the general management of all cases.

1. When a hereditary tendency exists in children, habits of extreme sobriety in eating and drinking should be cultivated, and the diet should be mainly a milk, vegetarian, and light meat one (pp. 200, 526).

2. When the disease is established there is no routine treatment, and the details will not be the same in any two

cases. Attention should, however, be directed in turn to the following :---

(a) The diet and state of the digestive tract.

(b) The amount and nature of the exercise indulged in.

(c) The functional activity of the skin and kidneys.

(d) The state of the central nervous system.

3. The quantity of food should be determined by the amount of active exercise. Three meals a day only to be taken, and those to be of a simple character.

4. When in doubt as to which set of food constituents to cut off, begin with the carbohydrates, and especially the saccharine substances. In not a few cases the latter may require to be completely cut off, and in every instance special care must be exercised in the admixture of carbohydrates with the fats and nitrogenous foodstuffs. As already pointed out, the examination of the urine for "the pancreatic reaction" is of special value as a guide to dietetic treatment.

5. Thorough mastication of the food is all-important, and strict attention to the evacuation of the bowels a necessity (with, in addition, an occasional saline).

6. Fluids and beverages.—(a) Alcohol in any form is better avoided, except in subjects who are more or less habituated to its use, in which case the liquor taken should be *the one* which is known by the patient to be least detrimental to him. On no account should drinks be mixed. All sweet wines and malt liquors should be avoided, unless the patient is satisfied from careful observation that these are not prejudicial to him. The stimulant should be taken in a measured quantity and with meals.

(b) The free use of the alkaline table-waters is to be commended, care being taken that an excessive amount of fluid is not taken with the meals.

(c) A tumblerful of hot water at night and an occasional course of mineral waters taken on an empty stomach are useful eliminants.

Chronic Rheumatism.

The causation of chronic rheumatism is not exactly known. Our present knowledge indicates that an important

factor in rheumatism is a poisoning of the system by a poison absorbed from a *latent* catarrh, such as is frequently present in the digestive tract, uterus, bladder, or other mu ous membrane (see Auto-intoxication). In the presence of a weak spot of this kind, diet frequently acts as an exciting cause. It may do so in virtue of one or other of the following defects :--

- Excess of animal protein foods, such as is involved in taking a rich meat diet twice or thrice daily, with a resulting excessive putrefaction of proteins.
- 2. Excess of sugars, jams, etc., such as is involved in taking four or five cups of tea daily with much sugar, also marmalade and jams, sweets and chocolate, with abnormal fermentations as a sequel. The careful application to the urine of the test known as the pancreatic reaction (p. 377) is of great value as indicating whether there is any excess of farinaceous or saccharine foods.
- 3. Excess of fruits.

An excess in either of these directions may induce all the symptoms of chronic rheumatism. In a few cases the patient is aware that certain articles of diet induce his rheumatism, and under these circumstances the use of such foods or drinks should be avoided or restricted. There is no question that some rheumatic subjects keep themselves free from pain on a lacto-vegetarian diet (p. 520). No hard and fast rules can be laid down. In the investigation of rheumatic cases, careful attention must be directed to the dietary of the patient for a long time prior to the development of rheumatic symptoms. Has the patient indulged too freely in animal "protein foods"? e.g., indulging in a rich red-meat diet twice or thrice daily. Has he been in the habit of taking a large amount of sugar, in the form of sugar in his tea, jam, fruit, and the like? Has he partaken of beer or other alcoholic liquors to an extent which is prejudicial to him? e.g., taking a little of beer daily to lunch over a lengthened period, when leading a comparatively sedentary life. And lastly, has there been in operation any contributory factor, such as constipation, the existence of which would be an important contributing factor?

RHEUMATISM

Most cases of rheumatism can be cured by attention to these points. In conclusion one may formulate the following general rules :—

- The diet should be a simple one, taken at regular intervals, and eaten slowly. When the digestion is good and the appetite strong, a large amount of food may be taken provided it be of a simple nature. Special care must be taken to prevent constipation.
- 2. Any article of food or drink which the patients have good reason to believe detrimental should be withheld or taken in sparing amount. Their nature frequently gives a clue to the nature of the faulty metabolism present. In this connection it is important to note the periodic nature of the symptoms, e.g. recurrence of "rheumatism" at the fruit season.
- 3. More fluid should be taken. Most rheumatic subjects drink too little. The writer has had under his care a lady affected with chronic rheumatic pains who passed only from 6 to 8 ounces of urine daily. Similar cases are far from uncommon. Plain water, hot water night and morning, or Lithia water, to the extent of about 15 to 20 ounces (two tumblerfuls) should be taken daily, on an empty stomach.
- 4. If the patient can furnish no clue as to dietetic error, and if the pancreatic reaction of the urine is of a negative character, the best plan is as follows:—
 (a) Reduce the diet, making it as simple as possible, and if that does not suffice, cut off meat foods, putting the patient on a lacto-vegetarian diet, care being at the same time taken that no excess of sugar is taken in the dietary. Special value in some cases attaches to the use of buttermilk, of which a detailed account is given on p. 540.

Rheumatoid Arthritis.

There are few chronic diseases in which special attention to the gastro-intestinal tract by means of diet and other measures is of greater importance than that group of diseases comprised under the term Rheumatoid Arthritis.

The disease is one which attacks young people, adults, and elderly subjects, and its onset may be acute, subacute, or chronic. The dietetic treatment will therefore vary according to the age of the patient and the stage of the disease. The exact causation of this disorder is unknown, but there is good reason for believing that it is of bacterial origin, the source of the infection being the gastro-intestinal tract (including the oro-pharynx) or the genito-urinary tract. In support of the view that the gastro-intestinal tract is a source of the toxæmia, we have the fact that the stools are usually profoundly deranged, being for the most part ill-formed, pultaceous, and extremely foetid. Whether this derangement is a primary or secondary factor in the disease is for practical purposes immaterial; the important point is to recognise its existence, and to aim at its correction by means of diet and other measures, since there is ample evidence that this can frequently be done, with a corresponding improvement in the symptoms, or apparent cure.

The view is often expressed by authoritative writers that there is an important distinction between gout and rheumatoid arthritis in regard to the diet appropriate to the two diseases, the former necessitating a "sparing" diet, the latter a "generous dietary." This distinction is only partially true, and much harm has, in the author's opinion, followed from the general adoption of a dietary based on the assumed correctness of this view. Cases of rheumatoid arthritis are frequently seen, which have previously been treated with little or no success on a "generous" diet, in which the substitution of a dietary of less than half the nutritive value is followed by a striking and permanent improvement. These are invariably cases in which the careful examination of the stools has shown an unusually septic condition of the alimentary tract, a state of affairs which, it should be added, may exist without subjective symptoms of gastro-intestinal disorder. More commonly, however, there is a history of constipation, diarrhœa, flatulence, discomfort after focd, or other symptoms of gastrointestinal derangement.

In many cases of rheumatoid arthritis, in which there is reason to believe that the infection of the system is taking place from a neglected catarrh of the uterus or bladder, there

RHEUMATOID ARTHRITIS

is an associated derangement of the large intestine, shown by the septic state of the intestinal evacuations, and in these cases it is of equal importance to pay special attention to the diet. In contrast to the large group of cases of rheumatoid arthritis referred to as having been fed, to their detriment, on an over-generous diet, reference must be made to other cases in which the reverse holds good. We occasionally see cases, often of an advanced character, in which the patients have dieted themselves on a "system," usually of a vegetarian or pseudo-vegetarian character, where the diet in use, either from its poor nutritive value or from its unfavourable influence on the growth of the intestinal bacteria, has accelerated the progress of the disease.

As already indicated, the onset of the disease may be acute, associated with a varying amount of febrile disturbance, which may persist for weeks; as a rule, however, the onset is slow and insidious. The dietetic treatment of the acute phase of the disease is the same as that for acute fever (see Chap. XVI.); the diet for the subacute and chronic stages of the disease is a more difficult matter. The one point which has to be kept in mind is that the patients have frequently been living on a diet which has been favourable to the pathogenic action of the bacteria which normally abound in the intestine, as a result of which poisonous substances are absorbed into the system, and the intestinal evacuations are at the same time foetid in character. The diet must be altered in a manner which will lead to a more satisfactory state of the intestinal contents, as revealed by the passage of healthy stools. The diet appropriate to any given case can only be determined after a careful inquiry has been made into the past history of the case. There is good reason to believe that a diet which is rich in meat and other rich albuminous foodstuffs promotes the multiplication of the intestinal bacteria in an unfavourable manner. Hence it is important to reduce the amount of meat, and more especially red meat, and further, to see that the meat when taken is given in a simple and easily digested form. There are some cases, however, which are beneficially treated in the early stages of the disease by a protein dietary, the protein being given in a simple and easily digested form (see Protein dietary in

Auto-intoxication, p. 347). We also know that a diet which is rich in vegetables, and especially green vegetables, leads to the formation of organic acids in the intestinal tract, which exercise a restraining influence on the bacteria in the bowel. On these grounds a lacto-vegetarian diet is to be commended. Great care has, however, to be taken in the selection of this diet, because of the flatulence and other disturbance that may be induced by a too largely vegetarian regime. Again, we know that the digestive secretions are, as a rule, weakened in this disease, and hence the diet must be framed in such a way as to throw the minimum strain on the digestive functions, while supplying ample nutritious material for the needs of the tissues. Hence the diet should be simple, the proteins, fats, and carbohydrates all being presented in a form which is easily digested and assimilated. In some patients it is a useful plan to give for two or three days at the outset of treatment nothing but skimmed milk and buttermilk. The last general point to which I would direct attention is the value of soured milk as an article of diet in this disease. Metchnikoff has pointed out that lactic acid bacilli exercise a restraining influence on the pathogenic action of the Bacillus coli communis and other intestinal bacteria, and one of the forms in which this can be administered is buttermilk. In recent years soured milk has proved of decided value in the treatment of this disease. A fuller account of this regime is given on page 540.

So long as there is intestinal derangement, as shown by the presence of fœtid stools, with, it may be, constipation alternating with diarrhœa, the dietary should be framed along the following lines. Thorough mastication of the food, careful attention to the cleanliness of the teeth, and the avoidance of constipation, are of great importance in treatment.

8 A.M.: Breakfast.—Cup of tea or coffee, with little or no sugar; an egg, boiled, poached, not fried; or fish of a white variety, steamed, boiled or fried; or well-cooked bacon, not combined with egg; or slice of ham or tongue. Only one solid food should be taken. A crisp roll, or slice of toast, or bread not too new, with a little butter; no marmalade or jam.

II A.M.—Half a pint of soured milk, with a biscuit.

- Dinner.—Restricted to two courses. Fish and meat on alternate days. Avoid oily fishes, and made-up meats. No sauces with the meat. One vegetable only—cauliflower, celery, spinach, onion, or fresh beans. Potatoes and other tubers to be avoided. For pudding custard, jelly, curds, stewed fruit, with little or no added sugar. Avoid milk puddings, pastry, suet, pancakes, and omelets. Half a pint of soured milk.
- 4.30 P.M.-Cup of tea, with little or no sugar ; dry biscuit or rusk.
- Supper.—Either a cereal, e.g., porridge or gruel with milk, and a little cream, or strong meat tea or chicken essence with toast. Half a pint of warm soured milk to be taken late at night.

As soon as the bowel condition is improved, the diet, which is, so far, a non-fermentative one, may be increased in variety and nutritive value by the addition of more breadstuffs and butter at breakfast, a third course, *e.g.*, soup or biscuits and cheese to dinner, and the addition of fish or egg to the evening meal. As soon as possible, extra fat should be added in the form of cream and butter.

CHAPTER XXVII

GLYCOSURIA AND DIABETES

					PAGE					1	PACE
Introduction					470	Hints on prepar	ation (of for	ods-		
Principles of tr	eatmen	nt.			471	Menus .					482
General practi	cal de	etails	re 1	oro-		Alimentary gly	osuria	۱.			489
teins and c	arbohy	ydrate	es, fri	ints,		Mild diabetes					490
vegetables	, bever	rages			472	Severe forms					490

Introduction .- In health the ingestion of a mixed diet containing a moderate amount of sugar and starchy foods is not attended by the passage of sugar in the urine. The sugars and starches of the food undergo a series of chemical changes (see pp. 9, 15), being burnt up in the tissues, and forming a source of energy and heat production. In disease there is a defect in the mechanism of digestion and assimilation of carbohydrate foods, with the result that sugar appears in the urine (glycosuria). Even under normal conditions the power of sugar destruction in the body is not unlimited, since if a large excess of sugar be taken in the food, sugar appears in the urine. This is known as alimentary glycosuria. In all probability this alimentary glycosuria is simply the mildest form of the diseased state which in an advanced stage is true diabetes, or diabetes mellitus. In this condition the sugar in the urine is derived from the starches of the food as well as from the sugars. Diabetes may be of a mild or a severe type. In the former the amount of sugar in the urine can be controlled to a very great extent by diet; in the latter, sugar continues to be excreted in the urine, it may be in large amount, even although the diet is free of sugar and starchy food.

In every case in which there is doubt as to the severity of the disease, recourse should be had to a test diet. If a diet

DIABETES—PRINCIPLES OF TREATMENT 4

free from carbohydrate (see later) does not cause the sugar to disappear from the urine, the patient is suffering from a severe form of the disease. Care must be exercised in the application of this test, and it is as a rule advisable not to apply this rigid test suddenly; the carbohydrates should be cut off from the diet gradually over a period of several days. In every case we must ascertain what amount of carbohydrate food the patient can tolerate without the appearance of sugar in the urine; in other words, given the presence of sugar in the urine, we must determine whether the condition is one of (a) alimentary glycosuria, (b) mild diabetes, or (c) severe diabetes.

Principles of Treatment.-The main essential in treatment is to restrict so far as possible the amount of carbohydrates to the amount which the patient can assimilate without the appearance of sugar in the urine. This involves the use of foods rich in proteins and fats, and the restriction of, or it may be, the abstention from, all sugars and starchy foods. The deprivation of starchy foods in the form of bread and bread foods is a great trial to the patient. Most of the substitutes prescribed as diabetic foods are not very palatable; they are, further, expensive, and to many the restriction becomes so irksome that the strictness of the dietary has to be relaxed. The diet must not be regulated exclusively by its effects on the urine. On a given diet the sugar may steadily diminish, while at the same time the general condition of the patient deteriorates. Further, the type of the disease has to be considered. Thus the dietetic treatment of diabetes in an obese adult or in an elderly subject is a simpler matter than the treatment of the severe form of the disease met with in young subjects in whom there is much wasting and general weakness. The weight of the patient is a very important guide in the treatment, and has to be continually noted throughout the progress of the disease. The toleration limit for carbohydrates is another factor to be noted. We must determine the extent to which the excretion of sugar can be affected by dietetic means. A further point that should be attended to is to make the changes in the dietary gradually; in many cases of diabetes there is danger associated with the sudden removal of carbohydrates. Lastly, it is important to make

the food as appetising and varied as possible. Assistance in this direction will be found in the description of the Menus on pp. 481 *et seq.*

In the successful dieting of diabetic patients the principle to follow is to exclude as much as possible the starches and sugars from the food; to replace these important articles of food by fat, which is also a hydrocarbon, so that the body may not lack entirely fuel food. To do this, and still allow the diet to be varied and appetising, requires a considerable knowledge of foodstuffs and cookery.

The main rules to be observed are as follows :---

- 1. No sugar or articles of food containing sugar.
- 2. Restriction of all foods that contain starch.
- 3. The great deficiency caused by the above restriction to be made up by fat, and not by excess of meat.

The lists on p. 473 give the allowable foods, and those that are not permissible, and upon this the menus are framed. It is unfortunately almost impossible to get a satisfactory diabetic diet that is not expensive.

In these tables we see that *milk* is allowed only in limited quantities, on account of the 4 per cent. of carbohydrate in the form of lactose. This is the most assimilable form of sugar, and in severe forms of diabetes, when there is much impairment of digestion, it is probably often the best food, on account of its protein, its richness in fat, and the solubility of its sugar. If milk is considered inadvisable, an artificial milk can be procured free from sugar (from Messrs Clay, Paget, & Co., Ebury Street, Eaton Square, London; or Messrs Callard & Co., Regent Street, London); this can be diluted with mineral water. Cream has mainly to replace milk in the special cookery, being almost free from lactose, and it has the great advantage in containing the most easily digested form of fat (see p. 40).

The following recipe of home-made artificial milk prepared from cream can be taken in unlimited quantity by diabetics, and is a most useful article of food :—

Sugar-free Milk.

Place 4 tablespoonfuls of cream in I pint of water. Mix well. Allow to stand for twelve hours. Then skim off the fat and place in a second

FOODS ALLOWED TO THE DIABETIC

Foods.

May eat

- Butcher meat of all kinds except liver.
- Tongue, ham, bacon, or other smoked, salted, dried, or cured meats.

Poultry, game

- Fish of all kinds, fresh, salted, or cured ; shellfish, except the bodies of lobsters and crabs ; mussels.
- Animal soups, not thickened with any starchy materials; beefteas and broths.

Eggs, dressed in any way.

- Cheese, cream cheeses, butter, cream.
- Greens, spinach, turnip-tops, beans,1 French brussels sprouts,1 cauliflower.1
- Broccoli,¹ cabbage¹, asparagus,¹ seakale,1 vegetable marrow, lettuce, cucumber, tomatoes, mushrooms, mustard and cress, watercress, endive, spring onions, leeks, celery, rhubarb, pickles.

Oil, vinegar.

Savoury jelly ; jellies and custards, sweetened with saccharin; blancmanges made with isinglass or gelatine.

All nuts, except chestnuts ; olives.

May take

Beverages.

Tea, coffee, cocoa from nibs; dry sherry, claret, dry Sauterne, Burgundy, Chablis, hock, brandy, whisky, and other unsweetened spirits; unsweetened aerated waters; milk (limited to I or $I\frac{1}{2}$ pints daily); Kephir, sugar-free milk.

May not take

Milk, except in limited quantities: sweet ales, porter, stout, cider ; all sweet wines, port, Tokay, champagne; liqueurs; fruit juices and syrups; cocoa and ordinary chocolate.

¹ These should be boiled in a large amount of water.

May not eat

Sugar in any form.

- Wheaten bread, and ordinary biscuits of all kinds.
- Toast, rice, arrowroot, cornflour, oatmeal, sago, tapioca, macaroni, vermicelli.
- Potatoes, carrots, parsnips, beetroot, peas, Spanish onions.
- Pastry and puddings of all kinds, and honey.
- All fruit, fresh and preserved, except lemons and unripe fruit. Liver.

Ovsters.

Cockles and mussels, and crabs.

vessel; to this add water (cautiously), a pinch of salt, a trace of saccharin, and a little white of egg, until the fluid has the consistence and colour of ordinary milk.

A second form of milk, containing only a little sugar, may be made by dissolving cream, and especially Devonshire clotted cream, in water.

A third artificial milk, practically free from sugar, can be made from Biogene powder and Milk albumin (Bonthron, 50 Glasshouse Street, London), as follows:—

To a glass of water a teaspoonful of cream and one or two tablespoonfuls of Biogene powder is added, and well mixed.

The supply of *abundance of fat* is often a difficulty, but fish and vegetables should be cooked and served with a liberal amount of butter. The fat of beef and mutton and bacon is very suitable. Many patients can readily take the fat of cold roasted beef, and ham, or bath chaps (pig's cheek); and large quantities of fatty food can be taken in this way. Bone-marrow, which consists almost entirely of fatty material, may be used in the following ways :—

Potted Meat.

4 ounces of marrow-bone, 4 ounces shin of beef. Cut up the beef and marrow into small pieces; place in a jar, with a little onion and pepper and salt; just cover with water. Stew gently in a slow oven for three to four hours, until the meat is quite soft.

Take out the meat and marrow, leaving the fluid in the jar. Pound the meat and marrow, or pass twice through the mincer until they are quite smooth. Add a little fluid from the jar in which they were cooked; add pepper, salt, and spice, and mix all together into a paste. Place in small pols, and cover with clarified butter, to preserve it.

Grilled Marrow-bones.

Saw the bones into short lengths. Cover the ends with a paste made of flour and water, tie them in a floured cloth, and boil one and threequarters to two hours. Remove the cloth and crust, set the bones upright on a dish covered with a hot napkin, and serve with dry, crisp toast. Serve very hot.

Salmon, herrings, mackerel, sardines in oil, pâté de foie gras, cream cheeses, rich sauces made with eggs, oil, and cream (*e.g.* mayonnaise), are all useful. If the excess of fat in the food gives rise to dyspepsia, a small quantity of brandy and water after meals aids digestion.

DIABETIC FOODS

The want of sugar in the diet is greatly felt by most patients;—of the sugars, milk sugar (lactose), as in milk, is the least injurious; but the sweet flavour can be replaced by saccharin and Saxin (coal-tar products), these being intensely sweet only require to be used in very small quantities; prepared glycerine is also available as a sweetening agent.

Starch being quite unsuitable for diabetics, means that all the breadstuffs are cut off, and this is a very great deprivation. Bread ordinarily contains about 50 per cent. carbohydrate and 2 per cent, sugar. Various bread substitutes, known as diabetic bread and biscuits, and claiming to contain only a small quantity of the starch, are to be obtained; but it should be noted that all reliable diabetic foodstuffs are expensive. The presence or absence of starch can easily be proved by the application of iodine and potassium iodide solution; if the breadstuff turns deep blueblack it contains a large amount of starch, and is little better than ordinary bread. The diabetic breads are made from bran, gluten, casein; and in recent years the oily nuts such as almond, cocoa-nut, hazel nut, and the soya bean have been largely used. The made-up breads, cakes, and biscuits can be procured direct from the makers (Blatchley, London; and Callard & Co., London); or the ground nuts, etc., in the form of flour can be purchased and made up in the patient's own house.

Almond flour or desiccated cocoa-nut powder made into biscuits is very satisfactory, and they contain a very considerable quantity of fat. These both contain a little sugar, which is destroyed by the action of yeast in the preparation of the foods. Cocoa-nut, hazel nut, and pine seeds can also be procured in powder form, and made into biscuits and flavoured in various ways. Bran flour is another product which, if carefully prepared, is entirely free from starch; this can be bought by the pound, and made at home into bran cakes or bread.

Diabetic foods are either made up by the manufacturers or made at home from the specially prepared flours, as follows:—

The following albumins may be used for the preparation

of bread substitutes, puddings, etc., or in the cooking of food in place of breadcrumbs :---

Vegetable albumins.—(1) Gluten flour, best specimens only contain 2 to 3 per cent. starch (as supplied by Messrs Bischof & Brooke, 35 Brooke Street, Holburn, London, E.C.). (2) Glidine contains only 2-7 per cent. starch, or less (Messrs Menley & James, Farringdon Road, London, E.C.). (3) Aleuront contains only 7 per cent. of carbohydrates (Messrs Callard, Regent Street, London).

Milk albumins (all starch-free).—Protene (The Protene Co., 36 Welbeck Street, London, W.); Plasmon (Plasmon Co., 56 Duke Street, Grosvenor Square, London); Biogene (Mr Bonthron, 50 Glasshouse Street, London).

Milk albumins.—Sanatogen (The Sanatogen Co., 12 Chenies Street, London, W.C.).

Bread Substitutes which are free from Starch and satisfactory chemically.

(1) From Bonthron, 50 Glasshouse Street, London— Casein biscuits (these are very Shortbread biscuits and Biobran

palatable).

Casein bread.

drops. Biogene wafers.

(2) From Callard & Co., Regent Street, London-

Prolacto bread. Cellulon bread. Casoid bread. Bran and almond bread. Kalari biscuits. Rislacto biscuits.

Casoid meal bread.

(3) From Protene Co., 36 Welbeck Street, London-

Protein bread. Protein bran bread.

(4) From Plasmon Co., 56 Duke Street, Grosvenor Square, London-Plasmon diabetic biscuits.

(5) From Huntly & Palmer's, Reading-Akoll biscuits.

(6) From Messrs R. Summer & Co., of Liverpool—Tritumen bread. It is claimed that each roll contains as much assimilable albumin as 3 ounces of meat or four eggs.

(7) Brusson Jeune Co., Bedford Chambers, Covent Garden, London, prepare a crisp roll, not entirely free from starch, which is an excellent diabetic food.

Home-made Diabetic Breadstuffs.

Almond Cake.

I ounce almond flour. 2 eggs.

Salt to taste.

Beat the whites of the eggs to a stiff froth, add the almond flour, and beat well together. Spread out into a buttered baking-tin about half an inch thick, and bake in a moderately quick oven from fifteen to twenty minutes.

DIABETIC FOODS

The mixture should be done quickly, and baked as soon as the ingredients are mixed.

These cakes are much improved by adding a small quantity of gluten flour.

	Cocoa-nut or Almond	Cakes.
4	ounces desiccated cocoa-nut,	German yeast.
	or almond flour.	I egg.
I	pinch of saccharin.	2 teaspoonfuls cream.

The almond flour is mixed into a paste with a little water and the German yeast. Allow the mixture to stand in a warm place for twenty minutes. Then add the egg, two teaspoonfuls of cream, and water sufficient to work the mixture. Divide into cakes and bake in a *quick oven*.

Bran Cakes.

4 ounces prepared bran flour.	5 eggs.
I teaspoonful of bicarbonate of	a pint of warm mill
soda	2 ounces butter.

First mix the bicarbonate of soda with the bran flour, then beat up 2 ounces of butter in a warm basin, shake into it the dry ingredients, beating with a spoon all the time. Next beat up the five eggs in a separate basin before the fire until quite warm, and stir them gradually into the mixture of bran flour, soda, and butter. Beat up all well for ten minutes, and add gradually the warmed milk. Place in buttered tins, and bake in a brisk oven for about ten minutes. The cakes are done when they will turn out of the tins quite easily. This will make about five cakes the size of buns. The cakes can be cut into slices, buttered, and toasted.

Even more palatable cakes can be made with an equal mixture of bran and almond flour. The bran reduces the excessive richness of the almond flour and gives a pleasant flavour.

Bran Bread.

$\frac{1}{2}$ lb. bran (prepared).	1/2 pint milk.
2 ounces almond flour.	2 teaspoonfuls of bicarbonate
3 ounces butter.	of soda.
6 eggs.	I teaspoonful of tartaric acid.

Place the butter in a basin and beat it to a cream, then add the almonds, and well beat; add the eggs one at a time. Partly mix in the bran before adding the milk. Well mix the whole together, and place it in a well-buttered in, and bake for an hour in moderate oven.

Gluten Bread.

I lb. gluten flour.	I ounce ground almonds.
1 lb. of prepared bran.	2 eggs.
I ounce yeast.	Pinch of salt.

Make a sponge as for ordinary bread, and set it to rise. This will take about three-quarters of an hour. Then bake.

GLYCOSURIA AND DIABETES

The addition of a little ground almonds and 2 eggs is an improvement.

Gluten bread in slices, cut into small pieces, soaked in butter and toasted or fried, is very palatable, and will be found a useful article in the preparation of many dishes.

Further Directions for Home-made Bread Substitutes (Williamson).

Protene Bread.

4 ounces of No. 2 Protene,¹ 2 ounces of butter, 2 eggs. Beat all together thoroughly. Divide so as to form 8 small cobs. Bake in oven.

Protene and Cocoa-nut Bread.

Mix together I tablespoonful of lukewarm water, $\frac{1}{2}$ ounce of German yeast, 3 tablespoonfuls of desiccated cocoa-nut powder. Cover and leave in a warm place for about twenty minutes, until it is spongy ; then add 3 tablespoonfuls of bran protene, a pinch of salt, I egg well beaten up with a little milk. Mix all well together, place into tins, bake twenty minutes or longer.

Cocoa-nut Cakes.

r ounce of German yeast, 4 tablespoonfuls of lukewarm water, 16 ounces of desiccated cocoa-nut powder. Mix into a paste, adding a little more lukewarm water if necessary. Leave in a warm place for twenty minutes. Then add 2 eggs (beaten up in 3 or 4 tablespoonfuls of milk), and a little salt. Mix well. Place into 16 small dishes or tins (well greased). Bake in a moderate oven twenty or thirty minutes. These are the cheapest diabetic cakes.

Almond cakes may be made in a similar manner, using almond flour in place of cocoa-nut powder.

Aleuront and Cocoa-nut Cakes.

For the preparation of these cakes, 2 ounces of desiccated cocoa-nut powder are mixed with a little water containing a small quantity of German yeast. The mass is then formed into a kind of paste, and this is kept for half an hour or longer in a warm place. The small amount of sugar contained in the cocoa-nut is almost entirely decomposed by the fermentation produced by the yeast, and the cocoa-nut paste becomes spongy. 2 ounces of Aleuront, I egg beaten up, and a small quantity of water, in which a little saccharin or Saxin has been dissolved, are now added to the cocoa-nut, and the whole well mixed until a paste is formed. This is spread out on a tin and divided into cakes, which are baked in a moderate oven for twenty or thirty minutes.

Cocoa-nut and Plasmon Cakes.

Mix together 2 tablespoonfuls of cocoa-nut powder, a little lukewarm water, and $\frac{1}{4}$ ounce of German yeast, so as to form a stiff paste. Allow

¹ No. 2 Protene can be obtained from The Protene Co., 36 Welbeck Street, London, W.

DIABETIC FOODS

to stand (covered) in a warm place for about ten minutes, until it becomes spongy, then add 3 tablespoonfuls of Plasmon, a pinch of salt, I tablespoonful of glycerine, and I egg well beaten up with a little milk. Mix all together. Divide into 4 to 8 tins. Bake for twenty minutes or more.

Protene and Almond Bread.

Mix $\frac{1}{4}$ ounce of German yeast with 2 tablespoonfuls of lukewarm water and I ounce of almond flour (ground almonds). Allow the mixture to stand in a warm place for ten minutes, then add 4 ounces of No. 2 Protene, I egg (beaten up), a little salt, $I\frac{1}{2}$ ounces of butter, and a little milk. Mix all well together with a fork, divide into cobs, or place into small tins, and bake.

Glidine and Almond Cakes.

3 tablespoonfuls of ground almonds; 3 tablespoonfuls of Glidine; $\frac{1}{2}$ teaspoonful of baking-powder. Mix all together. Beat up I egg in a little milk. Then mix all together. (If necessary, a little more milk may be added.) Place in small tins so as to make little cobs. Bake in a moderate oven twenty to thirty minutes. These cakes are soft, and taste best when buttered. They contain a very small amount of starch and sugar, but may be eaten in *moderate* amount by diabetic patients. The very small quantity of sugar may be destroyed by the action of yeast if the cakes are made in the following manner :—

Place 4 ounces of ground almonds in one vessel. Mix $\frac{1}{4}$ ounce of yeast in about 2 or 3 tablespoonfuls of lukewarm water, add this to the almonds, cover, leave it in a warm place for twenty minutes, until it becomes spongy. Then put 4 ounces of Glidine into a separate vessel with $\frac{1}{2}$ teaspoonful of baking-powder. In another vessel beat up I egg in a little milk. Then mix all well together (almonds, Glidine, and egg) into a light paste, and if too thick add a little more milk. Drop with a spoon into small pots or tart tins to make 6 or 7 cobs. Bake in a moderately hot oven for twenty minutes or longer.

These cakes may be taken in any quantity by all diabetic patients.

Plasmon Biscuits.

Plasmon 8 ounces, I egg beaten up in milk Mix well together into a light paste. Divide into cakes and bake for ten minutes.

Bran and almond bread, almond bread, and gluten and almond bread may be prepared at the patient's home from flour supplied by Callard & Co. (London).

Most gluten bread contains so much starch that it is of little service. It should always be tested with iodine, and should be regarded as ordinary white bread, unless it is known to be one of the few specimens containing only a very small percentage of starch. When it is considered advisable to allow a diabetic patient a small quantity of white bread, 3 or 4 ounces daily—this may be replaced by an amount of gluten bread containing the same quantity of starch as the 3 ounces of ordinary bread. The bulk of this quantity of gluten bread will be much greater

than that of the equivalent white bread. Many patients much prefer the small quantity of ordinary bread to its more bulky equivalent of gluten bread: but to some patients the more bulky gluten bread is more satisfying.

There are a few specimens of gluten flour (such as preparations supplied by Messrs R. O. Bischof & Brooke, 35 Brooke Street, Holborn, London, E.C.; and by J. Bonthron & Co., and Callard & Co., London, W.) which contain only 2 to 6 per cent. of starch. When the medical man has ascertained, by his own testing with iodine, that the gluten flour only contains a very small percentage of starch, it may be used freely for the preparation of bread, puddings, pancakes, according to directions supplied by the various firms (provided these directions do *not* recommend the addition of ordinary flour).

Diabetic spongecakes made from almond flour and sweetened with glycerine are excellent.

Gluten macaroni and gluten vermicelli are quite appetising articles.

As a matter of practical experience in the treatment of diabetes, the complete deprivation of starch in the breadstuffs is found to be so great a trial, and becomes so irksome, that it is usually necessary and often desirable to allow a small amount of ordinary bread.

Fruit when ripe, as a rule, should be avoided because of the large amount of sugar present, but in a few fruits—strawberries, gooseberries, apricots, melons, and oranges—the sugar is in the form of *levulose*, and this, as has been mentioned before, is more easily utilised by the tissues. Unripe fruits, gooseberries and raspberries, cranberries and rhubarb, sweetened with saccharin or neutralised with an alkali, have to take largely the place of ripe fruit. The "Forbidden Fruit," resembling a pale orange, contains very little sugar, and is suitable for diabetic patients. Diabetic marmalade, made with gelatine, glycerine, and orange juice and rind, is an attractive-looking compound, and a great boon to the diabetic's breakfast-table. Callard & Co. also make a diabetic jam which is almost sugarless.

Vegetables. — Potatoes should not be taken by most diabetic patients; if taken, they are best in the form of well-fried potato chips. A small amount of potato in this form makes a large dish, as the potato expands with cooking.

Boiled walnuts are recommended as a substitute for potatoes. Place the shelled walnuts in an enamelled pan in

boiling water and boil for thirty minutes; drain away the water carefully, place on a plate and sprinkle well with Aleuront flour or Glidine. Add salt, pepper, and butter.

In cooking green vegetables, butter and fat should be freely used; and oil, eggs, and cream may be used with the salad dressings.

Beverages.—Beverages containing carbohydrates to any degree should be excluded from the dietary. These include beer, porter, ale and stout, rum, sweetened gin, liqueurs, sweet lemonade, cocoa and chocolate, fruit wines and syrups, port, champagne, sweet wines, and Tokay. The beverages allowable are water, soda-water, and mineral-water, tea, coffee, brandy, whisky, dry sherry, claret, Burgundy, hock, Moselle, most Rhine wines, and Hungarian wines. Citric acid lemonade, 10 grs. to the pint, sweetened with 4 drams of glycerine or a little saccharin, is an admirable thirst-quencher, and the following are also suitable.

Home-made lemonade (lemon juice and water) sweetened with saccharin or Saxin.

Soda and lemon : squeeze a lemon, and add a glass of soda or seltzer water.

A specially prepared diabetic cocoa is prepared, and also chocolate, flavoured with vanilla and sweetened with saccharin.

HINTS IN THE PREPARATION OF FOOD FOR THE DIABETIC ON A RIGID DIETARY, WITH MENUS.

(The bread and biscuits recommended are always to be some of the diabetic bread substitutes.)

Porridge and Puddings.

Porridge or *Gruel*, made from *almonds* or *cocoa-nut*, can be prepared in the following manner :—

A small piece of German yeast (the size of two peas) is dissolved in a little lukewarm water, and added to, and well mixed with 2 tablespoonfuls of ground almonds. The mixture is allowed to stand in a warm place (by the fire) for half an hour or longer. The small quantity of sugar in the almonds is mostly or entirely destroyed by the action of the yeast, and the mixture becomes spongy. It may be sweetened with a trace of saccharin if desired. The consistence will vary according to the quantity of water which has been added. If the consistence is that of custard or rice pudding, the almonds may be eaten with stewed cran-

2 H

GLYCOSURIA AND DIABETES

berries or other fruit as a pudding. Or a little more warm water, or warm water and cream, may be added and the mixture will have the consistence of porridge and milk, and may be taken in place of oatmeal porridge. By adding still a larger quantity of water a mixture like gruel may be made. Desiccated cocoa-nut powder may be used in place of ground almonds, and cocoa-nut pudding, porridge, or gruel may be thus prepared. The almond and cocoa-nut porridge and gruel are of great nutrititive value, on account of the large amount of fat they contain.

Porridge can also be made from protein flours supplied by Messrs Bonthron & Co. and by Messrs Callard & Co., London.

Puddings, etc.—The following are some of the simpler puddings, which are very suitable :—

Cocoa-nut Pudding.

Half-ounce of German yeast is mixed in a little lukewarm water with $\frac{1}{4}$ lb. of desiccated cocoa-nut powder. The mixture is kept in a warm place for fifteen mixtures. Then $\frac{1}{2}$ ounce of butter, a pinch of sa't, and a little milk are added. All must be well mixed. The mixture is placed in a pudding-dish, and baked in a moderate oven for twenty or thirty minutes until the surface is brown. This pudding can be eaten warm or cold. It may be taken with custard, and sweetened, if desired, with Saxin.

Almond Pudding.

Take 4 ounces of ground almonds. Mix $\frac{1}{4}$ of an ounce of German yeast with a little lukewarm water. Add the ground almonds to the yeast and water, and mix well. Allow the mixture to stand in a warm place for fifteen minutes until spongy. Beat up one egg in a little milk, and add a little solution of saccharin. Then mix the egg with the ground almonds, place in a pudding-dish, and bake for about fifteen minutes.

Suet puddings or suet and almond pudding, and especially *custard* (made in the old-fashioned way from eggs and milk, and not from custard powder), are very suitable. To sweeten the custard or puddings, saccharin may be used.

Suet pudding may be prepared from a milk albumin (pastry flour) obtained from Messrs Callard & Co. Directions are supplied along with the powder.

Sweets for dinner, jelly, ices, creams, etc., almost free from carbohydrates, may be prepared by an intelligent cook from cream, eggs, butter, almonds, nuts, lemon, gelatine, vanilla, wine and brandy, and sweetened with Kristallose, saccharin, or Saxin.

Menus for six days are here given :--

First Day.

Breakfast-

Tea and cream.

Whiting fried in butter. Squeeze lemon juice when served. Savoury omelet.

Diabetic bread or diabetic toast. Butter.

Lunch-

Home-made lemonade sweetened with saccharin. Vegetable marrow stuffed. Cold ham. Cream cheese. Almond and bran biscuits. Gluten rolls.

Dinner-

Clear soup with mixed vegetables.

Steamed halibut. Slices of lemon.

Fillet of beef and cauliflower.

Green apples stewed, sweetened with saccharin. Cream.

Whipped jelly.

Cheese. Biscuits (made with gluten flour).

Pancakes (made with gluten flour, milk, eggs, sweetened with glycerine).

Stuffed Vegetable Marrow.

Small marrows make an excellent dish, boiled and stuffed with the stuffing of mushroom forcement. The marrow should be first peeled very slightly, then cut long-way into three slices; remove the pips, and fill the interior with the forcement. The forcement should be made hot before it is placed in the marrow; if not, the marrow will be cooked before the stuffing is heated through. The marrow should be placed in boiling water and boiled until tender; this takes about twenty minutes to half an hour.

Mushroom Forcemeat.

I lb. mushrooms.2 hard-boiled eggs.Half-teaspoonful lemon juice.I ounce butter.

The mushrooms after being cleaned should be chopped and fried in the butter; lemon juice should be added before they are chopped in order to preserve the colour. Add two hard-boiled eggs to the mixture, and rub the whole through a wire sieve while hot.

When hot this mixture is moist, but on standing gets hard.

Savoury Omelet.

I teaspoonful chopped parsley.	Herbs, savoury	
3 eggs.	Pepper	for flavouring.
2 ounces butter.	Salt	

Melt the butter in a frying-pan, beat up the eggs thoroughly, add a little pepper and salt, parsley and herb, pour the beaten-up eggs into the frying-pan as soon as the butter begins to frizzle, and with a tablespoon keep scraping the bottom of the frying-pan in every part. Go on scraping until two-thirds of the mixture have become lumpy.

Now lift the pan a little off the fire, and push the omelet into half the frying-pan. When nearly set, hold the pan in a slanting direction in front of the fire, and as soon as set, slide the omelet from the pan on to a hot dish and serve at once.

This may be varied by addition of a little cooked fish grated cheese, tomato, ham, crab.

Second Day.

Breakfast-

Tea or coffee with cream.

Toasted sardines on fried gluten bread. Boiled egg. Bran bread. Butter. Marmalade.

Lunch-

Fried bacon served on a purée of spinach. Cauliflower au gratin with black butter sauce. Gorgonzola cheese. Gluten dinner rolls. Slice of almond pound cake (Messrs Callard's).

Dinner-

Tomato purée. Steamed sole. Sauce Hollandaise. Boiled fowl. Carrageen jelly. Stuffed tomatoes.

Cauliflower au gratin.

This makes a nice course by itself. The cauliflower should be boiled until quite tender. While boiling, remove any scum that rises to the top.

When ready, lift it out, drain for a minute or two on a colander, and serve with black butter sauce poured over it. Sprinkle the sauce with Parmesan cheese.

Sauce Hollandaise.

Yolks of 4 eggs. 2 ounces tresh butter. I teaspoonful tarragon vinegar.

Place ingredients into small bowl. Stand it into large pan on the fire containing boiling water. Briskly whisk the sauce over the fire until it begins to thicken and presents a rich, smooth, creamy appearance. Great care is required to prevent it from curdling; if, however, this should happen, add yolks of two more eggs.

Stuffed Tomatoes.

3 ripe tomatoes.

2 mushrooms, or a teaspoonful Parmesan cheese.

I pinch mixed herbs.

I spring onion.

teaspoonful chopped parsley. Crumbs of 1 almond biscuit.

Pepper and salt.

Cut off the stalks, leaving a hole the size of a threepenny bit. Squeeze out the juice and pips. To the juice and pips add the onion chopped, the chopped parsley, mixed herbs, and the mushrooms or cheese. Melt the butter and fry the mixture. Then add sufficient almond biscuit crumbs to make the whole into a moist paste.

Fill the tomatoes with the mixture until they resemble their original shape.

Put a few crumbs and a little piece of butter on the top of each.

DIABETIC MENUS

Place the filled tomatoes in a baking dish and bake until tender, and moisten with a little oil or butter. Serve in a dish with fried parsley round.

Carrageen Jelly, or Irish Moss.

Irish moss is a seaweed, and is collected on the northern shores of Ireland. Its nutritive value is slight; it contains mainly mucilage, and also some iodine and sulphur. It should be well washed and soaked for some hours previous to cooking. The flavour is somewhat peculiar, but delicate, and to some very palatable.

I ounce Irish moss.	Lemon juice.		
I quart cold water.	Saccharin to taste.		

Wash the Irish moss well, and soak it for several hours in cold water. Then put into a saucepan with one quart of cold water, and simmer slowly for from four to five hours. Strain, add the lemon juice, and sweeten to taste. Pour into a wetted mould and set aside until cold.

Third Day.

Breakfast-

Tea and coffee, with cream.

Scrambled eggs on toasted brown bread. Broiled kippered salmon. Gluten flour bread. Butter.

Lunch-

Cocoa nibs and cream.

Chicken panada and green peas. Potted head.

Imperial cheese. Gluten cracknels. Gluten flour scones.

Dinner-

Chicken broth. Thicken with almond flour.

Fish soufflé.

Curry and French beans. (The basis of this is cocoa-nut, green apples, or green rhubarb.)

Gluten and almond baked pudding. (Make as semolina pudding, using gluten and almond flour.)

Savoury eggs.

Sardines.—There are various forms in the market. The smallest fish are the best. They can be procured smoked or preserved with tomatoes. If rolled in slices of streaky bacon and fried, they form a very appetising dish.

Girdle Scones.

1 lb. of gluten flour.	1 teaspo
a ounce of butter.	Salt or
L teaspoonful of soda.	1 teacur

teaspoonful of cream of tartar. Salt or saccharin to taste.

Rub butter into the flour and other dry ingredients ; make into a soft dough with milk. Form into a scone, or little breakfast rolls, or twists, and bake in oven for fifteen minutes.

GLYCOSURIA AND DIABETES

Savoury Eggs.

3 hard-boiled eggs.

1 gill of cream.

a ounce of butter.

I small piece of onion, chopped. Pepper. Salt to taste. Mustard. I tomato.

I tablespoonful of Parmesan cheese.

Divide the eggs in half; take out the yolks.

Mix together the yolks, cream, cheese, butter, onion finely chopped; pepper, salt, and mustard to taste. Fill the white parts of eggs with the mixture.

Cut six rounds of brown bread; butter them; on each piece lay a slice of tomato, and on this half of a filled egg. Garnish the dish with cress.

Almond Pudding.

2 eggs. 1 lb. of almond flour. 1 lb. of butter.

2 tabloids of saccharin dissolved in a tablespoonful of brandy.

Warm the butter, beat in the almond flour and the yolks of the eggs, adding the dissolved saccharin. Whisk the whites to a stiff froth; beat all together. Put into small cake moulds, bake in a quick oven, and serve with a little hot sauce made with dry sherry and saccharin.

Cocoa-nut pudding can be made in the same way.

Fourth Day.

Breakfast-

Tea, coffee, or cocoa from nibs. Grilled kidney and bacon. Crab omelet. Bran bread and cocoa-nut biscuits.

Lunch-

Lime juice and aerated water. (Unsweetened Montserrat lime juice.) Anchovies on fried gluten bread slices ; if cold, a spoonful of cream on the top.

Cold meat and tomato salad.

Pâté de foie gras, with bran biscuits.

Dinner-

Soup Iulienne.

Salmon. Mayonnaise sauce and cucumber.

Sweetbreads and tomato.

Junket.

Mushrooms au gratin.

Tomato Salad.

Slice up two perfectly firm and ripe tomatoes. Sometimes it is necessary to remove the core and pips. Add a teaspoonful of oil and two teaspoonfuls of vinegar, and sprinkle on a little pepper and salt.

Mayonnaise Sauce.

Yolks of 3 eggs. $\frac{1}{2}$ pint best salad oil.

 $\frac{1}{2}$ gill tarragon vinegar. Pepper and salt.

DIABETIC MENUS

In a round basin begin stirring, with a wooden spoon, the yolks of the eggs, pepper, and salt, until they are quite mixed. Then add, drop by drop, the salad oil and the vinegar, stirring all the time in the same direction; if added quickly, the egg curdles. When finished, the sauce must have a creamy appearance.

Sweetbreads and Vegetables.

For the preparation of sweetbreads, see p. 308. The prepared sweetbreads are first stewed in milk, then rolled in slices of fat bacon, and placed in the oven for a quarter of an hour,

The bacon is then removed; the sweetbreads are cut in slices, and grated Parmesan cheese is shaken over them. They are again placed in the oven and braised in a rich brown gravy.

Served on croutons of gluten bread, in the centre of which can be placed stewed tomatoes, green peas, fresh French beans, stewed mushrooms.

Mushrooms au gratin.

10 mushroo	ms.		Pepper)	
Piece of oni	on.		Salt	to taste.	
I teaspoonful chopped parsley.			Lemon juice		
I saltspoonful of thyme, fresh.		Almond b	iscuit crumbs.		
22	>>	dried.	I ounce b	utter.	

Select 10 cup mushrooms about the same size. Peel the mushrooms very carefully without breaking them; cut out the stalks close down with a spoon, and scoop out the inside. Peel the stalks, and chop them up with the scooped-out portion; add the onion, parsley, and thyme. Fry all this in the pan with a little butter. Add sufficient biscuit crumbs to make the whole into a moist paste, and season to taste. Bake in the oven until the mushrooms are quite tender. Serve with some nicely fried parsley round it.

Fifth Day.

Breakfast-

Tea, chocolate, coffee, and cream.

Findon haddocks, stewed in milk or broiled.

Poached eggs on spinach.

Almond loaves. Gluten cracknels. Butter.

Lunch-

Cocoa nibs.

Potted herrings. Stewed cucumber and cheese sauce. Stilton cheese. Pine biscuits. Toasted gluten flour bread.

Dinner-

Purée of lettuce or spinach.

Turbot and tartar sauce (see p. 488).

Roast chicken and watercress.

Blancmange.

(See p. 301, using saccharin instead of sugar.) Tarragon creams,

GLYCOSURIA AND DIABETES

Stewed Cucumber and Cheese Sauce.

Cut a fresh cucumber in pieces about 4 inches long. Boil until tender. Pour over the cucumber when cooked the following cheese sauce :---

Make the sauce in the same way as sauce Hollandaise (p. 484), omitting the tarragon vinegar, and add 3 tablespoonfuls of grated Parmesan cheese before serving.

Tartar Sauce.

2 tablespoonfuls of mayonnaise sauce.

I teaspoonful chopped parsley.

A small piece of very finely chopped shallot.

I teaspoonful of mustard.

Mix these ingredients well together and gently heat.

Tarragon Creams.

2 eggs. 1 pint cream. Pepper and salt. 2 teaspoonfuls

2 teaspoonfuls chopped tarragon.

Put into a basin I white and yolks of 2 eggs, the cream, and a little white pepper and salt. Beat up with a fork until smooth, add a little chopped tarragon.

Butter some little moulds, sprinkle the top with chopped tarragon and truffles.

Pour in the mixture and stand the moulds in a stewpan of boiling water reaching to three-quarters height of the moulds.

When the water boils, draw the pan to the side of the stove and poach for about twenty minutes till the creams are set.

Turn out on a warm dish and serve with sauce Hollandaise round them.

Sixth Day.

Breakfast-

Tea, coffee, with cream.

Cutlets of egg, ham, or crab. Camp pie.

Gluten and bran bread. Butter. Marmalade.

Lunch-

Fish roe souffle's. Smoked tongue and salad.

Cheese, with almond biscuits.

Dinner-

Cocky-leeky.

Whitebait. Lemon, sliced. Brown bread and butter.

Roast lamb. Mint sauce. Asparagus.

Gooseberry fool.

Hot caviare on toast. Gluten bread.

Fish Roe Souffles.

Take six roes of fresh herrings, blanch and pound them; then flavour with salt, pepper, pounded mace, and nutmeg. Add $\frac{1}{2}$ ounce butter and

yolks of 2 eggs beaten well together. Whisk the whites of 6 eggs into a stiff froth. Mix the same with the roes, and bake in ramekin cups for about five minutes.

Serve immediately the souffles are removed from the oven.

Oatmeal Diet in the Treatment of Diabetes Mellitus.

Reference must be made to the use of a largely oatmeal diet recommended by Von Noorden. Von Noorden claims that in some cases of severe diabetes, especially those in which the ordinary diabetic diet fails to rid the urine of sugar, that an oatmeal regime will remarkably diminish the glycosuria, and will cause the acetone bodies to disappear from the urine. The milder cases of diabetes are not benefited by this regime, rather the reverse, but it has proved of value in the treatment of some severe cases. The diet consists in the daily administration of—

- 250 grammes ¹ of oatmeal $= 8\frac{1}{2}$ to 9 ounces (contains about 150 grammes of starch).
- 250 and 300 grammes of butter.
- 100 grammes of pure vegetable albumin—or the equivalent taken from the whites of 6 or 8 eggs.

The oatmeal is cooked thoroughly in water for about 2 hours, and the butter and eggs are well stirred in when the oatmeal is nearly cooked. Salt is added to suit the taste. This regime is continued for eight to fourteen days, when the ordinary diabetic regime is gradually resumed. The oatmeal may be taken as a thin soup or gruel, or it may be made into fried meat balls. The explanation of the successful results recorded by this method is not easy. It has been suggested that one kind of starch, such as oatmeal starch, is better tolerated than another. In the writer's opinion, the favourable results which undoubtedly follow this diet in some cases are due to the stimulating effect of oatmeal on the thyroid gland, as proved by experimental observations (p. 602). There is in his view an important relationship between the pancreas and thyroid gland, of a nature of which at present little or nothing is known.

Alimentary Glycosuria. — In cases where sugar only appears in the urine after food, and more especially after a diet rich in carbohydrates, the indication is to reduce the amount of sugar and starches in the food. An inquiry into the dietetic history of these patients frequently shows that they have been taking excess of sugar or starch usually in the form of one or more of the following—sugar, jams, confections, dried fruits, sweet wines, beer, or potatoes. These must be greatly restricted, or withheld for a time. In other instances it will be found that the patient has long

¹ I ounce avoirdupois = 28.35 grammes.

GLYCOSURIA AND DIABETES

been living on a diet which is too exclusively carbohydrate in character, examples of this condition being especially seen in stout women of forty or fifty years of age. Here the indication is to reduce the amount of bread, bread foods, and puddings rich in starch, and to prescribe a more largely protein diet.

Diabetes in its Milder Forms.—In the milder forms of the disease a moderate restriction in the amount of carbohydrates of the food may lead to a disappearance of the sugar from the urine. Thus it may be found that a diet, from which the sugar and farinaceous foods are restricted to less than a half of the amount which the patient had previously taken, effects the disappearance of the sugar in the urine, and a corresponding improvement in the patient's general condition. In such cases the diet which is sufficient to arrest the glycosuria should be continued for weeks, or months, or, it may be, permanently.

In other cases of a more marked character the sugar excretion may only cease where carbohydrates are practically excluded from the diet, and it may be necessary to maintain a carbohydrate-free diet for several weeks, to enable the tissues to regain their power of assimilating at least a moderate amount of sugar and starchy foods. Our aim here is to keep the carbohydrates down to that amount which the patient can tolerate without the appearance of sugar in the urine. This satisfactory result is frequently attained, and the patient before long is able to take a little carbohydrate without the development of glycosuria. Not infrequently, however, it is not practicable, nor desirable, to keep the patient on a carbohydrate-free dietary for any length of time. It is found that a carefully restricted dietary, such as is given below, suffices to effect a notable improvement in the condition of the urine, and a satisfactory state of the patient's general health. In these circumstances the diet is of the nature of a compromise, and although sugar may continue to be excreted in small amounts, the progress of these patients is, for all practical purposes, satisfactory. In these cases it is a wise plan for the patient, once or twice a year, to undergo a course, for three to four weeks, of a carbohydrate-free diet.

Breakfast-

Tea, without sugar, with milk or cream.

Good helping of fried bacon, fish, or eggs in any form, cold ham, tongue, or grilled kidney.

Slice of thin-cut bread and butter.

Lunch-

Soup.

Fish, or chicken, game, chop, steak, or roast mutton. Pudding. Curds. Stewed apples. Soufflé, sweetened with saccharin.

One dry biscuit with cheese.

Tea-

Cup of tea, with half slice of bread, or toast, or rusk.

Dinner-As Lunch.

Severe Diabetes.—In severe cases of diabetes, in which sugar continues to be excreted in the urine even after removal of carbohydrates, the diet should, so far as possible, be along the lines of a carbohydrate-free diet, already outlined. This plan of treatment is, however, frequently impracticable on the grounds of expense, and not infrequently it is inexpedient, on account of the patient's general condition. In these circumstances the diet is of the nature of a compromise, carbohydrates are given in carefully restricted amount, and those given should be of the least harmful character. Milk is specially useful in these cases, more especially in those threatened with diabetic coma, in which cases 2 to 3 pints of milk may be given in the twentyfour hours.

CHAPTER XXVIII

OBESITY

			PAGE			PAGE
Introduction			. 492	Von Noorden's method		. 497
Causes .			. 492	Carlsbad regime		· 497
Principles of treat	ment		. 493	Salisbury treatment .		. 498
Banting method			. 494	Milk diet cure		. 498
Oertel system			. 495	Fluids in obesity		. 499
Modification of			. 495	General summary of diete	tic tr	eat-
Ebstein regime			. 496	ment		. 500

Introduction.—While obesity is not a disease in the common acceptation of the term, it is a condition which seriously disturbs the patient's comfort, curtails his ability to enjoy many of the pleasures of life, and indirectly leads to disease and premature death. In later life the obese subject is heavily handicapped, every ounce of superfluous fat may tell against him in his combat with disease. In the prophylactic treatment of obesity, attention is being directed to preventing the fatty heart, the sluggish liver, the restricted lung surface, the development of renal disease, and the inevitable cardio-vascular failure, that all too surely await the majority of obese subjects while they are yet young in years.

Causes.—Obesity is hereditary in some instances, and in these cases it is much more difficult to cure. It is, however, essential to note that the obesity seen in subjects who have a hereditary tendency to it does not essentially differ from the acquired form, the difference is entirely one of degree. Such a patient has through his forbears acquired a tendency to lay on fat, but there is good reason to believe that he can by means of diet modify this tendency materially, and hand on to his progeny a diminished susceptibility to the condition.

PRINCIPLES OF TREATMENT

To what, then, is obesity due. It results from the excessive consumption of certain foods, and more especially of foods which are fat-forming. Of these the most important clinically are the carbohydrates. The chief function of carbohydrates and fats is that of energy producers, and all the excess of these foods above the bodily requirements is stored up in the tissues of obese subjects as fat. Contributory factors are lack of exercise, and excessive indulgence in wines and malt liquors. A vicious circle is often set up; lack of exercise tends to promote obesity; obesity still further restricts the active bodily movements which are so essential for good health.

The following table is a useful one, indicating what should be the relative weight and height of a person at adult age in good health. On the higher scale a certain percentage is allowed for differences in build, size of bones, etc. A weight beyond the extreme, means diminished respiration and impeded action of the heart, conditions incompatible with robust health and condition :—

Stature.	Norma	l weight.	Extren	ne limit.
Disture.	Male.	Female.	Male.	Female.
ft. in.	st. 1b.	st. 1b.	st. lb.	st. lb
5 0	8 4 8 9	. 7 9	8 II	8 I
5 0 5 I 5 2	8 9 9 0	7 12	9 2 9 6 10 0	8 4
5 2	9 0	7 12 8 2 8 8	9 2 9 6	8 7
5 3	9 0 9 7 9 13			9 0
5 4		9 2 9 8		9 0 9 7
5 5 5	IO 2		IO IO	IO O
5 6	10 5 10 8		II O	IO 7
5 7 5 8	IO 8	10 5	II 5	IO 13
	II I II 8	II O	II IO	II 4
5 9		II 6	12 2	12 O 12 6
5 9 5 IO 5 II	12 O 12 6	II IO	12 9 13 3	
5 11	12 6	12 2 12 8		I2 I2
6 0	I2 IO	12 8	I3 I2	I3 4

Principles of Treatment.—The first essential in treatment is to greatly reduce the amount of fat-forming foods. These are not required. When these are cut off, nature draws on the reserve fat in the tissues, until that which is superfluous is gone. By this means we reduce the total

OBESITY

amount of energy taken in the form of food. At the same time combustion in the tissues must be promoted by increased physical exercises, which should take the form of walking, riding, golfing, or the like; and if for any reason these are not obtainable, by physical exercises carried out at home daily under direction. By this means the output of energy in the form of work is increased. A third important factor in treatment is to promote the activity of the skin by a carefully planned course of baths, which must be prescribed with special caution in the case of very obese subjects. The last general point to which attention must be directed is the amount of fluid taken, and its relationship to food. On this point a good deal of difference of opinion prevails.

There are many systems of dietetic treatment, some of which only differ in detail. It is unnecessary to describe all the different "systems" that have been advocated at one time or another. Attention will only be directed to the main ones. Before doing so, it is perhaps necessary just to mention the different degrees of obesity clinically met with. For example, there are slighter forms, in which the organs of circulation are unaffected, and rigorous bodily exercise is possible; and more serious forms, in which the heart muscle is invaded, the liver and other viscera are congested, and the tissues generally are embarrassed. The treatment, both as to diet and exercise, varies considerably in the two classes of case.

Banting's method.—In this system the amount of food is reduced, and fats and carbohydrates are largely excluded. The diet consists of animal food, 13 to 16 ounces; bread, 2 ounces; fruit and vegetables, 6 to 12 ounces; total fluid restricted to 35 ounces, made up as follows:—

- Breakfast—5 to 6 ounces of animal food; meat (except pork and veal), boiled fish, or kidneys; I ounce of toast or biscuits; 9 ounces of tea without milk or sugar.
- Dinner—5 to 6 ounces of lean meat, poultry, game, or fish; eels, salmon, and herrings are excluded; any vegetable except potato, parsnips, beetroot, turnips, or carrot; cooked fruit, unsweetened; I ounce dry toast; Io ounces good claret, sherry, or Madeira.
- Tea-9 ounces plain tea without sugar or milk; 2 to 3 ounces of cooked fruit; a rusk or two.

Supper-Meat or fish as at Dinner, 3 to 4 ounces; claret, or sherry and water, 7 ounces.

On this diet Banting reduced himself in one year from 14 stones 6 lbs. to 11 stones 2 lbs. The diet, it will be observed, contains very little carbohydrates. This system of diet is a simple one, and it can be easily regulated, hence its popularity. The large amount of meat in this regime is very distasteful to some people, and in cases where there is some renal disease, this diet is unsuitable. Apart from the existence of renal disease, a prolonged course of this regime in some patients sets up dyspepsia and intestinal derangement, with general nervous depression, and these must be guarded against. Another objection to this diet is the alcohol. This is unnecessary, and unless there are special indications for its use, it should be avoided.

In the Oertel system the diet is combined with exercises. active or passive, to strengthen the heart. Steady walking exercise to strengthen the muscles of the heart is insisted upon, and walking slowly uphill and going upstairs are especially advocated. Oertel insists on the exercise being taken in the open air, and on its careful regulation by the physician, the amount being regulated by the state of the patient's heart, and by the presence or absence of anæmia. The amount of fluid is reduced, and the excretory function of the skin is promoted by baths. Wasting of the muscles is prevented by an albuminous diet. In Oertel's diet the protein is given in the form of roast or boiled beef, yeal, mutton, game, eggs. Fresh vegetables are given, as spinach and cabbage; stale bread, toast, rusk, and biscuits are given in 4 to 6 ounces almost daily. The fluids are restricted to 40 ounces in the twenty-four hours, which may be taken as tea, coffee, skimmed milk, water, claret, and hock. The daily dietary is as follows :---

Morning-

1 cup of tea or coffee, with a little milk ; altogether about 6 ounces. Bread, about 3 ounces.

Noon-

3 to 4 ounces of soup (clear, not thick soup).

7 to 8 ounces of roast or boiled beef, veal, or game, avoiding pork and the fat poultry.

Salad, or a light vegetable, avoiding potatoes, beans, peas, parsnips,

OBESITY

carrot, or beetroot ; a little fish (cooked without fat) if desired ; I ounce of bread or farinaceous pudding (never more than 3 ounces).

3 to 6 ounces of fruit (freshly prepared) for dessert ; avoiding puddings, suet, rice, tapioca, bread, sago, and macaroni.

It is desirable at this meal to avoid taking fluids; but in hot weather, or in the absence of fruit, 6 to 8 ounces of table water or light wine may be taken.

Afternoon—The same amount of coffee or tea as in the morning, with at most 6 ounces of water; I ounce of bread occasionally.

Evening-

I or 2 soft-boiled eggs, or fish, avoiding mackerel, herrings, eels, salmon, and sardines.

I ounce of bread ; a small bit of cheese at times.

Salad fruit.

6 to 8 ounces of wine with 4 or 5 ounces of water.

In the slighter forms of obesity it is found, if this diet is adhered to and ample exercise is taken, that the reduction of fat is usually satisfactory.

In the severer forms, the exercise has to be modified and the fluid consumed restricted, vapour and other baths being taken under the strictest medical supervision. Massage has here to replace exercise to a great extent.

The Ebstein regime is a modification of the Banting method, containing more fat and less protein. Ebstein contends that the ingestion of fat is useful in curing obesity, if combined with a greatly reduced administration of proteins and carbohydrates, as fat abates appetite and lessens thirst. The Ebstein diet is meagre. About one-half the usual amount of meat is allowed.

Breakfast—White bread well toasted, rather less than 2 ounces, well covered with butter; tea, 9 ounces, without milk or sugar.

- Dinner—Soup made with beef marrow; fat meat with gravy, 4 to 5 ounces; a moderate amount of one of the vegetables allowed, viz, asparagus, spinach, peas, and beans. Two or three glasses of light white wine. After this meal a large cup of tea without milk or sugar.
- Supper—An egg; a little roast meat with fat; I ounce bread well covered with butter; a large cup of tea without milk or sugar.

In *Schweinger's* modification of this method there is an entire suppression of fluids at meals. Whatever fluid is taken must be taken an hour or two after food.

CARLSBAD REGIME

Von Noorden's method differs from Oertel's in giving small meals at frequent intervals.

- 8 A.M.—Cold lean meat, 3 ounces; bread, I ounce; 6 ounces tea or coffee, very little milk.
- 10 A.M.-A lightly boiled egg.

Noon-6 ounces clear soup, without any fat.

- 1 P.M.—A small plate of clear soup, 8 ounces; lean meat or fish, 5 ounces; potatoes, $3\frac{1}{2}$ ounces; green vegetables; fresh fruit, $3\frac{1}{2}$ ounces; (no fluid).
- 3 P.M.-A cup of black coffee, 4 ounces.
- 4 P.M.-Fresh fruit, 7 ounces.
- 6 P.M.-A glass of skimmed milk.
- 8 P.M.—Cold lean meat, 4½ ounces, with pickles; 1 ounce bread; 2 or 3 spoonfuls of fruit cooked without sugar.

The Carlsbad regime.- An interesting and useful account of the regime in vogue at Carlsbad is given by Mrs Ernest Hart in her book on Diet in Sickness and Health. Mrs. Hart gives her personal experience as follows :-- "It may be of interest to my readers who suffer from too great an abundance of fat to learn how I put theory into practice and reduced my weight 15 lbs. in three weeks. This result was obtained at Carlsbad, and the regime was as follows :--Rose at six, took three tumblers of hot Sprudel water, walking for about twenty minutes between each glass. Breakfast at eight, consisting of one or two small crescents of bread and a boiled egg, On alternate mornings a vapour bath with cold douche, or general massage of the body. Dinner at one o'clock, consisting of a small amount of fish and meat or poultry, with green vegetables; no potatoes or sweets. In the afternoon a walk of from six to eight miles up the hills in a flannel dress. Supper at seven, consisting of a poached egg, or a small cut of cold meat. There is no doubt that I suffered from constant hunger on this diet. but under it my weight steadily diminished, and a feeling of lightness and well-being took the place of previous heaviness. Continuing the diet after I left Carlsbad, I lost another six pounds, and it was some years before the tendency to increase in weight showed itself again. I am quite certain that no one need fear becoming a ponderous size, a source of discomfort to themselves and of disagreeable impression to others, if they checked the beginning of obesity by

OBESITY

suffering the small inconvenience of submitting to a restricted diet for a time."

A modification of the Salisbury diet is recommended by some writers. The essential idea here is to limit the food and drink, and give the lean of meat, and an abundance of hot water. Two pounds of rump-steak, and I lb. of cod, together with 6 pints of hot water are given, as the daily diet for the first fortnight; for the next three weeks, 4 pints of hot water with other kinds of lean meat and fish are allowed, as well as a little green vegetables and unsweetened rusk. For the following month the hot water is reduced to about one pint a day, and some crusts of stale bread, unsweetened biscuits, grilled meat or poultry, or game of any kind, and hock and claret with seltzer water, are allowed. Five grains of bicarbonate of potash are also prescribed night and morning. This system should only be tried in cases where there is every reason to regard the kidneys as sound.

A milk diet cure for obesity.—An interesting lesson may be learned from a record published by Professor Debroc of Paris, who treated a man, fifty-five years of age, who weighed on admission to hospital 234 lbs., and after a year's treatment weighed only 180 lbs., the remedy employed being a severely restricted milk diet. The patient had been growing fat from the age of twenty-five. He was of sedentary habits, and given to alcoholic indulgence. Active exercise could not be prescribed, as, on account of gravel and gout, the patient could not leave his bed. Debroc therefore adopted the only method he thought practicable, viz., by giving the patient an insufficient amount of nourishment, and obliging him to consume his own fat.

He was put on an exclusive milk diet, the amount being restricted. For the first month 2 quarts a day were given, during the second month $1\frac{1}{2}$ quarts, and during the third month I quart only. He lost 27 lbs. the first two months, and 4 lbs. the third month. During the four following months the patient took less than a quart of milk a day, and his weight finally fell to 180 lbs. When reported on, the patient was in perfect health. As Burney Yeo points out in commenting on this case, it is a remarkable and most instructive instance of the small amount of food upon which

FLUIDS IN OBESITY

existence can be maintained, and excess of weight thereby reduced without injury to health, provided the patient be kept at rest in bed. Weir Mitchell has also strongly recommended a restricted milk diet for the treatment of obesity. An admirable illustrative case is as follows :—

A lady, æt. 45, 5 feet $4\frac{1}{2}$ ins. in height, weight 190 lbs., anæmic, feeble, and breathless. She was kept in bed for five weeks. Massage was used at first once daily, and after a fortnight twice a day, while milk was given, and in a week made the exclusive diet. Her average loss for thirty days was a pound a day, and the diet was varied by the addition of butter after the third week, so as to keep the reduction within safe limits. On the fourth week the diet was added to, and Swedish movements were added to massage, which was applied but once a day, and during the fifth week she began to sit up and move about. Her weight at the seventh week had fallen to 145 lbs., and her appearance had decidedly improved. After two years she was a well and vigorous woman.

Fluids in Obesity.—Considerable difference of opinion exists as to the advisability of restricting markedly the amount of fluid taken in obesity. This much is certain. Where any highly nitrogenous dietary is in use, there should be no restriction whatever in the amount of fluid; on the contrary, at least 3 pints of fluid in the form of hot or cold water, or occasionally weak clear soup, should be taken daily, this being taken on an empty stomach between meals. Apart from this, there is no doubt that the amount of fluid taken with meals should always be restricted, and to this end soups are, as a rule, contra-indicated. When there is a special weakness of the heart and circulation, a dry diet is advisable for the sake of the heart, apart altogether from the obesity.

Plain water and the various mineral and table waters may be taken, but all sweetened beverages should be avoided. Weak tea and coffee are permissible, and should be taken without sugar and milk. All sweet wines and malt liquors should be excluded from the dietary. Alcohol in all its forms should, if possible, be avoided; but if specially indicated, should be taken in the form of mature whisky or dry, natural wine.

OBESITY

General Summary of Dietetic Treatment.—Every case of obesity must be treated on its merits, remembering always that there are certain broad principles to be followed. The following may be taken as a practical guide to the dietetic treatment of the average case.

The total amount of food must be reduced, farinaceous foods in particular being very greatly restricted.

Sugar should be cut off from the dietary, saccharin being employed in its place. Dried fruits should be forbidden because of their richness in sugar, but fresh fruits may be allowed in moderation, and, when desired, may be stewed, and sweetened with saccharin. The meats should, as a rule, be selected from the leaner varieties, such articles as pork, mackerel, eel, and salmon being excluded from the list. Skimmed milk may with advantage take the place of ordinary milk, and no milk puddings should be allowed. Bread and bread foods should be given in the greatest moderation, and are often advantageously cut off altogether for a time. Green vegetables should be freely used, as they have comparatively little nutritive value, and by their bulk give a feeling of fullness. The amount of fluid taken with meals should be much reduced, and alcohol in all its forms should be avoided. Suitable exercises, either in the form of open-air exercise, Swedish movements, or massage, according to the condition of the patient, constitute a very important part of the treatment.

CHAPTER XXIX

DIET IN NERVOUS DISEASES

	PAGE				1	PAGE
Introduction	501	Special diseases-				
Organic and functional disease	501	Headache, insomnia				505
General principles of treatment-		Chorea, epilepsy				505
In organic disease	503	Neuralgia, migraine,	sciat	ica		506
In functional disorders .	504	Apoplexy				507
Diet for nervous children .	504	Neurasthenia .				508

Introduction. - Diseases of the nervous system are roughly divisible into two great classes, organic and functional. In the former, there is a definite morbid change in the affected structures, which is usually the result of inflammation, hæmorrhage, or chronic degeneration; in the latter, a careful examination of the nervous system fails to reveal any pathological change, and the condition is therefore spoken of as functional. A good example of a so-called functional disease of the nervous system is neurasthenia. Diet is an important factor in the treatment of both functional and organic disease of the nervous system. It is of special importance in the former (see Neurasthenia), but it is also important in the latter, as it is probable that a chronic defect in dietetics plays a more important rôle in the causation of some chronic nervous affections than is commonly supposed. We have conclusive evidence that certain articles of food and drink are, for all practical purposes, the causes of certain well-established "nervous" diseases. Thus pellagra, a chronic disease of the spinal cord, is known to be the result of a poison present in unripe maize; the lesions of the posterior columns of the spinal cord in diabetes may also be cited as a nervous affection intimately associated with diet; and in

alcoholic peripheral neuritis we have a clear example of a disease resulting from dietetic error. In connection with the last named there is a point of some importance which must be noted. There is reason to believe that the deleterious effects of alcohol on the tissues have a more complex origin than is at first sight apparent. They are in all probability due, not only to the *direct* effects of the alcohol on the tissues. but to its indirect influence in promoting an abnormal bacterial activity in the intestinal canal, with resulting absorption of toxins. This point is one of much practical importance. The etiology of such diseases as disseminated sclerosis, combined sclerosis, and the like is unknown; all we know is that they are the result of some toxic condition of the blood. If alcohol can act in the manner indicated above, it is possible that other defects in the diet may be a factor of importance in the production of the toxic condition of the blood, which is undoubtedly the cause of these chronic inflammatory affections of the nervous system.

The possibility of the correctness of this view is suggested by the following clinical facts. In many of these nervous disorders the clinical history shows that marked gastrointestinal disturbance preceded the development of the nervous symptoms. This disturbance usually took the form of troublesome flatulence, constipation, diarrhœa, or billous attacks. Further, examination of the stools of these patients frequently shows them to be ill-formed and very fœtid, which indicates an unusually septic condition of the alimentary tract. And lastly, an inquiry into the dietetic history of the patient frequently shows that the diet has been defective, and radically so, having been of a nature which conduces to abnormal bacterial activity in the intestinal canal. The same remarks apply to some chronic mental diseases, which are regarded as the result of a chronic auto-intoxication.

According to this view a defective diet is a factor of some importance in the causation of some chronic nervous diseases, in virtue of its unfavourable influence on the bacteria in the digestive tract. The rôle of diet is thus an indirect one. This much is certain. In many of these cases an examination of the stools shows a degree of fector and other abnormality which is pathological. This condition is either a

PRINCIPLES OF TREATMENT

causal factor or an incidental complication of the nervous disease, and in either case it is advisable to correct it if possible, such correction being largely a question of diet.

General Principles of Treatment.—In organic disease.— The general principles of treatment can be clearly defined. In the first place, the diet must be arranged so as to promote a normal state of intestinal secretion and excretion, as revealed by an examination of the stools; and secondly, the diet must be adapted to improve the general nutrition of the patient, which is frequently unsatisfactory. In this connection it is important to bear in mind that the administration of a generous diet to patients with fœtid stools may be attended by much less satisfactory results from the point of view of general nutrition, than a diet which contains less than onehalf the nutritive value of the "generous" diet.

We seek to give effect to these general principles in the following way. We first of all determine from the patient's dietetic history in what direction, if any, the diet has been such as to predispose to abnormal fermentation, with increased bacterial activity in the intestinal canal. Thus we may find that the patient has had five or six meals a day, consisting too largely of tea, bread foods, and starchy foods. If so, the meals must be reduced in number, and altered in quality so as to diminish the foodstuffs prone to fermentation, the protein foods being proportionately increased. In other instances the diet is found to be of too liberal a character in other directions, rich animal protein foods being taken in large amount twice or thrice daily, in addition to excess in other foodstuffs. Here the diet has to be reduced in amount. the animal protein being specially reduced, and the diet has to be simplified so as to throw less strain on the digestive secretions. By these means the production and absorption of toxins in the intestinal canal is reduced, with advantage to the patient. In rarer cases we find that the diet has actually been deficient in amount, the patient being in a state of malnutrition; as a rule, in these patients the quality of the food has been equally defective from the point of view of maintaining a healthy state of the alimentary tract. Reference may be made to the great importance of attention being directed to the state of the teeth, and to thorough

mastication, as prophylactic and therapeutic measures intimately connected with the subject of diet.

In functional disorders.—The most important functional disorder of the nervous system from the point of view of dietetics is neurasthenia, or nervous exhaustion. In the treatment of this disease, complete rest in bed, isolation of the patient from his or her friends, and a special diet are the essential factors of the treatment. In neurasthenia the nervous system is in a state of exhaustion, and practical experience has proved the great value of the administration of a large amount of food of an easily digested nature. This will be further discussed under Neurasthenia. In functional conditions other than neurasthenia, diet does not enter specially into the treatment.

Diet in Nervous Children.-The temperament of children should be carefully studied. This is of practical importance in the management of children. Clouston has given us an admirable description of the nervous child :--" There is the nervous child when the brain is somewhat over-developed. but especially when it is unstable in its action, when sensitiveness is too great, when reactiveness is also exaggerated, and in whom passion and emotion are too exaggeratedly or too easily expressed. Such children are often difficult to manage, are wayward, disobedient, and subject to gusts of apparently causeless passion and sulkiness; they are subject also to whims and groundless fears : they are fidgety, restless. deficient in the elements of control; they are usually thin, often capricious about food, and they are subject to nervous ailments such as chorea and convulsions." The neurotic tendency is further shown by the readiness with which they become delirious under the influence of a trivial catarrh, by the occurrence of night terrors, and by the liability to asthma.

In discussing the management of these children from the dietetic point of view, Clouston sums up the position admirably when he states :—" It may be said generally that the child with a strongly nervous heredity or mental taint in ancestry should be fed on milk, farinaceous diet, and fruits, certainly up to seven, and largely up to twenty-five." Further details of the dietetic management of these cases are given on pp. 201 and 526.

Headache.—Headache is a symptom, not a disease. Hence the treatment can only be determined after the cause of the condition has been ascertained. Most commonly it is dependent on constipation, gout, renal disease, or neurasthenia, and the dietetic treatment of these diseases is then applicable. The possibility of the headaches being due to eye strain should be kept in mind.

One of the most severe forms of headache—migraine, or sick headache—is a neurosis characterised by pain in the course of the fifth nerve, often accompanied by nausea, vomiting, physical and mental depression, with local vasomotor disorders. The treatment of this condition is further referred to on p. 506.

Insomnia.—In adult and elderly subjects insomnia and disturbed sleep are sometimes dependent on dietetic habits. The most common error is the taking of solid food late at night. In such cases the chief meal of the day must be the midday one, the evening meal being taken not later than 6.30, and consisting of, at the most, two light, easily digested courses. A hot drink taken at bedtime is frequently of great value as a hypotic, the best of these being a cup of good beef-tea, or hot milk, which may be malted if desired, *e.g.* Horlick's malted milk. In elderly and weak subjects a small glass of whisky, or hot toddy, taken the last thing at night, is of value in promoting sleep.

Chorea.—Rest, seclusion, and careful feeding are the essentials for the successful treatment of chorea. In mild cases the diet should be a light, nourishing one. Red meat and rich foods of all kinds should be avoided, the diet consisting of milk, milk foods, eggs, bread, bread foods, and white meats. In more marked cases it is advisable to restrict the diet to milk and milk foods only; this regime diminishes the likelihood of the development of heart complications. In some cases the diet should be liquid, and it may have to be administered by the nasal tube. In these circumstances the daily diet should be—milk, from 2 to 3 pints; beef-tea, I pint; and two to three eggs given in the milk. In severe cases where the patients are practically starved through the violence of the movements, it may be necessary to give in addition $\frac{1}{2}$ ounce of alcohol with each meal.

DIET IN NERVOUS DISEASES

Epilepsy.—With regard to the relationship of diet to epilepsy, the following points may be laid down as established. Over-eating may bring on an attack; an excessive meat diet is prejudicial; rich foods and pastry should be avoided, largely because they foster excesses; and alcohol in all its forms should be avoided. A light, mixed diet is therefore the ideal one for the epileptic. The meals should be given at regular hours, nothing being taken in the intervals. Great care must be taken to avoid constipation, and this may be attained by the proper use of fruits and the coarser forms of cereals. An appropriate diet sheet is here given.

Breakfast-

Porridge and milk, tea, bread and butter; or Fish or egg, tea, bread and butter.

Lunch (Lacto-vegetarian)—Bread and cheese, celery, glass of milk, fruit (see pp. 520, 526).

Tea-Cup of tea with biscuit.

Dinner-

Soup. (This should occasionally be of vegetable stock—p. 527.) Meat. (Fish or chicken should replace red meat once or twice a week.) Pudding—preferably fruit or milk pudding.

Neuralgia, Migraine, Sciatica.—These forms of nervous disease may be due to many causes, the most common being anæmia, gastro-intestinal derangement, gout, rheumatism, and arterio-sclerosis. The dietetic treatment therefore varies with the cause, and this must be determined before a suitable diet can be ordered. In troublesome cases assistance will be obtained from the examination of the stools, which will indicate whether the state of the bowel is satisfactory or not. The following general rules will be found helpful in framing a dietary for these conditions :—

- Seek to determine whether the condition is a result of insufficient food (malnutrition), or excess of food (over-eating).
- If dependent on anæmia, indigestion, gout, or arteriosclerosis, the dietetic treatment must be regulated accordingly.
- Aim at giving a light, easily digested, non-stimulating diet, free of alcoholic liquors.

APOPLEXY

Attention to the teeth, careful mastication, and the prevention of constipation, are often important factors in the successful treatment.

Apoplexy.—The dietetic treatment of cases of cerebral hæmorrhage, thrombosis, or embolism must be regarded from two points of view:—(a) The immediate—the comatose stage, and after; (b) the remote—after partial or complete recovery.

The comatose stage, and after.- Apoplexy occurs most commonly in well-nourished, full-blooded individuals, and for the first day or two there is no necessity for giving the patient any food. The intestine must be thoroughly cleared out by enema or otherwise, as this improves the state of the circulation. If consciousness does not return within thirtysix hours or so, the question of the necessity of administering food per rectum will have to be considered (see Rectal Feeding). As soon as consciousness is restored, feeding by the mouth should be commenced. This should for some days be restricted to milk only, or milk thickened with eggs, or cereals. Not more than 2 pints should be given in the twentyfour hours, and it should be given cold or lukewarm. As the patient improves the diet may be increased, but it should be kept as light, as easily digestible, and as non-stimulating as possible. For the same reason, all alcoholic drinks should as a rule be avoided. As these patients have usually a high blood-pressure, it is advisable to control the amount of liquid consumed, and care is necessary in regard to this.

After recovery.—The practitioner has now to consider and to direct his treatment to the cause of the apoplexy. Most frequently it is dependent on arterial sclerosis, chronic Bright's disease, often associated with high blood-pressure, and these conditions are in some measure amenable to dietetic treatment. In effect, therefore, the dietetic treatment is that of chronic Bright's disease, the main essentials in treatment being :—

(a) All meat foods to be taken in very sparing amount, the diet to be largely lacto-vegetarian in character (see p. 520).

DIET IN NERVOUS DISEASES

- (b) The liquids to be restricted in amount, and more especially the liquids taken with meals; alcohol to be avoided.
- (c) The diet to be light, and easily digested; all rich foods and stimulating foods to be avoided (see Light Diet, p. 548).
- (d) The total amount of food to be taken to be proportionate to the age of the patient and to his condition otherwise.

Neurasthenia.—The treatment of neurasthenia or nervous exhaustion is much the same whether the condition is due to an accident, overstrain, or to a faulty inheritance. A great deal of sleep and much food are essential. The indication for treatment is to overcome the sleeplessness and to stimulate the desire for food. Cases vary widely in severity. The treatment of the most severe cases by the Weir Mitchell method is troublesome, tedious, and expensive. The difficult point to determine in certain cases is whether the Weir Mitchell method is necessary, or whether simpler means will suffice.

Diet for neurasthenics.—In mild cases.—A great deal of improvement can be gained by keeping the patients in bed until midday for a month, with the window wide open and with the addition of four tumblers of milk, and four full slices of thickly buttered bread per diem to an ordinary mixed diet. The extra milk may be taken either with the ordinary meals or preferably in the intervals. In these cases an important adjunct to this dietetic treatment is the use of hot and cold water bathing. Bathing the face, neck, and extremities twice or thrice daily with hot water at a temperature of 105° F. is very beneficial, and when done at night helps to promote sleep. As the case improves, the temperature of the morning douche may be reduced until a sitz bath with the water at 60° F. can be taken, a hot sitz bath being still taken at night.

In severe cases the Weir Mitchell method should be adopted. This system, in addition to the special feeding, requires absolute rest for some six weeks; seclusion from friends, callers and family; massage and electricity, to promote digestion and the nutrition of the muscles. A good nurse is

DEPART. PHARMONOLOGX.

WESTERA UNIVERSITA LONDON, ONT. NEURASTHENIA

essential; she must be bright, sensible, kindly, and the patient must take to her. The following outline of treatment is adapted to a severe case.

First Week.

The patient is to be confined to bed, and the nurse is to feed the patient.

Massage.—Two applications a day. Beginning with a quarter of an hour each time, and working up to half an hour or more by the end of the week. After the massage, to rest alone in a darkened room for an hour.

Food.—Three ounces of fresh milk every three hours, increasing the amount daily until the patient by the end of the week is taking 10 ounces every three hours; that is, an increase from 18 ounces to 60 ounces per day. On the sixth and seventh days a little porridge, gruel, custard, or egg may be added.

Gain in weight.—During the first week or so the gain may be 5 to 6 lbs. Unless the patient is gaining at least 2 lbs. weekly, it may be assumed that matters are not progressing satisfactorily.

Second Week.

The patient should now be able to feed herself.

Massage.—This may now be increased to two applications a day, each application lasting from three-quarters to one hour.

Food.—Solid food may be cautiously begun—fish, egg, chop, mince. The milk taken ought now to be up to 60 to 80 ounces per day. If dyspeptic troubles arise from over-feeding, all solid food must be stopped for twenty-four hours and resumed. The probability is that the massage is ineffectual, and the operator should be changed.

Gain in weight.-Probably 3 or 4 lbs.

Third and Fourth Weeks.

Massage.—The same in amount as at the end of the second week. Electricity in the form of Faradism to the principal muscles may be employed as an adjunct in treatment; the applications lasting from twenty minutes to half an hour daily.

Food.—By this time the patient may be on a full diet (see below), and in addition taking at least 60 to 80 ounces of milk per diem.

Daily Diet Sheet.

7 A.M.- 10 ounces of milk.

Breakfast: 8.30 A.M.—Plate of porridge, or gruel, or Hominy; or bowl of bread and milk with a gill of cream; fish, bacon, eggs, or kidney; cocoa or coffee; bread or rolls; butter or marmalade.

9 A.M.—10 ounces of milk.

II A.M.-Cup of beef-tea with 2 teaspoonfuls of beef peptonoids.

Luncheon: 1.30 P.M.—Fish, tripe, sweetbread, cutlets, game, or poultry, served with one vegetable, with a sweet such as stewed fruit; 10 ounces of milk to be sipped slowly during this meal.

4 P.M.—IO ounces of milk with sponge cake ; bread and butter, or rusk.

6.30 P.M.: A three-course meal.—Soup or fish; joint or poultry; sweet or savoury, or dessert; taking with meal 10 ounces of milk.

8.30 P.M.-Beef-tea and 2 teaspoonfuls of peptonoids.

IO P.M.-IO ounces of milk.

Fifth and Sixth Weeks.

In the fifth week the patient begins to sit up in bed, and the afternoon massage is gradually reduced, then stopped; then a gradual reduction of the morning massage and electricity takes place. The excess of food is gradually reduced; firstly, the amount of milk is lessened, and the patient by the end of the sixth week should be eating an ordinary amount of food daily. During the last week the patient can get up daily for a short time. Patients are better not to return at once to their ordinary course of living. It is advisable that they should if possible travel quietly with a suitable companion for a month or more before returning home. In the case of hospital patients, a few weeks' stay at a convalescent home is advantageous.

A rarer form of neurasthenia is occasionally met with, in which the patient is stout and flabby. In these cases a course of mild starvation is a necessary preliminary to the Weir Mitchell treatment. The system of treatment recommended by Playfair is specially applicable to these patients, as follows:—

NEURASTHENIA

"Confine patient strictly to bed : diet with skimmed milk, at first 2 quarts per diem given in small quantities every two hours, after a day or two lessen this gradually till not more than a pint per diem is taken. If the patient's strength fail unduly under this, some beef-tea or soup may be temporarily substituted for the milk. Under the minimum diet the weight gradually loses about $\frac{1}{2}$ lb. per diem (the patient should be weighed every second day), and when some I4 to 20 lbs. have been taken off, pure milk may be substituted for skimmed, and the treatment as detailed above pursued."

CHAPTER XXX

DIET IN DISEASES OF THE LUNGS-THYROID-AND SKIN

Diseases of the Lungs.

	PAGE			PAGE
General principles .	. 512	Chronic bronchitis		. 513
Diet in acute conditions	. 513	Asthma		. 514

THE principles underlying the dietetic treatment of diseases of the lungs are similar to those laid down for cardiac disorders. Faulty feeding influences lung affections unfavourably in two directions—

- By inducing flatulent distension of the abdomen, which mechanically interferes with the free action of the diaphragm and heart; and
- (2) By throwing a strain on the organs of excretion—lungs, kidneys, and bowel—as a result of which free circulation through the lungs is interfered with, and the patient's symptoms are aggravated. The greater the amount of carbohydrate food the greater the demand on the lungs to excrete CO₂.

Excess of carbonaceous foods have therefore to be avoided because of their tendency to induce flatulent distension of the stomach and bowel, with resulting mechanical interference with the breathing; excess of proteins has also to be avoided because of the liability for the accumulation of waste products, which injuriously affect the respiratory and cardiac mechanisms; in every instance constipation must be avoided, because its presence aggravates the lung condition, both mechanically and through the associated auto-intoxication.

BRONCHITIS, ETC.

Diet in Acute Lung Affection.-The diet in acute pneumonia, acute pleurisy, and acute bronchitis calls for little comment in the way of detailed description. Pneumonia is not really a lung disease, but an acute infective fever with a local lung lesion, and it is to be treated with the fever diet elsewhere described, a prolonged course of generous feeding being indicated in convalescence (see p. 288). Similarly, *pleurisy* is hardly a lung affection, but is usually a tuberculous manifestation, and to be treated along the lines laid down in the section on Tuberculosis. At the outset of an acute pleurisy in a previously healthy subject, the diet for a few days should be the simple fever diet described on p. 267; when the initial symptoms have abated, a full convalescent diet (p. 292) may be prescribed, keeping in mind the special value of animal protein foods-meat, eggs, and milk-which should enter largely into the dietary. In acute bronchitis the appropriate diet varies in accordance with the severity of the catarrh, the more serious cases being practically broncho-pneumonia. If moderately severe, the diet should be restricted to such articles as milk, beef-tea, custard, jelly, and wafers of toast. In less serious cases all that is required is to give the patient a simple and nutritious light diet, consisting of milk and milk products, bread or toast, fish or chicken soufflé, sweetbread, and light farinaceous or fruit pudding. Greater restrictions may be necessary in those cases where the acute bronchitis is an incident, as it often is, in a case of marked chronic bronchitis and emphysema with a weak heart (see Chronic Bronchitis).

Diet in Chronic Bronchitis.—Chronic bronchitis, which is usually accompanied by emphysema, is commonly a late sequel of cardiac or renal disease, and under these circumstances the dietetic treatment is that appropriate to the primary affection. Many cases, however, occur in which marked chronic bronchitis exists, for a time at any rate, without any serious disturbance of the cardiac and renal systems. Such cases have developed as a result of exposure to unfavourable climatic conditions in susceptible subjects, or as the result of the immoderate use of alcohol. Sooner or later, however, in all cases, cardiac weakness supervenes, and in turn aggravates the bronchial condition.

The essential point underlying the dietetic treatment of

2 K

514 DISEASES OF THE LUNG, THYROID, AND SKIN

all cases of chronic bronchitis is to keep in mind that there is always an associated limitation of the digestive powers, the amount of this being in proportion to the severity of the bronchial affection. The existence of chronic bronchitis always implies a certain degree of chronic disturbance of the circulation in the mucous membrane of the digestive tract, with associated disturbance of the digestive secretions, and limitation in the digestive power. The appreciation of the fact is the keynote to the successful dietetic treatment of chronic bronchitis.

The diet must be light and nutritious, many "extras" must be cut off, the pleasures of the table must, to some extent, be denied. Carbohydrate foods must be specially restricted, on account of their tendency to induce flatulent dyspepsia. The necessity of restricting the carbohydrates is all the greater in obese subjects; such cases indeed may sometimes be advantageously treated for their obesity. The principal meal of the day should be taken in the middle of the day rather than at night, and there should be a restriction in the amount of liquid taken with meals. In the chronic bronchitis of old people the meals should be small and frequently administered, and of such a nature as is little liable to cause flatulence. In these cases a little alcohol (2 ounces daily) is often advantageous. Dietaries appropriate to this condition are given in detail on pp. 404 et seq.

Asthma.-It is easy to overestimate the importance of diet in relation to asthma. While it is true that in many subjects attacks occur apparently quite independently of dietetic conditions, it is equally true that many attacks of asthma are brought on by indigestion. Any food that appears to the patient to cause indigestion must be avoided, and in regard to this the patient is often in the best position to express an opinion as to indigestible foodstuffs. Such patients usually learn by experience what they should and what they should not eat and drink. We meet with peculiar idiosyncrasies as to diet in these cases, some article of food, in itself of a very digestible nature, readily inducing an attack. The dietetic treatment consists in recommending a simple, wholesome, and well-cooked regime, simplicity being attained by cutting off many of those "extras" in a mixed diet which

ASTHMA

healthy subjects may take with impunity, but which are injurious to weakly individuals. As a rule a plain, mixed diet is the best, made up of the lighter and more easily digested protein and carbohydrate foods. Such articles of diet as pork, rich sauces, heavy cakes, pastry, dried fruits, nuts, pickles, and in some instances cheese, should be avoided; the lightest vegetables only should be taken, such as spinach, cauliflower tops, asparagus, baked potatoes, and tomatoes; all rich wines should be withheld. A heavy meal in the morning should be avoided, the chief meal of the day being taken in the middle of the day. Alcohol as a rule should be avoided entirely, because of the risk of the alcoholic habit. While a simple, mixed diet, in which there is no excess of protein, carbohydrates, or fat, is usually the best diet for this condition, cases are met with which undoubtedly do better on a largely meat diet or a modified Salisbury regime (p. 534); others again are met with in which greater freedom from attacks follows on a diet of a more or less strict vegetarian character. Every case has to be carefully studied on its merits in order to learn what food is and what is not injurious to the individual. Some cases are undoubtedly of gouty origin, and require the general and dietetic treatment appropriate to that condition. In all cases constipation must be avoided. It is well to keep in mind that some asthmatic patients unduly restrict their diet, to the detriment of their general health, without any appreciable gain from the point of view of the asthma.

Diet in the Diseases of the Thyroid.

		PAGE			PAGE
Introduction .		. 515	Simple goitre .		. 516
Myxœdema .		. 515	Exophthalmic goitre		. 516

Introduction.—Myxœdema, goitre, and malignant disease of the thyroid are the special diseases of the thyroid gland. Diet is, in general, not an important factor in the treatment of these disorders. At the same time, and more especially in that type of goitre known as exophthalmic goitre, diet is in many cases of considerable importance.

In myxcedema no special dietetic instructions are called for; plain, simple, nutritive food is indicated.

516 DISEASES OF THE LUNG, THYROID, AND SKIN

In the case of **simple goitre**, the view has been expressed that the cause of this disease is the use of a drinking-water rich in lime, this theory being based on the prevalence of goitre in certain districts where the water has this property. More recently, however, the view has been expressed that this disease is the result of some infection arising probably from the intestinal tract. The exact causation, however, is as yet unknown. With regard to the dietetic treatment, the diet should be of the nature of plain, simple food, largely lacto-vegetarian in character. Red meats should be used very sparingly, fish, chicken, tripe, and sweetbread supplying the meat foods. Care should at the same time be taken to see that the drinking-water does not contain excess of lime.

Exophthalmic Goitre .-- In exophthalmic goitre or Grave's disease there is very frequently severe gastro-intestinal derangement, such as loss of appetite, flatulence, or diarrhœa, and in these cases dietetic treatment is of the first importance. Careful attention must also be paid to the hygiene of the mouth, to thorough mastication, and to the prevention of constipation in this disease. It is in every case essential to make a careful study of the previous dictetic history of the patient, so as to determine whether the diet has been such as to derange the digestive tract. The most usual defects in the dietary are excess of starchy foods, too much tea, and, less frequently, excess of rich meat foods. It is likewise important to examine carefully the stools; the presence of illformed, fœtid stools points to an abnormally septic state of the intestinal tract, and the passage of scybalous masses would indicate constipation, both of which necessitate treatment.

In acute cases it may be advisable to put the patient on an almost exclusive milk diet for some days or longer, the diet being restricted to 2 or 3 pints of milk (which may, if necessary, be peptonised or administered in the skimmed form), and I pint of strong beef-tea. If diarrhœa be present, lime-water may be given in the milk.

In subacute and chronic cases all that is required is that the diet should be carefully regulated. Excess of starchy foods should be avoided as leading to abnormal fermentative changes; meat foods should be restricted, so as to diminish putrefactive changes in the intestines and also lessen the strain on the thyroid gland. The diet should be light and nourishing, and the drinking of buttermilk should be encouraged. The following is an appropriate diet list:---

Breakfast: 8 A.M.-

Cup of tea. Bread and butter. (Sugar and jam or marmalade should be taken very sparingly.)

Fish or egg.

II A.M.—Glass of milk, or buttermilk.

Luncheon : I P.M.-

Bowl of soup made from good vegetable stock; or piece of fish or chicken.

Bread and cheese.

Celery, or a little fruit.

(On days when no soup is taken, a glass of milk or buttermilk may be recommended.)

4 P.M.-Cup of tea. Thin slice of bread and butter.

Dinner: 7 P.M. Either-

Soup, meat, pudding ; or

Meat, pudding, savoury.

With regard to this meal the following points should be noted. Soups should occasionally be of vegetable and occasionally of animal stock. The meat course should frequently consist of fish, chicken, rabbit, tripe, or sweetbread in place of the heavier red meats. Care must be taken with the use of root vegetables; occasionally they are better withheld. Suet puddings and pastry are not advisable. Curds, custard, milk puddings, or stewed fruit are the most suitable puddings. Cases of exophthalmic goitre are occasionally met with in which the appetite is keen and the state of the motions satisfactory, where marked benefit accrues from the use of a more liberal diet, such as is employed in cases of neurasthenia.

Diet in Diseases of the Skin.

The fact that in some individuals the ingestion of certain articles of diet, perhaps notably fruits, is followed by marked skin eruptions—erythema or urticaria (nettle-rash)—shows that there is an important relationship between the processes of digestion and the skin. The eruptions referred to are undoubtedly of a toxic nature, and represent the attempt of the skin to excrete a poison circulating in the blood, this

518 DISEASES OF THE LUNG, THYROID, AND SKIN

poison having been absorbed from the alimentary canal. The subjects of diabetes are specially prone to skin eruptions, notably of the nature of boils; and since diabetes is essentially a disorder of nutrition, we have here further evidence of the close relationship that exists between diet and derangements of the skin functions.

Speaking generally, it can be stated that there is no evidence that diet enters largely into the treatment of most skin disorders. There are, however, some skin diseases in which the food factor is an important one. These are seen both in children and in adults, and may be shortly referred to.

In children.—Children, and more especially the children of gouty parents, by no means infrequently develop skin eruptions that are dependent on faulty feeding. The most common forms of eruptions are small and large reddish spots of an erythematous nature, and more or less defined areas of nettle-rash (urticaria). These eruptions are usually the result of absorption of some toxin absorbed from the bowel, this toxin being produced under one or other of the following conditions :—

- I. The use of too stimulating food, and more especially an excessive supply of meat foods.
- Over-indulgence in sweets, usually in the form of confectionery or fruits.
- 3. The food being over-abundant, and too rich and varied.

More rarely the eruptions occur in children who are being too exclusively fed on a diet rich in carbohydrates and fats, which has laid too great a strain on the liver. In every case we must first seek to determine the cause, and an examination of the stools in children is a valuable aid in determining this; and having ascertained in which direction the diet was defective, the fault must be corrected. Frequently a little mild starvation for twenty-four to forty-eight hours is advantageous. Castor oil, a little magnesia, and a few doses of grey powder are helpful factors in treatment. The subsequent use of a more physiological dietary will prevent the repetition of the skin trouble. In adults.—Eczema, psoriasis, urticaria, acne, and pruritus are skin diseases seen in adults which can not infrequently be very beneficially treated by diet. Eczema, psoriasis, and urticaria are most frequently seen in gouty individuals; acne is sometimes dependent on excessive indulgence in alcohol; pruritus is met with in diabetic subjects and in cases with pentosuria (p. 377). The dietetic treatment of the skin condition is, therefore, the dietetic treatment of the underlying disease, gout, diabetes, etc.

Most commonly the error of diet has been in the direction of excess—excess of meat, excess of sugar, or excess of alcohol in various forms. These cases are, as a rule, best treated by a lacto-vegetarian diet, in which in addition the amount of sugar is restricted, and all alcoholic liquors forbidden, the aim of dietetic treatment being to diminish the auto-intoxication that is the causal factor in the disease. As in children, calomel and salts are important adjuncts in treatment.

CHAPTER XXXI

SPECIAL DIET CURES

			PAGE		PAGE
Vegetarianism			. 520	Grape cure	. 538
Purin-free dietar	y		· 531	Milk and whey cures	. 538
Salisbury diet			- 534	Soured milk, buttermilk, etc.	. 540

Vegetarianism.

	PAGE	PAGE
Definitions-		Source of necessary proteins, fats,
Strict vegetarian, fruitar purin-free diet; lacto-ve		and carbohydrates in vege- tarianism
tarian diet	. 520	dietaries
Objections to vegetarianism .	. 521	Advantages and disadvantages of
		vegetarianism 530

VEGETARIANISM is a term loosely applied to different varieties of restricted dietaries that have one point in common, viz., the exclusion of flesh foods from the diet. The **strict vegetarian** lives solely on vegetables grown aboveground, and fruits. The **fruitarian** or **nutarian** lives on milk, fruits, nuts, and vegetables. The **purin-free** dietary allows milk, cheese, cream, butter, white of eggs, vegetables, fruits, and cereal foods, but excludes tea, coffee, cocoa, yolk of egg, pulses, and flesh. The **lacto-vegetarian** diet allows certain animal foods, e.g., milk and its products, eggs, also vegetables, pulses, cereals, fruits, sweets, tea, coffee, and cocoa. A variety of this latter vegetarian diet is one that is restricted to uncooked foodstuffs.

It is possible by restricting ourselves to a vegetarian diet to supply all the food constituents, proteins, fats, and carbo-

OBJECTIONS TO VEGETARIANISM

hydrates that are required by the body. A comparison of flesh and vegetable foods shows in flesh a very large amount of proteins, a very small amount of glycogen (the animal equivalent of starch and sugar), and a variable amount of fat.

Vegetable foods differ widely, but as a rule they contain a much smaller amount of protein, a larger proportion of starch and sugar, and a small amount of fat. Some vegetable foods, *e.g.* nuts, contain much fat. Proteins in a vegetarian diet are derived mainly from vegetables, milk, and eggs. Those derived from vegetables are more difficult to digest, and are on the whole less easily absorbed than those derived from animal food. It is advisable here to refer to the more important objections that are commonly raised to a system of vegetarianism, and to the data on which these are based.

Objections to Vegetarianism.

In the first place, it is generally urged that in a vegetarian diet the question of the intake of a sufficient proportion of proteins is a practical difficulty; thus in the text-books it is stated that, owing to the composition of vegetable foods, in order to get the requisite amount of proteins in the diet, an amount of vegetable foodstuffs far in excess of body requirements has to be taken. The view generally held as to this practical difficulty in vegetarianism was well expressed by the late Sir Henry Thompson as follows :-- "The vegetable eater pure and simple can extract from his food all the principles necessary for the growth and support of the body as well as for the production of heat and force, provided that he selects vegetables which contain all the essential elements. But he must for this purpose consume the best cereals, wheat, or oats, or maize, or the legumes, beans, peas, or lentils; or must swallow and digest a large weight of vegetable matter of less nutritive value, and therefore containing at least one element in excess, in order to obtain all the elements he needs. This badly balanced type of feeding leads to overloading the digestive system, and sets up dyspepsia in some of its varied forms." In fairness to the advocates of vegetarianism it must be admitted that there is now little or no force in this argument. The advances in the knowledge of the construction of vegetarian dietaries in recent years have

SPECIAL DIET CURES

been very considerable, and it is certainly possible now to frame an exclusive vegetarian regime, containing an adequate amount of proteins, fats, carbohydrates, and salts, in which there is no excess of bulk of vegetarian foodstuff. This point must now be definitely conceded. A second objection commonly raised must now be referred to. It is urged that there is evidence that the want of sufficient animal protein in the dietary leads to a lack of resistance to disease, and in support of this view the phthisis epidemics common amongst the Irish peasants, who live mainly on potatoes, may be cited. Chittenden's work (p. 22), however, makes it clear that we must modify markedly our ideas of the necessary amount of protein requisite to maintain the resistant powers of the tissues at a high level. The advantages and disadvantages of a vegetarian regime will be later referred to. We will now give some practical details adapted for those who wish to adopt a vegetarian regime.

Source of Food Constituents in Vegetarianism.

Proteins.—The strict vegetarian and fruitarian has to have recourse to many artificially prepared products in order to get the necessary supply of protein in a fairly concentrated form. Nuts and the pulses supply the proteins, and these furnish the vegetarian meat courses. The manufacture of nut meats has been one of the greatest developments in extending the vegetarian bill of fare. Every year sees a number of new and improved preparations put upon the market.

Mapleton (2 Dolphin Street, Ardwick, Manchester) prepare a variety of nut and other meat pastes put up in glass moulds, almond nut meat, savour nut meat; and they also make nut meat, walnut, white and brown almond (with or without pea nut), grated and blended with certain cereals. These preparations can be used to make cutlets, steamed shapes, etc.

Chapman (Health Food Stores, Eberle Street, Liverpool) make five or six varieties of tasty and appetising meats put up in air-tight glass moulds. Lentose (vegetable brawn) and walnut meat are especially to be recommended. They are fully seasoned and may be used hot or cold, and are excellent when sliced and lightly fried, and served with tomato sauce

or gravy. They cost 9d. or 10d. per lb. A book of recipes can be obtained from the makers.

The London Nut Food Company (465 Battersea Park Road, London) also supply several varieties — Meatose, Vegota, and Nut vego; they have distinctive flavours and are suited to different tastes. The Food Reform nut meat is made chiefly from pine kernels; it is said to be hardly distinguishable from galantine of veal.

Protose, Maltose, Nuttolene, made by the International Health Association, Legge Street, Birmingham, are also of a high standard. Protose has a distinct meaty flavour, and is very good in stews, pies, or fritters, sandwiches, etc.; cost, Is. per pound.

Vegetable Extracts, exactly resembling the meat extracts in appearance, are useful for soups and gravies. They are mainly prepared from grain by special malting processes, and are wonderfully like the best beef extracts in flavour. These are, Wintox and Nutrogen (Winter's), making a soup very like beef-tea; Carnos, made by the Carnos Company; and Marmite, a vegetable food extract which lays claim to possess the same nutrient value as a well-prepared meat extract, and costs about Is. Id. for a 4-ounce pot, prepared by Marmite Food Extract Company, Mincing Lane, London. Good vegetable soups in tins and cubes are also available. and are not expensive, e.g., Heinz's tomato soup, Chiver's soups (lentil, tomato, haricot, and pea). Eustace Miles issues two varieties of dried blocks that make excellent soup when dissolved, viz., Savoury protein soup and Protein mulligatawny. These both contain a very large amount of vegetable protein, and quite suffice for an adequate meal.

Pulses.—The pulses may be used fresh or dried, whole and ground into flour; green peas, broad beans, French beans, cooked in the ordinary way, or served with poached or scrambled eggs, are excellent. The large variety of dried pulses are very nutritious: lentils, red or German peas split, dried green and giant green peas, can be used for soup, stews, or cutlets. Brown beans, haricot beans and butter beans, midget butter beans, are used in a similar manner. Vegetable soups made with any of the pulses are excellent; German lentils and brown beans produce a very good brown soup.

The Animal Fats are replaced by oil from nuts, and these are largely used by vegetarians for table butter and for cooking purposes. There are now a number of first-rate fats to suit different tastes and purposes, some having very much the appearance and consistency of lard, others closely resembling prepared suet, while yet others are not unlike dairy butter. These are used for frying, for suet puddings, for pastry, and for table use. One most like dairy butter is Mapleton's butter, sent out in two qualities, table and cooking qualities. Albene is a hard, white fat, and serves all the purposes for which lard and dripping are used. Cocoa-nut butter, of the London Nut Food Company, can also be used for cooking. Pine kernels and Vegsu are good substitutes for suet. Most of these fats are put up in I and 2 lb. tins, and cost about 8d, or 9d, per pound.

The nut cream butters retain the nut flavour. Mapleton's walnut cream butter and almond cream butter are generally liked. The nut butter of the International Health Association is made from cooked nuts only, and may be used in soups or stews for thickening, or when diluted forms a nut milk. The same firm also prepares an almond butter for table use which is specially adapted for those with weak digestion.

The **Gereals** are largely used by vegetarians for porridge, and, in addition to the well-known oatmeal, Quaker oats, and barley meal, one may mention Artox flour, a whole-wheat meal which makes most excellent porridge, as well as scones and pastry; Banana oats is a recent preparation, and is appetising to some palates. It is easily prepared, and is put up in 3d. packets with directions. Banana flour is like rice flour, and is useful for puddings. Robinson's patent groats and Manhu whole-wheat flour, and pure malted barley-meal, also all make excellent porridge. "Kornules" is another good grain food; it is a pure wheat product in granular form, and is ready cooked, and so can be used to prepare a hasty meal. Grape nuts are also much liked.

The so-called breakfast foods consist generally of cereals alone, and are predigested, or so heated as to be easy of digestion. Shredded wheat biscuits, granose flakes, toasted wheat flakes, Ralston's food and Avenola, are combinations of cooked grains, and make excellent porridge; all are satisfactory foods. Nut cream rolls and nut cream biscuits are made from wheatmeal, or treated with nut butter, and are other forms in which cereals are utilised in the dietary of vegetarians.

Fruitarian Cakes are also useful adjuncts to the vegetarians. There are many varieties, but they are alike in being composed of uncooked fruits and nuts, freed from stones and skins, but otherwise in their natural state. They are compressed into small cakes or slabs. Pitman Company, Birmingham, prepares about one and a half dozen varieties of these cakes, and will supply twelve cakes for 8d. They prepare a cyclist's luncheon for 6d., consisting of fruitarian cake and banana biscuits. The London Nut Food Company have several dainty fruit and nut cakes covered with chocolate. Mapleton, Manchester, have a large number of cakes; pear with walnut, and apricot may be specially recommended.

Gelatine.—In the dietary of the vegetarian, gelatine is replaced by Agar-agar, a product derived from a Japanese seaweed. (Chapman, Liverpool, prepares table jellies made from this.)

Beverages.—Tea, coffee, cocoa, and chocolate are all permissible to the vegetarian; but to avoid the stimulating effects of the xanthin in tea and coffee, many vegetarians now take some of the cereal coffees now to be had. These strongly resemble coffee in appearance and flavour, are refreshing, and free from caffeine. They are prepared by a certain roasting and grinding process from various grains; *e.g.* Postum, prepared by the Grape Nut Company; Caramel cereal, prepared by the International Health Association; and Lapée, prepared by Mapleton, Manchester. These, while similar in nature and composition, differ somewhat in flavour, so that various tastes can be suited. They can be prepared as ordinary coffee, but are the better of a few minutes' boiling. Banana coffee is a pleasant beverage, with a flavour not unlike that of ordinary coffee.

A pure vegetable albumin, "Roborat" (Vegetarian Society, Deansgate, Manchester), is now obtainable, and claims to contain 94 per cent. albumin, and is tasteless. It is the protein of wheat extracted and concentrated, and is especially useful in invalid dietary, and in helping to enrich the food of those who are otherwise unable to take the necessary amount of food. It can be added to any food, in powder form, or better still, by dissolving it by cooking for a few minutes in water. It can also be obtained made up with cocoa or chocolates. Emprote (Miles) is another concentrated vegetable protein, which may be added to all sorts of dishes to increase the otherwise low protein value of the diet. It is practically tasteless, and soluble.

Vegetarian Cheese is made from nut milk, and is practically identical with ordinary soft cream cheese.

The *fruitarian* finds it more easy to maintain a satisfactory state of health. Milk supplies the animal protein in an easily assimilable form which is not possible in strict vegetarianism.

The purin-free dietary is useful in certain diseased states. A description of it will be found on p. 531.

The lacto-vegetarian diet is frequently a valuable system of dietetics. It is useful during childhood in the children of gouty parents, in cases of high blood-pressure and chronic renal disease, in many cases of rheumatism and gout, and in other conditions.

Practical Points in Formation of Dietaries.

There is often difficulty in planning the meals for a lactovegetarian dietary, and the following may be helpful:—

Breakfast.—This meal may consist of oaten or wheaten porridge, or any other cereal; wholemeal bread and white bread, scones, rolls, butter, eggs cooked in any form, jams, marmalade.

Lunch and Dinner.—The soups must be made from vegetable stock, and thickened with various forms of cereal, brown or white roux, tapioca, sago, barley, rice, milk, eggs, and the various forms of vegetables. Farinaceous foods and savoury dishes, pulses and nut meats, eggs in various forms, and preparations with cheese (see below) take the place of meats and entrées. Vegetables and salads, puddings, fruits, and cheese are all permissible.

VEGETARIAN DISHES

Vegetarian Soups.

	1. Brown Veget	able Soup.	
2 quarts water.	I slice bread.	I cabbage.	2 carrots.
I ounce butter.	2 onions.	2 potatoes.	1 turnip.
	Parsley, salt an	d pepper.	

Fry a slice of onion in a large saucepan. When it is brown but not burnt, add water, salt and pepper, and bread toasted, and vegetables cut into small pieces. Boil three or four hours, then rub the vegetables through a colander and boil again for ten minutes, and the soup is ready. If too thick, add a little more water.

2. Julienne Soup (Vegetarian).

I quart clarified vegetable stock.	Turnip, carrot, celery, onion.
Mushroom ketchup.	Walnut ketchup.
Salt and pepper.	Sherry, if liked.

Cut the vegetable into fine strips about the size and shape of a small match, and boil them separately until tender but not broken. Have the stock ready boiling; add salt, pepper, a very little ketchup and sherry to taste; put in the prepared vegetables, cook for fifteen minutes, and serve.

3. White Soup.

2 small onions.	1 turnip.	I lb. potatoes.
I head celery.	2 artichokes.	3 pints water.
1 pint milk.	I dessertspoonful flour.	I ounce butter.

Cut about 2 lbs. weight of any white vegetables, wash and peel and cut pieces, boil them until soft in the water; salt and butter. Rub them through a sieve or colander, put them back in the stewpan with the milk, and let it boil. Put in the flour, mix smoothly with cold water, let the soup boil for ten minutes, and serve with slices of fried bread.

Farinaceous Food.

There are the porridges made of oatmeal, barley-meal, hominy, and lentil, etc. The following three recipes may be commended :---

I. Hominy Fritters (Hominy or Maize Meal).

Cold hominy porridge, fat to fry, and flour.

Cut the cold porridge into slices about 1 inch thick, flour lightly on both sides, and fry in butter or oil.

2. Bread Fritters.

Pieces of stale bread allowed to soak in a little milk flavoured with cinnamon, dipped in batter and fried in boiling fat.

Polenta and Cheese. (This is another form of Maize Meal.) Cold maize meal porridge. Grated cheese. Salt and cayenne. Butter.

Cut the cold polenta into square or oblong pieces about ³/₄-inch thick.

Arrange in a flat dish in layers, with grated cheese between and over the top. Put a few pieces of butter over, and bake till brown in a good oven.

Vegetarian Savouries.

1. Cauliflower a l'Indienne.

I cauliflower. 2 tablespoonfuls grated cheese. 1 pint white sauce. I tablespoonful cocoa-nut.

I dessertspoonful curry powder.

Boil cauliflower twenty to thirty minutes until the stalk part is tender. Drain the cauliflower and place on a fireproof dish. Add the curry powder and the white sauce, pour it over, cooling the cauliflower well. Sprinkle the remainder of the cheese and cocoa-nut on top, and brown quickly in a good oven. Cauliflower au gratin can be made in the same way; increase the amount of cheese and omit the curry powder and cocoa-nut.

Tomato Savoury.

2 tablespoonfuls breadcrumbs.

2 tablespoonfuls grated cheese.

1 ounce butter.

Pepper and salt.

6 small tomatoes.

I gill tomato sauce.

I teaspoonful curry powder.

I teaspoonful red-currant jelly.

Choose small firm tomatoes. Put into bolling water for a minute or two, lift them out, dry and peel them. Then grease a fireproof dish, and place the tomatoes in it. Sprinkle them with half the crumbs and cheese, and a little pepper and salt. Add the curry powder and the redcurrant jelly to the tomato sauce, and pour this over the tomatoes. Put the remainder of crumbs and cheese on the top, then the butter in small pieces, and bake in a moderate oven about twenty minutes. Serve hot.

Poached Eggs with Cheese.

4 or 5 eggs.	3 tablespoonfuls breadcrumbs.
I gill white sauce.	Pepper and salt.
A little butter.	3 tablespoonfuls grated cheese.

Butter a flat dish, and sprinkle it with half the breadcrumbs and cheese. Poach the eggs and place them on the top. Then pour over the sauce, and put the rest of the cheese and breadcrumbs on the top.

Lay on a few small pieces of butter, and place in a hot oven to melt the cheese and lightly brown the top.

Parmesan Balls.

2 ounces grated Parmesan cheese.

2 whites of eggs. Salt.

Cayenne pepper.

Beat the whites of egg to a perfectly stiff froth, with a pinch of salt and cayenne pepper. Then stir in quickly and lightly 2 ounces of freshly grated Parmesan cheese. Shape the mixture into little balls the size of marbles, and drop these gently into a pan of boiling fat. Cook them a pretty brown colour (about five minutes), and drain them well. Serve on

UNCOOKED FOODS

a doily or dish paper, and sprinkle lightly with Paprika pepper and grated cheese.

rotato ana Ci	acese mouta.
1/2 lb. cooked potatoes.	I ounce butter.
2 ounces grated cheese.	2 eggs.
2 tablespoonfuls milk.	Browned breadcrumbs

Pepper and salt.

54 54

Sieve the potatoes, and add to them the butter melted, the yolks of eggs, cheese, seasoning, and the milk or cream. Mix well together. Whip the whites to a stiff froth, and stir them in lightly to the other mixture. Grease a plain mould or basin, and line it with brown crumbs. Three-parts fill with the mixture, and bake in a moderate oven about thirty minutes. Turn out on a hot dish, and serve at once.

Lacto-Vegetarian Diet, Uncooked Foods.-Brief mention may here be made of a system of dietary of a largely vegetarian character, of which the distinctive feature is the use of uncooked food. The advocates of this system, first introduced by Christian, believe that the vital principles of food are affected by cooking, and they give effect to this belief in practice. The diet consists largely of fruits, nuts, and especially Christian's protein nuts, pine kernels specially treated ; also, milk, raw eggs, uncooked vegetables, and a special unfired bread made from a mixture of grains pressed, and some cereals. The distinctive feature of this dietary is the necessity for thorough mastication ; in this respect the diet will certainly satisfy the most ardent disciples of Fletcher. The writer has had the interesting experience of partaking of an "uncooked dinner," prepared by an expert in this system of feeding, and it is certainly surprising to find that a palatable and very sustaining menu can readily be prepared. The following is a representative menu, and errs, if anything, in containing an excess of protein foods :----

I. *Soup* made from milk, raw eggs, ground chestnuts, and finely chopped vegetables, such as raw beetroot, and brussels sprouts; this soup is taken hot, but is never allowed to come to boiling point.

2. Salad made from brussels sprouts, beetroot, celery, chopped very fine, with a dressing of Protein nut butter, lemon juice, and a pinch of salt. The mastication that this dish requires is extraordinary, and a tablespoonful contains a large amount of nourishment. An unfired biscuit with butter is taken with this dish.

2 L

3. Sweets—(a) Fruit salad made from a variety of fruits, e.g., tinned pineapple, bananas, orange, apple, raisins, dates, with grated nuts added to it, and cream, no sugar; also

(b) Stuffed Talifat dates, stoned and filled with chopped apple, nut cream, and banana.

4. *Cheese and biscuits*, the latter being the unfired variety before mentioned.

5. Banana *coffee*, and thin slice of fruit cake. This fruit cake is highly nourishing, consisting of all manner of dried fruits and grated nuts pressed together.

There is no question that a highly nourishing diet in relatively very small bulk can be given along the above lines. A rigid diet of this nature is not a practical one, except for au enthusiast. There are certainly two points in its favour: (1) the absolute necessity of mastication, and (2) possible advantages associated with the presence of vital principles unaltered by cooking; there is no doubt that a little of this system could with advantage be introduced into ordinary dietaries both in health and disease. A word of special commendation may be paid to the unfired bread, which is an excellent preparation.

Advantages and Disadvantages of Vegetarianism.

Probably the greatest advantages which accrue from the adoption of a vegetarian regime lie in the fa.t that such a dietary is a most valuable corrective of over-eating. There is no doubt that vegetable foodstuffs are less appetising than animal foods, and accordingly the vegetarian feeder is much less exposed to over indulgence, with its attendant unfavourable results. The system of diet adopted by the strict vegetarian and fruitarian are not to be commended; the lacto-vegetarian regime, on the other hand, is a most useful form of diet therapy in many diseased states. Its value is none the less pronounced because its beneficial effects may be in many cases to a material extent dependent on its negative property of ensuring moderation in feeding.

Such a diet has special advantages in the upbringing of the children of typically gouty parents; it is also most useful in the treatment of many disorders of the renal, cardiac, and vascular systems. Its use tends to lower blood-pressure and

VEGETARIANISM

diminishes the strain on certain important glandular organs intimately concerned in the processes of excretion and general nutrition, notably the kidneys and thyroid gland (see Appendix). Its long-continued use in certain cases also influences favourably the secretion of mucin from the glands in various mucous membranes, and hence it is of value in chronic catarrh of the mucous membranes, notably the nasal, bronchial, and uterine mucous membranes (dysmenorrhœa and menorrhagia). It is also useful in some forms of rheumatism, gout, and chronic nervous disorders, provided due attention is paid to the quantity and manner of presentation of the vegetarian foods, so as to prevent abnormal fermentation processes. On the other hand, we must recognise that there are not a few cases met with in practice in which patients have either dieted themselves, or taken on medical advice a more or less rigid vegetarian diet, to the serious detriment of their general health, and a corresponding aggravation of their disease. Some more or less strict vegetarian diets occasionally used, including nuts, are difficult of digestion, and therefore of poor nutritive value; and occasionally they profoundly derange primary digestion, inducing diarrhœa or constipation, anæmia, and profound disturbance of general health. Reviewing the subject as a whole, it may be said that in healthy subjects, and more especially young subjects under forty years of age. a lacto-vegetarian diet has no advantages over the more conventional mixed dietary, taken in equal moderation and submitted to the process of thorough mastication : in later life. however, in health it is a wise rule gradually to more and more restrict the rich animal protein foods, and approximate to a lacto-vegetarian regime; and in the diseased states referred to, the therapeutic advantages of a carefully planned more or less strict lacto-vegetarian diet are very great indeed.

A Purin-free Dietary.

				1	PAGE	PAGE
Nature of purins					532	Advantages and defects of a purin-
Purin-free foods					533	free dietary 533
In recent	ye	ars	atter	nti	on ha	as been directed to the value of
a purin-free o	die	tary	in t	he	trea	tment of certain diseases. It

has been recommended for gout, renal disease, neuralgias, headaches, bilious attacks, and chronic diseases of all kinds. The system is based on the theory that in these disorders there is a retention of uric acid and other purin bodies in the system, with resulting poisoning of the tissues, due to their defective elimination. Certain articles of diet contain more purins than others; it follows that if this theory were correct, much benefit might be looked for from a dietary in which the purins were absent, or present in very small amount. There is no doubt that great benefit follows the use of this diet in certain cases, but there is good reason to believe that the benefit is more correctly explained along lines other than the purin-free nature of the food. These will be later referred to.

Nature of Purins.—Purins are substances constructed on the base C_5N_4 . Those of chief clinical importance are uric acid, xanthin, hypoxanthin, adenin, and guanin. These purins are present in certain articles of diet, in the tissues, especially muscular tissue, and in the urinary excretion.

Purins in the Food.—Meat and meat extracts contain a large amount of purins; similarly, certain glandular organs, such as the pancreas and liver, are rich in purins. They are also present, though in smaller amount, in many vegetable foods (for example, beans, lentils and oatmeal), and they are relatively abundant in some accessory articles of diet, notably tea and coffee. The following table, taken from Walker Hall's work on Purins, indicates what foods are rich in purins. It will be observed that those include the most appetising foodstuffs, such as are readily indulged in to excess.

The	Purin	Content	of	Foods	in	Grains	per	Pound, Pint	,
			0	or Tec	acu	p.			

Meats		Fis	h.	Other Fo	Other Foods. Beve		MA:08.	
Sweetbread Liver . Beefsteak Sirloin . Chicken Loin of pork Veal . Ham . Mutton .	. 70.43 . 19.26 . 14.45 . 9.13 . 9.06 . 8.48 . 8.13 . 8.08 . 6.75	Salmon Halibut Plaice Cod.	. 8.15 . 7.14 . 5.56 . 4.07	Beans, Lentils Oatmeal Asparagus Onions	• 4-16 • 4-16 • 3-45 • 1-50 • 0-06	Porter Ale . Lager beer Coffee Ceylon tea Indian tea China tea	· 1.70	

PURIN-FREE DIETARY

Purin-free Foods. — Milk, white bread, and potatoes contain practically no purins. Similarly, cream, butter, fats, eggs, apples, grapes, figs, dates, and raisins are purin-free. Macaroni, cheese, and nuts are in the same category. In comparison with foods containing purins, we therefore see that purin-free foods are on the whole much less appetising, and on that account are less likely to be taken to excess. A typical purin-free dietary is as follows:—

Breakfast-

1 pint milk. Bananas. Apples. Pears. Plums, fresh, dried, or cooked. Any other fresh fruit.

Eaten to any extent for which there is appetite.

Lunch-

Vegetable soup made with milk.

Potatoes (with butter, oil, or milk).

2 ounces cheese, eaten with potatoes and any other vegetables in season.

Stewed fruit, or tart.

Fresh fruit.

I pint of milk drunk during the meal.

Dinner-Much as Lunch.

I pint milk.

I ounce cheese.

Any variety of vegetables and fruits in season; if potatoes and fruit are taken in larger quantity, less milk and cheese will be required.

Points to attend to in the administration.—In order to get the best results from treatment, the transition from an ordinary diet to a purin-free dietary should not be effected too quickly. At the outset there may be slight difficulty in digesting certain foods, and constipation may be a troublesome feature. These difficulties are not as a rule difficult to overcome. It is of the first importance to enjoin thorough mastication of the food.

Advantages and Defects of a Purin-free Dietary.—The advantages may be summarised as follows :—It is a simple diet; its adoption prevents over-eating; it restricts intestinal putrefaction, and so prevents auto-intoxication from the products of imperfectly digested protein foods; it has the

further advantage of being a "special system," and on that account is followed more rigidly and therefore more successfully than other dietaries framed along more conventional lines. These advantages give this system of feeding a distinct place in therapeutics. Its undoubted value is probably explained along the lines just referred to, rather than by regard to any specific action associated with the absence of purins in the dietary.

The disadvantages of the diet must be referred to. Some patients find the regime very unattractive, and as a result the amount of food taken, and especially the amount of protein food, falls below the necessary standard, and ill-health results from a continuation of the diet. In others its too rigid adoption may induce diarrhœa and other gastro-intestinal disturbance, with resulting deterioration in health.

Meat and Hot-Water or Salisbury Diet.

A meat diet is specially recommended in tuberculous affections. In 1889 C. Richet and Hericourt experimentally proved the value of a raw-meat diet in tuberculosis in dogs, and showed that the benefit was derived from the muscle juice and not from the muscle fibre (zomotherapy). The method of preparing meat juice is described on p. 77. A recently introduced muscle juice, Carnine Lefranc, is a valuable meat-juice preparation. It has an agreeable taste; it keeps well, and may be given in doses of from I to 4 ounces daily in any fluid except beef-tea. The special value of meat juice and of other proteins in the treatment of tuberculosis is fully described in Chapter XXV.

Many years ago a meat and hot-water diet, commonly known as the Salisbury treatment, was recommended by Dr Salisbury for the treatment of chronic gout, obesity, chronic gastro-intestinal derangements, and other disorders of nutrition, which were attributed by Salisbury to abnormal carbohydrate fermentation. In its strict form the treatment consists in the daily administration of I to 3 lbs. of meat with 3 to 5 pints of hot water, for a period of four to twelve weeks. The treatment aims at thoroughly cleansing the stomach before eating, by giving a pint of hot water an hour and a half before each meal and at bedtime. If the

SALISBURY DIET

water is drunk slowly, the stomach will not be distended and the patient will not experience any sense of discomfort. The slightly nauseating taste of plain hot water may be overcome by the addition of ginger, lemon juice, or weak tea, and in cases associated with intense thirst the addition of a little nitrate of potash makes the water a more efficient thirst-quencher. If constipation is present, a teaspoonful of magnesium sulphate can be added to the water. A cardinal point in treatment is to observe the specific gravity of the urine and regulate the amount of water taken accordingly. If the urine gets persistently below sp. gr. 1010, the patient becomes markedly asthenic, and the amount of water should be considerably reduced. The specific gravity of the water should be kept between 1012 and 1015. The chief article of diet is finely minced steak, which allows the patient to get the maximum of nitrogenous food with the minimum of digestive work. At first the patient begins with lean meat of beef in mince or cakes. If unable to assimilate solid food, other preparations, Carnrick's liquid peptonoids, peptonised home-made beef-teas and essences, Wyeth's beef juice, Brand's beef juice, Oxo, and Carnine Lefranc may be used instead. Gradually the patient begins to take lean mutton cakes and the white meat of chicken. The white of an egg, raw, lightly boiled, or poached, is also allowed. The following directions will be found useful in the preparation of the meat cakes.

Lean Meat Cakes.—The beef should be taken from wellgrown animals, and steaks cut from the centre of the round are the best for this purpose. The beef-pulps can be prepared in the following manner. All the fat, fascia, and connective tissue and bone are removed, and the meat is placed on a board or in a chipping tray, and is shredded down with a blunt knife; the pulp is then scraped together with a spoon; the result is that all the tough fibrinous parts remain behind. The scraped pulp is lightly moulded by the hand into cakes from $\frac{1}{2}$ to I inch thick, and slowly boiled over a clear fire free from smoke. When cooked, serve on a hot plate with a little butter, and season to taste with pepper and salt. The flavouring may be varied by using Worcestershire or Halford sauce, mustard and

horse-radish, or lemon juice. A small quantity of dry celery is also permissible.

From 4 to 6 ounces of meat is the maximum that can usually be taken at a meal at the outset of treatment; later 8 to 10 ounces or more may be taken by some patients. Four meals should be taken daily.

Oysters are a welcome addition to the monotony of the diet, and may be prepared as follows :---

Oysters-Panned.

Take 6 deep-sea oysters, place them in a colander and pour cold water over them. Drain for ten minutes. Place the oysters in a very hot iron pan, add salt, pepper, a small piece of butter, and a teaspoonful of meat stock. Cook for a few minutes, and serve the oysters garnished with a thin slice of lemon.

Oysters-Broiled.

Take 6 large oysters. Lay them on a board and dry them, season with salt and cayenne pepper. Have a gridiron thoroughly heated, place the oysters on the gridiron and brown them on both sides. Place the oysters on a very warm plate, and pour round them a little heated beef juice and a little melted butter.

Crusts of stale bread, unsweetened rusks, and protein biscuits, e.g. Kalari (p. 476), are the first foods added to this dietary.

Great care and consideration are called for both in the recommendation of this diet and the best means of giving effect to it. Some time ago the writer saw a patient who came to him complaining of intense weakness and loss of flesh, consequent on a course of treatment lasting nine weeks, carried on "by correspondence." The patient had been instructed to take a moderate amount of exercise, including golf, but was greatly surprised to find that not only was exercise impossible, but at times she had hardly strength to stand. Special care has to be taken in the case of stout subjects. The very strict Salisbury regime is in the author's experience seldom necessary or advisable, but a modified Salisbury dietary (see infra) is of great value in some cases of indigestion and chronic auto-intoxication associated with it. A regime like the following will be found of great value in such cases.

While the nutritive value of this diet is comparatively small, it amply suffices for the short time in which the diet

MODIFIED SALISBURY DIET

is necessary. Its use effects a profound improvement in the state of the intestinal excretions, and a corresponding improvement in digestion as a whole.

Modified Salisbury Diet.

7 A.M.

3 P.M.

b pint or more hot water.

8.30 A.M.

4 to 6 oz. meat rissoles.

2 Kalari biscuits (p. 476) with a little butter.

Small cup of very weak tea.

I P.M.

- Breakfastcupful of beef-tea with ‡ lb. scraped meat (see beef purée, p. 77).
 - Thin slice of baked bread or dinner toast (p. 93).
 - Half a dozen oysters as above (see also p. 305); or
 - Consommé with custard (p. 272); or consommé with egg (p. 272), with baked bread or toast.

4.30 P.M.

- Breakfastcupful of skimmed milk, to which is added a full tablespoonful of Carnine Lefranc or other meat juice ; or
- Plain egg flip (p. 48) flavoured with cinnamon in place of sugar.
- Unsweetened rusk or crisp biscuits.

7.30 P.M.

4 to 6 oz. meat rissoles or mince, followed by an egg jelly (p. 302) in which the sugar is reduced in amount: or a blancmange made with milk in place of cream (p. 301).

The above regime should be maintained for ten days to a fortnight, after which additions in the form of steamed fish, chicken, malted breads, green vegetables, jellies, and fruit can be slowly made. The return to ordinary farinaceous foods must be made very gradually, preferably starting with the invalid foods (p. 183).

6 P.M. hot water.

II.30 A.M. h pint or more of hot water, flavoured with lemon if desired.

pint or more of hot water.

Grape Cure.

Various forms of fruit cure are occasionally practised Thus we have the lemon cure, in which the juices of two or three lemons are taken in sugar water three times a day, milk and fatty foods being avoided; preserved lemon juice is less efficacious: also the sweet fruit cure (dates, figs, prunes, bananas, and apples). The main action of these "cures" is a laxative one. In California there are people who live on fruit alone, and seem to be able to maintain themselves in health and in fair working condition upon this diet. Fruits as a class are well digested and have a higher nutritive value than is popularly attributed to them; and sweet fruit combined with meat and a green vegetable regime is advocated in some cases of constipation. The grape cure is probably the best-known fruit cure. It is recommended for cases of abdominal plethora, chronic bronchitis and emphysema, chronic constipation, and chronic gastro-intestinal catarrh. It is in vogue in the grape-bearing vineyards in some parts of Southern Europe, notably Meran and Montreux. It consists in taking from 1 to 1 lb. or more of grapes thrice daily about three-quarters of an hour before meals; the meals consisting of light, easily digested foodstuffs, e.g., fish, chicken, milk puddings, stewed fruit, toast or rusks, and green vegetables, avoiding all rich sauces, pickles, potatoes, lentils, pastry, cheese, and sweets. The duration of the course is from four to six weeks. The chief effect of this diet is a laxative one. With regard to the nutritive value of grapes it should be noted that I lb. of grapes contains only about 45 grains of protein; they are, however, rich in carbohydrate (sugar). It is probable that much of the benefit ascribed to this system of cure is due to the change of air, the favourable altitude, and general surroundings of the patient at the health resort.

Milk and Whey Cures.

Skimmed Milk Cure.—A diet of skimmed milk has very special value in cases where it is desired to rest the digestive organs to enable them to recover from an exhausted and irritable condition. It is useful in cases of intestinal indigestion

and chronic catarrh of the small and large bowel (colitis). The diet at first is restricted to skimmed milk, which should be freshly prepared, and given in conjunction with water or mineral-water. To begin with, from 4 to 6 ounces should be given every two and a half hours, the amount being gradually increased until 10 to 12 tumblerfuls are taken daily. desired the milk may be flavoured with weak tea or coffee, and a pinch of salt may advantageously be added. After ten to fourteen days of this regime, during which the patient is confined to bed, the diet may usually be increased by the addition of stale bread, dry toast, or a malted invalid food (p. 184). Solid food is best withheld for three to four weeks. when a little lean, raw, scraped beef may usually be added to the dietary. To begin with, patients lose weight on this regime, and they may complain of drowsiness and general weakness. The urine is increased in amount, of low specific gravity, and of a pale, slightly greenish tint. Constipation may be a feature, and is best treated by adding to the diet fruit, e.g. prunes or stewed apples, once daily in the forenoon. In some patients diarrhœa and vomiting are set up, this being remedied by reducing the amount of milk, or lengthening the interval between meals, and the addition of sodium citrate or lime-water to the milk. In favourable cases the state of the digestion of the intestinal excretions rapidly improves on this regime, enabling the patient to return in a few weeks to a light convalescent dietary.

Whey Cure.—Whey is practically an aqueous solution of milk sugar. A whey cure is advocated in some cases of chronic indigestion and abdominal plethora; it is used most largely in some health resorts, notably Ems and Reichenhall. It consists in the administration of from 20 to 40 ounces of whey daily, which is taken warm either alone or with a mineral-water. It is given in combination with a vegetarian and fruit regime. In cases of abdominal plethora, as much as 8 to 10 tumblerfuls may be given daily with a diet of fruit and vegetables. It is sometimes combined with the Grape cure (p. 538). When taken in large amounts it sometimes induces diarrhœa and colic. The value of whey is elsewhere referred to (see Infant Feeding, p. 238, also p. 269).

The Koumiss and Kephir Cures.-The general properties of koumiss and Kephir are given on p. 44. Koumiss contains from I to 2 per cent. of alcohol. It is more easily digested and more completely absorbed than ordinary milk, and can be taken in large amounts. It is diuretic, gently laxative, and, like other milk cures, lessens intestinal putrefaction in virtue of the lactic acid which it contains. On an average from 2 to 4 quarts are taken daily, but much larger quantities are taken at the special "cure" resorts in Russia where this method is in vogue. The koumiss is given in combination with nourishing food of a protein nature. carbohydrates, fruits, and saccharine foods being specially restricted. Lime-water is added if diarrhœa is present. This koumiss cure is largely employed in Russia in the treatment of pulmonary tuberculosis. In this country the special value of koumiss lies in its being a valuable milk preparation, which can be taken by many patients with whom plain milk and its other modifications disagree. For this reason it is a most useful foodstuff in the treatment of many derangements of the stomach and bowel, either of a primary nature or as occurring in affections of the heart or lungs.

Treatment by Soured Milk-Lactic Acid Therapy.

In the last year or two a valuable method of treatment by means of soured milk and other methods of administering selected lactic germs has been brought to the notice of the profession by the distinguished French bacteriologist, Eli Metchnikoff, of the Pasteur Institute, Paris. Treatment by this means has lately become a fashionable craze, and as is usual when a new method of therapy is introduced, exaggerated claims have been made for the treatment. While our knowledge of this method of treatment and of its limitations is by no means complete, clinical experiences has abundantly shown that this form of treatment is a real and important advance in therapeutics, and very specially in intestinal bacterio-therapy. It is therefore advisable to give a short account of the rationale of this treatment as laid down by Metchnikoff. It is well known that the food exerts an influence on the bacteria normally present in the intestine.

WESTERN UNIVERSITY, LONDON, ONT. BUTTERMILK THERAPY

This dependence of intestinal microbial growths on the nature of food is due to the fact that certain bacilli secrete substances which render the soil unsuitable for others, so that by selecting an organism which is innocuous to human beings we are enabled to destroy active germs productive of injurious effects. In order to attain this we must secure if possible an antiseptic mechanism which, once started, will maintain its effect, and this can only be accomplished by the services of a living organised ferment. It is well known that lactic acid is a powerful anti-putrefactive agent. When milk turns sour, that is to say, when the milk sugar has undergone lactic fermentation with the formation of lactic acid, it can then resist putrefaction for a long time. This fermentative action is due to the lactic acid, and the knowledge of this fermentative property, first shown by Metchnikoff, induced him to employ cultures of the lactic germs in order to produce nascent lactic acid just where its action is required. The product by which this result is achieved is known as "Lacto-bacilline."

Fresh micro-organisms are continually being ingested with uncooked food, and these intensify the effect of pre-existing colonies in inducing putrefaction of the intestinal contents and noxious fermentations, more particularly the butyric fermentation. Sour milk, owing to its containing lactic acid, can prevent butyric fermentation and putrefaction, both of which are capable of causing various disorders in the human organism, and it has thus been applied to hinder decomposition changes in the digestive tract. The experiments by Herter of New York and other investigators have clearly established that lactic bacilli markedly diminish the putrefactive process. This has been determined by careful examination of the amount of decomposition products (in disease, etc.) in the urine, when selected species of lactic ferments were administered in the form of curdled milk and other means. In some observations by Cohendy, examination of the fæces demonstrated the presence of lactic germs, which continued to multiply long after the administration of curdled milk had been abandoned.

In endeavouring to combat intestinal putrefaction, instead of giving lactic acid, which is oxidised or excreted by the kidneys, it is better to introduce the living germs into the

organism, either in the form of Lacto-bacilline powder or tablets, or, if preferred, as soured milk. These germs continue to multiply in the intestine, and as they are amply supplied with the sugar necessary to their maintenance, they set free lactic acid, which permeates the intestinal contents and inhibits putrefaction and all irregular fermentation. It is well known that certain races in Asia and Russia make habitual use of curdled milk, which constitute their staple food, and this itself may be taken as a guarantee of the value of this food. It might be supposed that of the many varieties of curdled milk in daily consumption throughout the world, any one of them would answer the purpose of arresting intestinal putrefaction, but as a matter of fact this is not so. Raw milk may contain in addition fungi, which favour the development of pathogenic bacteria ; it may also contain tubercle, and other bacteria which are not neutralised by the lactic ferment. In most cases, therefore, it is found more convenient to give the lactic ferments in the form of Lacto-bacilline powder or tablets. Milk in order to undergo thorough lactic fermentation must have the organised ferments-the living microbes-added to it. This is added in the form of pure cultivation of lactic germs, which may be given in the form of Lacto-bacilline powder or tablets, and this may be given without having recourse to milk as the vehicle. The special bacillus used by Metchnikoff, described as the Bulgarian bacillus, is a very active producer of lactic acid, coagulating milk within a few hours, and curdling it without the assistance of any other organism. Since too large a proportion of fats may not be desirable, the curdled milk may sometimes be made with advantage from skimmed milk. Having been boiled and cooled, the milk is inoculated with a sufficient quantity of a pure culture of lactic germs (Lacto-bacilline). When fermentation is complete, it yields a curdled milk which is agreeable to the palate and tends to diminish putrefaction. Taken in doses of from a pint to a pint and a half daily, this product regulates the intestinal functions and also prevents disease. When milk is treated in this way a large proportion of the casein is rendered soluble, and a still greater proportion of the phosphate of lime has its solubility similarly increased. This proves the easily digestible qualities of curdled milk prepared

with pure cultivation of lactic microbes. Curdled milk is therefore both a food and a medicine. As its preparation requires a little time and trouble it is found more convenient to administer lacto - bacilline in powder or tablet form, mixed with boiled milk, or even in water. Reference is later made to the unreliability of the commercial forms of lactobacilline in common use.

Diseases benefited by Lactic Bacilli Therapy.—From an extensive experience of this treatment carried out under conditions specially directed to test its efficiency, the author is satisfied that it is a valuable addition to our therapeutic resources. Certain cases of chronic intestinal catarrh, pernicious anæmia, subacute and chronic nephritis, rheumatism, and gout are very strikingly benefited. The treatment is of special value in cases of auto-intoxication, resulting from abnormal putrefaction of proteins; it has little value in cases due to carbohydrate fermentation.

Methods of Administration.-It may be given as buttermilk, which is the residual milk left after churning and removing the fat; or as soured milk, which differs from buttermilk in that the fat has not been removed ; or in the form of one of the many commercial preparations¹ of lactic bacilli at present in the market, e.g., Lacto-bacilline, Sauerin, Lactigen, Trilactine, which are added to milk for the preparation of an artificial soured milk. Unfortunately these preparations cannot be implicitly relied on, as it has been found that they may contain no active lactic acid bacilli. The writer recently gave a demonstration of the results of the bacteriological analysis of many of the preparations in everyday use, at which it was shown that many of them contained no active lactic bacilli (although other bacteria were numerous), and had not the property of souring milk in twenty-four or forty-eight hours. Other observers have had the same experience. Of the preparations recently examined, Sauerin and Lactigen have given the most satisfactory results. When a *freshly made buttermilk* from a good source is obtainable, this is probably, on the whole, the safest method of administration. Here again, however, we have

¹ All the makers supply detailed instructions for the special methods of preparation.

to bear in mind its uncertain composition. The "strain" of germs used in the preparation of commercial buttermilk is, as a rule, renewed 'every three weeks; as the strain gets attenuated, there is a corresponding increase in the numbers of other bacteria present in the milk, and the presence of these may interfere with the action of the lactic germs present. In the same way, if milk has been doctored by the addition of preservatives, the curdling may be prevented even although the lactic bacilli are active. There are also specially prepared buttermilk preparations in the market made from the Bulgarian bacillus, e.g. "Fermenlactyl," made by the Aylesbury Dairy Company. Bulgarian soured milk chocolates (Rowntree's), and a cheese containing lactic bacilli in large numbers (Lactic St Ivel cheese), are other forms in which the lactic germs may be given. Under the influence of the administration of an active preparation of lactic acid bacilli in favourable cases, a very notable improvement in the state of the stools is brought about: these lose their foetor and become formed, presenting a marked contrast to the extremely fœtid, pultaceous stools originally present. It will readily be understood that lactic acid producing germs are more likely to have a beneficial effect when the diet is simplified along lines such as are laid down in the section on Auto-intoxication, p. 346.

CHAPTER XXXII

HOSPITAL DIETARIES

THE American authors, Friedenwald and Ruhrah, in their text-book on Dietetics, point out that in many hospitals the diet for patients is selected by the nurses, with the exception of a few of the more important diseases such as typhoid fever, diabetes, and the like.

There is some reason for thinking that the same remark may also be applied to some hospitals in this country. An efficient remedy for this state of affairs will not perhaps be found until instruction in dietetics is made an essential part of the medical student's curriculum.

At the present time it is found that in many institutions where the official dietary leaves little or nothing to be desired, the actual dietary is in a manner faulty. Use and wont has led to the establishment of an increased number of feeding hours with a proportionate increase in the total amount of food, some of which there is good reason to believe is injurious rather than beneficial.

A concrete example of this is given in the table on p. 546, which gives the official dietary of a large infirmary, and, for comparison, the actual dietary in vogue in the same institution.

This official dietary allows for three good meals a day, which is ample for the majority of patients. Use and wont, however, has led to the following dietary being adopted as the average one for ordinary and convalescent diets in that institution :—

545

2 M

Hospital Diet.

	Full or Ordinary Diet.	Convalescent Diet.	Beef-tea Diet.	Milk Diet.
Breakfast .	Coffee or tea. Butter, ½ oz.; bread, 6 oz. Porridge and ½ pint milk, if desired.	As ordinary.	Tea. Bread, 4 oz. Butter, ½ oz.	Milk, 1 pint. Bread, 4 oz.
Dinner	Meat, boiled or roast, 8 oz. Vegetables, 12 oz. Bread, 4 oz. Soup. (Farinaccous or suet pud- ding once a week in lieu of soup.)	Fish, 8 oz., or chicken, 6 oz. (roast, boiled, or stewed); or Minced collops, 6 oz.; or Mutton cutlets; or Tripe, if desired. Vegetables, 8 oz. Bread, 4 oz. Soup.	Beef-tea, or Chicken broth. Farinaceous pudding (custard occasion- ally). Bread, 6 oz.	Milk, 1 pint. Rice, sago, arrowroot Cornflour, etc., 2 oz. Bread, 6 oz.
Tea	Tea. Bread, 6 oz. Butter, $\frac{1}{2}$ oz.	As ordinary.	As breakfast.	As breakfast. Sago or arrowroot, 1 oz in addition, if desired

Note .-- When meat is boiled, a portion of the vegetables to be used for the soup; no extras to be given with the two first diets, except stimulants. Half a pint of sweet milk, with a slice of bread, for Lunch, to every patient requiring it.

HOSPITAL DIETARIES

OFFICIAL AND ACTUAL DIETARIES

For the purpose of comparison, the official and actual dietaries are here given side by side :---

OFFICIAL DIETARY.

ACTUAL DIETARY.

- 5 A.M.: Morning Snack, consisting of milk, 8 ounces; or beef-tea, 8 ounces. Bread and butter, 2 to 3 ounces.
- 8 A.M. : Breakfast— Coffee or tea. Butter, ½ ounce ; bread, 6 ounces. Porridge and ½ pint of milk, if desired.

8 A.M.: Breakfast— As laid down on the chart.

Io to II A.M.: *Lunch*— Milk, 8 to 10 ounces. Bread and butter, 2 to 3 ounces.

I. 30 P.M.: Dinner— Meat, boiled or roast, 8 ounces. Vegetables, 12 ounces. Bread, 4 ounces. Soup. (Farinaceous or suet pudding once a week in lieu of soup.) I.30 P.M.: Dinner— Consisting of soup, meat, and pudding. (Patients on convalescent diet get white meat.)

4.30 P.M. : Tea— Tea. Bread, 6 ounces. Butter, ½ ounce. 4.30 P.M : *Tea*— Tea. Bread and butter, 3 to 6 ounces. An egg.

7 P.M.: Supper— Milk, 6 to 10 ounces. Bread and butter, $1\frac{1}{2}$ to 2 ounces.

In this actual dietary there is no restriction to the amount of bread, the amount being regulated solely by the patient's desires. It will be observed that the nutritive value of this dietary is considerably greater than the official dietary. This regime is one which is for many patients undoubtedly excessive. It is true that there are some patients who thrive on it, and increase in weight in a favourable manner. These are, however, in a minority, and are usually patients who have been under-fed prior to admission to hospital. For the majority of patients this diet is excessive. It gives little

HOSPITAL DIETARIES

rest to the digestive organs, and such a diet is certainly not one to be adopted as a regular routine.

There is no doubt that too much food is often given to hospital patients by over-zealous nurses who are anxious to hasten convalescence. The desire to feed is a kindiy feminine instinct which should be carefully regulated by the practitioner. The medical man should always explicitly indicate the nature and the amount of food, and the frequency of administration which he considers advisable for each patient.

A useful way of classifying hospital dietaries is the following:---

- A Milk Diet, consisting of 4 to 6 pints of milk daily, and nothing else. This may be given in the form of diluted milk, whey, skimmed milk, or koumiss. It is best administered in six meals in the 24 hours.
- A Fluid Diet, consisting of milk, beef-tea, chicken broth, mutton broth, egg albumin. The milk or beef-tea may be thickened with one of the predigested invalid foods (p. 185), six meals daily being given.
- 3. A Light or Convalescent Diet, consisting of the light, nutritive, and more-easily digested foodstuffs—e.g., milk, fish, chicken, tripe, bread, invalid foods, milk puddings, and stewed fruit; green vegetables, red meats, pastry, rich sauces, etc., are withheld. An illustrative dietary is here given :—

Breakfast-

Milk, flavoured with tea or coffee.

Bread and butter, or toast and butter.

Gruel, or Hominy, or Farina ; or lightly-cooked egg or steamed fish.

Dinner-

Soup ; meat- or chicken-tea or broth, thickened with barley or rice (see p. 302). Dry bread or toast.

Fish or chicken.

Pudding made from invalid food, p. 185; or well-made milk pudding, p. 297; or stewed fruit—apples, prunes, rhubarb, or gooseberries or plums passed through a sieve.

Tea-

Milk, flavoured with tea. Rusk, or sponge biscuit.

CLASSIFICATION OF HOSPITAL DIETARIES 549

Supper-

- A cupful of gruel, p. 296; or malted gruel, p. 181; or invalid food, p. 184; or beef- or chicken-tea thickened, p. 176, with a slice of toast.
- Lacto-Vegetarian or Farinaceous Diet, from which animal food, with the exception of milk and butter, are excluded (see p. 526).
- 5. Protein or Nitrogenous Diet, from which starchy and saccharine foods are very largely excluded, consisting mainly of meats, fish, eggs, with a specified small amount of starchy foods in the form of dried bread, toast, or rusks, arranged as follows:—

Breakfast-

Tea or coffee.

One slice of toast with butter, and Kalari biscuit (p. 476). Eggs, bacon, ham, tongue, or fish.

Dinner-

Soup from meat stock (pp. 73, 271), crisp toast or rusk.

Fish, fowl, game, meat, with cauliflower, spinach, lettuce, celery, or tomato.

Curds, custard, jelly, soufflé, or stewed fruit.

Supper-

Repetition of dinner, two courses being taken.

6. Ordinary or House Diet, as in Hospital Diet, p. 546.

med

t

0

y

y

y

y

t.

le

у,

m

SS.

rs.

en

or

re-

ng

ht,

e.g., ods, les, eld.

ey cr

milk barb,





FOREWORD TO APPENDIX

THE following record is not presented as in any sense a completed piece of work. It is admittedly incomplete. It comprises a series of papers which have been published in the past few years on the influence of diet on the structure of the tissues. They are republished in the present form in the hope that the record may stimulate further investigation along a line of research which has already yielded the interesting and suggestive results here recorded.

It is many years since John Hunter demonstrated, in a specimen preserved in the Royal College of Surgeons, that in a gull which had been fed for a year upon grain the muscular coat of the stomach became thickened; and many other examples could be cited from the vegetable and animal worlds to illustrate the special effects of food variations upon growth and development. So far as the author is aware, however, there has previously been no systematic attempt to ascertain the nature of the changes induced in the tissues by diet. It will be observed that these changes have been found to be of a striking character, affecting many organs of the body in a somewhat complicated and inconstant manner. The published observations deal especially with the influence of an exclusive meat diet administered in the uncooked form, and it is of interest to note that similar results have been obtained in a more recent series of observations, as yet unpublished, on the influence of an excessive meat diet, which more closely approximates to the diet in use in the human subject (p. 612).

FOREWORD TO APPENDIX

It was originally intended to make observations on the bacterial flora in the digestive tract, and also on the resistance of the animals to certain poisons under the different regimes, but this part of the research was not carried out. The recently published interesting and suggestive results of Herter and Kendall, referred to on page 17, and the still more recent results recorded by Reid Hunt on the effects of a restricted diet and of various foods upon the resistance of animals to certain poisons, indicate the importance of attention being directed to these lines of the investigation.

I have to express my great indebtedness to the different investigators who have collaborated with me, and whose results are incorporated in this record. I have also gratefully to acknowledge the assistance and encouragement continuously received from Professor Schäfer throughout the whole series of the investigations.

The expenses of these investigations, which were begun in 1898, have been in great part defrayed by grants from the Moray Fund of Edinburgh University, and from the Carnegie Trust.

11 WALKER STREET, November 1910.

TABLE OF CONTENTS

 Stimulation of the Thyroid and Parathyroid Glands by a Protein Dietary (Raw Meat) The Effects of a Protein Dietary (Raw Meat) 	557 558
II. The Effects of a Protein Dietary (Raw Meat) .	
III. The Influence of a Meat Diet on the Thyroid and Para thyroid Glands	
IV. The Influence of an Excessive Meat Diet on Growth and Nutrition	
V. The Influence of a Meat Diet on the Thyroid Gland in the Second Generation of Meat-Fed Rats	
VI. The Effect of an Excessive Meat Diet on the Osseour System of Rats	
VII. The Influence of an Excessive Meat Die on the Develop ment and Structure of the Teeth	
VIII. The Influence of an Excessive Meat Diet on the Skin o Rats .	
IX. The Influence of a Meat Diet on the Kidneys .	578
X. The Effects of Diet on the Development and Structure of the Uterus	
XI. The Influence of an Excessive Meat Diet on the Mal Reproductive Organs	
XII. The Influence of an Excessive Meat Diet on the Osseou	
System	. 590
XIII. The Effects of a Meat Diet on Animals and on the Progeny	r • 594

TABLE OF CONTENTS

APPENDIX		PAGE
XIV. The Influence of Diet on the Liver		597
XV. A Note on the Minute Structure of the Thyroid Gla	nd in	
the Rat		600
XVI. The Effects of an Oatmeal Diet on the Thyroid Glas	nd .	602
XVII. The Changes in the Structure of the Thyroid Glau Wild Rats under the Influence of Altered Div		
Conditions		604
XVIII. A Note on the Adrenal Gland in the Rat .		605
XIX. The Effects of Captivity on the Adrenal Gland in	Wild	
Rats		607
XX. The State of the Ovaries during Lactation, with sp	ecial	
reference to the Luteal Tissue		608
XXI. The Effect of a Meat Diet on Fertility and Lactation		608
XXII. A Rich Protein Diet in Relation to Gout and the Th	yroid	
Gland		612

LIST OF AUTHORS

CHALMERS WATSON, M.D., F.R.C.P.E.
A. DINGWALL FORDYCE, M.D., F.R.C.P.E.
G. W. WATSON, L.D.S., and J. H. GIBES, F.R.C.S., L.D.S.
F. GARDINER, M.D., F.R.C.S.E.
ANDREW HUNTER, M.D., and G. LYON, M.D.
MALCOLM CAMPBELL, M.D., F.R.C.S.E.
C. B. PAUL, F.R.C.S.E.
B. P. WATSON, M.D., F.R.C.S.E.

I.—STIMULATION OF THE THYROID AND PARATHYROID GLANDS BY A PROTEIN DIETARY (RAW MEAT).¹

THE research which furnished these results was primarily an experimental research on gout (Preliminary Note). It consisted in feeding a number of fowls on a diet strictly limited to raw lean meat with a liberal supply of water. Under this regime the animals succumbed at periods varying from three to sixteen months, the terminal symptoms being usually of a paralytic character. All the animals with one exception (No. 4) showed very pronounced disturbance of the cutaneous system, ruffling and loss of feathers, in the course of the experiment. My attention was incidentally directed to an examination of the thyroid and parathyroid glands in the last four cases of the series.

Parathyroid glands.—In two cases, Nos. I (cock) and 2 (hen), after sixteen and fourteen months' meat diet respectively, the parathyroid glands were enormously enlarged, and appeared as large globular masses. The weight of one gland from each case was .055 gramme and .10 gramme respectively. On microscopic examination these masses showed the normal structure of the parathyroid gland. In No. 3 (cock), after fourteen months' meat dietary, the gland was also much enlarged, but less than in the preceding cases. Its structure was normal. In the remaining animal, No. 4 (hen), after fourteen months' meat dietary, the parathyroid glands were not visible.

Thyroid gland .- In Nos. 1 and 2 the thyroid glands were much enlarged, being eight times heavier than normal, the weights being 1.25 and 1.15 grammes respectively. (The average weight of six glands from healthy fowls was .14 gramme.) Microscopically these glands presented the appearance of normal thyroid tissue, the size of the spaces being, however, in parts larger than usual. In No. 3 the thyroid gland was enormously increased, one gland weighing 9.5 grammes, the other 3.5 grammes; both lobes showed hæmorrhages, more especially the larger gland. In No. 4 the thyroid was not enlarged ; microscopically the gland appeared normal. This animal had been less affected by the diet than any of its companions. It had steadily gained in weight in place of losing as the other animals had done. The terminal symptoms were strikingly different from the other cases, being similar to those produced by strychnine poisoning. The liver was studded with small caseous nodules, varying in size from the head of a pin to a pea. Bacteriological examination proved their tuberculous nature.

> ¹ Chalmers Watcon, Journal of Physiology, vol. xxxi., 1904. 557

II.—THE EFFECTS OF A PROTEIN DIETARY (RAW MEAT).¹

(An Experimental and Clinical Study.)

The object of this paper is to record the clinical and pathological appearances observed in an experimental research on prolonged feeding of fowls on a diet of raw meat. The main facts to which attention will be directed are :—

1. Negative .- The absence of any indications of gout (uratic deposits).

2. Positive.

- (a) The variety in the clinical and pathological features observed in the different subjects.
- (b) The lesions in the thyroid and parathyroid glands and bonemarrow.
- (c) The very favourable manner in which one fowl affected with well-marked tuberculosis was influenced by the diet.

This research was begun with the object of confirming or otherwise the interesting research of Kionka on avian gout. It may at once be stated that the results obtained did not confirm those described in Kionka's record; the experiment was unsuccessful so far as the induction of gout was concerned. This negative result is of itself of much interest; the interest is enhanced by the changes incidentally observed in the thyroid glandular system, the bone-marrow and other tissues in the non-tuberculous fowls, and by the distinctive character of the reactions in the tuberculous subject.

Details of the experiment.—The observations were begun on 10th March 1900, and consisted in feeding eight fowls, six hens and two cocks, on a diet of raw lean meat and water. Four of the fowls were a year old, and four were just under two years of age. The subjects were of a common farmyard stock. For the first six months seven of the fowls were kept in the country, the animals being confined in a hen-run by the side of a wall, the floor being composed of natural soil. This enabled the animals to have a fair amount of exercise, and also to supplement their diet by grit and other material from the soil. The remaining fowl, a cock, No. 6, was kept in an iron cage in the Physiological Department of the University during the whole course of the observations.

The fowls were fed on raw lean ox-meat and a liberal supply of water. About the third month an attempt was made to substitute horse-flesh (which had been cooked for purpose of preservation), but this was abandoned, partly on account of the difficulties in obtaining the meat, and partly because this form of diet was not readily taken by the animals. Some sand and small grit was supplied from time to time. The observations continued until July 1901, a period of sixteen months.

Clinical history.-For the first few months the fowls took the diet greedily, the average amount of meat taken by each fowl being rather

¹ Chalmers Watson, Medico-Chirurigical Transactions, London, 1904.

more than three-quarters of a pound per diem. In the later stages the appetites were not so keen, and at intervals the animals ate much less heartily, this defect in the appetite being usually associated with other symptoms. The hens appeared to thrive all right for the first few weeks, but about the sixth week slight indications of ill-health set in. This was manifest in a very slight and just perceptible lameness, which later became more pronounced in one of the younger hens (No. 3) and one of the older birds. This tendency to lameness remained more or less throughout the whole course of the observation, but in the case of No. 4 it was not manifest after the fifth month. On several occasions when the lameness was distinct there was a manifest increased heat in the affected limb. A little later the fowls showed a greater tendency to sit, and would rest on the ground for much longer periods than was natural. They roosted each night.

Eggs.—At the outset of the observations the number of eggs markedly increased, this increase persisting for about four weeks, when a gradual diminution set in, terminating in complete cessation. The yolks of the eggs became particularly pale; a baked custard and a dish of scrambled eggs made with them were perfectly void of colour, and appeared more like thick curds. After four months of the diet the eggs were not edible, on account of decomposition-changes which were revealed in the process of cooking.

Skin.—In about six weeks from the outset the feathers of some of the birds became disarranged. The tails drooped, and the birds appeared out of sorts generally. Several of the fowls lost many of their feathers; one fowl was almost denuded of its feather covering, the loss being hastened by its companions picking off the feathers. About this time the fowls showed a marked tendency to pick the lime off the walls, and continued doing so for some time. The cutaneous disturbance is shown in the illustration (Fig. 1).

Combs.—The combs of all the fowls became pale in colour, indicating anæmia. The degree of pallor varied, and was not constant. In some cases it was associated with great duskiness of the comb in its most dependent parts. An examination of blood-films taken just before death from two fowls, Nos. 3 and 6, showed very striking deficiency of white blood-corpuscles.

The later history of the eight fowls may be summarised :---

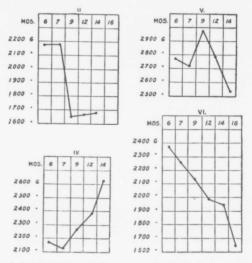
(a) At the end of six months two of them were returned to the yard in apparent perfect health.

 $\langle \delta \rangle$ Two had succumbed to acute nervous derangements at the fourth and seventh months respectively. The animals went off their food, showed symptoms of paralysis and defective co-ordination, rapidly became unconscious, and died. No gross lesions were observed at the post mortem ; there was no trace of uratic deposits. The macroscopic and microscopic records are not so complete as in the later group.

(c) Of the four remaining fowls, which were subsequently observed in the laboratory of the Physiological Department of the University, the

chart illustrates the records of weights. Attention is specially directed to the following points :---

I. No. 4 steadily gained in weight in place of losing, as in the other cases. This subject had, throughout the course of the observation, shown a much greater tolerance of the diet than its fellows. At the post-mortem examination this fowl was found to be tuberculous,



Record of weights of four fowls fed on raw meat for fourteen to sixteen months. Nos. III., V., and VI. showed great hypertrophy of thyroid and parathyroid glands. In No. IV. these glands appeared normal; this fowl was affected with intestinal and hepatic tuberculosis.

2. While the other animals lost weight, the loss in the case of No. 6 was remarkably steady and continuous (see chart). This animal was unique in showing profound atrophic changes in the intestinal tract. This animal was fed in the laboratory throughout the whole course of the experiment.

The terminal histories are of interest. No. 3, which all along had been the most injuriously affected by the diet, was killed on the fourteenth month on account of the supervention of a third attack of paralysis. These attacks were characterised by marked paralysis and loss of appetite, lasting about a week; they were spontaneously recovered from without any change in the regime. Fig. t illustrates the paralysis, and



ed er n, he

1

10 . 41

F

FIG. 1 illustrates a paralytic attack which developed after six months' raw-meat diet, and also at later intervals (see p. 559). Note also the cutaneous disturbance.

|Face page 560.



also the cutaneous disturbance present during one of these attacks. It will be observed that the paralysis involved mainly the extensors of the limb.

No. 4 remained remarkably well until the end of the thirteenth month, when it appeared ailing. It rested much and ate less. At the end of the fourteenth month it developed symptoms very similar to those of strychnine poisoning (opisthotonos, spasms, etc.), but with this distinction, that the symptoms did not appear to be aggravated by handling the animal. The terminal symptoms in this case were unlike those seen in any of the others.

No. 5 (cock).—At the thirteenth month symptoms of distinct paralysis (acute) were manifested, the weakness being much more pronounced on one side. The animal could not maintain itself in the sitting posture, but fell invariably to one side. The general nutrition of the animal had been fairly well maintained, and the loss of weight was not considerable.

No. 6 (cock, black).—The general nutrition of this animal was poor. Many of its feathers had gradually assumed a brown tint; the comb showed a combination of pallor and duskiness. The fowl became paretic, and it was observed that in walking the right leg was raised higher and put down more sharply than its fellows. Blood-films taken before death showed very pronounced leucopœnia.

Before passing from the consideration of the clinical picture, reference may be made to the striking absence of the clinical features of gout. The occasional lameness and increased heat in the affected limbs were the only symptoms which in any way resembled those of gout. Both the subsequent history and the entirely negative post-mortem evidences show that the attempt to induce gout was entirely unsuccessful. If any doubt exists on this point, that will be dispelled by a reference to the illustrations of Kionka, which show the presence of marked uratic deposits in the limbs of animals in which these local symptoms had been much more severe than in the author's observations. It is worthy of note that Kionka only succeeded in inducing gout in a small proportion of his cases.

Pathological Appearances.

An examination of the two fowls that succumbed at the fourth and seventh months respectively revealed no gross lesions. There was no trace of uratic deposits in the articulations or other tissues. The serous membranes, liver, spleen, kidneys, and heart showed no abnormality. *Histologically* the livers showed a moderate degree of cellular infiltration along the portal tracts and bile ducts, with considerable deposit of pigment throughout the organ. The renal epithelium contained many fine pigment granules. The spleens were not enlarged; they showed some pigment deposit. There was no trace of vascular disease in any of these organs, and their parenchyma generally presented a normal appearance. As the examination of these cases was, however, especially directed to the presence or absence of manifestations of gout, the actual records are less complete than in the larger number of cases which survived for longer periods.

2 N

No. 4 fowl, after fourteen months on raw-meat diet. The general nutrition was good (see chart). All the organs and tissues appeared healthy, with the following exceptions :--

(a) The liver was studded with small caseous-looking nodules, which varied in size from the head of a pin to a small bean. Microscopic examination (and the application of suitable staining methods, carried out for me by Mr Richard Muir, of the Pathological Department of the University) revealed their tuberculous nature.

 $\langle \delta \rangle$ The lowest part of the ileum, for a distance of 6 inches, showed numerous small circular ulcers. On histological examination characteristic tuberculous nodules were seen in the mucous, submucous, and muscular coats; the ulcers were produced by the extrusion of small caseous masses.

(c) The bone-marrow was unduly dark in colour, and microscopically was of a leucoblastic type. The microscopic examination of the spleen, kidneys, heart, thyroid, pancreas, and muscular system revealed no abnormal appearances.

Similarly, the examination of the spinal cord at three different levels, kindly made for me by Dr Ford Robertson, failed to reveal any indication of (a) descase of the vessels, or (δ) degeneration of nerve-fibres (Marchi and Weigert-Pal methods). The systemic vessels generally appeared perfectly healthy, with the exception of one artery (sciatic), which showed a well-marked patch of endarteritis. This may have been due to a previous thrombosis.

Fowls 3, 5, and 6.—After fourteen and sixteen months' raw-meat diet. No trace of gout was present. These fowls, unlike the former, showed some pronounced lesions. Of these the only changes common to all of them were found in the thyroid and parathyroid glands. The thyroid gland was much enlarged in the case of Nos. 3 and 6 (see Fig. 3), and enormously so in No. 5. The weights of the two glands in the last mentioned were 9.5 grammes and 3.0 grammes respectively. Histological examination showed :—

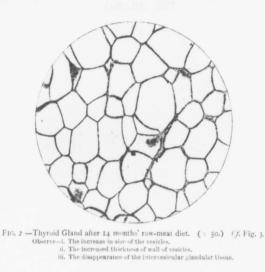
i. Increase in size of the vesicles, which were filled with colloid substance which stained perfectly (see Fig. 2, and compare Fig. 3).

ii. Diminution in the intervesicular glandular tissue.

ini. Increase in the number of cells in the wall of vesicles.

The enlarged glands in No. 5 showed well-marked hæmorrhages into the vesicles. The *parathyroid* glands were very markedly enlarged in all three cases, more especially in Nos. 3 and 6 (see Fig. 3). Normally these glands are not visible to the unaided eye; in these three animals the glands stood out as more or less globular masses distinctly larger than a pea (see Fig. 4). Histologically the sections presented the appearance of normal parathyroid tissue.

Bone-marrow. — Very striking changes were found in the bony system in two cases (Nos. 3 and 6). In No. 3 the long bones were increased in thickness, and irregular on their surface; the femora were markedly curved. On section of the long bones it was found that the marrow had almost entirely disappeared (see Fig. 5), being replaced by



hic de de r-dull ly n, no

es

ly

at er, on he 3), he id

to in lly als er he ny ere

ere he

by

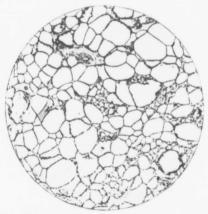



FIG. 3.—Thyroid Gland from normal Fowl. (× 50.) Cf. Fig. 2.
 Observe-i, The size of the vesicles.
 ii. The thickness of walls of the vesicles.
 iii. The large amount of intervesicular glandular tissue.

[Face page 562.



fairly dense tissue. On microscopic examination the appearance was remarkable (see Fig. 7¹). The marrow proper was replaced by a noncellular tissue presenting some of the characters of an osteoid tissue; a similar appearance was seen in the outer part of the bone (see Fig. 7). The large masses apparently represent much altered Haversian spaces, the appearances being due to an infiltration of some substance which stains pink with picro-carmine. Chemical examination showed a great increase in the proportion of organic matter. The appearances in the bone in No. 5 appeared unusually soft in consistence and dark in colour. It was not submitted to microscopic examination.

Other organs and tissues.—No uniform lesions were present; the organs were for the most part normal. The following lesions were, however, noted :—

1. The intestinal tract in No. 5 showed very pronounced atrophic changes.

2. The duodenum in Nos. 5 and 3 was dilated.

3. The liver in No. 6 showed great amount of pigment.

4. The heart in No. 3 appeared to be hypertrophied.

The systemic vessels throughout showed no indications of disease of any of their coats; the vessels in the muscular system showed no abnormal appearance; and the same has to be said of the vessels in the spinal cord. There was no trace of degeneration of the nerve-fibres in the cord; in one section in No. 6 some minute capillary hæmorrhages (recent) were present in the grey matter.

The points to which attention is specially directed are the hypertrophy of the thyroid and parathyroid glands in all the three healthy fowls, and to the freedom for such enlargement in the tuberculous subject. These remarkable changes in the thyroid and parathyroid cannot, it seems to me, be looked upon as an accidental circumstance void of significance on the dietetic regions in vogue. The hypertrophy of these glands is interpreted as the result of the raw-meat dietary. The recent work of Hericourt and Richet, on the special value of raw meat as a curative agent in tuberculosis suggests that in the tuberculous fowl the excessive meat diet was made use of to neutralise the tuberculous toxamia.

The negative features of interest are (a) the entire absence of uratic deposits; (δ) the absence of renal disease, and (c) the healthy state of the blood-vessels throughout the system. These last two negative features have significance in relation to the commonly accepted view that a nitrogenous dietary leads to general vascular and renal disease.

¹ From stained sections kindly made by Dr Carnegie Dickson, of the Pathological Department of the University, it is seen that the large dark areas in the section represent concentric laminæ of imperfectly developed bone, the older laminæ staining faintly, the younger ones deeply. The Haversian spaces are reduced in size, and as the spaces become narrowed the vessels are obliterated. The spaces are void of osteoblasts and osteoclasts, and contain simply fat and an artery and vein.

III.—THE INFLUENCE OF A MEAT DIET ON THE THYROID AND PARATHYROID GLANDS.¹

In view of the results obtained from an investigation on the influence of a raw-meat diet on the thyroid and parathyroid glands in fowls, it was deemed advisable to repeat the investigation with other animals, e.g. rats. Twelve animals were used for this experiment, with eight controls. Eleven of these were young subjects, their ages at the outset of the observations ranging from six to twelve weeks; the twelfth was a full-grown rat of unknown age. Except in the case of the adult rat, the control subjects were taken from the same litter as the animals placed on special diet. This diet consisted of raw minced ox-meat and water, as much meat being given as the animals would consume; the diet of the control cases consisted of bread and milk and occasionally porridge, also in unrestricted amount. The investigations lasted in some cases six weeks, in others four months.

Clinical.—For the first ten days or so all the rats on meat diet either lost weight or failed to increase in weight like the control subjects. Subsequently six of the meat-fed animals put on weight to an amount almost equal to that of the control subjects ; in the remaining six animals the final record was considerably short of the figures for the bread-andmilk-fed rats. E.g. in one experiment which lasted six weeks, the three animals on the meat diet gained 14 grammes, 15 grammes, and 41 grammes respectively, as against 62 grammes in the case of the control. All the animals appeared in good health, with the exception of the adult rat, which lost weight markedly and died in three weeks.

Thyroid gland.—Macroscopic changes. In three cases there was a distinct increase in the size and weight of the glands, the glands in two instances weighing just double the weight of the control. In the adult meat-fed rat the gland was distinctly diminished in size. In the remaining eight the general appearance of the glands was normal except in one case, in which the parathyroid glands were double the size of any of the control glands.

Microscopic changes. In ten out of the twelve animals definite histological changes were present, these consisting of: (1) Active proliferation of the epithelium of the vesicles. (2) Congestion of bloodvessels. (3) Mucoid degeneration of the colloid material and of the epithelial cells. In some cases there was also distinct enlargement of the vesicles. The colloid material was diminished in amount. In the adult meat-fed rat the colloid substance had practically disappeared, the general appearance of the gland being one of pronounced atrophic catarrh. The histological changes were most pronounced in the animals which had failed to increase in weight like the control subjects.

Parathyroid glands.—In one out of the twelve animals the parathyroid glands were obviously enlarged, and the microscopical appearances of this gland were abnormal, the epithelial cells being widely separated by large clear spaces, which were apparently areas of mucoid

¹ Chalmers Watson, Journal of Physiology, vol. xxxii., 1904.



FIG. 4.-Great hypertrophy of thyroid and parathyroid glands after prolonged feeding on raw meat. Weight of one parathyroid gland (Nos. 111. and VI.) was .095 and .10 gramme. Weight of one thyroid gland (Nos. III. and VI.) was 1.25 and 1.15 grammes. The average weight of a normal thyroid is .14 gramme.




FIG. 5 .- To show the changes in the osseous system after fourteen months' raw meat-five sections.

Observe-i. The increase in thickness of the bone.

at the same level-

e ۱S s. s.

le a ie n ۱S

ıe 50 ix

er

s.

nt

ls

dee es 10 it, a

in

he he al he te ve dhe

of

he

he

lic

ils raarely id ii. The diminution and obliteration of the marrow cavity, due to the formation of an osteoid tissue, see p. 562.

[Face page 564.



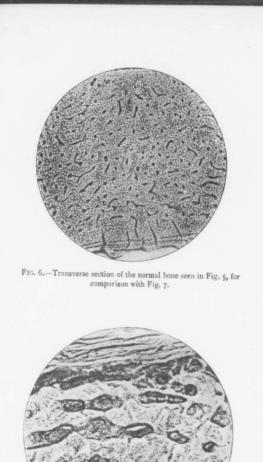


FIG. 7.—Transverse section of the abnormal bone in Fig. 5. Same magnification as in Fig. 6. Unstained.



degeneration. A much less degree of the same change was observed in one of the control glands. The parathyroid glands of the meat-fed adult rat were lost in the process of preparation. In the remaining ten cases the histological appearances were normal.

The general results may be summarised as follow :--

I. The administration of a meat diet to young rats is followed by distinct histological changes in the thyroid gland; this result, although very frequent, is not however a constant one.

 The changes in the glands are most pronounced in the case of those animals which do not gain in weight at the same rate as the normal animal.

3. The parathyroid glands were in the great majority of cases unaffected by the diet.

4. In the case of an adult meat-fed rat, the animal succumbed after three weeks of the diet, the general appearance of the thyroid gland indicating exhaustion of its functions.

IV.—THE INFLUENCE OF AN EXCESSIVE MEAT DIET ON GROWTH AND NUTRITION.¹

In a paper published in 1905 attention was drawn to the increase that had taken place in the consumption of animal food in this country in the past fifty years. It was there pointed out that the amount of meat imported into this country had increased from 3 lbs. per head per annum in 1853 to 50 lbs. per head per annum in 1903-a very remarkable increase. A consideration of these figures suggests the question, What amount of animal protein is requisite for the healthy nutrition of normal subjects? The results of Chittenden's recent researches on the amount of protein requirements in health have clearly shown that in some important respects the teaching of the text-books on diet is erroneous and have shown the necessity of, in the words of a leading writer, reconsidering our conclusions on diet from their foundations. The necessity for such a reinvestigation has further been demonstrated by the results of some preliminary observations on diet, investigated from a new standpoint, published by me in 1904-5, which showed that the administration of an excessive meat diet to normal animals was followed by striking histological changes in the thyroid gland. This evidence of structural change in the thyroid gland under a meat diet indicated the advisability of repeating the experiments on a larger scale. I have during the past year made an extensive series of observations on the influence of a meat diet on (a) the growth and general nutrition, and (b)the structure and functions of the organs of a large number of animals. The present paper deals with the former; it gives an account of the clinical results obtained by feeding rats on an exclusive flesh diet and also some comments on the bearing of these results on some clinical phenomena in the human subject. The diets employed were ox flesh

¹ Chalmers Watson, Lancet, vol. ii., 1906.

and horse-flesh, with bread and milk as the control diet. The chemical composition of these dietaries was determined by Dr Andrew Hunter, assistant in the physiological laboratory of the University of Edinburgh, and is elsewhere given in detail.¹ The essential facts are summarised in the following table :—

		1	Proteid.	Fat.	Carbohydrate.	Salts.
Ox-flesh .			49	46	1+5	2.2
Horse-flesh .			81	14	1.7	2.4
Bread and mil	k .		18	4	73-1	3.9

Bread and milk is the diet in common use for tame rats, and the control diet used in this experiment was found to be admirably adapted for the growth and nutrition of rats of all ages. In connection with the experimental diets it may be mentioned that under certain conditions-e.g. in the neighbourhood of abattoirs-the diet of wild rats is mainly one of flesh food of different kinds. Some control observations were made on the influence of the two dietaries (horse-flesh and bread and milk) on wild rats. The effects of the diet were studied in animals of different ages as follows: (I) on very young rats newly weaned (three weeks old), the controls being taken from the same litter-twenty-five rats with nineteen controls; (2) on young rats, approximately two and a half months old-twenty-two rats with twelve controls; and (3) on full-grown adult rats-fourteen rats with ten controls. In the investigations special attention was directed to the following points : (a) the effects of the diet on the growth and nutrition of the meat-fed animals; (b) the health of their offspring; and (c) the recuperative power of a normal diet in animals which had deteriorated as a result of the meat-feeding.

Ox-flesh .--- I. The effect of an ox-flesh diet on very young rats .---Fourteen young rats from five litters, newly weaned, were placed on an exclusively ox-flesh diet, eleven rats from the same litters being used as controls (bread and skimmed milk diet). Five of the meat-fed animals succumbed within four months, their weights and date of death being indicated on Chart I. The remaining nine animals lived and appeared to thrive, but they gained in weight less than did the controls. Two representative illustrations are given. These show the relative sizes of two male rats of the same litter after being fed for three months on bread and skimmed milk (Fig. 8a) and ox-flesh (Fig. 8b) respectively. The general appearance of these nine ox-flesh-fed subjects was in all respects normal; it was, however, observed that some of them moved about in a less lively manner than did normal animals. This lessened activity was associated with, and apparently dependent upon, changes in the osseous system of a rachitic-like nature which were revealed at the post-mortem examination. In the meat-fed animals (litters four and five) four were females, and although kept with males none of them became pregnant, whereas of the three control females from the same litters all bore litters. These results admit of the following conclusions :-- I. Very young rats, newly weaned, can in the majority of cases live and thrive on an

¹ Journal of Physiology, vol. xxxiv., No. 112.




FIG. 8.—To show the relative size of two male rats of the same litter after being fed for three months on bread and skimmed milk (a) and ox-flesh (b).




FIG. 9.—To show the state of development of the progeny of normally fed (bread and milk) rats (a) in comparison with rats of the same age bred on a flesh diet (b).

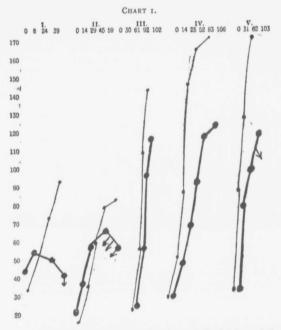
,

[Face page 566.



exclusive ox-flesh diet ; their growth is, however, retarded by this dietary. 2. An ox-flesh diet interferes with the development of pregnancy.

11. The effect of an ox-flesh diet on young rats from two and a half to three months old.—Eight rats of an average weight of 65 grammes and approximately two and a half months old were fed on an exclusively ox-

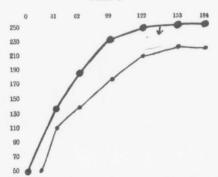


The influence of an ox-flesh dist on very young rats newly weaned. The dark line equals the average weight of the ox-flesh-fed rats. The arrows indicate deaths. The faint line equals the average weight of the control (bread-and-milk-ded) subjects.

flesh diet, four subjects of similar age and weight being used as controls. The meat-fed animals thrived, and were, with one exception, alive and in apparent health after six months of this feeding. They gained in weight more than the controls (see Chart 2). With the exception of four which became inordinarily fat, all the meat-fed subjects appeared to be in a perfect condition throughout the whole period of observation.

Horse-flesh.—1. The influence of a diet of horse-flesh on very young rats.—Eleven animals from five litters were fed on horse-flesh, eight rats from the same litters being used as controls (bread and skimmed milk diet). Eight of the eleven meat-fed animals succumbed after a few weeks' diet; the remaining three died within four months. The control subjects lived and thrived. The weight curve of one meat-fed subject is not included in the chart. These results, which are graphically represented in Chart 3, show that a diet of horse-flesh arrests the growth of, and is speedily fatal to, very young rats.

II.—The influence of horse-flesh on young rats approximately two and a half months old.—Fourteen young rats about two and a half months old were placed on a meat diet, eight control animals of a similar age and weight being fed on bread and skimmed milk. Six of the meat-fed



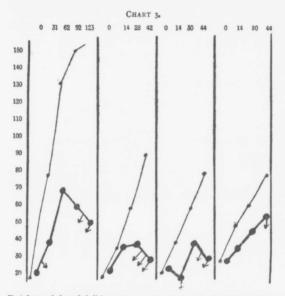


The influence of an ox-flesh diet on young rats, the diet being commenced when the animals were between two and three months old. The dark line equals the average of eight oxflesh-fed rats. The arrow indicates a death. The faint line equals the average of four control (bread-and-mik.fed) subjects.

subjects succumbed on the third day. On the morning of this day the rats appeared to be in their usual health. An hour after feeding one of them was lying on its side apparently unconscious. In a few minutes others were affected. They appeared to be paralysed. They felt cold to the touch, exhibited symptoms of tetany, and speedily became unconscious. Six succumbed within half an hour. Of the remainder some showed similar symptoms, although in a less degree, and they recovered when the diet was changed to bread and skimmed milk. After two days of the normal diet the remaining rats (five males and three females) were again placed on an exclusively horse-flesh diet. Under this regimen they now gained weight as shown in Chart 4. They exhi...ited symptoms

APPENDIX

of deranged nutrition such as accelerated and noisy respiration with tendency to "pot-belly," but these symptoms were in the majority of animals recovered from. The females became pregnant and gave birth to four litters. At the end of the eighth month the animals were alive and in apparent good health, their average weight, however, being below the normal (Chart 4). The results of this observation may be summarised as follows:--I. An exclusive horse-flesh diet was fatal to about




The influence of a horse-flesh diet on very young rats newly weaned. The dark lines equal the average weight of eleven horse-flesh-fed rats. The arrows indicate deaths. The faint lines equal the average weight of elight control (bread-and-milk-fed) subjects.

50 per cent. of young rats two and a half months old, death occurring within a few days, with symptoms of acute toxic poisoning. 2. In the remaining 50 per cent. the animals became accustomed to the diet and appeared to thrive on it, but their growth was permanently stunted, the maximum weight of the horse-flesh-fed being distinctly below the control bread and skimmed-milk-fed subjects. 3. The use of this diet in animals of this age appears not to affect the supervention of pregnancy.

111. The effect of horse-flesh diet on adult rats.-Nine adult rats of an

average weight of 210 grammes were put on an exclusively horse-flesh diet on 27th March. On this diet their weight was well maintained (see Chart 5). Two succumbed in five months, the remainder being then in fair but by no means perfect condition, the most striking abnormality being the rough condition of the skin. In some cases the rate of respiration was increased, this symptom varying in severity from time to time. The general result of this observation shows that the exclusive horseflesh diet maintains the body-weight of adult rats in the majority of cases (seven out of nine); and also that the general nutrition of the flesh-fed animals was below that of the control bread and skimmed-milk-fed subjects.

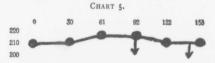


The influence of a horse-flesh diet on young rats, the diet being commenced when the animals were between two and three months old. The dark line equals the average weight of fourteen flesh-fed rats. The arrows indicate deaths. The faint line equals the average weight of eight control (bread-and-milk-fed) subjects.

The effects of a meat diet on pregnancy and lactation.—I have already submitted evidence bearing on this subject. It has been shown that when an ox-flesh diet is commenced at a very early period of life pregnancy does not supervene, as in animals on a normal diet. Some further points of interest are supplied in the following record of one animal which had four litters in 1905. This animal, on a bread and skimmed milk diet, had a litter of nine on 22nd April. This litter lived and thrived. After weaning, the mother was transferred to an exclusively horse-flesh diet. Pregnancy supervened, and a second litter, also of nine.

was born on 13th June. None of the second litter survived longer than two months. The horse-flesh diet was continued, and a third litter, six in number, was born on 30th July. These succumbed within one month. The mother was then transferred to the normal bread and skimmed milk regimen, and while on this diet a fourth litter, eight in number, was born, all of which lived and thrived. In this and other meat-fed subjects it was observed that the mammary glands were less developed than in breadand-milk-fed rats.

The influence of a meat diet on the progeny.—The progeny of meatfed rats are usually poorly developed, and show a high mortality in early life. Some statistics on this point are given. Of ninety-three rats born of meat-fed parents (ox-flesh and horse-flesh), nineteen (20 per cent.) were alive at the end of two months; while of ninety-seven rats born of breadand-milk-fed rats, eighty-two (84 per cent.) were then alive and in apparent health. The state of development of the progeny of bread-andmilk-fed rats (Fig. 94) in comparison with that of meat-fed subjects



The influence of a horse-fiesh diet on adult rats. The dark line represents the average weight of nine adult rats fed for five months on a horse-fiesh diet. The arrows indicate deaths.

(Fig. 9ϕ) is illustrated in Fig. 9, p. 566, for animals six weeks old. The meat-fed animal (Fig. 9ϕ) was puny and ill-developed, with scanty hair and dry skin, a picture of general marasmus. It died two weeks after the photograph was taken. One of the thirteen meat-fed litters (an ox-flesh litter) was a striking exception to the general rule. When two months old this litter, nine in number, appeared to be in perfect health, their average weight and general appearance being quite up to the normal standard. The high mortality in early life of the second generation of meat-fed rats is probably due in great part to the defective power of lactation in the mothers.

he

the

dv

iat

ife

ne

ne


nd

elv

ne,

The recuperative power of a normal diet.—Some observations were made on the recuperative power of a normal diet in animals which had deteriorated in consequence of having been fed for some time on an abnormal dietary. The results in the case of flesh-fed animals were in this instance controlled by comparison with those obtained from animals fed on (a) an exclusively rice diet, and (b) an exclusively porridge (made with milk) diet. Observations were made on animals of both the first and second generation.

A. In the first generation.—After the primary observation on each diet had been in progress for five weeks and the natural course of events in each group had been determined, an average representative of the rice-fed, flesh-fed, and porridge-fed animals was taken and put on a diet of bread and *sweet* milk, the amount of each being unrestricted. This was done on 4th June. At this time the animals showed marked evidence of retarded growth and a considerable degree of respiratory embarrassment. The change of diet was immediately followed by a marked increase in the rate of growth, this being pronounced in all three cases (see Chart 6). The improvement in the general condition of the animals was associated with an improvement in the respirations, which became less frequent, less noisy, and with fewer accompaniments. The subject which was originally fed on rice died after five weeks of the new diet; the other two were alive and in fair health in the middle of October. It has to be noted, however, that their average weight in October was 136 grammes, considerably less than the average of a healthy bread-and-milk-fed subject of the same age. The results of this observation showed



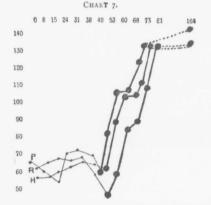
The effects of a bread and *sweet* milk diet on young rats previously fed on an abnormal dietary. The curves represent the weights of three young rats that were fed on porridge, rice, and horse-flesh respectively for five weeks, and were then transferred on the thirty-eighth day to a bread and sweet milk diet.

that the change of diet to bread and sweet milk in all three subjects was followed by a rapid and marked improvement in the general condition and also by a marked improvement in respiration. The recovery from the respiratory embarrassment was, however, not complete. It also showed that the growth of the animals had been permanently stunted by the use of the abnormal diet in early life.

With the object of testing the immediate results observed to follow the change of diet, another animal was taken from each group and was fed on the control diet of bread and skimmed milk. Chart 7 shows the record of weight of these animals for the period of six weeks, during which they were fed on rice, porridge, and horse-flesh diet respectively, and thereafter on the control diet. The condition of the rice-fed subject when removed was such that our experience led us to believe that it

could not live more than, at the outside, one or two days longer on that diet. After the change of diet there was a rapid and immediate improvement in the condition of all three animals. The result was even more striking than in the case of the three animals the diet of which had been changed to bread and sweet milk (see chart). All three animals were alive and in fair condition in the middle of October, their average weight at that time (138 grammes) being, however, below the normal.

B. In the second generation.—The recuperative power in the second generation of meat-fed rats was tested in four animals taken from two litters, other four animals from the same litters being employed as controls. After weaning, the eight were kept on a horse-flesh diet for two weeks; in this period their weight was little more than maintained

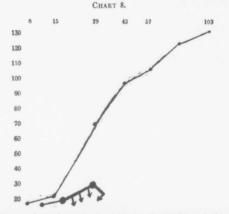


The influence of a bread and skimmed milk diet on young rats previously fed on an abnormal dietary. The curves represent the weight of three young rats that were fed on porridge, rice, and horse-flesh respectively for six weeks, and were then (forty-eighth day) transferred to a bread and skimmed milk diet.

(see Chart 8). Two from each litter were then transferred to a bread and skimmed milk dietary, the remaining four being kept on the horse-flesh diet. All four meat-fed subjects succumbed in two to three weeks, the four transferred rats living and gaining in weight in the striking manner shown on the chart. The later history of these four rats is of great interest. The animals were killed when eight months old, their average weight being 150 grammes. Their health during the later months was very defective, the symptoms manifested being, in order of onset and severity, (a) accelerated and noisy respirations, dry rales being audible a considerable distance from the hutch; and (b) a dry condition of the

skin, with roughness and loss of hair. These clinical features considered alongside of the other facts recorded in this paper point to the general conclusion that the symptoms from which the animals suffered in later life were etiologically related to the use of the defective dietary in very early life. There can, it appears to me, be no reasonable doubt that the symptoms observed were the result of the premature loss of some vital function or functions, and more especially of those concerned in warding off bacterial infection from the respiratory, and probably also the alimentary, tract.

Summary of results.—These experiments prove that the excessive use of a meat diet in rats is attended with the following results: (1) growth



Recuperative power in second generation of meat-fed rats. The faint line equals the average weight of four rate bred on an ox-flesh dist which were transferred to a bread and skimmed milk diet at the age of six weeks. The dark line equals the average weight of four rats from the same litters which were not transferred but were kept on the meat diet.

is retarded; (2) sterility is induced if the diet is commenced in very early life; (3) the power of lactation is diminished; (4) a permanent weakening of the resisting power of the animals is induced by the use of an excessive meat diet in early life, the animals succumbing to disease at an unusually early age; and (5) there is a high death-rate in the offspring of animals fed on an excessive meat diet.

Commentary.—The facts recorded have an interesting bearing on the two questions of physical deterioration and high infantile mortality that are engaging medical attention at the present time. With regard to these conditions there is no doubt that not one but several factors are concerned in their production. There is equally little doubt that among

r

y

e

J

g

e

ie

h

ned

ery

ent

; of

ase

the

the

hat

to

ong

these factors the question of diet occupies a foremost place. The defects in a diet may lie in one of several directions. The food may be of fair nutritive value but insufficient in amount ; on the other hand, it may be of high nutritive value, excessive in amount, and ot a nature which exercises an injurious effect on the organs and tissues. It is important that some light on this subject should be looked for from experimental medicine, and in view of the increasing prevalence of the consumption of animal food in this country it is of special importance to determine the effects on the organism of an excess of animal protein food. The main interest of my experimental results lies in the clear evidence submitted that an excessive meat diet can itself induce in animals-whose dietetic habits are fairly akin to those of man-some of the most prominent symptoms of physical deterioration-viz., defective general physique, deficient power of lactation, diminished fertility, and a high infantile mortality. I believe that these symptoms are, to an important extent, comparable to those prevailing in the human subject at the present time, the symptoms in man having, however, been established in a more gradual manner, their onset being contributed to by the operation of other etiological factors.

Some points of practical importance are brought out in the record. Of these the most noteworthy is the importance of a proper dietary in very early life. My experiments showed that the use of an excessive meat regime in early life induced a serious and permanent weakness of the animals, which, however, remained for a long time latent after the substitution of a physiological dietary. Clinical experience has led me to think that we have here also a close parallel in diseases in the human subject, and more especially in the class of affections commonly included under the terms gout and goutiness. Be that as it may, the experimental results indicate the importance of directing particular attention to the early dietetic history of patients so far as these are obtainable. The necessity for this will be further emphasised by the subsequent records of the structural changes in the organs and tissues observed in the course of these experiments.

V.—THE INFLUENCE OF A MEAT DIET ON THE THYROID GLAND IN THE SECOND GENERATION OF MEAT-FED RATS.¹

In the *Proceedings of the Physiological Society* of 17th December 1904 (pp. 557, 564), the author gave a communication on the influence of a meat diet on the thyroid gland of rats which had been fed on meat for periods varying from six weeks to four months. The present investigation was undertaken to ascertain the effects of the same diet on the thyroid glands in the second generation of meat-fed rats. The thyroid glands of over fifty animals have been examined, with an equal number of controls. The ages of the rats varied from one day to three

¹ Chalmers Watson, Journal of Physiology, vol. xxxiv.

months; thirty of the series were under three weeks old, being unweaned at the time of death.

The histological appearances of the thyroid glands of the meat-fed rats differed from those of the control glands. These differences were, as a rule, of a striking character; in a small minority (eight rats) they were much less pronounced. The main appearances observed were the following:—

I. Great congestion of the gland, with entire absence of colloid, and little or no attempt at vesicle formation, the gland being in an unusually embryonic state. This appearance was only observed in the case of animals which died in a fortnight after birth. Eight animals,

II. An increase in the amount of the colloid, with thinning of the walls of the vesicles from pressure. This appearance was most pronounced in the case of animals whose weight and general nutrition at death was above the average of meat-fed subjects. Ten animals.

III. A diminution or entire absence of colloid with degeneration and shedding of the secreting cells. This condition was specially marked in the case of animals whose general nutrition was obviously defective. Fourteen animals.

IV. Types of glands illustrating a transition between II. and III. were found in ten animals.

The results of this investigation confirm the author's earlier observations in showing that an excessive meat diet induces structural changes in the thyroid gland. They further show that these changes may be present to a striking degree in very young animals (unweaned) which had not directly partaken of a meat regime.

VI.—THE EFFECT OF AN EXCESSIVE MEAT DIET ON THE OSSEOUS SYSTEM OF RATS.¹

Object of the investigation.—To determine what changes, if any, are induced in the osseous system by an excessive meat diet (ox-flesh). Method of observation.—Material employed :

(a) Newly-weaned rats.

(b) Young rats of meat-fed mothers.

(a) Diet of ox-flesh commenced on weaning rats, controls being obtained from equal number of same litter fed on bread and milk. Examinations at varying ages from one month to three months.

(b) Young of meat-fed mothers fed when weaned on meat flesh. Examinations at varying ages from one day to three months. Controls of corresponding age fed on bread and milk.

Nature of changes noted.

Macroscopical-

1. General softness of whole osseous system.

2. Increased vascularity.

¹ A. Dingwall Fordyce, M.D., Journal of Physiology, vol. xxxiv.

- Bread-like prominences at costo-chondral junctions and less frequently on ribs themselves.
- 4. Curvatures of the spine and long bones.

Microscopical-

1

8

1

y

4

đ

e

15

ie

h

re

ıg k.

h.

ils

- Evidences of defective bone development, both intra-cartilaginous and intra-membranous.
- 2. Markedly increased vascularity.
- 3. Changes in the bone-marrow.

VII.—THE INFLUENCE OF AN EXCESSIVE MEAT DIET ON THE DEVELOPMENT AND STRUCTURE OF THE TEETH.¹

The object of this investigation was to ascertain what effects, if any, were produced in the teeth of rats by an excessive meat diet. The material employed was :--

(a) A series of eight animals, which were fed on an exclusive ox-flesh diet for five months, the diet being commenced when the animals were weaned, six controls (bread-and-milk-fed) being examined from the same litters.

 $\langle \delta \rangle$ Three rats, which were fed on an exclusive horse-flesh diet for five and eight months, the diet being commenced when the animals were about two and a half months old.

(c) A series of the second generation of meat-fed rats, thirty in number, with a like number of control subjects, the ages varying from one day to three months.

The methods of investigation were :--

I. A naked-eye examination of the size and general appearance of the teeth.

II. Grinding down the teeth, and submitting to microscopic examination.

III. Comparison of the histological appearance of the decalcified tissues. This applies to the third series.

The general results may be summarised :--

In series (a) and (δ) the enamel and the dentine of the meat-fed subjects are well developed, and, with one exception, show no gross defect Two of the controls show defects similar to the exception noted. An examination of series (c) shows that the general development of the teeth in the meat-fed subjects is perhaps somewhat behind that of the controls.

It is, however, noteworthy that in the oldest animals examined—a litter of three rats—the histological appearances show no indication of retarded

¹ G. W. Watson, L.D.S., and J. H. Gibbs, F.R.C.S.E., *Journal of Physiology*, vol. xxxiv.

20

growth. We are not in a position to express an opinion as to the rate of eruption of the teeth. A striking feature in our observations was the extreme softness of the bones of the jaws in the meat-fed animals, and in view of this alteration in the bones it is of interest to note the relatively normal condition of the teeth.

VIII.—THE INFLUENCE OF AN EXCESSIVE MEAT DIET ON THE SKIN OF RATS.¹

The skin of the progeny of meat-fed rats differs in the majority of cases from that of animals bred on a bread-and-milk diet. In the latter the coats are thick and well nourished, while in the former there is evident coarseness and the hair is thin. In a very small percentage (one litter out of thirteen) the skin of meat-fed rats compared very favourably with that of the controls. The following investigation was under-taken to determine the microscopic appearances of the skin in young animals bred on the two diets. My observations have so far been confined to rats varying in age from one day to three weeks, twenty-eight being bred on bread and milk and thirty-seven on ox-flesh. Described briefly, the alteration in the skin is one of prolongation of the embryonic state in the meat-fed subjects.

The stratum corncum is less compact and more evidently in detachable layers.

The stratum granulosum shows no definite changes.

The stratum Malphigii shows in the normal bread-and-milk-fed rats a gradual condensation and consequent thinning as age advances; in the meat-fed rats the layers remain more or less swollen, the cells showing greater vacuolation and lessened staining capacity.

This cutis vera shows a more cellular structure in all the meat-fed rats.

The hair is distinctly less advanced in development in the meat-fed subjects.

IX,—THE INFLUENCE OF A MEAT DIET ON THE KIDNEYS.

With Histological Report by G. LYON, and a Report on the Nitrogen Excretion by ANDREW HUNTER.²

Attention is here directed to the influence of a meat diet on the structure of the kidneys.

The diets employed were five in number—rice boiled in water, oatmeal porridge made with skimmed milk and water, uncooked horse-flesh, uncooked ox-flesh, and a control diet of bread soaked in skimmed milk. The

¹ Frederick Gardiner, M.D., Journal of Physiology, vol. xxxiv.

² Chalmers Watson, Internationalen Monaisschrift für Anatomie und Physiologie, bd. xxiv., 1907.

chemical composition and heat values of these foods were determined by Dr Andrew Hunter, and are given in a former section, along with the results on weight and growth of the animals. The present communication deals with the influence of a meat diet—horse-flesh and ox-flesh on the kidneys. Four series of observations were made as follows :—

I. On adult rats (seven) fed on a horse-flesh diet for five months. Thirteen controls were employed, seven being porridge-fed and six breadand-milk-fed subjects.

II. On young animals (eight), the diet (horse-flesh or ox-flesh) being begun either when the animals were weaned, or at the age of two to three months.

III. On castrated female rats (five) æt. approximately six months, fed on a horse-flesh diet for four or five months. The controls were eight in number, five being rice-fed and three porridge-fed animals.

IV. On the second generation of meat-fed animals (horse-flesh and ox-flesh). This series comprises thirty-two animals of ages varying from twelve days to three months: it includes thirteen rats which had not been weaned.

The special points to which attention was directed were (a) the weight of the kidneys, and (δ) their minute structure.

(a) The weight of the kidneys.

The weights are given in the form of tables. Each table records the number of animals on the meat and on the control diets, the total weight of the animals at death, their maximum weight during life, the total weight of the kidneys, and the percentage weight of the kidneys calculated from the weight of the animals at death. The duration of the special feeding and the mortality are also stated. As there are difficulties in the way of drawing deductions from the records of animals which had lost much weight during the observation, these are excluded, and attention is directed solely to the kidneys of animals which had not materially lost weight on the meat diet. In experiments I. and II., a certain loss of weight recorded in the case of the meat-fed subjects is balanced by a corresponding loss in the case of the controls.

No. of Animals.	Diet.	Duration.	Mortality.	Maxm. Weight.	Weight at Death.	Weight of Kidneys.	Per- centage.
7	Horse-flesh .	4-6 mos	2	1535	1250	16.45	I·32
7	Porridge	4-6 ,,	I	1812	1505	16.55	I·09
6	Bread and milk	4-6 ,,		1212	1212	12.95	I·06

TABLE I.-Adult Rats.

ate was als, the

ΞT

v of

itter e is tage ourideroung been eight ribed

/onic tach-

l rats s; in owing

at-fed

m the

atmeal sh, un-

vsiologie,

No. of Animals.	Diet.	Duration.	Mortality.	Maxm. Weight.	Weight at Death.	Weight of Kidneys.	Per- centage.
5 5	Horse-flesh Rice	. 4-5 mos. . 4-5 "	4 1	825 772	740 740	9·25 7·40	I • 27 I • 00
3	Porridge	. 4-5 "		470	465	4.55	1.02

TABLE II. - Castrated Female Rats.

TABLE III .- Young Rats.

a. Meat diet commenced when the animals were two to three months old.

No. of Animals,	Diet.	Duration.	Mortality.	Maxm. Weight.	Weight at Death.	Weight of Kidneys.	Per- centage.
3	Horse-flesh .	8 months		525	525	7.15	1.36
I	Bread and milk	6 "		170	170	1.60	0.94
3	Ox-flesh	4 ,,		47 I	471	5.79	I -23
3	Bread and milk	4 11		544	544	4.78	0.88

b. Diet commenced when the animals were weaned, the controls being from the same litter.

No. of Animals,	Diet.	Duration.	Mortality.	Maxm. Weight.	Weight at Death.	Weight of Kidneys.	Per- centage.
I	Ox-flesh	6 months		135	135	2.20	1.63
I	Bread and milk	6 "		160	160	2.00	1.25
1	Ox-flesh	6 ,,		120	120	1.80	1.50
I	Bread and milk	6 "		175	175	2.40	1.37

TABLE IV .- Second Generation of Meat-fed Rats.1

a. One litter of ox-flesh-fed rats act, three months, with an average weight of 68 grammes, the control series being rice-fed subjects whose growth had been arrested by the use of the rice diet, their average weight being 68 grammes.

No. of Animals.	Diet.	Duration.	Mortality.	Maxm. Weight.	Weight at Death.	Weight of Kidneys.	Per- centage.
6	Horse-flesh . (Mixed diet)	3 months	3	412	412	6.67	1.67
4	(no meat)	5 ,,		275	275	3-15	1.14

' In all cases under this table the young were put on meat diet at weaning. The age given denotes age at death,

Weight Weight No. of Animals. Maxm. Per-Diet. Duration. Mortality. at Weight centage. Death. Kidneys Horse-flesh 3 3 months 270 4.64 ī Bread and milk 150 150 1.50 1.00 3 ,, ...

e

ree

ols

ge.

age ose ght

ige.

ung.

 δ . One litter of three horse-flesh-fed rats æt three months, with one control of exactly the same age.

c. One litter of five ox-flesh-fed subjects æt, two months ; the controls in this series were either fed on a bread and whole milk, or on a mixed diet containing a large amount of rice (no meat diet).

No. of Animals.	Diet.	Duration.	Mortality.	Maxm. Weight.	Weight at Death.	Weight of Kidneys.	Per- centage.
56	Ox-flesh	2 months		462	463	6.16	1.33
	Mixed dict .	31 11		700	700	5.60	0.80
5	Do	3 "		388	388	4.65	1.19
4	Bread and milk	21 ,,	***	291	291	3.00	1.03

d. A series of five horse-flesh-fed rats from three litters, their ages varying from five to eight weeks.

No. of Animals.	Diet.	Duration.	Mortality.	Maxm. Weight.	Weight at Death.	Weight of Kidneys.	Per- centage.
5	Horse-flesh	. 5—8 wks.	5	171	144	3.24	2.25

e. A series of thirteen rats (from three meat-fed mothers), that died before they were weaned; with eight controls (one litter).

No. of Animals.	Diet.	Duration.	Mortality.	Maxm. Weight.	Weight at Death.	Weight of Kidneys.	Per- centage.
7	Horse-flesh .	3 weeks	7	75	75	1.01	1.34
5	Ox-flesh	3 11	5	52	52	0.86	1.72
I	Do	3 11	I	IO	IO	0.17	1.70
8	Bread and milk	12 ,,		120	120	I.54	1.28

A perusal of the above tables shows that the percentage weight of the kidneys is decidedly higher in meat-fed animals than in animals on a meat-free diet. A general summary of the results of the four series of observations is presented in Table V. Of fifty-two animals fed on a meat

diet, the total weight was 4666 grammes, the total weight of the kidneys being 63:30 grammes, or 1:40 per cent.; whereas of fifty-five rats on the meat-free diets, with a total weight of 6895 grammes, the total weight of kidneys was 71:67, or 1:03 per cent.

		Flesh Diet.		Control Diets.				
	No. of Animals.	Weight at Death.	Total Weight of Kidneys.	No. of Animals.	Weight at Death.	Weight of Kidneys.		
First	7 5 3	1250 740 525	16.45 9.25 7.15	13 8 1	2717 1205 170	29.50 11.95 1.60		
generation	5332	471 255	5.79 4.00	3 2	544 335	4·78 4·40		
Second generation	6 3 5 5 13	412 270 462 144	6.67 4.64 6.16 3.24	4 1 15	275 150 1379	3·15 1·50 13·25		
l	13	137	2.04	8	120	1.54		
	52	4666	64.39	55	6895	71.67		

TABLE V.-General Summary of Results.

If we further compare the figures for the first and second generation of animals as given in Table VI., we find that the percentage weight of the kidneys in the second generation of meat-fed rats is decidedly higher than in the first generation—the figures being 1-59 grammes against 1-23 grammes per cent. So that the percentage weight of the kidneys in thirty-two animals of the second generation of meat-fed rats was more than 50 per cent. greater than that of twenty-eight controls.

TABLE VI.—Comparison of Weights in First and Second Generation of Meat-fed Animals.

		No. of Animals.	Weight at Death.	Total Weight of Kidneys.	Percentage of Weight.
1st generation	Meat	20	3241	42.64	1.31
2nd ,,	Meat , , .	32	1425	2.275	1.59
	{ Controls (Bread) and milk) }	28	1924	1.944	10-1

In four animals which were fed on an exclusive ox-flesh diet for nine months, the diet being commenced when the animals were about three months old, the result was different from those of the preceding observa-

tions All four animals in this series thrived on the diet, and gained in weight more than the controls. Their general appearance was that of good health, except that they were inordinately fat. One died suddenly after four and a half months of the diet, the remaining three were killed after nine and a half months of special feeding. The kidneys of all four were large, and varied in weight from 2.8 to 3.7 grammes: the average percentage weight being 1-06 grammes, which may be regarded as normal. It has to be noticed, therefore, that in this group the results of the examination of the kidneys are not in conformity with those yielded by the large majority of the experiments here recorded. But it is to be remembered that these animals had put on an unusual amount of fat.

of

of s.

ŧ

tion

nt of

gher

1.23

s in

nore

n of

itage

nine

erva-

Histological Report by Dr G. LYON.

I. In the first series of observations on seven adult rats fed on a horse-flesh diel for free months, the kidneys show very striking histological changes, when compared with the kidneys of the control animals fed on porridge and on bread and milk. These pathological changes conform in type to what is seen in the kidney in general toxic conditions, e.g., septicæmia, diphtheria, acute lobar pneumonia, etc., the chief incidence of the affection being on the cells of the secreting tubules. While the kidneys of this series show uniformity as regards the type of lesion (catarrhal nephritis), they show variations in degree. The majority of the kidneys of this series are examples of a severe type with bacteria present in large numbers.

In the less affected cases, the earliest changes are always found in the ascending limb of Henle's loop, which appears to be the most vulnerable of the secreting tubules. It is noteworthy that in sections where the cells of the convoluted tubules in the cortex may show little change beyond swelling and increased granularity of their cytoplasm accompanied by karyolytic changes, the cells of the ascending limb of Henle may have already undergone an advanced degree of disintegration; a pyknotic condition of the nuclei and subsequent karyorhexis being very striking and constant associated phenomena.

In the kidneys which are more gravely affected, the convoluted tubules in the cortex are affected equally with the ascending limb of Henle, and while some of the convoluted tubules show disintegration of their cells (especially the tubules immediately subjacent to the capsule), in others the change is more of the nature of a coagulation necrosis. The collecting tubules are for the most part normal, but in the more severe cases many of the smaller collecting tubules in the cortex and medulla contain colloid casts, which have been fermed by the fusion of necrosed secreting cells.

The other structures of the kidney are affected to a much less extent than the secreting tubules. The glomerular capillaries show a varying degree of congestion; in the severer cases the capillary walls are the seat of an acute hyaline swelling. The interstitial tissue shows some degree of œdema and congestion of the intertubular capillaries, but no sclerosis.

II. In the second series of observations on five castrated female rats fed on a horse-flesh diet for four or five months, the kidneys of two of the five animals show no differences in structure from those of the control subjects. In the remaining three the kidneys show an early catarrhal nephritis, the lesion being most marked in the ascending limb of Henle's loop. The vessels appear normal, and there is no indication of interstitial change.

III. In the third series of observations on young animals fed on ox-flesh or horse-flesh, the kidneys of the ox-flesh-fed animals are practically normal. In the three rats which were fed on horse-flesh for eight months the appearances are abnormal, the changes being of the same nature as those described in the first series, but much less in degree. In two of this series there are isolated accumulations of cells of the lymphocyte type along the lines of the interlobular vessels.

IV. In the series of observations on the second generation of meatfed animals, the kidneys of the majority show no pathological change. A small minority in this series show changes corresponding to an early catarrhal nephritis. In one litter of three animals (δ , Table IV.) which were killed when three months old, the kidneys present a perfectly normal appearance.

V. In the series of four animals which were fed on ox-flesh for nine months, the diet being commenced when the animals were about three months old, the kidneys appear normal.

The application of Muir's hæmatoxylin-cosin stain to the kidneys of the meat-fed subjects which appeared normal by ordinary staining methods, shows a striking alteration in the granules of the secreting cells. The changes may be briefly described as—

I. An irregular distribution of granules throughout the secreting cells, the granules not being confined to the base of the cell as in normal kidneys. Many granules may also be present in the lumen (see Plate).

2. An alteration in the size and staining affinity of the granules, the granules being much larger in size and taking a deeper stain. The nuclei of the secreting cells are also more deeply stained (see Plate).

In the kidneys which show catarrhal changes the granules are very few in number, or may be absent.

Observations on Nitrogen Excretion by ANDREW HUNTER.

To gain an idea of the conditions of some of the animals as regards nitrogen metabolism, the following experiments were made :---

The adult rats, which for some time had been maintaining nearly the same weight, were isolated in specially constructed cages. These cages allowed of the collection of urine and faces from day to day. (To prevent the loss of urinary nitrogen as ammonia, a few cubic centimetres of dilute sulphuric acid were placed in each receptacle.) The output of N in each case was then determined by submitting all the faces and an aliquot part of the urine to the process of Kjeldahl. The intake was calculated from the total amount of food consumed (from a specially conducted analysis of each diet).

Two of the rats were on ox-flesh (with water *ad libitum*), which had been their exclusive diet for four months previously; one was on the standard diet (bread soaked with skimmed milk). The figures represent the intake and output for a period of four days. The weight of the animal and the total weight of food which it consumed, are also given.

			Ox-f	lesh	Bread and Milk
			А.	В.	C.
Weight of animal .			290 grms.	150 grms.	170 grms.
Food consumed .			77 "	37 "	141
Intake of N			2.286	1.099	1.297
(Fæces			0.129	0.069	0.173
Output of N { Urine		.	2.101	I.000	1.079
Total			2.280	1.159	1.252
Difference			+0.056	-0.060	+0.045

It appears from this table-

he

:ol

tal

e's eron ire for he in lls atge, rlv

tly

of

ng ng Ils,

he

he

:ry

'ds

he

'es

of

an /as lly 1. That all the animals were practically in nitrogenous equilibrium.

2. That the quantity of food taken was such as to render the amount of nitrogen metabolism per unit of body-weight the same, quite irrespective of the nature of the diet provided. Thus, taking the average of intake and output to represent the nitrogen metabolised, we get for each kilogram of body-weight the following figures (for four days) :--

A	7.786	grammes.
В	7.527	>>
С	7.500	**

The result of this behaviour is that in the case (C) of bread and milk, which contains much less protein, 14^T grammes of food had to be consumed, as against 37 grammes by a flesh-fed animal (B) of nearly the same weight.

3. The distribution of excreted N between urine and fæces is, however, materially affected by difference in the diet. On a diet of bread and milk much more of the N appears in the fæces than with flesh-feeding. The urinary N bears to the fæcal N the following proportion in the three cases :—

A B	16.3	Ox-flesh.		
С	6.2	Bread	and	milk.

The bulk of the faces in the animal C was very much greater than in the other two. The same is true of the volume of urine passed. This is seen from the following figures.

	11	D	C
Cubic centimetres of urine	15	II	23
Fæcal pellets (number of)	24	12	52

With a flesh diet, therefore, the urine is more concentrated. This was obvious from its high-coloured appearance, as much as from the relatively small quantity passed. On bread and milk there was much more diuresis, and the urine was notably paler in hue. In no case were any abnormal constituents present. It was noticeable, however, that in the meat-fed animals the urine had a much stronger odour. As regards the faces, they were ill-formed, scanty, and very dark with the meat-fed animals, but pale, bulky, and well formed on bread and milk.

General Conclusions.

I. The prolonged administration of a flesh diet (horse-flesh and oxflesh) to rats is followed by hypertrophy of the kidneys.

II. This hypertrophy is more pronounced in the second generation of meat-fed subjects.

111. The horse-flesh diet induces in the great majority of animals definite histological changes which affect mainly the epithelial structures of the kidney. These changes are similar to those seen in recognised toxic conditions.

IV. Similar changes of a less pronounced type are present in a small proportion of the ox-flesh-fed subjects.

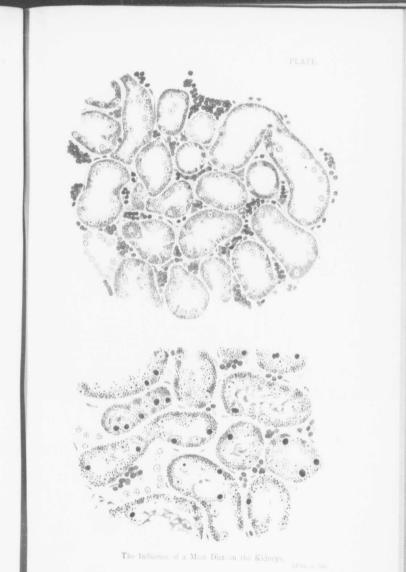
V. In the kidneys of ox-flesh-fed animals which appear histologically normal by ordinary staining methods, the application of Muir's stain reveals a striking alteration in the secretory granules of the renal epithelium.

VI. There is a noteworthy absence of cirrhotic change in the fleshfed animals, both in the first and second generations.

VII. The observations on nitrogen metabolism show that the flesh diet throws a special strain on the functional activity of the kidneys, so far as regards nitrogen excretion.

DESCRIPTION OF PLATE.

- FIG. I.—Kidney of rat fed on a bread and milk diet. Muir's stain. Magnified 400 diameters. Note the size and distribution of the secretory granules in the epithelium of the convoluted tubules. The granules are of uniform size and limited to the deeper part of the cell (compare Fig. 2).
- FIG. 2.—Kidney of rat fed on an ox-flesh diet, Muir's stain. Magnified 400 diameters. The granules are not confined to the deeper part of the secrecting cells as in the bread-and-milk-fed animal (Fig. 1), but are irregularly distributed throughout the cell and are also present in the lumen. The granules are considerably larger than in the control subject. Note also the deeper staining of the nuclei.





X.-EFFECTS OF DIET ON THE DEVELOPMENT AND STRUCTURE OF THE UTERUS.¹

The alarming and persistent decline in the birth-rate is a matter of national interest the importance of which can hardly be overestimated. The purely medical aspect of this question is, however, exceedingly difficult of approach, since social factors and social selfishness have undoubtedly a material influence. During the last generation, however, there has undoubtedly been a marked change in the relative proportions of the constituents of the average man's diet. Can such a change of diet have any influence on the birth-rate?

The following investigation was undertaken to discover what changes, if any, were produced in the development and structure of the uterus by various diets.

The animals employed in the research were rats. The uteri of eightysix animals were examined, both macroscopically and microscopically. The tissue for microscopic examination was removed in all cases from, as nearly as possible, the same area—the junction of the distal and mid thirds of the uterus.

Eight wild rats, in various stages of development, from the immature to the adult animal, were examined in order to form an opinion as to the structure of the uterus in animals living, presumably, under natural conditions.

The remaining animals were divided into five series, namely :---

(a) A series of thirteen animals fed, from weaning, for periods of from nine to fourteen weeks on an exclusively milk diet. In one section of this series plain milk was used; in another, pasteurised milk; in the third, sterilised milk.

 (δ) A series of twenty-seven animals fed for periods of from twentyone days to nine months on bread soaked in milk.

(c) A series of eleven animals fed for periods of from four to fourteen weeks on a rice diet.

(d) A series of five animals fed for varying periods on a diet of porridge or oats.

(e) A series of twenty-two animals fed for periods of from twenty days to eight months on a raw-meat diet.

In the cases of the raw-meat and rice diets, some animals were put on the diet as soon as weaned, others after they had reached various stages of development.

The uterus of the adult wild rat is lined by columnar epithelium. There are glands lined by epithelium which varies from low cubical to columnar in type. The mucous coat is bounded externally by a muscular coat. In the mucous layer three varieties of cells are found :--

I. A cell with a large round or oval, relatively faintly-staining nucleus. This appears to be a young connective tissue type of cell.

2. A cell with a small, round, darkly-staining nucleus, comparable to a lymphoid cell.

¹ Malcolm Campbell, F.R.C.S., British Medical Journal, vol. i., 1907.

3. A cell with an elongated, very darkly-staining nucleus, similar to cells got in fibrous tissue.

In the wild rat the large cells are most numerous. In the wild rat the cells of the other types are few in number, and are chiefly found in the part of the mucosa near the muscular coat.

From the examination of this series of eighty-six animals it is evident that in animals of the same age and approximately of the same weight, living under similar conditions, the uteri may vary within a limited range in size and development. The muscular coat is relatively uniform. The mucosa shows the greatest variations. While in most cases the epithelium lining the cavity is columnar, in some it is cubical; there are also found marked variations as to the position of the nucleus and its staining reactions.

The animals fed on milk and bread soaked in milk approximate most nearly to the type of structure got in the wild rat. In the other groups, fed on what we may term "abnormal diets"—namely, rice, porridge, oats or raw meat—there is found a relatively constant departure from the normal. The type of change is common to all abnormal diets; its severity varies.

The severity of the changes induced are found to be in proportion to the ages of the animals at the time when the abnormal diet was begun. The changes are most marked in the animals put on the diet at weaning ; they are less marked the more mature the animal at the time of the commencement of the abnormal diet. In a fully-developed animal, any abnormal diet may fail to materially change either the size or structure of the uterus.


In regard to the development of the uterus, an abnormal diet appears to arrest the growth of the uterus. This arrest of development is most marked in animals fed from weaning on ox-flesh, but is also very well seen in animals fed on rice or on porridge or oats.

In regard to structure, all the abnormal diets led to a diminution of the number of the large connective-tissue type of cells, and a relative increase in the small cells. This change, which may be described as a fibrosis, was most marked in animals fed from weaning on an ox-flesh diet for periods of from four to five months; in this group of animals none became pregnant, while controls from the same litters, fed on bread and milk, all had young.

From these observations it seems justifiable to state :--

I. The use of a non-physiological diet—for example, exclusive flesh, rice, or porridge—induces in the great majority of cases a modification in the structure of the uterine mucous membrane. This modification consists in a diminution in the number of the large connective tissue type of cells, which appear to be important constituents in a physiologically active mucosa.

2. The structural change is most profound in animals fed from weaning on an exclusively ox-flesh diet. In such animals the development of the uterus is also most interfered with.



[Face page 588.



LONDON, ONT.

APPENDIX

3. The structural change in two is associated with sterility. Chalmers Watson, to whom I am indebted for much of the material used in this investigation, pointed out that a meat diet, if begun at weaning, almost invariably led to sterility. The present investigation shows that the sterility is probably due to the structural and developmental abnormalities in the uterus induced by the abnormal diet. It has been shown that the consumption of meat per head in this country is to-day almost seventeen times as great as it was in 1850. During the same period the fall in the birth-rate has been most marked.

While it would be unwarrantable to attempt to found any theories in regard to the falling birth-rate on the results of this limited experiment, yet, when we add to the above facts the further consideration that the diminished birth-rate is most marked in the better-off classes of society that is, among the very classes whose means permit of an unrestricted use of the more expensive meat diet—it is evident that the food factor is one which is at least worthy of consideration in dealing with the great question of the falling birth-rate.

XI.—THE INFLUENCE OF AN EXCESSIVE MEAT DIET ON THE MALE REPRODUCTIVE ORGANS.¹

(a) A series of eight rats which were first on an exclusive ox-flesh diet for periods ranging from two to six months, the diet being commenced when the animals were weaned; eight rats from the same litters were employed as control—bread-and-milk-fed—subjects. (The female rats, which were kept in the same hutches as the meat-fed males, were sterile, whereas all the controls bore young.)

(b) Four rats fed on an exclusive ox-flesh diet for periods ranging from five to nine months, the diet being commenced when the animals were about two and a half months old, with eight controls.

(c) Five adult rats fed on an exclusive horse-flesh diet for five months.

In series (a) the reproductive organs were much less developed in the meat-fed subjects than in the controls. The defective development is most pronounced in the seminal vesicles and prostate gland (see Fig. to).

In series (δ) and (c) the testicles, prostate gland, and seminal vesicles are slightly less than in the control animals.

These results show that an excessive meat diet interferes with the development of the male reproductive organs, and that this arrest of development is most pronounced in the case of animals fed on a meat diet since weaning.

¹ C. B. Paul, F.R.C.S., Journal of Physiology, vol. xxxiv.

XII.—THE INFLUENCE OF AN EXCESSIVE MEAT DIET ON THE OSSEOUS SYSTEM.¹

The clinical results obtained in an experimental investigation on the influence of an excessive meat diet on the growth and nutrition of rats are described on p. 565. It was there shown that the progeny of meat-fed rats are usually poorly developed, and show a high mortality in early life. The present chapter comprises an account of the naked-eye and microscopic appearances observed in the osseous system of these meat-fed subjects. The material employed consisted in the young of mothers fed for some weeks or months prior to pregnancy, and during pregnancy and lactation, on a diet of ox-flesh, the animals, after weaning, being continued on the meat regime, an equal number of controls being taken from the young of rats fed on an exclusively bread and skim milk diet. Both diets were given in unrestricted amount, and with the meat diet water was given ad libitum. Over a hundred meat-fed rats were utilised for the investigations, their ages ranging from one day to three months, the majority being under three weeks old at the time of death. A record was made of the naked-eye appearances of the skeleton, special attention being directed to the consistence as well as to the general appearance of the long bones, ribs, and flat bones. The tissues were fixed in formalin (5 per cent.), decalcified in weak nitric acid solution, and stained in the ordinary manner with hæmatoxylin and eosin. Sections were made through the anterior part of the cranium so as to demonstrate the conditions present in the frontal, malar, and maxillary bones, while, in the case of rats æt, one day, three weeks, and two months respectively, sections were also made of the tibia, humerus, and ribs. Similarly prepared sections from control animals were, for comparison, mounted on the same slide.

Macroscopic Appearances.

The macroscopic conditions noted in the bones of the meat-fed rats vary according to the age of the animals, but show throughout, in a more or less marked degree, the same general characteristics. The most striking feature is the marked general softness of the whole osseous system, this condition being present in every meat-fed subject. The long bones of the flesh-fed rats are distinctly softer and more pliable than those of the bread-and-milk-fed animals ; a similar condition is observed in the ribs, short bones, and cranial bones of the meat-fed rats. This soft condition is present in the bones at birth, and becomes accentuated as age advances. A second striking appearance in the meat-fed animals is the darker colour of the long bones, more especially of the ribs, this being due to increased vascularity. This condition is present, in a greater or less degree, in all the meat-fed subjects which died or were killed after the second week of life. In some cases nothing further was observed in the bones of the flesh-fed rats killed even as late as three months after birth, but in the majority of cases a third feature shows

¹ Chalmers Watson, Lancet, vol. ii., 1906.




FIG. 12.—From a vertical section of the Cranium of a Rat æt, three months, fed on ox-flesh.

Note the imperfect development of the frontal bone and the increase in the size of the medullary cavity. The mucous membrane of the nose is in a state of catarrh. (7, Fig. 13.



FIG. 13.—From a vertical section of the Cranium of a Rat set, three months, fed on bread and milk. Note the well-developed frontal bone. [Free page 590.]



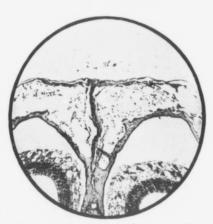



FIG. 14,—From a vertical section of the Cranium of a Rat æt. three weeks, unweaned. Mother fed on an ox-flesh diet. For comparison with Fig. 15. (× 75.)

Note the imperfect development of the frontal bone and increase in the size of the medullary cavity.



FIG. 15.—From a vertical section of the Cranium of a Rat zet, three weeks, unweaned. Mother fed on a bread-and-milk diet. The photograph shows the frontal bone, and the upper part of the nasal septum and nasal cavities. (× 75.)

Note the normal state of development of the frontal bone. Cf. Fig. 14.



itself. During the second month various curvatures of the spine and long bones occur. These consist in marked scoliosis and lordosis, with bending of the ribs at their angles, while curving of the bones of the limbs is present in a less degree. This condition of the bones is usually associated with an enlargement of the costo-chondral junction. In a small percentage of cases (about 15 per cent.) an additional feature is the presence of small white nodules in the bony ribs, these nodules standing out as pale bead-like prominences in the substance of the dark bone of the rib. On section these nodules are composed chiefly of cartilage (see Fig. 18). In the more pronounced cases the skeletal changes generally are similar to those seen in advanced cases of rickets in the human subject. Microscopically, however, this similarity is not borne out,

Microscopic Appearances.

Owing to the uniformity of the bony changes throughout the whole series of meat-fed animals, it was unnecessary to make a histological examination of each subject. Sections were accordingly made from forty out of the hundred meat-fed rats and from an equal number of control bread-and-milk-fed animals. In this examination special attention was directed to the following points:---

- (a) Long bones.—The state of their development, by intra-membranous and intra-cartilaginous ossification.
- (b) The histological appearances of the cranial bones.
- (c) Ribs.—The minute structure of the nodules present in the bony ribs.

(a) Long Bones.—The ossification of the long bones of meat-fed rats is delayed and imperfect, the defect involving both the endochondral and periosteal bone formation. The epiphyses are for the most part normal; in some instances there is a slight irregularity in the size and arrangement of the cartilage cells at the bone-forming margin. The minute structure of the epiphyses of the long bones may be normal, even in animals in which pronounced rachitic-like changes are present in the skeleton. The bone-marrow of the meat-fed rats æt, six weeks and onwards shows, in some subjects, a great excess of fat.

(b) Cranial bones.—In the meat-fed rats, ossification, both intramembranous and intra-cartilaginous, is less advanced than in the control animals, the bony trabeculae in the former being less numerous and enclosing a marrow excessively rich in red blood-corpuscles (see Fig. 12, and compare Fig. 13). While intra-membranous and intra-cartilaginous ossification are both affected, the defect is in some cases more pronounced in the periosteal bone-formation.

There is a striking difference in the degree of development of the frontal, malar, and maxillary bones in the bones of the meat-fed animals at birth, the contrast becoming accentuated as age advances. The bones of the jaws in the meat-fed subjects are of a different shape from the controls, the former being wider and more square-shaped. This condition is associated with an extreme thinness of the bones and a great increase in the number of cells—red blood-corpuscles and leucocytes—in the medullary cavity in the meat-fed rats (see Figs. 12 and 13). In a very few animals æt, three weeks, the difference between the development of the bones in meat-fed and bread-and-milk-fed animals is very slight. The average state of bone development in the two series is further illustrated in Figs. 14 and 15 for animals æt, three weeks. The bony trabeculæ in the meat-fed rats are extremely thin, and the medullary spaces show a great increase in the number of thin-walled vessels, which are distended with red blood-corpuscles. This increase in the number of red blood-corpuscles in the medulla of meat-fed rats is, in the great majority of subjects, a very striking feature (see Figs. 16 and 17).

(c) The structure of the white nodules in the bony ribs.—These nodules present a striking histological picture. They are composed mainly of cartilage cells, which are derived from the periosteum; at the periphery of these nodules the nodules are undergoing transformation into bones (see Fig. 18). It is of interest to note that I have recently observed a similar histological appearance in the bones of an infant et. fifteen months, whose mother—a tuberculous subject—was fed during gestation, and for some time prior to it, on a diet containing a great excess of meat (see Fig. 19).

The results show that the bones of animals fed on an excessive meat diet present an appearance of delayed and imperfect ossification, with increased vascularity and an increase in the number of red bloodcorpuscles. Associated with this there is in a number of cases the presence in the bony ribs of nodules of cartilage, developed from the periosteum, with direct transformation of these cartilage cells into bone. It is noteworthy that, while the naked-eye appearances of the skeleton may closely simulate those present in advanced cases of rickets in the human subject, the microscopic appearances in the epiphyseal lines of the long bones are quiet distinct from those present in that disease. The chief object of this paper has been to describe the naked-eve and microscopic appearances of the osseous system in young animals-omnivorous feeders-which are fed on a diet containing an excessive amount of meat. The full consideration of how far the facts observed admit any deductions applicable to disease in the human subject is beyond the scope of the present work. I may here, however, refer in some detail to what, so far as I am aware, is a unique record of disease in an infant, in which the facts prove that the results of the present investigation have a real and practical value for the practitioner. The essential facts of this case are as follows :---

The mother of the patient had pulmonary tuberculosis, and made a satisfactory recovery under prolonged treatment along modern lines, one feature of the treatment being the daily administration of a large amount of nearly raw meat. The patient married and continued to take an excessive meat diet. A child was born after eighteen months, and, in view of the family history, was artificially reared under the best



it n

yf : reeli

,

FIG. 17.—The Marrow of a Rat æt. three weeks, unweaned. Mother fed on a bread-and-milk diet. (× 200.) Note the lucoblastic type of marrow, the white blood-corpuscles being in excess of the red blood-corpuscles. *CJ*, Fig. 16.

[Face page 592.







FIG. 18.—Longitudinal section of the Bony Rib of a Meat-fed Rat (second generation), set, two months, the section taken through one of the nodules described in the text. (\times 50.)

Note the area of cartilage cells in the bone. Cf. Fig. 19.



FIG. 19.—Longitudinal section of the Shaft of the Radius of an Infant æt, sixteen months, whose mother was fed on an excessive meat diet. (× 90.) Note the area of cartilage cells in the bone. C/. Fig. 18.

[Face page 592.



hygienic and general conditions. The infant thrived fairly well until a year old, when there was some trouble with delayed dentition, for which the advice of the family practitioner was sought. As the application of simple remedies proved unavailing, and the child became anæmic and further out of condition, a second opinion was obtained. The chief alteration in the treatment was the administration of raw-meat juice. which was continued for six weeks. Under this regime the condition of the child steadily deteriorated, the anæmia becoming more pronounced and being associated with marked physical and mental lethargy, fretfulness on movement, and a few purpuric and petechial spots : there were no other symptoms or physical signs of note. The child was then seen by a distinguished pædiatric physician. After repeated examination of the case, which was admittedly puzzling, and examination of the blood. etc., the opinion was arrived at that the case was probably one of latent tuberculosis, probably located in the mediastinum. At this juncture I had the opportunity of seeing the patient in a non-professional capacity. and as the clinical appearances vividly recalled a clinical picture which I had frequently observed in very young rats, I formed the opinion that the state of profound anæmia and physical and mental lethargy was dependent on an exhaustion of the functions of the bone-marrow, thyroid gland, and other structures, consequent on the excessive meat consumption by the mother. The child died in a few days. At the postmortem examination no trace of tuberculosis was found, nor other recognised cause of marked anæmia in children. A partial post-mortem examination only was allowed, and was conducted by the consultant who had charge of the case, and who kindly gave me pieces of tissue for histological examination. The long bones were unduly soft in consistence, and it is of special interest to note that the histological appearances of the radius of this child (see Fig. 10) are identical in their essential features with those which were present in the ribs of the rats.

These facts seem to indicate that the results obtained in my experimental investigation here recorded are capable of application to disease in the human subject. The importance of recognising this, both from the point of view of diagnosis and treatment, will be obvious. I desire to draw special attention to the view which is suggested by the record of facts described—viz., that in diseased conditions in early infancy attention should be directed to the dietetic conditions of the parents prior to and during gestation; and, further, that the symptoms should be critically analysed in the light of facts obtained from experimental observations on diet carried out in lower animals. I have pleasure in expressing my indebtedness to Dr A. Dingwall Fordyce for much assistance in this investigation.

XIII.—THE EFFECTS OF A MEAT DIET ON ANIMALS AND ON THEIR PROGENY.¹

In introducing his subject the author pointed out that the following facts suggested the research :- First, that in the course of an experimental investigation on gout in fowls the use of an excessive meat diet had induced a striking hypertrophy of the thyroid and parathyroid glands; and, further, that these changes were not present in the glands of one fowl, similarly fed, which was proved to be tuberculous at the postmortem examination. Secondly, the correlation of these facts in the mind of the author with a well-recognised clinical fact in the dietetic treatment of two diseases-gout and tuberculosis-an excessive meat diet being injurious in the former and beneficial in the latter disease. This indicated that the tissues of a gouty subject reacted to a meat diet in a manner different from the tissues of a tuberculous subject, and suggested that an experimental investigation might yield facts which would elucidate the nature of both of these reactions. Thirdly, the present unsatisfactory state of our knowledge of the dietetic treatment of chronic diseases was cited as an additional reason for experimental observations carried out on lower animals. It was probably not too much to say that in the treatment of many diseases in which meat was restricted in amount, no more scientific explanation could be advanced than was involved in the vague and general statement that meat was a "stimulating" food. One object of this research was to ascertain so far as possible, from observations on lower animals, which, if any, organs were "stimulated" by an excessive meat diet. An additional reason for an investigation of this kind was to be found in the view, held by not a few medical men, that there was an important etiological relationship between the increased consumption of animal food-from 3 lbs. per head per annum to over 50 lbs. per head per annum in the past fifty yearsand the increasing incidence of certain diseases. The investigation, which was still in progress, was being carried out in the Physiological Laboratory of the University of Edinburgh, and in its conduct the author had secured the co-operation of a number of investigators to whose work reference was made. Some results had already been published, either in the form of preliminary communications or of completed papers : after a reference to the work already published, he recorded in detail the influence of an excessive meat diet on the thyroid gland. Rats were employed as the subjects of experiment, and the observations were extended to more than one generation. Bread and milk was given as a control diet, this being the food in routine use in the laboratory prior to the special diet investigation. A bread-and-milk diet was regarded as a physiological one for tame rats, since, under its use, the young grew rapidly, the young and adults alike appeared to be in perfect health, and the rate of production was very great. The influence of an excessive meat diet on the growth and nutrition of rats of different ages having been fully described in a former paper, little attention was

¹ Paper read by Chalmers Watson before the Pathological Society of London, Lancet, vol. ii., 1906. LONDON, ONT. APPENDIX

directed to this point beyond describing and illustrating so far as possible the following three points : -(a) The retardation of growth induced by the use of a meat diet when begun in very early life ; (b) the prejudicial effects of a meat regime on the reproductive powers; and (c) the high mortality in early life in the second generation of meat-fed subjects. In considering the histological appearances observed in the tissues of meatfed animals, it was important to bear in mind that in many of the animals there was no external indication of disturbed nutrition. Dealing first with the reproductive system, it was demonstrated from the results obtained by Dr C. B. Paul that a meat diet markedly arrested the growth of the male reproductive organs when the faulty feeding was begun when the animals were weaned (p. 589). Attention was then directed to the observations of Dr B. P. Watson, who had extended and amplified the author's original observations on the effect of the diet on fertility and lactation. Dr B. P. Watson's observations proved-(1) that a meat diet was decidedly prejudicial to the occurrence of pregnancy when the diet was begun when the animals were from two to four months old ; and (2) that, when they had young, they were less able to suckle them, owing to the smaller development of mammary tissue (p. 608). The results of Dr Malcolm Campbell's observations on the minute structure of the uterus were then alluded to and demonstrated. That author had shown that the use of an excessive meat diet in very young animals induced alterations in the minute structure of the uterine mucous membrane of the nature of a fibrosis. This change was, however, not peculiar to a meat diet, but was also observed in animals fed on other unphysiological diets, such as rice or porridge (p. 587). The effects of a meat diet on the osseous system of the progeny of meat-fed rats were then considered. The bones were unduly soft and very vascular : many subjects showed marked curving of the bones with curvature of the spine; in about 15 per cent. of the series there were small whitish nodules in the bony parts of the Microscopically there was imperfect bone formation with great ribs. increase in the size of the medullary cavity, especially in the cranial bones, with proliferation of the marrow cells (p. 590). The occurrence of similar changes in the bones of an infant, aged sixteen months, suffering from an obscure disease, whose mother was tuberculous and had been treated for a prolonged period prior to and during gestation with a diet containing a great excess of meat, was then referred to. Mention was made of the results of the investigations of Mr G. W. Watson, L.D.S., and Mr J. H. Gibbs, who found that, notwithstanding the very imperfect state of development of the cranial bones, the teeth showed no noteworthy histological change (p. 577). Reference was then made to the observations of the author in conjunction with Dr G. Lyon, which were not yet published, and which showed that there was a hypertrophy of the kidneys in meat-fed animals, and also that a meat diet threw a marked strain on the secreting cells of the kidney, this being indicated by the alteration in the size and arrangement of the granules of the cells, as revealed by special staining methods (p. 578). With regard to the thyroid gland, reference was made to a preliminary com-

munication published by him in the Proceedings of the Physiological Society in 1904, in which it was shown that the use of a meat diet in young rats induced, as a rule, distinct histological changes in the thyroid gland (ten out of twelve subjects). In the past two years these observations had been extended, and particular attention had been devoted to the histological appearances of the gland in the progeny of rats that had been fed on a meat diet. Attention had also been directed to the appearances of the gland during lactation and to its normal structure as seen in wild rats. The glands of sixty-five animals-second generation of meat-fed rats-were examined, with fifty control bread-and-milk-fed subjects. The ages varied from one day to three months, thirty-five of the series being under three weeks old and unweaned at the time of death. The majority of the meat-fed rats died ; the others were killed. As an additional control for the animals which succumbed, a series of sixteen young animals of similar age, which died as a result of feeding on other unphysiological diets (rice and porridge), where employed. The histological appearances of the thyroid gland of the meat-fed rats differed from those of the controls. In ten out of the sixty-five the histological changes were slight and did not exceed those occasionally present in bread-and-milk-fed animals. The remainder showed marked changes, which could be classified in the following three groups :-- I. Great congestion of the gland with absence of colloid and little or no attempt at vesicle formation, the gland being in an embryonic state. This appearance was only observed in animals which died in the first few weeks ; it was observed in twelve of the series. 2. An increase in the amount of the colloid, far in excess of that obtaining in bread-and-milk-fed subjects, with thinning of the walls of the vesicles from pressure. This appearance was most pronounced in animals which had apparently adapted themselves to the diet, and whose weight and general nutrition were above the average of meat-fed subjects. This appearance was present in eighteen of the series. 3. A diminution or entire absence of colloid with the degeneration and shedding of the secreting cells. This condition was specially marked in animals the general nutrition of which was obviously defective. The majority of these animals died. This series included twenty-six animals. The result of this investigation confirmed the author's earlier observations in showing that an excessive meat diet induces structural changes in the thyroid gland. The appearances proved, to his satisfaction, that a meat diet at first stimulated and later exhausted the functional activity of the gland. Special attention was directed to the modification in structure acquired by the young of the animals fed on an excessive meat diet. The opinion was expressed that conditions comparable to those described would be found if looked for in thyroid glands of children, and that many symptoms of disease in young children were associated with, and dependent on, an impaired functional activity of the thyroid gland which the child had "inherited" from his parents. Some evidence in support of this view was advanced in the form of a section of the thyroid gland of the infant, aged sixteen months, previously referred to, whose mother

al

in

a-

to

ad

ie

as

n

ed

of

d.

of

on

ed al

in s,

n-

at

r-

it

of

s,

r-

re

h

is

n

ın

d.

st

d

n

e

1y

d

h

rt

er

had been fed on an excessive meat diet. In this gland the intervesicular glandular tissue was much less in amount than in the glands of infants of the same age which were apparently normal, the general microscopic appearances of the gland vividly recalling the picture in some of the importance of the main facts which the investigation had elicited -viz, (1) that an excessive meat diet modifies the structure and function of some important organs, notably the reproductive glands, thyroid gland, and kidney; and (2) that some of these modifications were acquired by the offspring, in which they were present in an accentuated degree, and were in them associated with an increased susceptibility to disease. His clinical experience led him to the view that there was at the present time in this country an increased susceptibility to disease, which was the result in great part of changes in the issociation.

XIV .- THE INFLUENCE OF DIET ON THE LIVER.1

Two series of observations have been made. One experiment consisted in feeding a large number of rats on an exclusive ox-flesh diet, this being essentially a mixed diet of protein and fats. In this experiment it was observed that the percentage weight of the liver in meat-fed rats was, as a rule, considerably greater than in the control bread-and-milk-fed subjects, the difference being such as could not readily be explained by mere variation in the blood-supply of the organ. An objection may be raised that the use of an exclusive flesh diet is too unnatural a regime to allow any deductions to be drawn which can be applied to conditions obtaining in man. To meet this objection attention is therefore more particularly directed to the detailed results of a second series of observations, which consisted in comparing the percentage weight of liver tissue in wild rats living, it is assumed, on a highly nitrogenous dietary with those of an equal series of animals obtained chiefly from the same source which were fed on a diet of bread and milk in fixed proportions-a diet which contained a much smaller proportion of nitrogenous food. This diet of bread and milk is one which has been proved to be well adapted for the growth, general health, and fertility of the ordinary tame rat.

Details of the Experiment.

Young rats.—A series of nineteen young wild rats were caught in the basement of a large hotel. It may, I think, safely be assumed that the diet of these animals was a mixed one, containing a considerable amount of nitrogenous foodstuffs. The coats of many of the animals were unusually rough and dry, but otherwise the animals appeared to be in good health. Nine of the rats, of weight ranging from 72 to 150 grammes, were at once killed, ordinary coal-gas being employed as the lethal agent;

¹ Chalmers Watson, Lancel, vol. ii., 1907.

the remaining ten were fed in the laboratory for ten weeks on the ordinary laboratory diet of bread and milk, and were then killed in the same manner. The livers were weighed out of a 5 per cent. formalin solution, the excess of fluid having previously been removed. Table I. gives the record of the weights of the animals and the percentage weight of the liver in the two series.

SERIES 1.—Young Wild Rats Killed on Receipt.		SERIES 2.—Young Wild Rats Killed after Ten Weeks' Bread and Meat Diet.				
Weight of Animal in Grammes.	Percentage Weight of Liver.	Weight of Animal in Grammes.	Percentage Weight of Liver.			
72	5.6	110	3.6			
72	6.9	120	3.5			
75 95 96 106 130 142	5+5 6+5 6+7 6+6 6+0 5+3	120 125 130	5•0 4•7 2•9 6•0 3•9 3•2			
				132		
				142		
		150				
		150		5.2	150	4.0
					170	3.7
Average	6.0	Average	4.0			

ТΑ		

The figures show that the average percentage weight of the livers of the nine rats which were killed on receipt and which are assumed to have lived on a mixed diet containing much nitrogenous food was 6-0, whereas that of ten rats obtained from the same source and at the same time, which were subsequently fed for ten weeks on a bread-and-milk diet, was 4-0 grammes.

Fully grown animals.—Thirty fully grown rats were obtained from a number of sources, the source in each instance being given in Table II. As in the case of the younger rats, it was noted that the coats of many of the animals were rough and dry, but otherwise the animals appeared in good health. Fourteen of these were at once killed, the remaining sixteen were fed in the laboratory for periods ranging from nine to eleven weeks. The weights of the animals and the percentage weight of the liver in the two series are given in Table II.

The figures in Table II. show that the average percentage weight of the livers of fourteen adult rats which were killed on receipt was 5:27 grammes, whereas that of sixteen rats obtained from similar sources and at the same time, which were subsequently fed on a diet of bread and milk for periods ranging from nine to eleven weeks, was 3:87 grammes, which represents a striking difference. There are two points in Table II., Series 4, which call for comment. The weights of the laboratory-fed rats show a striking uniformity in the series, the range of variation being

a small one. On the other hand, the figures in Table II., Series 3, show that two animals form a striking exception to the general rule in this series, the average percentage weight of the liver in these two rats being actually less than in any of the bread-and-milk-fed subjects. It is noteworthy that these two animals came from a bird shop, which renders it

SERIES 3.—Full-grown Wild Rats Killed on Receipt.		SERIES 4.—Full-grown Wild Rats after Feeding on Bread and Milk from Nine to Eleven Weeks.			
Weight of Animal in Grammes.	Percentage Weight of Liver.	Source.	Weight of Animal in Grammes.	Percentage Weight of Liver.	Source.
190	6.15	Sewer.	162	3.93	
190	6.94		170	3.76	
200	6.15		180	3.83	All from
207	6.13		190	3.57	
220	5.23	Canal bank.	200	3.90	hotel
237	5.57	Sewer.	205	3.80	
240	4.97	**	225	4.04	basement
242			237	4.38	
260	5.88	Hotel basement.	260	4.30	or
260	4.05		270	3.55	
270	3.25	Bird shop.	275	3.78	canal bank.
305	5-17	Hotel basement.	290	3.75	
342	5.11	Canal bank.	300	4.00	
370	2.78	Bird shop.	320	4.31	
Average .	5.27		Average .	3.87	

TABLE II.

probable that their diet consisted mainly of grain foods. (It was also observed that in these two animals the histological appearances of the thyroid gland were markedly different from the others in this series.) This result, then, confirms that obtained in the case of young rats given in Table I., and, assuming the correctness of the statement that the diet of the animals in their natural state contained a considerable amount of nitrogenous food, the facts indicate that the livers of adult rats which are fed on a diet containing much nitrogenous food have a considerably higher percentage weight than those of animals fed on a diet containing a smaller amount of nitrogen.

In arriving at this conclusion I am aware of the importance of having regard to the possible operation of factors other than the highly nitrogenous diet in inducing the greater amount of liver tissue present in wild rats which were killed on receipt. Of these the two chief are, I believe, (1) muscular exercise, and (2) the admixture of foodstuffs. That the first is a factor of importance is rendered improbable by the fact of the low percentage weight of the liver in the two rats in Table II., Series 3, which were caught in the bird shop and killed on receipt. With regard to the second, I think it probable that the amount of fat and carbohydrates

ingested in the mixed diet is a factor of very considerable importance, but in the circumstances it is not possible, nor is it necessary, to dissociate these from the more important nitrogenous foodstuffs. While keeping in view, therefore, the possibility that other factors, both in the diet and in the animal's environment, may require to be considered, I believe that the difference in the amount of liver tissue present in the two series of animals is chiefly dependent on the relative proportions of nitrogenous foodstuffs in the dietary, and we have in these results a confirmation of those referred to in an earlier part of my paper as to the influence of an excessive meat diet on the liver.

It must not be supposed that I am assuming that the larger percentage weight of the liver tissue in the wild rats killed on receipt is to be regarded as pathological. No such assumption is made. The alternative view, that the smaller percentage weight of liver tissue in the breadand-milk-fed animals is pathological, may appear to some as the more probable one. But this assumption would be equally unwarranted. Indeed, since it was a noteworthy feature in the experiment that within a week or two of the onset of bread-and-milk feeding, the coats of the rats invariably lost the rough, dry aspect referred to in the text and became smooth and sleek, the balance of clinical evidence is in favour of the bread-and-milk regime. But it is not essential to elaborate a comparison. The one important fact to which attention is directed is the evidence that the liver is modified by diet, and, in particular, that a mixed diet which contains a large amount of nitrogenous food throws a greater strain on the liver than a diet, given in unrestricted amount, in which the nitrogenous elements are in smaller proportion.

XV.—A NOTE ON THE MINUTE STRUCTURE OF THE THYROID GLAND IN THE RAT.¹

In the course of an investigation into the effects of varying diets on the structure of the tissues and organs in tame rats, my attention has incidentally been directed to the varying histological appearances of the thyroid gland in wild rats. The examination of the thyroid gland in a series of forty wild rats, all apparently healthy, has shown wide variations in the histological appearances of this gland. The source from which the animals were obtained was noted in all instances, the rats being caught in such diverse places as a sewer, a hotel basement, outhouses of an asylum, railway station, a canal bank, and a bird shop. The weight of the rats ranged from 60 to 370 grammes, twenty of the number weighing 200 grammes and upwards. As it was observed that the histological appearances of the gland in quite young animals were not strikingly different from those of the fully grown subjects in the same series, it is assumed that the differences in the histological appearances to be described are not directly associated with the age of the animal, and accordingly no further differentiation will be made between the condition of the gland in young and adult subjects.

¹ Chilmers Watson, Quarterly Journal of Experimental Physiology, vol. ii., 1909.

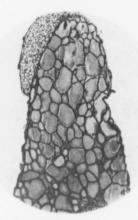


FIG. 19A.-Thyroid Gland of Wild Rat. (× 50.)

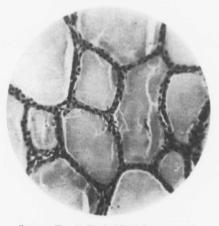


FIG. 20.—Thyroid Gland of Wild Rat. $(\times 250.)$ From same specimen as that shown in Fig. 19A.

[Between pages 600-601.





FIG. 21.-Thyroid Gland of Wild Rat. (× 50.)

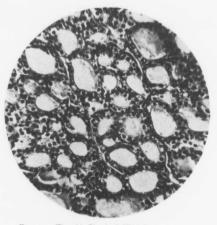


FIG. 22.—Thyroid Gland of Wild Rat. (× 250.) From same specimen as that shown in Fig. 21.





FIG. 23.-Thyroid Gland of Wild Rat. (× 50.)

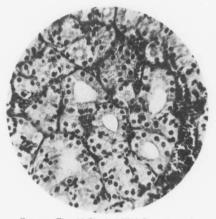


FIG. 24.—Thyroid Gland of Wild Rat. (× 250.) From same specimen as that shown in Fig. 23.






FIG. 26.—Thyroid Gland of Wild Rat. (× 250.) From same specimen as that shown in Fig. 25.



Histological Appearances.

The microscopic appearances of the gland vary considerably. In many glands the vesicles are large (Fig. 10a) and full of colloid, which takes a very delicate pink stain with the hæmatoxylin and eosin stain; a few of the vesicles may be empty or may contain a clear watery secretion. The secreting cells lining the vesicles are flat in character, and consist of a darkly stained nucleus with a very small amount of protoplasm in the body of the cell, the nucleus occupying the entire breadth of the cell. There is a relatively small amount of intervesicular glandular tissue (Fig. 20). Blood-vessels are inconspicuous. Fig. 21 illustrates another type of gland which differs from the first chiefly in presenting a more cellular appearance and containing less colloid; as in the former instance, the colloid may be stained a delicate pink, or may have no affinity for the hæmatoxylin and eosin stain. Blood-vessels are more prominent. On high-power examination the secreting cells are of a low columnar or cubical shape, the nucleus being of moderate size and circular shape, and occupying the entire breadth of the cell (Fig. 22). There is a moderate amount of intervesicular glandular tissue, the nuclei in these cells being considerably larger than those of the cells lining the vesicles. There are also glands intermediate in structure between those represented in Figs. 19a and 20, and in Figs. 21 and 22, respectively. The appearances represented in these figures were present in thirty-one of the series of forty animals; in twenty-six out of the thirty-one the type of gland was similar to that shown in Fig. 19a.

A third type of gland is depicted in Figs. 19a and 21, and is entirely different from 23 and 24. The vesicles are small, and contain little or no secretion. Their contents take the form of a perfectly clear unstained or of a faintly stained granular material. The secreting cells are very large and prominent; the nucleus is large and situated at the basal part of the cell, there being a wide free margin of faintly granular protoplasm. In some vesicles the lumen is not sharply defined, the granular secretion in the vesicles being apparently continuous with the similarly stained protoplasm of the outer part of the secreting cell. The nuclei of the secreting cells are unequally stained, some of these presenting a pale, granular appearance. The gland appears more vascular than either of the foregoing, capillaries and large vessels being alike prominent. This type of gland was present in five of the series.

Yet another type of gland is illustrated in Figs. 25 and 26. The appearance here is different from all the foregoing, and at first sight is not readily recognisable as thyroid tissue. The normal arrangement of lumen and secreting cells is disturbed. The secreting cells are swollen and distorted, and many are detached and lie free in the lumen. There is no colloid. On high-power examination it is also seen that the majority of the secreting cells are swollen, distorted, and detached; others are smaller in size and are represented by a very small deeply stained nucleus with a small amount of granular protoplasm around. There are few blood-vessels. This type of gland was present in four


of the series. These results therefore show that the minute structure of the thyroid gland in apparently healthy wild rats differs widely in different animals. The differences must, it seems to me, be explained in one or other of the following ways. Either the appearances represent different stages of activity of the gland comparable to those observed in other secreting glands, these variations being dependent on the stage of secretion ; or they represent modifications in structure and function of the gland which have been induced by dietetic or other factors in the animal's environment. The former explanation seems not to hold good, since a careful investigation into the nature of the stomach contents in the different animals, along with a consideration of the microscopic appearances of the thyroid in each case, has yielded evidence against it. For instance, the appearances of the gland shown in Fig. 19a were observed both in animals in which the stomach was full and also when it was empty. And again, the different appearances represented in Figs. 23 and 25 were alike observed in animals in which the stomach was about one-third full, while in other animals with an equal amount of stomach contents the condition of the thyroid gland was entirely different from both. The second explanation seems, therefore, to be the more probable, the facts observed indicating that modifications in structure and function of the thyroid gland occur in association with different environmental conditions. In view of the fact recently demonstrated by the writer, that certain diets modify the structural appearances of the thyroid gland in tame rats, it is reasonable to conclude that diet has been the chief factor in inducing the modifications of structure described in the present paper. In this connection it is of interest to note that it was observed that the thyroid gland of all the animals from any one source invariably presented the same general characters.

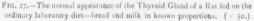
XVI.—THE EFFECTS OF AN OATMEAL DIET ON THE THYROID GLAND.¹

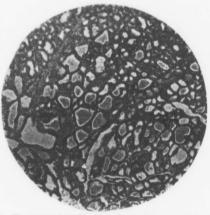
There is ample clinical evidence that a dietary into which oatmeal largely enters is one which is specially valuable for the growth and nutrition of children. In former days the diet of the people in many districts of Scotland included oatmeal as one of the staple ingredients, and, as is well known, this regime produced a big-boned and welldeveloped race. This being so, it is reasonable to think that there may be some ingredients in an oatmeal diet that have a favourable influence on one or more glands whose functional activity is of special importance during the growing period—for example, the thyroid gland. Some facts in favour of the correctness of this hypothesis have recently been ascertained, as follows:—

Six young rats about six weeks old were fed for four to eight weeks on a diet of uncooked oatmeal and water, an equal number of controls being fed on a bread-and-milk diet. At the post-mortem examination

1 Chalmers Watson, British Medical Journal, vol. i., 1907.







 $\label{eq:FIG.28.} FIG.28.--Thyroid Gland of a Rat of same age as Fig. 27, after being fed for six weeks on an oatmeal diet. The gland is enlarged, the colloid being increased in amount and staining more deeply. (<math display="inline">\times$ 50.)

[Face page 602.



the most striking feature was the thyroid gland in the oatmeal-fed animals. This gland was markedly enlarged in the oatmeal-fed rats, the average percentage weight being 0-078 gramme, as against 0-029 gramme in the controls. Histologically the glands of the oatmeal-fed rats showed evidence of greatly increased functional activity (see Fig. 28, and compare 27), with in two instances a swollen and detached condition of the secreting cells.

In a second series of six young rats which were fed on an exclusive porridge diet, the porridge being made with skimmed milk, a similar resul' was obtained.

These results appear to indicate that an excessive oatmeal diet has a markedly stimulating effect on the thyroid gland of young animals, and there seems no reason to doubt that a more moderate and more physiological use of the same food would be followed by a stimulation in a degree which would be wholly beneficial. It appears to me that we may find in these facts the explanation of the value of oatmeal in the dietary of young children, the results furnishing the scientific explanation, in whole or in part, of the well-established clinical fact that porridge is an excellent food for children. In accordance with the teaching of these results, we should no longer regard oatmeal water as a mere diluent or as a convenient form in which starch may first be administered to an infant (Holt), but as a foodstuff of very special value for the growing child.

This brings me to a brief consideration of the practical aspects of the subject, my remarks being restricted to the use of oatmeal in children from the third year onwards. Breakfast is the meal into which oatmeal should most largely enter, the best form of administration being porridge and milk, which should be followed by a glass of milk and some bread and butter. It is not, in my opinion, advisable to supplement the meal by meat in any form, for two reasons : First, because it is not necessary and may be harmful; and, secondly, because the use of the meat tends to create a distaste for the more wholesome but less appetising meal of porridge. If a child be given for its breakfast a little porridge, followed by bacon, it is certain that in nine out of ten cases, or an even greater proportion, the chief element in the repast, from the child's point of view, is the bacon. In this respect children are just like young animals. In an extensive experience of feeding rodents on different diets. I have never seen a young rat which would look at porridge or bread and milk if meat was available. We must, however, recognise two important reservations to this general recommendation of a porridge breakfast for children. In the first place, a porridge diet, per se, is not good for children on account of mastication not being essential for this diet. This fault may be counteracted by including in the diet crusted bread, rusks, Vienna rolls, and the like, which should be taken "dry," and not merely washed down with fluid, as is often the case. The inclusion of such articles of diet in the breakfast will ensure that due attention is paid to the development of the muscles of mastication, salivary glands, and jawsa point of very great importance in the dietary of children. Secondly,

clinical experience teaches us that certain children cannot properly digest and assimilate oatmeal. This feature is, in my experience, most frequently observed in the offspring of typically gouty parents. The parents of such children tell us that they cannot take porridge because of its "heating" properties, the objective indications of disturbed nutrition being found chiefly in a concentrated urine and in various skin eruptions These symptoms are, however, much less frequently observed if the porridge forms the main article of the meal and is not followed by other highly nitrogenous food, such as bacon and eggs, as is frequently the case. There are, however, some children who cannot properly digest and assimilate porridge, and these are better without it, but, if careful attention be paid to the details of the dietary as a whole, it will, I believe, be found that these cases are much rarer than is commonly supposed.

XVII.—THE CHANGES IN THE STRUCTURE OF THE THYROID GLAND IN WILD RATS UNDER THE INFLU-ENCE OF ALTERED DIETETIC CONDITIONS.¹

In former papers the author has shown that diet modifies the minute structure of the thyroid gland in tame rats. The following investigation was undertaken to ascertain to what extent, if any, the thyroid of wild rats is influenced by a diet which is unusual for these animals. A series of twenty young wild rats, apparently healthy, was obtained from a hotel basement. (For reasons given later it is essential in such an experiment that all the rats be obtained from the same source and preferably at the same time.) Ten of the series, of weights ranging from 60 to 130 grammes, were killed on receipt ; the remaining ten were fed in the laboratory for ten weeks on a diet of bread soaked in skimmed milk.² Under this regime the animals seemed to maintain perfect health, although it was observed that for a time their growth was retarded ; their weight, when killed, ranged from 110 to 170 grammes. The thyroid glands were fixed in 5 per cent. formalin ; the glands were weighed on the second day, the excess of fluid having previously been removed ; one gland from each rat was carried through in the usual manner and stained with hæmatoxylin and eosin, a section of each series being stained on the same slide. The average percentage weight of the gland of the rats in Series 1 -those killed on receipt-was .0202 gramme, that of Series 2-after ten weeks' feeding in the laboratory-0265 gramme, which represents an appreciable increase in weight. There is a striking contrast in the histological appearances of the gland in the two series. In Series 1, where the appearances are uniform throughout, the vesicles are large and full of colloid which takes on a delicate pink stain with the hæmatoxylin and eosin stain ; the secreting cells lining the vesicles are flat in character, and consist of a small darkly stained nucleus with a small amount of proto-

¹ Chalmers Watson, Journal of Physiology, vol. XXXV., 1907.

² It is essential that the milk be not given in excess.



FIG. 29.-Thyroid Gland of Wild Rat (caught in a hotel basement) which was killed on receipt.

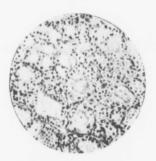


FIG. 30.—Thyroid Gland of Wild Rat from same source as Fig. 29. after feeding for ten weeks on a bread-and-milk diet.

[Face page 604.



plasm in the body of the cell (Fig. 29). In Series 2, where the picture is also uniform, the histological appearances are different from the above. The vesicles are for the most part small and contain little or no secretion. If colloid is present it appears as a thin unstained secretion, or as a faintly stained granular colloid. The cells lining the vesicles are large and situated at the basal part of the cell, there being a free margin of faintly granular protoplasm. The blood-vessels are more prominent throughout (Fig. 30). It should be added that in two of this series the histological appearances are intermediate in character between those represented in Figs. 1 and 2. The striking differences in the histological appearances of the glands in the two series might be due to either (a) altered environment or (b) the changed diet. The former explanation seems not to hold good, since I have observed that in some wild rats obtained from a different source, and which were killed on receipt, the histological appearances of the thyroid gland were identical with those described in Series 2. The second explanation is therefore the more probable, and we have, I believe, in these results evidence of a modification in structure and function of the thyroid gland induced by diet.

XVIII.-- A NOTE ON THE ADRENAL GLAND IN THE RAT.¹

In the course of an experimental investigation into the effects of varying diets on the structure and function of the tissues in tame rats, my attention has incidentally been directed to the various glands in wild rats. On post-mortem examination of wild rats it was found that the adrenal glands in these animals were considerably larger than in tame rats of similar weights. The explanation which suggests itself as the most likely one has reference to the greater muscular activity in wild rats, the changed diet of the animals may also be a factor. As the data so far obtained are of interest, and suggest a somewhat new line of inquiry as to the influence of different environmental conditions on the structure and functions of organs, I think it well to record the facts given in the following tables. The adrenal glands were in every instance weighed out of a 5 per cent, solution of formalin, the excess of fluid being previously removed.

Table I. gives the percentage weight of the adrenal tissue in twentyseven young tame rats, none of the animals being fully grown. Of these, eighteen were under 100 grammes, and nine weighed from 100 to 150 grammes. Table II. gives the percentage weight in nineteen fully grown tame rats. The average percentage weight is as follows:—

To turn to the wild rats, we find the facts recorded in Tables III. and IV.

¹ Chalmers Watson, Journal of Physiology, 1907.

TABLE I Showing Percentage Weight of Adrenal Glands in
Young Rats (tame). TABLE 111.—Showing Weight of
Adrenal Glands in Young Rats
(wild).

	roung	nais	(ame).				(with)				
	ght of imal.	Weigh	ht of nds.		ntage ght.		ght of imal.	Weigl Two G		Percer Weig	ght.
52	grms.	-022	grm.	•042	grm.		grms.	.037	grm.	.061	grm.
57	**	.020	11	.034		68	.,	.040	**	.058	
60	11	.020		.033		72	.,	.044	19	·061	13
60		.024	11	.040	12	72	**	•044		·c61	
60		.026		.043		75	**	.050	**	.066	11
65	17	.028	11	.043		76	**	·04I	.,	.053	**
69	**	.030	**	.043		80	**	.074	**	.092	**
72	19	.023	11	.031	11	83	13	.085	**	.102	
73	**	.028	**	.038	**	85	**	.069	**	.082	11
77	13	.026	11	.033		86	**	.059		.067	
77	**	.024		.032	**	92	**	.058	**	.063	
77		.024		+032		95	**	.052	**	-054	
80	12	+028	11	.035		96	**	.048	*1	-050	
84		.030	11	.035	**	98	11	.058		.059	**
87	**	.024		+027		100	11	.060	11	.060	**
87		.026	11	.029	11						
95		.029		.030				P	verage	.066	**
99	22	.034	12	.034	**						
							grms.		grm.	.066	grm.
		1	Average	.035	33	106	19	+065		-061	**
						110	12	.054	1.9	-049	2.1
	grms.	.032	grm.	.029	grm.	130		.116	31	.089	33
115	**	.023		+020	11	130	**	.160	.,	·I22	11
120	13	.024	17	+020	**	140	18	.130	**	.092	
120	**	.039	33	+015		142	13	+095	19	066	
140	19	+044	**	-031	**				A		
150	**	.042	**	.028	,,				Average	.077	**
150		.010	3.2	.026	**						
150	33	.030		.020							
150	12	.018		-018							
				_							

Average .023 "

TABLE II.-Showing Weight of Adrenal Glands in Fully-grown Tame Rats.

TABLE IV.—Showing Weight of Adrenal Glands in Fullygrown Wild Rats.

	8					0						
	tht of imal.		ht of lands.		entage ight.		tht of imal.	Weig Glai		Percer Weig		
IIO	grms.	+028	grm.	+026	grm.	150	grms.	·c85	gim.		grm.	
II5	11	.035	11	.030	11	190	11	.125	10	.065		
120	19	.035	**	.029	**	190	53	.105	**	.055		
145	**	.026	**	.018		200	11	.123	**	·061	33	
160		.040		.025	17.	207	11	.093	**	.044	**	
165	11	+032	**	.019	17	220	11	.093		+042	33	
170		+024		·014		237		.108	17	.049		
182	**	.034	**	-018		240		+135		.056	**	
185	13	+040	11	·021	**	242		.162	**	•066	12	
195		+040	12	+020	**	260	**	.165	**	.063		
210	11	.035	**	+014	19	260	11	.220	11	.084	11	
235	**	.039	11	.016	**	260	**	·II4	*1	-043	91	
240	**	.033	**	·013	"	270	17	.134	**	.049	**	
255	31	.069	**	.027	**	305	**	·I20	**	.039	17	
265		.040	**	-015	12	340	13	.170	11	.050		
285	**	.065	**	-022	13	342	11	.129	**	.037	11	
300		.054	25	.018		370	11	.128	**	-034	12	
310		.050	17	.010	**							
310	13	.058		.018	12				Average	.052	33	

Average .019 "

In fifteen wild rats under 100 grammes in weight the average percentage weight of the adrenal tissue was -066 gramme as opposed to -035 gramme in the tame animals; in seven young animals not fully grown, between 100 and 150 grammes in weight, the average was 0-77 gramme as opposed to -023 gramme in the corresponding series of tame rats; in seventeen wild rats that were assumed to be fully grown, the average percentage weight of the glands was -052 gramme as opposed to -019 in the case of the fully-grown tame subjects.

The two noteworthy facts to which attention is directed are :--

(1) The greater amount of adrenal tissue in wild rats in comparison with tame rats of equal weight.

(2) In wild rats there is not the same disproportion in the amount of adrenal tissue in the young and adult subject as obtains in the tame rat.

XIX.—THE EFFECTS OF CAPTIVITY ON THE ADRENAL GLANDS IN WILD RATS.¹

In a paper published in the *Journal of Physiology* (vol. xxxv., p. 230), the author pointed out that the percentage weight of the adrenal glands in wild rats was considerably higher than in tame rats of equal weight. This suggested the advisability of ascertaining the effects of captivity on the size of the adrenal glands. Accordingly a series of twenty-five wild rats—nine young and sixteen fully grown—which were obtained at the same time and from the same source as those referred to in the original paper, were kept in confinement for ten weeks, and were fed on a diet of bread soaked in skimmed milk. The animals seemed to thrive well under this regime, but it was observed that for a time the rate of growth of the young rats was retarded. The adrenal glands were, as formerly, weighed out of a 5 per cent. formalin solution. The percentage weight of the wild rats kept in captivity was considerably less than that of the glands of the wild rats which were killed on receipt. The figures are given in the following tables :—

	No.	Weight.	Average percentage Weight.
Adults , A. Original series (killed on receipt)	16	190 to 370	·052 grms.
B. After ten weeks' captivity .	16	165 ,, 320	.038 "
	No.	Weight.	Aver. Weight per cent. Adrenal.
Young . C. Original series (killed on receipt)	8	100 to 150	•076 grms.
D. After ten weeks' captivity .	9	110 ,, 150	·054 m

This reduction in weight of the adrenal glands in wild rats in captivity must, it appears to me, be due to one or other of the following causes, either (a) the diminished muscular activity or (b) the changed diet of the animals. Further investigation is necessary to determine which of these factors has led to the reduction in the amount of adrenal tissue observed.

¹ Chalmers Watson, Journal of Physiology, 1908.

XX.—THE STATE OF THE OVARIES DURING LACTATION, WITH SPECIAL REFERENCE TO THE LUTEAL TISSUE.¹

The present investigation was undertaken to ascertain the histological appearances of the ovaries of animals killed during lactation, special attention being directed to the luteal tissue.

The material employed consisted of the ovaries of a consecutive series of twenty rats which were killed in the puerperium, at periods varying from thirty-six hours to twenty-three days after parturition. The ovaries show very uniform appearances in the entire series. The corpora lutea are large and visible to the naked eye as reddish excrescences on the surface of the ovary. On microscopic examination they present the size and appearance of the corpora lutea of pregnancy, being much larger than the corpora lutea which develop in the absence of pregnancy or lactation. It is obvious that this must be explained in one of the two ways:

(a) These bodies are the corpora lutea of pregnancy which do not degenerate in the later part of gestation in the manner commonly accepted, but persist throughout the lactation period; or

(b) They are developed from follicles which have ruptured at or shortly after parturition, and have attained a larger size than obtains in animals which are not nursing.

It is important to note that the corpora lutea of a rat thirty-six hours after parturition do not differ in size or appearance from those of animals killed when their young are weaned at the age of three weeks. This fact inclines me to the view that they are the corpora lutea of pregnancy. Whichever explanation turns out to be the correct one, the state of the ovaries described appears to indicate that the luteal tissue is functionally active during lactation.

XXI.—THE EFFECT OF A MEAT DIET ON FERTILITY AND LACTATION.²

In a paper on "The Influence of Diet on Growth and Nutrition," in the *Journal of Physiology* (vol. xxiv., p. 3), Dr Chalmers Watson showed that in rats a diet of ox-flesh begun when the animals were weaned interfered with the development of pregnancy, none of the four flesh-fed animals having young, whereas the control animals from the same litter all became pregnant. On the other hand, it is stated of three families fed on horse-flesh from the age of two and a half months approximately, that all became pregnant, from which he concludes that "the use of this diet in animals of this age appears not to affect the supervention of pregnancy."

It was further found in the case of the meat-fed animals which became pregnant and suckled their young, that the mammary tissue was less developed than in the control bread-and-milk-fed rats.

¹ B. P. Watson, Journal of Physiology, vol. xxxiv., 1906.

² B. P. Watson, Proceedings of the Royal Society of Edinburgh, vol. xxvii., 1906-7.

At Dr Chalmers Watson's suggestion I have extended these observations, and with a larger amount of material at my disposal am able to amplify his statements, and as regards the question of fertility slightly to modify them.

The method of conducting the investigation was as follows :-- Twelve female rats and several males were put on a bread-and-milk diet, and the females were continued on this throughout pregnancy and lactation. These served as the controls. Seventeen females and five males were put upon an ox-flesh diet, but were otherwise under exactly the same conditions as the bread-and-milk animals. The animals were begun on the meat diet at various ages, from the second up to the fourth month, and some of them were kept on the diet for as long as five months.

I. Effect of a meat diet on fertility.—Of the seventeen animals fed upon a meat diet only eight became pregnant, and of these four bore young within twenty-one days—the usual gestation period in the rat—of being put on the diet, so that only four actually conceived while on the diet. Of these latter one had been twenty-four, one twenty-five, one twenty-seven, and one thirty days on an exclusive ox-flesh regimen.

The other nine animals, although kept for several months, did not conceive, and this in spite of the fact that they were seen to copulate freely right up to the end of the experiment. This reservation must, however, be made, that one of these nine animals probably had young which were eaten, and it is just possible that this happened in other cases. It is not at all probable, however, as the animals were frequently carefully examined, and if there was any indication of their being pregnant, were at once transferred to separate cages.

Of the twelve animals fed on a bread-and-milk diet, all became pregnant and had young, so that we may conclude that a meat diet is decidedly prejudicial to the occurrence of pregnancy in rats when the diet is begun when the animals are from two to four months old.

In order to determine whether the fault resided in both sexes or in only one, a fresh male which had been fed on bread and milk was put beside the sterile females which had been on meat for several months. When the animals were killed, some time after, one of them was found to be in an early stage of pregnancy, and must have been impregnated by the bread-and-milk male.

This would appear to indicate that the cause of the sterility is partly due to the male, but we have not had sufficient material to form any more definite conclusion regarding this.

2. Effect of a meat diet on lactation.—For this part of the investigation the same animals were used, viz., the twelve controls fed on bread and milk, and the eight meat-fed animals which became pregnant. The point specially attended to was the weight of the mammary tissue of the animals killed after suckling their young for varying periods.

In the nursing rat the mammary tissue forms a continuous sheet spread under the skin of the abdomen on each side of the middle line. In addition there are extensions of it into the axillæ, up along the neck and into the groins, while in some cases it spreads out so much laterally

2 Q

as almost to reach the back. The nipples are in a double row extending from thorax to the groins.

The animals were killed at different periods during lactation. The weight of the mother and the number and weight of the young at the time of death were ascertained. The skin and subcutaneous tissue of the mother's abdomen was immediately removed down to the muscle, care being taken that no mammary tissue was left behind in the axillæ or in the groins. The skin was put into 5 per cent, formalin for a few days, when it was quite easy to separate the mammary tissue from the skin on one hand and from the areolar tissue on the other. If an attempt were made to strip the mammæ before first fixing in formalin, it was found that a great deal of milk was squeezed out. The immersion in formalin prevented this, although it extracted a small quantity of milk, as shown by its cloudy appearance at the end of twelve hours. It is to be understood, then, that the mammæ were weighed out of formalin.

The basis of comparison between the meat- and the bread-and-milkfed rats is the percentage weight of the mammary tissue to that of the mother.

By a reference to the tables below it will be seen that there are wide individual variations in this percentage among the bread-and-milk animals.

No. of Days on Meat before Farturition.	Weight of Animal at Death.	Weight of Mammæ.	Per cent.	Time in Lactation when Killed.	Number of Young.	Weight of Young.
	Grms.	Grms.				Grms.
30	180	13	7.2	Ist day	10	50
9	140	13 8.5	6	Ist day	IO	49
27 25 12	230	19.5	8.4	Ist day		
25	150	13	8.6	7th day	5	48
12	115	10.5	9.1	20th day	6	120
15 21	130	12	9.2	21st day	7	185
21	IIO	IO·I	9.1	21st day	6	IIO
24	140	11.5	8.2	22nd day	4	82

Table giving the Lactation History of Eight Rats fed on an Exclusive Ox-Flesh Dietary,

Average percentage = $8 \cdot 2$.

This is explained by the different times during the course of lactation at which the animals were killed, and also by the varying numbers of young which they suckled. Thus there is a fairly uniform rise in the percentage from the first up to the twenty-first day, after which there is again a fall; and taking animals killed at the same lactation period, the percentage is higher in those which nursed the larger number of young.

We may therefore take it that the mammary gland in the rat is most actively functioning about the twenty-first day of lactation, and after this, as the young begin to feed themselves, it undergoes atrophy.

It will be seen that the average percentage weight of the mamma of all the bread-and-milk animals is 9-6, while that of the meat-fed ones is only 8-2. This difference would in all probability have been greater but for the fact that the average number of young suckled by the bread-andmilk animals was only 4-6, while that of the meat-fed animals was 6-3.

As before stated, the longest period before the birth of the young during which the mother had been on a meat diet was thirty days. Taking this into consideration, the difference is sufficiently marked to point to the conclusion that the result of a meat diet is to diminish the amount of mammary tissue in nursing mothers.

Weight of Animal at Death.	Weight of Mammæ.	Per cent.	Time during Lactation when Killed.	Number of Young.	Weight of Young.
Grms.	Grms.				Grms.
147	12.5	8	Ist day	7	32
140	IO	7·I	3rd day	7	45
180	18	IO	6th day	7	70
225	18.5	8.2	10th day	7	115
120	17	14.1	21st day	5	150
140	19	13.5	21st day	7	220
115	7.5	6.5	21st day	3	120
130	11.5	8.8	22nd day	4	100
160	19	11.2	25th day	7	145
160	15	9.3	30th day	6	175
130	13	IO		6	
150	13.5	9	27th day		

Table giving the Lactation History of Twelve Rats fed on an Exclusive Bread-and-Milk Dietary.

Average percentage = 9.6.

The effect of this relatively poor mammary development on the young of the meat-fed rats is shown by a comparison of their weights with those of the young of the control animals towards the end of the lactation period. Thus the average weight of each of the young of the meat rats at the twentieth to the twenty-first day is 21-6 grms., in contrast to 29-4 grms, the average weight of each of the bread-and-milk young. It is thus evident that the young of the animals fed on meat suffer in general nutrition and growth, as compared with those whose mothers are on a bread-and-milk diet.

Whether this is due to a mere deficiency in the amount of milk available for their use, or to some alteration in its constituents, has not been determined, but the probability is that the former plays a large part.

On microscopic examination there are no marked differences in the histological characters of the mammary tissues. The character of the glandular tissue varies according as the acini are full of secretion or empty, and while the mammae of the meat-fed animals show a preponderance of closely-packed empty lobules, this may only be due to the

fact that the mothers had been killed shortly after the gland had been emptied by suckling

Conclusions.

I. That a meat diet is prejudicial to the occurrence of pregnancy in rats.

2. That in rats fed on a meat diet the mammary development of nursing mothers is less than in rats fed on bread and milk.

XXII.—A RICH PROTEIN DIET IN RELATION TO GOUT AND THE THYROID GLAND.¹

At the present time, in existing text-books and otherwise, the subject of diet in its scientific and clinical aspects is studied from two standpoints and two standpoints only. These are: (1) from the point of view of the chemical composition of the food—that is to say, the amount of protein, fats, and carbohydrates and salts in the dietary; and (2) from the point of view of the caloric or heat value of the food.

In the course of the past few years the observations of the writer have shown the necessity of regarding the subject from a new standpoint, viz.—

(3) The influence of particular foods on the structure and functions of the tissues.

This subject is a very large one, and our knowledge of it is yet in its infancy; and what I propose this evening is to ask your attention to certain points in the effects of a rich protein or rich purin diet in relation to one disease (gout) and one organ (the thyroid gland).

My earlier investigations dealt with the influence of an exclusive meat diet, administered, uncooked, on the structure of the tissues, and notably the thyroid gland, kidneys, and mucous membranes.

These showed that the structure and functions of these tissues were as a rule modified, and some of these modifications were acquired by the offspring, and were associated in them with an increased susceptibility to disease, notably catarrh of the different mucous membranes. The results therefore showed (what, after all, might well be expected) that diet modified the "soil" in animals, and suggested that similar modifications in structure and function would hold good for man.

My results, and the conclusions drawn from them, have received a fair share of adverse criticism, firstly, from the experimental standpoint, and secondly, from the clinical.

Let us deal in the first place with the criticism of my fellow-clinicians. It was urged by clinicians in this and other societies, that it was not permissible to draw any deductions from the results of my experimental investigations applicable to conditions obtaining in the human subject. It was urged that the facts of my dealing with (1) an exclusive meat diet, and (2) administering that diet in an uncooked form, were conditions so dissimilar to those in the human subject as to preclude any deductions

¹ Chalmers Watson, Transactions of the Edinburgh Medico-Chirurgical Society, 1910.

being drawn from my results applicable to man. There is undoubtedly something in this criticism, but I think much less than is at first sight suggested. The matter, however, was essentially one for further investigation, from the experimental standpoint, along lines which would remove these objections, and this has been carried out, with the results to be immediately referred to.

A more serious criticism has been directed from the experimental standpoint. Thus Forsyth writes :--

"Accepting for the moment the conclusions of Chalmers Watson, it would be expected that the thyroid glands of birds of prey would show to a marked degree the features he has ascribed to excessive protein feeding. It should be found that (I) the thyroids of these birds consist of large vesicles filled with colloid, so that the intervesicular glandular tissue is diminished; and (2) that the thyroids of non-raptorial birds, when contrasted with them, show vesicles of comparatively small size, a not over abundant secretion of colloid, and an average amount of intervesicular glandular tissue. In the specimens I have examined I find that this relation does not exist, and that not only were the structural characters which we were assuming to be associated with meat feeding not specially marked in carnivorous birds, but in some cases the exact contrary was prominent." He then proceeds to demolish to his own satisfaction my position by concluding from these data that there are no peculiarities of microscopic structure referable to difference in their natural foods.

Forsyth, I think, fell into error in two directions. In the first place, he has drawn in the above statement a deduction from the facts and statements made by me which is entirely unwarranted. Further, he failed to recognise in dealing with birds dying in captivity in the Zoological Gardens, that many of the animals in virtue of their malnutrition and emaciation at death had been living on their own protein tissue. In such cases it does not matter whether the natural diet of the bird in question be exclusively vegetarian : the practical point is that at the time of its death it had been living on its own protein tissue. In the same way, I have no doubt that the thyroid gland of certain men and women whom we occasionally see in a miserable state of health and malnutrition from living on an exclusively vegetarian dietary of a very unfavourable kind will present a character similar to those associated in others with the ingestion of excess of animal protein food.

Forsyth's paper was published in 1907. Since that time I have carried out a further series of investigations into the effects of a rich protein diet on the structure of the thyroid gland and other tissues. The diet employed was a mixed one, consisting of minced ox-flesh, lentils, and bread and milk, the two former ingredients largely predominating. The diet is one rich in protein and also rich in purins. These observations have been carried out on a large scale, and the effects of the diet on the thyroid gland noted in animals in the first, second, and third generation. A full account of these observations will shortly be published. The results amply confirm my earlier observations, in showing

that a rich protein diet modifies the structure of the thyroid gland. This may be shown by a marked increase in size of the gland as a whole, and by alterations in the number and arrangement of the secreting cells or vesicles of the gland. The rich protein diet at first stimulates, and later exhausts the gland. The diet can be shown to have modified the soil in a manner which increases the susceptibility to disease. Now there is no reason to doubt that under the conditions described, what is true of animals is also true of man. And I submit that conditions, for practical purposes identical to those described, are seen by us every day, that these are inducing similarmaybe less in degree-modifications of structure and function of the tissues, with corresponding modifications in susceptibility to disease. My experience of the clinical features of gout in its varied forms in the light of the results of these researches led me in 1907 to conclude that "the subjects of inherited or acquired gout have acquired from their environment, which includes diet, a type of thyroid gland which is abnormally active, and which works, so to speak, at high pressure." Further clinical experience, and the results of later investigations have in my mind confirmed and at the same time amplified this view. The amplification is of great practical importance. I have shown how the structure of the gland can be modified in animals, and more especially in young animals, by sustained feeding on a lacto-vegetarian diet (see p. 604). And I have little doubt that the beneficial effects of an exclusive milk diet, or a lacto-vegetarian diet, which we are all obtaining in certain cases every day, are largely the result of the special influence of this regimen on the thyroid gland.

Dealing with our special subject, gout, this disease is essentially a disorder of protein metabolism. In its etiology there are probably two main factors :--

(I) A particular diathesis in soil, in which, as I have already indicated, one of the distinctive features is a special type of thyroid activity.

(2) A superadded infective element. It is now some eight or nine years since I first submitted, and I think to this Society, the view that there was an infective element in gout. That view, although based on some definite new facts in the pathology of the disease, did not then commend itself to my critics. It is of considerable interest to mention that after the short period of eight or nine years, probably more than 50 per cent. of writers on this subject in this and other countries now accept this view—which, however, is not yet fully proved. Gouty subjects are, in virtue of their diathetic tendency, specially prone to a particular type of auto-intoxication or infection, which is responsible for various gouty symptoms.

In expressing these views I am well aware of the existence of certain facts which appear at first sight to disprove it : I refer to the cases, by no means very infrequent, of gouty disorder in patients living on an almost meat-free diet, in which relief from the gouty manifestations is obtained by putting the patient on a diet which contains much animal protein and very little farinaceous foods. I have treated many such, and

have made a special study of them. These are in my experience cases in which, in addition to a *probable* thyroid defect, there is a *certain* pancreatic disturbance, as can be proved by finding a *pronounced* pancreatic reaction in the urine. This reaction in these cases shows that there is a defect in carbohydrate metabolism, and that the pancreas is working under difficulties. If that is recognised and the patient treated accordingly, relief from symptoms will very quickly be obtained. We know, from the writings of Dr Byrom Bramwell, that there is such a condition as pancreatic infantilism; thyroid infantilism is even better known. If time had allowed I might have referred to other interesting points touching on the relationship which exists between the pancreas and thyroid.

I must, however, content myself with pointing out that the fact of the benefits undoubtedly obtained in certain cases by a relatively rich protein diet cannot be regarded as in any way antagonistic to the general view set forth in my paper.

Many interesting clinical facts can be cited bearing on the above views-some of them deal with the antagonism long recognised between tuberculosis and gout. Time will not, I fear, allow me to elaborate these. I would have liked to consider in detail the clinical effects of a judiciously selected rich protein diet in favourable cases of tuberculosis in children and young adults. The small, thin, flabby, anæmic, tuberculouslooking subject gives place to the large, muscular, high-coloured, goutylooking individual. This is no fanciful picture. I have had under my own care weakly children with the most prominent tuberculous family history, which were treated with a rich protein diet for two years or more, and I have seen these children in later years present many of the clinical features which we associate with the gouty diathesis. A similar condition is seen in favourable cases of tuberculosis in young adults. Then as to the converse side of the picture. Consider the great muscular development, the great bodily activity, the active circulation, and the susceptible liver and skin of the gouty child. The active growth and the great muscular development are here clear indications of a more than usually active thyroid system. We know that these cases are beneficially influenced by a restriction in the amount of animal protein foods, and in later life we often see these people, of their own accord, cutting down the animal food-often considerably, and we also see them suffering from so-called gouty ailments which are beneficially influenced by the administration of small doses of thyroid gland.



ABDOMINAL operations, diet after, 345 tuberculosis, 441 Absorbability of foods, 5 Absorption of carbohydrates, 12 of fats, II of proteins, II of salts, 12 of water, 12 Acetonuria inschildren, 262 Acid intoxication, 349 Acidity, excessive, 326 Acidosis, 849 Acidosis in children, 262 Acids in fruits, 105 in wine, 147, 149 Acne, 519 Acorns, 113 Acute fevers, diet in, 267 alcohol in, 276 Adenoids, 193 Adulteration of food, 190 Adults, food requirements of, 20 Aerated bread, 92 distilled water, 134 water, 134 Agar-agar in vegetarianism, 525 Aged, food requirements of the, 20, 203 Albany food, 169 Albumin, vegetable, 79, 476, 522 water to make, 47 Albuminuria, 417 of pregnancy, diet for, 214 Albumoses, 8 Alcohol, 140 Alcohol in beer, 146 effect on cardio-vascular system, 142 on digestive system, 143 on energy production, 142 on heat production, 142 on muscular system, 143 on nervous system, 143 effects of, on metabolism, 141 of, on tissue waste, 142 in acute disease, 152 in children's diseases, 203 in chronic disease, 152 in fevers, 152 617

Alcohol in gout, 153 in heart disease, 152, 402 in influenza, 153, 290 in obesity, 142 in pneumonia, 152, 288 in rheumatism, 153 in typhoid fever, 285 in wines, 147 nature of, 144 source of, 144 use in surgery, 140 uses of, 151 Alcoholism, 502, 503 Alderney cow's milk, 30 Ale, 147 Aleuron, 168 Aleuronat, 168 Aleuront cakes, 478 Algæ, 114 Alimentary glycosuria, 489 Alkaline waters, 134 Alkaloids in intestine, 17 Allenbury food for infants, 240 No. 1 food, 158 No. 2 food, 177, 241 No. 3 food, 182, 184 Allspice, 130 Almond bread in diabetes, 479 cakes in diabetes, 476, 477, 479 flour in diabetes, 475, 477 oil, 80 porridge, 481 pudding, 486 Almonds, 112 salted, II2 Alum in bread, 91 American cheese, 43 American Swiss food, 170 Amides, 80 Amino acids, 9 absorption of, II Amyl alcohol, 144 Amylopsin in infancy, 228 Anæmia, 381 Anæmia in children, 266, 381 lactic bacilli treatment of, 543 pernicious, 388

Anæmia, primary, 382, 388 Aneurism, 408 Angina pectoris, diet in, 407 Anglo-Swiss condensed milk, 156 food, 170 Animal fats, purified, 41 Animal foods, 50 Animal viscera, 57 Anisette, 146 Anorexia in tuberculosis, 428 Antiscorbutic property of fruits, 105 of milk, 32 of vegetables, 115 Antiseptics and food, 189 Antweiler's peptones, 179 Apenta water, 135 Apollinaris, 135 Apoplexy, diet in, 507 Appendicitis, 865 Appetite, loss of, 18 Apple toast water, 275 Apple water, 275 Apples, 106, 108 Apricots, 106, 109 Arbroath smokies, 62 Arctic regions, food for, 26 Armour's beef juice, composition of, 165 extract, composition of, 163 soluble beef, 165 wine of peptone, 179 Arrowroot, 116, 297 Arterio-sclerosis, 894 Arthritis, rheumatoid, 465 Artichoke, green, 119 Jerusalem, 116 Artificial feeding of infants, 235, 241 Asparagin, 80 in potato, 115 Asparagus, 119, 122 Ass, milk of, 29, 33, 235 Asthenia of pancreatic origin, 378 Asthma, 514 Athletes, effects of alcohol on, 143 food required, 25 Atwater on food requirements, 20 Australian wines, 150 Auto-intoxication, 846 Auto-intoxication, 17 effects of, on digestion, 18 fermentation cases, 347 putrefaction cases, 348 Avenine, 98 Aylesbury dairy food, 167 BABY, weakly, diet for, 248 Bacillus acidi lactici, 31, 540 bifidus in fæces, 229 botulinus, 191 butyricus, 191

coli in fæces, 229

Bacillus enteritidis, 191 lactis ærogenes in fæces, 229 Backhaus milk, 176 Bacon, 58 baked, 197 fried, 196 method of cooking, 196 rashers, 196 rolls, 197 toasted, 197 Bacteria, action of, in digestion, 15 action of, on proteins, 16 on carbohydrates, 16 in fæces of infants, 229 in milk, 236 putrefactive, 16 Bain-Marie cooking-pot, 69 Baked bread, 93 pudding, 298 custard, 299 fish in convalescence, 305 flour, 274 Baking, 66, 68 Baking-powder, adulteration of, 190 powders in breadmaking, 91 Banana, III coffee, III, 525 Bananas, composition of, 106 dried, III flour, 524 oats, 524 Banting system, 494 Barberries, 110 Barcelona nuts, 113 Bardswell and Chapman, diet in tuberculosis, 421 Barley, 100 malted, 144 meal, 100 gruel in convalescence, 296 sugar, 83 water, IOI as diluent for milk, 238 method for making, 34 Batter pudding with invalid food, 158 Beans, 103 butter, 104 composition of, 102 kidney, 103 soya, IO4 Beech nuts, 113 Beef, 50 Beef, boiled, 68 broth, 73 canned, 188 composition of, 50 diagram for cutting, 52 essence, 77 essence in acute fever, 272 extracts, 75 fat, 54

Beef jelly, 77 juices, composition of, 165 as a diet in fever, 270 meal, 166 peptones, 176 peptonoids, 179 powdered, 166 purée, 77 quenelles for convalescence, 312 refrigerated, 188 roast, 67 smoked, 187 stewed, 70 Beef-tea, 75, 162 Beef-tea gruel, method of making, 77 in fever, 271 jars, 76 method of making, 76, 77 nutritive value, 161 tabloids, 167 uses of, 163 Beer, 146 Beer, alcohol in, 144 light varieties, 146 Beet sugar, 82 tops, 119 Benedictine, 146 Benger's food, 183 for infants, 241 pancreatised lentil flour, 183 peptonised beef jelly, 179 jellies, 178 Bermaline bread, 94, 293 Beverages, 182 Beverages, alcohol percentage, 144 classification of, 136 for the gouty, 453 Biliousness, 870 Biogene powder, source of milk, 474, 476 Bipsine bread, 293 Biscuits, 95 Akoll, 476 casein, in diabetes, 476 for children, 197 Kalari, 476 Plasmon, in diabetes, 479 Rislacto, 476 Blackberries, 106, 110 Black-currant drink, 276 Blackwheat, 99 Bladder, tuberculosis of, 439 Blancmange, 301 Blancmanges, peptonised, 175 Blatchley, London, bread foods from, 475 Bloaters, 63 Blood, diseases of, 880 Blood as a food, 57 salts in, 125 Blood-pressure, increase of, diet for, 394, 398

Boiling, 66, 68 Bomb calorimeter, 3 Bone-marrow, 57, 197 Bones, 57 Borage, 119 Borax in milk, 37 Boric acid in food, 189 in milk, 37 Bottles, feeding, 245 Botulism, 191 Bouillon Fleet, composition of, 163 Bouquet of wines, 147 Bovinine, 165 Bovril, beef juice, 163, 165 custard, 49 Braising, 70 Bran, 88 bread in diabetes, 477 flour, 475 Brand's beef bouillon, 163 peptone, 179 tea, 162 essence, 163 fever food, 167, 270 meat juice, 165 nutrient powder, 167 Brandering, 68 Brandy, 144, 145 Brazil nuts, 113 Bread. 90 Bread, absorption of, 92 aerated, 92 baked, 93 bran, 93 brown, 93 Casoid, in diabetes, 476 composition of, 90 crumbs and milk, 439 diabetic, 476 digestion of, 92 easily digested, 320 from millet, 99 from rye, 99 malted, 94 nutritive value of, 92 Protene, 478 pudding, 298 sauce, 306 substitutes in diabetes, 475 Tritumen, 476 unfermented, 92 varieties of, 93 Breadmaking, 90 fermentation process, 90 Breadstuffs for children, 197 Breast-feeding, 231 Brewing, 146 Brill, 62 Brisket of beef, 52 British beer, 146 British gum, 81

Broad bean, 103 Broccoli, 118 Broiled chicken in convalescence, 308 Broiling, 68 Bronchitis, acute, 513 chronic, 513 Broncho-pneumonia, 513 Brose, 98 Broth, chicken, 300 for children, 198 mutton, 300 veal, 300 Brown breads, 93 Brussels sprouts, 118 Buckwheat, 99 Buddised milk, 161 Bulgarian bacillus, 541 Bullace, 109 Burgoyne's meat juice, 165 Burgundy, 150 Bushuyev method of diet in typhoid, 285 Butter, 41 adulteration, 190 beans, 104 vegetable, 80 Buttered toast, 93 Butterine, 41 Buttermilk, 35 43, 543 changes with age, 543 digestibility of, 542 for infants, 239, 253 Butyric acid bacteria, 16 Bynin, 181 CABBAGES, 117, 118 Cadaverine, 16 Café zylak, 176 Caffea arabica, 137 Caffeine in coffee, 138 in tea, 137 Cakes, 95 Calcium, 23, 126 Calculus, biliary, 373 renal, 418 Calf's-foot jelly, 273 Californian wines, 150 Callard's diabetic foods, 475 Calories, food required, 3, 21 Calorimeter, 3 Calves' brains, phosphorus in, 24 Cancer of liver, 376 of stomach, 343 Cane sugar, 82 Canned corn, 98 foods, 188 Capon, 58 Capsicum, 129 Caramel, 83 Carbohydrates. 79 Carbohydrates, absorption of, 12

Carbohydrates, action of bacteria on, as protein-sparers, 13 excess of, cause of rickets, 266 for children, 196 in cereals, 87 in milk, 31, 84 in tubers, 115 metabolism of, over-indulgence in, 217 predigested, 175 proprietary foods, 168 tissue-builders, 2 Carbon required, 21 Carbonated waters, 134 Carbonic acid in intestine, 16 Cardiac valvular disease, 402 Carlsbad regime in obesity, 497 Carnine Lefranc, 534 Carnrick's liquid peptonoids, 179 peptonoids, 179 soluble focd, 184 Carrageen jelly, 485 moss, II4 Carraway seeds, 130 Carrots, 116 Carr's bread, 94 Casein, 31 biscuits in diabetes, 476 bread in diabetes, 476 dried, 158 vegetable, 79 Caseinogen, 31, 231, 236 Casoid bread in diabetes, 476 Casumen, 160 Caudle, 48, 297 Cauliflower, 118 au gratin, 484 in convalescence, 312 method of cooking, 123 Caviare, 65 Cayenne pepper, 129 Celery, 117, 119 method of cooking, 123 Cellulose, structure of, 81 Cereal coffee, 525 Cerealine, 99 Cereals, 86 Cereals for children, 198 Cerebral hæmorrhage, 507 Ceylon coffee, 138 Chablis, 150 Champagne, 144, 151 Chapman and Bardswell diet in tuberculosis, 421 Chapman's whole flour, 169 Chartreuse, 146 Cheap foods, 215 Cheese, 42 Cheese added to soups, 72 digestibility of, 43

Cheese, in dysphagia, 438 Lactic St Ivel, 544 ripening of, 43 varieties of, 42 vegetarian, 526 with rice, 313 Cherries, 106, 109 Cherry brandy, 109 Cheshire cheese, 43 Chestnuts, 112 Chevril, 119 Chicken, 58 Chicken broth, 302 broiled, in convalescence, 308 essence, 77 jelly in acute fever, 272 panada, 308 purée, 209 soufflé, 308 tea, 75 Chicory, 138 Chilblains, 15 Children, anæmia in, 381 Children, appetite of, 194 digestive powers in, 227 food requirement of, 20, 24 height and weight, 195 indigestion in, 320 nervous, 504 of gouty diathesis, 194 school, 201 tuberculosis of, 194, 440 Children, diet for, 193 Chilies, 129 Chiltine's infant food, 182 maltose food, 183 China tea, 136 Chittenden standard, 22, 26 Chives, 119, 120 Chloride-free diet for nephritis, 416 Chlorine, source of, 126 **Ohlorosis**, 384 Chocolate, 139, 185 Chocolates containing lactic bacilli, 544 Choline, 16 Chorea, 505 diet during pregnancy, 214 Christian's dietary, 529 Churning, 41 Chyme, 8 Cider, 151 Cibot, 120 Cinnamon, 130 Cirthosis of liver, 375 Citrate of sodium added to milk, 239 Citrated milk, cause of constipation, 252 value of, 253 Citric acid in milk, 32 Claret, 144, 150 Claviceps purpurea, 192

Climate, effect on food, 26 Clotted cream, 39 Cloves, 130 of garlic, 120 Cobs, 113 Coca wine, 151 Cockle, 64 Cocoa, 138, 139 and milk peptonised, 175 butter, 80, 113 diabetic, 481 nibs, 139 Cocoa-nut cakes in diabetes, 475, 477, 478 oil, 80, 113 porridge, 481 Cocoa-nuts, II3 Cod, 62 Coffee, 187 Coffee, adulteration of, 190 banana, 525 composition of, 138 peptonised, 176 varieties of, 138 Colic in infants, 253 intestinal, 363 Colitis, 857 Colitis, acute, 357 Bland diet for, 362 cellulose diet for, 362 chronic, 358 in children, 265 milk diet for, 363 mucous, 360 skimmed milk in, 539 Colostrum, 246 Combination foods, 170 Condensed cream, 39 Condensed milk, 155, 157, 240 Condensed milk, peptonised, 175 varieties of, 156 Condiments, 127 Confectionery, 83 Congenital pyloric stenosis, 260 syphilis, 261 Consommé, 73, 74, 271 Constipation, 852 Constipation, diet, 6 effects of, on digestion, 18 fruit cure for, 538 in infancy, 251 prunes in, 109 Contamination of milk, 245 Contrexeville, 135 Convalescence, diet in, 292 Cooking, 65 Cooking, of flour, 90 Cooking, of fish, 65 of fruits, 107 of meats, 65 of onions, 120

Cooking, of potato, 115 of starch, 81 of vegetables, 118 Coomb's malted food, 181, 182 Coriander seed, 130 Corn, 98 Cornflour, 99 pudding, 297 water, 297 Cornmeal, 98 Cornstarch, 99, 190 Costa Rica coffee, 138 Cotton-seed oil, 80 Cow's milk, 29, 30 proprietary foods from, 155 Crab, 63, 64 apples, 108 Cranberries, 106, 110 Crayfish, 64 Cream, 88 Cream, added to soups, 72 composition of, 38 dilution of, 40 for dysphagia, 439 for the gouty, 450 jelly, 301 proportion of, 32 varieties of, 39 Cremalto, 170 Creme de volaille, 209 Cresol, 16 Cress, 119, Cruciferæ, 118 Crustacea, 63 Cucumbers, 117, 121 stewed, 488 Curaçao, 109 Curds, 33 Cure, chloride-free diet, 416 diet, buttermilk, 540 fruit, 538 grape, 538 koumiss and Kephir, 540 meat and hot-water, 534 purin-free diet, 531 Salisbury diet, 534 skimmed milk. 538 vegetarian diet, 520 whey, 538 Currants, 106, 110 Curry powder, 130 Curtis' desiccated malt, 181 Custard, baked, 299 for dysphagia, 438 powder, 47 pudding with invalid food, 185 sauce, 299 savoury, 49

DAMSONS, 109 Dandelion leaves, 119

Darby's fluid beef, 179 Dates, 110 Talifat, 530 Dauglish's process of breadmaking, 92 Denaeyer's peptone, 179 Desiccated vegetables, 187 Devonshire cream food, 39, 170 Dextrin, 81 Dextrose, 82, 84 in rectal-feeding, 223, 224 Dhoora, 99 Diabetes, 470 Diabetes, beverages in, 473, 481 bread substitutes in, 475, 476 foods to be avoided, 473 forms of fat administration, 474 fruit in, 480 menus in, 481 milder forms of, 490 milk in, 472 oatmeal diet, 489 puddings in, 482 saccharin in, 475 severe forms of, 490 vegetables in, 480 Diabetic foods, 475 home-made, 476 scones, 485 Diabetin, 84 Diarrhœa, 854 Diarrhœa in infants, 253, 259 due to lactic acid, 31 from milk, 37 nervous, 355 salt-free diet in, 416 summer, 261 Diastase, 178 Diastased farina, 183 Diathesis diet in diathetic tendencies, 194 Diet, convalescent, 292 Diet cures, 520 Diet during childhood, 198 Diet in old age, 203 Diet, during pregnancy, 211 during puerperium. 213 during school life, 201 effect on urine, 410 for gouty child, 200 for nervous child, 201 for tuberculous child, 200, 203 fruit, 538 improperly balanced, 217 influence of intestinal bacteria on, 17 light, hospital, 548 meat and hot-water, 534 milk, 538 in obesity, 498 prescribing of, 6, 219 prescribing of, for infants, 248 protein, hospital, 549

Diet, purin-free, 531 sudden change of, 18 to modify size of child. 212 vegetarian, 520 Dietaries, economical, 216 hospital, 545 ill-balanced, 217 Dietary for disease, general rules, 219 standards, 6 Digestibility of foods, 4 Digestion, 7 Digestion, artificial, 171 Digestion, bacteria in, 15 factors modifying, 18 Dilated stomach, 339 Dill, 130 Dinner toast, 93 Diphtheria, 290 Diphtheria, alcohol in, 152 Dipsomaniacs, cayenne pepper for, 129 Di-sac harids, 82 Double cream, 39 Dough, 90 Dried foods, 187 Drinking-waters, 133 Dropsy, diet for, 408 salt-free diet in, 416 Ducks, 58 Dulcin, 85 Duodenum, digestion in, 9 ulcer of, 337 Dutch cheese, 43 Dysentery, 359 Dyspepsia, 314 Dysphagia, 486 Dysphagia, blancmanges for, 439 breadcrumbs for, 439 cheese for, 438 creams for, 439 custards for, 438 gelatine for, 439 iced foods in, 437 EAST Indian coffee, 138 Ebstein regime in obesity, 496

Ebstein regime in obcsity, 49t Echinococcus in food, 192 Eczema, 519 Edam cheese, 42 Eel, 63 Egg albumin, 45 in puro, 165 baked, 49 boiled, 48 composition of, 45 digestibility of, 451 drink, 47 fats of, 46 flip, 48 jelly, 302 plant, 121 poached, 48 Egg powder, 47 rumbled, 49 with brandy, 48 yolk, 45 Eggs, 45 Eggs, added to soups, 72 as a fever diet, 270 cooked, 48 digestibility of, 46 for children, 197 idiosyncrasy to, 46 in convalescence, 299 in omelet form, 300-301 in proprietary foods, 167 nutritive value of, 45 raw, 47 raw, manner of using, 47 savoury, 486 scrambled savoury, 164 snowball, 301 substitutes for, 47 with meat extract, 164 Egyptian lentil, 104 Emetic from mustard, 129 Endive, 119 Endocarditis, 401 Energy, evolution of, 13 Enteric fever, 277 Enteritis, acute, in infants, 254, 261, 265 catarrhal, 355 in children, 265 lactic bacilli treatment of, 543 Enterokinase, 9 Enteroptosis, 344 Enterospasm, 363 Epilepsy, 506 Ergot, 100 Ergotism, 192 Eschalot, 120 Esco beef juice, 165 Essence of vanilla, 130 Essences, meat, 75 Ethers in wines, 150 Eucasin, 158 Evaporated cream, 39 fruits, 107 Extractives of meat, 53 FÆCES, composition of, 10 effects of lactic bacilli on, 544 in infants, 229, 258-259 Fairchild's panopeptone, 179 Falona, 169 Farina, 96 in milk, 36

Farola, 96 Fat, in cow's milk, character of, 236 deficiency of, cause of rickets, 266 in eggs, 46 in inlancy, 230, 231, 262

Farinaceous foods, 527

Fat, in stools of infants, 259 neutral, II of meat, 53 of milk, 31 of vegetables, 80 Fats, I, 2 absorption of, II as protein-sparers, 13 easily digested, 319, 474 for children, 196 metabolism of, 15 Fatigue, effect of alcohol on, 143 Feeding, artificial, of infants, 235 practice of, 241 bottles, 245 cups, 220 forced, 224 general rules for, 219 improper, in infants, 254 nasal, 225 Feeding, rectal, 221 Fennel, 130 Fenugreek. 131 Fermentation in breadmaking, 90 of grape juice, 147 in bowel, 346 Ferments, digestive, 171 dried powders, advantages of, 171 in therapeutics, 171 preparation of, 171 Fever, alcohol in, 276 food (Brand's), 270 importance of fluid in, 268 meat infusions in, 270 Fevers, dietary in, 267 Figs, 106, 110 Filberts, 113 Findon haddock, 61 First Swiss condensed milk, 156 Fish, 58 Fish, baked in batter, 207 in convalescence, 305 cheap variety, 216 chemical composition of, 61 classification of, 59 cod roe, 207 curried, 208 decomposition of, 60 dishes for aged, 207 for the gouty, 449 haddock roes, 207 and tomatoes, 207 in convalescence, 305 kedgeree, 208 phosphorus in, 24 powder, 167 quenelle in convalescence, 307 roe, grilled and fried, 207 soufflé, 488 scalloped, 208

Fish, seasons for, 60 selection of. 60 smoked, 187 sole, steamed, 209 soup. 303 soufflé, 208 steamed, in convalescence, 306 stewed, in convalescence, 306 varieties, 60 whiting, steamed, 209 Flank of beef, 52 Flatulence, 318, 365 Flavouring agents, 128 Flesh composition, 50 characteristics of good, 54 Fletcherism, 529 Florador, 96 Flounders, 62 Flour, 89 baked, 274 banana, 524 gluten, 88 malt, 180 mouldy, 192 preparations, 89, 95 varieties of, 89 wheaten, 89 Food, absorption of, 10 Food accessories, 127 Food, adulteration of, 190 chemical composition of, 3 chlorine in, 126 condiments, 127 deficiency in lime, 126 diseases caused by, 191 dried, 187 fever, 350 flavourings, 128 freezing of, 188 fruits, 105 general serving of, 220 heat value of, 3 idiosyncrasies, 26 iron in, 127 malted, 181 mineral salts in, 125 parasites in, 192 phosphorus in, 127 physiological properties of, 4 poisoning from flesh, 191 potassium in, 126 preservatives, 187 ptomaines in, 191 rate of digestion, 4 required for children, 24, 193 for lactation, 25 for old age, 203 for pregnancy, 211 for women, 25 requirements, 20 seasonal variations in, 26

Food, smoked, 187 sodium chloride in, 126 temperature of, 19 urine and, 410 use of alcohol, 141 Foods, animal, 50 Foods, proprietary, 155 Foods, vegetable, 79 Foods, acidity of, 127 alkalinity of, 127 antiseptic substances used in, 189 canned, 188 carbohydrate, 79 for infants, 241, 244 refrigeration, 188 salted, 188 salts in, 126 Forced feeding, 224 Formaldehyde in milk, 31, 37 Formic acid in wine, 149 Fortified cocoa, 139 wines, 148 Fowl, 58 ragoût of, 309 Frame food, 89, 168 Franco-Swiss food, 170 Franz Josef, 135 Freezing of food, 188 Friederichshall, 135 Fruit, cooking of, 107 cures, 538 digestibility of, 107 eating, 106 juice, 275 preserving of, 107 ripening of, 105 soups, 108, 275 sugar, 82 syrups, 108 uses of, 107 with whey cure, 539 Fruitarian cakes, 525 diet, 538 Fruits, 105 Fruits, evaporated, 107 for children, 198 for the aged, 210 over-ripe, effects of, 108 Frying, 67 Full-weight condensed milk, 156 Fungi, 113 edible, characters of, 114 poisonous, II3 Fusel oil, 144 Gall-stones, diet in, 373 Game, 58

Game, 58 soup, 303 Garlic, 120 Gases in indigestion, 17, 314, 346 Gastric catarrh, 822

Gastric catarrh, acute, 323 in children, 325 chronic, 324 juice, 8 Gastric ulcer, 330 Gastritis, 322 from fruit-eating, 108 Gastro-enteritis, acute, in infants, 261 from milk, 37 in children, 265 Gastroptosis, 344 Gastrorhexis, 337 Gavage, 224 Geese, 58 Gelatine jelly, to make, 35 as diluent of milk, 35 in fever, 271 metabolism of, 14 source of sweet jelly, 273 Germ bread, 93 of wheat, phosphorus in, 24 German lentil, 104 Gigot, 55 Gin, 145 Gin, alcohol in, 144 Ginger, 129 ale, 135 beer, 129, 135 wine, 129 Glaxo dried milk, 158 Gliadin, 88 Glidine, 168, 479 cakes in diabetes, 479 Gloucester cheese, 43 Glucose, 83 in honey, 85 in rectal-feeding, 223 Gluten, 88 and almond bread, 479 bread, 94, 477 flour in diabetes, 476, 477 macaroni, 480 vermicelli, 480 Glutenin, 88 Glycerine as flavouring agent in diabetes, 475 in meat juices, 165 Glycosuria, 470 Glycosuria, alimentary, 489 beverages in, 473 cause of, 470 Goat, milk of, 29, 32, 235 Goitre, 515 Goitre, exophthalmic, 516 Goose, 58 Gooseberries, 106, 110 Gorgonzola cheese, 42 Gout, 444 Gout, alcohol in, 153 beverages in, 453 causes of, 444

Gout, illustrative dietaries, 456 lactic bacilli treament of, 543 meat foods in, 446 and hot-water cure, 449 milk foods in, 449 mineral waters in, 455 pancreatic reaction in, 451 soups in, 447 stimulants in, 453 strawberries in, III use of drinking-water, 454 use of sweets in, 451 vegetarian regime in, 452 Gouty child, diet for, 194 diathesis, diet for, 194 Grain, source of alcohol, 144 poisoning, 192 whisky, 144 Gramalt, 181 Grand bouillon, 73 Granola, 96 Granose, 96 Granular contracted kidney, 412 Grape cure, 538 Grape fruit, 109 juice for wine, 147 sugar, 82, 144 Grapes, 106, 110 source of alcohol, 144 Gravel, 418 Greengages, 109 Green Mocha coffee, 138 vegetables, 117 walnut, 112 Greens, 118 Grilling, 66 Grinding, effect of, 186 of wheat, 88 Groats, 97 Grouse, 58 poisoning from, 192 Growth, influence of excessive meat diet in, 565 Gruel, barley-meal, in convalescence, 296 dietetic, 481 malted, in convalescence, 296 milk, in convalescence, 296 oatmeal, in convalescence, 296 peptonised, 173, 174 port wine, in convalescence, 296 Guavas, 108 HADDOCK, 61 Halibut, 61, 62 Hæmatemesis, 331 Hæmoptysis, 435

Hæmorrhage, cerebral, 507

typhoid fever, 284

Hæmorrhoids, 366

Hard tack, 95

INDEX

Hare, 56 poisoning from, 192 Haricot beans, 103 "Haricots rus," 104 Harrogate mineral-waters, 135 Hazel nuts, 113, 475 Headache, 505 Heart as article of diet, 57 Heart, diseases of, 399 Heart, acute disease of, 401 chronic disease of, 402 salt-free diet in, 416 dilated, diet in, 404 functional disease of, 400 the senile, 407 Heat, effect on fat, 66 on proteins, 66 evolution of, 13 Height and weight table for adults, 493 for children, 195 Hemp oil, 80 Herring, 63 Hickory nuts, 113 Hipi, composition of, 163 Hock, 149, 150 Hoff's malt extract, 180 Holland gin, 145 Hollandia condensed milk, 156 Homax, 180 Hominy, 99 Honey, 82, 85 Horlick's invalid food, 183 malted milk, 177, 241, 250 Horse-radish, 119, 131 Horsley on alcohol, 140 Hospital dietaries, 545 Hospital dietaries, classification of, 548 Hot water, meat and, cure in gout, 449 Hot-water, meat and, diet, 534, Hough, 52 Hovis bread, 89, 94, 293 babies' food, No. 1, 183 No. 2, 182 flour, 89 No. 1 food for infants, 241 Human milk, 29 composition of, 231 Humanised condensed milk, 157 Hungarian wines, 150 Hunjadi Janos, 135 Husk of wheat, 88 Hyperacidity, 826 Hyperacidity, value of milk in, 36 Hyperchlorhydria, 326 Hyperchlorhydria, casein preparation in, 158, 160 milk and carbohydrate diet in, 36, 329 protein diet in, 329

Hyperpeiesis, 398

ICE cream, 40 Iceland moss, 114 Ideal condensed milk, 156 Idiopathic anæmia, 388 Idiosyncrasy, effect on diet, 26 Imperial drink, 276 Imperial Granum food, 169 Indian corn, 98 meal, 99 melon, 121 pale ale, 146 Indigestion, 814 Indigestion in children, 320 intestinal, 349, 352 of pancreatic origin, 377 skimmed milk in, 538 whey cure for, 538 Indol, 10, 16 Infant, feeding of, in disease, 251 Infant, feeding of, in health, 226 Infant, constipation in, 251 diarrhœa in, 253 of, by wet nurse, 232 foods, 155 mixed feeding of, 234 premature, diet for, 249 Infants, weight of, 233 Infective diseases, diet in, 267 Influenza, 290 alcohol in, 153 Insane, diet for, 502 Insomnia, 505 Intestinal indigestion, 349 Intestines, diseases of, 346 Intestine, bacterial flora of, 15, 17 colic of, 253, 363 enteroptosis, 344 fermentation, 346 flora, 15, 17 inflammation of, 355 lactic bacilli treatment of, 543 obstruction of, 364 putrefaction in, 348 tuberculosis of, 433 ulceration of, 363 Invalid Bovril, cost of, 162 Invalid foods, 188 Invalid foods in convalescence, 293 fruits, 107 Invert sugar, 82, 85 Irish moss, 114, 485 malt whisky, 145 Iron, 23, 127 in meat, 53 Isinglass, 59 Italian wines, 150 Italienne sauce, 311 JAMAICA coffee, 138 pepper, 130

Jams, 107, 108 sugar in, 85 Jaundice, malignant, 372 simple, 371 Jellies, 108, 299 adulteration, 190 for dysphagia, 439 lelly, carrageen, 485 chicken, in acute fever, 272 cream, 301 egg, 302 from invalid food, 185 from Irish moss, 485 lemon, 274 orange, 274 peptonised, 175 port wine, 274 sweet, 273 vcal, in fever, 272 whipped, 274 Jerusalem artichoke, 116 Johannis, 135 John Bull No. 1 food, 177 No. 2 food, 182 John Dory, 62 Juice, fruit, 275 Junket, 33 KALARI biscuits in diabetes, 476 Kale, 118 Kaukoor, 121 Kephir, 44 cure, 540 in fever, 270 Kepler's malt extract, 180 Kernel of wheat, 88 Ketchup, 114 Kidney bean, 103 Kidney, diseases of, 410 Kidney, tuberculosis of, 417, 439 Kidneys as an article of diet, 57 Kippers, 63 Kissingen, 135 Knife-blade test for good meat, 54 Koch's meat peptone, 179 Kornules, 524 Koumiss, 33, 44 cure, 540 in fever, 270 Kronthal, 135 Kufeke's infant food, 182 Kümmel, 146 Kemmerich's meat peptone, 179 LACTALBUMIN, 31, 236

Lactation food required, 25 Lactic acid therapy, 540 Lactic acid bacilli, 16, 230 effect on stools, 544 cause of diarrhœa, 31 in cheese, 43

Lactic acid bacilli, cases benefited by, 543 mode of administering, 543 St Ivel cheese, 543 Lactigen, 543 Lacto-bacilline, 541 Lacto-vegetarian diet, 520 uncooked foods, 529 Lactose, 84 Lacumen dried milk, 158 Lacvitam dried milk, 158 Lager beer, alcohol in, 146 Lamb, 56 Laparotomy, diet after, 338, 345 Lard adulteration, 190 Large intestines, catarrh of, 357, 360 Laryngeal tuberculosis, 436 Lathyrism, 192 Leek, 120 Leeks, to cook, 123 in convalescence, 311 Leg of mutton, 55 Legumes, 101 Legumin, or vegetable casein, 79 Lemco, 162 Lemonade, 135, 276 peptonised, 174 Lemon jelly, 274 Lemons, 106, 109 Lenhartz diet for gastric ulcer, 385 Lentils, 104 composition, 104 varieties, 104 Lettuce, 117, 119 in convalescence, 3II to prepare, 122 Leucine, 16 Leukæmia, 391 Levulose, 82, 84 Lichenin, 114 Lichens, 114 Liebig's baking-powder, 91 extract, composition of, 163 peptone, 179 Lienteric diarrhœa, 355 Lime, deficiency in food, 126 in food, 126 juice, 109 water as diluent for milk, 34, 238 Ling, 62 Linseed oil, 80 Lipton's fluid beef, 165 Liqueurs, 146 Liquids for the aged, 210 Liquor carnis, 165 pepticus, 172 pancreaticus, 172 Lithæmia, 418 Lithia water, 134 Liver, diseases of, 870 Liver as a food, 57

Liver, cancer of, 376 cirrhosis of, 375 salt-free diet in, 416 influence of diet on, 597 Lobster, 63, 64 Locomotor ataxia, 503 Loeflund's cream emulsion, 177 milk, 176 Loin of mutton, 55 " Longings," 212 Lungs, diseases of, diet in, 512 MACARONI, 96, 313 gluten, 480 method of boiling, 313 Macaroons, II2 Mace, 130 Mackerel, 63 Madeira, 151 Magnesium carbonate in milk, 37 Maize, 98 in beermaking, 146 Maizina, 99 Malabar coffee, 138 Malaria, 291 Malnutrition in infants, 254-255 Malt extracts, 178 Malt extract in indigestion, 318, 350 infusions, 180, 181 substitutes for, in brewing, 146 sugar, 82, 84 whisky, 144 Malted foods, uses of, 180 gruel in convalescence, 296 to make, 181 milk for infants, 250 Maltico, 177 Maltine, 181 Malting, 84 Maltose, 84, 178 Man, food requirements of, 20 Manhu infant food, 177 Manihot utilissima, 117 Mannite, 84 Maple sugar, 82, 83 Maranta arundinacea, 116 Maraschino, 109 Marasmus, 255 Mare, milk of, 29, 32, 235 Margarine, 41 Marjoram, 130 Marmalade, 109 Marr's food, 169 Marrow-bones, method of cooking, 197 as a diabetic food, 474 toast, 197 Marsala, 151 Marvis, 167 Mason's beef-tea, 162 essence, composition of, 163 Mastication by children, 193

Mastication, defective, effects of, 8, 317 M'Dougall's baking-powder, 91 Meals, cheap, 216 Meals, during school life, 201 for children, 193 hurried, 18 cause of indigestion, 317 in old age, 203 in typhoid, 280 irregular, 18 cause of indigestion, 317 Measles, 290 Meat, 50 Meat, acids in, 53 and malt wine, 151 boilings, 73 broth peptonised, 174 cakes in Salisbury diet, 535 carving of, 53 characters of good, 54 chemical composition, 51 consumption of, 565 diet in tuberculosis, 431 dishes for aged, 209 excessive, diet, 565 influence on kidneys, 578 on liver, 597 on reproductive glands, 587, 589, 608 on thyroid gland, 557, 558, 564, 575, 612 extracts, 162 extract custard, 164 with eggs, 164 milk, 164 with rice, 313 soup, 164 factors affecting composition, 50 foods for children, 198 for convalescence, 305, 307 for gouty, 449 hanging of, 53 infusions, 75, 270 juices, 77, 165, 312 juice, proprietary, 165 with milk, 164 lozenges, 167 peptonised, 174, 176 potted, 474 powders, dried, 166 ptomaine poisoning by, 191 raw, in tuberculosis, 534 smoked, 187 tea, peptonised, 174 teas, 75, 162 varieties of, 54 Meatose, 523 Meatox, 167 Meats, cheap. 215 digestibility of, 65 Medicated wines, 151

Medicinal waters, 135 Mellin's food, 183, 241 Melon, 121 Menstruation in lactation, 232 Mental work, influence on digestion, 19 Metabolism, 18 Metabolism, effects of alcohol on, 141 Metchnikoff, lactic bacilli therapy, 540 Méteil, 100 Meteorism, 365 Meteorism in typhoid, 284 Migraine, 506 Miles, Eustace, foods, 523, 526 Milk, 28 Milk and cereal foods, 168 Milk cures, 588, 498 Milk adaptation for the sick, 33, 237 adulteration, 31, 37, 190 alkalis with, 34 and cinnamon, 37 antiscorbutic action of, 32 application of heat to, 237 arrowroot, 297 artificial, in glycosuria, 472 ass's, 235 bacteria in, 236 blancmange, 301 boiling of, 35 Bovril, 36, 164 carbohydrate, 84 chocolate peptonised, 176 citrated, 253 clinical uses of, 36 clotting, 33 cocoa-nut, II3 coffee, 36 cold, 173 composition of, 29, 235 condensed, 155, 240 contaminations, 37, 245 cornflour, 297 curdling, 33 digestibility of, 33 diluents for, 33 diuretic effects of, 36 dried, 158 effect of food on, 30 effects of, on intestinal bacteria. 17 effervescent, 173 fat, 31 goat's, 235 gruel in convalescence, 296 peptonised, 174 "guaranteed," 37 human, composition of, 231, 235 humanised condensed, 157 impurities, 37 influence of, on putrefaction, 229 in hyperacidity, 36 keeping of, 38 laboratories, 160

Milk lemonade, peptonised, 174 malted, for infants, 250 minerals in, 32 mixture, predigestion of, for infants. 253 modifications of, 160, 238, 269 natural souring of, 31 nutritive value, 35 oxygenated, 161 pancreatised, 173 pasteurised, 237 peptonised, 173 powders, 158, 175 predigested, 175 preservatives, 37 products pre ligested, 175 proteins, 30 puddings, 297 punch peptonised, 174 reaction of, 29 regime in typhoid, 278 scalded, 237 separated, 32 skimmed, 32 skimmed, cure by, 538 Somatose, 178 soured, treatment by, 540 souring of, 31 specific gravity of, 31 sterilised, 237 sugar, 31, 84 tea, to make, 36 with starch, 36 Milkmaid condensed milk, 156 for infants, 240 Milled barley, 101 Millet, 99 Milo food, 177 Minced beef for convalescence, 311 Mincemeat, adulteration of, 190 juice, 312 Mineral constituents of food, 125 Mineral constituents of meat, 53 foods required, 23 salts in vegetables, 24, 80 waters, 134 Minerals in milk, 32 Mint, 119 Mitchell Weir treatment, 508 Mixed feeding of infants, 234 Modified milk prescriptions, 160 Molasses, 83 malted, 144 sources of vinegar, 128 Mollusca, 64 Mono-saccharids, 82 Moseley's food, 182 Mosquera beef meal, III, 167 meat, 179 Mostelle grape juice, 170 Mouth, digestion in, 8

Mouth, toilet of, in fever, 268 Mucous colitis, 860 Mucous colitis, bland diet for, 362 cellulose dict for, 362 in children, 265 Muffler's food, 167, 170 Mulberries, 110 Mush, 99 Mushroom, 114 ketchup, II4 Mushrooms in diabetes, 483 au gratin, 487 Mussel, 64 Mussels, poisoning by, 191 Mustard, 128 Mutton, 54 Mutton broth, 302 tea, 75 Mycetoma aceti in intestine, 16 Myosin in meat, 53 Myxædema, 515 NASAL feeding, 225 "Natives," 64 Natural wines, 148 Neck of beef, 52 Nectarines, 109 composition of, 106 Nephritis, acute, 411 Nephritis, chronic, 412 lactic bacilli treatment of, 543 salt-free diet in, 416 subacute, 412 Nervous children, 504 diarrhœa, 355 Nervous diseases, 501 Nestlé condensed milk, 156, 24c, 249 Neuralgia, 506 Neurasthenia, 508 Neurine, 16 Neurotic child, diet for, 201 Neville process of breadmaking, 91 New bread, characteristics of, 92 Nicholl's food of health, 182 Nitrogen, daily requirements of, 21 Noorden, Von, diet in obesity, 497 Nursing mother, drugs 10, 232 food for, 232 Nut preparations, 522 for diabetics, 475 vego, 523 Nutarian diet, 520 Nutmegs, 130 Nutrient enemata, 224 suppositories, 224 Nutrose, 31, 102, 158 food, 169 Nuts III Nuttoiene, 523

OATCAKES, 98 Oatmeal, 98, 215 cooking of, 98 diet in diabetes, 489 effects of, on thyroid gland, 602 gruel in convale cence, 296 water, to make, 35 Oats, 97 grinding of, 97 rolling of, 97 Obesity, 492 Obesity, Banting's diet, 494 Carlsbad regime, 497 causes of, 492 due to alcohol, 142 Ebstein regime in, 496 fluids in, 499 in elderly subject. 407 milk diet cure of, 498 Oertel system. 495 pregnancy with, 212 principles of treatment, 493 Salisbury diet in, 498 summary of treatment, 500 Von Noorden diet, 497 Obstruction, intestinal, 364 Oertel system in obesity, 495 Offal of wheat, 89 Oil of carraway 130 from ginger, 129 from pepper, 129 of juniper, 14 of mustard, 128 Oils, 80 essential, 80 volatile, in tea, 137 Old Tom gin, 146 Oleo-margarine, adulteration, 190 Olive oil, 80, 110 adulteration, 190 Olives, 110 Omelet with bread, 301 savoury, 301, 483 soufflé, 300 sweet, 300 with tomatoes, 301 Omelets, how to make, 300 Onions, 116, 120 composition of, 117 in convalescence, 312 to cook, 124 Operations, dietetic after-treatment, 345 Opmus food, 169 Orange jelly, 274 juice, 109 Orangeade, 276 Oranges, 109 bitter, 109 composition of, 106 Oswego, 99 Over-drinking, 217

Over-feeding, 217 Ovo, 47 Ox, mode of cutting up an, 52 Oxalate of lime, 23 Oxaluria, 418 Oxine extract, composition of, 163 Oxo, composition of, 162, 163 Oyster soup, 304 Oysters, 64 au naturel, 305 in Salisbury diet, 536 peptonised soup, 175 poisoning from, 192 scalloped, 305 PADDY, 100 Paget's malted farina, 183 Palm oil, 80 Panada, chicken, 308 veal, 308 Pancreas, disease of, 377 Pancreatic juice, 9, 11 reaction, value of, 377, 451 Pancreaticum, extractum, 172 Pancreatine, saline essence of, 172 Pancreatised foods, 173 milk in rectal feeding, 224 Pancreatitis, 377 Panopeptone, 178 Parmesan cheese, 43 Parsley, 119, 130 Parsnips, 116 Partridges, 58, 309 Pasteurised milk, 237 Pastry, 95 Patent breads, 94 flour, 89 Patent foods, 154 Pavy on carbohydrates, 12 Pea nut, 102 Peaches, 106, 109 Peacock's condensed milk, 156 Pears, 106, 108 Peas, composition of, 101 dried, 102 fresh, 102 green, 102 varieties, 102 Pease brose, 102 pudding, 103 Pecan nuts, 113 Pectin, 105 Pectose, 80, 105 Pellagra, 98, 192, 501 Pemmican, 167, 170 Peperine, 129 Pepper, 129 black, 129 cayenne, 129 white, 129 Pepsencia, 172

Pepsin, 171 medium for, 171 powders, 172 saline, essence of, 172 uses of, 172 Peptogenic milk powder, 175 Peptones, 9, 172 Peptonised foods, 171 Peptonised blancmanges, 175 cocoa, 185 and milk, 175 coffee, 176 condensed milk, 175 food, uses of, 172 gruel, 173 jelly, 175 meat, 174 broth, 174 tea, 174 milk, 173 chocolate, 175 cold process, 173 gruel, 174 lemonade, 174 punch, 174 oyster soup, 175 soup, 175 Peptonising agents, 171 pellets, 173 tubes, 172 Percentage method of milk-feeding, 160. 239 of alcohol in beverages, 144 Pericarditis, 401 Periwinkle, 64 Pernicious anæmia, 388 vomiting, diet in, 214 Perry, 151 Pheasants, 58 Phenol, 16 Phosphate of lime, 32 of potassium, 32 Phosphaturia, 419 Phosphorus, 24, 127 Pickles, 128 Pigeons, 58 Pilchards, 63 Piles, 366 Pineapple, 106, 111 Pine kernels, 113, 475 Pistachio, 113 Plaice, 62 Plasmon, 31, 159 Plasmon arrowroot, 160 biscuits in diabetes, 479 blancmange, 160 butter, 159 chocolate, 160 cocoa, 160

in diabetes, 476

milk, 159

INDEX

Plasmon porridge, 159 powder, 159 prepared, 159 quantity to use, 159 snow cream, 159 tea, 160 Pleurisy, 513 Plums, 109 Pneumonia, 288, 513 Pneumonia, broncho-, 513 stimulants in, 288 Poisoning from grains, 192 ptomaine, 191 Poisonous fungi, 113 Polenta, 99 Poluboskos, 94 Popcorn, 99 Poppy oil, 80 Pork, 58 Porridge, value of, 98, 215 from almonds, 481 from cocoa-nuts, 481 Port, 144, 150 Port-wine gruel in convalescence, 295 jelly, 274 Porter, 146 Post-operative dietetic treatment, 345 Pot-au-feu, 73 Pot barley, IOI Potash water, 134 Potassium, 24, 126 Potatoes, 115, 452 alcohol from, 144 in beermaking, 146 sweet variety, 115 value in scurvy, 115 Poultry, 58 Prairie oyster, 47 Prawns, 64 Predigested preparations, 171 Predigested meats, 176 milks, 175 Predigestion of milk for infants, 239, 253 Pregnancy, 211 Pregnancy, abnormal diet in, 214 diet to modify size of child, 212 food requirements of, 25 Premature infant, diet for, 249 Prescribing of diet, rules for, 219 Prescribing of diet for infants, 248 Preservatives, food, 187 Preserving of fruits, 107 Primary anæmia, 382 Prolacto bread, 476 Proprietary foods, 154 Proprietary food, carbohydrate, 168 combination, 170 for infants, 241, 244 made from meat, 161 types of, 155

Proprietary food, vegetables, 168 with egg, 167 Pro-secretin, 9 Protein, 160 absorption of, II bread in diabetes, 479 digestion of, 8 excess of, 14, 217 influence on kidneys, 578 on liver, 597 on reproductive glands, 587, 589, 594, 608 thyroid gland, 557, 558, 564, on 575, 604, 612 of barley, 100 sparers of, 23 vegetable, 79, 476, 522 Proteins suitable for children, 196 gluten, 88 in diabetes, 476 in growth, 14 in maize, 98 in meat, 53 in pulses, IOI metabolism of, 13 of milk, 31 Protene, 31, 479 flour, 158 Proteolytic ferment, 9 Protose, 523 Provost oats, 98 Prune, 109 composition of, 106 Pruritus, 519 Psoriasis, 519 Ptomaine poisoning, 191 Ptyalin, 8 Pudding, almond, 486 arrowroot, 297 bread and butter, 298 cornflour, 297 ground rice, 298 milk, 428 rice, 298 sago, 298 semolina, 298 Puddings, 95 Puddings for children, 198 for the gouty, 453 made with invalid food, 186 Puerperium, diet in, 213 Pulled bread, 96 Pulses, 101 Pulses in vegetarianism, 523 Pumpkin, 121 Purée, 73 Purin-free diet, 581 Purin-free diet, advantages and disadvantages of, 533 Purins in food, 531 nature of, 532

Puro, 165 Putrefactive bacteria, 16 action of, 10 decomposition in fæces of infants, 229 Pyelitis, 417 Pyloric stenosis in infancy, 260 QUAILS, 58 Quaker oats, 98 Quenelle of fish in convalescence, 307 Quenelles, beef, for convalescence, 312 Quinces, 108 Quinsy, 291 RABBIT, 56 ragoût of, 309 soup, 303 Ragout of fowl, 309 of rabbit, 309 Raisins, 110 Raisin tea, 345 Raspberries, 110 composition of, 106 Raw eggs, 47 and invalid food, 186 meat in tuberculosis, 430 Rectal feeding, 221 Rectal feeding, foodstuffs in, 222 management, 221 Red herring, 63 wines, 147 Renal disease, diet in, 410 Rennet, 40 Respiratory diseases, diet in, 512 Rest and exercise in relation to diet, 25 Rest cure, 508 Revalenta arabica, 104 Rheumatic fever, 288 Rheumatism, alcohol in, 153 buttermilk in, 465 Rheumatism, chronic. 463 Rheumatism, lactic bacilli treatment of, 543 Rheumatoid arthritis, 465 Rheumatoid arthritis, buttermilk in, 468 Rhubarb, 121 composition of, 117 Ribs of beef, 52 Rice, 100 Rice, boiled, in convalescence, 312 digestibility of, 100 flour in breadmaking, 92 uses of, 100 in beermaking, 146 Italian, 313 meat extract with, 313 method of boiling, Milan, 313 pudding. 298 soup, 302 water. 275 to make, 35

Rice with cheese, 313 Rickets, 265 from boiled milk, 245 Ridge's food, 169 Rigor mortis, 53 Rio coffee, 138 Rislacto biscuits in diabetes, 476 Roasting, 66, 67 Robinson's groats, 97, 169 patent barley, 169 Roborat, 168, 525 Roe, 24, 65 Rolled oats, 97 Roots, 114 Roquefort, 43 Rose's condensed milk, 156 Rotch's system, 160 Round, 52 Roundworm in food, 192 Rubner, food requirements, 20 Rum, alcohol in, 144 Rump, 52 Run honey, 85 Runner of beef, 52 Rusks, 94 Russian tea, 109 wheat, 87 Rye, 93 SACCHARIN, 85, 475 Sago, 117 pudding, 298 water, 297 Salad vegetables, 119 Salicylic acid as a preservative, 189 in milk, 31, 37 Salisbury diet, 584 Salisbury diet, in obesity, 498 oysters in, 536 urine in cases of, 535 Salivary secretion, 8 Salivation, diet for, 214 Salmon, 63 Salt, daily amount, 126 deficiency of, in pellagra, 192 free diet in nephritis, 416 in other diseases, 416 in rectal feeding, 223 Salted foods, 188 Salts in cow's milk, 236 absorption of, 12 in medicinal waters, 135 Salutaris water, 134 Samp, 99 Sanatogen, 158 Sanose, 158, 167 Sarcinæ, 16 Sardines, 63, 485 Sauce, bread, 308 cheese, 488 custard, 299

Sauce, Hollandaise, 484 Italienne, 311 M yonnaise, 486 Tartare, 485 white, 305 Sauces, with vinegar, 128 Sauerin, 543 Sauerkraut, 118 Sausages, 58 Sautéing, 69 Savore, 184 Savory & Moore's fluid beef, 179 food for infants, 241 invalid food, 184 meat peptone, 178 Savoury omelet, 301, 483 Savoy, 118 Saxin in diabetes, 475 Scalded milk, 237, 245 Scalloped oysters, 305 Scarlet fever, 289 Scarlet fever, infection from milk, 37 runner, 104 School dietaries, 201 Sciatica, 506 Scotch broth, 73 whisky, 145 Scott's Midlothian oatflour, 97, 169 Scraped beef, 535 Scurvy, 392 Scurvy, cause of, 126 from boiled milk, 245 from buddised milk, 161 in infants, 256 Seakale, 118, 123 Season, effect on food, 26 Secretin, 9 Sedentary life, food requirement of, 20 Seeds, 86 Seltzer, 134, 135 Semolina, 96, 186, 298 Senile heart, 407 Separator cream, 39 Serving of food, 220 Shaddock, 109 Shallots, 120 Sheep, mode of cutting up a, 55 Shellfish, 64 Sherry, 144. 150 Shin of beef, 52 Ship biscuits, 95 Shoulder of mutton, 55 Shredded wheat, 96 Shrimps, 64 Sick headache, 506 Sirloin, 52 Skate, 62 Skatol, 16 Skimmed milk, 32 cure, 538 Skin, diseases of, 517

Skin affections in children, 518 Sleep, 19 Sloes, 109 Small intestine, digestion in, 9 Smallpox, 290 Smelts, 62 Smith's patent, 89 Smoked foods, 187 Snipe, 58 Soaps, intestinal, II Soda-water, 134 Sodium, 24, 126 bicarbonate in milk, 34 chloride, 126 free diet, 416 citrate added to milk, 239 Sole, 62 Somatose, 167, 178 Sorghum, 99 Soufflé, chicken, 308 fish roe, 488 Soup, 67, 71 Soup, brunoise, 206 clear, 74, 271 fish, 303 for gouty subjects, 447 from vegetarian stock, 448 fruit, 108, 275 game, 303 lentil, 206 making of, 72 nutritional value of, 71 oyster, 304 peptonised, 175 peptonised, 175 potato, 206 rabbit, 303 rice, 302 and tomato, 206 varieties of, 72 veal, 302 Soups, 71 for the aged, 205 for children, 198 Sour milk treatment. 540 Sour milk chocolates, 544 from decomposition, 236 in rheumatism, 465 in rheumatoid arthritis, 468 Soya beans, 104 Spaghetti, 96 Spanish onion, 120 Spare rib of meat, 52 Spearmint, 130 Spices, 129 Spinach, 117, 119, 122 with poached egg, 122 Spirits, 144 Spoiled bread, 92 Spores of fungi, 16 Sprats, 63

Sprue. 366 Sprue, strawberries in, III Squash, 117, 121 Starch, 81 Starch digestion in infants, 227, 228 in malted food, 180 in potatoes, 115 predigested, 181 substitutes for, 475 Starchy foods, excess of, cause of indigestion, 317 Steamed fish in convalescence, 306 Steaming, 66, 68 Sterilised milk, 237 Stewed fish in convalescence, 306 partridge, 309 Stewing, 67, 70 Stewing of meat, 70 Still wine, 149 Stilton cheese, 42 Stimulants for the aged, 211 effects of, 141 in fever, 276 Stock, 72 Stock to make brown soup, 74 vegetarian soup, 448, 527 white soup, 74 Stock pot, 73 Stomach, diseases of, 314 Stomach, cancer of, 343 catarrh of, 322 chronic ulcer of, 337 digestion in, 8 dilated, 339 gastroptosis, 344 in infancy, 228, 232 tube, feeding by, 224. 225 ulcer of, 330 of post-operative treatment, 338 Stools, 10, 229, 258 Stools, effects of lacto-bacilli on, 544 in infancy, character of, 229, 259 Stout, 146 Strawberries, 106, 110 in sprue, 369 St Galmier mineral water, 135 St Ivel cheese, 43, 544 Succinic acid in wine, 149 Succus entericus, 9 Suckling, 231 contra-indications to, 232 Sucrol, 85 Sucroses, 82 Suffolk cheese, 43 Sugar, 82 Sugar beet, 82 candy, 83 cane, 82 commercial, 83 corn, 98 coarse brown, 83

Sugar, effect of heat on, 83 for children, 199 free milk, 472 indigestion in infants, 258 invert, 82, 85 in milk, 236 in urine, 15, 470 in wines, 149 substitutes, 85, 475 Sugars, uses of, 82 varieties of, 82 Sulphuretted hydrogen, 16 Summer diarrhœa, 261 Sweetbreads, 56, 310, 487 Sweet jelly, 273 potato, II5 wines, 147 Sweets, 83 excess of, cause of indigestion, 317 Syboes, 120 Syntonin, 8 Syphilis, congenital, 261 Syrup, 83 TABES mesenterica, 440 Tænia solium, 192 Talifat dates, 530 T. & T. food, 182

Tannic acid in coffee, 138 in tea, 137 Tapeworm in food, 192 Tapioca, 116, 297 Tarragon, 119 creams, 488 Tartaric acid in wines, 149 Tea, 136 Tea composition, 137 cream, 39 drinking, excessive, cause of indigestion, 317 infusion, composition of, 137 poisoning from, 137 raisin, 345 varieties of, 136 Theinhart's hygiama, 177 infantina, 177 Theobroma, 138, 139 Thirst-quencher, milk as, 36 Thirst-quenchers, 275 Thyme, 130 Thyroid, diseases of, 515 Thyroid, effects of oatmeal on, 602 of protein diet on, 557, 558, 564, 575, 600, 612 Tilia, 160 Tissue-builders, I Toast, 93 dinner, 93 water, to make, 35 Tobacco as cause of arterio-sclerosis, 395

Toilet of mouth in fever, 268 Tomato, 121 composition of, 117 stuffed, 484 to cook, 122 Tongue, 56, 209 Tonsillitis, 291 Tragacanth in milk, 37 Treacle, 83 Trichina in food, 192 Trilactin, 543 Tripe, 56, 309 Trisket, 96 Triticumina, 182 Tritumen bread, 476 Trommer's malt extract, 181 Tropical regions, food for, 26 Tropon, 168 Trout, 62 Trypsin, 172 Tuberculosis, 420 Tuberculosis, abdominal, 441 anorexia in, 428 bladder, 439 cheap nutritious foods in, 426 7 eggs in, 422, 424 fat in, 422 fluid dietary in, 430 glandular, 439 impaired digestion in, 428 in children, 191, 266, 440 intermediate diets for, 432 intestinal, 364, 433 kidney, 439 larynx, 436 lungs, 420 meat dietary, 422, 431 milk in, 422 milk, infection from, 236 principles of feeding, 421 raw meat in, 430 surgical, 439 Tubers, 114 Tufnell's diet for aneurism, 408 Turbot, 63 Turkey, 58 poisoning from, 191 Turmeric powder, 131 Turnip, 116 tops, 119 Typhoid fever, 277 Typhoid fever, complications of, 284 convalescence of, 281 empty bowel theory, 286 hæmorrhage in, 284 milk infection, 37 milk regime in, 278 other systems of feeding, 285 starvation treatment of, 287 Typhoid fever, water - drinking in, 284

Typhus, 291 Tyrosine, 16 ULCER of duodenum, 337 of intestine, 363 of stomach, 330 Under-feeding, 215, 263 Unfermented bread, 92 Unleavened bread, 92 Uric acid diathesis 418 Urinary diseases, diet in, 410 Urine, acidity of, 410, 417 after asparagus, 119 diet and, 410 pancreatic reaction in, 377, 463, 465 pentose in, 377 sugar in, 470 Urticaria, 519 from strawberries, III VALENTINE's beef juice, 165, 179 Vanilla, 130 beans, 130 Veal, 51, 56 broth, 302 jelly, 165, 272 panada, 308 soup, 304 tea, 75 Veda bread, 94, 293 Vegetable albumin, 79 acids in tubers, 115 butters, 80 digestibility of, 118 fats, 80 Vegetable Foods, 79 Vegetable gums, 106 jelly, 80, 105 in Irish moss, 114 marrow, 121, 124 proprietary food, 168 proteins, 79, 80, 476, 522 salts, 80 Vegetables, economical, 216 for the aged, 210 for children, 198 for convalescence, 312 green, composition, 117 varieties of, 118 Vegetarian cheese, 526 diet, uncooked foods, 529 regime in gout, 452 soups, 448. 527 Vegetarianism, 520 Vegetarianism, advantages and disadvantages of, 530 cereals in, 524 fats in, 524 objections to, 521 practical dietaries in, 526

Vegetarianism, proteins in, 522 pulses in, 523 vegetable extracts in, 523 Vegota, 523 Vegox, 168 Velvet soup, 439 Vermicelli, 96 gluten, 480 Vichy water, 135 Vienna bread, 89, 94 Viking beef essence, 163 condensed milk, 156 Vinegar, 128 from malt, 128 from wood, 128 Vinsep, 166 Virol, 167, 170 Virvis, 167 Vitalia meat juice, 165 Voit food requirements, 20 Volatile acid in wine, 149 Vomiting in infants, 252, 256 of acidosis in children, 262 Von Noorden's diet in obesity, 497 in diabetes, 489 WALNUT ketchup, 112 oil, 80 Walnuts, II2 boiled, 480 Warren cooking-pot, 69 Water, 132 Water, absorption of, 12 aerated, 134 alkaline, 135 amount required daily, 132 as a therapeutic agent, 134 boiling, effect of, 134 chalybeate, 135 daily requirements, 132 drinking, effect on tissues, 133 errors in, 133 rules for, 134 value of, in typhoid fever, 284 hard, 133 hot, and meat in gout, 449 melons, 121 mineral, 134 of egg-white, to make, 47 sago, 297 soft, 133 starvation, 133 sweetened, 135 table, 135 with carbonic acid gas, 134 Weaning, process of, 234, 263 Weight of adults, 493 of children, 195 of infants, 233 Weir Mitchell treatment, 508 Welsh onion, 120

Wet nursing, 232 Wheat grain, 95 mill products, 89 parts of, 88 preparations of, 95 varieties, 87 Wheaten groats, 96 Wheatena, 96 Whelk, 64 Whey, 40 Whey cure, 588 Whey, preparation of, 41 value of, in fever, 270 in infant feeding, 238 Whipped jelly, 274 Whisky, 144 Whisky, alcohol in, 144 blends of, 145 White sauce, 123 wines, 148 Whitebait, 62 Whiting, 61 in milk, 37 Whole wheaten meal, 89 Whooping-cough, 289 Wiesbaden, waters of, 135 Windsor bean, 103 Wine jelly, 274 Wine, "turned," 149

Wines, 147 Wines, adulteration of, 151 bouquet of, 147 composition of, 148 fortified, 147 manufactured, 151 matural, 148 red, 148 red, 148 sparkking variety, 148 still variety, 148 white, 148 Woodcock, 58 Worcester sauce, 128 Work, effect on digestion, 19 Work's perfect food, 182 Wyeth's meat juice, 165

YAM, 115 Yeasts, 16 effect on bread, 90 in intestine, 16 Yolk of egg, 45 Yorkshire relish, 128

ZOMOTHERAPY, 534 Zwieback, 94 Zymine powders, 172

PRINTED BY OLIVER AND BOYD EDINBURGH