### Technical and Bibliographic Notes / Notes techniques et bibliographiques

Canadiana.org has attempted to obtain the best copy available for scanning. Features of this copy which may be bibliographically unique, which may alter any of the images in the reproduction, or which may significantly change the usual method of scanning are checked below. Canadiana.org a numérisé le meilleur exemplaire qu'il lui a été possible de se procurer. Les détails de cet exemplaire qui sont peut-être uniques du point de vue bibliographique, qui peuvent modifier une image reproduite, ou qui peuvent exiger une modification dans la méthode normale de numérisation sont indiqués ci-dessous.

Coloured covers / Couverture de couleur		Coloured pages / Pages de couleur
Covers damaged / Couverture endommagée		Pages damaged / Pages endommagées
Covers restored and/or laminated / Couverture restaurée et/ou pelliculée		Pages restored and/or laminated / Pages restaurées et/ou pelliculées
Cover title missing / Le titre de couverture manque	V	Pages discoloured, stained or foxed/ Pages décolorées, tachetées ou piquées
 Coloured maps /		Pages detached / Pages détachées
 Cartes géographiques en couleur	V	Showthrough / Transparence
Coloured ink (i.e. other than blue or black) / Encre de couleur (i.e. autre que bleue ou noire)		Quality of print varies / Qualité inégale de l'impression
Coloured plates and/or illustrations / Planches et/ou illustrations en couleur		Includes supplementary materials /
Bound with other material / Relié avec d'autres documents		Comprend du matériel supplémentaire
Only edition available / Seule édition disponible		Blank leaves added during restorations may appear within the text. Whenever possible, these have been omitted from scanning / II se peut que certaines pages blanches ajoutées lors d'une
Tight binding may cause shadows or distortion along interior margin / La reliure serrée peut causer de l'ombre ou de la distorsion le long de la marge intérieure.		restauration apparaissent dans le texte, mais, lorsque cela était possible, ces pages n'ont pas été numérisées.

Additional comments / Commentaires supplémentaires: Continuous pagination.



## Shipper's Pride.

 $\Lambda$  plum of large size, handsome appearance; Tree hardy, healthy and productive-

ŝ

THE

# Lanadian Norticulturist.

VOL. IX.]

のないのである。

**APRIL**, 1886.

[No. 4.

#### THE SHIPPER'S PRIDE.

 $W_e$  call the attention of our readers to this new plum, because from what We can learn concerning its claims to the attention of fruit growers, it seems to be remarkably suited to the needs of those who are growing plums for market. We are informed by Mr. H. S. Anderson, of Union Springs, N.Y., a gentleman in whose statements we place the utmost confidence, that it combines beauty of appearance, large size, good flavor, sufficient firmness to bear transportation well, and longkeeping qualities, with great productiveness. These are all important Points in a fruit for the market, but especially size and beauty, for these have much weight with the purchasing Public.

This plum, we are told, originated hear the shores of Lake Ontario in the North-western part of the State of New York, and the tree is sufficiently hardy to endure, without the slightest injury, the severest cold of that region. We must confess that this is not a very definite statement as to the place of its origin, seeing that the lake is more than a hundred miles in length between the Niagara River and Sacket's Hartor; it may, however, be sufficient to give our readers an idea of the climate in which it originated and the degree of cold which it has there endured.

The original tree is said never to have failed to yield a good crop since it began to bear, while in some seasons the crop has been so heavy that it became necessary to prop up the branches to prevent them from breaking down beneath the load of fruit.

The plums are described as being of large size, it being by no means uncommon to gather specimens measuring two inches in diameter each way, they being very nearly round. In color they are of a very handsome dark purple, as will be seen by reference to the colored plate, for which we are indebted to the politeness of Mr. Ander-The flesh adheres partially to. son. the stone, is firm in texture, yet juicy, sweet and of good flavor. The fruit keeps well, is an unusually good shipper, whence the name, and is in season from the first to the middle of September.

The Rural New Yorker says of it that it is "a large, dark purple, oval plum, fine, juicy and sweet." The Gardner's Monthly says, "a large, round, dark purple plum, of excellent

quality." Messrs. Offenheiser & Son. Commission Merchants of New York city, say "that Shipper's Pride plums sold at one dollar per peck basket when we could not sell ordinary plums at over fifty cents for same size baskets. In our opinion they will compare very favorably with other varieties of same size, and are better keepers." The late Charles Downing, whose opinion of a fruit is held in high estimation, said of it: "They are large showy plums and will no doubt sell well in the market. Promises to be valuable for market and canning." S. D. Willard, a very successful and extensive grower of plums for market says, "I regard the Shipper's Pride as one of the most promising plums ripening at its season. It is good, and so attractive that it would seem it should have a decided value as a market variety."

We can only add that the tree is a strong, upright grower, and seems to be possessed of a vigorous and healthy constitution.

#### TO OUR READERS.

If you have not already notified the editor which of the articles offered to you this spring you desire to have sent you, please do so now, without further delay. You have the privilege of selecting whichever one you prefer of the following articles:—1. Three plants of the Ontario Strawberry ; 2. A yearling tree of the Russian Yellow Transparent Apple ; 3. A plant of the Lucretia Dewberry ; 4. A yearling vine of the Early Victor Grape ; 5. Two plants of the Marlboro' Raspberry ; 6. Three papers of flower seeds, viz., Gypsophila paniculata, Aquilegia cærulea, and Delphinium, mixed colors. And if y have not sent in your dollar for the year's subscription, please do not for to do so at the same time.

#### QUESTION DRAWER.

#### NIAGARA GRAPE.

When is the Niagara Grape Vine be cheaper. J. D.

REPLY. — You can obtain a two ye old vine of the Niagara grape, with seal of the Company attached to it as guarantee of its genuineness, by sendin to this office the names of *five* new su scribers to the *Canadian Horticultur* together with their five dollars. To only cost to you will be the postage as registration of the letter, five cent Is not that cheap enough ?

REPORTING PLANTS RECEIVED.

Am I correct in saying that all su scribers are invited to tell how the difference ent plants sent out by the Association have succeeded ? Suppose all, supp one half gave their experience, could not insert one twentieth part a many would be offended. But supp you had room for it all, what god Mr. Barry and Mr. Thomas have " ten valuable works, would they allow you to give us monthly a chap on the understanding you would ad tize the book ? Excuse the liberty R. L have taken. Maitland.

REPLY.—You are correct. The o ject the association has in view in set ing out these plants is to obtain reproof success or failure in the differ localities in which they are tried, the making the garden or orchard of member an experimental station.

74

reports received will serve the purpose of a guide to others who may reside in that section or in similar conditions of elimate, soil, etc. Messrs Barry and Thomas do not tell us whether the Early Victor Grape, for instance, will succeed at Maitland, or if it succeeds in growing, whether it is a desirable variety to grow there as compared with other <sup>varieties.</sup> They do not tell us whether the Yellow Transparent Apple will be <sup>valuable</sup> in the county of Stormont or endure without injury the winters in Renfrew. As yet there has not been any plethora of these reports ; in truth members have not been careful to comby with the conditions upon which these plants have been distributed. When they become too numerous for Publication in the Canadian Horticullurist they will find an appropriate place in the Annual Report, so that no one be offended. If experimental stations scattered here and there through country are beneficial, why not inthere their number in the manner attempted by the Fruit Growers' Association ?

TREES FOR FENCE POSTS. DEAR SIR,-I should be much obliged Y You would recommend a fast growing by would recommend a wire a wire a suitable for planting along a wire  $f_{0,000}^{(n)}$ , so as they could be used as posts When grown.

Yours truly, Thornbury, Feb., 1886. S. G. RUSSELL.

REPLY. There is nothing better than the maples. There are two that Will answer well for this purpose, the Biller Maple and the Ash-leaved Maple.

Both of these are rapid growing trees. and if the shade from the tops is not wanted the branches can be cut back and the tops kept within any desired limits. The poplars are fast growing trees, but they are objectionable on account of their propensity to throw up suckers from the root. Neither of the above mentioned maples throw up suckers. The Silver Maple must not be confounded with the Silver Poplar. They are very different trees.

#### JAPAN QUINCE.

Mr. Editor,-Will you please answer through the Horticulturist whether the Japan Quince is sufficiently hardy to give good satisfaction for hedges as far north as Walkerton and oblige

A SUBSCRIBER.

[Will some of our readers residing at or near Walkerton please to tell "a subscriber" through the medium of this magazine whether the Japan Quince, an ornamental shrub yielding bright crimson flowers very early in the spring, is perfectly hardy in that section.-ED. CAN. HOBT.]

#### GRAPES FOR GEORGIAN BAY.

Would you kindly name some of the best varieties of Grapes which you think would be adapted to this section of country. Within half a mile of the Geogian Bay, opposite Collingwood.

H. C.

REPLY .--- Early Victor, Jessica, Lady, Brighton, Massasoit, Moore's Early.

#### PLUM TREES.

DEAR SIR,-I have a small piece of land adjoining my barnyard where the fowls will allow nothing to grow. It is

about large enough for to plant six plum trees. Is it suitable for them, and what kind would you recommend. The land is a high dry clay.

HENRY DEACON. Belgrave, Feb., 15th., 1886.

REPLY .- Plum trees will grow in almost any well drained soil, thriving best in a strong clay. Whether they will grow in the piece of land adjoining your barnyard will depend upon whether it is continually soaked with drainage from the yard, certainly the scratching of the fowls will not prevent the trees from growing. The Yellow Egg, Lombard and Bradshaw are well known and reliable varieties.

#### FLAT STONES FOR MULCHING

Please give your opinion of the use of small flat stones placed over the roots of newly planted trees, instead of litter etc. as a mulching process. I have had good success in the use of stones. And oblige,

Toronto.

J. S.

[Will those of our readers who have tried mulching with flat stones please to send us the results of their experience for publication. Never having tried them, we have no opinion to express .---ED. CAN. HORT.]

#### HUBBARTON PIPPIN.

MR. EDITOR .-- Do you know an apple the Hubbarton Pippin, a large red striped apple, deep smooth cavity at the blossom end, nearly as large as the King, and twice or thrice as productive : hardy, and a very strong grower. I think of working this apple largely if I can get scions on to my Snow apple trees. It is generally shipped as the Hubbardston Nonsuch, but is quite dis-

tinct, far better grower and hardies I had ver bringing a better price. good success this year shipping to Los don. Russets cleared \$2.42 all round R. Pippins \$3,26 per barrel.

J. P. WILLIAMS Bloomfield P. E. Co.

REPLY .--- We think, from your cription, that you refer to the Blenhei Orange, Blenheim Pippin, Bloomin Orange. See Downing's first appendit page three. Without seeing the fruit it is impossible to speak positively.

What is the best thing to put with a hard clay soil for flowers? ARTHUR HEWITT.

Toronto.

REPLY .--- The very best thing is rot ted turf taken from an old pasture field The turf should of sandy soil. stacked over summer and allowed to 💆 Manure from come well rotted. cow-stable, composted with straw, cornstalks, so as to incorporate with considerable vegetable fibre, will found very valuable for clay soils.

Thorough drainage is essential to sur cess, without this there is nothing that will make soil friable.

#### IS THE CANADIAN HORTICULTURIS **DETERIORATING**?

"Some years ago I thought there was no paper of its size so valuable The the Canadian Horticulturist. the Editor and a few men of experience furnished the articles. Now all R. L. seems to be changed."

NOTE BY THE EDITOR. -- We are great fied always to receive the kindly critic cism of our readers, and publish the above extract from our friend's letter i the hope that others will be thereby e

Conraged to express their opinions. We had flatttered ourselves that the change had been for the better; that by obtaining the experience of different cultivabra in different localities and using different methods, we were making the hagazine more valuable to our readers. Perhaps we are mistaken, but we Gought that as it is not given to any the person to know everything, nor even to three or four, so we were increasing the amount of knowledge imparted, by increase in the number of those who contributed of their personal experience <sup>to</sup> its pages.

6

#### BARK LICE, ETC.

To THE EDITOR.-(1) I have lately bied several different remedies recom-Mended to kill bark lice in apple trees. The appearance of the lice remains the teme How can I tell if they are dead or alive? by pear trees are considerably cracked, What had I better do to them? (3) What had I better do to them." to to a fruit tree? (4) In propagating the grape vine will it do to take the eattings off the old vine in the spring and planting them at once. Toronto.

R.

 $R_{EPLY}$ . (1) Usually the scale bewhen of a light grey color, almost white, when dead. If you will lift a few of the bade of the second secon the scales with the point of your knife, you will be able to ascertain whether there is any living substance beneath. If alive at this time of the year there win. will be a mass of eggs under each scale, which will hatch about the first of June. (2) Wash the pear trees with some alkaline solution, such as soft soap di-

luted with washing soda dissolved in water to the consistence of a thick paint.

(3) It will usually cause that part of the tree or branch beyond the place where the bark is removed to die prematurely. (4) Yes it will do. But the cuttings are more sure to grow, and to make more vigorous growth if they are taken off immediately after the leaves fall in autumn.

#### PRUNING SHADE TREES.

DEAR SIR .- Will you kindly inform me through your valuable journal the suitable or best time to prune shade trees, more particularly maples and much oblige, Yours respectfully, JNO. MULLIGAN.

Port Hope.

REPLY .--- If maples are pruned at all severely in the spring the sap will flow from the wounds, hence we prefer to prune them in the fall, or else after the leaves are about half grown.

DEAB SIR,-I purpose raising onions cabbages, tomatoes, &c., manuring with ashes. (1) Will salt answer put on the land with the ashes? Is there any chemical objection to using the two at or near the same time of application ? (2) Is there any chemical objection to using salt and superphosphate ?

JNO. P. W.

Horning's Mills.

We sent the above inquiry to the professor of agricultural chemistry in Cornell University, and received the following

#### REPLY :

(1) In some cases salt would be an advantage used with wood ashes. When salt is applied with ashes, it causes the potash to penetrate deeply into the soil, and for deep rooted crops it would be desirable, but objectionable for surface rooting crops. There is no chemical objection to using them together. The salt gathers moisture, and in this way facilitates the downward action of the potash.

(2) No objection. The salt will act with superphosphate similarly as with salt, and is only objectionable when the crop roots near the surface.

Cornell University, Ithaca, N.Y.

#### REPORTS ON PLANTS RECEIVED.

When I wrote before I forgot t<sup>o</sup> tell you about my Dahlia which I received last spring. I broke it into two sets and planted them late, yet I had a most beautiful display of fine flowers as any one would wish to see. I would not take three times the price of the *Horticulturist* for my flowers alone.

My flowering shrub I got the spring before last is doing well, but it has not blossomed yet. My grape I got in 1883 is not doing very well yet, but I think it is my own fault, as I planted it alongside of a very strong vine, and I think it is shaded too much.

A. C. McDonald. Dunlop, Huron Co.

As you desire reports on premiums received, and as you are aware of the high opinion I have of the journal and the efforts made by your society, I beg to enclose you the following report: The Burnet grape has grown well with me, but unfortunately most of the bunches have small seedless grapes with a few proper ones in the bunch. However I have concluded to give it a chance in hope of its yet succeeding. Moore's Early and Worden have exceeded my anticipations, and have fruited for this last two years, and I am inclined to think are about the best varieties for our northern climate though I adopt the principle of laying them down and littering

as I don't think any grape vine " covered would stand the rigour of out northern climate. The Ontario apple is just where it ought to be up here and is a decided acquisition to the limited list of apple trees that will stand our winters. As to pears the Clapp is the only one that has yet give me any satisfaction. The Hydrang paniculata will not, I fear, prove The one I got from you success. planted where it is entirely sheltered by a cedar hedge on the north ; but <sup>i</sup> won't flower. As I put in three other I find it is not the fault of the plank so must ascribe it to the climate.

Barrie, Simcoe Co. J. R. C.

#### WHAT THE PEOPLE SAY.

#### PRUNING AND TRAINING THE GRAPE.

DEAR SIR,-Will you kindly public a simple system of pruning and training the grape. Give us something practical that can be understood by amateur The trouble with all you professional is that you always begin your instruct tions by assuming that the amatout knows a great deal. Hundreds of peop try to grow a few grapes for home who know nothing and care less about the art of propagation. Begin your instructions with the one and two old vines as they are received from the nursery in the spring, and you much oblige many of your reader besides.

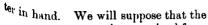
> Yours very truly, GEO. SUTHERLAND.


Meaford, Ont.

We are much gratified that any of our readers should thus specify the ir formation they desire to receive. will ever be a source of pleasure to us to endeavor, as far as in us lies, to sup ply the information. Now to the mar

78

Α





of the first season.

ing for the first summer. At the close of this season  $t_{he}^{he}$  grape vine will have the appearance shewn in Fig. 1.

After the leaves have fallen in the autumn untie the cane from its sup-Port, lay it upon the ground and cover it lightly with earth. Or you may cut it back to two good, plump buds, and cover the stump with a little mound of earth.

#### SECOND SEASON.

In the spring, if the cane was not eut back in the previous autumn, it should be cut back, leaving only two good buds near the ground. From these buds train up two shoots, tying them to the stake as they grow, pre-1

cisely as during the first summer, only that you have two canes now instead of one, rubbing off all other buds that may start into growth.

During this season you will make preparations for putting up your trellis; a post at each end of the row of grape vines, posts between at least two feet in the ground and five feet above, and set from sixteen to eighteen feet apart. Three wires will be sufficient, the lowest at eighteen inches from the ground, the others eighteen inches apart, thus bringing the upper wire about four and a half feet from the ground. Number twelve anneal-



wire will be found to be strong enough The end posts should be well braced on the side towards the vines so that they will not be pulled over by the wires. The wires should be fastened tight at each post by staples driven tightly over them into the wood. Instead of wires you can use strips of wood if more convenient. Mr. Fuller, of your place, recommends a slanting trellis instead of an upright, as more suitable

ed galvanized

FIG. 2 .- Vine at the end of the second season.

in your climate; and his plan is very

highly approved by some others who have tried his method. You would do well to call upon Mr. Fuller and see his trellis. Mr. Alfred Wagar, of Napanee, Lennox County, makes his trellis eighteen inches from the ground at the vines, sloping back to about three feet from the ground at the top. Mr. Fuller does not find it necessary to cover his vines in winter which are trained on the slanting trellis. We have never tried any other than the upright trellis. At the end of the second season your vine will have the appearance indicated by Fig. 2.

In the fall you will again untie your vines, and laying them on the ground cover them with a little earth.

#### THIRD SEASON.

In the spring of the third season, your trellis being ready, uncover your canes, shorten them in to about three feet in length, and stretch them in of posite directions upon your lowest wire or bar, in the manner shewn in Fig. 3.



FIG. 3 .- Vine in the spring of the third year with arms extended.

When the buds start allow only those on the upper side, at a distance of about eight inches apart, to grow, rubbing off all others. You may find that the buds nearest to the stock do not push vigorously. This can be overcome by fastening the points of the arms to the ground for a while, until the buds near the stock have got well started. You will tie these growing canes to your trellis as they progress, and when they have grown to the length of about five feet you will pinch off the end, which gar deners call "stopping." These canes




FIG. 4.--Vine in the autumn of third year.

will bear fruit this year, and in the autumn your vines will look something like the one shewn at Fig. 4. In the autumn of this year, after the leaves have fallen, you may cut back to one bud all the canes of this season's

#### 80

growth, except the one at the extremity of the arm; cut back this one to about three feet in length, and having untied Your canes bend them down and cover with earth, if you have used the upright trellis. If you have adopted the slanttrellis of Mr. Fuller, of Meaford, you can, he says, safely allow them to <sup>remain.</sup>

1

d

r.

đ.

#### FOURTH SEASON.

In the spring stretch out horizontally the two canes at the extremities of the horizontal arms for a continuation of that part of the vine, and allow the buds on the upper side to grow in the Batthe manner as you did in the third <sup>so</sup>mmer. Also train the shoot from the one bud that you left at the base of the upright canes, just as you did the canes during the previous summer, which, last fall, you cut back to the One eye. You will now have six or eight canes on each arm of your vine, all bearing fruit. In the fall of this year you may cut all these canes back to one eye, or if you prefer the plan which many cultivators adopt, you can cut back to one eye each alternate cane, and cut the other canes to about three feet in length. If you choose this method you will not allow any fruit to remain on the canes which grow from the single eye, but grow the fruit on the lateral branches which will start from the canes left three feet long. Then when the fruit is harvested and the, when the fruit is harvested and the leaves have fallen you will cut back the canes that have borne fruit to one bud from the horizontal arm, and prune the canes that you trained up without buit to a length of three feet to bear fruit next year, thus alternating.

SUMMER PRUNING.

The only pruning admissible in sumther is that which is done with the thumb and finger, which consists in stone. stopping the lateral branches by pinching off the end of the lateral shoot when it has developed three or four leaves

beyond the last bunch of fruit. Sometimes we pinch back the main cane when it has reached the top of the trellis in order to develop the parts below more fully. Never strip off the leaves to admit the sunlight upon the fruit, but rather seek to preserve the leaves in full vigor so that they may shade and perfect the grapes. Without a good supply of healthy foliage the fruit will not ripen.

#### OVER BEARING.

In our great desire for an abundance of fruit we are very apt to allow our vines to carry too many clusters. It is impossible to give definite instructions on this point, as the quantity of fruit that a vine will bring to maturity depends upon the vigor of the vine. Our fruit growers are not in danger of taking off too many clusters. But it is a fact that when the fruit is well thinned out the grapes will ripen earlier, be of finer size and of higher flavor. It is no uncommon thing to see a grape vine so loaded that it can not bring any of its fruit to maturity, while the grower condemns the variety as too late for his climate, when the fault is purely his own.

We trust these hints may prove helpful to our subscribers, and if any points have not been made sufficiently plain, we will esteem it as a favor, if our amateur friends will direct their inquiries to the points upon which they desire further information.

#### COVERING GRAPE VINES.

I cover my grape vines in the fall with earth, and they turn out fresh in the spring and start right off to grow. - I do not think that straw is good to cover vines in winter as it is liable to prove a harbour for mice.

JAMES DOUGAL. Barrie, Simcoe Co.,

#### LIQUID FOR PRESERVING FRUIT.

It is difficult for me to give you a formula for liquid for preserving fruits. I have experimented with some 13 or 14 different preparations, some are better for one sort of fruit and some better for others. A strong solution of sulphurous acid I have found very useful for light colored fruits which are yellow when ripe.

Salicylic acid in the proportion of about a drachm to the quart of fluid, the fluid consisting of four parts of water with one of alcohol, I have found to be very good for dark colored The red colors of apples and grapes, pears I have found to be best preserved as far as my experience has gone, by using a mixture of three parts of glycerine with five parts of water and dissolving in it Boroglyceride in the proportion of two per cent. I have used several other fluids, among which some may prove better than this, but they have not been tested long enough to admit of my reaching any definite conclusion.

The subject is a very complex one, and needs much experimenting yet before entirely satisfactory conclusions can be reached, and whether any treatment will ensure the permanent retention of the pinks and reds in fruits with the difficulty of long continued exposure to the bleaching influences of light to contend with, is still surrounded with much doubt.

WM. SAUNDERS.

London, Ontario.

#### THE MARTHA GRAPE.

My Martha grape vines planted in the spring of 1883, bore last fall, 1885, for the first time. Fruit not large, but very sweet, and a good keeper having eaten the last of them, this month, Feb, 1886. Yours truly,

Jos. Woon.

#### A PRETTY NATIVE SHRUB.

In speaking of our native ornamen' tal trees, I have never noticed any sc count of a tree that grows on the mar gins of streams, and produces clusters of black berries, or rather fruit, quite sweet, with a flat seed in them. don't know the name of it, but I dare say you can give me the information About two years ago I got two of them growing in a swamp on the Nottawa" saga River. I planted them on the top of the hill in my place; and to-day I look on them as two of the hand somest trees or shrubs I have in the They are covered with large spring. clusters of white flowers, a peculiar shade of green leaves and thick foliage, about seven feet high.

I look upon this shrub as one well worthy a conspicuous place in any of our ornamental grounds. Unfortanately I have never found out any one who can name it for me.

Barrie, Simcoe Co. J. R. COTTER.

Can any of our readers give the name?

#### NO OFFENCE,

DEAR SIR,—Allow me to say that J believe all the readers of our Horticulturist heartily appreciate the efforts put fort by yourself and other contributing members, in disseminating invaluable information in regard to the cultivation of fruits, flowers, etc., but I do not think it was ever intended that writers, in their contributions, should make the columns of our magazine a medium for advertising something which they are interested in selling.

An article giving accurate descriptions, modes of cultivation etc., we all admire, but it takes away more than half of the admiration and interest if it winds up with a "puff" for some thing in which the writer is interested in making sales. I submit this, believing it to be the sentiment of the majority of our readers, and not from any illfeeling toward any individual.

p

C

r

ŗs

te

1

e

ŋ.

V

ł.

e

y ŀ

e

Ø

٢.

Pt. Elgin, Feb. 8th, 1886.

Note By the Editor.—Our friend is quite right, and we trust correspondents will accept the criticism.

<sup>80</sup>ME INTERESTING LAWN TREES.

DEAR SIR,-In sending my sixteenth Yearly subscription, I think I ought to Write a few words on what I have seen and experienced in fruit and horticulture. I see by the report of the Winter Meeting that the third subject was shade trees, &c. Had I been there, I bould have advocated four shade trees that I have taken much interest in :---The Tulip tree, Catalpa, Widben Pear, and Monkey's Puzzle. The Maple is the standard shade tree of America, but  $W_6$  Want a variety. We should not like to cultivate only one flower be-Cause we thought it the best and prettiest. In visiting England a few years ago I saw long rows of our Maples planted in Kew Park, near London. When I first came to Canada, over forty years ago, I saw several Tulip trees in blossom. In visiting St. Louis, in the latter end of June, several years ago, I saw a number of beautiful shade trees in blossom. On inquiry, I was told that they were Catalpa trees, but ton tender for Canada. I hope the Variety that has been sent out to the members will prove hardy. It will be a fine sight to see them in full blosson. The Widben Pear is a tree that grows Vild in Buckinghamshire, in England. It has some appearance of the Mountain  $A_{s1}$ Ash, and I should think it was a species of it. It has bunches of berries like the Mountain Ash, but they are sweet and southain hash, out the preserves of. The leaves are a good deal like a beech leaf, only white underneath. It appears to be perfectly hardy. I have seen two trees of them in Toronto ; one in the Horticultural Gardens, which came through last winter without the least injury. I do not know its botanical name. The Monkey's Puzzle, so called from its sharp points all over the tree, has scales on both trunk and branches, like pine apples, so that a monkey would require boots on to run about it. In appearance, it is greatly like the Austrian Pine. It is not iron elad ; it suffers sometimes in England in severe frosts; it will grow in the western part of Canada, and as far north as Toronto. As a lawn tree, I thought it was the finest in England. It requires great pains in planting, and not to be exposed too much.

EGLINTON.

#### CHANGE OF NAME NEEDED.

When one is ordering trees or shrubs from a nursery it is important that he should be able to make himself clearly understood; therefore, it is essentially necessary that there be but one common name for each species, because more leads to misunderstanding and disappointment. For instance, I received an order for six Syringas of sorts. I kept ruminating in my mind for a time as to what I had better send, but knowing the gentleman from whom the order came to be somewhat scientific, I finally decided that he must be using the technical name for "Lilacs." So I sent him six Lilacs, two of a sort, with both technical and common names attached. They were quickly returned with a note stating that he did not want " Lilacs," but " Syringas," commonly known as such ; so then I know he wanted Philadelphus, or Mock With many, Syringa is still Orange. the common name for Philadelphus; while the proper generic name for Lilac is Syringa. Hence, in order to avoid confusion, would it not be better to

have the matter settled once for all, and either let the Philadelphus be known by the common name of Mock Orange, or have the generic name of the Lilac changed to something else?

Some nurserymen advertize the Syringa or Mock Orange, some the Mock Orange (Syringa), others the Philadelphus (Mock Orange), or Philadelphus (Syringa), and Syringa (Philadelphus); while we rarely find the name Lilac accompanied with its generic name, Syringa; yet if you send to some of the best American nurseries for Syringas you will certainly receive Lilacs.

#### CORRESPONDENT.

#### GOOSEBERRIES AND CURRANTS.

I notice discussions upon the above fruits in the Annual Report. I would like to give some of my experience. My soil is called a sand, but is largely made up of pulverized shale. We get immense crops of Houghton gooseberries, but rarely get beyond 5 or 6 cents per basket for them. Last summer. for the first time, they were scarcely saleable. As the anti-Scott wine and beer advocates claim that the low price of grapes was caused by the Scott Act. we suppose that the Scott Act also ruined the gooseberry trade. In times of great glut we find that housewives demand larger fruit, which involves less labor. The quality of the Houghton is better than that of the larger Downing does well with varieties. me, and sells more readily. Smith's Improved mildews, and loses its leaves by a species of blight, probably of fungoid origin. It started with the Smith's in one patch, with me, about 3 years From them it has apparently since. struck the Downings and Houghtons, though with diminished power.

When the fruit is about half grown, the leaves which seem quite contented, one day will be found green and fresh, and upon the ground the next day.

They have struck, never again to retur<sup>#</sup> to their old work.

Black currants, with us, are not pro The same may be said of fitable. The cherry and white grape currants, old Red Dutch is reliable, but for elever years past I have largely grown the Raby Castle, which beats it in every way. Its greatest merit is its power to hold its black currant style of foliage This through the heat of summer. enables it to ripen its immense crop of fruit perfectly, and to hold it securely until the berry season is nearly past, when it sells readily for good prices.

The plant is a very strong, rapid grower, and takes the tree form quite readily. The fruit is good, but not much larger than the Red Dutch. The bunches, when weather is favorable are very long.

As yet, I do not know what the newer larger kinds can do.

The tree form has great advantages in the cultivation and picking. As the "tree" is short lived, we must plant as often as once in every seven years. This is a good plan, even where trees are not indulged in.

E. MORDEN.

Niagara Falls South, Ont.

#### BIGNONIA RADICANS.

MR. EDITOR,-One of your correspondents, Mr. Mackenzie, of Dundas, writes that the Bignonia radicans does not flower, and is cut down every win This should not occur at Dundas ter. But if your correspondent will lay the vines down in the fall, and cover them with a light mulch, the result will, in all probability, be different. A lady friend of mine pursues this plan, and under her judicious treatment the Big nonia flowers abundantly, even though occasionally the thermometer goes down to twenty-five degrees below zero.

I may add that in this quarter grape

vines of all kinds require similar treatment, save and except the Clinton, which is able to endure extreme cold. Durham, Grey Co. C. Yours.

٦

ſ

9

1

#### ACCLIMATING PLANTS.

Can tender plants be made hardier by any manner of treatment? This question is suggested by a remark I saw lately in some report (no matter where) that a certain plant was yet too tender for Ontario but it could be made hardy. We know that animals and even human beings can become inured to foreign climates, so that they will be no more affected by climatic influences than the aborigines, even if the transition be from a warm to a colder climate, but in to case do we find that the off-spring of the foreigners can endure intense cold with less protection than that of the natives, who are quite as liable to be frozen to death as they were centuries ago. I have heard a great deal about the acclimatization of fruit and ornamental trees and shrubs, yet I am bot aware of a single instance in which any plant has become hardier, any more than the potato or tomato, which are just as tender now as when first introduced.

I have been trying to acclimate many half hardy shrubs for the last thirty-two years, and sometimes a succession of noderate winters encouraged me to believe that I had met with partial suc-Cess, but the hard snap of frost would come and kill all down to the snow ine, leaving me just where I began. dia the fact to be, that a few degrees difference in the intensity of the frost decides the matter now with all halfhardy plants, just as certainly as it did

then I first commenced to experiment. I know that the condition of the the wood has something to do with the swood nas some shrubs as well as trees. stances it ripens early and is hardened

up before the winter sets in, consequently it will stand severer frost than the young wood that has been growing luxuriantly in rich moist land until late in the fall. This is particularly noticeable in peach trees, which under the same circumstances do not endure harder frost than they did thirty years ago. The same may be said of all the tender pears, and of some kinds of apples. Indeed I do not know of any tree, shrub or plant being made hardier, however gradual the exposure to the frost may have been.

A long experience has convinced me that trying to make tender plants hardy is only a waste of time and means, so I have adopted the practice of protection.

In making this statement I do not court controversy, yet I think this is a subject well worthy of discussion by the members of the Fruit Growers' Association. I have no other motive in view than that of trying to promote the interests of the science.

I presume with you, located as you are between the great lakes which have such a powerful influence on the climate, all the Deutzias and many of the halfhardy spiræas come through ordinary severe winters with comparatively little injury. Here however at the foot of Lake Ontario it is different. Deutzias if left standing in exposed places invariably get killed down to the snow line, and as it is the last year's wood that produces the best flowering stems, we would get but a poor show of flowers under such circumstances. So now 1 lift the plants in the autumn and heel them in with their tops laid on the ground, so as to be conveniently covered with tree leaves and evergreen branches, which sufficiently protects them until there comes a fall of snow, which is the best protection of all. By this means I am enabled to lift my flowering shrubs in spring, in quite as good condition as they were laid down in the fall, and am certain of a gorgeous display of

flowers, even from the very points of the young shoots; and be it observed this is a convenient method of propagating such shrubs because they are then easily divided. I have found this by far the most satisfactory mode here of growing Deutzias, Altheas, Almonds, half-hardy spiræas, Treepeonias, Weigelas and Hydrangeas; and I have no doubt that under this treatment, the Viburnum plicatum will give entire satisfaction. Some will doubtless object to this method as being laborious. I would say in reply, I have found it to be by far the most economical method of pro-Where plants have grown too tection. large for handling, I replace them by smaller ones, and I with confidence recommend this practice to whom it may concern. D. NICOL.

Cataraqui, near Kingston.

#### GRAPE VINE GROWING IN ALGOMA

My experience in grape vine growing here has been varied; good expectations and sad disappointments. T have been trying them here for eight Varieties, Concord 6 plants, vears. Creveling 4 plants, Delaware 2 plants. At first the Creveling made the best show, growing freely and making great show for fruit, but not setting well, still ripening some very good bunches of fine berries; but after fruiting two years the leaves began to get black spots on them, then the berries; the spots increased in size till the berries stopped growing and shrivelled without ripening. Next year it was so bad as to stop the wood growth, and what was made never matured.

Last spring when the buds were near bursting, I made a paint of sulphur, clay, fresh cow-droppings and soft soap, and brushed the canes all over with it. I have seen something such used in Scotland for vines under glass. The grapes all but ripened, though it was the shortest, coldest summer I have

My Concords have nevel seen here. quite ripened well, and appear the ter derest of the lot. Two years ago of vines were looking extra well in May and starting a fine growth, but we had a very hard frost on the 29th Mel which scorched them completely. allowed them to stand ten days to set what they would do, but only a ver few buds offered to start ; so I rubhed off all the buds and forced them start again from the root, when all them did well, except the two strongest Concords, which were killed right out With me the Delaware has been the healthiest, hardiest, freest fruiting the lot, ripening every season so as be good to eat. I have just got the following sorts for trial, which I and planting in a very much better situr the tion, completely sheltered from north and west and a good slope the south-east, namely : Lady, Moore Early, Cottage, Champion, Worder, Janesville, Martha, Perkins, Roger M Nos. 3, 4, 9, 15, and Brighton. first planting lies to the west, and exposed to the killing north-west winds, which are very severe.

PLUMS.

I planted about sixteen sorts plums. After doing well for three years they all were winter-killed but two Imperial Gages and one Duane Purple. Several of them started above the working, but all have again been completely killed, except one Lomber (I had three at first). The Lomberd and Duane's Purple flowered last year, and one of the Imperial Gages had The curculio is abundant some fruit. here on the wild plums, which plentiful; the black knot is also vel This plentiful on the wild cherries. winter has so far been mild ; last with ter we often had the mercury frozen usually we have from three to five for DANIEL DUNN. of snow,

St. Joseph Island, Algoma.

#### STRAWBERRY NOTES.

¢.

r

1

MR. EDITOR,—My few notes on the strawberry at this time are for those like myself who love this, the best (to my mind) of all the small fruits, and to those who are engaged in its cultivation as a source of revenue I would offer a few remarks.

The cultivation of this valuable fruit is yearly increasing and with the varieties best suited to the locality and market the grower lives in, even if by bringing only a moderate price he may reap a fair recompense for his toil. A well-kept strawberry bed is an ornament to any garden, and a profitable one, and the labor required to keep it in order is a pleasant pastime.

Any ordinary soil will grow strawberries, only have it *free from weeds* and as rich as you can afford to make it, especially the surface. Last spring, raising plants for setting, I found the roots running across the alleys sixheaving, no root-breaking, owing to the fact that the roots found what they needed for plant-growth and fruit near with ashes from hardwood. Bone dust the strawberry.

Some people advise planting the strawberry in July, August, and September. I regard spring as the better time; the objections to fall setting apply more to market than garden culture. It is often said that in setting plants in August we may secure half a crop the next season. In our experi-The we have never succeeded in this. The berries produced the following year from fall-set plants have always been few in number, and have generally averaged small in size. The plants rately become sufficiently rooted before winter to yield any amount of fruit the bert season.

By setting the plants in spring we

give them a whole year to prepare for a crop. The soil will be in the best condition, and the weeds are easily kept under control. We cultivate the plants one season and receive a bountiful crop of fruit to repay the cost, whereas if set in the fall we must cultivate a year and a half before we receive a full crop.

The growing demand for small fruits has more than kept pace with the production, and large crops are now marketed at satisfactory prices, where a few years since a few quarts amply supplied the want. I would say to all engaged in growing small fruit, either for home use or market, whatever variety does best in your section hold on to it till you find a better. At the same time the quality of the strawberry depends mainly on the cultivation, on a rich soil, clean culture, and in not letting a weed appear.

In closing I will mention a few varieties that do pretty well in all sections of the country, viz. : Early—Crescent, Old Ironclad, May King, and Parry. The two last named are pretty new and well worthy of trial. Medium—Cumberland, Triumph, Ontario, Daniel Boon, Jewel, Manchester. Late— Mount Vernon, Vineland, Cornelia, Kentucky. These varieties, with a few more I might mention, are the cream of the strawberry family.

Granton, JOHN LITTLE.

#### BARK-LOUSE REMEDY.

Mr. D. Young in his Bark-louse Remedy did not say how many bags we put into a tree. Is it one to a tree, or one to each branch?

A. C. MCDONALD.

Dunlop, Huron Co.

[Will Mr. Young have the kindness to reply to the above inquiry ?—ED. CAN. HORT.]

#### FRUIT GROWING IN ONTARIO COUNTY.

This is the sixth year I have subscribed for the Horticulturist. It is of inestimable value to me. I commenced farming seven years ago under great disadvantages, not having much experience in farming as well as horticulture. With the help of the Horticulturist I have succeeded pretty well. My farm was in such a poor state of cultivation that I was compelled to plant fruit trees of the small varieties in very unsuitable places for their cultivation. 1 set about one hundred and forty apple trees, twenty pear trees, and about the same number of plums. The apple trees are all bearing more or less, except the Spys. The pears have borne since the third year from setting. The Flemish Beauty is the most prolific of all, but it shows some signs of blight. probably caused by its vigorous growth and heavy bearing, requiring more nourishment. One year ago last summer I gave them a heavy dressing of wood ashes and copperas. Last year they were quite recovered and bore fruit. Plums last year bore a heavy I cannot speak too highly of the crop, Weaver. This variety I grafted on wild plum stock, and in the fourth year from grafting I picked half a bushel from one tree, and a delicious plum they are. My grapes bore a good crop last year, third year from setting. Concord and Worden are the best. I must speak a good word for the Clinton. T believe there is none more profitable for wine. There were two old vines on the farm, neglected and woven through other, I trimmed them to the bare stock, trellissed them eight or ten feet high; they have borne a heavy crop every year since, ripening as early as The Concord, and ripening every year. Brighton and Moore's Early that I received from the Society have not fruited on account of being moved. The

TH Brighton is a vigorous grower. other articles I received from the ciety all grew. My other varieties grapes are too young to say much about Another year will enable me to speed more fully of their merits. I cultive several varieties of red raspberrie Highland Hardy and Cuthbert I best, the first named on account of earliness and firmness, which makes profitable as a shipper, while it riper as early as the wild varieties. Cut bert is about ten days later, firm. sweet and of good flavor, and continues bearing until the blackberries are rip of which I cultivate the Snyder and Taylor. I esteem them very highly, they are hardy and heavy cropper Of strawberries the Crescent Seedling pleases me best, being early and loss continued in bearing. It stands winter better than the Wilson, and co tinues longer in bearing. The Black Caps I do not take much stock The Mammoth Cluster suits me best They do not pay in field culture. Plant ed close to a fence, with a little atter tion, they pay the best of any plan have adopted. As I have my small fruits arranged, we have a succession from the 10th of June until the end August. We use them as liberally a we do potators. I have sold in the Par as many as would pay for cultivation I see no reason why every farmer can not cultivate enough for home use, not have wives and family hunting wild berries, spending more time that it would take to cultivate all they is quire and have a very superior article besides. The prevailing excuse is. do not know how to cultivate themi but that difficulty is easily overcome One dollar sent to D. W. Beadle, Catharines, will get the Horticulturity for one year and a copy of the Fruit Growers' Report. In them you find all instructions for the cultivation of fruit, and many more useful hints

The investment is only the price of one small turkey : try it, and you will never regret the venture. J. B. BURK. Brougham P. O., Ontario Co.

## PARIS GREEN FOR CABBAGE WORM.

1

DEAR SIR,-In my remarks in regard to using Paris Green on Cabbage at the Fruit Grower's Association, in Stratford, I neglected to state very clearly my plan of mixing and applying. Lest any bad results might occur through any misunderstanding, I beg teave to state more clearly my experience on the subject. I put about two tablespoonfuls of Paris Green to about one-half bushel of Land Plaster, mixing thoroughly. This quantity, if kept dry, will be enough for 500 cabbage during the growing season, dusting on a small quantity in the evening as soon in the season as the worms begin appear, and continuing every week or ten days till the cabbage have grown full size. I would not put any on Cauliflowers after they begin to head up, or on cabbage that are bursted or open in the head. In this way I have kept my cabbage free of worms, and raised very heavy crops. I might state also that after I had cut all the food heads out in the fall, leaving the Useless ones and all the outside leaves, with the intention of plowing them down, some of my cattle got in and eat all they could devour of them, and hone of them seemed to suffer in the least from it. This was about four weeks after I had stopped using the Paris Green. We have used nearly the cabbage in our own family for the past two seasons, with no bad results.

Stratford, Ont. DANIEL DEMPSEY.

#### THE STRIPED SQUASH-BEETLE.

I wish to ask is there really any known remedy for the striped bug, excepting the old Indian remedy. catch him, then you may kill him. Heretofore I have not suffered materially from their ravages. I have generally planted a few squashes through the cucumber and melon patches early to give them their first meals, and to give time and warning of their approach. This method has been all that has been needed till the past summer when they came suddenly, and in swarms. Had I been away that day they would not have left a hill standing. Some strong hills, in the short time of two hours, were completely riddled, having as many as eighty on a single hill. I must have killed one or two thousand the first half day.

After three days they were somewhat abated. I replanted the destroyed hills, and then began trying remedies. First was white hellebore sifted on till the plants were covered ; second, a table spoonful of carbolic acid to a pail of water, applied with a brush, drenching three or four times in two hours, then adding two tea spoonfuls Paris green; but all to no purpose. Then a friend came along and told me his remedy that had never failed. namely, paper flags fastened to sticks so as to wave just above the plants. I asked him whether it must be the Union Jack or the Stars and Stripes : he thought the Old Lion the best. However, the little scamps did not scare worth a cent, but continued their work if the flags did not brush them away. Another remedy was an emulsion of sweet milk, ten parts to one of coal oil. One neighbor told me he applied this when they raised in a swarm before him. It was a failure with me, as I wet many of their backs, but that did not stop their dinners. I applied it with a brush three times on a small plot as fast as it would dry. As a last resort I took clean Paris green and sifted directly on the plant that was being eaten. While the upper surface was covered with the green they continued to eat away on the under surface till destroyed, provided it kept dry and without dew or rain. Some of the first application was wet by a rain-fall and the plants all destroyed. For the past six years the only remedy I have found is to hand-pick them early in the morning as soon as they appear, let the task be ever so great.

#### J. P. WILLIAMS.

Bloomfield, P. Ed. Co.

#### GRAPES.

DEAR SIR,—It has been stated in the Horticulturist that those subscribers receiving premium plants and vines are expected to report success or otherwise as their experience may be, and give opinions in reference to merit in various locations. I send you a little experience I have had with those received from the Association and other sources.

I do not grow grapes largely for market, but chiefly for private use as table grapes (canning purposes), and presents to friends. I have grown 33 varieties, and do gather them by the bushel. As for the best varieties, the Delaware has till lately, say two or three years, held first place, but has had to take a back seat. The Brighton now stands pre-eminently victor. It has steadily improved with age and in the strength of the vine till this year, as unfavorable as it has been with us, they were all gathered before the frost, and soon after the Champion. I could pick bunches by the dozen of 3 lb. weight, while a few turned the scale at 11 lbs. I placed a number of different kinds of grapes in the fruit room separately, and all other kinds had but few customers while the

Brighton remained. Visitors and all parties testing it pronounced it the best out-door grape they ever saw. Some were kept to try their keeping qualities; they remained good till near Some were dried some December. thing like raisins, in a warm room. They were meaty and pleasant, while the Delaware and all others tested, dried away to nothing but skins and seeds. The Moore's Early was laden well for a small vine, and colored but little behind Champion, which was very poor, some fine clusters being left on till frost came, but without any inprovement as to quality; neither do 1 think it as good as Champion for cooking. The famed Prentiss, which made such a stir among grape men has, I think, got too near the North Pole ; except it greatly improves with age, it must be discarded and put down The Worden vine as worthless. received was a poor, weakly plant scarcely made a live of it the first year and making but little growth the second year, has made a very fine growth the past year, and will give some speciment I have set 15 in the near future. vines of the Jessica, and was much taken with the quality of its fruit and early fruiting. The first vine set out the first year set three bunches, the only vine that ever fruited with me the first year. I left only one-half I fest the first two bunches to ripen. the vine is quite tender, and will want careful attention in our northern cli mate; I hope, also, this will improve Early with age and strength of vine. Dawn fruit very like Clinton ; guite verl tender, and sprightly, ripened fine this year, began to ripen in part well. with Champion ; fruit keeps Hartford Prolific does well with me very seldom fails to ripen, bears heavily I bad and is a good canning variety. this year 110 bunches on one branch of a vine, which occupied 15 feet each

way of the trellis, and have discarded many, such as the Adirondac, for which 1 paid \$5.00 for a small vine, Ontario, Northern Muscadine, Isabella, Iona, Conord, Creveling, Pocklington, Rogers' 15, 19, 22, 43; the 44 is the best, though not yet tested by me.

1

0

I have the Niagara, Woodruff, Jefferson, Lady Washington, Duchess, Walter, Wilder, Brant, and Early Vicfor. The Duchess and Lady Washingon both fruited and partially ripened; ome berries of the Lady Washington Were very high flavored and fine. I hope, in a favorable season, they will delight us with their large and showy clusters, as well as the popular Niagara.

#### PLUMS.

The Glass Seedling Plum is very one, all that was claimed for it; a bood, hardy grower, and fine bearer ; a not surpassed for canning, and has but few equals.

Moore's Arctic and Curculio proof tree has blossomed around me in several places, while the larger and older tree I have has not yet done so; neither have I seen any fruit of it in my neighborhood, for the curculios destroyed them all every time. It appears a Very tender tree; I have grafted it on others several times; they have always frozen in winter, besides common sorts, Washington, Princess, Peach, Egg, Lombard, &c., have come out all right. My original tree is still sound, and I hope to see the fruit this coming year. am trying the Shippers Pride—the these have done well so far ; will report  $\Lambda$  them further on. The Russian Apple received last spring has grown fuily, but I do not think they are an extra strong grower.

#### FAY'S RED CURRANT.

of which we have such splendid drawings in our paper, have surpassed every other currant in growth so far, except the Raby Castle which, I think, will fill the next place to it as far as yet tested.

#### RASPBERRIES.

I only keep a few varieties, and have held on to the old Red Antwerp for 30 years, and have been well pleased with results. Laterly, I have planted Cuthbert, Philadelphia. Reliance, Victoria, Franconia, and several others. I can't say that I find any surpassing the old Antwerp; the Cuthbert comes nearest in quality and productiveness, and stands second in our list. We gathered by the pailful off a small plot till we did not want any more, and then gave pailfuls away. The apple crop is our principal crop. Small fruits call for so much time to market that we cannot attend to it.

#### APPLES.

I am looking hopefully to the Russian family for something to turn up; some kind of winter fruit that will save with the Golden Russet, and prove as prolific and showy as the Oldenburgh, that will be a strong and vigorous grower to retop our 2nd and 3rd class fruits. Very many kinds are appearing to fail both in quality, quantity, and the general appearance becoming nubby-spotted, worthless for shipping-such as the Snow; it is played out, constitution gone, while the tree may be made profitable by retopping. The Swaar, Fall Pippin, Yellow Pippin, Jeneting, Benoni, Yellow Harvest, and a lot of others too numerous to mention, and the sooner the Fruit Growers get into something large and fine the better! and what shall it be? Have you, Mr. Editor, ever seen or grown the famed Nonpariel, of Nova Scotia ; I would like to If any of your try it in Canada. readers can direct me where I can find it, it will be esteemed a favor.

Yours truly,

J. P. WILLIAMS.

#### GLOXINIAS AND GESNERIAS.

These beautiful plants are not very common in Canada, nor do I suppose they ever will become so in the same degree as the Geranium and a few other plants which can be grown with a measure of success under very varied conditions, and which I am pleased to know can be seen in nearly every real home in our country. I am quite aware of the fact that neither Gloxinias nor Gesnerias will ever become such universal household necessities as these plants I have just alluded to, but there is no reason why they should be so very rare and uncommon as they are. Well grown, perfect specimens of either are nearly as beautiful as it is possible for anything in the floral kingdom to be. And the Gloxinia in particular, by its neat, compact form of growth, freedom from insect pests, and long continuance of bloom, has, with the Gesneria, much to recommend it for the conservatory. After several failures I have had my efforts to grow these beautiful plants crowned with perfect success. Last season my Gloxinias were in bloom from May until September, and sometimes a dozen and a half of fine blooms on a single plant.

I will give a brief outline of the treatment required (or what was successful with me) in the culture of the Gloxinia, and this will in the main answer for both.

In the first place get bulbs (if you can) which have been keept right; that is, which, while resting, have been kept dry, or nearly so, and at a high temperature. Pot in soil composed largely of leaf mould or something light and porous. Do not fill the pots within an inch of the top, as later on the plants may need filling in with earth to make them firm. Cover the bulbs about half an inch deep with soil, and place the pots in a frame or case in a warm part of the conservatory. It is best to have considerable bottom heat at first. Water sparingly till after growth commences. Do not if possible, at this stage, or at any time wet the leaves or subject them to bright sunlight, as either of these mis takes will destroy the velvety beauty of the foliage. After the plants have become well established, water can be given freely. Keep an even but high temperature and a humid atmosphere until the plants commence to flower: The temperature may then be lowered as it lengthens the blooming season. After bloom has ceased withhold water and place the pots in a warm place to rest the bulbs until again required. The Gesneria requires the same treat ment with the exception that I find it best to plant several bulbs of some varieties in one large pot. A pot of Gesneria zebrina, treated as advised, will form a great bush nearly three feet high, and at blooming time will be spangled with from fifty to a hundred bright red and orange colored flowers, which, with the rich velvety purple and green of the leaves beneath, makes an object of rare beauty.

ŝ

1

I think among Gloxinias that the drooping kinds are the most beautiful although I know it is considered pro per to admire the erect kinds the most The erect Gloxinia is a somewhat late introduction, and has been produced, believe, by the skill of the florist, and is considered by some as a striking example of the way in which art can mend nature ; but I cannot help feel ing that much of the grace and beauty of a bell-shaped flower, such as this is, is lost by turning it stiffly upward at \* correct angle of just so many degrees I would advise no one to attempt the culture of either of these plants if not thoroughly in earnest about it, for an ill-grown specimen of either is a poor object, and bears about as much re, semblance to a well-grown and perfect one, as a dirty, unkempt arab waif from the city's slums does to a bright, elean, and tenderly cared-for little child.

FREDERICK MITCHELL. Innerkip, Jan. 27th, 1886.

#### GRAPES.

I have to apologize for not answeryour card of the 12th December re Grapes. I have removed from Brampton. Your card was forwarded in due Course but it got mislaid.

A large variety of grapes are grown around Brampton with success. My own experience on clay soil was in hover of Delaware, Massasoit, and Clinton. Salem and Burnet mildewed bad Brighton looked well but had hot fruited. At the county fall fair I R. Seen some splendid bunches of Eumelan, Merrimack, and Wilder and Concord.

#### Yours truly,

WM. MILLER. Oshawa, Jan. 15th, 1886.

#### STRAWBERRY GROWING.

MR. EDITOR,—I have noticed in BODE JOURNALS lately about large crops of strawberries. Now, as I am only a Novice in raising them I thought that Would give you my experience and hode of cultivating them as it is the first time I have ever grown them.

In the latter part of August I planted one row each, 75 feet long, of he following kinds :--- Comberland Triamph, Miners, Windsor Chief, Park Beauty, Vineland, Jersey Queen, Charles Downing and Sharpless, plants 1 foot apart in rows 2<sup>1</sup>/<sub>2</sub> feet apart. In the tall when the plants were well estabhad I manured heavily between the hows with old rotted stable manure. After frost I covered lightly with cornstalks. In the following spring I cut of all blossoms and runners and kept the ground well hoed and hand-weeded throughout. The next year I allowed

them to make narrow matted rows. The result was 402 quart baskets sold at 10 cents each, and 90 quarts used in the family ; 16 berries of the Jersey Queen, Sharpless, and Miners prolific, filled several baskets. How many baskets did you fill with sixteen berries [-ED.] Do you consider this a good yield?

J. W. M. Yours truly, Toronto.

#### GOOSEBERRIES.

I would like to say a word respecting the gooseberry figured in the December number (1885). I believe it to be the old Crown Bob which I can remember for more than thirty years, and I suppose it was an old berry then. I have grown it here in St. Thomas for the last five years and I had berries last year nearly as large and high colored as shown in the picture. It has never mildewed with me, but is not a strong grower on my soil, though very productive. I find the Downing ahead of anything I have seen here yet for flavor, size, productiveness, and strong vigorous growth. I grow some five or six varieties all under the same conditions, get good crops every year, and have never seen a particle of mildew.

#### JOHN WHITHAM. St. Thomas.

PARIS GREEN FOR CODLIN MOTH.

I tried Paris green and carbolic acid on three apple trees with good results, giving them three applications in three weeks, the first just as the blossoms began to fall. One tree was the Grand Sultan which had for the last four years shed all the fruit but a very few irregular specimens, the ground being covered till near all had fallen. This year they were smooth and glossy, the limbs almost breaking with fruit, and not a dozen in all fell before ripe, the whole crop being gathered at once. I

did not see half a dozen apples with a sign of a worm upon them. The proportions were half a teaspoonful of Paris Green, and one tablespoonful of Carbolic acid to about two-thirds of a pail of water, and a little lime to save the leaves. I used it on some plums twice and the leaves began to die; I stopped its use, but did not save all the plums.

Bloomfield. J. P. WILLIAMS.

#### ----

STYRAX JAPONICA.

Several years ago, a plant named Styrax Japonica was introduced from Plants were advertised and Japan. sold for two years, since which time only one firm has had the plant catalogued, so far as I am aware. The reason for this is that the plants never flowered, though they were represented as bearing beautiful flowers. Many complaints followed, and the propagation of the plant was consequently stop-Briefly, I wish to rescue the ped. Styrax Japonica from its undeserved condemnation and place it where it rightly belongs, among our fine ornamental shrubs. I had one of the first plants sent out; and though it did not flower for several years, I kept on growing it for the sake of its fine form and beautiful foliage. I have had my reward. For two years past it has been covered with its beautiful pendulous, bell-shaped flowers, which are as white as pure The flowers are succeeded by snow. numerous white, oval berries nearly an inch long, which hang suspended to the branches till killed by frost. The plant is beautiful in flower and in fruit. and ornamental at all times. It is by no means the only plant that will not flower till it has a few years of age, Any one who is willing to wait can not fail to be pleased with this plant at its maturity. Its propagation should be resumed by somebody.-Rural New-Yorker.

GRAPE VINES AT SARNIA.

Mr. Peter Wellington reports the the Moore's Early and Worden we both killed by summer frost, and the the Concord, Clinton, and Delawa are the principal varieties grown that part of the country.

#### BOOKS &c.

Native Grapes of the United State an exceedingly valuable and exhaustipaper, read before the American Heticultural Society at its last meeting by T. V. Munson, Denison, Texas.

The National Journal of Carp Cut ture is the only journal in the Unite States devoted to the subject of cut culture. It was established in 1885, issued monthly, at fifty cents a Year Those interested in carp culture obtain a sample copy free by addressing L. B. Logan, Akron, Ohio.

The Maryland Farmer, published at Baltimore, Maryland, by Ezra Whit man, at \$1.00 a year, is a monthly magazine of 32 pages, devoted to agriculture, ably edited by a veteran agriculturist. It begins the year 1886 in beautiful style, with new cover of hand some design, new type and superior paper, giving it a very attractive appearance.

North East Europe Fruits are exhaustively treated, so far as our knowledge of them at present extends, in Bulletin of the Iowa Agricultural Colledge just issued. It contains a revised list of names, with notes on some of the fruits, trees, and shrubs from Nort East Europe on trial in the College grounds and which have been sent out for trial during the past six years.

Vick's Floral Guide for 1886 come as usual in beautiful and attractive garb. The cover is a most artistic thing of itself, the interior a charming pio ture book, and the reading matter teresting and instructive, such as

94

ticle on Roses, Keeping Fruit, Onions, Lushroom growing, the Young Garden-R. Send ten cents to James Vick, Chester, N.Y., for a copy, and if you order seeds this will be credited on your order.

The Gardeners' Monthly edited by Thomas Meehan, and published by Charles H. Marot, 814 Chestnut Street, philadelphia, at \$2 a year, is a most Velcome visitor. It is always filled With Valuable information on horticulwaluable information and the latest intelligence when and interesting plants, fruits, etc.  $\psi_{\theta}^{\text{rew}}$  and interesting planes, ..... best horticultural publication in the United States to send to the publisher for a copy.

Alden's Library Magazine is a most Valuable eclectic monthly published by John B. Alden, New York, at the low brice of \$1.50 a year. The January unber contains Premier Gladstone's belebrated article on the Dawn of Creation and Worship, and the February number T. H. Huxley's reply, entitled The Interpreters of Genesis Ma the Interpreters of Nature. In the March number is an article by S. Laing, on Mr. Gladstone as a theologian. Other articles on a variety of interestin articles on a variety of the day fill the hearly one hundred pages of each honthly issue. for fifteen cents. Single numbers can be

Portfolio of rare and beautiful flowers, Published by James Vick, seedsman, Rochester, N. Y. is a most beautiful The work contain. The work contains artistic production. Line and a six large colored paintings of many twolve hat arge colored present the large on fine heavy paper, twelve by fourteen inches, executed with the ut our teen inches, executed and accom-Papied by descriptions and information relative to the plants and the several fabilies to which they belong, corresboading in elegance and interest with the paintings themselves. folio makes a rich ornament for the

parlour table, and will be highly prized by every lover of the beautiful It may be had by sending two dollars to the publisher.

A Literary curiosity is just issued by John B. Alden, Publisher, New York, at the low price of 50 cents. It is a copy of a quaint poem which was published nearly half a century before Milton's Paradise Lost and it is thought by some that Milton's immortal work was inspired by this poem. Only two copies of the original issue are known to be in existence, one in the British Museum, the other in the Bodleian Library. It is entitled "The Glasse of Time in the first and second Age, Divinely handled by Thomas Peyton, of Lincolnes Inne, Gent., 1620." The present reprint preserves the quaint spelling, capital letters and italics of the original.

Poultry for Pleasure and Profit is the title of a very neat little book of 48 pages by G. M. T. Johnson, Binghampton, N.Y., in which the writer treats of fowls under three heads :-1st. those whose chief merit is their beauty; 2nd, those whose specialty is for eggs; and 3rd, those best calculated for market, Chapters are also devoted to the requisites for making the keeping of poultry both pleasant and profitable, how to house and yard them, how to manage, feed, &c. The price of the book is only 25 cents. If any of our readers would like to have a copy we will send one on receipt of name of one new subscriber and one dollar. When sending the name please to state that you want this book.

BRITISH ORCHARDS.-Last year there were 194,723 acres of fruit orchards in Great Britain. This year the area has increased to 197,532 acres. Last year 52,975 acres were devoted to market gardens. There are now 59,473 devoted to this purpose.

#### MY AIN COUNTREE.

I am far from my hame, an I'm weary often whiles For the longed for hame, --bringin' all my Father's welcome smiles;

I'll ne'er be fu content, until my een do see

The gowden gates o' heaven, and my ain countree.

- The earth is fleck'd wi flowers, mony-tinted, fresh, and gay.
- The birdies warble blithely, for my Father made them sae ;

But these sights an' these souns, will as naething be to me

When I hear the angels singing in my ain countree.

I've his gude word o' promise, that some gladsome day, the King

To his ain royal palace, his banished hame will bring ; Wi sere an wi heart runnin oure we shall see

"The King in his beauty," in our ain countree.

My sins have been mony, an my sorrows have been sair,

But there they'll never vex me, nor be remembered mair ;

His bluid has made me white, his hand shall wipe mine ee,

Wnen he brings me hame at last to my ain countree.

Like a bairn to its mither, a wee birdle to its nest, I wad fain be gangin' noo unto my Saviour's breast; For he gathers in his bosom, witless, worthless lambs like me.

An he carries them himsel to his ain countree.

He's faithfu that has promised; He'll surely come again;

He'll keep his tryst\* wi me; at what hour I dinna ken; But he bids me still to watch, an ready aye to be To gang at any moment to my ain countree.

So I'm watchin' aye an singin' o' my hame as I wait For the soundin o' his footsteps, this side the gowden gate;

God gie his grace to ilk a ane wha listens noo to me. That we may a' gang in gladness to our ain countree.

\* Tryst-appointment.

-London Advertiser.

KEEPING GOOSEBERRIES. —Dr. Hoskins, of Vermont, says it is not generally known that gooseberries can be perfectly preserved the year round in common bottles with pure water. See that no broken or crushed berries get into the bottle, but all sound, perfect fruit; then fill up with cold spring or well water, cark tight and set away in a cool cellar. No sealing is necessary.

KEEPING GRAPES.—Fussing up grapes with cotton, sawdust, paper, wax, and so

on, to keep them into the Winter, is nonsense. Let the grapes ripen perfection and then carefully pick into shallow box or baskets, and without changing or turbing, keep them in the coolest play you can command. That's all there is it. The cooler the better, so they don' freeze. — Wine and Fruit Grover.

NEW RACE OF PINKS. — A Frond nurseryman, M. Regnier, sends out a ne variety of Pink which originated with under the name of Alexandre Regnia "This Pink," he says, "forms the opmencement of an entirely new and interesting race, the plant being robust very hardy. The flowers are numerous produced, are borne on sturdy, uprise stems, and never burst." The flowers sulphur yellow, and the season of blood ing is so long the variety is called a ppetual bloomer. — Vick's Magazine.

MOORE'S DIAMOND GRAPE. - AS above grape was noticed in your Magaz last season, and we have one year's port experience, I will say a little more about it. Runch low ' it. Bunch large, berry above medium A most beautiful golden yellow Vine perfectiv large. and of the best quality. hardy and healthy. It rots, like ne all other grapes, but I don't care for the as it is worth sacking if every sack two cents, instead of only one-quarter a cent. It is about as early as any grad in my collection of sixty varieties upon it as one of the coming grapes SAMUEL MILLER, in Vick's Magazine.

WHITE PLUME CELERY. — Our White Plume Celery is turning out very desirable in spite of remarks in these columns is the contrary. We have two kinds, is white Plume and the Improved White Plume, the latter of which is a triffe more vigorous than the other, and gives a more stalks to the plant. The outside leaves are green or variegated; the imside leaves a cream-white. The foliage how leaves a cream-white. The foliage how pretty in glasses or celery " beats, and celery blanched in the usual way; and perhaps not quite so mild or sweet, yet very palatable. It is now a question whether this self-blanching celery is the best for early use. — Rarrad Yorker.

袖

÷į,

PRINTED AT THE STEAM PRESS ESTABLISHMENT OF THE COPP, CLARK COMPANY (LIMITED), TORONTO-