Technical and Bibliographic Notes / Notes techniques et bibliographiques

The Institute has attempted to obtain the best original copy available for scanning. Features of this copy which may be bibliographically unique, which may alter any of the images in the reproduction, or which may significantly change the usual method of scanning are checked below. L'Institut a numérisé le meilleur exemplaire qu'il lui a été possible de se procurer. Les détails de cet exemplaire qui sont peut-être uniques du point de vue bibliographique, qui peuvent modifier une image reproduite, ou qui peuvent exiger une modification dans la méthode normale de numérisation sont indiqués ci-dessous.

Coloured covers / Couverture de couleur		Coloured pages / Pages de couleur	
Covers damaged / Couverture endommagée		Pages damaged / Pages endommagées	
Covers restored and/or laminated / Couverture restaurée et/ou pelliculée		Pages restored and/or laminated / Pages restaurées et/ou pelliculées	
Cover title missing / Le titre de couverture manque	\square	Pages discoloured, stained or foxed/ Pages décolorées, tachetées ou piquées	
 Coloured maps /		Pages detached / Pages détachées	
Cartes géographiques en couleur		Showthrough / Transparence	
Coloured ink (i.e. other than blue or black) / Encre de couleur (i.e. autre que bleue ou noire)	\checkmark	Quality of print varies / Qualité inégale de l'impression	
Coloured plates and/or illustrations / Planches et/ou illustrations en couleur	[]	Includes supplementary materials /	
Bound with other material / Relié avec d'autres documents		Comprend du matériel supplémentaire	
Only edition available / Seule édition disponible		Blank leaves added during restorations may appear within the text. Whenever possible, these have been omitted from scanning / II se peut que certaines pages blanches ajoutées lors d'une	
Tight binding may cause shadows or distortion along interior margin / La reliure serrée peut causer de l'ombre ou de la distorsion le long de la marge intérieure.		restauration apparaissent dans le texte, mais, lorsque cela était possible, ces pages n'ont pas été numérisées.	

Additional comments / Commentaires supplémentaires: Continuous pagination.

MARITIME MEDICAL NEWS.

≈ THE 🛸

A MONTHLY JOURNAL OF MEDICINE AND SURGERY.

Vol. XI.

PROPE

CUEEN'S PP

HALIFAX, NOVA SCOTIA, MAY, 1800.

NO. 5

IN THE MANY CASES

where one of the principal problems is, how to nourish the patient, PANOPEPTON will be found most useful and acceptable. Panopepton contains the nutritive constituents of beef and wheat in a soluble and freely absorbable form.

PANOPEPTON is likewise of the utmost value for the nutrition of the sick in cases where every other resource has failed.

The life-sustaining powers of **PANOPEPTON** are also very remarkable, the administration of a few drops having frequently proved the turning-point to recovery in most critical straits, due to irritability, feebleness or abeyance of the digestive functions. FAIRCHILD BROS. & FOSTER, New York.

PRINTED BY JAMES BOWES & SONS, 142 HOLLIS ST., HALIFAX.

THE GREAT FACT IN MODERN MEDICINE:

"The Blood is the Life," And Where Nature fails to make Good Blood, WE CAN INTRODUCE IT.

BOVININE is Bovine Blood Unaltered from the Arteries of the Bullock,

The Universal Auxiliary of Modern Medicine and Surgery,

and the TRUE "ANTITOXIN" of Healthy Nature.

In the more enlightened progress of Modern Medicine, "Bloodletting" has given place to Blood-getting.

Aye ! Get Good Blood-but How? Not by the Alimentary Process. It has already failed to do its work (else the patient would not be sick); and in acute disease must not even be allowed to do the work it can. Stimulate as you will, the whole sum of the patient's alimentary power when fully forced into play, is unable to keep up the nourishing and supporting contents of the blood. There is absolutely but one thing to do; and, thank God, that can be done, usually with success, as ten-thousandfold experience has proved. That one thing is this: where Nature fails to PRODUCE good and sufficient Blood, WE CAN INTRODUCE IT from the arteries of the sturdy bullock, by the medium of BOVININE.

The vital activity of this living blood conserve rests on no man's assertion: it speaks for itself, to every properly equipped physician who will test its properties microscopically, physically, or therapeutically.

TRY IT IN PRACTICE.

- **TRY** it in Antemia, measuring the increase of red cells and hæmaglobin in the blood as you proceed, together with the improving strength and functions of your patient.
- Try it in Consumption, with the same tests from week to week.
- **Try** it in **Dyspepsia** or Malnutrition of young or old, and watch the recuperation of the paralysed alimentary powers.
- **Try** it in **Intestinal** or gastric irritation, inflammation, or ulceration, that inhibits food itself, and witness the nourishing, supporting and healing work done entirely by absorption, without the slightest functional labor or irritation; even in the most deficate and critical conditions, such as Typhoid Fever and other dangerous gastro-intestinal diseases, Cholera Infantum, Marasmus, Diarrhea, Dysentery, etc.
- Try it per rectum, when the stomach is entirely unavailable or inadequate.
- Try it by subcutaneous injection, when collapse calls for instantaneous blood supply so much better than blood-dilution t
- Try it on Chronic Ulceration, in connection with your antiseptic and stimulating treatment (which affords no nourishment) and prove the certainty and power or topical blood nutrition, abolishing pus, stench, and PAIN, and healing with magical rapidity and *juality*.
- **Try** it in Chronic Cutarrhal Diseases; spraying it on the diseased surfaces, with immediate addition of peroxide of hydrogen; wash off instantly the decomposed exudation, scabs and dead tissue with antiseptic solution (Thiersch's); and then see how the mucous membrane stripped open and clean, will absorb nutrition, vitality and health from intermediate applications of pure bovinine.
- **Try** it on the Diphtheritic Membrane itself, by the same process; so keeping the parts clean and unobstructed, washing away the poison, and meanwhile sustaining the strength independently of the impaired alimentary process and of exhaustive stimulants.
- **Zivy** it on anything, except plethora or unreduced inflammation; but first take time to regulate the secretions and functions.
- **Try** it on the patient tentatively at first, to see how much and how often, and in what medium. it will prove most acceptable—in water, milk, coffee, wine, grape, lemon or lime juice, broth,
 - ' etc. A few cases may even have to begin by drops in crushed ice.
- **A** New Hand-book of Hæmatherapy for 1898, epitomizing the clinical experience of the previous **three** or four years, from the extensive reports of Hospital and private practice. To be obtained of

THE BOVININE COMPANY, 75 W. Houston Street, New York.

LEEMING, MILES & CO., Montreal, Sole Agents for the Dominion of Canada,

LISTERINE

THE STANDARD ANTISEPTIC.

LISTERINE is to make and maintain surgical cleanliness in the antiseptic and prophylactic treatment and care of all parts of the human body.

LISTERINE is of accurately determined and uniform antiseptic power, and of positive originality.

- LISTERINE is kept in stock by all worthy pharmacists everywhere.
- LISTERINE is taken as the standard of antiseptic preparasay, "It is something like tions: The imitators all LISTERINE

LAMBERT'S LITHIATED HYDRANGEA A valuable Renal Alterative and Anti-Lithic agent of marked service in the treatment of Cyslitis, Gout, Rheumatism, and diseases of the Uric Diathesis generally.

DESCRIPTIVE LITERATURE UPON APPLICATION.

AMBERT PHARMACAL COMPANY. ST. LOUIS.

IN MANANANANANAN

hy Not? Why not prescribe cream and call it something "just as good as cod-liver oil?"

Why not prescribe petroleum oil or kerosene and call it a "substitute for cod-liver oil?"

ecause

There is no other oil like cod-liver oil. No other oil has the slightest resemblance to it in therapeutic power. No other oil is recommended in its place by a single authority on therapeutics.

It is a clear case of cod-liver oil-or nothing,

Scott's Emulsion

Contains the whole oil, thoroughly emulsified, and combined with the hypophosphites and glycerine. It has been the one standard for a quarter of a century. It never separates, and is practically odorless and tasteless.

SCOTT & BOWNE. Toronto

<u>rangarararararararararararara</u>ra

POST GRADUATE COURSE, 1899.

McGILL UNIVERSITY, MONTREAL.

FACULTY OF MEDICINE.

The fourth special course of instruction for general practitioners has been arranged by the members of the Medical Faculty of McGill University. This course begins **Tuesday**, **May 2nd.** and closes **June 10th**, **1899**.

The courses will consist of :--

(a) LABORATORY COURSES.

Systematic laboratory instruction will be given from 9 to 10.30 every morning in Microscopical Methods, Clinical Microscopy and Clinical Bacteriology, including the histology of blood in disease, and serum diagnosis. These courses will be conducted by Profs. Adami & Wyatt Johnston, assisted by Drs. C. F. Martin, N. D. Gunn, Nichols, Anderson and Yates. A course of operative surgery on the cadaver will be given by Prof. Armstrong from 5 to 6 p. m. during the second, third and fourth weeks of the course.

(b) LABORATORY AND SPECIAL DEMONSTRATIONS.

These demonstrations will be given daily from 10.30 to midday and will consist of one or more, as required, of the following :---Modern treatment of Diphtheria, Prof. Finley; Operative Midwifery, Prof. J. C. Cameron; Mental Diseases, Dr. Burgess; Medico Legal Autopsy Methods, Prof. Wyatt Johnson; Clinical use of Rontgen Rays, Prof. Girdwood; Illustrations of the Graphic Method as applied to Physiology and Clinical Medicine, Prof. W. Mills; Anatomical demonstrations on the Cadaver, Dr. McCarthy; Surgical Anatomy, Dr. Elder; Clinical Chemistry & Urinalysis, Prof. Ruttan; Morbid Anatomy of certain diseases, Prof. Adami; Infant Feeding (Modified milk etc.,) Dr. Evans.

(c) MEDICAL AND SURGICAL CLINICS.

For four days each week, during the first two hours of the afternoon, there will be clinics on groups of cases in the wards of the Montreal General and Royal Victoria Hospitals. Those given in the Medical Wards of the Montreal General Hospital will be given by Profs. Blackader and Lafleur; in the Surgical Wards by Prof. Shepherd and Dr. Elder; in the; Royal Victoria Hospital Medical Wards by Prof. James Stewart and Dr. C. F. Martin; in the Surgical Wards by Prof. Bell and Dr. Garrow.

(d) CLINICS IN SPECIAL DEPARTMENTS OF MEDICINE AND SURGERY.

One or more of these clinics will be given in the hospitals each afternoon, after the regular medical or surgical clinic and during the entire afternoon on Wednesday and Saturday of each week.

The following special clinics will be given :-

Ophthalmology in the Royal Victoria Hospital by Prof. Buller : in the Montreal General Hospital by Dr. J. Gardner ; Dermatology, Prof. Shepherd : Genito Urinary Surgery, Prof. Bell ; Orthopedics, Dr. C. W. Wilson ; Laryngology, Prof. Birkett and Dr. Hamilton ; Gynecology, Prof. Wm. Gardner and Dr. Webster in the Royal Victoria Hospital, and Dr. Lockhart in the Montreal General Hospital ; Aseptic Midwifery (at the Montreal Maternity Hospital) Prof. J. C. Cameron ; Diseases of Children, Prot. Blackader and Dr. G. G. Campbell.

The above course of instruction is given wholly apart from the regular lectures, clinics, etc., for undergraduates in medicine. Graduates may enter on the course anytime.

The fees for full course, including hospitals, fees S50. If any graduate so desires he may devote his entire time to any one or two subjects.

Practitioners who purpose attending this course may obtain fuller details on application, after March ${\tt next}, {\tt to}$

PROF. R. F. RUTTAN, M. D., Registrar.

The Time to Treat Tuberculosis

Aside from Climatic and Hygienic Measures the treatment is summed up in



COD LIVER OIL, HYPOPHOSPHITES, GUAIACOL.

These Remedies are elegantly combined in ...

Park's Perfect Emulsion.

----- MANUFACTURED BY ----

MATTIE & MYLIUS, - HALIFAX, N. S. of all druccists.

OF THE MANY PREPARATIONS

of Codliver Oil now offered to the Physician,

PUTTNER'S EMULSION,

introduced twenty years ago,

IS UNDOUBTEDLY THE BEST

maintaining its superiority over all competitors,

RICH IN OIL

partially predigested by pancreatine,

PALATABLE AND ACCEPTABLE

even to delicate stomachs,

IN LARGE BOTTLES

making it the cheapest to the patient.

ALWAYS FRESH

being made daily in Halifax,

IT DESERVES THE PREFERENCE

of the intelligent prescriber.



Reichert's Microscopes, Etc.

Surgical Instruments.

One of the most complete stocks in the Dominion of up-to-date instruments manufactured mainly in . England.

Quality is of first importance.

Prices as low as consistent with good workmanship.

Get our quotations.

Bacteriological apparatus, Micro. Stains, Sterilizers, Batteries, and all Surgeon's Requisites.

PATERSON & FOSTER,

21 PHILLIPS SQUARE,

MONTREAL.

1899.

Maritime Medical Association.

-* NINTH ANNUAL MEETING. *-

The Annual Meeting will be held in Charlottetown, P. E. I., on Wednesday and Thursday, July 12th and 13th

Extract from Constitution.

"All registered Practitioners in the Maritime Provinces are eligible for membership in this Association."

All who intend to read papers at this meeting will kindly notify the Secretary as soon as possible.

R. McNEILL, GEO. M. CAMPBELL, M. D. President, Hon. Secretary, STANLEY BRIDGE, P. E. I. HALIFAX, N. S.

→ 1899 *~

Che New Brunswick Medical Society

The Nineteenth Annual Meeting will be held at FREDERICTON on TUESDAY and WEDNESDAY, JULY 18th and 19th.

Those who intend to read papers or report cases kindly notify the Secretary not later than June 1st next.

A. B. ATHERTON, M. D., G. C. VANWART, M. D. President. Secretary.

31st ANNUAL MEETING

- OF THE ----

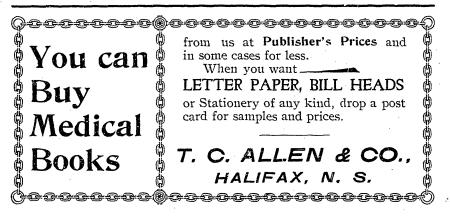
Medical Society of Nova Scotia,

--- WILL BE HELD AT ---

TRURO, on WEDNESDAY and THURSDAY, JULY 5th and 6th.

All who intend to read papers or present cases, will kindly notify the Secretary at once.

JOHN McMILLAN, M. D., President, Pictou, N S W. S. MUIR, M. D., Secretary, Truro, N. S.



NERVOUS INSTABILITY,

impaired co-ordination, insomnia, disordered digestion, and the protean neurotic manifestations which make up the symptom-group of Neurasthenia are all, according to a recent writer, "**primarily anæmic**" in origin. It logically follows, therefore, that the essential therapeutic indication is to "build up" and enrich the blood—

Pepto-Mangan ("Gude")

IRON AND MANGANESE IN NEUTRAL ORGANIC COMBINATION

provides a readily available pabulum for corpuscular nutrition and increase and by supplying vital force to the blood stream also feeds and vivifies the nervous system, establishes physiological equilibrium and restores nervous equipoise.

To assure the proper filling of prescriptions, order Pepto-Mangan "Gude" in original bottles (3 xi).

NEVER SOLD IN BULK.

M. J. BREITENBACH COMPANY,

Agents for American Continent,

LABORATORY, LEIPZIG, GERMANY. (Tarrant Building), 100 WARREN STREET,

NEW YORK.

MARITIME MEDICAL NEWS.

WA MONTHLY JOURNAL OF MEDICINE AND SURGERY.

THE

EDITORS.

....Halifax, N.S. 1 D. A. CAMPBELL, M.D. J. W. DANIEL, M.D., M.R.C.S. St. John, N.B. JAMES ROSS. M.D.

JAMES MACLEOD, M.D.....Charlottetown, P.E.IHalifax, N.S.

Communications on matters of general and local professional interest will be gladly received from our friends everywhere.

Manuscript for publication should be legibly written in ink on one side only of white paper.

All manuscript and business correspondence to be addressed to

DR. JAMES ROSS.

87 Hollis Street, Halifax.

CONTENTS FOR MAY, 1899.

ORIGINAL COMMUNICATIONS. Sterilization of Catgut—T. J. F. Mur-	Revision of the Nomenclature of Diseases 169
phy 145 Nomenclature of Diseases – Jacques	Care of Consumptives in the V. G. Hospital 171
Bertillon 150	Canadian Medical Association 171
SELECTED ARTICLES. Proposed Scheme for a Dominion	SOCIETY MEETINGS. Nova Scotia Branch British Medical
Medical Council – T. G. Roddick 157	Association 172
Bradycardia in a Young Man-C. D.	OBITUARY.
Murray 163	Dr. C. D. Allan 175
CLINICAL NOTES.	Dr. Wm. C. Cutler 175
Case of Fibromyoma-T. C. Lochwood. 167	MATTERS PERSONAL AND IMPERSONAL. 175
EDITORIAL.	Book Review 178
The Annual Meetings 168	Notes 180

The Subscription Rate for the Maritime Medical News is \$1.00 per annum. Advertising Rates may be had upon application to DR. JAMES ROSS, 87 Hollis Street.

Antidiphtheritic Serum


to be valuable should be fresh and used promptly. Many a life has been saved by their immediate use aftar diagnosis. Doctor, always have a stock on hand. You do not lose anything by it, as we replace old stock with FRESH, and you have much to gain.

We have received a large stock of Mulford's Antitoxin, and Glycerinated Lymph, in hermetically sealed Tubes, and Ivory Vaccine Points. Order through your druggist, or if in country we will be pleased to mail direct.

Wholesale Druggists and Manufacturing Chemists,

SIMSON BROS. & CO.

HALIFAX, N. S.



MARITIME MEDICAL NEWS,

THE

A MONTHLY JOURNAL OF MEDICINE AND SURGERY.

HALIFAX, N. S., MAY, 1899.

No. 5.

Original Communications.

STERILIZATION OF CATGUT.*

By T. J. F. MURPHY, M. D., Halifax, N. S.

I will not take up your valuable time by dwelling on the importance of having a perfectly sterile and reliable catgut.

What is catgut ?

Vol. XI.

Catgut is made from the submucosa of the small intestine of the sheep. Volkman says :---" The process of maceration, by which the mucous, serous and circular muscular constituents of the intestinal wall are prepared for their mechanical removal, involves decomposition and permeation with millions of micro-organisms, among which have been found the bacillus anthrax and its spores."

There are a great many methods of sterilizing catgut. They may be divided for general reference into two methods:—

1st. The method of sterilization by "Antiseptic" means.

2nd. The method of sterilization by "Mechanical" means.

As regards the first method, the best is that which is called "Chromicized Catgut." This has one advantage over the other methods in that while it does not injure, it thoroughly disinfects and toughens the catgut. The stronger the solution the longer the sutures will last.

Morris, of New York by grading the proportions of his preparations, has produced catgut sutures which last as long as 24 days.

Bissell uses bichloride and alcohol.

The older methods of juniper oil, carbolic acid and many others, have been abandoned. Some are unreliable and the others impair the suture material. Some surgeons have one objection to chromicized gut, believing it is not suitable for use in the abdominal cavity.

Stinson of San Francisco says (*Philadelphia Medical Journal*, Vol. 2, Page 841.) :—" The catgut I use I prepare myself. I may state that two sizes of catgut are all one needs, Nos. 20 and 25, according to the American wire-gauge system. The preferable form of catgut is that put up in bowlines, each about one yard long and rolled separately in bunches."

He further says :-- 'To prepare the catgut :---

1st. Place the bowlines in ether for several days to remove fat.

2nd. Change to a sterilized vessel containing 1 to 4000 corrosive sublimate in pure ether in which the gut is kept one week to disinfect. To complete the process, and have the material in the most suitable fluid, place the gut in a sterilized bottle, with a screw or other air tight top. Pour in ordinary alcohol to more than cover the gut. The alcohol should fill only half the bottle. Stand the bottle in water which reaches nearly to the lower edge of the screw top. In order not to take a chance of breaking the bottle, stand it on a folded towel, placed in the bottom of a vessel containing the water, which is heated to the boiling point. When the air is driven from the bottle by the boiling alcohol, screw down the top tightly. It takes a couple of minutes to drive off the air. Leave the sealed bottle in the water at the boiling point for fifteen minutes. At the lapse of the time the bottle is removed, allowed to cool, and then the gut is ready for use. There is no danger of an explosion with the top screwed down tightly. If one wishes to chromicize the gut, then after removing it from the bichloride-ether solution, place it in an alcoholic solution of potassium bichromate made as follows :- Take 15 grs. of potassium bichromate, disolve it in an ounce or so of sterilized water, add the chromate solution to a pint of ordinary alcohol (sterilized) Leave the gut in this solution till it is a golden color (usually about 24 hours are sufficient), when it is removed and placed in a sterilized basin and sun dried, which takes a couple of days or longer. The gut is then placed in a sterilized bottle with an air tight top, alcohol is poured in to more than cover the gut, and boiled as already described. The gut is sun dried to get the same effect which is obtained in the process of tanning hides. The bichromate of potash penetrates the tissues of the gut and becomes so intimately associated with the fibrils that it is not

dissolved out by heat and solutions. Only a comparatively short portion of the surgeon's time is engaged during the processes described, in return for which he has an absolutely sterilized material. The tendons, catgut, and silk I use during operations are placed immediately before them, between sterilized folded towels wrung out of 1 to 500 mercuric chloride solution."

Formalin and formaldehyde catgut have not come up to general expectation. However, some prominent surgeons are still using them. Neither the gas nor the solution will destroy spores.

In the Lancet, Oct. 22nd, 1898, Kanthack says that formalin is "merely a superficial disinfectant," and that "dust and soil are not sterilized with certainty" by it.

The second method—that of sterilization by "Mechanical" means. Under this head the best known is that of boiling in alcohol under pressure. For a long time this was considered to be the best possible means of sterilizing catgut, and surgeons were inclined to blame their technique more than their surtures for the rather frequent outbreaks of sepsis. But some, among others Dr. Howard Kelly of Baltimore, boldly accused the catgut, or rather the method of preparing it.

König's method then came into use.

This consisted in first subjecting the catgut to a temperature of 75° C (167°F) in a sand bath and keeping it there one hour to drive off the hygroscopic water. Then it was placed in cumol, which was raised to a temperature of 165° C (330°F). This temperature was sustained for one hour. Then the catgut was placed in benzine ; and so kept ready for use. But the pathologists of the Johns Hopkins hospital found that benzine itself was not sterile and that it reinfected the catgut. Then Dr. Kelly devised the following plan :—

First cut the catgut into suitable lengths, next twist them into "figure of eight" and tie, so as to easily slip them into an ignition tube. Then subject the catgut to a temperature of $80^{\circ}C$ (176F°) for one hour, to drive off the hygroscopic water. Next put in cumol and raise it to a temperature of $165^{\circ}C$ (330°F) and keep it at that for one hour. Now draw off the cumol and keep the catgut in the sand-bath at a temperature of $80^{\circ}C$ (176°F) to dry it. This takes one hour. Then finally put the catgut with sterilized forceps into sterilized ignition tubes, and cork with sterilized absorbent cotton.

Here you have a catgut perfectly sterile, flexible and unimpaired in the slightest degree, by the long and tedious process through which it has gone. This catgut lasts from eight to ten days. Now at times it might be desirable to have this catgut last a little longer, as for instance in an operation for the radical cure of hernia. This can be done by soaking the catgut, first prepared as above, in a solution of bichromate of potash 5i-5ii to 5xx. Boil this solution and immerse the catgut in it and keep it there a week or longer, either dry in a sand-bath at a low temperature or keep it permanently in it, until ready for use. This catgut will last fifteen days or more.

When I first began to use cumol catgut, I prepared it with a glass beaker, imbedded in sand in a butter-crock. I boiled the cumol at about 175°C, which made it thick, turbulent and brownish-yellow, and after using it once it had to be thrown away. I had two accidents, caused by the vapour of the cumol becoming ignited.

Miss Pride, the Halifax Superintendent of the Victorian Order of Nurses, states that they had two fires at the Waltham hospital from a similar occurrence.

Dr. Howard Kelly in his book on "Operative Gynecology" makes mention of a similar event.

This apparatus-alcumol sterilizer, which I now present, is made after the pattern given in Kelly's work. It was made in Halifax, and consists of an internal cylinder of copper, six inches in diameter, eight inches in depth, and an external cylinder which is separated from the other by a space of an inch. This space is filled with sand. The top of the external cylinder comes within an inch and one-half (14 inches) of the top of the internal cylinder. A copper cover which has a flange, is fitted tightly by means of three thumb screws, to another flange which projects from the edge of the internal cylinder. There is a glass gauge to show the height of the cumol in the internal cylinder, a funnel to pour the cumol in and a tap to let it out, at the end of the second step in the sterilizing process. A thermometer passes through the cover and registers the temperature, and a pipe to which a rubber tube is attached carries away the vapour. By means of this apparatus the above process can be gone through with perfect safety, and if the temperature of the cumol be not raised above 165° C. (330° F.) it can be drawn off and used again.

Boeckman's method of dry heat, much used by surgeons, consists in subjecting catgut in an oven to a temperature of about 140° C. This makes it absolutely sterile but renders the catgut rather brittle. This objection also applies to the Tschering method. (*Phil. Med. Journal* quoting from Lancet of Oct. 22nd, 1898. "The following is the method of sterilizing cargut by hot air, adopted by Tschering, of Copenhagen.

Ordinary commercial catgut is placed on trays between sheets of cellulose paper and heated for six hours consecutively; for the first hour at the temperature of 60° C, for the second and third hours at 100° C, and for the fourth, fifth and sixth 140° C. The catgut is then wrapped up and closely sealed in an envelope of cellulose paper, which is in turn enclosed in a second envelope, and subjected for another two hours at 140° C. The sterilization is thus effected by dry heat alone. The simplicity of the method is its most attractive feature."

I fail to see the simplicity in the above method. As a matter of fact to have catgut properly prepared, it takes as much elaboration of technique as does the most serious operation. The hands I disinfect by the permanganate of potash and oxalic acid method, and aprons, gloves, tubes or receptacles, towels, etc., are sterilized by steam. Forceps are boiled.

NOMENCLATURE OF DISEASES

(CAUSES OF DEATH-CAUSES OF INCAPACITY FOR LABOUR.)

By JACQUES BERTILLON, M. D., Paris.

Most of the nomenclatures now in use are derived more or less directly from that of William Farr, in which diseases are classed for the most part, according to their anatomical seat, and not according to their nature. This is evidently right, since the progress of science constantly modifies the opinion of physicians as to the nature of diseases, and consequently, a statistical nomenclature should be modified with the least possible frequency in order to admit of comparison with those of an earlier date. The diseases of each system of organs should be grouped together; for example, the nervous system, the circulatory, the respiratory, the digestive, the genito-urinary, the affections of the skin, and those of the organs of locomotion (bones, joints, muscles). Besides these diseases, the seat of which is known, there are others which involve the whole organism. Formerly these general diseases were separated into several sub-divisions which to-day are out of date. It is better to group these diseases together, placing at the head of the list those which, with much reason, Dr. Farr called "zymotic"; then those which are termed "virulent"; finally, other general diseases and slow poisons it would doubtles be a mistake to make these distinctions in a new nomenclature, since we can to-day foresee that they will soon lose the importance which was once attached to them. For example, at the present day, the list of diseases called infectious includes additional diseases which were once classed under other titles. It is better, then, to avoid these classifications which are necessarily only provisional, and are also useless for statistical purposes.

We believe that, in the present state of medical science, we should not attempt to establish a definite grouping of diseases. What significance can be attached to-day to the terms "enthetic, dietic, diathetic" diseases which Dr. Farr proposed for the adoption of the statistical congress of 1855? They have lost all their meaning, and a statistical system which informs us to-day, for example, how many persons died of diathetic diseases conveys but little meaning. But, if the name of the group or sub-division has lost its meaning, the name of any separate disease still preserves its significance; for example, this group of diseases, the "diathetic" was made up of gout, anæmia, cancer and senile gangrene. These diseases which seem to us to-day so oddly associated, when considered separately still preserve very definitely the meaning which they had in 1855. The history of the past should be our guide for the future. Those diseased groups which once seemed most natural have rapidly lost their alleged value. We cannot, then, employ them in medical statistics if we aim at permanent work. On the contrary, the meaning of each disease taken separately changes much more slowly.

(a) We have not placed puerperal fever with other infectious diseases, since it would be necessary to place puerperal phlebitis, phlegmasia dolens, etc., in the same class, diseases which most likely are also infectious diseases. All these diseases are inseparable from the other puerperal diseases with which they are too often confounded, under the general term "sequelæ of childbirth," it is then important to make for all the diseases of pregnancy and childbirth a special class.

152 BERTILLON-NOMENC	LATURE OF DISEASES.
Class II, DISEASES OF THE NERVOUS S	YSTEM AND OF THE ORGANS OF SENSE. (b)
38. Encephalitis.	47. Epilepsy.
39. Simple moningitis.	48. Non-puerperal eclampsia.
40. Progressive locomotor ataxia	49. Convulsions of infants.
11. Progressive muscular atrophy.	50. Tetanus.
42. Cerebral hæmorrhage and conges-	51. Chorea.
tion.	
43. Softening of the brain.	the nervous B. Neuralgia
44. Paralysis without indicated cause.	52. Other diseases of A. Hysteria. the nervous B. Neuralgia. system. C. Others.
45. General paralysis.	53. Diseases of the eyes.
46. Other forms of insanity.	54. Diseases of the ears.
가지? 그는 것이 아니는 것 같은 바람이 가슴 것을 했다.	E CIRCULATORY SYSTEM. (C)
55. Pericarditis.	62. Phlebitis and other diseases of the
56. Endocarditis.	veins.
57. Organic diseases of the heart.	63. Lymphangitis.
58. Angina pectoris.	64. Other diseases of the lymphatic
59. Diseases of the arteries, atheroma,	system.
aneurism, etc.	65. Hæmorrhage.
60. Embolism.	66. Other diseases of the circulatory
61. Varices, varicose ulcers, humorr-	system.
hoids.	
Class IVDISEASES OF THI	e Respiratory System. (d)
67. Diseases of the nasal fosse.	73. Pleurisy.
68. Diseases of the larynx and thyroid	74. Congestion and apoplexy of lungs.
body.	75. Gangrene of lungs.
69. Acute bronchitis.	76. Asthma and pulmonary emphy-
70. Chronic bronchitis.	sema.
71. Broncho-pneumonia.	77. Other diseases of respiratory system
72. Pneumonia.	(phthisis excepted).

(b) When epidemic cerebro-spinal meningitis prevails, it will be necessary to double the title meningitis.

We must insist upou maintaining the title *paralysis without known cause*. In fact, paralysis is often stated as a cause of death when it can be only a symptom. But the physician is often unable to decide whether the paralysis is due to apoplexy or to cerebral softening.

The title "Convulsions" exists in all existing nomenclatures, and it is always well filled because of the difficulty in locating the disease which has caused the convulsions. This title should, therefore, be retained.

(c) We do not employ the title "syncope." This word often means sudden death without known cause, a title which figures in Class XIV.

(d) We unite emphysema with asthma, since a careful examination is often necessary to distinguish these two diseases which, however, are quite dissimilar in their nature.

BERTILLON-NOMENCLATURE OF DISEASES.

성 집 사람이 같이 같이 같이 같이 같이 많이 많이 많이 했다.

Class V.-DISEASES OF THE DIGESTIVE SYSTEM. (c)

그릇 영상을 하는 것이 같아요. 그렇게 다 있는 것이 같아요. 나는 것이 없는 것이 없이 않이 않이 않지 않이	
78. Diseases of the mouth and adnexa.	(A. Other diseases
CONDESSES of the	of the in-
15 : Diseases of the $\left\{ \begin{array}{c} A. \end{array} \right\}$ Pharynx:	87. Other diseases testines.
esophagus. B. Esophagus.	of the intes- B Diseases of the
80. Ulcer of stomach.	tines. anus; fæcal
81. Other diseases of the stomach	fistula.
(cancer excepted).	88. Acute yellow atrophy of the liver
82. Infantile diarrhœa, athrepsia.	(icterus).
83. Diarrhœa and enteritis.	89. Hydatid tumor of the liver.
84. Dysentery.	90. Cirrhosis of the liver.
85. Intestinal parasites.	91. Biliary calculi.
86. Hernia, intestinal obstructions.	92. Other diseases of the liver.
	93. Inflammatory peritonitis (non-
	puerperal).
철법 그는 것은 것은 것은 것은 것은 것을 가지?	94. Other diseases of the digestive sys-
아님께서는 동안에서 제공을 가장 밖에 많이 없다.	tem, (cancer and tuberculosis
승규는 것은 것은 것이 있는 것이 없는 것이 없다.	excepted).
양성 그렇는 것 같은 것이 없는 것이 못 있는 것이 없다. ^^	95. Iliac abscess.
수영화 동안 이 것 같아요. 이 같은 것은 것은 것은 것이 같아요. 이 것은 것이 같아요.	(00. 111a0 1080685.
그는 승규가 가지 않는 것 같아요. 그는 것 같아요. 그는 것 같아요. 이 가지 않는 것 않는 것 같아요. 가지 않는 것 같아요. 가지 않는 것 같아요. 이 가지 않는 것 않는 것 같아요. 이 가지 않는 것 않는	
Close VI - DISEASES OF THE GENITO	TRINARN SYSTEM AND ADNENA (1)
Class VIDISEASES OF THE GENITO	-URINARY SYSTEM AND ADNEXA. (f)
승규는 그는 그는 그는 눈가 가장한 것을 만들었다.	
96. Acute nephritis.	106. Other diseases of the male genital
96. Acute nephritis. 97. Bright's disease.	106. Other diseases of the male genital organs.
96. Acute nephritis.	106. Other diseases of the male genital
96. Acute nephritis.97. Bright's disease.98. Perinephritis and perinephritic	106. Other diseases of the male genital organs.107. Abscess of the pelvis.
 96. Acute nephritis. 97. Bright's disease. 98. Perinephritis and perinephritic abscess. 99. Renal calculus. 	 106. Other diseases of the male genital organs. 107. Abscess of the pelvis. 108. Periuterine hæmatocele. 109. Metritis.
 96. Acute nephritis. 97. Bright's disease. 98. Perinephritis and perinephritic abscess. 99. Renal calculus. 100. Other diseases of the kidneys and 	 106. Other diseases of the male genital organs. 107. Abscess of the pelvis. 108. Periuterine hæmatocele. 109. Metritis. 110. Uterine hæmorrhage (non-puer-
 96. Acute nephritis. 97. Bright's disease. 98. Perinephritis and perinephritic abscess. 99. Renal calculus. 100. Other diseases of the kidneys and adnexa. 	 106. Other diseases of the male genital organs. 107. Abscess of the pelvis. 108. Periuterine hæmatocele. 109. Metritis. 110. Uterine hæmorrhage (non-puerperal).
 96. Acute nephritis. 97. Bright's disease. 98. Perinephritis and perinephritic abscess. 99. Renal calculus. 100. Other diseases of the kidneys and 	 106. Other diseases of the male genital organs. 107. Abscess of the pelvis. 108. Periuterine hæmatocele. 109. Metritis. 110. Uterine hæmorrhage (non-puer-
 96. Acute nephritis. 97. Bright's disease. 98. Perinephritis and perinephritic abscess. 99. Renal calculus. 100. Other diseases of the kidneys and adnexa. 101. Vesical calculi. 102. Diseases of the bladder. 	 Other diseases of the male genital organs. Abscess of the pelvis. Periuterine hæmatocele. Metritis. Uterine hæmorrhage (non-puer- peral). Uterine tumors (non-cancerous.) Other diseases of the uterus.
 96. Acute nephritis. 97. Bright's disease. 98. Perinephritis and perinephritic abscess. 99. Renal calculus. 100. Other diseases of the kidneys and adnexa. 101. Vesical calculi. 102. Diseases of the bladder. A. Blennorrhagia 	 106. Other diseases of the male genital organs. 107. Abscess of the pelvis. 108. Periuterine hæmatocele. 109. Metritis. 110. Uterine hæmorrhage (non-puerperal). 111. Uterine tumors (non-cancerous.)
 96. Acute nephritis. 97. Bright's disease. 98. Perinephritis and perinephritic abscess. 99. Renal calculus. 100. Other diseases of the kidneys and adnexa. 101. Vesical calculi. 102. Diseases of the bladder. A. Blennorrhagia (males). B. Othera (stria) 	 106. Other diseases of the male genital organs. 107. Abscess of the pelvis. 108. Periuterine hematocele. 109. Metritis. 110. Uterine hemorrhage (non-puerperal). 111. Uterine tumors (non-cancerous.) 112. Other diseases of the uterus. 113. Ovarian cysts and other ovarian tumors.
 96. Acute nephritis. 97. Bright's disease. 98. Perinephritis and perinephritic abscess. 99. Renal calculus. 100. Other diseases of the kidneys and adnexa. 101. Vesical calculi. 102. Diseases of the bladder. 103. Diseases of the bladder. 104. Blennorrhagia (males). 105. B. Others (stricture) 	 106. Other diseases of the male genital organs. 107. Abscess of the pelvis. 108. Periuterine hæmatocele. 109. Metritis. 110. Uterine hæmorrhage (non-puerperal). 111. Uterine tumors (non-cancerous.) 112. Other diseases of the uterus. 113. Ovarian cysts and other ovarian tumors. 114. Other dis- (A. Blennorrhagia
 96. Acute nephritis. 97. Bright's disease. 98. Perinephritis and perinephritic abscess. 99. Renal calculus. 100. Other diseases of the kidneys and adnexa. 101. Vesical calculi. 102. Diseases of the bladder. A. Blennorrhagia (males). B. Othera (stria) 	 106. Other diseases of the male genital organs. 107. Abscess of the pelvis. 108. Periuterine hæmatocele. 109. Metritis. 110. Uterine hæmorrhage (non-puerperal). 111. Uterine tumors (non-cancerous.) 112. Other diseases of the uterus. 113. Ovarian cysts and other ovarian tumors. 114. Other diseases of the (females).
 96. Acute nephritis. 97. Bright's disease. 98. Perinephritis and perinephritic abscess. 99. Renal calculus. 100. Other diseases of the kidneys and adnexa. 101. Vesical calculi. 102. Diseases of the bladder. 103. Diseases of the bladder. 104. Blennorrhagia (males). 105. B. Others (stricture, abscess, etc. 	 106. Other diseases of the male genital organs. 107. Abscess of the pelvis. 108. Periuterine hæmatocele. 109. Metritis. 110. Uterine hæmorrhage (non-puerperal). 111. Uterine tumors (non-cancerous.) 112. Other diseases of the uterus. 113. Ovarian cysts and other ovarian tumors. 114. Other diseases of the diseases of the female gen B. Leucorrhæa.
 96. Acute nephritis. 97. Bright's disease. 98. Perinephritis and perinephritic abscess. 99. Renal calculus. 100. Other diseases of the kidneys and adnexa. 101. Vesical calculi. 102. Diseases of the bladder. 103. Diseases of the bladder. 104. Diseases of the prostate. 	 106. Other diseases of the male genital organs. 107. Abscess of the pelvis. 108. Periuterine hæmatocele. 109. Metritis. 110. Uterine hæmorrhage (non-puerperal). 111. Uterine tumors (non-cancerous.) 112. Other diseases of the uterus. 113. Ovarian cysts and other ovarian tumors. 114. Other diseases of the diseases of the female gen tal organs. 115. B. Leucorrhæa. 116. C. Others.
 96. Acute nephritis. 97. Bright's disease. 98. Perinephritis and perinephritic abscess. 99. Renal calculus. 100. Other diseases of the kidneys and adnexa. 101. Vesical calculi. 102. Diseases of the bladder. 103. Diseases of the bladder. 104. Blennorrhagia (males). 105. B. Others (stricture, abscess, etc. 	 106. Other diseases of the male genital organs. 107. Abscess of the pelvis. 108. Periuterine hæmatocele. 109. Metritis. 110. Uterine hæmorrhage (non-puerperal). 111. Uterine tumors (non-cancerous.) 112. Other diseases of the uterus. 113. Ovarian cysts and other ovarian tumors. 114. Other diseases of the diseases of the female gen B. Leucorrhæa.

(e) When epidemic dysentery prevails, it will become necessary to double the title "dysentery."

(f) Following the example of Italy and Switzerland we have made no special title for *urcemia*, because it constitutes only a consequence of Bright's disease or of diseases of the bladder.

153

12121	", i 🔬	1.15		옷 가지 않는 것 같아.	1 4 1 1 1 1 1 1 1 1 1 1 1 1 1 1 1 1 1 1		いゆうん マキ			- 1 - 1 - 1 - 1 - 1 - 1 - 1 - 1 - 1 - 1
.54° 1		10.1	100	REPTH	LONI	MANEN	TT A TU	DUMAR	DICEA	CLC
UT.	•	1.1.1	2.1.14	1119791114	11.0.1	IN O M DAY	υματι	JAL OF	., 1710128	1010.

Class VII.—PUERPERAL CONDITION. (g)

		ERAL CONDITION. (9)			
116. Accidents of pre	egnancy.	120. Puerperal metroperitonitis.			
116. bis. Normal la	bor.	121. Puerperal albuminuria and			
117. Puerperal hæmo	rrhage.	eclampsia.			
118. Other accidents	of labor.	122. Puerperal phlegmasia alba dolens.			
- 1997 - Alexandre Alexandre († 1997)	A. Puerperal	123. Other puerperal accidents. Sud			
119. Puerperal sep-)	septicæmia.				
	B. Puerperal	124. Puerperal diseases of the breast.			
	phlebitis.	이 같은 것 같은			
Class VIIID	ISEASES OF THE	SKIN AND CELLULAR TISSUE. (h)			
125. Erysipelas.		(A. Soft chancre.			
126. Gangrene.		B. Tinea favosa.			
127. Anthrax, carbu	ncle.	129. Other dis- C. Tineatonsurans,			
128. Phlegmon, acute		eases of the tricophytosis.			
		skinandad- D. Alopecia areata			
		nexa (can- con event) E. Scabies.			
이 이 것 같은 것 같은 것 같이 했다.		cer except- ed.) F. Other diseases			
		of the skin			
그는 친구가 집에서 지않는다?		λ and adnexa.			
Class IX -	-DISEASES OF TH	HE ORGANS OF LOCOMOTION. (i)			
(a) A set of the se	DIDENDES OF TH				
130. Pott's disease.	1	134. Other diseases of $\{A. Arthritis.\}$			
131. Cold abscess,	symptomatic ao				
scess. 132. Other diseases o	flones	135. Amputation.			
		136. Other diseases of organs of loco-			
133. White swellings	*	motion.			

(g) We distinguish: (1) The accidents of pregnancy; (2) Those of delivery; (3) Those which follow delivery. Extra-uterine pregnancy is, in our opinion, too rare a phenomenon to deserve a separate heading.

The exact limits of puerperal septicamia have not yet been traced; the existing tendency is to attribute to the principle of infection a great number of accidents which were formerly believed to be independent of puerperal fever. This point not being scientifically determined, statisticians should be prudent and create special titles for the more frequent of these accidents. Later, when it shall become known where they belong, it will always be possible to add together the figures which follow each of these titles. We propose, therefore, to introduce special titles for the following diseases: 1. Septicemia; 2. Phlebitis; 3. Metroperitonitis; 4. Puerperal albuminuria and eclampsia (diseases which perhaps are not identical); 5. Phlegmasia alba dolens; 6. Other diseases.

It would be unfortunate not to place these titles near together, or to transfer some of them to the infectious diseases. We do not yet know, in fact, what diseases among these are of bacterial origin; some physicians willingly apply this title to them now, and no one knows just where we shall find them in the future. FOR MAKING LITHIA WATER OF A KNOWN STRENGTH WHAT CAN BE MORE SATISFACTORY THAN

Wyeth's Compressed Effervescing Lithia Tablets.

WYETH'S LITHIA TABLETS

are most convenient for the preparation of artificial Lithia Water, and the great advantage these tablets have over the natural Lithia Water is that the dose can be regulated very readily to suit the case by dissolving one or more in any desired quantity of water

WYETH'S LITHIA TABLETS

when taken in doses of from one to two tablets, dissolved in water, and repeated two or three times daily, exerts a marked influence in cases where patients are voiding uric acid gravel, oausing the formation of deposits to become less or cease altogether

WYETH'S LITHIA TABLETS

have been so perfected that they dissolve almost instantly in water, and a tumblerful of Lithia Water of a known strength can be quickly, easily and economically made by dropping one or more of these tablets into a glass of moderately cold water, producing a pleasant and palatable draught

Price. per dozen bottles, 5 grains, 59 tablets in each, \$5.00

Wyeth's Effervescing Anti-Rheumatic Tablets

OF SALICYLATES, POTASSIUM AND LITHIUM.

(Each Tablet represents 31 grains of Combined Salts.)

These Tablets of Salicylates of Potassium and Lithium, in the above proportions, are readily soluble, effervesce quickly and freely producing a pleasant, sparkling draught, and we believe, where salicylate salts are specially indicated, will have the cordial endorsement of physicians.

This combination is recognized as almost a specific in the treatment of Acute and Chronic Rheumatism, Rheumatic Gout and kindred ailments, and is an invaluable remedy in all febrile affections inducing headache, pain in the Limbs, muscles and tissues; it is also prescribed in Lumbago, Pleurisy, Pericarditis, and all muscular inflammatory conditions.

Price per dozen bottles - - \$4.00 (Each bottle contains 50 Tablets.)

DAVIS & LAWRENCE CO., LIMITED

MONTREAL.

SOLE AGENTS FOR CANADA.

SYR. HYPOPHOS. Co., FELLOWS,

- IT CONTAINS

The Essential Elements of the Animal Organization—Potash and Lime; The Oxidizing Elements—Iron and Manganese;

- The Tonics-Quinine and Strychnine;
- And the Vitalizing Constituent—Phosphorus; the whole combined in the form of a Syrup, with a Slight Alkaline Reaction.
- It Differs in its Effects from all Analogous Preparations; and it possesses the important properties of being pleasant to the taste, easily borne by the stomach, and harmless under prolonged use.
- It has Gained a Wide Reputation, particularly in the treatment of Pulmonary Tuberculosis, Chronic Bronchitis, and other affections of the respiratory organs. It has also been employed with much success in various nervous and debilitating diseases.
- Its Curative Power is largely attributable to its stimulative, tonic and nutritive properties, by means of which the energy of the system is recruited.
- Its Action is Prompt; it stimulates the appetite and the digestion, it promotes assimilation, and it enters directly into the circulation with the food products.
- The prescribed dose produces a feeling of buoyancy, and removes depression and melancholy; hence the preparation is of great value in the treatment of mental and nervous affections. From the fact, also, that it exerts a double tonic influence, and induces a healthy flow of the secretions, its use is indicated in a wide range of diseases.

NOTICE-CAUTION

The success of Fellows' Syrup of Hypophosphites has tempted certain persons to offer imitations of it for sale. Mr. Fellows, who has examined samples of several of these, FINDS THAT NO TWO OF THEM ARE IDENTICAL, and that all of them differ from the original in composition, in freedom from acid reaction, in susceptibility to the effects of oxygen, when exposed to light or heat, IN THE PROPERTY OF RETAINING THE STRYCHNINE IN SOLUTION, and in the medicinal effects

As these cheap and inefficient substitutes are frequently dispensed instead of the genuine preparation, physicians are carnestly requested, when prescribing to write "Syr. Hypophos. FELLOWS"

As a further precaution, it is advisable that the Syrup should be ordered in the original bottles : the distinguishing marks which the bottles (and the wrappers surrounding them, bear can then be examined, and the genuineness—or otherwise—of the contents thereby proved

FOR SALE BY ALL DRUGGISTS.

DAVIS & LAWRENCE CO. (LIMITED), MONTREAL WHOLESALE AGENTS.

Moreover, many diagnoses are practically incomplete. Many women are registered as dead from the "accidents of childbirth," no indication being given whether death was caused by infection.

(h) Erysipelas, anthrax, and also phlegmon are classed to-day as infectious diseases, but since these diseases affect only the skin and its adnexa, there is no advantage in classifying them as general diseases since they are not general diseases. All the nomenclatures take this course so far as anthrax and phlegmon are concerned; but they are less unanimous regarding erysipelas. Moreover, the figures which represent this last disease are always incomplete, since it is very often nothing but a complication of some other disease.

(i) Among the diseases of the bones, we have given a separate place to Pott's disease (as done in the Italian nomenclature). In our opinion it would be a mistake to classify this disease with tuberculosis, since it may happen that Potts' disease be not tuberculous.

We are compelled by the neglect of a few physicians to introduce the title "amputation." Amputation is not a disease and ought not to be considered as a cause of death, since it is on the contrary an operation designed to prevent death. But it often happens that medical men, instead of stating definitely the disease or lesion which has made the amputation necessary, write simply the word "amputation."

137. Malformations.

Class X.—MALFORMATIONS (j)

Class XI.-INFANTILE.

137. bis. Newly-born; foundlings, discharged from hospital without having been sick.

139. Neglect.140. Other diseases peculiar to infancy.

138. Congenital debility, icterus and sclerema.

Class XII.-OLD AGE.

141. Senile debility.

Class XIII — EXTERNAL VIOLENCE. (k)

144. Sprains and | A. Sprains. A. By poison. B. By asphyxia. dislocations.) B. Dislocations. C. By strangulation. 145. Other accidental injuries. 142. Suicide or E. By cutting instru-E. By cutting instru-146. Burns. (A. By fire. B. By corrosive substances. at sui-F. By drowning. 147. Sunstroke and freezing. cide. G. By precipitation 148. Accidental drowning. from a height. 149. Overwork and (A. Overwork. H. By crushing. B. Inanition. inanition. I. Others. 150. Inhalation of noxious gases (sui-143. Fractures. cide excepted.)

151. Other accidental poisoning.

152. Other external violence.

(j) Since malformations, even though congenital, may cause death at later periods of life they should be placed in a separate class.

(k) The different modes of death by violence are many in number; we have selected those which are the most frequent, and have presented titles which are sufficiently comprehensive, so that any one may, without difficulty, classify any unforseen cases which may occur.

156 BERTILLON-NOMENCLATURE OF DISEASES.

Class XIV.-ILL DEFINED DISEASES (1)

	stion, cachexia. 158. Abdominal	tumor.
154 Koyon	A. Embarras gastrique. 159. Other tum B. Inflammatory fever. 160. " Plaie."	ors.
IJT. Level.	B. Inflammatory fever. 160. "Plaie."	
155. Dropsy.		or not specified dis-
	cia; cyanosis.	an an tha an
157. Sudden	. death. A share the second state of the	

(1) It often happens that the physician cannot state definitely the cause of death, and is compelled to give as the cause some symptoms which are common to several different diseases. This frequently happens, for example, in cases of sudden death. It may be apoplexy, it may be the rupture of an aneurism, it may be angina pectoris or possibly some other disease which has caused death. The physician cannot ascertain the cause, and therefore writes upon the certificate the words "sudden death." Statistics would deprive us of important information if these deaths were to be confourded with those from "unknown or unspecified causes." Titles should therefore be given to them.

[CANADIAN REVISION COMMISSION'S NOTE — In the above pages, only the *long* nomenclature has been reproduced, as it is impossible to revise the two abridged nomenclatures, which are a *résumé* of the long one, without an agreement being previously reached regarding the main nomenclature. In regard to Bertillon's annotation of the nomenclature, it has been possible to reprint only the most important parts.]

Selected Articles.

ABSTRACT OF AN ADDRESS ON A PROPOSED SCHEME FOR A DOMINION MEDICAL COUNCIL.

By T. G. RODDICK, M. D., L. I. D., M. P., Professor of Surgery, McGill University.

As you are all aware, by the British North America Act, the subject of education was placed within the exclusive jurisdiction of the Provincial Legislatures. Section 93 of that Act reads: "In and for each "Province the Legislature may exclusively make laws in relation to Edu-"cation, subject and according to the following Provisions." These provisions do not, however, interest us, as they have reference entirely to common schools. This fact would give one the impression that professional education was not meant to be included in the section, or that it was overlooked or forgotten by those who were responsible for the framing of the act.

The Confederation of the Provinces had scarcely been consummated when our profession realized that a mistake had been made and that the municipality of medical boards throughout the Dominion would lead to great abuses and untold complications. Therefore we find the Canadian Medical Association at one of its earliest meetings, in 1869, suggesting a Dominion Medical Bill, called "The Medical Act of the Dominion of Canada." This bill, most comprehensive, was presented before the Association at the third meeting, in the city of Ottawa ; and after a long and somewhat acrimonious debate, was finally abandoned and so far as I know, was never brought up for reconsideration. Doubtless the fact that the profession in Ontario had, in the meantime, put into operation their own medical act, militated against the greater scheme. I am inclined to think that other reasons for its early demise are to be found in the attempt made, practically to expunge the provincial boards. and also to give a preponderating influence to the universities.

Nothing further was done however in this direction until a very few years since, when at the meeting of the Canadian Medical Association in Kingston, a committee was formed to discuss and report upon the question of interprovincial registration or some scheme of reciprocity, all with a view to harmonizing the practice of the profession throughout the Dominion, but more especially on the frontier settlements of the various provinces.

Little of a practical character was accomplished until last year, when the committee reported very fully, making among other recommendations the following: "That so soon as the various councils of the Dominion shall establish an examining board of the Dominion conducted by examiners appointed by the medical councils of the several provinces, their candidates passing a successful examination before said board and obtaining a certificate to that effect, shall be entitled to registration in the several provinces of the Dominion on payment of the registration fee, providing they are not guilty of infamous or disgraceful conduct in a professional respect.

"Your committee desire to recommend that further efforts be made to ascertain the practicability of federal legislation leading to the establishment of a central qualification which will also place the profession in Canada upon an equal footing with that of Great Britain, and that Dr. Roddick be authorized to take the neccessary steps in said matter. "We further recommend that this association shall appoint a committee who shall consider and recommend the details as to the number of examiners to be appointed, the method of conducting examinations, the fees to be charged, and other necessary details to bring the aforesaid scheme into active operation, which details the officers of this association shall, with the foregoing, send to each of the respective councils for approval."

The following were named a committee to strengthen Dr. Roddick's hands before the Government :-Dr. McNeill, Prince Edward Island; Dr. Muir, Nova Scotia; Dr. Walker, New Brunswick; Hon. Dr. Marcil, Quebec; Dr. Williams, Ontario; Dr. Thornton, Manitoba; Dr. Bain, Northwest Territories, and Dr. McKechnie, British Columbia.

(The delegates from Quebec on the committee could promise nothing with regard to a central examining board for the Province of Quebec, the universities having already positively refused to surrender their charter rights.)

Feeling the responsibility of this charge, I have been engaged more or less, ever since the meeting, collecting information from various sources (among others from the law officers of the Crown) and am now in a position to place before the profession of Canada a scheme which if acceptable to the various medical boards of the Dominion, may I trust with some modifications, become law at no distant date. At first sight it would seem as if any plan were impossible that looked to united action. The Dominion Parliament cannot, on the one hand, infringe on the Provincial jurisdiction, while, on the other hand the Provincial Legislatures cannot unite in creating a central or federal medical board, because their powers are, in each instance, confined strictly to their own territory. If this opinion be correct, any scheme looking to interprovincial registration, or in other words any bargain made between the Profession in the various Provinces, or between the Boards as representing the Profession, would be *ultra vires*.

Under Section 91 however, of the British North America Act, the Dominion Parliament has power "To make laws for the Peace, Order "and good Government of Canada, in relation to all matters not coming "within the Classes of Subjects by this Act assigned exclusively to the Legislatures of the Provinces." Under these general terms it is believed that the Dominion Parliament may create a corporation for such objects relating to medical education and practice as are of general Dominion interest and importance, and as are beyond the Provincial powers.

Uniformity of medical education and the promotion of interprovincial registration are just such objects. The plan by which it is now proposed (for our purpose) to effect them is as follows:—

By an act of the Dominion Parliament, a corporation may be created called, let us say *The Dominion Medical Council* which would be composed of medical practitioners from each province and from the Northwest territories. The principal function of this council would be to register all persons who have complied with certain requirements, as to education and training for the practice of medicine and surgery, and all applicants who shall have complied, would receive what might be termed Dominion registration by the council.

This registration would, however, per se confer no right to practise in any province of the Dominion. The Dominion Parliament has, of course, no power to make such an enactment; but it is within its power to enact that such registration shall alone confer the right to practise in any of the territories over which it has direct legislative control; and it may provide that such registration shall be a condition of employment in any medical capacity in the active service of the Dominion, as for example, the quarantine service, penitentiary surgeons, mounted police surgeons, the surgeons of the militia force generally, etc. Besides another important result of the establishment of such a system would be that Medical practitioners registered under it could claim registration

RODDICK-DOMINION MEDICAL COUNCIL.

160

under the Imperial Medical Act of 1886, without undergoing further examination. By this Act (as you are aware) where parts of a British possession are under both a central and a local legislature, the authority of the central legislature is requisite to entitle a colonial practitioner to British registry. Under the existing systems of provincial registration, Canadian practitioners are debarred from entering the extensive field of medical employment in the various departments of the Imperial service, such as for example, the army and navy, the Indian medical service, the colonial medical services, medical service under the Board of Trade, including ships' surgeons, etc., also from employment as sanitary officers in the United Kingdom.

At this point, however, the powers of this council would cease. In order to bring about what we most desire, viz, interprovincial registration, all the medical boards in the Dominion would have to be consulted, and their consent obtained to the passage of a short Act in their own Legislature, giving the right to any person registered under the Dominion Act to practise in any province, subject, of ccurse, to the payment of any fee that the Province may impose. It will have to be shown further that the person obtaining Dominion registration has given evidence of possessing qualifications at least equal to those required for registration under the existing law of any province. In other words, the educational standard as to preliminary examination for study, the professional curriculum followed and the final examination must be fixed. by the Dominion council at a level as high as or higher than that of any Province, with power in the council to keep it always so; and in case of failure at any time to maintain the standard, the Governor-General in Council might have power to intervene.

In the case of some of the Provinces, where the medical councils already possess the power of determining such equivalents, this matter could, perhaps, be arranged directly by these Councils. The medical councils of Ontario, Nova Scotia and the Northwest Territories have by recent enactments obtained such powers.

It will be observed that the proposed plan avoids in every possible way any encroachment upon the exclusive right of the Provinces as to maintaining their own system of medical education and registration. I fully realize that any scheme, to have a sound constitutional basis and prove acceptable in working, must not encroach upon the provincial autonomy. The various provincial medical boards or councils, (as they may be termed) shall continue their work of examination and registra tion as before, and to them shall be left all questions of taxation, discipline, etc. In a word the establishment of a Dominion Medical Council would simply provide a direct and efficient way of interprovincial registration, while promoting a high level of professional education.

One of the most difficult problems in connection with this subject is the composition of the proposed council. It is evident that it must be thoroughly representative of the Provinces; and as it will have to deal with professional questions, it should be kept above the plane of political interference. The matter, however, being one of great public importance, and the assistance of the Dominion Parliament being invoked, some provision would doubtless have to be made for the representation of that interest.

Let me suggest, then, that a Provincial Council consist of three classes of members, all of whom would be registered medical practitioners :

(a). One from each Province, including the Northwest Territories. to be appointed by the Governor-General in Council.

(b). One from each Province, including the Northwest Territories to be appointed by the Medical Council of the Province.

(c). The President of each Provincial Medical Council to be an *ex* officio member.

This would give a council of 24 members.

It is a question whether all the Provinces should have an equal number of members, in the council as permanently constituted, or whether the representation should be in some measure graded according to the relative number of practitioners in each province. In any case it would be desirable to keep the council of moderate number, for ease and efficiency of working, and to secure a representative majority at all times. Now, so far, the outline of the proposed scheme deals only with students of medicine wishing to qualify themselves for practice in all or any of the provinces which accept Dominion registration as sufficient evidence of professional capacity.

With regard, however, to medical practitioners actually practising at the time of the passing of such an act, should the right be given them to avail themselves of the privileges under the act admitting them to practise in other provinces than that in which they had originally qualified? Should it be retroactive?

Many objections would doubtless be raised to such a clause, especially by the profession in the younger provinces who might dread a stampede in their direction. This could readily be overcome, however, by making

162 RODDICK-DOMINION MEDICAL COUNCIL.

some time limit, say five or seven years of actual practice, coupled with evidence of good professional standing. Medical men in practice for that length of time would not be so likely to migrate as the more recent graduates.

There are many matters of detail that might be introduced, but my chief purpose to-night is to excite a discussion on the general practicability of such a scheme as that which I have endeavored to outline.

The present state of affairs in connection with the practice of our profession in this country is anomalous, and exists perhaps, nowhere else. Where we have, simply imaginery lines or narrow rivers separating our provinces the present arrangements must continue to lead to hardships, both to the public and to medical men themselves, and sometimes to grave abuse. Besides, the provinces are all congested, the number of medical men being far too numerous in proportion to the population. This scheme would not only lead to a more equable distribution, but it would throw open the entire British Empire to our Canadian youth who have adopted medicine as a profession.—Montreal Medical Journal.



SRSSSRSRSRS,RSRSRSRSR

WYETH'S LIQUID 🤎 MALT EXTRACT

64044

WYETH'S MALT EXTRACT

contains all the nutritive virtues of the best malt liquors in a much higher degree than any other product with which it can be compared, and the least amount of alcohol (3 per cent.) of any like preparation which avoids the distressing consequences experienced from the use of spirituous liquors, or malt extracts containing a large amount of alcohol.

WYETH'S MALT EXTRACT

is agreeable to take, and is a valuable nutrient, tonic and digestive agent, containing a large amount of extractive matter. Those of the medical profession who have given the subject of malt extracts careful study are unanimous in endorsing all the claims that are made for it.

WYETH'S MALT EXTRACT

is especially adapted to nursing mothers and children, to those suffering from nervous exhaustion, chilliness, and to those unable to digest starchy food. It also acts as a roborant in all cases of debility, and is a most valuable addition to the treatment required in convalescence. sansansansansansansansansansansa

MONTREAL.

WYETH'S MALT EXTRACT

is practically a liquid bread that is partly digested. It has for its prime object the production of nutriment, and the entire process of manufacture is devised for the purpose of attaining that end.

WYETH'S MALT EXTRACT

is a purely pharmaceutical preparation, and we would caution physicians when ordering to specify "Wyeth's," as it is well known that there are a great many so-called malt extracts in the drug stores which contain such an amount of alcohol that it is not safe to leave the choice to the discretion of the patient, who might be prevailed upon to purchase an inferior article on account of its being a little cheaper.

Free sample bottles of Wyeth's Liquid Malt Extract will be sent to any practicing physician in Canada upon application.

PRICE, \$3.50 PER DOZEN BOTTLES.



DAVIS & LAWRENCE CO., LIMITED,

SOLE AGENTS FOR CANADA.

Gerensensens ensensensensen

Peptonate of Iron and Manyanese

WY FUELS SOLUTION

LIQUOR MANDAND FERRE CERTINATURE WYEN

Physicians will bed serve of for hearth and entered a linear of the form American. Childrens, America States Dily on the serve a linear space of the relessence from a size for serve and subject of the man is within a state of such as General's Discover if the serve and the serve of the serve other Nervices Condition in particular the serve of the serve of the Robots Physics Hansle, Phillippic Discover serve of the serve Robots Physics Hansle, Phillippic Discover serve of the serve

This remark, is of pleasant, neuroscipite, it is made a deviation in a little water, mik on swort, a most file, if there is not be with formed. Is non-astrongent, and decound it is the with conservitinate the bowels

"THE D. & L." MENTHOL PLASTER

We endeavour during the past countries small to be a prior black in the Canada a complete of * THE B, & L. MENTHOL PLASTER if a converse of specific for Realing time. Lambage, we fit up are constructed and an effective present to forward one of the set of the s

For Physicians ase the classer is birnished in yard rolls at \$2 in per yard pad roll.

WYETE'S ELIXIR

ANTI-DYSPEPTIC

Will be trained be ultarity discriptions of those defaugements attended with distributed bed ermentation, ernet than superinduced by eating rich food, pastry, starshy regatables, excess in blinking spathness diquers, and excessive smoking. If will prove equally valuable in atmost every condition of weak and impaired or innerfect algestive powers, either due to extern of the due one coat of the stamen or in those synantoms characterized by sensations of glotness and uncasiness during digestion, usually termed Nervous Dysnepsia.

Each desserts poontul containts: Pensin 1 cr., Publicatin 2 crs., Caseara Sagrada. 1 cr., Ipocae 1-6 cr., Strycherine 1-40 gr., with the active constituents of 30 minime. Antiseptic Solution.

Samples of the above will be forwarded to any oracticing onysician, free of expense, upon application to

DAVIS: & LAWRENCE CO., LIMITED.

General Agents for John Wyeth & Bro.

MOMTREAL.

ANALSE WERDERNALDER PERINE IN A TOPSE HIS : ANALSE WERDERNALDER AND A TOPSE HIS :

E. C. Ducute Menuell, M. B. C. M. Professor of Clinical Medicing, Halling Medical College Paysional to Victoria Company Despital

tiratai and the several environment and and the principal terms of the several terms of the erent of each in the proceeding region dischase dreamen and occasional contrative substress. The lattice was living and well, his meeteer died freun enneers and ha had ture statate who were well -Numity Eistern was etherwise unimperfant. He had heen at sea for the provisus average and had been constantly seebssed to reach weather : he said he was searesly ever dry. Its had used alcolog and tobaccy funder. There has no history of reastral disease. He had suffered trons an attack of searlet focor in childhood and about live years before admission to the hospital he was confined to bed for a forthight by an attack of pain and scremess in the knessionts and ankle white the pain and sometics disappeared under treatment and were probably theumatic. Hu dated his persent coulition back to four years ago when any day after enuning he was select with a sublen rain ever the heart, followed immediately for severe dysphone which reactioned for some days so that The was unable to work. The main ever the heart was followed by a sensation as of something bursting. His condition improved and he was able to return to work, but he had been troubled ever since by more or liss pain and drapmen which were increased by exertion and were some: timos worse after eating. Since the first attack he had had several convolsive seizares which accurred suddenly with little or no warring-During these attacks he was unite inconscious and was fold that he kicked and screamed for some minutes. He felt somewhat weak for two or three days following such a seizure. For the past year the psin and dyspure had been getting worse, so that he had not been able to do much hard work.

On examination the patient was found to be a well-nounisked and very muscular man about 5ft 4in. in height and weighing 130Ms ; he was bright and intelligent, his checks were ruddy, and he had no characteristic morbid appearances. All the systems except the circulatory

164 MURRAY-BRADYCARDIA OCCURRING IN A YOUNG MAN.

were normal. As regards the circulatory system there was pain in the priecordia with dyspncea and dizziness. A faint feeling was present which did not so much seem to depend upon exertion as upon his assuming the upright position. The dyspnœa often prevented him from sleeping at night. Sometimes the præcordial pain was increased by eating and was accompanied by a feeling of distension in the epigastrium. The cardiac impulse was hardly perceptible to the eye, but on palpation it was found to be slightly displaced downward and to the left : it was not strong but was felt to be longer or not so abrupt as the normal This impulse occurred about 26 or 28 times a minute. impulse. percussion the cardiac dulness was found to be enlarged downwards and to the left. On auscultation a loud rough murmur was heard with the cardiac systole. This murmur was audible in the mitral area and slightly in the axilla, but was not transmitted to the back. It was also heard in the tricuspid area and over the whole of the heart, but loudest in the aortic and pulmonary areas, where another murmur was also heard immediately following the systole but not quite so loud as the systolic The murmurs could be heard along the carotid and subclavian bruit The radial pulse was fairly strong and regular but somewhat vessels. delayed, occurring from 26 to 28 times a minute. There was no cyanosis or ædema or any abnormal condition of the superficial vessels.

Various drugs were administered from time to time with the view of accelerating the pulse-rate. Among those tried were alcohol which was given in moderate quantities during the whole of his stay in the hospital, atropin which was given at the suggestion of some members of the branch of the British Medical Association before whom he was exhibited. nitro-glycerine, strychnine, and digitalis, but none of these had the slightest appreciable effect upon the pulse-rate. One afternoon under the influence of laughter and excitement his pulse registered 42 for a short time. The cardiac murmurs were verified by numerous medical men and he was exhibited before, and examined by, members of my class of clinical medicine. On the afternoon of Jan. 1st, 1898, the patient, in company with two convalescent patients, left the hospital grounds and went into the town. They returned to the hospital late at night intoxicated and the patient was very sick and vomited much during the night. The next morning they were discharged from the hospital and the patient went to a boarding-house. On the following morning (Jan. 3rd) he called at my residence and asked me to prescribe for him as he was feeling very miserable. I suggested

that the discipline of the hospital having been vindicated I would give the patient an order for readmission, of which he gladly availed himself. During the next twenty-four hours he was very quiet, but beyond being given a small quantity of alcohol four or five times a day he was under no medical treatment. On the 4th at 12 o'clock, on returning to the ward from the dining-room where he had eaten very little, he suddenly fell forward and in spite of attempts to resuscitate him he expired in about five minutes.

Necropsy.—A post-mortem examination was made by Dr. W. H. Hattie, pathologist to the hospital, and the various organs were carefully examined. No abnormal condition was found in connection with any organ but the heart and the lungs. The pleura of the left lung showed adhesions extending from the second rib to the base of the lung; these were separable by the hand. The right lung also showed adhesions, but these were not so extensive and were more easily separated. The heart weighed 14 oz.; all the valves were in perfect condition and were free from vegetations. The left side of the heart was hypertrophied and the muscle was hard and resistant; the right side was soft and flabby. The heart muscle was very friable and on being examined microscopically showed evidence of having undergone fatty change of an infiltrative character with possibly some true degeneration. The brain which was hardened in fluid and examined showed no morbid condition.

Remarks. - The case of bradycardia described above presents some features which make it desirable that it should find permanent record in the too scant literature referring to this symptom of disease. The ordinary text-books make but brief reference to this condition and I have found it difficult to get access to any very complete sketch of the clinical history of such cases or of the various pathological lesions usually accompanying them. The case presents several features of more than usual interest-namely: (1) the youth of the patient and his apparently well-nourished and robust condition; (2) the extreme slowness of the pulse which was unmodified by any drug tried : (3) the presence clinically of well-marked and diffuse murmurs which were not accounted for by any valvular conditions; and (4) the discovery post mortem of a degenerated heart muscle. The causes of bradycardia have been classified as follows: (a) cardiac alterations—fatty changes, stenosis of the coronary arteries, and presence of other degenerations and tumours of the heart; (b) irritative lesions of the central nervous system and

MURRAY-BRADYCARDIA OCCURRING IN A YOUNG MAN.

vagus and injuries to the spinal cord in the cervical region either the result of trauma or the growth of tumours; (c) paralysis of the accelerator nerves and disease of the cervical ganglia; and (d) bulbar ischæmia and venous hyperæmia of medulla by sclerosis of arteries or by compression of the superior vena cava. This case was probably due to the first of these causes, the presence of fatty changes in the heart muscle being the only discoverable lesion. I regret that a careful examination of the cervical ganglia and of the nerve-supply of the heart was not made. The presence of occasional convulsive seizures reminds me that in the case of Napoleon 1, Corvisart, his physician, states that the Emperor's pulse was usually 40 and he was subject to occasional epileptiform A case has been recorded 1 in which the pulse was 40, the apex seizures. beat was imperceptible, and a loud systolic murmur was present. On a necropsy being made the heart was found to be hypertrophied and dilated and its walls flabby, but the valves were not affected. The slowing of the blood current must in some way produce the sounds heard.

[Dr. Murray's very striking case of bradycardia is well worthy of being recorded. The complete absence of any effect from the administration of drugs which usually accelerate the action of the heart is very noticeable. The slowness of the pulse was not so marked as has been described, for F. V. Boulioubach of Moscow is quoted in the Universal Medical Journal, of Philadelphia (September, 1895) as having observed one case in which 14 and on some occasions only 8 heart-beats were counted in a minute; though in such a case it is not improbable that heart beats were missed. In Dr. Murray's case we are not told what was the condition of the peripheral vessels.]—Lancet.

¹ Brit. Med. Jour., Sept. 10th, 1891.

 166^{-1}

Clinical Motes.

CASE OF VAGINAL FIBROMYOMA.

By T. C. LOCKWOOD, M. D., Lockeport, N. S.

In November last I was consulted by Mrs. H., a healthy multipara, aged 38, in reference to a falling mass which for some months had interferred with patient's walking, by—as she expressed it, coming "out into the world," or protruding from the vulva.

On examination I found a hard encapsulated pear-shaped tumor about three inches long just within the vulva and attached by a thin pedicle, extending for two inches, from the cervico-vaginal junction anteriorly along the vaginal wall. On being informed of the nature of the trouble the patient readily consented to its removal.

On Dec. 6th, assisted by Dr. Irwin, I enucleated the growth by incising the capsule and gradually tearing it from the tumor, the vagina and tumor having first been well swabbed with hot carbolized water. The nutrient vessels bled freely and the cavity in vagina was well packed with iodoform gauze and pressure applied to control hamorrhage. The gauze being removed and redundant tissues trimmed off with seissors, several silk sutures were inserted to pucker up vaginal wall, the parts were dusted with iodoform and an absorbent cotton tampon was inserted.

The patient made an uninterrupted recovery. This case is somewhat interesting on account of the infrequency of these growths in the vaginal walls, two cases being lately reported in the *British Medical Journal*.



MARITIME MEDICAL NEWS.

VOL. XI.S

THE

MAY, 1899.

No. 5.

Editorial.

THE ANNUAL MEETINGS.

As the season of medical meetings approaches, it becomes the physician who is considerate of his health, who realizes the advantages of a change in associations, and who takes interest in the thoughts and achievements of others, to plan attendance upon at least one of the professional gatherings. The annual meetings offer such excellent opportunities for the making and renewing of acquaintances, for the interchange of opinions, for sight-seeing, and for making holiday, that no physician can afford to miss them.

This year meetings will be held in each of the three maritime The most important of these, and the one which should provinces. receive the most support, as it represents the largest constituency, is that of the Maritime Medical-Association, which takes place at Charlottetown on the 12th. and 13th. of July. The reputation of "the garden of the gulf" as a summer resort, combined with the attractiveness of a pleasant sail across the Straits of Northumberland, should prove sufficient inducement to draw a large number of the profession to this meeting. We can, moreover, assure our readers that the programme will be in every respect excellent, and the hospitality of the good citizens of Charlottetown is so well known that all can feel confident of a warm and genorous welcome. Those who will find it impossible to attend this meeting, and possibly many of those who are not thus disappointed, will have the opportunity to attend the no less attractive meetings of the provincial societies. The Medical Society of Nova Scotia meets in Truro on the 5th. and 6th. of July; and the New Brunswick Medical Society meets in Fredericton on the r8th and r9th of July. Both meetings promise to be of more than ordinary interest, and both deserve a large attendance. It is expected that Drs. Roddick of Montreal and Starr of Toronto will present papers at the meeting of the Medical Society of Nova Scotia, and there will be many other important communications. Entertainment will not be wanting, and we confidently predict both pleasure and profit for those who will be present.

We urge the members of the profession to give loyal and hearty support to the annual meetings. To a very large extent our profession is judged by the character of the meetings which are held from year to year. The doctor's interest in medical advance is, by the lay mind, guaged by the regularity with which he embraces these opportunities of exchanging thoughts and of "brushing up." The public at large rarely fail to devote at least some attention to the medical gatherings, many are shrewd enough to form a fairly accurate estimate of the success attending them, and it is not unreasonable that they should judge the standing of the profession in general by the level reached at meetings which should be representative. So every medical man is both directly and indirectly interested in the success of the annual meeting of the society with which he is, or should be connected, and he serves his interests best who strives to promote the success of the meeting not only in point of attendance, but also in the excellence of the programme.

Readers will find particulars in our advertising pages.

INTERNATIONAL COMMISSION FOR THE DECENNIAL REVISION OF THE BERTILLON NOMEN-CLATURE OF DISEASES.

Circular to Provincial Boards of Health, to Local Boards of Health, to Statistical Bureaus, to Medical and Surgical Colleges, to Medical Faculties, to Medical Societies and to members of the Medical profession, in the Dominion of Canada.

In order to make more easy and exact the comparison of the vital statistics of different countries, Dr. Bertillon presented to the "International Institute of Statistics" in 1893, a scheme for an *international* nomenclature of diseases, which is in a manner a compromise between the English, the German, the Italian and those of other countries. (Published on page 150 of this issue of the NEWS.) This nomenclature has been successfully adopted by the city of Paris, by Mexico, by the Province of Quebec, by the State of Michigan, by the province of Ontario, by the State of Maryland, and by the State of Indiana. It is also in use in Uruguay, the Argentine Repuplic and Costa Rica.

The "Conference of State and Provincial Boards of North America," and the "American Public Health Association" have recommended its adoption in each state of the American Union and Mexico, and in each of the provinces of Canada. Its adoption has also been recommended to the authorities charged with the preparation of the coming census of the United States of America, of the Republic of Mexico and of Canada. Others have promised to adopt the system, so that speaking generally, it may be said that the adoption of this nomenclature is destined to become practically universal, for the continent of America at least.

In adopting a nomenclature of diseases, it is necessary, *always kceping* in view the desirability of making the fewest changes possible, to provide for its revision at stated periods, in order to keep in touch with the progress of medical science : and to this end the American Public Health Association, at its Ottawa meeting (1898), approved of the scheme for revision submitted by Dr. Wilbur, after he had already been assured of the cooperation of the French sanitary authorities. The scheme of revision should be completed ready for presentation to the "International Congress of Hygiene and Demography" which will sit in Paris during the summer of 1900.

The American Public Health Association, in which are represented the United States of America, the Republic of Mexico and the Dominion of Canada, has nominated the following committees to receive suggestions, and in a word to direct the work in their respective countries.

UNITED STATES (OF AMERICA.	Dr. SAMUEL W. ABBOTT, Biston, Massachusetts. Dr. A. G. YOUNG, Augusta, Maine. Dr. CRESSY L. WILBUR, Lunsing, Michigan, Secretary.
Mexico {	Dr. EDUARDO LICAEGA, Mexico. Dr. JESUS E. MONJARAS, San Luis, Potosi Dr. JOSE RAMIREZ Mexico, Secretary.
Санара{	Dr. E. PERSILLIER LACHAPELLE, Montreal, P. Q. Dr. PETER H. BRYCE, Toronto, Ont. Dr. ELZEAR PELLETIER, Montreal, P. Q., Secretary.

In order to carry out its portion of the work, the Committe for Canada forwards with this circular, a copy of the nomenclature (Bertillon), and requests all who have interested themselves in vital statistics to carefully peruse the same, and to thereafter point out any omissions in it, any improvements which can be made in it, &c., &c.,

As we will have to compile the suggestions received before forwarding them to the committees of the other Countries, we can not promise to consider communications sent in later than the 1st of June next, and consequently we request that each will address to us his suggestions without delay.

The Canadian Committee,

April 14th, 1899.

E. P. LACHAPELLE, PETER H. BRYCE, ELZEAR PELLETIER, secretary. 76, St-Gabriel St., Montreal.

EDITORIAL.

P. S.—It is recommended to correspondents to indicate clearly: (a) the number of the title in the nonenclature, (b) the change propose, (c) the reason for the change, (d) their name, office and address. The following form, which contains one of the suggestions already made to the Commission, is an illustration of this:

(a) NUMBER OF THE TITLE, WHICH IT IS PPOPOSED TO AMEND: 130.

- (b) CHANGE PROPOSED: Transfer Pott's Disease to "22E Tuberculosis of other organs."
- (c) REASON FOR CHANGE: Pott's disease is usually tubercular.
 Other similar tubercular diseases may well be joined with it for general statistical treatment. All tuberculosis should be together under one general title.

Signature : CRESSY L. WILBUR, M. D., Office : Chief of Vital Statistics, Michigan, Address : Lansing, Michigan.

March 16th, 1899.

ÿ 🗰

CARE OF CONSUMPTIVES IN THE VICTORIA GENERAL HOSPITAL.

At a meeting of the Medical Board of the Victoria General Hospital held on April 13th., 1899, the following resolution was unanimously passed :

"That the Medical Board of the Victoria General Hospital draw the attention of the local government to the inadequacy of the present provision for the care and treatment of consumptives in that institution, and to the danger to other patients arising from their presence in the general wards of the hospital." The secretary was instructed to forward a copy of resolutions to the Hon. Commissioner of Works and Mines.

é é

CANADIAN MEDICAL ASSOCIATION.

On August 30th, 31st and Sept. 1st, 1899, the next annual meeting of the Canadian Medical Association will be held at Toronto under the presidency of Dr. Irving H. Cameron.

It is now some ten years since this association met in Toronto and every effort will be put forward to make this the most successful meeting ever held. One of the most interesting features of the meeting will be the probable arrangement of the final details of a scheme whereby Dominion Registration will become, in the near future, an accomplished fact. This together with an ever growing interest in the value of the association as a promoter of scientific research, will add materially to the success of the Toronto gathering.

Society Meetings.

NOVA SCOTIA BRANCH BRITISH MEDICAL ASSOCIATION.

March 22.—Dr. Murdoch Chisbolm, President, in the chair. Dr. T. J. F. Murphy read a paper on "Sterilization of Catgut." (Published on page 145 of this issue of the NEWS.)

Dr. Murphy exhibited the apparatus required for sterilization and explained its use. He also passed around several samples of gut that he himself had sterilized and claimed that they were thoroughly aseptic until they reached the hands of some of the members.

Dr. Black referred to the importance of getting properly prepared material for sutures. He was glad that Dr. Murphy had given his experience.

Dr. Farrell remarked on the strength of the samples. Under old methods the gut was not so strong.

Dr. Black asked if the same method could be applied to silk.

Dr. Murphy answered in the affirmative.

The President said we were indebted to Dr. Murphy for his exposition. He never felt safe with catgut as we generally get it.

Dr. Stewart stated that he used chromicized gut which he had got from Miln, London, who in Lister's time had been a carpenter in the Royal Infirmary. Lister adopted chromicized gut. Dr. Stewart always keeps it in a solution of carbolic acid, one to twenty, and has never seen sepsis from its use. He uses it for ligatures and deep sutures—not for skin sutures. Before using he puts it in boiling water. The cumol gut is considered good by some. It is strong when dry, but there is a possibility that it is not so strong when moistened by the tissues.

Dr. Murphy replied that he had used it in ten or twelve laparotomies, though he never tied the pedicle with it and no sepsis developed. Kelly has used cumol gut since 1894, with satisfactory results.

Dr. D. A. Campbell then read a paper on "Diagnosis of Tuberculosis." (This will be published in our next issue.)

Dr. M. A. B. Smith referred to the claim that Koch's tuberculin destroyed the soil in which the bacillus grew.

Dr. Murray asked whether it was true that bacilli were found in some specimens of tuberculin that were marketed. He referred to the

LACTOPEPTINE TABLETS

Same formula as Lactopeptine Powder. Issued in this form for convenience of patient—who can carry his medicine in his pocket, and so be enabled to take it at regularly prescribed periods without trouble.

> "Everything that the science of pharmacy can do for improvement of the manufacture of Pepsin, Pancreatine, and Diastase, has been quietly applied to these ferments as compounded in Lactopeptine." —*The Medical Times and Haspital Gazette.*

Can be ordered through any Bruggist. Samples free to Medical Men.

NEW YORK PHARMACAL ASSOCIATION,

58 WELLINGTON STREET WEST, TORONTO.

Desirous that every physician may have opportunity to make trial of

* *

4

DUNCAN, FOLCKHART & CO.'S CAPSULES

Free for a Postal.

I am instructed by MESSRS. D., F. & Co., to send working sample to every physician making application for same. Full List of Capsules will be forwarded on request.

R. L. GIBSON, 88 WELLINGTON STREET WEST, TORONTO.

the Prices on these Capsules have been materially reduced. The

THE IDEAL COD LIVER OIL PREPARATION. **MALTINE WITH COD LIVER OIL PREPARATION.** The British Medical Journal, referring to this preparation, reports: "Patients "who are unable to tolerate the purest and most carefully prepared Cod Liver Oil, can "readily digest and assimilate it in combination with Maltine. The taste of the oil "is almost entirely concealed, and what suspicion there is of it is not at all unpleasant. "We recommend this preparation on the ground of the high quality of oil used, its "perfect admixture, and the diastasic (digestive) value of the Maltine." For sale by all Druggists. Samples sent Physicians on application. THE MALTINE COMPANY, TORONTO.

EFFERVESCENT

ABBEY'S



SALT.

A pleasant effervescing aperient, taking the place of nauseating mineral waters. Recognized and prescribed by eminent members of the profession in Great Britain, Europe and Canada.



necessity for further provision for consumptive patients. He gave notice of motion that the local government be memorialized on the subject of further provision for this class of patients.

Drs. Weaver, Stewart, Black and Farrell also took part in the discussion.

Dr. Campbell in closing stated that he did not know what caused the reaction, whether it was destroying the soil or not. Tuberculin is a complex substance, probably containing the fever producing agent. In no form of the disease was the reaction so characteristic as in lupus, nor were the therapeutical results so good in any other form. There were other conditions where tuberculin would afford great practical aid, as, for example, in chronic cystitis which is occasionally tubercular. A careful search may, however, fail to reveal the bacilli. If treatment is not satisfactory use the tuberculin test. Then again in bone and joint affection, as in Pott's disease, the onset is often insidious and it is a long time before we can decide. In these cases we cannot commence treatment until we are pretty sure of our diagnosis. The use of tuberculin is justifiable in such cases. In a doubtful abdominal condition it could be used. Twice he had used it to clear up a diagnosis. Again, pulmonary tuberculosis may be initially in the pleura. A friction sound may be noticed at the base and we may be in doubt as to its signification. In such cases it is wise to try tuberculin.

The committee on "New Remedies" being ready to report, was asked to proceed.

Dr. Ross being called upon, first referred to "Orthoform." This drug was referred to in the MARITIME MEDICAL NEWS, in the March number of last year, by Dr. Crawford of St. John, the article being a translation from a paper by Drs. Einhorn and Heinz, who first introduced orthoform. It appears to be absolutely free from toxic effects, yet when applied to mucous membranes in the form of powder or ointment gives rise in a few minutes to slowly progressive anæsthesia. The same analgesic action also manifests itself on the surface of wounds and of painful ulcerations, but not through the skin or an indurated mucous membrane. The drug remains inactive therefore, whenever there is no solution of continuity of the integument, as in burns of the first degree, wounds closed by sutures, etc. Its analgesic action is extremely marked, on the other hand, in burns of the third degree, in all painful wounds, cancers, varicose ulcers of the leg, fissures of the lips, nipple, and anus, ulcers of the tongue, larynx, etc. Taken internally orthoform is an efficacious

SOCIETY MEETINGS.

remedy for soothing the pain of round ulcer of the stomach, but it fails to relieve the painful sensations connected with chronic catarrh or with dilatation of the stomach, the gastric mucous membrane being intact in these cases. Orthoform combines with hydrochloric acid, forming with it a soluble salt. This orthoform hydrochlorate is not suitable; however, for anæsthetizing the conjunctiva or the nasal, pharyngeal or laryngeal mucous membrane, nor can it be utilized for subcutaneous injections, as it is very irritating to the tissues, owing to the acid reaction of its solutions. It may nevertheless, be used internally in ulcers and cancers of the stomach. In a recent article in a French journal the statement is made, " Orthoform has evidently come to stay." Dr. Kallenburger states that the local anæsthesia is complete in three to five numbers and lasted on an average thirty-five hours. He employed this agent in the form of an ointment to the best effect when an exudation was abundant, for the usual powder form would be washed away. Dr. Blondell of France, reported to the Paris Academy of Medicine his results in gynæcology. One series of fifty patients were treated successfully for endometritis. He used in these cases orthoform suspended in glycerine employed to saturate antiseptic gauze which was introduced into the uterine cavity. In cases where curetting was called for, he packed the uterine cavity with orthoform gauze an hour before he was to operate, which made the subsequent operation painless.

Kallenburger has employed orthoform in wounds and burns, in ulcers of the leg, in carcinomatous ulcers and in toothache where the nerve endings were exposed. Dr. Crawford some time ago referred to the satisfactory results he had obtained with insufflations of orthoform in-a case of tubercular laryngitis. Dr. Ross said that his own experience with the drug was limited, but it had proved successful in relieving the pain in a case of crushed thumb, another of chancre of the lip, and in two cases of ulcer of the leg.

"Schleich's Infiltration Method" was then referred to. This method of producing local anesthesia is not new, but probably it is not used as much by the profession as it should. The medium strength solution consists of cocaine half a grain, morphia one-eighth of a grain, sodium chloride one grain, added to one ounce of distilled water; and two drops of a five per cent. solution of carbolic acid added. The strong solution contains one grain of cocaine to the ounce, the other ingredients being the same as given. It must not be injected in a focus of inflammation because it would increase tension. The method is now in common practice by many busy practitioners. Operations have been done, from the removal of overant tumours and amputations down to the opening of boils. Dr. Ross used the medium strength tablets, put up by Parke, Davis & Co., with excellent results in two or three cases.

"Nosophen" was also referred to, it being an iodoform substitute. "Antinosine" is the sodium salt. In the *St. Louis Medical and Surgi*cal Journal recently was an article by Ohmann-Dumesnil on "A Rapid and Successful Treatment of Chronic Ulcers of the Leg," in which antinosine was used with great success.

174

Obitnary.

Dr. D. C. ALLAN.—The death occurred on April 28th, at Fort Elgin of Dr. D. C. Allan, of Amherst. Two weeks previously, owing to failing health, Dr. Allan went to Port Elgin, hoping the rest would benefit him. Immediately on arrival, however, he became worse. He became unconscious two days before his death and remained so till the morning of the 28th ult., when he passed away. Deceased was 44 years of age, a native of Westmoreland Co., N. B., and practised his profession for over twenty years in Amherst. He was twice elected mayor of Amherst, having served in that capacity during 1898. He leaves a wife and one daughter, wife of Sheriff McQueen of Westmorland Co.

Dr. WM. C. CUTLER.—The death took place on the 1st inst, of Dr. Wm. C. Cutler, at his home in Chelsea, Mass. Dr. Cutler had ever been alive to the progress of medial science, he being the first physician in his vicinity to use antitoxine for diphtheria, and was the first in Chelsea to practise intubation for diphtheritic croup. In 1871, in the height of a smallpox epidemic, he became particularly interested in the preparation of bovine vaccine; and, as founder and president of the New England Vaccine Company, his labors have become widely known. Dr. Cutler was for some years consulting surgeon to the Rufus S. Frost General Hospital of Chelsea. His skill and kindness of heart had earned reward beyond power of payment, and his good deeds without number will be cause for sincere gratitude.

)

Matters personal and Impersonal.

The following graduates obtained the degree of M. D., C. M., Dalhousie University, which was conferred at the Convocation held on April 25th :

W. B. Almon, Halifax; E. P. Atkinson, Baie Verte; E. D. Farrell, Halifax; L. P. Farrell, Halifax; W. V. Goodwin, Baie Verte; M. T. McLean, Groves' Point, C. B.; J. St. C. McKay, Earltown; C. E. McMillan, Whycocomagh; J. G. Munroe, River John; Mary L. Randall Bayfield; S. E. Shaw, Waterville.

Dr. W. B. Almon is just leaving to do post-graduate work in Paris and London.

Dr. E. P. Atkinson will probably locate at Baie Verte.

Dr. E. D. Farrell is now associated with his father, Dr. E. Farrell.

Dr. L. P. Farrell has received the appointment of junior House Surgeon to the Victoria General Hospital.

Dr. W. V. Goodwin has decided to locate at Amherst.

Dr. M. T. McLean is at present looking after another physician's practice at Louisburg, C. B.

Dr. C. E. McMillan intends locating at Whycocomagh, C. B. Dr. J. St. C. McKay will probably locate at Fredericton At present

he is acting as locum tenens for Dr. G. M. Campbell.

Dr. J. G. Munroe has settled at Lockeport.

Dr. Mary L. Randall has gone to her home at Bayfield and will probably remain there for a few months before taking up post-graduate work.

Dr. S. E. Shaw has been appointed surgeon to the surveying steamer "Gulnare."

Dr. Frank Irwin, who for a number of years practised at Lockeport, has removed to Honolulu, Hawaiian Islands.

Dr. F. A. R. Gow has removed his residence from Pleasant St. to 67 Hollis St.

Dr. C. D. Murray has removed from 327 Brunswick Street to 11 Spring Garden Road.

Dr. H. D. Weaver has removed from Pleasant Street to 41 Spring Garden Road.

Dr. G. M. Campbell has gone to New York for a short time to do some post-graduate work.

Dr. W. S. Muir, the indefatigable secretary of the Nova Scotia Medical Society is again around after a severe attack of la grippe which confined him to the house for several weeks.

Dr. J. P. Grant, of Bridgetown, left this month for London to take up study in the great metropolis.

Dr. M. D. Morrison, of Old Bridgeport, C. B., has gone to New York and will remain for three months at post-graduate work. Dr. J. J. Doyle is attending to Dr. Morrison's practice, while the latter is away.

Dr. Hugh L. Dickey, who returned this month from London will probably reside in Charlottetown, confining his practice to the eye, ear, nose and throat.

Dr. Edward Farrell, of this city, was appointed the Canadian representative on the International Commission which deals with the important subject of Tuberculosis. The Commission meets at Berlin from the 24th to the 28th of May, Dr. Farrell baving left here on the 8th inst. Dr. E. A. Kirkpatrick accompanied Dr. Farrell on his trip, and will visit when away some of the important special hospitals on the continent.

Dr. W. N. Wickwire, who was injured by a driving accident a short time ago, we are pleased to see around once more.

Dr. W. D. Rankin, of Woodstock, N. B., recently left for London, to carry on some hospital work.

Dr. M. G. Atkinson, formerly of Truro, who has been studying in the larger continental cities has settled in this city and will devote his attention to diseases of the eye, ear, nose and throat.

Dr. Murdoch Chisholm was elected alderman of Ward V. by a large majority at the recent civic elections.

Dr. M. A. B. Smith, of Dartmouth, has been appointed by the local government one of the visiting physicians to the Victoria General Hcspital.

Dr. E. H. Lowerison received the appointment as oculist and aurist to the Victoria General Hospital, to fill the vacancy caused by the death of Dr. Dodge.

Dr. George G. Gandier, who was away to London doing post-graduate work for some months, recently returned and has resumed practice at Pictou.

Dr. M. A. Curry, who was away to Boston on a fortnight's trip seeking a much needed rest, bas returned feeling greatly improved.

Drs. J. F. Black and G. L. Sinclair who were visiting some of the principal American hospitals will return in a few days.

Dr. J. Clarence Webster, lecturer in gynæcology at McGill University and assistant gynæcologist at the Royal Victoria Hospital, has resigned to accept the chair of obstetrics and gynæcology in the University of Chicago. Dr. Webster is a New Brunswick boy and has had a very brilliant career. Besides, he has written several prominent works, his last on "Diseases of Women" having been reviewed in the NEWS. We congratulate Dr. Webster on the very flattering offer extended to him.

Dr. Nicholas Senn is considering the proffered support of a large element of the Republican party of Illinois, looking toward the nomination for Governor.

A handy little book, consisting of Diet Lists with Recipes, has been published by Smith, Kline & French Co., Philadelphia, the manufacturers of Eskay's Albumenized Food. There is a series of lists suitable for different diseases, and a leaf, which is detachable, can be handed to the nurse for ready reference. In our last issue we mentioned that Messrs. Simson Bros. & Co. offered a prize of twenty-five dollars to the students of the Halifax Medical College for an examination in therapeutics. This statement was not quite correct, for the prize was given by Mr. F. C. Simson, of that firm, as a personal gift. It was decided to divide the amount equally and present to the winners in materia medica and therapeutics. The examination in the former was conducted by Dr. F. W. Goodwin and in the latter by Dr. M. A. B. Smith. The winner in materia medica was Mr. J. A. C. Rodgerson, of Mount Stewart, P. E. I., and in therapeutics Miss Winifred B. Braine, of Halifax.

The Kansas City Medical Index and the Kansas City Lancet have become merged into one, thus uniting the forces of these two well-known journals. The consolidated journal will be known as the Kansas City Medical Index-Lancet, which will have as editor and publisher Dr. John Punton, formerly of the Lancet. We congratulate the management for the general appearance of the Index-Lancet, and trust the amalgamation will prove in every way successful.



Book Review.

SAJOUS' ANNUAL AND ANALYTICAL CYCLOPEDIA OF PRACTICAL MEDICINE.— By Charles E. DeM. Sajous, M. D., and One Hundred Associate Editors, assisted by Corresponding Editors, Collaborators and Correspondents. Illustrated with Chromo-lithograph Engravings and maps. Volume III. Dislocations—Infantile Myxœlema. Sold by subscription for series of six volumes only. Cloth, \$5.00, Half Rnssia, \$6.00 per volume. Published by the F. A. Davis Co., Philadelphia.

Volume III. of "the new Sajous" confirms in every particular the high opinion we have already expressed in respect to this excellent cyclopædia, the first two volumes of which were reviewed in previous issues. The work is so exceedingly well arranged, so free from unnecessary wordage, and so eminently practical, that it captivates one at sight. It contains just the information that is wanted on each subject treated-the points that are well established nicely seasoned with carefully selected siftings from recent literature. The whole broad field of medical science is, or is to be covered, each subject, be it medical, surgical, therapeutic, or whatever it be, receiving the discussion which its importance demands. Special space is given to subjects calculated to elucidate, by close analysis, obscure phases of pathogenesis. Thus in the volume under review the articles on "Infantile Myxcedema," by Prof. Osler and Dr. Norton, of Baltimore: "Exophthalmic Goitre," by Prof. Putman, of Boston ; and "Goitre," by Prof. Adami, of Montreal, "form a trio which may be said to point to much of the progress that is to attend medicine in the near future." The speculative, however, is not permitted to detract from the practical value of the work, and volume three is particularly characterized by the large amount of space devoted to treatment.

÷ ,

PAMPHLETS RECEIVED.

THE PRESIDENT'S ADDRESS: AIMS AND CLAIMS.—By Charles R. Dickson, M. D., Toronto. Reprinted from the Transactions of the American Electro-Therapeutic Association, 1898.

ELECTRICITY IN THE TREATMENT OF GOITRE AND SOME SURGICAL USES OF ELECTRICITY.—By Charles R. Dickson, M. D., Toronto Reprinted from the *Transactions of the American Electro-Therapeutic* Association, 1898. PERICARDIAL DISEASES, ILLUSTRATED CLINICALLY.—By Thomas E. Satterthwaite, M. D., New York City. Reprinted from *Medical Times*.

CORPULENCE AND THE FATTY HEART.—By Thomas E. Satterthwaite, M. D., New York City. Reprinted from the *Post-Graduate*.

THE PROGRESS OF RHINO-LARYNGOLOGY.—By W. Scheppegrell, A. M., M. D., New Orleans.

CLINICAL NOTES ON NOSOPHEN, ANTINOSINE, AND NOSOPHEN GAUGE. —By John S. Perekhan, M. D., Chicago. Beprinted from *The Chicago Medical Recorder*.

ONE OF THE OLDEST ANTISEPTICS, BUT ONE OF THE BEST.—There are thousands of physicians, yes, tens of thousands, we doubt not, who can say with "Doctor," in "An Interview," "Why, I absolutely depend upon listerine in most of my throat work, and find it of inestimable value in my typhoid cases (as many a poor soldier boy can testify), and there are a number of purposes I put it to in the sick room, where nothing can take its place, notably, as a douche, month-wash, and in sponging my fever patients. Furthermore, I always deem it my duty to see that my patients get exactly what I order for them, therefore, I always order an original package, thus avoiding all substitutes. That is just where my views upon professional attitude and sound business policy consolidate into one joint effort for the patient's benefit. and incidentally, my own."

Like every other good thing, listerine has been counterfeited, as many a physician has found to his regret, none of the "just as good and cheaper" preparations approaching it for trustworthy antiseptic service.—Mass. Medical Journal.

SANMETTO AND SUBSTITUTES WITH THE "SAME FORMULE."--I have used sanmetto in cases of catarrh of the bladder and enlargement of the prostate gland with great success. In fact I never saw anything so near a specific. Henceforth I will not be without sanmetto. Saw-palmetto and sanmetto substitutes with the "same formula" do not act nearly so well. I therefore with pleasure recommend sanmetto to the medical profession.

Calis, W. Va. J. L. SAMMONS. M. D.

WHEN PAIN IS DOMINANT.—"A number of years ago, in a conversation with my old friend, Professor Stucky of Louisville, he told me that he used far less morphine now than formerly and that he was able to combat the factor of pain as successfully in the majority of cases without it as he did with it. He urged me to give antikamnia to my patients who had neuralgia, la grippe, rheunatism. locomotor ataxia and dysmenorrhœa, instead of using morphine. I acted on his suggestion and have been able to relieve this class of patients as effectively and without producing the evils that result from the exhibition of opium or its alkaloids. Antikamnia possesses anodyne. antipyretic and analgesic virtues and has been thoroughly tried by able therapeutists. Prof. Shoemaker, of Philadelphia, has found it very valuable in rheumatism, migraine or neuralgic headache and many other nervous affections." XVII .

THERE IS NO QUESTION

with the Medical Profession, but that

Hayden's Viburnum Compound

Is the Most Powerful and Safest

≫ANTISPASMODIC≫

known in this country. In all internal diseases, especially in complaints of **Women and Children**, it has no equal.

Specially indicated in disorders of the Bowels, Diarrhea, Dysentery, Cholera Infantum and Cholera, giving prompt relief.

Thirty-two years in the hands of the profession.

Send for new hand-book.



A Positive Relief and Cure for FLAT-FOOT.

80% of Cases treated for Rheumatism, Rheumatic Gout and Rheumatic Arthritis of the Ankle Joint are Flat-Foot.

The introduction of the improved Instep Arch Supporter has caused a revolution in the treatment of *Flat-foot*, obviating as it does the necessity of taking a plaster cast of the deformed foot.

The principal orthopedic surgeons and hospitals of Eugland and the United States are using and endorsing these Supporters as superior to all others owing to the vast improvement of this scientifically constructed appliance over the *heavy*. rigid, metallic plates formerly used.

These Supporters are highly recommended by physicians for children who often suffer from *Flat-fool*, and are treated for weak ankles when such is not the case, but in reality they are suffering from *Flat-foot*.

IN ORDERING SEND SIZE OF SHOE, OR TRACING OF FOOT IS THE BEST CUIDE.

Sole Agents for Canada : LYMAN, SONS & CO, Surgical Specialists, 380-386 St. Paul St., - - MONTREAL.



The University and Bellevue Hospital Medical College.

MEDICAL DEPARTMENT OF THE NEW YORK UNIVERSITY.

Since the union of these two old established Medical Schools, the facilities for teaching modern medicine

The Supplemental Session will begin on Wednesday, May 3rd, and continue until July 1st. In this session the instruction is divided under three heads: 1. Clinical Instruction, 2. Recitations, 3. Labortory Work. The Courses are especially intended to prepare students for the subse unet winter session. The regular winter session begins on Monday October 2nd, 1899, and continues for about 8 months.

Attendance upon 4 courses of lectures is required for graduation.

Students who have attended one or more regular courses at other accredited Medical Colleges, are admitted to advanced standing on presentation of credentials, but only after examination on the subjects embraced in the curriculum of this College.

Examination for advanced standing, June 28 and 29, September 29 and 30, 1899. *Graduates* of other accredited Medical Colleges are admitted to advanced standing without examination. It is designed to make this pre-eminently a school of practical medicine, and the course of instruction has been arranged with this purpose constantly in year. Full information in regard to examinations and conditions for admission to advanced stinding; the circular for the supplemental session of 1899 and the sumual circular giving full details of course,

requirements for matriculation, graduation and other information, (published in May 1899), can be had on application to DR. EGBERT LEFEVRE, 26th Street and First Avenue, New York City,

EDWARD G. JANEWAY, M. D. Dean.

PRACTICAL WATCH and C. G. SCHULZE CHRONOMETER MAKER.

Importer of ----

Fine Cold and Silver Watches, Clocks, Fine Jewelry and Optical Goods,

Chronometers for Sale, for Hire and Repaired. Rates determined by Transit Observation.

All kinds of Jewelry made at shortest notice. Special attention given to repairing Fine Watches.

105 BARRINGTON STREET, HALIFAX, N. S.

NOVA SCOTIA FURNISHING CO., LIMITED.

COMPLETE HOUSE FURNISHERS.

The largest establishment of the kind in the Provinces.

Send for Catalogue and Price List.

Buy from the largest dealer and save money.

WAREROOMS-72 to 76 Barrington Street,

HALIFAX. N. S.

WHEELER'S TISSUE PHOSPHATES

WHEELER'S COMPOUND ELIXIR OF PHOSPHATES AND CALISAYA. A Nerve Food and Nutritive Tonic for the treatment of Consumption, Bronchitis, Scrofula, and all forms of Nervous Debility. This elegant preparation combines in an agreeable Aromatic Cordial, acceptable to the most irritable conditions of the stomach: Cone-Calcium, Phosphate Ca, 2PO, Sodium Phosphate Na, HPO4, Ferrous Fhosphate Feg. 2PO, Trihydrogen Phosphate H PO4 and the active Principals of Calisaya and Wild Cherry. The special indication of this combination is Phosphate in Spinal Affections, Caries, Necrosis, Unun-

The special indication of this combination is Phosphate in Spinal Affections, Caries, Necrosis, Ununited Fractures, Marasmus, Poorly Developed Children, Retarded Dentition, Alcohol, Opium, Tobacco Habits Gestation and Lactation to promote Development, etc., and as a *physiological restorative* in Sexual Debility, and all used-up conditions of the Nervous system should receive the caroful attention of therapentists.

NOTABLE PROPERTIES.—As reliable in Dyspepsia as Quinine in Ague. Secures the largest percentage of benefit in Consumption and all Wasting Diseases, by idetermining the perfect digestion and assimilation of food. When using it, Cod Liver Oil may be taken without repugnance. It renders success possible in treating chronic diseases of Women and Children, who take it with pleasure for prolonged periods, a factor essential to good-will of the patient. Being a Tissue Constructive, it is the best general utility compound for Tonic Restorativ-purposes we have, no mischievous effects resulting from exhibiting it in any possible morbid condition of the system.

Phosphates being a NATURAL FOOD PRODUCT no substitute can do their work.

Dosz.—For an adult, one table-spoonful three times a day, after eating; from 7 to 12 years of age, one dessert-spoonful; from 2 to 7, one teaspoonful. For infants, from five to twenty drops, according to age. Prepared at the Chemical Laboratory of T. B. WH2ELER, M. D., Montreal, P. Q. AP To prevent substitution, put up in bottles only, and sold by all Druggists at UNE DOLLAR.



HALIFAX MEDICAL COLLEGE,

HALIFAX. NOVA SCOTIA.

Thirtieth Session, 1898-99.

THE MEDICAL FACULTY

ALEX. P. REID, M. D., C. M.; L. R. C. S. Edin, ; L. C. P. & S. Can. Emeritus Professor of Medicine.

Medicine.
EDWARD FARRELL, M. D., President and Professor of Surgery and Clinical Surgery.
JOHN F. BLACK, M. D., Emeritus Professor of Surgery and Clinical Surgery.
GEORGE L., SINCLAHR, M. D., Professor of Nervons and Mental Diseases.
DONALD A. CAMPRELL, M. D., C. M. : Professor of Medicine and Clinical Medicine
A. W. H. LINDSAY, M. D. C. M. : M. B. C. M., Edin. : Professor of Anatomy.
F. W. GOODWIN, M. D., C. M. : M. B. C. M., Rádin, : Professor of Anatomy.
F. W. GOODWIN, M. D., C. M. : Professor of Materia Medica.
STEPHEN DORGE, M. D., Professor of Obstetrics and Gyneeology and of Clinical Medicine.
STEPHEN DORGE, M. D., Professor of Ophthalmology and Ology.
MURDOGH CHISHOLM, M. D., C. M. : L. R. C. P., Lond. : Professor of Clinical Surgery and Surgery?
NOKMAN F. CUNNINGHAM, M. D., Professor of Medicine.
C. DICKLE MURRAY, M. B., C. M., Edin. : Professor of Clinical Medicine and of Embryology.
GONNING JONES, M. D., C. M. : M. R. C. S., Eug. : Professor of Diseases of Children and Obstetrics.

Obstetrics.

Obstetrics. LOUIS M. SILVER, M. B., C. M., Edin. : Professor of Physiology, GEO, M. CAMPBELL, M. D., Professor of Histology, F. U. ANDERSON, L. R. C. S., L. R. C. P. Ed. ; M. R. C. S. Eng. : Adjunct Professor of Anatomy, C. E. PUTTNER, PH. M., Instructor in Practical Materia Medica. W. H. HATTLE, M. D., C. M., Lecturer on Bacteriology and Pathology. WALLACE MODON ADD, B. A., Legal Lecturer on Medical Jurisprudence. A. I. MADER, M. D., C. M., Class Instructor in Practical Surgery. Management & R. SMITH, M. D. Class Instructor in Practical Medicine and Lecturer on Thera-

MONTAGUE A. B. SMITH, M. D., Class Instructor in Practical Medicine and Lecturer on Therapeutics

THOS. W. WALSH, M. D., Assistant Demonstrator of Anatomy,

EXTRA MURAL LECTURER.

E. MACKAY, PH. D., etc., Professor of Chemistry and Botany at Dalhousie College. ANDREW HALLIDAY, M. B., C. M., Lecturer on Biology at Dalhousie College.

The Thirtieth Session will open on Wednesday, Sept. 15th, 1898, and continue for the seven months following.

The College building is admirably suited for the purpose of medical teaching, and is in close proximity to the Victoria General Hospital, the City Alms House and Dalhousie College.

The recent enlargement and improvements at the Victoria General Hospital, have increased the clinical facilities, which are now unsurpassed, every student has ample opportunities for practical work.

The course has been carefully graded, so that the student's time is not wasted,

The following will be the curriculum for M. D., C. M. degrees:

1st YEAR.—Inorganic Chemistry, Anatomy, Practical Anatomy, Botany, Histology. (Pass in Inorganic Che nistry, Botany, Histology and Junior Anatomy.)

2ND YEAR.—Organic Chemistry, Anatomy, Practical Anatomy, Materia Medica, Physiology Embryology, Pathological Histology, Practical Chemistry, Dispensary, Practical Materia Medical (Pass Primary M. D., C. M. examination.)

3RD YEAR.-Surgery, Medicine, Obstetrics, Medical Jurisprudence, Clinical Surgery, Clinical Medicine, Pathology, Bacteriology, Hospital, Practical Obstetrics, Therapeutics.

(Pass in Medical Jurisprudence, Pathology, Materia Medica and Therapeutics.)

4TH YEAR.-Surgery, Medicine, Gynaecology and Diseases of Children, Ophthalmolog Clinical Medicine, Clinical Surgery, Practical Obstetrics, Hospital, Vaccination. (Pass Final M. D., C. M Exam.)

Fees may now be paid as follows:

	One payment of			-	-	-	-	-	`-	-	\$250 00
	Two of	-	; -	-		-	-	-	-	-	130 00
·	Three of	-	•	-	7	-	-	-	-	-	90 OG

Instead of by class fees. Students may, however, still pay by class fees.

For further information and annual announcement, apply to-

G. CARLETON JONES. M. D.,

Secretary Halifax Medical College.

Established

Leith House.

1818.

CONFRED STOR

KELLEY & GLASSEY

(SUCCESSORS A. MCLEOD & SONS)

Wine and Spirit Merchants,

IMPORTERS OF ALES, WINES AND LIQUORS.

Among which is a very superior assortment of

Port and Sherry Wines, Champagnes, Bass's Ales, Guinness's Stout, Brandies, Whiskies, Jamaica Rum, Holland Gin, suitable for medicinal purposes: also, Sacramental Wine, and pure Spirit (65%) for Druggists.

WHOLESALE AND RETAIL.

Please mention the MARITIME MEDICAL NEWS.



PURE AND RELIABLE

ANIMAL VACCINE LYMPH,

FRESH DAILY.

Send for Variola-Vaccina-60 Page Illustrated Pamphlet, Mailed Free.

10 Ivory Points, double charged, - - - \$1.00 10 Capillary Tubes Glycerinated Vaccine; \$1.00

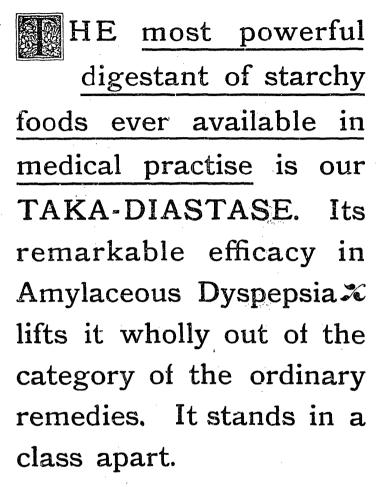
ORDERS BY MAIL OR TELEGRAPH PROMPTLY DISPATCHED.



CHELSEA STATION, BOSTON, MASS.

WM. C. CUTLER, M. D.

CHAS, N. CUTLER, M. D.



Send for samples and clinical literature.

PARKE, DAVIS & CO.,

Eastern Depot, 378 St. Paul St., MONTREAL.

WALKERVILLE, ONT.