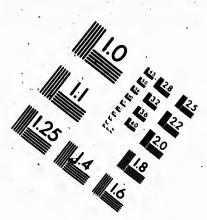


#### Association for Information and Image Management


1100 Wayne Avenue, Suite 1100 Silver Spring, Maryland 20910 301/587-8202



Centimeter



Inches





MANUFACTURED TO AITM STANDARDS
BY APPLIED IMAGE, INC.

La Rolling Rol

CIHM Microfiche Series (Monographs) ICMH
Collection de microfiches (monographies)



Canadien Institute for Historical Microreproductions / Institut canadien de microreproductions historiques



	The li	nstitúte ha	s attemp	oted to ob	tain the	best orig	inal	•	£'
	copy	available fo e bibliogra	or tumin	g, reatur	which r	nav alter s	nich n		ex
		images in							bi
		icantly cha							re
	_	ed below.	Ma the	usuai iliet		······································		3	da
	CHECK	eu beiow.							Ci-
		Coloured	covers/						٦,
٠.		Couvertur		leur			• .		L
			•~<:	,			• .		
		Covers da	maged/	7	30				
	$\square$	Couvertur	e endom	ımagée		i <sub>sē</sub>			
						·			
Alleria.		Covers res	tored an	id/or lami	nated/	. C.			I
14	ш	Convertn	e restau	rės et/ou į	pellicul	be	•		
									_
•		Cover title						4	
		Le titre de	conver	ture mand	ne		4		Ļ
	7_	Calarina				-		,_	_
	1 ' 1	Coloured :			done			•	L
	لـــا	Cartes ged	grapmq	ges en cou	11601		S. 1	•	-
		Coloured	ink li a	other tha	n blúe d	or black)/	7,, .		- [
	1	Encre de					rei		
	ب.	Elicie de (	,00,001		440 0.0		-		-
		Coloured	niates ar	nd/or illus	trations	./			w F
	1 - 1	Planches e							L
						-			
		Bound wi	th other	material/					
		Relié avec			nts			•	L
						er ray		•	
		Tight bind	ling may	cause sha	dows o	or distortic	on		
		along inte	rior mar	gin/					L
		La reliure	serrée p	eut causei	de l'or	nbre ou d	e la		
		distorsion	le long	de la marg	e intéri	eure			
		4.4.2							
٠	Ы	Blank leav							_
	لتا	within the				, these ha	ve .		
		been omit				hes sious	hae		_
		lors d'une		_				V	_
		mais, lorse							
		pas été file			,	. pugus			
	•	<b>P</b> 20 010 1111							
								`/ <sub>+</sub>	_
		Additiona	l commo	ents:/		here a			
	1 1/	Comment			ires: P	ages w			
		15			· i	etc.,	have	been 1	efil
	This i	tem is film	ed at th	e reductio	n ratio	checked t	elow/ "		
		cument es						ous.	
	10X	-	÷ .	14X		18X			22X
			7 7	-	1		1	1	
			1		×	. 1			1 1
1		.12X	1		16X		2	OX	

original by which ter any by _ g, are	L'Institut a microfilmé le meilleur exemplaire qu'il lui a été possible de se procurer. Les détails de cet exemplaire qui sont peut-être uniques du point de vue bibliographique, qui peuvent modifier une image reproduite, ou qui peuvent exiger une modification dans la méthode normale de filmage sont indiqués ci-dessous.							
	Coloured pages/ Pages de couleur							
er.	Pages damaged/ Pages endommagées							
•	Pages restored and/or laminated/ Pages restaurées et/ou pelliculées							
s *	Pages discoloured, stained or foxed/ Pages décolorées, tachetées ou piquées	٠						
	Pages detached/ Pages détachées							
k)/ noire)	Showthrough/ Transparence							
	Quality of print varies/ Qualite inégale de l'impression	4						
	Continuous pagination/ Pagination continue							
ortion	Includes index(es)/ Comprend un (des) index							
u de la	Title on header taken from:/ Le titre de l'en-tête provient:							
y appear have	Title page of issue/ Page de titre de la livraison							
outées le texte, i n'ont ' 😞 .	Caption of issue/ Titre de départ de la livraison							
	Masthead/. Générique (périodiques) de la livraison							
wholly or part	es in the middle of pages. ially obscured by errata slips, tiss filmed to ensure the best possible in							
ed below/								
liqué ci-dessous. 18X	26X 30X							

The copy filmed here has been reproduced thanks to the generosity of:

Metropolitan Toronto Reference Library Baldwin Room

The images appearing here are the best quality possible considering the condition and legibility of the original copy and in keeping with the filming contract specifications.

Original copies in printed paper covers are filmed beginning with the front cover and ending on the last page with a printed or illustrated impression, or the back cover when appropriate. All other original copies are filmed beginning on the first page with a printed or illustrated impression, and ending on the last page with a printed or illustrated impression.

The last recorded frame on each microfiche shall contain the symbol → (meaning "CONTINUED"), or the symbol ▼ (meaning "END"), whichever applies.

Maps, plates, charts, etc., may be filmed at different reduction ratios. Those too large to be entirely included in one exposure are filmed beginning in the upper left hand corner, left toright and top to bottom, as many frames as required. The following diagrams illustrate the method:

1	· 2 .	3
* #	-	, •

L'exer génére

Me

Ba

Les in plus g de is i confo filmag

papier per la derniè d'impi plat, s origini premie d'impi

Un de derniè cas: le symbo

la deri

filmés Lorsqu reprod de l'ar et de d'Imag Illustre

Les ca

.4 . 5

thanks

rary

lity olity

filmed on opresall on the

nted

) ) )''),

o be

3

L'exemplaire filmé fut reproduit grâce à le générosité de:

Metropolitan Toronto Reference Library Baldwin Room

Les images suivantes ont été reproduites avec le plus grand soin, compte tenu de la condition et de la netteté de l'exemplaire filmé, et en conformité avec les conditions du contrat de filmage.

Les exemplaires origineux dont la couverture en papier est imprimée sont filmée en commençant par le premier plat et en terminent soit par la dernière page qui comporte une empreinte d'Impression ou d'illustration, soit par le second plat, selon le cas. Tous les autres exemplaires originaux sont filmés en commençant par la première page qui comporte une empreinte d'Impression ou d'Illustration et en terminant par la dernière page qui comporte une telle empreinte.

Un des symboles suivants apparaîtra sur la dernière image de chaque microfiche, selon le cas: le symbole → signifie "A SUIVRE", le symbole ▼ signifie "FIN".

Les cartes, planches, tableaux, etc., peuvent être filmés à des taux de réduction différents.

Lorsque le document est trop grand pour être, reproduit en un seul cliché, il est filmé à partir de l'angle supérieur gauche, de gauche à droite, et de haut en bas, en prenant le nombre d'images nécessaire. Les diagrammes suivants illustrent la rééthode.

2

2 3 5 6

# Murdined X Shelf JC 6415C58




TORONTO PUBLIC LIBRARY.

Reference Department

THIS BOOK MUST NOT BE TAKEN OUT OF THE ROOM.

Dec'T 26 1916





# COOK NOT MAD;

OR

# RATIONAL COOKERY:

BEING

A COLLECTION OF ORIGINAL AND SELECTED

#### RECEIPTS,

Embracing not only the art of curing various kinds of Meats and Vegetables for future use, but of Cooking, in its general acceptation, to the taste, habits, and degrees of luxury, prevalent with the

#### CANADIAN PUBLIC,

TO WHICH ARE ADDEQ,

Directions for preparing comforts for the Sick Room—together with sundry miscellaneous, kinds of information, of importance to house keepers in general, nearly all tested by experience.

KINGSTON, U. C.

Published by James Macfarlane.
1831.

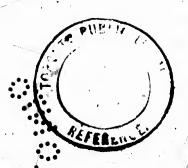


pounds of batter."

47, receipt No 141, 4th line and "two as pounds of batter."

47, receipt No 142, add to it "one pounds

332,917



Dec. r 26 1910

THE science that division we ties, has ever of have "lived by sau to the presecution dishes, a mode of cooking location—hot suggestables, and only whose cooking the cooking t

skill possessed of Providence

A Work on meredian in we needless to receipts for dismarkets, or whom the tables toms differ so country. Still carried were were the Americal telian method.

telian metho hich are of the disguising or them suffe These evils molican dish ery day bill

poorest to the pally aimed at

#### PREFACE.

THE science of domestick economy, especially that division which treats of culinary or highen duties, has ever occupied the attention of those whe have "lived by eating," from the days of hungry Esau to the present moment. Every nation has its peculiar dishes, and so also has every family its own mode of cooking them. The former is attributable to location—hot and cold latitudes yielding their own vegetables, and being the resort of those animals only whose constitutions are in unison with the climate. The latter is ording to the degree of skill possessed by those who prepare the bounties of Providence for the palate.

A Work on Cookery should be adapted to the meredian in which it is intended to circulate. It is needless to burden a country Cookery Book with receipts for dishes depending entirely upon se board markets, or which are suitable only to prepare food for the tables of city people, whose habits and customs differ so materially from those living in the country. Still further would the impropriety be carried were we to introduce into a work intended for the American Publick such English, Frenck and Italian methods of rendering things indigestible, which are of themselves innocent, or of distorting and disguising the most loathsome objects to recent them sufferable to already vitiated tastes.

These evils are attempted to be avoided. Good william dishes and garnishing, proper to fill an very day bill of fare, from the condition of the porest to the richest individual, have been principally aimed at.

Pastry has had more than usual attention, lest, as is common in books of this kind, the good house. vite be left without a sufficient guide, not only to peep up her store of the better things for her own analy circle, but to be prepared for accidental or


muited company.

To meet the objections that may be raised az sinst this little production on the ground of its ontaining many directions for getting up our most common repusts, let it be remembered that not a iew young women enter upon the duties of the wedded life without having been scarcely initiated ato the mysteries of the eating department, and acrefore to them the most trivial matters on this head become of importance. The health of a famly, in fact, greatly depends upon its cookery. The most wholsome viands may be converted into corroding poisons. Underdone or overdone food m many instances produce acute or morbid affect, tions of the stomach and bowels, which lead to sickness and perhaps death.

The curing and preservation of meats, &c. claim no small share of notice, for without proper instructions a weil meaning wife, will, to use a homely adage, "throw more out at the window than the husband can bring in at the door." Disome overgenteel folks may smile at the supposed interest the wife, or female head of a family must take in all these concerns; but, suffer the remark, where this is not the state of things, a ruinous waste is the consequence.

It has not been thought irrelevant to remember. the wants of the sick-room, so far as to aid the prescriptions of the physician, or indeed render a call upon him many a timo unnecessary. from our common fare, and partaking of innocent broths, gruels, &c. very often restore a disordered state of the stomach or check milamation as effect. ually as the doctors' potions. It is said that total. abstinence from food was the most usual remedy, with Napoleon Bonaparte, for any indisposition of body; and few men enjoyed better health, or endured more fatigue of body and mind than did

3/2///2 11 1/1/9.12 301 10 11/11 A The with falling a doubt Make a think Boller Juin the thendell Miller Disa



Pickle for head for 6 to hear To Salt 5. if brown Lugar 149 Salt petin lef Least from of pearlant quark louter Porland thim

this fift be

prefinair in the more of. upon imp

ston It ed t

kno thes brou mad

best than from this great man throughout an eventful life of nearly fifty years. His last complaint was even said to

be hereditary in the family.

This small digression will be overlooked in the preface to a system of Cookery which has for its main object the health of its friends. Temperance in the quality and quantity of our diet contributes more to our health and comfort than we are aware of. It was the remark of an eminent physician upon the inquiries of a patient, "that it was of less importance what kind of food we are than the quantity and the mode of its preparation, for the stomach."

It is not required that every particular be attended to in a receipt for cooking. Directions are given according to the taste of writers, or their knowledge of what is approved by others. Both these criteria may be used with freedom when brought into practice, for "of all sorts is the world made up." Let every one, therefore, consider the best prescription in Cookery, as nothing most than a basis to be followed to the letter, or deviated from, according to taste and circumstances.

h XXX ant I so

#### RATIONAL COOKERY.

#### No 1. A good pickle for Hams.

One ounce of salt petre, one pint of salt, half pint of molasses to each ham; put your salt petre into the molasses and rub your hams in it, then put your hams into a sweet cask, put your salt into water enough to cover your hams, turn it on to them and turn them often for six weeks.—

If the hams are large, add more salt, then smoke them ten days. Beef for drying, done in the same way, also Beef tongues.

No 2. To corn Beaf.

To one hundred pounds of beef, three ounces salt petre, five pints of salt, a small quantity of molasses will improve it, but good without.

No 3. To pickle one hundred pounds of Beef to keep a gear.

Put together three quarts salt, six ounces salt petre, one and a half pints of molasses, and water sufficient to cover your meat after laid into the barrel. Sprinkle the bottom of the barrel with salt, and also

d

ir

ťŀ

d

ti

ta

m

to

ci

ba

p

ro sl

W

bu

it

sa

W

be

ha

of

slightly sprinkle between the layers of meat as you pack, when done, pour on your pickle and lay on a stone or board to keep the whole down. Beef salted after this method during the fall or winter may be kept nice and tender through the summer by taking it up about the first of May, scald and skim the brine, add three quarts of salt, when cold pour back upon the beef.

#### No 4. To salt Pork.

Sprinkle salt in the bottom of the barrel, and take care to sprinkle the same plentifully between each layer afterwards. Let the layers be packed very snug by having the pieces cut of about equal width, say five or six incles, and placed edgewise, the rind being towards the barrel. Pork will only take a proper quantity of salt, be there ever so much in the barrel. The surplus answers for another time.

Caution.—Although the same brine will answer for pickling beet, as that for hams, and the lean parts of pork, yet the two kinds of meat should not be in the brine at the same time. A small piece of beef placed in a barrel where there is pork, would spoil the latter quickly. A beef barrel, likewise, should never be used for pork, no matter how thoroughy scalded or cleansed,

### No 5. To roast Beef.

The general rules are, to have a brisk hot fire, to be placed on a spit, to baste with salt and water, and one quarter of an

keep this by be mer lay, parts the

rrel, enti-Let ving say vise, Pork

, be

The

will
ms,
two
rine
beef
ork,
beef
for
d or

risk aste an hour to every pound of beef, though tender beef will require more roasting; pricking with a fork will determine whether er done or not: rare done is the healthiest, and the taste of this age.

No 6. Roast Mutton.

If a breast, let it be cauled, if a leg, stuffed or not, let it be done more gently than beef, and done more; the chine, saddle or leg requires more fire and longer time than the breast, &c. Serve with potatoes, beans, or boiled onions, caper sauce, marshed turnip, or lettuce.

No 7. Roast Veal.

As it is more tender than beef or mutton, and easily scorched, paper it, especially the fat parts, let there be a brisk fire, baste it well: a loin weighing fifteen pounds requires two hours and a half roasting; garnish with green parsley and sliced lemon.

No S. Roast Lamb.

Lay down to a clear good fire that will not want too much stirring or altering, baste with butter, dust on flour, and before you take it up add more butter, sprinkle on a little salt and parsley shred fine; send to table with an elegant sallad, green peas, fresh beans or asparagus.

No 9. Alamode Beef.

Take a round of beef, and stuff it with half pound pork, half pound butter, the soft of half a loaf of wheat bread, boil four eggs very hard, chop them up; add sweet marjoram, sage, parsley, summer savory, and one ounce cloves pounded, chop them all together with two eggs very fine, and add agill of wine, season very high with salt and pepper, cut holes in your beef, to put your stuffing in, then stick whole cloves into the beef, then put it into a two pail pot, with sticks at the bottom; if you wish to have the beef round when done, put it into a cloth and bind it tight by winding several times with twine; put it into your pot with two or three quarts of water and one gill of wine, if the round be large, it will take three or four hours to bake it.

## No 10. To stuff a leg of Veal.

Take one pound of veal, half pound of pork, salted, one pound grated bread, chopall very fine, with a handful of green parsley, pepper it, add three ounces butter and three eggs, and sweet herbs/if you like them, cut the leg round like a ham, and stab it full of holes, and fill in all the stuffing; then salt and pepper the leg and dust on some flour; if baked in an oven, put it into a sauce pan with a little water; if potted, lay some skewers at the bottom of the pot, put in a little water and lay the leg on the skewers, with a gentle fire render it tender, frequently adding water, when done, take out the leg, put butter in the pot and brown the leg, the gravy in a separate vessel must be thickened and buttered, and a spoonful of ketchup added, and wine if agreeable.

h

si to la

te

.

N

po

tw

tle le

in or N

be

gi

and n all add tand your into pot, h to into sevr pot

will

id of chop. oarsand like and stufdust out it potfthe gon er it when i the sepitterand

No 11. To stuff a Pig, to roast or bake.

Boil the inwards tender, mince fine, add half loaf bread, half pound butter, four eggs, salt, pepper, sweet marjoram, sage, summer savory, thyme, mix the whole well together; stuff and sew up; if the pig be large let it be doing two and a half hours; baste with salt and water.

Gravy for the same.—Half pound butter, work in two spoonfuls of flour, one gill water, one gill wine if agreeable.

No 12. To stuff a leg of Pork, to bake or roast.

Corn the leg forty-eight hours and stuff with sausage meat and bake it in an oven two hours and a half, or roast it.

No 13. To stuff a Turkey.

Grate a wheat loaf, one quarter of a pound of butter, one quarter of a pound salt pork, finely chopped, two eggs, a little sweet majoram, summer savory, parsley, pepper, and salt if the pork be not sufficient, fill the bird and sew up. The same will answer for all wild fowls.

Waterfowls require onions. The same ingredients stuff a leg of veal, fresh pork,

or a loin of veal.

No 14. To stuff and roast a Turkey or Fowl.

One pound soft wheat bread, three ounces beef suct, three eggs, a little sweet thyme, majoram, pepper and salt, and some add a gill of wine; fill the bird with, and sow up; hang down to blick e,

basting frequently with butter and water, and roast until a steam emits from the breast; put one third of a pound of butter into the gravy, dust flour over the bird, and baste with the gravy; served up with boiled onions and cranberry sauce, mangoes, pickles or celery.

2. Others omit the sweet herbs, and add

parsley done with potatoes.

3. Boil and marsh three pints potatoes, moisten them with butter, add sweet herbs, pepper, salt, fill and roast as above.

No 15. To stuff and roast a Gosling.

Boil the inwards tender, chop them fine, put double quantity of grated bread, four ounces butter, pepper, salt, and sweet herbs if you like, and two eggs into the stuffing, add wine, and roast the bird.

a

11

W

nile

N

bı

pe

bo

qu

th

st

by on

The above is a good stuffing for every kind of waterfowl, which requires onion

sauce.

No 16. To stuff and roast four Chickens.

Six ounces salt pork, half loaf bread, six ounces butter, three eggs, a handful of parsely shreded fine, summer savory, sweet marjoram, mix the whole well together, fill and sew up; roast one hour, baste with butter, and dust on flour.

Gravy for the same.—Half pint of water, half pound butter, three spoonfuls flour, a little salt, and wine if you like.

The same composition will answer for six pigeons ated in a pot. The pigeons much because the burning by laying skew-

ater, the outter bird, with man-

l add

toes, crbs,

fine, four weet the

very niou

hick-

, six ol of ory, to-

ater, lour,

our,

for cons ers on the bottom of the pot, adding three pints water; cover close, let them do one hour and a quarter; when done pour on a quart of stewed oysters, well seasoned with butter and pepper.

No 17. To broit Chickens.

Take those which are young and tender, break the breast bone, season high with pepper and salt, broil half an hour on hot coals. Six ounces butter, three spoonfuls water, and a little flour will make a gravy.

Pigeons may be broiled in the same way

in twenty minutes.

No 18. To smother a fowl in Oysters.

Fill the bird with dry oysters and sew up and boil in water just sufficient to cover the bird, salt and season to your taste;—when done tender, put it into a deep dish and pour over it a pint of stewed oysters, well buttered and peppered, if a turkey garnish with sprigs of parsley is leaves of cellery; a fowl is best with a parsley sauce.

No 19. To dress a Calf's head—Turtle fashion.

The head and feet being well scalded and cleaned, open the head, take out the brains, wash, pick and cleanse dd salt, pepper and parsley and put them in a cloth, boil the head, feet and heartslet one and a quarter, or one and a half hour, sever out the bones, cut the skin and meat in slices, strain the liquor in which boiled and put by; make the pot very clean or it will burn on, make a layer of the slices, which dust

with a composition made of black pepper, and one spoonful of sweet herbs pulverised, (two spoonfuls sweet marjoram and thyme are most approved,) a tea spoonful of cayenne, one pound butter; then dust with flour, then a layer of slices, with slices of veal and seasoning till completed, cover with the liquor, stew gently three quarters To make forcement ballsof an hour. take one pound and a half of veal, one pound grated bread, four ounces raw salt pork-mince and season with above, and work with three whites of eggs into balls, one or one and a half inches diameter, roll in flour, and fry in very hot butter till brown; then chop the brains fine and stir into the whole mess in the pot, put thereto one third part of the fried balls and a pint of wine or less; when all is heated through, take off and serve in tureens, laying the residue of the balls and hard pealed eggs into a dish; garnish with slices of lemon, put in cloves to your taste.

No 20. Calf's head turtle fashion—another way.

Head and entrails boiled the day before, the liquor of which is to be preserved; then slice the head, feet, &c. in the bottom of the pot, and season with pepper, salt and spices, pounded fine, and mixed together, then another laying of the meat,—then put in as much of the liquor they were boild in as will cover the whole; let it be done over a small fire—the dish is to be garnished with forcemeat balls made of veal. See No 19,

pepper,
pulverim and
poonful
n dust
slices
cover
larters
palls—
l, one
w salt
e, and
balls,

to the o one oint of ough, og the eggs

roll in

rown;

-an-

emon.

rved; ottom , salt ogetheat, were it be to be

ide of

No 21. To clarify Drippings.

Put your dripping into a clean sauce-pan over a stove or slow fire; when it is just going to boil, skim it well, let it boil, and then let it stand till it is a little cooled; then pour it through a sieve into a pan.

Obs.—Well-cleansed drippings, and the fat skimmings of the broth-pot, when fresh and sweet, will baste every thing as well as butter, except game and poultry, and should supply the place of butter for common fries, &c.; for which they are equal to lard, especially if you repeat the clari-

fying twice over.

N. B. If you keep it in a cool place, you may preserve it a fortnight in summer, and longer in winter. When you have done frying, let the dripping stand a few minutes to settle, and then pour it through a sieve into a clean bason or stone pan, and it will do a second and third time as well as it did the first; only the fat you have fried fish in must not be used for any other purpose.

No 22. To clarify Suct to fry with.

Cut beef or mutton suct into thin slices, pick out all the veins and skins, &c. put it into a thick and well tinned sauce pan, and set it over a very slow stove, or in an oven, till it be melted; you must not hurry it; if not done very slowly it will acquire a burnt taste, which you cannot get rid of; then strain it through a hair sieve into a clean pan: when quite cold, tie a paper over it, and keep it for use.—Hog's lard is prepared in the same way.

No 23. Veal Cuffets.

Let your cutlets be about half an inch thick; trim and flatten them with a knife or cleaver; you may fry them in fresh butter, or good drippings; when brown on . one side, turn them and do the other; if the fire is very fierce, they must change sides oftener.

No 21. To broil Beef Steak.

Have your steak about an inch thick, if tender it is spoiled by being pounded, but it tough pound it well; lay it on your gridiron, broil it quick, have plenty of butter. in your dish, pepper, salt, and serve it immediately whilst hot.

No 25, To broil shad.

. Take fresh shad, salt and pepper it well, broil light an hour; make a smoke with small chips while br ling, when done add butter, and wine if agreeable - Salmon any kind of fresh fish may be prepared the same manner.

No 26. To stew Oysters.
To a gent of oysters put two ounces of butter, if and some water, pepper to your taste withem from fifteen or twenty minute keeping them at a good scalding heat, without boiling; toast a slice of bread, or use crackers, and lay them in a dish, turn your oysters on, and they are ready to serve.

No 27. Oysters fried.

Simmer them in their own liquor for a couple of minutes, take them out and lay them on a cloth to drain, and then flour

the cint bre

OV wh bu top

po ac bo

im

SWfor

> fry col hal

and

No

it ( ful boi

on

bru

bos hal put an inch
h a knife
resh butrown on
ther; if
change

thick, if ded, but ar gridf butter, e it im-

it well, se with one add mon can wed

per to twengood past a id lay

for a d lay

them, egg and bread crumb them, put them into boiling that and fry them a delicate brown.

No Clarifie dButter.

over a very clear, slow fire; watch it, and when it is melted, carefully skim off the buttermilk, &c. which will swim on the top; let it stand a minute or two for the impurities to sink to the bottom; then pour the clear butter through a sieve into a clean-basin, leaving the sediment-at the bottom of the saw pan.

N. B. Butter thus purified will be as sweet as marrow, a very useful covering for potted meets &c. and for frying fish.

No 29. Burnt Butter.

Put two ounces of fresh butter into a frying pan, when it becomes a dark brown colour, add to it a table spoonful and a half of good vinegar, and a little pepper and salt.

N. B. This is used as sauce for boiled fish, or poached eggs.

No 30. Parsley and Butter.

Wash some parsley very clean, and pick it carefully leaf by leaf; put a tea spoonful of salt into half a pint of boiling water: boil the parsley about ten minutes; drain it on a sieve; mince it quite fine, and then bruise it to a pulp. Put it into a sauceboat, and mix with it, by degrees, about half a pint of good melted butter; do not put much flour to it.

When any of the Mill is it in cold water, and it is mediate USG.

No 279. Art of Pring or staining loath. er Gloves, to resimble the beautiful York

Tan, Limerick dye, ge.

These different hues of yellow brown, or tan colour, are readily given to leather gloves by the following simple process. Steep saffron in boiling hot soft water for about twelve hours; then, having slightly sewed the tops of the loves, to prevent the die from staining the insides, wet them over with a sponge or soft bruth, dipped into the liquid. The quantity of saffres. as well as of water, will of course depend on how much die may be wanted; and their relative proportions, on the depth of colour required. A common tea cup will contain a sufficient quantity for a single pair of gloves.

No 280. Cheap and excellent Blue for

Ceilings, &c.

Boil slowly, for three hours a pound of blue vitriol, and half a pound of the best whiting bout three quarts of water; ly while boiling, and also on stir De fire. When it has stood tak off the blue liquor;colour with good size, plasterer's brush in the whitewash, either for

> Ready mode of mending cracks Stover, Pipes, and Iron Ovens. ben a orack is discovered in a stove,

thro the s a mo WOO to a over certa bot.

H and e the h and c occa ation crear

No 2

No ?

Mi with Shak befor of usi hold dippe are af ter. tooth amug

Bo in pu pints,

No 2

nt, wash smediate

ing leath. ful York

brown,
o leather
ocess.
vater for
slightly
prevent
yet them

dipped saffron depend d ; and

depth of up will a single

lue for

ound of

water; also on s stood uor; od size, in the er for

cracks ms. Blove. through where the or smoke penetrates, the aperture way be completely closed in a moment with a composition consisting of wood ashes and common wit, made up into a paste with a little water, and plastered over the crack. The good effect is equally certain, whether the stove, &c. be cold or hot.

No 282. Dairy secret for increasing the quantity of Cream.

Have ready two pans in boiling water; and on the new milk's coming, take out the hot pans, put the milk into one of them, and cover it overwith the other. This will occasion, in the usual time, a great augmentation of the thickness and quantity of the cream.

No 283. Tincture for the Teeth and Gums.

Mix six ounces of the Peruvian bark with half an ounce of sal ammoniac.— Shake them well a few minutes every time before the tincture is used. The method of using it is, to take a tea spoonful and hold it near the teeth; then with a finger dipped in it rub the teeth and game, which are afterwards to be washed with warm water. This tincture not only alleys the toothache, but preserves both the teeth and gams, and makes them adhere to each other.

No 284. An admirable beverage of weak Constitution.

Boil as much pearl, or Scotch barred in pure water, as will make about three pints, then straining it off, and, having in

9

No 31. Egg Sauce.

This agreeable accompaniment to roasted poultry, or salted fish, is made by putting three eggs into boiling water, and boiling them for about twelve minutes, when they will be hard; put them into cold water till you want them. This will make the yelks firmer, and prevent their surface turning black, and you can cut them much neater: use only two of the whites; cut the whites into small dice, the yelks into bits about a quarter of an inch square; put them into a sauce boat; pour to them half a pint of melted butter, and stir them together.

The melted butter for egg sauce need not be made very thick. If you are for superlative egg sauce, pound the yelks of a couple of eggs, and rub them with the melted butter to thicken it.

N. B. Some cooks garnish salt fish with hard boiled eggs cut in half.

No. 32. Lemon Sauce.

Pare a lemon, and cut it into slices twice as thick as a half a dollar; divide these into dice, and put them into a gill of melted butter.

Some cooks mince a bit of the lemon peel, (parted very thin,) very fine, and add it to the above.

No 33. Sage and Onion, or Goose stuffing Sauce.

Chop very fine an ounce of onion and half an ounce of green sage leaves; put them into a stewpan with four spoonfuls of

wa the and we

we lon No

(br

hoi tohoi

> son tle No

qua rice car me

hali flou No

pouter boil suff lev.

may take pour

who

ent to roastade by putwater, and
e minutes,
m into cold
s will make
eir surface
them much
hites; cut
yelks into
juare; put
them half

e need not for superelks of a with the

r them to-

salt fish

to slices; divide to a gill

e lemon

e stussing

nion and res; put onfuls of water; simmer gently for ten minutes; then put in a tea spoonful of pepper and salt, and one ounce of fine bread crumbs; mix well together; then pour to it a gill of (broth, or gravy, or) melted butter, stir well together, and simmer it a few minutes longer.

No 34. Soup made of a Beef's Hock.

Let the bones be well broken, boil five hours in eight quarts water, one gill rice to be added, salt sufficiently; after three hours boiling, add twelve potatoes pared, some small carrots, and two onions; a little summer savory will make it grateful.

No 35. Veal Soup.

Take a shoulder of veal, boil in five quarts water three hours, with two spoons rice, four onions, six potatoes, and a few carrots, sweet marjoram, parsley and summer-savory, salt and pepper sufficiently; half a pound butter worked into four spoons flour to be stirred in while hot.

No 36. Soup of lamb's head and pluck.

Put the head, heart and lights, with one pound pork, into five quarts of water; after boiling one hour add the liver, continue boiling half an hour more, which will be sufficient; potatoes, carrots, onions, parsley, summer-savory and sweet marjoram, may be added in the midst of the boiling; take half pound of butter, work it into one pound flour, also a small quantity summer-savory, pepper and two eggs, work the whole well together—drop this in small

balls into the soup while hot, it is then fit for the table.

ho

po

m

te

N

p

8

tl

b

C

No 37. General rules to be observed in boiling.

The first necessary caution is that your pots and covers are always kept clean—be careful that your pot is constantly boiling, by this means you may determine with precision the time necessary to accomplish any dish you may wish to prepare in this way—put fresh meat into boiling water, and salt into cold—never crowd your pot with meat, but leave sufficient room for a plenty of water—allow a quarter of an hour to every pound of meat.

No 38. To boil Ham.

This is an important article, and requires particular attention, in order to render it elegant and grateful. It should be boiled in a large quantity of water, and that for a long time, one quarter of an hour for each pound; the rind to be taken off when warm. It is most palatable when cold, and should be sent to the table with eggs, horse radish or mustard. This affords a sweet repast at any time of day.

No 39. To boil a Turkey, foul or Goose.

Poultry boiled by themselves are generally esteemed best, and require a large quantity of water; scum often and they will be of a good color. A large turkey with forced meat in his craw will require two hours; one without, an hour and a half; a large fowl one hour and a quarter; a full grown goose two hours, if young, one

is then fit

bscrved in

that your clean-be y boiling, with preaplish any this way ater, and pot with r a plenty

n hour to

requires render it be boiled that for a for each off when en cold, th eggs,

r Goose. e gener-

affords a

a large they will tey with uire two

half; a ; a full

ng, one

hour and a half—and other fowls in proportion; serve up with potatoes, beets, marshed turnips, stewed oysters with butter.

To dress Bass, and many other No 40.

kinds of fish.

Season high with salt, pepper and cayenne, one slice salt pork, one of bread, one egg, weet marjoram, summer-savory and parsley, minced fine and well mixed, one gill wine, four ounces butter; stuff the fish-bake in the oven one hour; thin slices of pork laid on the fish as it goes into the oven; when done pour over dissolved butter; serve up with stewed oysters, cranberries, boiled onions or potatoes.— The same method may be observed with fresh Shad, Codfish, Blackfish and Salmon.

No 41. To dress a Sturgeon.

Clean your sturgeon well, parboil it in a large quantity of water, till it is quite tender, then change the water, and boil it till sufficiently done, then hash it as you would beef, adding the usual articles for seasoning. Some prefer it done in the form of veal cutlet, which is, by taking slices of sturgeon, dipping them in the yelks of eggs well beat, then rolled in flour and fried in butter.

For dressing Codfish. No 42.

Put the fish first into cold water and wash it, then hang it over the fire and soak it six hours in scalding water, then shift it nto clean warm water and let it scald for one hour, it will be much better than to boil.

No 43.

Chouder.

pa

pe

la

an

VE

N

bo

sl

bi

al

b١

li

S

p

p

a

V

Take a bass weighing four pounds, boil half an hour; take six slices raw salt pork, fry them till the lard is nearly extracted, one dozen crackers soaked in cold water five minutes; put the bass into the lard, also the pieces of pork and crackers, cover close and fry for twenty minutes; serve with potatoes, pickles, apple sauce or mangoes; garnish with green parsley.

How to keep green peas till Christmas.

Take young peas, shell and put them in a cullender to drain, then lay a cloth four or five times double on a table, and spread them on, dry them very well, and have your bottles ready, fill them, cover over with mutton suet fat when it is a little soft; fill the necks almost to the top, cork up, tie a bladder and leather over them and set away in a dry cool place. No 45.

Beef steak Pie.

Take slices of beef steak half an inch thick, lay them three deep in paste No. 8, adding salt, pepper, and slices raw onion between each laying, dusting on flour at the same time, together with a sufficient quantity of butter-add half pint water; bake one and a half hour. This must be put in an earthen vessel and covered with a crust, as for a chicken pie.

No 46. A lamb Pie.

Take a shoulder and cut it into small pieces, parboil it till tender, then place it in

nds, boil salt pork, extracted, ld water the lard, rs, covers; serve or man-

peas till

oth four spread ad have er over ile soft; ork up, and set

No. 8, onion at the quanbake out in crust,

it in

paste No. 8, in a deep dish; add salt, pepper, butter and flour to each laying of lamb, till your dish be full; fill with water, and cover over with paste, put in a hot oven, take one hour and a half.

No 47. A stew Pie.

Take a shoulder of veal, cut it up, and boil an hour, then add salt and pepper, a sufficient quantity, butter half a pound, add slices raw salt pork, cover the meat with biscuit dough; cover close and stew half an hour in three quarts of water only.

No 48. A sea Pie.

Four pounds flour, one pound and a half butter rolled in paste, wet with cold water, line the pot therewith, lay in one dozen split pigeons, with slices of pork, salt, pepper, and dust on flour, doing thus till the pot is full, or your ingredients expended, add three pints water, cover tight with paste, and stew moderately two hours and a half.

No 49. Chicken Pie.

Take two chickens joint and put them in a pot with four ounces of pork cut in slices, add pepper and salt, boil until tender, turn them out and set away to cool; make a rich paste, with which line the dish half an inch thick, then a layer of chicken with pieces of butter, and sprinkle on pepper and flour; put on your gravy from the chickens, and continue to do so until filled up; roll out a thick crust, bake an hour in a hot oven; serve it up with melted butter and any seasoning you like.

No 50.

Save all Pie.

In every family there are pieces of fresh meat left of roasted meats: these take from the bones, boil and season, put in butter and flour; make a paste and place in a deep dish, put your meat in, cover it and bake one hour. All meats can be used in this way and with good paste and seasoning make a clever dinner.

No 51. Mince Meat.

Never hash your meat, it is a poor way of cooking, and is hard of digestion—but take the corned beef that you wish to make use of in this way, put it into a bowl, chop fine with a chopping knife, then add your potatoe and chop fine with it. Add turnip, beet, or cabbage if you like, and put all into a spider with the addition of butter or drippings; salt, pepper and a little water, warm moderately.

Another way,—Cold fresh meat boiled or roasted, chop it fine, make a batter with a couple of eggs, season your meat, do it up in balls, dip them in your batter, make ready hot drippings, butter, or lard, and

fry them a fine brown.

No 52. A good way to cook Codfish.

Soak your codfish an hour and a half and let it get scalding hot, but not to boil, it will harden the fish, boil your potatoes and make a gravy of butter, serve it up immediately.

No 53. Another way to cook Codfish.

After soaked as above directed, and cold, chop your fish, to which add three

time
with
son
flou
fryit
turn
side
No

ple, pin ran and por

No F salt ped win mo

pas

er e all diff wis wis

thr ad

No

of fresh ike from h butter ice in a r it and used in season-

oor way
on—but
wish to
into a
knife,
ne with
if you
the adpepper

er with , do it , make rd, and

t boiled

fish.

a half
to boil,
otatoes
t up im-

lfish. d, and d three times the quantity of potatoes chopped fine with the fish, put in pepper and salt to season it, do it up in balls, roll them in dry flour, make ready hot lard or butter in a fryingpan, and fry them until a nice brown, turn them that they be brown on every side.

No 54. A Tongue Pie.

One pound neat's tongue, one pound apple, one quarter of a pound of butter, one pint of wine, one pound of raisins, or currants, or half of each, half ounce cinnamon and mace—bake in paste No. 1, in proportion to size.

No 55. Minced pie of beef.

Four pounds boiled beef, chopped fine, salted; six pounds of raw apples chopped, also, one pound beef suet, one quart wine or rich sweet cider, mace and cinear mon, of each one ounce, two pounds sugar a nutmeg, two pounds raisins, bake in paste No. 3, three fourths of an hour.

All meat pies require a hotter and brisker oven than fruit pies; in good cookeries all raisins should be stoned. As people differ in their tastes, they may alter to their wishes. And as it is difficult to ascertain with precision the small articles of spicery; every one may relish as they like and suit their taste.

No 56. Apple Pie.

Stew and strain the apples, to every three pints, grate-the peel of a fresh lemon, add rose water and sugar to your taste, and bake in paste No. 3.

Every species of fruit, such as pears, raspberries, blackberries, may be only restened, without spice, and bake in No. 3.

six

to

ro

or it

N

te

in

n

O

No 57. Dried Apple Pie.

Take two quarts dried apples, put them into an earthern pot that contains one gallon, fill it with water and set it in a hot oven, adding one handful of cranberries; after baking one hour fill up the pot again with water; when done and the apple cold, strain it and add thereto the juice of three or four limes, raisins, sugar, orange peel and cinnamon to your taste, lay in pasto No. 3.

No 58. A buttered Apple Pie.

Pare, quarter and core tart apples, lay in paste No. 3, cover with the same; bake half an hour; when drawn, gently raise the top crust. add sugar, butter, orange peel, and a sufficient quantity of rose water.

No 59. Currant Pie.

Take green, full grown currents, and one third their quantity of sugar and raisins, to every quart of currents, add half a pint water, proceeding as above.

No 60. Potatoe Pic.

Scald one quart milk, grate in four large potatoes while the milk is hot, when cold add four eggs well beaten, four ounces butter, spice and sweeten to your taste, let in paste No. 7, bake half in hour.

N. B. A bewl containing two quarts, filled with water, and set into the oven prevents any article from being scorched, such

as cakes, pies and the like.

be only bake in

out them
one gala hot oberries;
ot again
ple cold,
of three
in pasto

les, lay, e; baké raise the ge peel, ter.

nts, and and raid half a

ur large en cold ces bute, la in

arts, filen preed, such No 61. Custards.

1. One quart milk scalded, six eggs, six ounces sugar, two spoonfuls rose was

tor, half a nutmeg-bake.

2. Sweeten a quart of milk, add nutmeg, rose water and six eggs; bake in tea cups or dishes, or boil in water, taking care that it don't boil into the cups.

No 62. Boiled Custards.

One pint of milk, two ounces of almonds, two spoons rose water, or orange flower water, some mace, boil. then stir in sweeting, when cold add four eggs, and ladd into china cups, bake, and serve up.

No 63. Rice Custard.

Boil two spoonfuls of ground rice, with a quarter of a nutmeg grated in one quart milk, when cold add five eggs, and four ounces sugar, flavour with orange or row water.

No 64. Common baked Custard.

Four eggs beat and put to one quart of cream, sweetened to your taste, half a nut-meg, and a little cinnamon—bake.

No 65. A sick bed Custard.

Scald a quart of milk, sweeten and salt a little, whip three eggs, and stir in, bake on coals in a pewter vessel.

No 66. Apple Tarts.

Stew and strain the apples, add cinnamon, rose water, time and sugar to you taste, lay in paste No. 3, squeeze thereon orange juice—bake gently.

No 67. Apple Tarts.

Pare thin two oranges, boil the peel ten-

No

the

ser

No

tw

de

No

IW

pu

an

N

ful

wł

eg

ba N

sa

bu ci

ba

N

of

st

st

der, and shred it fine, pare and core twenty apples, put them in a stewpan with as little water as possible; when half done add half a pound of sugar, the orange peel and juice, boil fill pretty thick; when cold put in a shallow dish, or pans lined with paste, turn out, to be eaten cold.

No 68. Raspberry Tarts with Cream.

Roll out some thin puff paste and lay it a pan of what size you choose; put in raspberries, strew over them fine sugar, ver with a thin lid, then bake, cut it

ture: warm half a pint of cream, the yelks of two or three eggs well beaten, and a little sugar, and when this is added to the tarts return the whole to the oven for five or six minutes.

No 69. Currant and Raspberry Tarts.

For a tart, line the dish, put in sugar and fruit, lay bars across and bake.

Do 70. Cranberries.

Stewed, strained and sweetened, put into paste No. 9, add spices till grateful, and baked gently.

No 71. Gooseberry Tarts.

Lay clean berries and sift over them sugar, then berries, and sugar, till a deep dish be filled, intermingling a handful of raisins, and one gill of water; cover with paste No. 9, and ball somewhat more than other tarts.

No 72. Grapes,

Must be cut in two and stoned and done like a gooseberry.

ore twenwith as salf done ange peel when cold ned with

Cream.

Ind lay it

is put in

is sugar,

is, cut it

ing mix.

the yelks

is, and a

ed to the

Tarts. n sugar

for five

, put inful, and

hem sua deep dful of er with t more

id done

No 73. Rice Pudding with Fruit.

Swell the rice with milk and water over the fire, mix fruit of any kind, apples, black currents, or raisins, one egg, boil it well; serve it with sugar.

No 74. Baked Rice Pudding.

Swell the rice as above, add more milk, lwo eggs, sugar and lemon peel, bake in a deep dish.

No 75. A cheap Rice Pudding.

Half a pint of rice, six ounces sugatwo quarts milk, salt, butter and alleptout cold into a hot oven, bake two hour and a half.

No 76. A tasty Indian Pudding.

Three pints scalded milk, seven spoonfuls fine indian meal, stir well together while hot, let it stand till cooled: add four eggs, half pound butter, spice and sugar; bake four hours.

No 77. Another.

Three pints scalded milk to one pint meal salted; cool, add two eggs, four ounces butter, sugar or molasses, and spice sufficint; it will require two hours and a half baking.

No 78. Another.

Salt a pint of meal, wet with one quart of milk, sweeten and put them that a strong cloth, brass or bell metal vessel, stone or earthern prosecure from wet and boil twelve hours.

No 79. A Sunderland Pudding.

Whip six eggs, half the whites, take half a nutmeg, one pint of milk and a little

fat, four spoonfuls fine flour, oil or butter the pans, cups or bowls; bake in a quick oven one hour. Eat with sweet sauce.

No 80. A Whitpot Pudding.

Cut half a loaf of bread in slices, pour thereon two quarts of milk, six eggs, rosewater, nutmeg and half a pound of sugar; put into a dish and cover with paste No 1, bake slow one hour.

No 81. Bread Pudding.

One pound of bread, scald milk and turn on when cut in pieces, four ounces of butter, the same of sugar, four eggs, cinnamon and nutmeg, bake without paste.

No 82. A Flour Pudding.

One quart of milk scalded, add five spoonfuls of flour to the milk while hot: when cool add seven eggs well beaten, six ounces sugar, salt, cinnamon, and nutmeg, to your taste, bake one hour, serve up with sweet sauce.

No 83. A boiled flour Pudding.

one quart of milk, four to six eggs, nine spoonfuls of flour, a little salt, put into a strong cloth and boiled one hour and a half.

No 84. An apple pudding Dumplin.

Put into paste, quartered apples, lay in a cloth and boil one hour, serve with sweet sauce.

No 85. Pears, pans, &c. Are done in the same way.

No S6. Cottage potatos Pudding or Cake.

Boil and pare and mash two pounds of

three a go ed, of b

nota

two:

half mix put

> car two you pas

> > No

No

brico ad bis

> ed or er

of

N

th

l or butter in a quick t sauco.

ces, pour ggs, roseof sugar; ste No 1,

and turn
es of buts, cinnaaste.

add five hile hot: aten, six nutmeg, up with

gs, nine ut into a r and a

in. lay in a h sweet

ag or

ands of

potatoes, beat them fine with a pint of milk, two ounces of sugar, three eggs, bake three quarters of an hour. A quarter of a pound of raisins or currants may be added, or leave out the milk and add a quarter of butter, it will make a good cake.

No 87. Apple Pudding.

A pint of stewed sifted apple, six eggs, half pint of milk, four ounces of butter, inix the apples and eggs before the milk is put in; add rose water, spice and sugar to your taste, bake it in a rich crust,

No 88. Carrot Pudding.

A coffee cup full of boiled and strained carrots, five eggs, sugar and butter of each two ounces, cinnamon and rose water to your taste, bake in a deep dish without paste, one hour.

No 89. A crookneck or winter squash Pudding.

Core, boil and skin a good squash, and bruise it well; take six large apples, pared, cored and stewed tender, mix together; add six or seven spoonfuls of dry bread or biscuit, rendered fine as meal, one pint milk or cream, two spoons rose water, two of wine, five or six eggs beaten and strained, nutmeg, salt and sugar to your taste, one spoonful flour, beat all smartly together, bake one hour.

No 90. Pumpion Pudding.

No 1. One quart stewed and strained, three pints milk; six beaten eggs, sugar, mace, nutmeg and ginger, laid into paste

cochineal, per pound of woollen : dry in the shade.

No. B. The woollen must be equally moist when put in the dye.

No 308. Green on Woollen.

To dye one pound of cloth, yarn, flannel, or any kind of woollen articles, it will require the following ingredients:

One ounce and a quarter of oil of vitriol, one quarter of an ounce of indigo, one ounce cream of tartar, two ounces of alum,

eight ounces of fustic.

Use the same proportion of articles to

die any number of pounds.

In the first place prepare the chymic or compound of oil of vitrol and indigo, which is made in the following manner.

Takes glazed earthen cup or pot of a suitable size, and put in one ounce and a quarter of oil of vitriol, then add to it one quarter of an ounce of Spanish flote or best Bengal indigo, which is to be pounded fine and sifted; then stir the mixture hastily with a stick, which is necessary in order to mix it well and produce a regular fermentation; this should be done until it has done working: then add half a table spoonful of water, and mix it together and it will be fit for use in one day.

Should the compound not work or ferment after stirring it, you may conclude the oil of vitriol is not good, and had batter

not be used.

Dying the Green....

1. Prepare either an iron, brass or cop-

per whice len. one ces in the a haduri

kett boil of th go;

out.

scal the the aire

3

of f be poil is t put

It is probes

TOU

fun

equally

rn, flans, it will

f vitriol, 1go, one of alum,

icles to

ymic or indigo, iner.

pot of a e and a it one or best ounded ire has-

y in orregular until it

a table, per and

or fernclude batter

or cop-

per kettle, with three gallone of water, which is sufficient for one pound of wodlen. When the water is scalding howard one ounce of cream of tartar, and two ounces of alum; then bring it to boil and put in the woollen; boil it about one hour and a half, stirring it in the liquor occasionally during that time. It is then to be taken out, drained and aired.

2. You will now add some water to the kettle to make up the deficiency caused by boiling; then add to the liquor two thirds of the compound of oil of vitriol and indigo; mix it well with the liquor, then put in the woollen, keeping the liquor at only scalding heat, and often moving it about in the die. When the woollen has been in the die half an hour, it is to be taken out,

aired and rinsed.

3. In the next place add. eight ounces of fustic chips to the liquor, which are to be put loosely in a thin coarse bag, and boiled about an hour and a half. The bag is then to be taken out, and the woollen put in and boiled gently little more than an hour, airing the woollen once in that time. It is then to be taken out and aired.

A. You will find at this time you have produced a green. Should it be found to bear too much on the yellow, then add a littlemore of the compound to the die, and put in the woollen again; or if it is too much on the blue shade, bell up a little more fastick in the liquor. In this way you may vary the shade according to your fancy. If you want a light green, use the

No 7, or 3, cross and checker it, and bake in dishes three quarters of an hour.

No 2. One quart of milk, one pint pumpion, four eggs, molasses, allspice, and ginger in a crust, bake one hour.

No 91. Orange Pudding.

Grate the rind of an orange, put to it six ounces of butter, six of augar, eight eggs, scrape raw apple and mix with it; put a paste into the dish and bars of paste over the mixture.

No 92. Lemon Pudding.

Four eggs, four ounces of sugar, one lemon grated with the Juice, mix with four ounces of butter, one cup of cream, baked in a paste.

No 93. Marlborough Pudding.

Take twelve spoons of stewed apples, twelve of wine, twelve of sugar. twelve of melted butter, and twelve of beaten eggs, a little cream, spice to your taste; lay in paste, No 3, in a deep dish; bake one hour and a quarter.

No 94. A plum Pudding boiled.

Three pints flour, a little salt, six eggs, one bound plums, half pound beef suet, half pound sugar, one pint milk; mix the whole together; put it into a strong cloth floured, boil three hours, serve with sweet

No 96. Sago Pudding, for sickness.

Boil a pint and a half of new milk with four spoonfuls of sage washed and partial, lemon peel, cinnamon and nutmeg,

mix and

No S in 8

bety lem No

ed

a q add bak No

hal

par No

it ap mi

> Pu N

the

N

81

and bake r.

one pint pice, and

ut to it ir, eight with it; of paste

ar, one ix with cream,

apples, velve of eggs, a lay in ke one

f suet,
ix the
g cloth
sweet

ess.

milk

and

tmeg,

mix four eggs, put paste around the dish, and bake slowly.

No 96. Bread and butter Pudding.

Slice bread and spread with butter, lay in a dish a layer of bread, with currants between each layer, citron, orange peel or lemon, pour on an unboiled custard,

No 97. Arrow root Pudding, for sick-ness.

Three table spoonfuls of arrow root mixed with a little cold milk, then stir it into a quart of boiling milk, stir it until cold, add four eggs beaten, sugar and nutmeg, bake half an hour.

No 98. Quince Pudding.
Boil four quinces soft and sift them, add half a pound of butter, six eggs, half a pound of sugar, one pint of milk or cream, spice any kind which you like, bake it in paste.

No 99. Eve's Pudding.

Grate twelve ounces of bread, mix with it the same quantity of et, the same of apples made fine, the same of currants, mix with these four eggs, a little nutmeg and lemon, boil three hours; serve with pudding sauce.

No 100. Batter Pudding.

Six ounces of flour, salt, three eggs, beat up well with milk thick as cream, either to boil or bake.

No 101. Nottingham Pudding.

Pare six good apples, take out the cores with the point of a small knife, leave your apples otherwise whole, fill up where

you take out the core with sugar, place them in a dish and pour over them batter prepared as batter pudding, bake one hour.

General Rule.—Observe always to rub your butter and sugar into every thing that is made hard, and mix it quickly, for if slowly done the cake is apt to be heavy.

No 102. Good Rye and Indian, or Wheat and Indian Bread.

Two thirds Indian scalded and cooled, one third wheat or rye, good yeast, made pretty hard, put into pans to rise; baked one hour and a half in a hot oven.

No 103. To make common Wheat Bread.

To eight quarts of flour put a pint of distiller's yeast, wet up the flour with warmed milk and set it by to rise or ferment.

If you use brewer's yeast, put half a teacupful into a pint of warmed milk, thicken it up a little with flour and let it ferment ten or twelve hours, when it is ready to go into your bread; wet up the flour as before directed with warmed milk and set the dough by to rise or ferment. Bake one and a quarter hours; all over that time does injury.

N. B. Should dough intended for bread ferment so much as to become sour, put two teaspoonfuls of pearlash into a tea cup of warm water, and work it thoroughly in, test before going into the oven.

No 104. Nice Cookies that will keep good three months.

Nine cups floor, three and a half of but-

with sol into

No og

tw an ro

tet

fo

th

th

. 0

q

.

1

1

ir, place m batters ne hour. s to rub ry thing kly, for e heavy. r Wheat

cooled. st, made ; baked

Bread. t of disn warmnent. lf a tea-

thicken ferment ly to go s before set the ake one at time

r bread ur, put tea cup hly in,

p good

of butwater, with a heaping teaspoonful of pearlash dissolved, in it; rub your butter and sugar into the flour, great spoonful of caraway.

SIX RECEIPTS FOR MAKING

No 105. Puff paste for Tarts.

In the following a whole or part of the

eggs may be dispensed with.

No 1. Rub one pound of butter into two pounds of flour, whip two whites and add with cold water, make into paste, roll in six or seven times one pound of buttet, flouring it each roll. This is good for any small thing.

No 2. Rub six pounds of butter into fourteen pounds flour, eight whites of eggs,

add cold water, make a stiff paste.

No 3. To any quantity of flour, rub in three fourths of its weight of butter, whites of eggs if a large quantity of flour, rub in one third or half of the butter, and roll in the rest.

No 4. Into two quarts flour, salted, and wet stiff with cold water, roll in, in mine or ten times, one and a half pounds butter.

No 5. One pound flour, three fourths

of a pound of butter, beat well.

No 6. To one pound of flour rub in one quarter of a pound of butter, wet with three eggs and rolled in half a pound of butter.

A paste for Sweet Meats.

No 7. Rub one third of one pound of butter, and one pound of lard into two pounds of sour, wet with four white, well beaten; water as much as necessary; to make a paste, roll in the residue of mort-

ening in ten or twelve rollings bake quick.

No 8. Rub in one and a half pounds of suct to six pounds of flour, and a spoonful of salt, wet with cream, roll in, in six or eight times, two and a half pounds of butter good for a chicken or meat pie.

Royal Paste.

No 9. Rub half a pound of butter into one pound of flour, four whites beat to a foam, two ounces fine sugar; roll often, rubbing one third, and rolling two thirds of the butter is best; excellent for tarts.

No 106. Johnny cake, or hoe cake.

Scald one pint of milk and put three pints of Indian meal, and a half a pint of flour; bake before the fire. Or scald with milk two thirds of the Indian meal, or wet two thirds with boiling water, add salt, molasses and shortening, work up with cold water pretty stiff, and bake as above.

No 107. Indian Slapjack.

e quart mil, one pint Indian meal, four eggs, four spoons of flour, little salt, beat together, baked on griddles, or fry in a dry pan, or baked in a pan which has been rubbed with suet, lard or butter.

No 108. Loaf Cake.

Four pounds of flour, two of butter, more yeast put in than for bread, and made rather soft with milk, let it stand over night, when risen beat twelve eggs, add two pounds and a quarter of sugar, one point of raisins one of curalities, spice ginlet it hour

No

H of fl ble. butt fere

> time Thr lard and

> > for 4 cco No

put egg citr

two egg

No

No

ter No

of pe lei

ge bake

ounds of spoonful n six or ls of butie.

tter into eat to a oll often, o thirds

ke. ree pints of flour;

ith milk wet two molascold wa-

n meal, tle salt, or fry in hich has ter.

butter,
ad made
ad over
gs, add
ar, one
ice,gingether;

let it rise a second time, bake about an hour and a quarter.

No 109. To make puff paste rich.

Half a pound of lard, rubbed into a pound of flour, wet with as little water as possible, and done quick, add half a pound of butter in the course of rolling out four different times, sprinkling flour between each time; roll it up and lay by to make up.—
Three quarters of a pound, half each of lard and butter for more common paste and for meat pies, and half a pound in all for invalids and those that wish to be very economical.

No 110. To make fruit Cake.

To one pound and four ounces of flour, put one pound of butter, one of sugar, teneggs, one pound of currants, half pound citron, spice to your taste.

No 111. Soft Wafers.

One tea cup of yeast, one quart of milk, two pounds of flour, one of butter, ten eggs, one half to remain until risen.

No 112. Hard Wafers.

Two pounds of flour, half pound of butter, half pound of sugar, four eggs.

No 113. Cup Cake.

Four cups of flour, three of sugar, two of butter, one of milk, small tea spoonful of pearlash, spoonful of ginger, essence of lemon.

No 114. Washington Cake.

One pound of sugar, one of flour, walf pound of butter, four eggs, one pound of

raisins, one of currents, one gill of brandy, toa cup of cream, spice to your taste.

No 115. Jumbles.

Two cups of butter, two of sugar, three eggs, as much flour as will make it thin, and any good spice you like.

No 116. Wedding Cake.

Eighteen pounds of flour, twelve of butter, twelve of sugar, six of raisins, six of currents, three of citron, twelve dozen eggs, half pound of cloves, one quart of brandy, and as much other spice as you like.

No 117. Rusk

One tea cup of yeast, seven pounds of flour, one and a half of sugar, one of butter, one deart of milk, eight eggs.

No 118. Crullers, sometimes called Miracles or Wonders.

Six ounces of butter, twelve ounces of sugar, one pound twelve ounces of flour, six eggs, one nutmeg; fry in hot lard.

No 119. Fruit Cake.

Three pounds of flour, one of butter, one of sugar, one quart of molasses, six eggs, one pint of milk, three tea spoorfuls of pearlash, one tea cup of ginger, one of raising or currents, being to your taste,

No 120. To make Boughnuts.

One quart of milk, three eggs, one pound and a quarter of sugar, three quarters of butter, a little ginger, one tea cup of milk, let it die, then fry in hot lard.

State 1955 Burgh Cake.

The pounds light dough, one pound and

of bul one p pearls

Fo sugar tea s like.

> gill with

No

half one meg No

of b that dro No

> one pea spo

por

f brandy. aste.

ar, three e it thin.

re of butns, sixto. re dozen quart of e as you

ounds of e of but-

lled Mir-

unces of of flour. lard.

f butter, sses, six poonfuls ger, one ur taste.

gs, one ree quare tea cun t lard.

bund and

a half or in three quarters of a pound of butter, four eggs, cleves and cinnamon, one pound of raisins, one tea spoonful of pearlash dissolved in milk.

No 122. Good common Cake.

Four pounds of flour, one and a half of sugar, one of butter, two cups of milk, two tea spoonfuls of pearlash, spice as you like.

Biscuit. No 123.

A quart of milk, one pound of butter, gill of yeast, made sufficiently hard to rise with flour.

Cake. No 124

One pound of flour, one pound of sugar, half a pound of butter, half a pint of cream, one pound of raisins, five eggs, one nutmeg.

Muffins. No 125.

One quart of milk, four eggs, small cup of butter, some yeast, to be made stiffer than pound cake, bake it on a griddle in drops.

Soft Gingerbread. No 126.

Three eggs, three teacups of molasses, one teacup of butter, one teaspoonful of pearlash, one pound of flour, one largo spoonful of ginger.

No 127. Soft Gingerbread with Fruit.

One pound and a half of flour, half a pound of sugar, half a pound of butter, one pint of molasses, four eggs, one, tea con of milin pro tes spoons of passiesh, one outs on end a secure of cines and one the souped of suprapies

No 128. Sugar Gingerbread.

One pound of flour, one pound of sugar, six ounces of butter, four eggs, add pearlash and ginger, made hard and rolled out.

No 129. Hard Gingerbread.

One pound of butter, one of sugar, one pint of molasses, one tea cup of ginger, three teaspoons of pearlash, flour enough to make a stiff dough, spice to your taste.

No 130. Orange Gingerbread.

Two pounds and a quarter fine flour, a pound and three quarters molasses, twelve ounces of sugar, three ounces undried orange peel chopped fine, one ounce each of ginger and allspice, melt twelve ounces of butter, mix the whole together, lay it by for twelve hours, roll it out with as little flour as possible, cut it in pieces three inches with the back of a knife, rub them over with the yelk of an egg, beat with a tea cup of milk, when done wash them again with the egg.

No 131. Sponge Cake.

Ten eggs, the weight of them in sugar, the whites of five in flour, beat the yelks and sugar together, the whites of the other five eggs separately, do not add the flour until ready to bake, add essence of lemon and nutmeg.

No 1814. Composition Cake.

One patent and twelve ounces of flour, one pound and a half and twelve ounces of the point of milk, one tea spend

of per wine: No 1

On four of three

No 1 one white

tins,

poun white

N

and the v the l to a then

and No

gua gua mili sugar, pearld out.

ir, one ginger, ough to

our, a twelve ied oreach of ices of by for flour inches

ockers
Over
ea cup
n with

yelks other oflour lemon

flour, a half of poarless, two autmegs, one glass of wines

No 133, Whige, or Wigs.

One pound flour, four ounces of butter, four ounces of sugar, half a pint of milk, three eggs, tea cup of yeast.

No 134. Queon's Cake.

One pound flour, three fourths of butter, one of sugar, one of currants, two eggs, whites beaten separately and put in just as the cake goes into the oven; butter little tins, fill half full, sift on white sugar.

No 135. Another Queen's Cake.

One pound of flour, pound of sugar, pound of butter, eight eggs, beat separately whites and yelks, rose water, or essence of lemon.

N. B. Let it be observed and understood that all cake is better to beat yelks and whites of eggs separately, and adding the whites just before going into the oven; the butter and sugar to be worked together to a cream, before any addition is made to them.

No 136. Shrewsbury Cake.

Half a pound of butter, three fourths of sugar, one pound flour, four eggs, spice and wine.

No 137. Federal Cake.

Three pounds and a quarter of figur, one pound and three quarters of engar quarter of butter, six eggs, two super of entity, one pint of yeast, half a punt of the entity and spice.

No

Oi

of st

and

have

nice

and

of a

No

tea

it t

ap

sin

alle

pe

tw

art

8.

of

C

No 133. Jumbles.

One pound and a half of flour, one pound sugar, three quarters of a pound of butter, half an ounce of caraway seed, roll them in sugar.

No 139. Pound Oake.

One pound of flour, one of sugar, ten

No 140. Minute Cake.

Five tea cups of flour, three of sugar, two of butter, one of milk, two eggs, tea spoon of pearlash, fruit and spice.

No 141. Thanksgiving Cake.

Six pounds of flour, one pint of good yeast, made over night with warm milk, that it may rise by morning, add three pounds of sugar, half a pound of butter, six eggs, three pounds of currants or raisins, one ounce cingamon, two of cloves, gill of brandy, bake one hour and a half.

No 142. Pearlash Cake.

One pound and a quarter of flour, ten ounces sugar, six ounces butter, a gill of water, one teaspoonful of pearlash.

No 143. Cream Cake.

One pound of flour, three quarters of a pound of sugar, half a pound of butter, four eggs, one glass of wine, one of brandy, one aint the am.

No Mineral Cake.

A supply of flour, one pound and a house of super one of butter, half cup of cream, a lift a barlash, four eggs, one glass of

pound utter. them

r, ten

ougar, a, toa

good milk. three er, six isins. gill of

r, ten zill of

s of a , four randy,

a balt ream, ass of No 140. Pumpion Pie.

One quart of milk or cream, one pint of strained pumpion, six eggs, add ginger and sweeten to your taste. N. B. We have seen excellent pumpion pie made by nicely paring the sumpion before stewing, and straining it through a cullender in lieu of a sieve.

An Excellent Cake. No 146.

Two pounds of flour, one of butter, one tea cup of yeast with warm milk, set it to rise, then add two pounds of rente, one pound of sugar, one quarter of a pound of almonds, half pound stoned raisins chopped fine, one nutmeg, cinnamon, allspice, cloves and a peel of lemon chopped fine, a glass of wine, one of brandy, twelve eggs, yelks and whites beaten separately and thorougly, orange and citron, a quick bake.

Tunbridge Cake. No 147.

Rub six ounces of butter into one pound of flour, then mix six ounces of sugar, beat two eggs and make with the above into a suste, roll it very thin, and cut with the top of a tumbler, prick them and cover with caraway, and sift on sugar.

Route drop Cake. No 148.

Mix two pounds of flour, one of butter, one of sugar, one of currents, then det into a stiff paste with two eggs, rose water and brandy, drop them on tins floured ; a short time bakes them.

Glove Cake. Bo 149. see pounds of flour, one quality, she of sugar, three eggs, two spoonfuls cloves, mixed with molasses.

No

milk

little

swe

full.

but

afto

slo

No

rip

wh

of

wit

it (

the

rai ha

an

N

cr

ne

N

po

ro

N

No 150. Common Pancakes.

Make a light batter of eggs, flour and milk; fry in a small pan in hot dripping or lard, salt, nutmeg and ginger, may be added; or when eggs are scarce make the batter with flour, milk and pearlash.

These are most frequently eaten without any trimmings; but sugar grated on, or sweet, or lemon and sugar sauce may be

served with them.

No 151. Rice Pancakes.

Boil half a pound of rice to a jelly in a small quantity of water, when cold mix it with a pint of cream, four eggs, a little salt and nutmeg, stir in eight ounces of butter just warmed, and add as much flour as will make the batter thick enough; fry in as little lard or dripping as possible.

No 152. Fritters.

Make them of any of the batters directed for pancakes by dropping a small quantity into the pan, or to make the plainer set, put pared apples or lemons sliced, or currants into the batter, any sweetmeats or ripe fruit may be made into fritters.

No 158. Spanish Fritters.

biseuits into lengths as thick as thore, in what shape you please, soak one cream, nutmeg, sugar, pounded temon and one egg; when well soaked, a nice brown and served with butter cauce.

cloves.

our and ping or nay be ake the

vithout on, or nay be

elly in ld mix little cos of flour ; fry

rected antity sert. r curits or

k as soak inded sked. utter

Baked Custard. No 154.

Boil one pint of cream and a half pint of milk with mace, cinnamon, lemon peel, a little of each; when cold mix three eggs, sweeten, and fill your cups or paste nearly full.

N. B. Custard pies require a hotoven, but custards in cups are best when put in after the bread is drawn, and receive a slow baking.


No 155: To make Floating Islands.

Scald any sharp apples before they are ripe, pulp them through a sieve, beat the whites of two eggs with sugar, a spoonful of orange flower water, mix it by degrees with the pulp and beat all together, serve it on a raspberry cream, or you may colour the froth with beet root, raspberry, or currant jelly, and set it on a white cream, having given it the flavour of lemon, sugar and wine; or put the froth on a custard. Ice Cream. No 156.

Mix the juice of the fruits with as much sugar as will be wanted before you cream which should be of a middling rich ness.

Icing for Cakes. No 157.

For a large one, beat and sift half a pound of fine sugar with four spoonfuls of rose water, and the whites of two eggs beaton and strained, whisk it well, and will the cake is almost cold, dip a feather in the icing and cover the cake well; set it in the oven to harden, but do not let it stay long o neigh to get discoloured; set the cake in a dry H



amb, 9 al, 10, a turkey or and onion butter, 17 head and , 100, 101 otton and 🖁 83 cream, 28, 28, goose-, veal, 67, ollens , 83 make, 78,

No 158. Apple July.

Prepare twenty apples, boil them in a pint and a half of water, till quite tender, then strain the liquor through a colander to every pint put a pound of fine augar, add grated orange or lemon, then boil to a jelly.

No 159. Ruspberry Jam.

Rub fresh gathered raspberries through a sieve, to every pint of the pulp put one pound of loaf sugar broken small, put it into a preserving pan over a brisk fire, when it begins to boil skim it well, stir it twenty minutes, put it into small pots, cut white paper to the size of the top of the pot dip them in brandy, put them over the jam when cold, with double paper tied over the pot.

Strawberry jam is made the same way.

No 160. Quince Sweetmeats.

One pint of water, three quarters of a pound of sugar to one of quinces; put the ligar with the water, and clarify it with an eng, then put in your quinces and bout till tender, then take out your quinces, put them into pots, boil the syrup to a jelly, on a slow fire, try it occasionally with a spoon.

No 161. Heart Cakes.

One squad of fine sugar, one of butter, aight tige, one pound and a quarter of flour, two courses of currents, and half the shape water, to be baked in small the shape waters or one wis

No 16

ter, que greeab as lar, baked

No 16
Set
yeast,
flour:
it half
citron
pounce
out in
mixtu

gill of control of con

Vo No R

R

No 163 Queen's Drops.

One sound of sifted sugar, one of butter, quarter of a pound of currants, any agreeable spice, put drops on a tin about as large as a dollar, sift on sugar, to be baked quickly.

No 163. Danbury Cakes.

Set a sponge with two spoonfuls of good yeast, a gill of warm milk, and a pound of flour; when it is worked a little, mix with it half a pound of currants, half a pound of citron, cloves, cinnamon and other spices pounded fine, prepare paste by rolling it out in small rounds, lay on some of this mixture, cover it with paste, pinch it to gether and bake it.

No 164. Plain Buns.

Gour pounds of flour, one of sugar, a gill of good yeast, a pint of milk with enough of the flour to make it the thickness of cream, let it stand two hours to rise, then melt one pound of butter, stir it into the other ingredients to make it a soft paste, let it lie an hour, mould it into buns about as large as an egg, lay them in rows three inches apart on tins, set them to rise until their size is doubled, then bake them a good colour. By adding seed they are called seed buns, or plums, plum buns.

No 165. Derby, or Short Cakes.

Rub one pound of butter into two pounds sifted flour, put one pound of currents, pound of sugar, mix all together with part of milk, one egg, two tea spoon-

put it, fire, stir it s, cut; ne pot e jam

over-

in a

ender.

nder ; r. add

a jel-

rough

at one

way.

of a the th an till put jelly, ith a

iter, er of a fuls of pearlash, roll it out thin, but it in round cakes and bake them.

No 166. Jackson Jumbles.

One cup of butter, one of cream, three of sugar, tea spoonful of pearlash, two eggs, five cups of flour, to be dropped on a fin with a spoon to bake.

No 167. Cream Cake.

One pound of flour, three quarters to pound of sugar, half a pound of butter, four eggs, one glass of wine, one of brandy, half a pint of cream, bake.

No 168. Jumbles.

Half a pound of butter, half a pound of sugar, three quarters of a pound of flour, two eggs, rolled in sugar and nutmeg; to be dropped on tins to bake.

No 169. To make Crackers.

Take a piece of bread dough as large as a pint bowl; after it has risen, take one tea cup of butter and work in with flour as hard as you can make it, roll and cut it out and bake it in an oven not very hot; then take them out, cool, then put them in a pan and set back into the oven to dry over night.

No 170. To preserve Beets, Carrots, &c. Boil good brittle beets or carrots, cut and put them in good vinegar, and then partly dry them, make a sysup, pound for pound, and preserve them as other sweet.

No Mi. Apple Jelly.

Pare and beil your apples to a pulp.

No 1 St

ms chen the p

Partione one

No qua and

or v

of r cak

pou littl tee No

yea

) (0 (0 (1)

it in

three two opped

DE B utter. bran-

nd of flour, z; to

ge as ie tea ur as it out then a pan

right. , &c. , cut then d for

weet

pulp

No 172. Buckwheat Cakes.

Stir up your buckwheat about as thick as cream, put good yeast to it, let it rise, then add a little wheat flour, dissolve a litthe pearlash and stir it up, add salt, then it is ready to fry.

No 173. Rice Snow Balls.

Put half a pound of rice in a saucepan, boil it ten minutes, drain it on a sieve dry, pare six apples, divide the rice into six parts, spread it on six event cloths, put one apple in each, tie it up loose, boil it one hour, serve it with butter and sugar, or wine sauce.

No 174. Federal Pancake.

Take one quart of bolted rye flour, one quart of bolted Indian meal, mix it well, and stir it with a little salt into three pints of milk, to the proper consistency of pancakes; fry in lard, and serve up warm.

No 175. Tea Cakes.

One mund sugar, half pound butter, two poun our, three eggs, one gill yeas, a little amon and orange peel; bake fiftes.

Tea Biscuit. No 176.

Two pounds of flour, two spoonfuls of yeast in a little warm milk, mix them together adding one quarter of a pound meltd butter with milk, to make it into a stiff paste; bake in a quick oven, in the pape ou please.

No 177. Butter Miscuit. beliour in sponge; next merning add one pound butter melter, not hot, and thread into he much flour as will with another pint of warmed milk, be of sufficient consistency to make it soft—some melt the butter in the milk.

No 178. Soft Cakes in little pans.

One pound and a half of sugar, half a pound of butter rubbed into two pounds of flour, add one glass of wine, one of rose ther, eight eggs and half a nutmeg.

No 179. A butter Drop.

Four eggs, one pound of flour, a quarter of a pound of butter, one pound of sugar, two spoonfuls of rose water, a little mace, baked in tin pans.

No 180. To make Bread with grown flour.

Take eight quarts of flour, sixbunces of butter, one pint of the best of yeast, (this article must be good,) three tea spoonfuls of pearlash dissolved in half a pint of warm milk, add this to the yeast, and after working the butter into the flour, add the east, and work up the whole with milk tiff bread more so than of o er floure to over must be heat with light dry wood, but hotter than for other bread. This betted, particularly attended to, will demonstrate that good bread may be made with scorn flour.

it is supposed that they be pounded and sold from a supposed that they be pounded and and sold fine; from draid in an oven; eggs beared of the pand into a raging loans.

TIOBAL COOKERY.

No 161. American Citron.

Take the rind of a large watermolon, cut it in small pieces, allow lost sugar pound for pound, make a sirup of the sugar, boil two hours slowly, put into pots for rise.

No 182. For preserving Quinces.

Take a peck of quinces, pare them, take out the core with a sharp knife, if you wish to have them whole; boil parings and cores with two pounds of frost grapes, three quarts of water, boil the liquor as hour and a half, or till it is thick, strain it through a coarse hair sieve, add a pound and a quarter of sugar to every pound of quince, put the sugar into the sirup, scald and skim it till it is clear, put the quinces into the sirup, cut up two oranges and mix with the quinces, hang them over a gentle fire for five hours, then put them in a stone pot for use, set them in a cool dry place.

For preserving Quinces in loaf No 163.

sugar. Take a peck of quinces, put them into a kettle of cold water, hanging them ouer the fire, boil them till they are soft, then take them out with a fork when cold, pare the quarter or halve them if you like, their weight of loat sugar, but it metal kettle or saucesan with the standard skim it till it that it was a quinces, to the gerest the Kalleson Action of the Control of the Charleson of the Char

pots for use.

ded and ggs a to

nead

ther con-

the

lf a

s of

uarsu-

ittle

our. s of

this :

fuls arm

ork-

ast.

tiff

0-0-

but

Chis

de-

ade

na-

daor

For preserving Strawberries.

them through a cloth, add half a pint of water and two pounds of sugar, put it into a saucepan scald and skim it, take two pounds of strawberries with stems on, set your saucepan on a chafing dish, put as many strawberries into the dish as you can with the stem up without bruising them, let them boil for about ten minutes, then take sem out gently with a fork, and put them into a stone pot for use; when you have done the whole, turn the sirup into the pot, when hot; set them in a cool place for use.

Currants and Cherries may be done in the same way, by adding a little more sugar.

No 185. To keep white bullace, pears, plums, or damsons, &c. for tarts or pies.

Gather them when full grown, and just as they begin to turn, pick all the largest out, save about two thirds of the fruit; to the other third put as much water as you him will cover them, boil and skim them; the fruit is boiled very soft, strain it liquor put a psummer that it, as the kim

tr ambakim (1995) (1995)

ar your fruit that give the fruit of the first give the fruit of the f

half | water them up a

No

the l hour sauc

No

not into dry, then put corl

nec littl the

ove set No

giv tak the

ol.

N

RATERAL TOORERY

No 186. To make Marmalade

OZO

Wa-

o a

two .

set

l as

can

let

em

BVE.

tho

BCO.

in su-

18.

8.

USt4

186

to

ou

n;

ako .

Te two pounds of quinces put one and a half pounds of sugar and a pint of spring water; then put them over the fire, and boil them till they are tender; then take them up and bruise them; then put them into the liquor, let it boil three quarters of an hour, and then put it into your pots or saucers.

No 187. To preserve Gooseberries, Pam-

Gather them when dry, full grows, and not ripe; pick them one by one, put them into glass bottles, that are very clean and dry, and cork them close with new corks; then put a kettle of water on the fire, and put in the bottles with care; wet not the corks; but the water come up to the necks; make a gentle still they are a little codled and turn white; do not ake them up till cold, then pitch the corks all over, or wax them close and thick; then set them in a cold dry cellar.

No 188. To preserve Peaches.

Put your peaches, in boiling water just give them a scald, but don't let them ball, take them out and put them in cold water, then weem in a sieve, and put them in outhed bottles; to ball a sozice a quarter of a pound of bottles with brandy, and them bottles with brandy, and them close class.

No 160. To preserve Common one pound

and a talf of sugar, half a pint of fair water, melt some sugar in it; when it is melted, put in your other sugar and your cherries; then boil them softly till all the sugar be melted; then boil them fast, and akim them: take them off two or three times and shake them, and put them on again, and let them boil fast; and when they are of a good colour, and the sirup will stand, they are boiled enough.

No 190. To preserve Raspberries.

Choose raspberries that are not too ripe, and take the weight of them in sugar, wet your sugar with a little water, and put in your berries, and let them boil softly; take heed of breaking them; when they are clear, take them up, and boil the sirup till it be thick enough, then put them in again; and when the sirue cold put them up in glasse.

No 191. To preserve Currants.

Lake the weight of the currants in sugar, pick out the seeds; take to a pound of sugar, palling of water, let it melt; then put in your directs and let them do very leisurely, skim them and take them up, let the sirup boil; then put them on again; and what they are clear, and the sum thick energy, take them off: and sale cold, put them up in glasses.

No 192. To preserve Plums.

Take your plums before they alway tones in them, which you may know by parking a pin through them, then code them in making any waters till have are its green or grass.

the w tor, the to be them put the use.

No J

ries, suga earth then raisi are place quer

> ings core boil out qua threegg scu

they

No

Pul

JY.

O

rator, clted, rries; ar be akim

times again, y are stand,

ripe, wet ut in ; take y are p till gain;

up in

ugar, ugar, i put leiset the

thick are

ones ing a

rass.

peel and code them again; you must take the weight of them in sugar, a pint of water, then put them in, set them on the fire, to boil slowly till they be clear, skimming them often, and they will be very green; put them up in glasses and keep them for use.

No 193. Strawberry Preserve.

Take three pounds large fair strawberries, free from stems or halls, four pounds sugar, one pound raisins, place these in an earthern pot, first a sprinkling of sugar, then a laying of strawberries, another of raisins, and so alternately till the whole are placed in the pot, set it away in a cool place; if the weather should be warm, frequently sprinkle sugar spon them, by which they will be preserved fresh and good.

No 194. Apple Preserve.

Take half a peck of large russet streetings, otherwise a fair sweet apple, pars and core them; take two quarts of frost grapes, boil them in one pint water till soft, squeeze out the juice, add to this the juice of one quart currants well squeezed; to this add three pounds of sugar, also four whites of eggs and the shells, beat fine, scald and soum clean, then add one pint brandy, strain it has been applied one fresh orange cut fine; soil an hour event a moderate fire, a stone or earthen jar, set in a stone or earthen jar, set in

No. 18 Bamens Preserve.

of water, boil and southerload, then run

through sjelly bag, to which add one fresh orange cut fine, and half pint brandy; to this sirup put the damsons, let them do over a gentle fire fifteen minutes; put away for use.

Cherries and Grapes may be preserved

in the same way.

No 196. A new wethod of keeping apples fresh and good, through the winter and into summer.

Take a quantity of pippins, or other good winter apples: take them from the trees carefully when ripe, and before frost, make a hole through each one with a goose quill from stem to eye, fill this with sugar, lay in this position two weeks, till they are a little wilted, then put them in a tight cask, and keep them from freezing.

No 197. To preserve bush beans fresh

and good until winter.

Take half a bushel of beans, of a suitable size and age for eating green, string reak them, then put them into a cask, the sake them, then put them into a cask, the sake is said, then a layer of the said so alternately till the cask is full, then add a weak brine so as to cover them; take out for use, and freshen twenty four theore in water, often changing it; bold free hours in resh water.

No 198. To preserve Eucumbers.

Take large cucumbers by them in salt and water that will bear an the property and a small lump of alum; boil them a fav minutes, make a theretrup with sugar, and

on the mer fi

No 19

and ke

pick of put the tight water plums ter, has shown hour, bottle will a stopp to the

be ha

the b

Hatalk set i

and Diev

gar,

Greek to to do oaway

rved

aples and

ther the rost. 0088 gar, are

resh

ritaring ask. r of k is

ver nty it;

salt YS. and turn on them; stand two days, then make a lay them in a jar and turn it on them; put it into the kettle again, simmer five or ten minutes, set it by until the next day, then boil again, put it in glasses, and set away for use.

No 199. To preserve Parsley fresh and green, to garnish viands in the winter.

Put any quantity of green parsley into a strong pickle of salt and water toiling hot, and keep for use.

To keep damsons. No 200.

Take damsons when they are first ripe, pick them off carefully, wipe them clean, put them into snuff bottles, stop them up tight so that no air can et to them, nor water; put nothing into the bottles but plums; but put the bottles into cold water, hang them over the fire, let them leat slowly, let the water boil slowly for half an hour, when the water is cold take out the bottles, set the bottles in a cold place, they will keep twelve months if the bottles are stopped tight so as no air nor water can get to them. They will not keep long after the bottles are opened; the plums must be hard.

Currant Jelly.

No 201. Current Jelly.

Having stripped the currents from the stalks, put them in a stone jat, stop it close, set it in whettle of boiling water, half way the jur. Her it was half an hour, take it out and strain the jurce through a scarse hair sieve, to a pint of juic suits sound of the gar, set it over a quick E DIS

pan or bell metal skillet, keep stirring it all the time till the sugar be melted, when skim the scum off as fast as it rises. When the jelly is very clear and fine, pour it into earthen or china cups, when cold cut white papers just the bigness of the pot and lay on the jelly, dip those papers in brandy, then cover the top of the pot and prick it full of holes, set it in a dry place: you may put some into glasses for present use.

No 202. To preserve plums and cherries, six months or a year, retaining all that bloom and agreeable flavour, during the whole of that period, of which they are possessed when taken from the tree.

Take any quantity of plums or cherries a little before they are fully ripe with the stems on; take them directly from the tree, when perfectly dry, and with the greatest care, so that they are not in the least bruised—put them with great care into a large stone jug, which must be dry, fill it full, and immediately make it proof against air and water, then sink it in the bottom of a living spring of water, there let it remain for a year if you like, and when opened they will exhibit every beauty and cherm, both as to the appearance and taste, as then taken from the tree.

No 203. Peach Preserve.

Take half a peck of clingstone peaches, wipe them with a flannel cloth, put them into an earthern pot sufficient to contain them, fill it up with brandy, let them stand two ways covered them pour off the brandy,

to when the mether then mether the methe

serv No

yet d

pare in da ve es, l split very other to a let t glas dry

pou

when When it into white lay on then full of y put

rries.
that
g the
g are

cher-

with n the n the care dry, proof n the there when

and

aste.

thes, them ntain tand to which add half a pint of the same liquor and four pounds sugar; cut two oranges very fine, which add to the sirup, and when boiling hot pour over the peaches; the next day set them in a hot oven, but them stand half an hour, then set them away in a cool place. If the weather should be warm, the sirup must be scalded again in six or eight days, adding thereto another half pint of brandy and one pound sugar, pouring it boiling hot upon the peaches, then set them again in a cool place. This method of procedure will give them a more fresh and agreeable flavour than any mode yet discovered.

Pears taking out the meds, may be pre-

served in the same man.

No 204. To dry Peaches.

Take the fairest and ripest peaches, pare them into fair water; take their weight in double refined sugar; of one half make a very thin sirup; then put in your peaches, boiling them till they look clear, then split and stone them, boil them till they are very tender, lay them a draining, take the other half of the sugar, and boil it almost to a candy; then put in your peaches and let them lay all night, then lay them a glass and set them in a stove till they are dry; if they are sugared too much, wipe them with a wet cloth a little; let the first sirup be very thin, a quart of water to a pound of sugar.

No 205. For brewing Spruce Beer.

Take four ounces of hope, boil half an

hour, in one gallon water, strain it, then add sixteen gallons warm water, two gallons molasses, eight ounces essence spruce dissolved in one quart water, put it in a clean cask, shake it well together, add half pint emptins, let it stand and work one week, if very warm weather less time will do; when drawn off, add one spoonful molasses to each bottle.

No 206. To preserve Eggs from May

Take a piece of unstacked time as large as a pint bowl, slack it by degrees, when well elacked put ten quarts of water to it and add salt until your eggs will rise, then put them in with care that none get cracked, and lay a cloth the eggs that will keep them wet on the top.

No 207. To make Souse.

Boil your souse until it will come from the bone with ease, cut it in slices, lay it in a jar, pour on vinegar and the your pepper in a cloth and throw it in; it is then ready to fry when you wish, and will keep all winter.

No 208. To make Coffee.

A large spoonful of coffee for each person is sufficient when you make for as new as eight, if less, more. To make good coffee twenty minutes is sufficient to boil, and less will do; the yelk of an egg beat and stirred in before beiling water is twenty to it, will enrich the coffee; put in codfish sais as large as to clear it; let it stand five minutes after taking from the coals.

No 209

Boil the yelk make th No 210

Burn mence, it a goo vessel

No 211 In a large h try it fa let ther scraps lard an

enow,

No 21
Tak
worth
beat th
er and
your
themse
and bu
see a

Tak
can ge
a quar
scald
into je

your b

No 2

t, then
yo galspruce
it in a
dd half
k one
ne will
ful mo-

n May

arge as in well it and en put acked, il keep

e from
lay it
r peps then
l keep

h perfor as
make
lent to
in egg
ter is
put in
let it

m the

No 209. A good substitute for cream to put in Coffee.

Boil a pint of milk and let it cool, beat the yelks of three eggs and stir in, it will make the coffee much richer.

No 210. To burn Coffee.

Burn your coffee slowly when you commence, but let the burning increase, burn it a good brown, put it away in a close vessel for future use.

No 211. To try Lard.

In a pailful pot put a pint of water, a large handful of salt, put your lard in and try it fast until the water is boiled out, then let there be a slow and steady fire until the scraps are of a light brown, then strain the lard and set it away, it will be white as snow, and never hurt.

No 212. To keep clear of Bedbugs.

Take the white of four eggs, ten cents worth of quicksilver, put them into a bowl, beat them until a perfect froth, take a feather and dip in and apply it to every part of your bedstead where bugs ever conceal themselves, do this early in the spring, and but once a year, and you will never see a bedbug in your house. Never wet your bedsteads.

No 218. To make yeast cakes for yeast,

Take a quart of distiller's yeast if you can get it, if not the best you can get, add a quart of strong hop water, warm, but not scald your yeast; put as much Indian meal into it as you can conveniently mix, let it stand half an hour, make it into little flat

cakes and lay them on a clean board, semeraps o them in the sun and dry until perfectly dry a fami put them in a dry place. When you wish all kett to use yeast, take one cake and put it into horough a quert, of warm water and discove it, sill un over in flour and make it as thick as thickel, put cream, let it stand by a warm fire over then ta tright, it is then ready to make your breat proceed in the morning.

No 214. To keep Cheese in the winter.

Take a clean dry barrel put a little hay it, turn at the bottom and then a cheese and put and turn hay between each cheese and around it and merkeep it covered tight, and in the driest pare sure yo of the cellar, or in an upper room not sub. No. 219 ject to frost.

No 215. To preserve Butter.

Put your butter in stone jars, first sprin kle a little fine salt at the bottom, have it free from buttermilk then put a layer of butter as thick as you wish to cut a slice. and continue to sprinkle a little salt be tween each layer, this will enable you to cut it smooth and not have it adhere to the under layer, cover it tight.

No 216. To preserve Soapgrease.

Make your cask clean, when you throw in fresh rinds or any thing of the kind sprinkle on salt enough to preserve it, the same when you put down hog's inwards and be as careful to keep it tight as any other meat, and you will have no disagree straine able smell nor waste of grease by vermin.

No 217. To make Boiled Soap.

For a barred take thirty-five pounds of boiled

No 218

Twen

Lay coverin come n be wel course water e are in leech o sition t

vou are It will No 22

Upo has be half a it a fer a quar

ver the

st sprin-, have it layer of t a slice, salt beyou to

re to the

ou throw he kind e it, the inwards t as any isagree vermin.

pard, se craps or other grease that is made daily ectly dry in a family, put half the quantity into a five you wish sail kettle, a pailful of strong lie, boil it out it into horoughly with a moderate five or it will re it, sile run over then keep adding strong lie until as thic tall, put is a barrel and add weak lie.—
fire over then take the other half of the grease and our break proceed as before.
No 218. Cold Soap.

Twenty-five pounds of clear grease, heat winter. Twenty-five pounds of clear grown lie little hay it, turn it into the barrel, heat strong lie little hay it, turn in let it stand through the sumand put and turn in, let it stand through the sumind it and med. Strong lie and good grease will inriest pare sure you good soap, cold or hot.
not sub. No 219. To put up a Leech, say a large

tierce.

Lay sticks across the bottom, then a covering of straw, one pack of lime should come next, after which the ashes, these to be well beaten down several times in the course of filling up, pouring in a pail of water each time after pounding. are in no hurry for your lie, water your leech occasionally until it shows a disposition to run at the bottom, then stop until you are ready to commence making soap. It will make two barrels.

No 220. Barley Water.

Upon one ounce of pearl barley, after it has been well washed in cold water, pour half a pint of boiling water, and then boil it a few minutes; the water must then be strained off and thrown away; afterwards a quart of boiling water must be poured over the barley, and which should then be ands of boiled down to one pint and quarter, and

is clear and mucilaginous; and when mixed with an equal quantity of good milk and a small portion of sugar, is an excellent substitute for the mother's milk, then infants are, unfortunately, to be subght up by hand. Without milk, it is one of the best beverages for all acute diseases, and may have lemon juice, raspberry vinegar, apple tea, infusion of tamarinds, or any other acidulous substance that is agreeable to the palate of the patient, mixed with it. No 221.

Gruel.

This farinaceous nutriment may be made either with grits, oatmeal or Indian meal. When grits are used, three ounces of them, after being very well washed, should be put into two quarts of water and boiled very slowly, until the water be reduced to one half of the original quantity. During the boiling it should be stirred frequently; and, when finished, it should be strained through a hair sieve. For oatmeal gruel, three ounces of meal must be put into a basin, and bruised with the back of the spoon; small quantities of water being successively mixed with it, and each quantity poured off into another basin, before more be mixed: and this must be continued until about a quart of water be mixed with the catmeal. The remains of the catmeal should then be thrown away, and the wain which it was bruised is to be boiled for twenty minutes, stirring it the whole of the time. Sifted Indian meal may be used like oatmeal, only that it needs not

cooki does No 2

Ar muci powd amoc wate mixt it fo etand muci usefi a sic requ are who term thin. may

tle v
A
in the
adap
is le
or b
it is
who
tion
ther
with

inte

so much ceremony. Simply mixing and cooking for a few minutes over the fire does the business.

No 222 Prepared Arrow Root for sick-

Arrow root forms and excellent nutritive mucilage. Put two tea spoonfuls of the powder into a half pint basin; mix them smooth with a few tea spoonfuls of cold water, and then pour boiling water over the mixture while you continue to stir it, until it forms a kind of starchy looking substance. Sago and Tapioca form a similar mucilaginous substance, and are equally useful for children or as articles of diet for a sick person. As they are both hard, they require considerable boiling before they are completely dissolved. The person who makes a decoction of either must determine by trial if it be too thick or too thin. For a convalescent sick person they may be sweetened and seasoned with a little wine; for a child sweetened only.

Arrow root, thus prepared, may be used in the same manner as gruel. It is well adapted for the food of infants, because it is less liable to ferment than either gruel or barley water; and for the same reason, it is the best fluid nourishment for those who are afflicted with diseases of indigestion. As it is very insipid, it requires either milk, or wine, or acids, to be mixed with it whichever may suit the taste and state of habit of the person for whom it is intended. It forms an excellent pudding,

6

me made en mixnilk and xcellent hen inught up

es, and inegar, or any agreea-with it.

e made a meal, f them, buld be boiled aced to During

trained gruel, o a baof the

ig suclantity more ed unl with

atmeal e waboiled whole

wnoie <del>ay be</del> Is not prepared the rice, who title beyond the age of intalcy.

No 223. White Will Whee

To make this whey, put half soint of milk diluted with a cil of a source of a saucepan, which was to lace the fire uncovered. Was a because it then the milk boils, which im the milk to the frothing and rising to the milk to the teas of the pan pour unous at that instant, was glasses of white wine, and a tea spoonful of powdered sugar, which should previously be mixed with the wine. The curd will immediately form; and, after boiling. the mixture for few minutes, maybe separated from the whey, either by fetting it settle at the bottom, and then pouring off the whey stear from it, or by straining it through a fine sieve. White wine whey, when drank warm, promotes perspiration; but as it is a sumulant, in cannot be given in inflammatory complaints. When cold. it is a very agreeable beverage in low fevers, and in convalencence, when stimulants are admissible.

No 224. Balm, Mint, and ther Teas.

These are simple infusions, the strength of which can only be regulated by the taste. They are made by putting either the fresh or the dried plants into boiling water in a covered vessel, which should be placed near the fire for an hour. The young shoots both of balm and of mint are to be preferred, on account of their stronger aromatick qualities. These infusions may

or technique

boi of rese and To good spr ing

boi mir tak ter sea

boi

e

cau No

erall.

who

int of oto a e fire in the y the o the stant. noonl precurd oiling. e seping it ng off ng it whey. tion"; given cold.

eas.

w fe-

timu-

taste.
fresh
in a
laced
oung

to be er ar-'may other is the second and in other which diluents is which diluents becommons with the freely leaves a decid in allaying nausea and

Beef Tea,

Is too frequently prepared, by simply boiling a piece of beef in a given quantity of water; but by this method it generally resembles gravy soup more than beef tea, and is then unfit for the use of the sick. To make it properly, cut half a pound of good lean beef into very thin slices; spread the slices in a hollow dish, and having poured over them a pint and a half of boiling water, cover up the dish, and place it near the fire for half an hour, and then boil it over a quick fire for about eight minutes. The tea, after having the scum taken off, should stand for ten minutes, after which it is to be poured off clean, and seasoned with a little salt.

Beef tea thus made is a light and pleasant diluent, and very useful when the beward and stomach are in a weak and critate-tate. When used as food for infants, should always be prepared in this manner; and nothing answers better as a makfast, for those who are habitually in a morning, either from a reduntance of bile, intemporation or other causes.

No 226. Veal Tea,

Is peepared in the same manner as beef tea; and may be used under similar cirsumstances. 7. A Chicken Tea,

prepared by cutting, in small pieces, a chicken, from which the skin and fat have been removed; and then boiling the pieces, for twenty minutes, in a quart of water, with the addition of a little salt.—

The tea should be poured from the meat before it is quite cold. It is useful in the same cases as beef and venl tea.

No 228. Toast and Water,

May be made by pouring over toasted bread either a pint of cold or boiling water. In the latter mode it should be made some hours before it is wanted, that it may have time to become perfectly cool.

In some cases of extreme debility, isingglass is sometimes ordered to be taken in small quantities. An ounce, when dissolved in a pint of boiling water, forms, when cold, a light jelly, a tea spoonful of which may be mixed with tea, or milk and water.

A very pleasant beverage may, also, be made of orange juice and water, with the addition of the isinglass jelly.

No 229. To preserve Grapes and other delicate fruits.

Bunches of grapes may be preserved for some time in jars; but each bunch should be wrapped up in soft paper, and every layer of these bunches in the jar covered with well dried bran. The mouth of the jar should be covered with a bladder, or the lid be compared on with a cement composed of two parts of the curd of skimmed milk and one of lime. But the best

met the are Six end The the exa scis If g ed Feb may to c afte eart ers

> nesc clos roor be a No

are ble, doul doul of f supply attack

8

No

method of preserving grapes, is to the bunches on the branch to which the are attached, which should be cut about six inches from the bunch, and have both ends of it sealed with common sealingwax. These should then be hung across lines in the fruit-room, taking care, occasionally, to examine them, and clip out, with a pair of scissors, any berries that appear mouldy. If grapes that are not over-ripe be preserved in this manner, they will keep until February. Other and more delicate fruits may also be preserved by wiping them dry to clear away the moisture which they yield after gathering, and then placing them in carthern jars, and covering them with layers of dry sand of about an inch in thickness. Each jar should be well filled. closed with cement, and placed in the fruitroom or a cool place, but where it cannot be affected by frost.

No 230. Proper place for preserving Roots and Fruit.

The celler or room where roots and fruits are to be kept should be a define if possible, and not subject to freezing. Small double or treble sash windows, and a double door, prevent materially the ingress of frost from these place. A plentiful supply of shelves, and hooks overhead to attach lines are desirable. Shelves fixed up in common cellars will do.

No 231. To keep Opions and ther Bulbous roots.

Spread them thinly on the shelves of

asted wamade

t may

eces.

d fat

g the

art of

meat

n the

singen in issolwhen

vhich, vater.) o, be h the

other

ed for nould every vered f the r, or

ment kimNo 230. Potatoes should be and dry from the bottom of the weather moderates towards apring.

No 232. To preserve Cabbages, Lettuce, and other similar plants.

These plants may be preserved throughout the winter, in a state fit for use, if they be taken out of the ground with their main roots entire, in perfectly dry weather, at the end of the season, and partially immersed in dry sand. If these and the potatoes be not put into the fruit-cellar, which might be inconvenient, they should be kept in a close dry cellar, of a cold, but not freezing temperature. See No 230.

No 233. For preserving Fruit.

There are various methods of preserving fruit. Pears and apples, the most useful fruit in a family, are best preserved in gla-zed, cylindrical, earthen vessels, have enough to contain a gallon, and closely fitted with coveres. One kind of apple or of pear only should be put into the same jar, which should be labelled, to prevent the necessity of opening it to ascertain the kind of fruit it contains. Each apple or pear should be wiped dry, then rolled in soft spongy paper, and placed carefully in the jar, on which, when it is full, the cover should be cemented, by means of a coment composed of two parts of the curd of skimmed milk and one of lime. These jars may be kept either in the cellar or the

unti be t fore ced ultin

the ·B gath den ped cove SCCU WOO pose ced disa kept are they strin pear ham and shou carri carel rejec fruit

> kept No

whic

Ru

oughf they main er, at ly ime powhich e kept not

usefu]

ly fitor of e jar, it the n the

le or ed in lly in cover ment

jars r the

skim-

former is the preferable attrs thus preserved, will keep until word wary and March; but they should be trace from the jars about ten days before they are wanted for the table, and placed on the shelves of the fruit-room, and ultimately removed into a warmer room for

the last three days.

Baking apples, after they have been gathered a few days, and have, as the gardener would say, perspired, should be wiped and laid on a dry floor or shelf, and covered over with linen cloth, which secures them from amp and frost. woollen cloth will not answer the same purpose; and straw, which is commonly placed over them, gives them a musty and disagreeable taste. Baking pears may be kept in the same manner; but when they are of a large kind, with a strong stalk, they keep much better if they are tied to a string across the ceiling. Apples and pears for baking may be also preserved in hampers or baskets lined with thick paper and when this method is adopted, the fruit should not be allowed to perspire, but be carried directly from the tree, and packed, carefully avoiding all sorts of bruising, and rejecting every bruised fruit. One sort of fruit only should be put into each hamper, which should be labelled.

Apples are preserved in barrels, and kept in rooms where they will not freeze. No 234. To take prease spots out of clothes.

Rub on spirits turpentine, then take al-

cohol and rub with a sponge, it will leave the cloth unsoiled.

No 235. Drying and preserving Flowers and Plants.

Provide yourself with a few sheets of blotting paper, the number to be regulated by the juiciness of the plants; having stretched one half the paper on a table, arrange the parts of the flower or plant to be dried in the manner you think it will afterwards look the best; lay the other half of the paper over the flower or plant as harmlessly as possible; then, with a smoothingiron, well heated, you may easily extract all the moisture. Keep moving the paper as often as it becomes wet; continue the operation until no moisture comes. The advantage of this method is, that the flowers so prepared, retain the original colour. If you intend the specimen for a malange, moisten one side of the flower with a strong mucilage of gum, when it will readily adhere to paper. If you wish to preserve it still farther, wash the whole repeatedly with a solution of isinglass, preparatory to its receiving a wash of copal varnish. In this way the plant may be preserved in full colour to an indefinite period. Sea-weeds preserved in the same way, look exceedingly beautiful, as their variety is endless.

No 236. Preserving Potatoes.

Wash them cut them in pieces, steep them forty-eight hours in lime water, then forty eight hours in fresh water; dry them in an oven. One hundred parts of fresh

flo is lik ed gri

No

dr

tur bra qui the

stai od out a pi thro of w whi to t clea in th disa seve will very than will

wate

ill leave

Flow

sheets of egulated having able, arant to be ill afterr half of as harmoothingy extract ne paper inue the s. The the flowl colour.

nalange, a strong adily adeserve it peatedly

ratory to ish. In ed in full

a-weeds exceedendless.

ter, then dry them of fresh potatoes will give thirty so prepared and dried. In this state they may be kept for years, or ground at once into flour. This flour mixed with a third part of that of rye, is said to make an excellent bread. It is likewise proposed to moisten potatoes dried as above, with olive oil, and then to grind them, and use them as coffee.

No 237. Preservative against Insects and Blight.

A correspondent in a German Agricultural Journal, says, "bore a hole in the branch attacked, drop therein two drops of quicksilver, and at the end of two days, all the insects will be found dead."

No 238. Extracting Greases

If a silk or a cotton dress have been stained with grease, a very excellent method of removing the spots, without taking out the colour, is to grate raw potatoes to a pulp in clean water, and pass the highle through a coarse sieve, into another vessel of water; let the mixture stand till the fine white particles of the potatoes have fallen to the bottom; then pour the liquor off clear and bottle it for use. Dip a sponge in the liquor and apply it to the spot till it disappear; then wash it in clean water several times. Two middle sized potatoes will be enough for a pint of water. Be very careful not to wet there of a dress than is necessary, as some delicate colours will look slightly marked even with clean water.

No 239. Preparing Coffee.

In order to roast coffee properly, the uses of reasting must not be lest dight of, namely, to destroy the hornlike tenacity of the green bean, and to develope its fine scent. Too much heat would destroy the chemical elements which ought to be preserved, and would substitute in their place others which are entirely different in quality. That fine scent which pleases so greatly the admirer of good coffee, is succeeded, when the coffee is over-roasted, by a bitter taste and burnt smell, which is far from pleasant, and even disagreeable. If, on the other hand, the roasting process is under-done, and the heat to which the beans have been exposed, has not been sufficient, then the raw smell of the coffee remains, and of course diminishes the aroma, which requires a certain heat to develope it. There is of course a just medium to be observed. Well roasted coffee ought to have a pale chocolate colour equally spread over it, which is well known to those who are in the use of performing this operation; but it is never necessary to look at the roasted beans, the scent is sufficient; for whem the true aroma is deweloped, and fills the surrounding atmosphere with its delicious scent, then is the time to stop the roasting. After this period, the oil acquires a burnt flavour, a scent somewhat resembling that exhaled by smokers of tebacco is perceived, and instead of good roasted coffee, there is obtained a bad kind of charcoal.

if M ha a s us

up fin for the is ap in

fee on In sh

acter recession sandal

er pa

fic ne is

fin

rly, the light of, acity of its fine troy the be preeir place in qualases. so is sucsted, by h is far ble. If, cess is ich the een suloffee rethe aroto develmedium ee ought equally nown to forming cessary scent is a is dez atmosnais the this peavour. a exhaled ved, and re is ob-

Good raw coffee loses from sixteen to twenty per cent, of its weight by roasting; if it loses more it is certainly over-roasted. Many different modes are used, and each has its admirers; but there is in fact only a single rule to be observed, namely, to use the proper degree of heat, and keep it up at the same point until the roasting is finished. Whether the roasting is performed in close or open vessels; whether the coffee is left to cool in the roaster, or is turned out, or even laid between cloths, appears indifferent. If, indeed, the roasting is carried by accident too far, the coffee should be immediately spread out thin on the floor, to cool as soon as possible.— In all cases, when cold, the roasted coffee should be put interin-plate boxes, and kept from any moisture.

It being well known that the chemical action of solvents is hastened, in general by reducing the solvent to powder; it is a sary to grind the roasted coffee more or less fine, as it is intended to use the water less or more heated. To reduce coffee to too fine a powder, although it would require only slightly warm water to extract its soluble parts, yet it would be inconvenient in others espects, for the powder would pass through the strainers of the coffee pot, and by also remaining suspended in the water, would render the clearing of the drink difficult. At all events, roasted coffee should never be ground but the moment before it is used, as otherwise it loces much of its

fine scent.

It now remains only to say a few words respecting the making of the ground roasted coffee into drink—and here the grand points are, not to lose the fine aroma, and not to extract the bitter, acrid, resinous element of the coffee. To avoid both these inconveniences, it is necessary that the coffee drink should not be made with too much heat; as this would dissipate the aroma in vapours, and cause the water to dissolve the resin. The coffee, therefore, must not be boiled in the water, and still less is it proper to boil the grounds over again with fresh water, as is done by some persons. Coffee drink made from the grounds, when it is added to that made from fresh ground coffee, gives it indeed a fine deep colour, but the taste of the drink is very bad.

It is not even necessary to pour boiling or even warm water on the ground coffee; cold water, if sufficient time is allowed, many equally good coffee drink, for the elements to be extracted from the roasted coffee are extremely soluble in water.—But if the coffee drink is required to be prepared in haste, hot water must be used.

It is universally agreed on by the French amateurs of coffee, that coffee drink is never so good as when, after being made with cold water, or with hot water and cooled, it is heated over again, carefully avoiding a boiling heat. This heating over again is supposed to cause the various elements which produce the fine flavour of this drink, to unite more intimately; and this

the and ed A edg whim col and ed hes lan over

me

latt cole whi Wa No

COL

No

pro juic plet twe pro trou retu

> miz ed,

w words id roaste grand na, and nous elth these hat the with too the arvater to erefore. ind still ds over y some om the made indeed e drink

boiling coffee; lowed, for the coasted ater.—
to be used.
French is nev-

reach
is nevle with
cooled,
oiding
gain is
ements
of this
d this

may be the real fact. The excellency of the coffee sold at Paris is well known; and this is always made one day and heated over again the next day, when wanted. A further advantage attends this knowledge, of consequence to single persons who, in summer time, do not keep a fire in their chambers, that by merely pouring cold water on the ground coffee over night, and straining it in the morning, the strained liquor may while they are dressing, be heated sufficiently for drinking, over a lamp; and this gives coffee a superiority over tea for the breakfast of such persons: as tea requires the water to be boiling hot, in order to extract its virtues; and of course requires a fire to be lighted. No 240. Washing cottons and linen.

Never wash muslins, or any kind of white cotton goods, with linen; for the latter deposit or discharges a gum and colouring matter every time it is washed? which discolours and dyes the cotton.

Wash them by themselves.

No 241. New method of making Jelly.

Press the juice from the fruit; add the proper proportion of sugar, and stir the juice and sugar until the sugar is completely melted; put it into jars, and, in twenty-four hours, it will become of a proper consistence. By this means, the trouble of boiling is avoided, and the jelly retains more completely the flavour of the fruit. Care should be taken to stir the mixture until the sugar is completely meltied, and fine sugar should be used.

di

fir

of

ho

mi

W

die

N

wi

es

tal

Wr

the

are

me

clo N

me

sti

pre

the

the

we

the

tw

tal

ade

bla

No 242. Yest.

To ten pounds of flour add two gallons of boiling water; stir it well into a paste; let this mixture stand for seven hours, and then add about a quart of yest. In about six or eight hours this mixture, if kept in a warm place, ferments, and produces as much yest as will bake an hundred and twenty quartern loaves.

No 243. A good bread.

A mixture of two parts flour, and one potatoe, makes an agreeable bread, which cannot be distinguished from wheaten bread. It is said that not less than three hundred tens of potatoes are consumed for this purpose in London every week.

No 244. Cottage Beer.

Take a peck of good sweet wheat bran, and put it into ten gallous of water with three handfuls of good hops. Boil the whole together in an iron, brass, or copper the bran and hops sink to the Then strain it through a hair bottom. sieve or a thin sheet, into a cooler, and when it is about lukewarm, add two quarts of molasses. As soon as the molasses is inelted; pour the whole into a nine or ten gallon cask, with two table speenfuls of yest. When the fermentation has subsided, bung up the cask, and in four days it will be fit for use.

No 245.

245. Foul air in Wells. The following simple, but certain proservative, is recommended to all persons wito follow subterraneous occupations. When a well, vault or drain has been ongallons
a paste;
urs, and
In about
kept in
luces as
red and

and one , which wheaten in three med for k

at bran, er with boil the copper k to the n hair er, and o quarts asses is ten galof yest.

in preersons ons.—

ll be fit

closed a considerable time, in order to disperse and rectify the suffocating air, at first opening throw down six or more pails of water, and after waiting a quarter of an hour, any one may venture down; the like method should be observed in sinking new wells, especially if the works have been discontinued any length of time.

No 246. To wash printed Calicoes.

Use as little soap as possible, and not with hot water; put in a little pot-ashes, lie or pearlash, and gently swill them, taking care not to rub the cloth too much; wring it out in cold water, and dry it in the open air. By this means many colours are improved—all indeed but such as are mere water colours, and of this kind good cloths are seldom printed.

No 247. To prevent Moths.

In the month of April beat your for garments well with a small cane or elastick stick, then lap them up in linen without pressing the fur too hard, and put between the folds some camphor in small lumps; then put your fors in this state in boxes well closed.

When the furs are wanted for use, beat them well as before, and expose them for twenty-four hours to the air, which will take away the smell of the campher.

take away the smell of the camphor.

If the fur has long hair, as bear or fox, add to the camphor an equal quantity of black pepper in powder.

No 248. To prevent disagreeable smells in sinks, &c.

There is generally a close conductor at-

tached to the spout of a sink. In this conductor let a well fitted trap door, or damper, made of tin, sheet iron or wood be inserted, having the arbours or bearings so far on one side of the centre as to cause it to shut of itself after letting the liquid pass through. Checks should be placed under the heart and of the trap so as to keep it horizonal to the pitch of the conductor when in a quiescent state. Any common house joiner or similar mechanick would sufficiently understand from this description how to put one in.

No 249. To make Sticking Paste.

Every good housewife should know how to make paste, but few do, however. Take wheat or rye flour and stir into cold water until of the thickness of cream, heat it and stir up from the bottom until the whole creamlike appearance has dispersed when it is ready for use.

N. B. To make a very small quantity for some trifling purpose, you have only to mix as above in a spoon and hold it over the blaze of a lamp or candle, and by stirring, it almost instantly becomes good paste.

No 250. To transplant trees.

Let the trees be taken up with as little injury to the roots, and retaining as much of the earth as possible. Saw off the main trunk at such height as you please, also all the limbs, some close to the trunk, others three or four inches from it. Cover where sawed off with tallow, tar and rosin, melt-

ed this out

tha mu feet soil othe con eno wis roo sitio arou with foul with hand dow perp exca adja

bette large No

ure

come try in remo this conor dampod be inurings so
cause it
uid pass
ed under
o keep it
tor when
n house
ld sufficription

ow how Take d water it and whole d when

tity for only to it over by stirgood

s little much e main dlso all others where melted and partly cold. Do not be afraid of this operation; the top will again grow out, in handsome shape too, as soon as the roots will bear one.

In setting out the tree, if any thing more than a mere shrub, let a circular hole as much as four feet across and one and a half feet deep be dug, throwing the turf and top soil in one place and the hardpan in another; throw into the centre a little mound composed of the turf and top soil until high enough to bring your tree up to where you wish it, let it be held apright whilst the roots are carefully laid in their natural position and more of the top soil dashed in around with a shovel. Finish filling up with your hardpan dirt mixed with old foul grass or straw from horse manure with the manure partly shaken out beforehand. After having nearly filled up, tread down the earth observing to keep the tree perpendicular. The earth thrown into this excavation operates as a sponge upon the adjacent ground, drawing sufficient moisture let the snmmer be ever so dry.

N. B. All shrubberry thrives infinitely better by having the excavation made very large.

No 251. To clean and renew the appearance of painted wood work.

Dissolve pearlash in water until it becomes slippery; with a sponge or cloth try it on the paint to see if it pretty readily removes fly specks &c. if you judge it too weak add more pearlash till right. Then with water freely wash your paint, but

immediately, say in three or four minutes, follow with water, wiping dry as you can, and end the process by rubbing the parts entirely dry with a dry woollen cloth.

N. B. Be careful not to scatter the pearlash water where it will lay any considerable length of time for it will dissolve or

cut through the paint to the wood.

No 252. To kill grass that springs up in seams of flagging or gravel walks.

Meat brine, or strong salt and water, poured into the seams of flagging or sprinkled freely on gravel walks, for a few times, with three or four days' interval, will completely kill the roots of grass or weeds.—Some people employ a man for a whole day, say twice in the summer to cut out with a case knife, what brine would destroy with a fiftieth part of the trouble.

No 253. To make a whitewash that will preserve its whiteness and not rub off.

Bruise or scrape raw potatoes and wash the same until you have procured potatoe starch enough for your purpose, (or take common starch,) make it up as common starch for starching clothes and add it to whiting and water made of the right consistence for whitewash, and mix the whole well together. Let the water be a little warm that the starch may more readily mix with the wash.

No 254. The only sure way to stop the blaze of a female's dress when accidentally caught on fire.

If children or adults, let them prostrate

the clot con sme ter, as a acc the sure

skil in a stai the acce

appe

No

obst to to part over peat No

in co your folds the s

leab

you can, the parts loth. catter the v considssolve or

minutes.

ngs up in

d water, or sprinkew times, will comweeds. a whole cut out ould deuble.

that will ub off.

nd wash
potatoe
(or take
common
dd it to
the cone whole
a little

readily

idental-

rostrate

themselves on the floor as soon as the clothes are discovered to be on fire and commence rolling in such a manner as to smother the flames, and let blankets, water, or any thing else at hand, be applied as soon as assistance comes. Many futal accidents might be prevented by observing the above. To stand upright or run is sure destruction.

No 255. To remove spots or stains from linen or cotton.

Put a small quantity of brimstone into a skillet or some such iron vessel and drop in a live coal of fire; having first wet the stained spot with water, lay the cloth over the vessel so as to let the fumes have tull access to the stained spot; it will soon disappear or become loose so as to washout.

N. B. As iron rust spots are pretty obstinate the better way to serve these, is to take, say one part muriatick acid, three parts water, wet the spot and lay the same over a teapot containing boiling water; repeat the operation if necessary.

No 256. To remove glass stopples when fast,

Take a cloth dipped in warm water, (if in cold weather see that the frost is out of your bottle,) wrap around the neck several folds and let it stand a short time, trying the stopple occasionally until it comes out No 257. To prevent wooden ware from

cracking.
After washing wooden bowls, trays &c.
lead them up against something in the pan-

try, or any where in the shade to dry, and they seldom crack. The fire or sun inevitably ruins them.

No 258. To sweeten musty tubs or casks.

After scalding and otherwise washing the cask clean, capsize it over a portable furnace or kettle, containing charcoal newly set on fire, and let it stand eight or ten minutes, or until partially dried. Let the cask be raised a little so as not to smother the fire. If several casks are to be rectified, throw some small the of coal on to the furnace each time.

No 259. To preserve Fersnips, Carrots, and Beets all the winter.

A little before the frost sets in, draw your beets or parsnips out of the ground, and lay them in the house, burying their roots in sand to the neck of the plant, and ranging them one by another in a shelving position; then another bed of sand, and another of beets, and continue this order to the last, By pursuing this method, they will keep very fresh. When they are wanted for use, draw them as they stand, not out of the middle or sides.

No 260. To take mildew out of linen.

Take spap, and rub it well: then scrape some fine chalk, and rub that also in the linen; lay it on the grass; as it dries, wet it a little, and it will come out at twice doing.

ous suckers from shrubs.

Many flowering shrubs put out strong

ring whi mot for show stro

No L page what whice obtains

belo

com

66

unslated the swill rethat countries the latere

ly so

least.
It v
a qua
ry qui
propo
enoug
ticula

No 2 Eggs dry, and sun inev-

washing portable coal newthe or ten

Carrots,

smother

be recti-

in, draw ground, ing their ant, and shelving, and anorder to od, they hey are y stand,

nen.
h scrape
h in the
lies, wet
ht twice

uperflu-

strong

suckers from the root, such as lilacks, syrings, and some of the kinds of roses, which take greatly from the strength of the mother plant; and which, if not wanted for the purpose of planting the next season, should be twisted off, or otherwise destroyed.

No 262. Eggs, to keep.

Lest some may think the receipt No 206 page 60, not particular enough we give what may be considered the father of it, which a Mr. Jayne, of Sheffield, England, obtained a patent for in 1791. His receipt is on a large scale to be sure, but a rule below it, to reduce in the same ratio, accommodates it to family use.

"Put into a tub or vessel one bushel of unslacked lime, thirty-two ounces of salt, eight ounces of cream of tartar, and mix the same together with as much water as will reduce the composition, or mixture, to that consistence, that it will cause an egg put into it to swim with its top just above the liquid: then put, and keep the eggs therein, which will preserve them perfectly sound for the space of two years at the least."


It will be seen that one ounce of salt, and a quarter ounce of cream of tartar, to every quart of lime before slackened, are the proportions. The quantity of water is well enough described above. For more particulars see No 206.

No 263. Another manner of preserving Eggs perfectly fresh, for twelve months.

An easy way of preserving ages is to





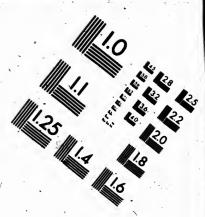






## Association for Information and Image Management

1100 Wayne Avenue, Suite 1100 Silver Spring, Maryland 20910 301/587-8202




Centimeter

1 2 3 4 5 6 7 8 9 10 11 12 13 14 15 mm

Inches

MANUFACTURED TO AIIM STANDARDS
BY APPLIED IMAGE, INC.



rub the outside of the shell as soon as gathered from the nest, with a little butter, or any other grease that is not fetid. By filling up the pores of the shell, the evaporation of the liquid part of the egg is prevented; and either by that means, or by excluding the external air, the milkiness which most people are fond of in new-laid eggs, will be preserved for months, as perfect as when the egg was taken from the nest.

No. 264. To wash Woollen so as not to shrink or full.

Never rub soap on to woollen, but previously make your suds, wash, throw them into another tub and pour on clean hot water, and let them lie until cool enough to wring out.

No 265. Yests.

Many people are not aware of the difference between brewer's and other yests, such as distiller's. A wedding day was set; to make a wedding cake the cookery book said, "take one pint of yest," when unluckily brewer's was used; the cake was spoiled and the wedding postponed.

Half a teacupful of brewer's yest is as much in effect as a pint or even a quart of distiller's. For the manner of using both see No 103. Distiller's yest is always meant if not contradicted.

No 266. To expel nameless intruders from children's heads.

Steep larkspur seed in water, rub the li-

is anyour No W

hand in fi you Aral thin stard hot

ing, and Do long

moi

the

No

be e trace feath ing subs inod No

and orns rag

the 1

soon as the butter, etid. By the evapgg is prens. or by milkiness new-laid s, as per-

as not to

from the

but prerow them n hot wanough to

he differer yests, day was cookery t," when cake was d.

est is as quart of ing both a always

ntruders

ub the li-

the business of destruction is done. This is an effectual remedy. Does it not make your head itch?

No 267. To wash white Marino Shawls.

Wash the shawl in fair suds made before hand; rub no soap on to the shawl, rinse in fair warm water, with two changes if you please; then take a solution of gum Arabick and add to warm water till you think it will produce a little stiffness like starch when dry. Press with a moderately hot iron, before quite dry, laying a clean cotton or linen cloth between the iron and the shawl.

No 268. To manage Feather Beds.

As often as a bed is thought to need airing, lay it exposed to the out door air, high and dry from the ground, and in the shade. Do not lay out until the sun has been up long enough to drive away the morning moisture, and take in before evening.

It is an erroneous notion that beds should be exposed to the sun. The warmth extracts the oily matter in the quill end of the feathers and makes them rancid. By being always aired in the shade, this oily substance in time becomes concrete and inodorous.

No 269. To clean Brass.

Take a rag wet with spirits turpentine, and dabble in rotten stone and rub your ornaments; after which finish with a dry rag and rotten stone.

No 270. To preserve furs from Moths. Sprinkle in Scotch snuff plentifully to

the roots of the furs, tie in a pillow case

and hang up or lay away where they will not be likely to have other things thrown on them. When wanted, let them lie one day in the sun, whipping them first, and they are ready for use.

No 271. Dried Beef.

Beef is always corned and dried in the course of the winter months; the method of pickling which, has already been spoken of in No's 1, 2, 3, and the caution under No 4. Before fly time in the spring, make flannel bags into which put and tie up closely your dried beef and hang up in a dry cool place.

No 272. To keep Hams in the summer.

There are various methods, but the most sure is, before fly time, to roll each print a cloth or wrap faithfully in swingle tow, and lay down in a barrel packed in charcoal some broken, so as to pack close, or common house ashes. Let them be completely covered and enclosed on all sides, to guard against the ingress of flies, and you have nothing else to fear.

There is another way which we have known to succeed for several years in succession, and the philosophy of the process is good: Before fly time in the spring make a bag for each ham out of good thick factory cloth, dip it in strong salt and water and dry, alternately, for three or four times, when put in your hams, tie up close, and hang up in a dry cool place. The cloth becomes saturated with salt, which on drying, chrystalizes, and forms an impervious barrier to flies and is quite air tight.

No

ploy pies mad will pose and quar dien milk suet

in a in, want put t

half

quan erablery be pose whole tions well conor sider

throw with gives gs thrown em lie one first, and

ied in the he method en spoken tion under spring, out and tie ang up in

the most children in charck close, them be ed on all

we have rs in sucs process to spring ood thick and water our times, ose, and 'he cloth h on drypervious th.

No 213. Observations on Paddings and Pics.

The quality of the verious articles employed in the composition of puddings and pies varies so much, that two puddings, made exactly according to the same receipt, will be so different one would hardly suppose they were made by the same person, and certainly not with precisely the same quantities of the (appearently) same ingredients. Flour fresh ground, pure new milk, fresh laid eggs; fresh butter, fresh suct, &c. will make a very different composition, than when kept till each article is half spoiled.

Plum puddings, when boiled, if hung up in a cool place in the cloth they are boiled in, will keep good some months; when wanted, take them out of the cloth, and put them into a clean cloth, and as soon as

warmed through, they are ready.

MEM—In composing these receipts, the quantities of eggs, butter, &c. are considerably less than are ordered in other cookery books; but quite sufficient for the purpose of making the puddings light and wholesome;—we have diminished the expense, without impoverishing the preparations; and the rational epicure will be as well pleased with them as the rational economist.

Milk, in its genuine state, varies considerably in the quantity of cream it will throw up, depending on the material with which the cow is fed. The cow that gives the most milk does not always pro-

duce the most cream, which varies fifteen

or twenty per cent.

Break eggs one by one into a basin, and not all into a bowl together; because then if you meet with a bad one, that will spoil all the rest: strain them through a sieve to take out the treddles.

Flour varies in quality as much as any

thing.

Butter also varies much in quality. Salt butter may be washed from the salt and then it will make very good pastry.

· Lard varies extremely from the time if is kept &c. When you purchase it, ascer-

tain that it he sweet and good.

Beef is the best, then mutton Suet. and veal; when this is used in very ha weather, while you chop it, dredge or sprinkle it lightly with a little flour.

Beef-marrow is excellent for most of the

purposes for which suet is employed.

Drippings, especially from beef, when very clean and nice, are frequently used for every-day crusts and pies, and for such purposes are a satisfactory substitute for butter, lard, &c.

Currents, previous to putting them into the pudding, should be swelled or plump ed: this is done by pouring some boiling water upon them; wash them well, and lay them on a sieve or cloth before the fire pick them clean from the stones;—this no inly makes them look better, but cleansed them from all dirt.

Reisins, figs, dried cherries, candified or ange and lemonpeel, citron, and preserve

of a curr to be the and by th B

and. mix main gred

If: hair

fectu B

if bo ked. Be

in the all th conta burns

Be ding wash greas water t, di

If the pr them sauce so mu

and d

in the Wh ries fifteen

basin, and cause then at will spoil gh a sieve

uch as any

quality .in the salt, pastry. the time it

se it, ascer-

nen muttor n very hot dredge or lour.

most of the layed.

peef, when ently used nd for such stitute for

them into or plump me boiling well, and ore the fire ;—this no

d preserve

ut cleanses

of all kinds, fresh fruits, gooseberries, currents, plums, damsons, &c. are added to batter and suct puddings, or enclosed in the crust intended for apple dumplings and make all the various puddings called by those names. J

Batter puddings must be quite smooth and free from lumps; to ensure this, first mix the flour with a little milk, add the remainder by degrees and then the other in-

gredients.

If it is a plain pudding, put it through a hair sieve; this will take out all lumps effectually.

Batter puddings should be tied up tight; if boiled in a mould, butter it first; if ba-

ked, also butter the pan.

Be sure the water boils before you put in the pudding, and keep it steadily boiling all the time; if your pot or vessel sets in contact with the coals the pudding often burns.

Be scrupulously careful that your pudding cloth is perfectly sweet and clean; wash it without any soap, inless very greasy; then rinse it thorougly in clean water after. Immediately before you use it, dip it in boiling water; squeeze it dry, and dredge it with flour.

If your fire is very fierce, mind and stir the puddings every now and then to keep them from sticking to the bottom of the saucepan; if in a mould, this care is hou andified or so much required, but keep plenty of water

in the saucepan.

When puddings are boiled in a cloth, it

should be just dipped in a son in of cold water, before you until the pudding cloth, as that will prevent in from sticking; but when boiled in a mould, if it is well buttered, they will turn out without. Custard or bread puddings require to stand five minutes before they are turned out. They should always be boiled in a mould or cups.

Keep your paste board, rolling pin, cutters, and tins very clean: the least dust on the tins and cutters, or the least hard paste on the rolling pin, will spoil the whole of

your labour.

Things used for pastry or cakes should not be used for any other purpose; be very careful that your flour is dried at the fire before you use it, for puff pastes or cakes;

if dam, it will make them heavy.

In using butter for puff paste, you should take the greatest care to previously work it well on the paste board or slab, to get out all the water and buttermilk, which very often remains in; when you have worked it well with a clean knife, dab it over with a soft cloth, and it is then ready to lay on your paste; do not make your paste out stiff before you put in your but-

For these who do not understand making puff pasts, it is by far the best way to work the butter in at two separate times, divide the balf, and break the balf in little bits, the bover your pasts all over: dredge it lightly with flour, then fold it over each side and ends, roll it out quite thin, and then put in the rest of the butter, fold it,

rol Par coc suc Pu

ma thr over will ing

noi po No

or one of of flag Bo

ver er. of

a fl

col

pre

n of cold
ng cloth,
ing; but
ill butterustard or
five min-

l or cups.
pin, cutof dust on
ard paste
whole of

s should be very t the fire or cakes;

sly work sly work o, to get k, which you have e, dab it en ready ike your

i making
to work
the work
the bits,
redge it
er each
hin, and
fold it,

and roll in the least to roll puff partition you. The best made paste, it not properly baked, will not do the cook any credit.

Those who use iron ovens do not always succeed in baking pull paste, fruit pies, &c. Puff paste is often spoiled by baking it that fruit pies, in an iron oven. This may be easily avoided, by putting two on three bricks that are quite even into the oven before it is first set to get bot. This will not only prevent the sirup from boiling out of the pies, but also prevent a very disagreease smell in the kitchen and house, and almost answers the same purpose as a brick oven.

No 274. An excellent Ketchup which will keep good more than twenty years.

Take to gallons of stale strong beer. or ale, the stronger and staler the better : one pound of anchovies, cleansed from the intestines and washed, half an ounce each of cloves and mace, one quarter oz. of pepper, six large roots of ginger, one pound of eschalots, and two quart morecot flap mushrooms, well rubbe Boil these ingredients over for one hour; then strain ough a flattel bag, and cold, when it must be very close with cork and er. One spoonful of this ketchup of melted butter, gives an admirable and colour, as a fish sauce, and is by a preferred to the best Indian son

No 275. To die

T a deep

ic

th

in

W

to

ar

ar

or

N

ke

Take one pound of logwood chipped fine or sounded, boil it in sufficient quantity of water until the whole colouring matter is extracted; then take about one half gallon of this liquor, and dissolve in it one ounce of verdigrie and about the like quantity of lum; boil your yarn meantime in the logic wood water for one hour, stirring it well and beeping it loose.

Take out your yarn, and mix the half gallon containing the verdigris and alum with the other, then put your part into the mixture and boil it four hours, attirring it, and keeping it loose all the time, and taking it out once every hour, to give it air, after which dry it, then boil it in soap and

water, and it is done.

The above preparation will die six pounds of cotton yarn an elegant deep blue. After which put as much yarn into the same liquor and boil it for three hours, stirring it as before, and you will have a good pale blue, or if you wish for an elegant the liquor and the liquor and the liquor and liquor and liquor are liquor and liquor and liquor and liquor and liquor are liquor and liquo

ril and it is a cheap above mentioned

Beef.

remain so five or six hours, turning it at many times in the pan or tray where

a deep

ped fine antity of atter is after is gallon ounce intity of the log-

he half
d alum
nto the
ring it,
id takit air,
ap and

p blue.

nto the
hours,
nave a
n eleliquor

sfactocheap tioned

beef.
r, and
rolog
where

it is placed by the life it well with common was described by it remain a forwight, only turning it were a day. At the end of that time, robot up very tightly in a charse cloth, set it is a cheese or other press, for a day and a night, and hang it to dry in the smoke of a shimney where a wood fire is kept. It should be boiled in cloth; and when cold, is to be cut off in thin slices for use.

No 277. A cheap and excellent Custard.

Boil in a quart of milk, a little lemon peel, a small stick of cinnamon, and a couple of peach leaves, sweeten it with a few lumps of sugar, and rubbing down smoothly two table-spoonfuls of rice flour in a small basin of cold milk, mix it with the beaten yelk of a single egg, then take a basin of the boiling milk, and well mixing it with the contents of the other basin, pour the whole into the remainder of the boiling milk, and keep stirring it all one way, till it begins to thicken, and is about to boil: it must then instantly be taken off and put into a pan, stirred while cogether, and it may be served up aith in a dish, or in custard-cupe. or cold.

No 278. Curious de la keeping Aprioots, Perfecte all the year.

Beat well up together of honey and spring water; point an an earthen vessel, put in the fruits at ly gathered and cover them up quite

When any of the walf is it in cold water, and it is mediate

No 279. Art of Prince or staining leath, er Gloves, to resimble the beautiful York

Tan, Limerick dye, &c.

These different hues of yellow brown, or tan colour, are readily given to leather gloves by the following simple process. Steep saffron in boiling hot soft water for about feelve hours; then, having slightly sewed the tops of the loves, to prevent the die from staining the insides, wet them over with a sponge or soft both, dipped into the liquid. The quantity of saffron as well as of water, will of course depend on how much die may be wanted; and their relative proportions, on the depth of colour required. A common tea cup will contain a sufficient quantity for a single pair of gloves.

No 280. Cheap and excellent Blue for

Ceilings, &c.

Boil slowly, for three hours a pound of blue vitriol, and half a pound of the best whiting bout three quarts of water; ly while boiling, and also on stir be fire. When it has stood tak off the blue liquor;colour with good size, plasterer's brush in the whitewash, either for

Ready mode of mending cracks on, Proces and from Ovens ben a crack is discovered in a stove,

thro the s a mo WOO to a over certa hot.

H and e the h and c occa ation crear

No S

No ?

Mi with Shak befor of us hold i dippe are af ter. tooth gums

Bo in pu pints,

No 2

ut, wash amodiato

ing leath, ful York

brown,
o leather
ocess.
vater for
slightly
prevent
yet them
dipped

saffrog depend d; and depth of up will a singlo

lue for

ound of the best water; also on s stood uor; d size, in the ler for

cracks ms. Blove, through where the or smoke penetrates, the aperture way be completely closed in a moment with a composition consisting of wood ashes and common wit, made up into a paste with a little water, and plastered over the crack. The good effect is equally certain, whether the stove, &c. be cold or hot.

No 282. Dairy secret for increasing the quantity of Cream.

Have ready two pans in boiling water; and on the new milk's coming, take out the hot pans, put the milk into one of them, and cover it over with the other. This will occasion, in the usual time, a great augmentation of the thickness and quantity of the cream.

No 283. Tincture for the Teeth and Gums.

Mix six ounces of the Peruvian bark with half an ounce of sal ammoniac.— Shake them well a few minutes every time before the tincture is used. The method of using it is, to take a tea spoonful and hold it near the teeth; then with a finger dipped in it rub the teeth and game, which are afterwards to be washed with ware water. This tincture not only alleve the toothache, but preserves both the teeth and gams, and makes them adhere to each other. No 284. An admirable because

An admirable beverage of weak Constitution.

Boil as much pearl, or Scotch bard, in pure water, as will make about three pints, then straining it off, and, having in

Arabiek in a little water, was them, and just boil the whole up together. The barley water need at be thick, as the gum will give it sufficient consistence. It must be used milk warm, and substituted as a common drink in place of beer, &c. at meals.

No 285. French method of purifying rancid or tainted Butter.

Let the butter be melted and scummed as for clarifying, then put into it a piece of bread well toasted all over. In a minute or two the butter will lose its offensive taste and smell, but the bread will become perfectly fetid.

No 286. Permanent Red Ink for marking Linen.

Take half an ounce of vermillion, and a drachm of salt of steel, or copperas, let them be finely levigated with linseed oil, to the degree of limpidity required for the occasion. This ink, it is said, will perfectly resist the effects of acids, as well as of all atkaline lies. It may be made of other colours, by substituting the proper articles instead. Cermillion, and may be used with either the latter case it will be necessary to thin it still more than it can be done by oil, by the addition of spirits of turpentine, to enable it to flow.

Mode of childring Straw for Bonnets.

In 1806 to new method of whitening

pre ing.

put plac fire. qua er, kee bec The 28 mea mix mas ball age ther No

> whi oran egg ples and

N

No.

look

for in t

hem, and The bar.

the gum
It must
sted as a
at meals.

curifying scummed piece of a minute

or mark-

offensive

become

on, and a let them l, to the let cocaperfectly as of all of other articles sed with n a pen, ecessary done by pentine.

raw for

hitening This consists with sping it in muriatick acid started with potash. The straw thus prepared never turns yellow, is of a shining white, and acquires great flexibility.

No 288. For the cure of Corns, Callous Heels, &c.

Melt any quantity of common soap, by putting it in small pieces into any vessel, placed in a saucepan of hot water over the fire. When melted, add to it an equal quantity of coarse sea sand, sifted, however, from the very coarsest particles, still keeping it over the fire, until the sand becomes equality hot with the soap. Then pour it into a cup or glass, to serve as a mould, keeping the mould hot by means of hot water, or otherwise, until the mixture is completely pressed into a solid mass. When it becomes hard, this washball, rubbed occasionally with warm water, against corns, or callous heels, will render them quite soft and easy.

No 289. Preserved apples.

Make a sirup of sugar and water, into which put a stick of cinnamon, and some orange peel, clarify it with the white of an egg, boil it and strain it, then put in the apples whole, pared or otherwise, as you like, and stew them over a moderate fire till they look clear.

No 290. An excellent way to preserve Pumpiens.

Boil and strain them through a sieve hit for pies, put them into dishes and dry them in the oven or sun till hard and dry law

them up for use and they will keep for years. When to be used, dissolve it in milk and it is as good as when first boiled.

No 291. Arrow root Jelly for sickness,

If genuine, is very nourishing, especially for weak bowels. Put into a saucepanhalf a pint of water, a glass of sherry, or a spoonful of brandy, grated nutmeg and fine sugar; boil once up, then mix it by degrees into a dessert spoonful of arrow root, previously rubbed smooth with two spoonfuls of cold water; then return the whole into the saucepan; stir and boil it three minutes.

No 292. Eggs for sickness.

An egg divided, and the yelk and white beaten separately, then mixed with a glass of wine, will afford two very wholesome draughts, and prove lighter than when taken together.

Eggs very little boiled, or poached taken in small quantity, convey much nourishment; the selk only, when dressed, should

be eaten by invalids.

No 293. Caudle for sickness.

Into a pint of fine gruet, not thick, put, while it is boiling hot, the yelk of an egg beaten with sugar, and mixed with a large spoonful of cold water, a glass of wine and nutmeg. Mix by degrees. It is very agreeable and nourishing. Some like gruel, with a glass of table beer, sugar, &c.

Flour Caudle for sickness. large spoonsful of the purest

fine of r it: flow fire and cell bow

flav tity gar wit

/ **F** 

in r hou isin mir to g

be a

a que roa hou

ed :

pre

keep for solve it in irst boiled. sickness; , especial-a saucepan sherry, or atmeg and mix it by of arrow with two eturn the and boil it

and white th a glass holesome when ta-

hed taken nourishd, should

ick, put,
of an egg
h a large
wine and
very alike grugar, &c.
orandy.

ckness. 10 purest water, rub shooth one dessert-spoonful of fine flour. Set over the fire five spoonsful of new milk, and put two bits of sugar into it: the moment it boils, pour into it the flour and water: and stir it over a slow fire twenty minutes. It is a nourishing and gently astringent food. This is an excellent food for babies who have weak bowels.

No 295. To mull Wine.

Boil some spice in a little water till the flavour is gained, then add an equal quantity of port, Maderia, or sherry, some sugar and nutmeg; boil together, and serve with toast.

No 296. Coffee Milk for sickness.

Boil a desert-spoonful of ground coffee, in nearly a pint of milk, a quarter of an hour; then put into it a shaving or two of isingglass, and clear it; let it boil a few minutes, and set it on the side of the fire to grow fine.

This is a very fine breakfast; it should be sweetened with sugar of a good quality.

No 297. Apple Water for sickness.

Cut two large apples in slices, and pour a quart of boiling water on them; or on roasted apples; strain in two or three hours, and sweeten lightly.

No 298. A Moorish method of cooking beef, as described by Capt. Riley, the shipwrecked mariner.

Mr. Willshire's cook had by this time prepared a repast, which consisted of the cut into square pieces, just large enough

for a mouthful before it was anoked; these were then miled in onions, cut up fine. and mixed with salt and pepper; they were in the next place put on iron skewers and laid horizontally across a pot of burning charcoal, and turned over occasionally, until perfectly roasted:" [Query .- Does he mean that the skewers be run through the pieces of meat? we think he must, as it would be difficult to make such small pieces lie on the skewers, without falling. through into the fire; especially when the meat came to be turned.] "This dish, continues Capt. Riley, is called cubbub, and in my opinion far surpasses in flavour the so much admired beef-steak; and is eaten hot from the skewers, and is indeed an excellent mode of cooking beef."

Remark.—How would it do to cut up flakes here and there on our common steak pieces, and put under pieces of raw onion, pepper and sait, and fasten the flap down by means of little wooden pins or pegs, to be pulled out after cooking?

No 299. To pickle Peppers.

Take out the insides, put them into a brass kettle of water, let them scald, but not boil, for four days in succession, afterwards put them into cole vinegor.

DYIND

N. B. The few following receipts are taken in full de in sullemnce from 'The Directory to the Art of Dying, by Restor' printed at Utipe 1826.

ćuri sale per, be u colo No

Clot

Woo B this er to ness rule if fo ficul

> our T

quir proc be w usin half drac quai one an o

mer num

In of a leas ner,

ted 1

ked; those it up fine, they were and of burning onally, un-

rough the nust, as it small pieut falling when the

This dish, ed cubbub, in flavour

; and is

to cut up non steak aw onion, lap down pegs, to

m into a ald, but on, after-

eipte are on "The ying, by par 1826, h every curious housewife should have. It is for

per, or well timed vessels should always be used in dying; iron would destroy most

coloure.

No 300. To die a Scarlet Red on Woollen Cloth, Yarn, Shawls, Fringe, or any kind of

Woollen articles.

Before the directions are given to die this beautiful colour, it will not be improper to state that a strict attention to neatness, and a careful observance of the rules laid down will be necessary; which, if followed, there will not be the least difficulty to accomplish the dying of this colour in families.

To die one pound of wootlen, it will require the following articles, which, when procured at the druggist's, each kind should be written upon to prevent any mistake in using them. Two ounces of spirits of nitre, half a drachm of salt petre, pounded, two drachms of salammoniack, pounded, one quarter of an ounce of grained tin, also, one ounce of cochineal, pounded fine, half an ounce of starch, four drachms of turmerick, pounded.

Use the same proportions to die any

number of pounds.

In the first place, prepare the compound of aqua fortie, which should be made at least two days before you colour the scarlet. It is prepared in the following manner, and the quantity of which it releases ted to die one pound of woulden.

Take a class plans bottle of a suitable size, but in mo opinion of apirits of nitre, add to it as much clean rain water, also two drachms of salammoniack, which is pounded fine, and half a drachm of fine salt petre. Shake them together until they are dissolved; then add one quarter of an ounce of grained tin; these small pieces of tin are to be put in one at a time, letting it dissolve before putting in any more; so proceed until the whole is dissolved. After the compound is made, then stop the bottle close with a wax or glass stopper. In using it be careful to take the clear liquor only.

Directions to grain the tin.

Melt block tin over a fire, then pour it from a distance above of four or five feet slowly into a basin of cold water. By this process, the tin will be cast into thin and loose parts, and is then fit to be dissolved as before mentioned. Tin is sometimes procured at the druggists already grained; in that case, it is ready to be dissolved in the spirits of pitre or aqua fortis.

Dying the Scarlet

1. Prepare a tin, brace, or copper kettle with about five gallons of clean soft water; bring it nearly to scalding heat; then add one ounce of cream of tarter, one third of an ounce of cochineal which is finely pounded and sifted through gauze, and four drachms of pounded turmeric. Make a quick fire, and when the liquor almost boils add nearly half of the clear compound almost prepared, and mix it well with the die,

before novel one men

dra En sof out

and out also may who clearly

an sti ho

te la in which is m of fine until they rter of an all pieces nore; so yed. Afstopper. clear li-

pour it five feet By this thin and dissolved imetimes grained; solved in

er kettle
ft water;
then add
third of
in finely
fize, and
Makes
cost boils
ound al-

athe die.

2. The liquor is now brought to a boil. The cloth, yarn or woollen acticles being before well cleaned, wet and drained, is now to be entered: dip it while boiling for one hour and a half. If it is yarn or garments, they are to be continually moved or stirred with a stick, and if cloth where it is a sufficient quantity, it is to be run briskly on the reel.

3. The woollen is now to be taken out, drained, cooled, and rinsed in cold water. Empty out the die, and add as much clean soft water as before; then dissolve half an ounce of starch in a little warm water, and add to the water in the kettle.

4. Bring the water to a scalding heat and skim it; then add two thirds of an ounce of cochineal, being the remainder, also add a little before it boils the remainder of the prepared tin composition, which you must be careful to use only the clear part, and when put in the die it is to be well mixed.

5. The die is now brought to a boil, and the woollen entered, which is to be stirred about as before. Boil it about an hour and a half; it is then to be taken out and aired, then rinsed and dried.

N. B. Fulled cloth must be napped and sheared before it is died scalet. After it is died and rinsed, then tenter it, and lay the nap with a clean brush. Press it in clean papers, not very hot, as that would tarnish the colour.

o 301. To die a Crimson Colour on Woollen Cloth Yarn, Flannel, Shawls, Network, Fringe Sc.

For one pound of woollen it will require the following articles, viz: one ounce of cream of tartar, two ounces of alum, one ounce of cochineal, two drachms of salammoniack, one quarter of an ounce of pearlash, six ounces of wheat bran.

Use the same proportions to die any

number of pounds.

Prepare a brass or copper kettle with about four gallons of rain water or soft spring water; bring it to a scalding heat, then add one ounce of fine cream of artar, and two ounces of alum, pounded fine. The liquor is now brought to a boil, and the woollen entered and stirred about in the die, while boiling, for one hour and a half.

In the next place, take out the woollen and air it; then rinse it slightly in clean water. Empty away the liquor, and add as much clean soft water as before. When the water has become blood warm, add about six ounces of wheat bran, tied up in a bag.

Now bring the liquor to a moderate heat, and take off the scum as it rises to the top; then take out the bag and add one ounce of sochineal that is pounded fine and sified. The die is now brought to a boil, and the woollen put in and stirred or turned round while boiling for one hour, then take it out and rinse it in clear cold water.

4. The dye is now to be emptied away,

and the end 0 8 tho has take

pea wel alm nio the whi

> of t our

nen No

one ina to: tio

cle bri thi pot gai

ful

colour on wis, Net-

l require ounce of um, one f salamof pearl-

die any

r kettle vater or calding ream of ounded a boil, d about

wooln clean
nd add
When
add anp in a

our and

derate
to the
d one
e and
boil,
turn-

vater.

way,

and as much water added as before. When liquor is as warm as the hand can be endured in it, dissolve therein 2 drashms of salammoniac which is pounded fine: then enter the woollen, and move it about hastily for five minutes; it is then to be taken out and drained.

5. Now add one quarter of an ounce of pearlash, or about two spoonfuls: mix it well with the liquor, and when the die is almost scalding hot put in the woollen and move it round for about ten minutes: it is then to be taken out, aired and rinsed; which completes a crimson that is permanent and beautiful.

No 3021 For a Rose Colour, or Pink on Woollen.

For one pound of woollen. Two ounces of alum, one ounce of cream of tartar, one ounce of tin composition, one third of an ounce cochineal.

Take two ounces of alum, pounded, and one ounce of cream of tartar, dissolve these in a small quantity of hot water, then add to this about one ounce of tin composition, and stir it well.

Next put a suitable quantity of soil, clean water into a very clean brass kettle, bring it to a scalding heat, then add one third of an ounce of best bright of himsel, pounded fine, and silled throughes piece of gauge. Boil fifteen minutes, and it and add the alum liquor, and stir again; now that the woollen, and work it one bour and a half at a gentle boil. For a tery full plak it will require balf an ounce of

the shade.

Ne B. The woollen must be equally moist when put in the dye.

No 303. Green on Woollen.

To dye one pound of cloth, yarn, flannel, or any kind of woollen articles, it will require the following ingredients:

One ounce and a quarter of oil of vitriol, one quarter of an ounce of indigo, one ounce cream of tartar, two ounces of alum,

eight ounces of fustic.

Use the same proportion of articles to

die any number of pounds.

In the first place prepare the chymic or compound of oil of vitrol and indigo, which is made in the following manner.

Takes glazed earthen cup or pot of a suitable size, and put in one ounce and a quarter of oil of vitriol, then add to it one quarter of an ounce of Spanish flote or best Bengal indigo, which is to be pounded fine and sifted; then stir the mixture hastily with a stick, which is necessary in order to mix it well and produce a regular fermentation; this should be done until it has done working: then add half a table spoonful of water, and mix it together and it will be fit for use in one day.

Should the compound not work or ferment after stirring it, you may conclude the oil of vitriol is not good, and had better

not be used.

Dying the Green.

1. Prepare either an iron, brass or cop-

per which left. one ces in the duri out,

kett boil of th go; the

the

the

aire
3
of f
be poil
in t
put

It is proper titel

you

fun

equally

rn, flans, it will

f vitriol, 1**go**, one of alum,

icles to

ymic or indigo, iner.

pot of a e and a it one or best ounded ire has-

y in orregular until it

a table,

or fernclude batter

r cop-

which is sufficient for one pound of water, which is sufficient for one pound of wodlen. When the water is scalding has add one ounce of cream of tartar, and two ounces of alum; then bring it to boil and put in the woollen; boil it about one hour and a half, stirring it in the liquor occasionally during that time. It is then to be taken out, drained and aired.

2. You will now add some water to the kettle to make up the deficiency caused by boiling; then add to the liquor two thirds of the compound of oil of vitriol and indigo; mix it well with the liquor, then put in the woollen, keeping the liquor at only scalding heat, and often moving it about in the die. When the woollen has been in the die half an hour, it is to be taken out,

aired and rinsed.

3. In the next place add. eight ounces of fustic chips to the liquor, which are to be put loosely in a thin coarse bag, and boiled about an hour and a half. The bag is then to be taken out, and the woollen put in and boiled gently little more than an hour, airing the woollen once in that time. It is then to be taken out and aired.

Tou will find at this time you have produced a green. Should it be found to bear too much on the yellow, then add a hittlemore of the compound to the die, and so in the woollen again; or if it is too much on the blue shade, bell up a little more firstick in the liquor. In this way you may vary the shade according to your fancy. If you want a light green, use the

for fustick and compound. After it is

No 104. To die a common Black on Woollen.

For twenty yards, or sixteen pounds of cloth or yarn, it will require two pounds and a half of copperas, two ounces of blue vitriol, eight pounds of logwood, two pounds of fustick.

Use the same proportions to die any

number of pounds.

Prepare a kettle with a sufficint quatity of water to admit your woollen to be worked in the die without being crowded; ing the water to a scalding heat, then put in the cloth or yarn for a few minutes. When it is wet thoroughly, take it out an adrain it.

2. In the next place put in two ounce of blue vitriol. When both are entirely dissolved, bring the liquor to a gent boil, stir up the die and put in the cloth or yarn. In dying woollen yarn, observe that it should often be stirred about in the die with a district the same way also should be practiced in this same way also should be practiced in this it will be found necessary to use a reel to die cloth in large quantities;) run the cloth for one hour, and air it once in this time; it is then to be taken but aired, and rinsed well.

2 The coppered liquor is now to be emptiod away and the kettle rinsed and filled nearly full of water; then add eight pounds of legwood chips and two pounds

of furtwo out t

while it out perhaps to the hour it w

ound eigh ston a lai

No

T

1:

thre tunnve copboil whe

> mad kett said but ther

and

3 a pi

take

stor it is

on Wool-

pounds of pounds of blue od, two

die any

nt quatin to be
rowded;
at, then
ew mintake it

entirely entirely genuice cloth observe t in the should

ities of necesin large

e hour, then to

to be but and deight pounds

of fustic chips, which are to be boiled about two hours, then all some water and take

out the chips,

4. The cleth is now to be put in and run while boding the half an hour; then take it out a chir it. Add half a pound of copperas to the die, and when it is dissolved, enter the woollen and run it for half an hour longer; then air; rinse, and scour it well.


No 305. To die Madder Red on Woollen.


To die one pound of goods, take three ounces alum, one ounce cream of tartes, eight ounces madder, half an ounce of stone lime, (and the same proportions for a larger quantity.) There are three processes to obtain this colour. The

1st Is to communicate the mordant or set to the goods, as follows: Take the three ounces alum, break fine, and the one sunce cream of tartar, put the same into five gallons of soft water, in a brass or copper kettle, and after bringing up to a boil, put in the goods and boil two hours, when they are taken out, aired and rinsed and the liquor thrown away.

2ndly Take the eight ounces of (good) madder, break fine, put into same kind of kettle and same quantity of water as aforesaid, bring the die up to a scalding heat, but not to boil, put in the goods and let them remain in one hour at the same heat; stir about the goods well whilst in the die, take them out, air and rinse as before.

3rdly Add to the die just described half a pint clean lime water made by slacking





as follows, by

1st Two pails water, scalding heat, add alum, pounded, cream of tartar, boil, put in goods, boil one hour and a half.

effe

tha Pe

sec

ha

pla

Wa

the

ha

in

2ndly Two pails water, nicaragua chips in a coarse bag, boil one and a half hours, take out the chips, put in the goods, boil gently one hour, keep stirring, take out &c.

No 308. Grange colour on Woollen. To die one pound of goods, one ounce anatte or otter, two ounces pearlash, proceed exactly as with madder red, except as varied, see below, by

latly Proper kettle, two and a half gal-



into snuff.

Set an onion in the centre of a hill of cucumbers, squashes, melons, &c. and it will effectually keep off the yellow striped bog, that preys upon those plants while young. Perhaps to sow a few tobacco or onion seeds in the hill, when planting, would have the same effect; and the growing plants from these seeds could be taken away, when no longer wanted as protectors,

Of other substances, sulphur is perhaps the most effectual, as every kind of insect

has an utter aversion to it.

Powdered quicklime is deadly to many insects, and perhaps offensive to all.

Whitewash, with a little sulphur added; urine kept until quite offensive added to

if gal-

um, one

nicara-

except

sat, add

oil, put

a chips

hours.

ds, boil

out &c.

e ounce

h. pro-

cept as

where they resort; from which they can be casily taken and destroyed.

the

thi

lat

ble

an

pa

OI

CC

le

Gardens that are infested year after year with worms and vermin of every kind are much benefited by sowing over with salt at the time they are spaded in the spring,

some days before seeds are put in.

QUERY. How would a solution of Gum Arabick answer, made pretty slippery, with sulphur enough added to give colour, applied with a feather? Let the composition be applied to the under sides of the leaves as well as all other parts above ground, and even close down into the dirt. The gum would tend to keep the sulpher where it was put; and the night air and evaporation would keep the gum

the body of the tree, to the width of two or three inches; then make up a mixture of lamp, tanuer's, or blubber oil, with suitable proportions of sulphur and scotch snift; and with a brush lay this on the scraped partitioning a ring round the tree an incheor two wide; and no insect will ever attempt to pass this barrier, as long as the composition has any considerable moisture left in it.

trees

can be

r vear

ad are

salt at

dring,

n of slip-

give t the

sides

rts a-

into

p the night

gum

Let it be repeated when it inclines to harden; though perhaps this is not necessary. Let it be done early in the spring, before the insect comes from the ground. No 310. Explanation of Terms.

ALAMODE, according to the fashion or prevailing mode.

cured by being dried with or without su-Green fruit is usually spoken of gar. by its species, as apples, &c. GRAVY, the fat and other liquid matter that from flesh in roasting, or when roasted or baked, or a mixture of that juice with flour. Garrs, the coarse part of any meal. To Por, to preserve seasoned meats in pots, as potted fowl, fish, or fruit. SWEET-HERBS, such horbs as are aromatick, (not spicy,) summer savory, sweet marjoram, thyme, parsley &c. are sweetherbs. SWEET-MEATS, any fruit preserved in sugar. SAUCE, (is not Gravy, see GRAVY,) a com-

position to be eaten with food, for relish,

d

CI

CI

CC

heart, 40, queen s grops, 31, Danguit, 11, -or short, 47, Jackson's jumbles, 48, cream, 48, buckwheat, 49, rice snow balls, 49, federal pancake, 49, tea, 49, soft, in little pans, 50, a butter drop, 50, johnny, or hoe, 36, Indian slapjacks, 36, ter that loaf, 36, fruit, 37, 38, soft wafers, 37, hard wa when 37, cup, Wesh and on, 37, jumbles, 38, 42, 48, we were the state of th of that doughnuts, 38, dough cake, 38, good common, 39, cake, 29, muffins, 39, sponge, 40, composition 10, which, or wigs, 41, queen's, 41, another queen's, 41, Shrewsbury, 41, federal, 41, eats in pound, 42, minute, 42. CHICKENS, to broil, 13 CALF'S HEAD, to dress turtle fashion, 13, anothsweet other way, 14 sweet-CUTLETS, veal, 16 CODFISH, for dressing, 21, a good way to cook, 24, mother way to cook, 24 in su-CHOUDER, 22 CUSTARDS, 27, boiled, 27, rice, 27, common ba-

ked. 27, a sickbed, 27, an excellent, 95


CORNS, cure for, 99


out suken of

romat-

a com-

sh.





GENERAL-RULES, to be observed in boiling meats, &c. 20, for putting butter and sugar into pastes, 84 GINGERBREAD, soft, 39, soft, with fruit, 39, suar, 40, hard, 40, orange, 40 UEL, of grits, oatmeal, or Indian meal, 64 GREASE-SPOTS, to take GRASS, to kill in the seams of GLOVES, to die or stain, 96 HAMS, a good pickle for , to boil 20, to keep through the summer, 88 1CE-CREAM, 45 ICING, for cakes, 45 INSECTS, best methods for destroying, 73, , red, for marking linen, 98 LLY, apple, 46, 48, current, 57, new method, to peoplerry, 48 UP, excellent, keep a long time, 93 LEACH, to put up, 63 MEAT, 24 to prevent, 79, fars to preserve from, 87

nu

in (

&c

cul

bus

PRE

'ASIES, pull for tarts and sweetmeats, nine m number, pages 35 and 86, referred to by number in boiling in other receipts. Puff to make rich. 37, sticking sugar into paste, 80 PRESERVES, (SWEETMEATS,) beets, carrote, &c. 48, quince, 51 maninee in loaf sugar, 51, erry, 52 and 55, white pears, plums, or dam-58, gooseberries, dam-, 53 and 58, cherries, , 54, plums, 54, apple, to keep es, or grapes, 55, cu-TORRESE PRESENTATE OF SWEETMEATS,) apples, fresh and good till the next summer, 56, green bush beans till winter, 56, parsley, 57, damsons, \$7, plums and cherries, 58, peaches, 59, eggs from ethod, to y to May, 60, 85, 85, grapes and other delicate 68, proper place to preserve roots and fruit, serving various fuits, 70, flowers and plants, toes, 72; green peas till Christmas, 22, for piece, 29, parsnips, carrots, and beets , 54, aparcots, peaches, plums, &c. fr ear, 95 from, 87

SHAW LS, Marino to Wash, or TURKEY, fowl or goose, to boil, 20 2 TARTS, apple, 27, 27, raspberry with cream, 28, cerrant and raspb rry, 28, cranberry 28, gooseberry, 28, grape, 28 TEAS, balm, mint, and other, 66, beef, 67, veal, 67, shicken 68, toest and water TINCTURE, for the to TREES, to transplant, TUBS, &c. to purify, To EXPEL, &c. (see WHEY, white wine, 6 WASHING, cottons and not to shrink, 86, WHITEWASH /excellent, 82.
WOODEN-WARE, to prevent cracking, 83 WASH, blue, for ceilings, 96 YEST, cakes for y st, to make, 61, to make, 78, the difference between kinds, 86 FINIS.

ream, 28, 8, gooseveal, 67, 83 make, 78,







