The Monetary Times

Trade Review and Insurance Chronicle

Vol. 51-No. 10

Toronto, Canada, September 6, 1913

Ten Cents

436

439

The Monetary Times

PUBLISHED EVERY SATURDAY BY THE MONETARY TIMES PRINTING COMPANY OF CANADA, LIMITED

JAMES J. SALMOND, MANAGING DIRECTOR FRED. W. FIELD, MANAGING EDITOR

A. E. JENNINGS, ADVERTISING MANAGER

The Monetary Times was established in 1867, the year of Confederation. It absorbed, in 1869, The Intercolonial Journal of Commerce, of Montreal; in 1870, The Trade Review, of Montreal: and The Toronto Journal of Commerce.

Terms of Subscription, payable in advances

Postpaid to any address in the Postal Union: Six Months One Year \$3.00 (12s. \$1.75 (7s.)

Three Month \$'.00 (4s.)

Copies Antedating This Issue by More Than One Month, 26 Cents Bach.
Copies Antedating This Issue by More Than Six Months, 50 Cents Bach. ADVERTISING RATES ON APPLICATION

HEAD OFFICE-Corner Church and Court Streets, Toronto.

Falsanone Main 7404 7405 or 7406. Branch exchange connecting all departments. Cable Address - "Montines, Toronto."

Winnipeg Office—Room 820, Union Bank Building. G. W. Goodall, Western Manager. Telephone Main 2914

Mentreal Office—Room 617 and 628 Transportation Building. T. C. Allum,

Editorial Representative. Phone Main 8436.

All mailed papers are sent direct to Friday evening trains. Subscribers who receive them late will confer a favor by reporting to the circulation department. The Monetary Times does not necessarily endorse the statements and opinions of its correspondents, nor does it hold itself responsible therefor. The Monetary Times invites information from its readers to aid in excluding from its columns fraudulent and objectionable advertisements. All information will be treated confidentially

NOTICE TO SUBSCRIBERS

When changing your mailing instructions be sure and give your old address in full as well as your new address.

PRINCIPAL CONTENTS OF THIS ISSUE

	PAGE
More Agricultural Production	429
Cost of Living and Wages	430
Ice Cream and Butter	431
Finance and Economics:	
Eighty-six Million for Saskatchewan	440
July Bank Statement443	
Business and Bookkeeping of Trust Companies	447
Stock Exchanges:	
Prices of the Week4	56-7
	458
Bonds and Municipal Credit:	
Western Canada's Municipal Loans	434
	437
	460
Many Municipals Marketed in United States	460
Commerce and Transportation:	
Government Elevator at Port Arthur	122
Government Elevator at 1 oft Arthur	43-
Insurance:	
Steam Boiler Insurance	433

MORE AGRICULTURAL PRODUCTION

Much is heard respecting the immigration of farmers from the United States to Canada, but little is known of what authorities in Western Canada term a strong movement of agricultural population from the Canadian West to the neighboring republic, a movement said to comprise many of our best farmers. The total emigration from Canada to the United States during the year ended June 30th amounted to 150,000 people. Mr. John Clark, the immigration commissioner of the United States in Montreal, told a westerner that the immigration of the permanent residents of Canada to take up their permanent residence in the United States would likely amount to 200,000 during the coming year. He has the names and addresses of each of those people, their residence for the previous six months and their present addresses. This accentuates the necessity of something being done immediately to attract people to our fertile acres, but more important still to make conditions such as will keep them permanently there.

Writing to The Monetary Times on this subject, a western correspondent says: "We must devise a means at once to throw two or three hundred million dollars more of our products into the world's commerce, and that must We cannot compete successfully be largely of grain. with certain countries in Europe in the smaller articles of the farm. Russia has increased her exports of butter 200 per cent. One-half of the butter that reaches the British market originates in Russia."

Canada can well afford to consider ways and means of increasing its agricultural production. The more products that are grown, the better will be the national position. Excellent reasons can be ascribed for the existence of an unfavorable trade balance in the Dominion, but there is no good reason why this should not be made far more favorable by greater production.

August Fire Losses

Value of Life Insurance

MUNICIPAL FIRE INSURANCE

A proposal that the city of Calgary should give all its fire insurance business to one firm has brought out, in addition to the opposition to this plan, the idea of the city carrying its own risks. The annual premiums on municipal property amount to \$12,000. The city council has a splendid fire-fighting equipment and losses in past years have been trivial. Instead of paying all the premiums, as now, the latest suggestion is that a portion of it be funded every year until the total was large enough for the city to carry its own insurance.

The proposal for municipal fire insurance is made periodically but often its fallacies have been pointed out. Only a few weeks ago, Regina made a similar suggestion. Luckily the civic authorities were sufficiently wise to reject the idea. A few days later part of the city's exhibition buildings were burned with losses that would have entirely obliterated the municipal fire insurance fund and left it in debt besides.

It is often forgotten that the fire insurance premium is ever ready to meet the fire risk, present every minute, day and night. Fire may occur at any moment, the loss may be \$1.00 or it may be \$1,000,000. Whatever is the loss, the fire insurance companies will pay-if the insurance is placed with reputable companies. Civic fire insurance has been tried and has invariably proved a disastrous failure.

COST OF LIVING AND WAGES

According to cabled messages, a report of the Imperial Board of Trade, just issued, shows a large increase in the cost of living and a comparatively small gain in wages. Workers have to pay seven per cent. more now for the necessities of life than they did seven years ago, and there has been no increase of income to offset the advance.

The latest report on wholesale prices in Canada for the year 1912 by Mr. R. H. Coats, of the Department of Labor, shows that conditions are little better in Canada. At any rate, this is the case in the matter of cost of living. The general depression in 1907 did not have the lowering effect on the cost of living that it had on general business. The figures presented by Mr. Coats, who has made a special study of the subject, also show that during the past year the steeply upward trend of the weighted line in his charts may be regarded as reflecting the serious aspect of the rise.

From a cost of living standpoint a better criterion is afforded by retail prices-those paid for small quantities to the ultimate middleman-of articles entering largely into domestic consumption. Since the beginning of 1910, the Department of Labor at Ottawa has secured on the fifteenth of each month from its fifty correspondents a return showing the current retail prices of twenty-eight articles which enter prominently into cost of living, together with a statement in each case as to the prevailing rental for a representative workingman's dwelling of the better class, with and without sanitary conveniences. It is thought that probably 80 per cent. of the expenditures of the ordinary family are represented in these returns, while the localities selected are the most important industrially in the several provinces. The prices on the first of each quarter in the years 1910, 1911 and 1912, reported in this way to the department have been averaged and the results are tabulated below. It will be seen from these statistics that the general trend of retail prices was strongly upward in 1912. The most satisfactory way of estimating the total effect of these changes is to work out a family weekly budget in the terms of the average prices for the several years. Here are typical weekly expenditures on staple foods, fuel, lighting and rentals for a family of five with an income of \$800 per year, for the years 1910, 1911 and 1912:-

Commodity.	Quantity.	Cost,	Cost.	Cost.
		1910.	1911.	1012.
		C.	C.	
Beef, sirloin steak	2 lb.			
Beer, chuck roast	2 66	36.8	39.8	
Veal, forequarter	1 "	25.4	26.6	28.0
Mutton, roast, hindquarter	I "	12.2	13.1	14.3
Pork, roasting, fresh	7 66	15.8	16.8	17.9
Pork, salt	2 "	17.8	17.4	17.5
Bacon, best, smoked	T	34.4	32.4	33.0
Lard, pure leaf	2 "	23.5	22.9	23.1
Eggs, fresh	1 doz.	39.8	36.0	36.2
Eggs, packed	1 doz.	30.8	32.1	33.4
Milk	6 ata	28.3	27.2	30.4
Butter, dairy, tub	6 qts.	44.4	46.8	49.8
Butter, creamery prints	· · · 2 1D.	52.4	53.4	59.2
Cheese, Canadian, old	I "	31.1	32.0	34.8
		17.5	18.6	21.0
Bread, plain white		17.0	17.5	19.6
Flour, ordinary family	15 "	64.1	64.5	61.5
Polled outs	10 "	32.0	33.0	33.0
Rolled oats		21.5	21.5	22.0
Rice, good medium	2 "	10.4	10.6	11.4
Beans, handpicked	2 "	10.0	10.6	11.4
		11.8	13.0	13.6
Prunes, medium quality	1	11.8	12.1	13.0
Sugar, granulated	• • 4	24.0	24.0	26.0
Sugar, yellow	2	10.8	10.8	12.0
Tea, black	74	6.2	6.2	7.5
Tea, green		7.5	7.5	7.5
Coffee	¼ "	8.7	8.7	9.4

Commodity. Potatoes Vinegar, white wine		1910. C.	1911. c. 47.1	C.
All foods	8	36.749	\$7.009	\$7.407
Starch, laundry	'⅓ lb.	c. 3.1	c. 3.1	c. 3.2
Coal, anthracite Coal, bituminous Wood, hard, best Wood, soft Coal oil	1/16 cord.	39.7 34.4 41.2 25.5 24.3	43.0	51.1 36.7 42.1 30.1 22.7
Fuel and lighting	8	31.651	\$1.734	\$1.827
Rent		3.810	4.120	4.372
Grand total		12.241	12.894	13.638

It will be seen that a weekly budget which would have cost \$12.24 in 1910, cost \$12.89 in 1911, and \$13.63 in 1912. The increase in 1911 over 1910 was 6.1 per cent., and in 1912 over 1911, 5.8 per cent., amounting to 63 cents in 1911 and to 74 cents in 1912.

An interesting side-light is thrown on the price movement of 1912 by noting the number of articles which showed increases or decreases in average price or remained unchanged compared with 1911. Altogether, 287 articles are available in the present report and its predecessor for such a comparison. Of this total, 180 showed increases, 55 showed declines, while 52 were unchanged. In other words, 63 per cent. of the number advanced, 10 per cent. declined, and 18 per cent. remained the same. In a similar list last year, only 45 per cent. advanced, while 30 per cent. declined and 25 per cent. were stationary.

These results are obtained by the Ottawa statisticians with what may be considered a very modest basis of calculation. The weekly cost of living for the average family of five probably looked more formidable than thirteen dollars and sixty-three cents.

The two features of the British report, are that the rise in the cost of living has been world-wide and greatest in Canada. The gain has been greater in foreign countries, with the exception of France, than in Great Britain. The greatest increase has been in Canada, Austria-Hungary, the United States, and Japan. Since 1900 the rise in Austria-Hungary has been 35 per cent.; Belgium, 32 per cent.; Germany, 30 per cent.; Italy, 20 per cent. In the same period the British and French rise has been only 15 per cent. Canada heads the list with a rise of 51 per cent. Australia and New Zealand show comparatively modest rises of 16 per cent. The increase in Canada, in fact, is the largest for any part of the world.

The compilers of the report admit that they have had difficulty in bringing together diverse figures and values from all parts of the empire into a general comparison. Their conclusions, however, if not absolutely reliable, are none the less interesting.

For instance, taking 100 as an index number, we find the following changes in the level of food prices since 1900:—

	1900.	1905.	1912.
United Kingdom	100	103	115
France	100	97	115
Germany	100	114	130
United States		113	
Canada		III	151
Australia		IOI	116
New Zealand	100	107	116

As regards changes in the cost of housing and clothing, the information available is too limited and fragmentary to admit of international comparison.

ICE CREAM AND BUTTER

There are several reasons why Canada has become an importer of butter. The growth of the home market is one, the lack of the farmers' enterprise is another. The increase in the consumption of ice cream is a third. Statistics of the cream and ice cream trade in twenty-four Canadian cities, collected in 1912, show that the manufacture of ice cream in these places uses up cream that would make 1,500,000 pounds of butter, or over 4,000,000 pounds of cheese. This estimate takes no account of the hundreds of similar smaller businesses in the various towns of the Dominion. The managements of these ice cream establishments report that their trade in 1912 showed an increase of 70 per cent. over 1911, notwithstanding it was a cool season. It is estimated that in the present year Canada will import approximately 7,000,000 pounds of butter, the bulk of which will come from New Zealand. The dairy farmer in Canada should not have to worry about his market.

SMALL CHANGE

The revival of the piano trade must not be confused with the current plethora of notes.

They seem to know in England all about the Canadian "cyclone," of which we still have to learn.

A Toronto daily says "The West is all right." That is the kind of stuff that makes the West justly indignant.

Calgary should do without a stock exchange. Toronto and Montreal exchanges have all they can do to earn their salt.

A Londoner says he has seen "more sloppy business come from Canada than is sent over by any other country, excepting Turkey"-some critical grease, that.

The Port Arthur real estate men got sixty automobiles and invited the public to take a look at the recent developments-a pretty good way to bridge the quiet

There is a man on one of Thunder Bay Islands who claims he was placed there on the island by a Port Arthur doctor whose name he cannot remember and that he was told he had an incurable disease and must remain on the island until liberated. This must be a bad case of subdivisionitis.

BRITISH COLUMBIA'S FOREST WEALTH

Commercial Considerations-Soil, Climate and Growth-Reforestation is Not Yet Necessary

Over one hundred million acres of wood land, of which upwards of sixty-five million acres may be regarded as actually or potentially capable of producing merchantable timber, is an estimate of British Columbia's lumber resources, though, outside of this, the land is not of value. On this area nature has been busy for a great many years storing up what is to-day one of the greatest of the few extensive reserves of commercial timber left in the world. It is estimated that this area contains over three hundred billion feet board measure of timber, comprising over half the standing timber of Canada. When the question of forest planting is linked with such a resource, it becomes of interest, even though the importance of planting to the perpetuity of the resource yet remains to be seen.

Consideration of Reforestation.

The matter of reforestation has been considered in connection with British Columbia from three points of view:—I—Silvicultural. 2—Financial. 3—Economic.

Owing to a very favorable combination of soil and cli-

Owing to a very favorable combination of soil and climate, nowhere, at least in the temperate zone, do trees grow more rapidly and persistently than on the Pacific slope of North America; nowhere is natural reproduction more prolific and vigorous. In fact, this very readiness of nature to undertake the work renders discussion almost superfluous.

However, it has been demonstrated that reforestation is practicable in British Columbia. Not only would it be possible to reproduce those trees which are indigenous to the soil, but also other exotic trees such as the hardwoods.

Arriving at Conclusions.

But, in a province which is cutting as yet only one-fifth of the annual growth of its forests, it is naturally hardly necessary for man to undertake to facilitate the reproductive processes of nature.

It may be concluded, then, that artificial reforestation is neither necessary nor, relatively speaking, desirable over the major part of British Columbia to-day. With regard to the three considerations mentioned above, the following con-

clusions have been arrived at :-

First, forest planting in British Columbia is silviculturally possible, hardwoods may be grown as well as softwoods; second, forest regeneration in British Columbia is financially practicable, as also is forest planting; third, forest planting is not now, in general, necessary, nor is it the most profitable way to spend time, energy or money in British Columbia.

WESTERN CANADA'S PAYING POWER

This Fall it is Likely to be Greater Than Hitherto -Outlook is Splendid

Excellent conditions in Western Canada were reported in an interview which The Monetary Times had the other day with Mr. C. W. Rowley, manager of the Winnipeg branch of the Canadian Bank of Commerce. Present indications, he said, are for a crop above the average, which will grade well and be inexpensive to handle. Mr. Rowley is a keen, conservative observer, and the utmost reliance can be placed in his reports and opinions.

"From all reports that we have received from our branches, customers and others who have travelled over the country," he continued, "we have no hesitation in saying that unless some mishap occurs between now and the time the farmers deposit their dollars or cents in the bank, the West will have as great, if not greater, paying power than it has in the past. The last month or six weeks has been as nearly ideal as possible.

Reduce Harvesting Expense.

"The grade will probably be better than usual, the straw is short and that will reduce the expense of harvest-Add to this the improvement in mixed farming and cattle, sheep and hog raising that has taken place during the past year, and the West should be able to pay considerable of its debts and ease things materially in the East by so doing. Of course there will be districts and individuals whose crop will not come up to the average, but this happens in all countries every year. Possibly it is on account of drought, or too much moisture or hail or some cause over which the farmer has no control, but I am satisfied in the majority of cases it is lack of knowledge, industry and method or poor management on the part of the farmer.


Safe, Sane and Sound.

"I am firmly convinced that Canadian conditions are on a safer, saner, sounder basis to-day than they have been for some time. Everybody is working a little harder and a little longer and cutting out extravagant habits and reckless expenditures, and all these things combined mean an easing of general conditions throughout Canada, no matter what the financial conditions may be elsewhere, and also that the next ten years in Canada will show a greater development along immigration, agricultural and mercantile lines than during the past ten years."

GOVERNMENT ELEVATOR AT PORT ARTHUR

It Will Be Ready This Month—Can Unload Twenty Cars Simultaneously

The Dominion Government grain elevator at Port Arthur is nearing completion, and from present indications will be able to handle grain by September 20th. The structural work is almost finished, and most of the machinery is on the site, and is now being put in place. One force of men is at work installing the high potential power line to the plant, while another is laying tracks, which will give the Canadian Pacific Railway access to the elevator. The Canadian Northern Rail-




Building the Covernment Elevator at Port Arthur.

road already has its tracks laid into the elevator, and arrangements will be made later to give the Grand Trunk Pacific Railroad a similar connection.

The elevator is of reinforced concrete construction throughout, except that in the walls of the working house brick panelling is used in a skeleton of reinforced concrete. This latter construction was used to facilitate rapid erection of the house, and adds to its appearance as well. mable material is included in either building or machinery.

Operated by Electric Power.

The elevator will be operated by electric power throughout, and a separate motor has been installed for each machine. Twenty cars can be unloaded simultaneously, the unloading capacity of the house being about forty cars per hour. An interlocking device connecting the valves of the car hoppers prevents any possibility of mixing the contents of one car with that of another. The normal loading capacity to boats will be about 75,000 bushels per hour, but for the first hour this can be increased to 115,000 bushels.



The Covernment Elevator at Port Arthur will be Opened this Month.

The working house towers to a height of 185 feet above the water level. It contains seventy-five circular bins of about 7,000 bushels capacity each, fifty-six interspace bins of 3,000 7,000 bushels capacity each, fifty-six interspace bins of 3,000 bushels and thirty-six outer-space bins of 1,500 bushels capacity each. Its total capacity is about 750,000 bushels. The storage house has seventy circular bins, each 24 feet in diameter and ninety feet in height of 30,000 bushels capacity, together with fifty-four interspaces of about 8,000 bushels capacity each. The total capacity of the elevator is 3,250,000 bushels. In designing the elevator especial provision was made for a large number of bins of small capacity for storing small lots of grain that may require separate binning. small lots of grain that may require separate binning.

The working house is equipped with ten hopper scales of 2,000 bushels capacity, with a garner of equal capacity over each scale. The elevator legs are as follows: five for receiving, five for shipping, five for cleaning, one for screenings, one for drying, one for oats, and two for flax. Fifteen sets of receiving cleaners are provided for cleaning oats, wheat and barley, and fifteen additional cleaners can be installed when they are needed. Special machines are also installed for separating oats from wheat, in addition to two

At the south end of the working house a drying plant is installed in a separate building. This has a capacity of 48,000 bushels per day, and is for drying damp, tough or wet grain, and putting such grain in condition for storage.

A revetment wall is being built around three sides of the site, which contains about 32½ acres. The site was formerly covered by water, but is now being filled in level with the top of the revetment wall. A slip 1,200 feet long will provide ample space for the largest lake boats alongside the washing bayes. working house. Four lines of railroad tracks extend through working house. Four lines of rainfoad tracks extend through the house and beyond it for a distance of 800 feet, so that eighty cars can be spotted at one time, and taken into the house by the car-pullers. Provision has been made for increasing the capacity of the elevator to a total of ten million bushels, should additional capacity be required, and the site affords ample space for increasing this capacity still farther.

GRAND TRUNK CHAIRMAN ON CONDITIONS

Payment for Rolling Stock-Bank Rate-Company's Future Intentions

Monetary Times Office, Montreal, September 4th.

That conditions for obtaining money are improving would seem to be the conclusion from the statement of Mr. A. E. Smithers, chairman of the Grand Trunk Railway, who reached here last week from England. At any rate, in explaining the circumstance that his trip is later in the season than usual, he said:

"I was detained in England later than usual to attend to arrangements for the payment of rolling stock ordered last spring. I accomplished this by issuing one and onehalf million five per cents. at 98 and another half million at 981/2. The issue was oversubscribed. The payment was for some 8,000 cars and 50 engines."

While it was known here that the Grand Trunk Railway flotations as well as others had been successful recently in London, the matter was brought home all the more by Smithers' presence as well as by the somewhat more cheerful view being taken of market affairs, recently, and the street interpreted the absence of warnings about the difficulty of obtaining money as a good augury.

Situation in England.

Furthermore, Mr. Smithers spoke most hopefully of the situation in England, pointing out that trade was greater last year than ever before, imports and exports amounting to more than £120,000,000,000, and that unless there was a falling off during the remainder of the year, the present year would register another high record.

Mr. Smithers also spoke of the financial strength of the Bank of England, remarking upon the effectiveness of the 41/2 per cent. rate in attracting gold from all parts of Europe and in fact from practically all over. The result was that the proportion of reserve to liability was being splendidly maintained and, notwithstanding what might be the case elsewhere, they had never fallen below the levels of a year ago.

Grand Trunk and Terminals.

Replying to rumors which had been circulating to the effect that the Grand Trunk Pacific entertained the intention to divert the western trade of Canada at Cochrane Junction through United States ports, he denied that such was the case. He said the company realized that its success depended upon the good-will of the people and there was absolutely no intention to act in the manner suggested.

It would appear also that no action has yet been taken It would appear also that no action has yet been taken regarding terminals at the city of Quebec. No proposition has yet been placed before the Grand Trunk Pacific by chairman Leonard of the Transcontinental Railway Commission. So far as is known, chairman Leonard is still in negotiation with the Canadian Pacific Railway concerning a union station including the building of a terminal, but up to the present nothing definite has yet been submitted to the Grand Trunk Pacific, either in this connection or in connection with the construction of railway shops at St. Malo.

A branch of the Bank of British North America has been opened at James Bay, Victoria, B.C., under the management of Mr. E. J. M. Williams.

LAURENTIDE COMPANY'S SATISFACTORY REPORT

Company's Expansion During Year-Markets and Outlook for Products

Monetary Times Office,

Montreal, Sept. 3rd.

The Laurentide Company for the year ended June 30th, 1913, showed almost the same profits as for the previous year. These were 101/2 per cent. on the common stock. Owing to fact that the amount paid out in dividends was larger than the previous year, the surplus earnings for the year, after write off, were \$31,487 less than a year ago, amounting to \$163,085, or 2.22 per cent. on the capital stock. This surplus, being added to that at the beginning of the year, makes a total of \$355,658. The manufacturing account was as follows: follows :-

	11-1912	1912	2-1913	3
Net for groundwood, sulphite pulp, paper and cardboard From lumber and miscellaneous	\$ 910,846 98,706		8	911,998 104,761
Bond interest and other charges \$152,099 Betterments to plant 102.880	\$1,009,552 255,979	\$129,973 128,700	\$1	,016,758
Profits for the year			-	758,085 576,000
Depreciation	213,573 20,000			18 2 ,085 20,000
Surplus for year	\$193,573		9	162,085

It will be observed from the above that about \$25,000 more was expended in betterments to plant this year than was expended last year. It will be remembered that an explosion took place in the sulphite plant during the year, thus interfering with earnings. It will also be remembered that recently the company made a new issue of stock for the purpose of increasing the water power of the company.

The above statement, showing total earnings of 10½ per cent. on the stock and surplus for the year of 2¼ per cent.,

after liberal allowances for depreciation, should be encouraging to shareholders, in view of the fact that the company will be in a very strong position with respect to water-power after the present works have been completed.

Expenditure and Expansions.

In this connection it is worthy of comment that, in addition to the amount shown in the above statement as expended for betterment, no less than \$471,728 was expended during the year on capital account for the new power development, \$62,735 being expended for the enlargement of the sulphite mill, \$112,102 for extension to ground wood mill, \$71,270 for extension of steam plant \$160,002 for additional \$71,379 for extension of steam plant, \$160,912 for additional timber lands, and \$53,179 for real estate at Grand Mere.

The annual meeting of the company took place on Tuesday last, Sir William Van Horne presiding. Mr. George day last, Sir William Van Horne presiding. Mr. George Cahoon, vice-president, speaking informally after the meeting, stated that the explosion in the sulphite plant had disorganized that branch of the business for at least six weeks, during which time did they not only lose the profit on the sale of sulphite, but they had to purchase the company's requirements from outside, paying very high prices. He also stated that the power development was making satisfactory progress, that he had secured the opinion of the best experts, all of whom agreed that the proposition was a simple one, and that the cost of development promised to be less per horse-power than any similar power development on the continent.

Business Was Steady.

Notwithstanding the large number of paper companies that had come into existence during the past year, the Laurentide output, said Mr. Cahoon, had not been, excepting the new print department, appreciably affected. The Laurentide's diversity of product and their market all over the world, made their business a steady one.

He saw no difficulty of earning from the paper business, alone, the money necessary to pay dividends and interest on the cost of the power development, so that when the time

the cost of the power development, so that when the time came to sell their power, what they get out of it would be so much additional earnings.

The directors and officers of the company were re-elected as follows: Sir William C. Van Horne, president; Mr. George Cahoon, vice-president; and Messrs. James Ross, R. B. Angus, Charles R. Hosmer, Edwin Hanson, and F. A. Sabbaton.

STEAM BOILER INSURANCE TRANSACTED IN CANADA LAST YEAR

Eight companies are transacting steam boiler insurance in Canada under the jurisdiction of the Dominion Insurance Department. Their premiums for 1912 amounted to \$135,-Over \$35,000,000 of steam boiler insurance was in force in this country at the end of last year. The losses incurred during 1912 totaled \$158,512.

At a recent meeting at Quebec for the International Casualty and Surety Underwriters, Mr. Brainerd presided at the meeting of the steam boiler section. Mr. W. H. Boehm spoke on "Factors of Safety in Engineering and Insurance." He announced that an important improvement in the present condition of transacting steam boiler and flywheel business is about to take place. "The American Society of Mechanical about to take place. "The American Society of Mechanical Engineers," he said, "has appointed a commission to prepare a standard code for the construction and safe operation of steam boilers. This commission consists of Mr. John A. Stevens, consulting engineer; Professor R. C. Carpenter, of Cornell, and Professor E. F. Muller, of the Massachusetts Institute of Technology, representing the steam users' interest; Mr. C. L. Huston, representing the steel manufacturers' interest; Mr. H. C. Meinholtz and Mr. Richard Hammond, representing the boiler manufacturers' interest; and I have been accorded the honor of representing the boiler insurance interest. The preliminary work has been completed, and the code is now being put in tentative form. When this has been done I shall have the pleasure of submitting it to you in order that we may secure the advantage of your criticisms and suggestions before the new code is put into final form."

The following officers of this section were elected: Chairman, Lyman B. Brainerd; standing committee, C. H. Holland, Edson S. Lott, Duncan Reid, F. J. Hillas.

Mr. Boehm says:-"The steam-boiler and fly-wheel business has been in more or less of a demoralized state ever since the competitive writing of these lines began. There has been no co-operation as to insurance requirements for the proper construction and safe operation of boilers and flywheels; and there has been no interchange of experience or statistics, or opinions as to the rates for which steam-boiler and fly-wheel insurance could be written with safety. Company after company has entered the field, depressed rates, demoralized the business generally and then retired. The cost of boiler and fly-wheel inspection has steadily increased on account of the increase in the hotel and traveling expenses of inspectors, and the increasing mass of data required to be placed on file by state authorities. The loss ratio has increased on account of the greater amounts that must now be paid for personal injury losses under the new liability and workmen's compensation laws, and for other reasons. Rates have steadily decreased until they are now too near the danger line either for safety of the companies, or their policy-holders. The remedy for this condition, not only as respects steam-boiler and fly-wheel insurance, but as respects other lines of the casualty and surety business, lies in co-operation."

The following table gives details of the steam-boiler insurance in Canada last year:-

(1912)	Premiums of the year	Number of policies new and renewed	Amount of policies new and renewed	Number of policies in force in Canada at date	Net amount in force at date	Losses in- curred during the year	Claims	Unsettled claims not resisted
Boiler Inspection and Insurance Company.	\$73,367	1,191	\$11,671,200	2,586	\$23,701,200	\$80,984	\$1,221	\$10,000
Canadian Casualty and Boiler		1,378	11,498,767	1,035	7,714,800	946	1,046	none
Fidelity and Casualty	2,30	242	3,611,000	170	2,501,000	850	450	400
Hartford Steam Boiler	1,200					75,000	none	75,000
Maryland Casualty	12,190	138	2,251,800	210	3,519,700	332	1,332	none
Travelers Indemnity Company, Hartford.	951					none	none	none
Travellers Indemnity Company of Canada.	231	12	145,000	26	355,000	none	none	none
United States Fidelity and Guaranty	1,476	25	355,000	25	355,000	400	none	400
Totals	B135,377	1		×		\$158,512	\$4,049	\$85.800

WESTERN CANADA'S MUNICIPAL LOANS

Suggested Organization of Authority to Advise, Investigate and Approve Schemes and Consolidate Municipal Loans for Flotation

By R. O. WYNNE-ROBERTS, M. Inst. C.E., M. Can. Soc. C.E., F. R. San. Inst., Consulting Engineer, Regina.

THIRD ARTICLE

In my previous articles on the subject of municipal loans, I referred to the procedure observed in this and other countries with respect to the authorization of loans and to the suggestions made concerning the possibility of the governments assisting municipal authorities by floating consolidated loans

This time I desire to deal further with the matter of assisting the municipal authorities by the creation of an organization to advise, investigate and approve of schemes and consolidate the municipal loans for flotation.

As already stated, in England and Wales, no municipal authority can borrow money for public works without first obtaining the approval of the Local Government Board. When the scheme is approved and the amount of the loan required is sanctioned by the Local Government Board, then the is sanctioned by the Local Government Board, then the authority may approach the Public Works Loan Commissioners which is a separate Government department and which "if it deems fit" may advance money at from 3½ to 3¾ per cent. per annum. This money is voted by Parliament in each session out of the Local Loans Fund controlled by the National Debt Commissioners. It is evident that this money is intended for small municipalities, because the assessable is intended for small municipalities, because the assessable value must not exceed a certain sum (\$1,000,000) and the money must be for certain works. These limitations, however, are sometimes relaxed.

Question of Assessable Value.

As the assessable value in England and Wales is based upon the rack rent and not on the actual value of the properties, the limit above mentioned would in Canada, consequently be equivalent to about \$12,000,000 or \$15,000,000, but it may be possible that after taking various conditions into consideration the British limit would be equal to about \$20,000,000 in Western Canada.

As the cities in Saskatchewan are the only instances where the assessable value is \$20,000,000 or over, then such limit would apply only to the towns and villages and probably the same condition would obtain in other Western Provinces.

In England and Wales every scheme is investigated locally by an Engineering Inspector before the same is approved and the loan is sanctioned. When the indebtedness of the municipality does not exceed one-half of the borrowing powers, the local enquiry is not insisted upon, otherwise the above procedure must be observed. In Scotland, however, the Local Government Board only investigates by local enquiries those schemes for which loans from the Public Works Loan Commissioners are applied for, and the latter department usually acts on the Local Government Board's recommendation.

I have before me a copy of the 37th annual report of the Public Works Loan Commissioners (1911-12) from which the round figures given below have been extracted. The following are a few of the amounts issued by the Public Loan Board by way of loans up to 31st March, 1912:—

OBJECT Education Electric Light	ENGLAND \$160,000,000 9,000,000 23,000,000 184,000,000	SCOTLAND \$32,000,000 800,000 1,500 000 16,000,000	TOTAL \$192,000,000 9,800,000 24,500,000 200,000,000 151,000 000	OUTSTANDING \$100,000,000 6,000,000 6,500,000 90,000,000 62,000,000
TOTAL			\$577.300,000	\$264,500.000

Average Interest Rate.

The average rate of interest charged in 1911-12 was slightly over 31/2 per cent., although over 15 per cent. of the outstanding balances bear only 2% per cent., 27 per cent. at 3%, 39 per cent. at 3%, and 11 per cent. at 3%, the rest at intermediate rates and up to 5 per cent. interest.

The foregoing statistics are interesting as showing the magnitude of the financial assistance rendered by the British

Government to the Municipal authorities.

During the year 1911-12 about \$12,000,000 were advanced. While the aggregate amount lent is great the number of authorities actually helped in this manner is not stated. During the 37 years a large number of the loans advanced by the Public Works Loan Board had matured but there are left:

Fducational loans from 1.120 authorities Electric work from 50 authorities.

Housing loans from 1,150 authorities. Public Health loans from 1,900 authorities.

As the authorities in England and Wales and Scotland can go where they please for money, the above figures represent only a fraction of the number of authorities requiring loans and the total amount required. Bes authorities must obtain their loans privately. Besides, all large

What Western Canada Pays.

At present towns and villages in Western Canada pay from 51/2 to 8 per cent. for borrowed money, to which must be added a sum for repayment of the loans in proportion to the number of years they are spread over. It will therefore be seen that the burden of capital charges in the West is from 2 to 4½ per cent. greater than in Great Britain. If an assurance can be given that the schemes have been enquired into by an impartial organization, so much the better for the investors, and if any reduction can be effected in the interest so much the better for the ratepayers.

Having given some statistics and facts relating to how British Government assists small municipalities and having previously shown how investigations by an independent Board into schemes of public works result in the authorities obtaining money on very low terms, it may be useful to outline a proposition by which means similar authorities in Western Canada can be assisted.

Personnel of Proposed Board.

In the first place as the personnel of the Board would have to be such as to command the respect and confidence of the public and the investors, it would be desirable to include men who have either been appointed to offices of trust or have been elected by representative societies to positions of honor as an appreciation of their sterling worth and merit, and to and to these, men who by extended experience and training add to these, men who by extended experience and training can investigate, report and advise on technical matters, so the proposition is to create and establish a Municipal Board

The Chief Justice as Chairman,
The Minister of Municipal Affairs or his Deputy,
The Minister of Finance or his Deputy,
The President of the Union of Municipalities,
The accord Delegate of the Union of Municipality

The President of the Union of Municipalities,
The second Delegate of the Union of Municipalities,
One person experienced in municipal law and administration, who would also act as Secretary,
One person experienced in municipal finance, who would
have charge of the flotation of the loans, and
One person experienced in municipal engineering, who would hold the local enquiries and generally watch the pro-

The Deputy Chairman to be elected by the members, Clerical assistance and office accommodation to be pro-

vided. The technical members to be paid salaries commensurate with their responsibilities and the advisory members to be paid a fee for attendance and also their expenses.

Government Would Guarantee Loans.

By this means the Government which would guarantee the loans and the municipalities which would receive them, would be represented and could work in harmony. By this means also the confidence of the Government, municipalities and the investors would be established and in the trinity of interests there would be satisfaction.

All municipalities or those where the assessable value do not exceed \$20,000,000 should submit to the Municipal Board plans, specifications, estimates and reports of any schemes for which authority to borrow money is applied for.

Where the scheme was satisfactory and the indebtedness (including the amount applied for) did not exceed 10 per cent of the assessable value, no local enquiry would be held, unless or the assessable value, no local enquiry would be field, unless ordered by the Board. In all other cases, local enquiries would be held, at which the municipal officials and others could give their evidence in support or in opposition to the applica-

The inspector would report to the Board the result of his investigations and the Board would decide by majority of votes whether the scheme was to be approved, rejected or referred back for amendments. If the Board decided to approve, then it would sanction the loan and the period of repayment.

When the Board had approved of any scheme and sanctioned loans for the same, it would submit a list of the same to the Government Executive for endorsement and the Government guarantee.

Consolidate the Loans.

When all was in order, the Board would consolidate a number of loans and negotiate its flotation on the best possible terms, and pay over to the municipal authorities the proceeds in return for duly authenticated debentures.

By this means the smaller municipalities will no doubt obtain money on more advantageous terms, than at present, as the investors would appreciate the value of the Government guarantee and the value of the security as well as the assurance that the money was for approved schemes.

If this arrangement was adopted, it would be a matter for consideration whether it would be necessary to submit the money by-laws to the ratepayers, because they would have ample protection and further the necessity of obtaining authority from the Department of Municipal Affairs or the Bureau of Public Health would have to be decided, as the schemes could be sent to them for criticism before the Board arrived at any decision.

As the Government through the Board would in this manner be involved in the supervision of the expenditure of the loans advanced, it would be necessary for the Municipal Authorities to have their loan accounts audited by an approved outside auditor twice a year, and the auditor's certificate and report forwarded to the Board. The Engineer to the Board would also from time to time have to inspect the works during execution.

The authorities would repay the loans with interest in a manner to be prescribed by the Board, and in the event of any municipality defaulting, the Board would be empowered to appoint a Receiver to collect the rates on its behalf.

The expense of the Board would be borne by the towns and villages on the basis of their individual assessments, or

The expense of the Board would be borne by the towns and villages on the basis of their individual assessments, or the Board would have to charge a small additional interest to cover the expense, or the Government would bear the cost as is done in Great Britain. All this would be decided upon by the Legislature when the matter came up for discussion.

If the provinces should consider this proposition worthy of adoption and should Municipal Boards be created, then it is possible that the requirements, stipulations and procedure may differ sufficiently in each province as to become anomalous. With the view to the different Boards acting more or less in harmony in this respect, it would be highly desirable that they should meet in annual conference to discuss various points of mutual interest and thus, as far as possible, prevent any anomalies occurring.

Only one Department to Satisfy.

Such an organization and procedure as is here roughly outlined would be a homogeneous body, the towns and village authorities would have interest in it, and they would have only one department or body to satisfy instead of two as in Great Britain. The Board would be in closer touch with the public and be a little more sympathetic than would be the case if it was purely an official department without representation. The development of sanitary works would be on more co-ordinated lines than is at present possible. The municipalities would have the satisfaction of receiving such information as would be available on prospective schemes, while the investors would have the satisfaction of knowing that the money was invested on undertakings approved by an independent public organization such as they are accustomed to in Great Britain.

UNIFORM MUNICIPAL ACCOUNTING

The Ontario Government will be asked by the Ontario Municipal Association to establish a municipal department with a Minister at its head. Moreover, either the Provincial Administration or the Federal Government will be requested to appoint a commission to devise a uniform system of accounting for municipalities.

Mr. George H. Lees, of Hamilton, said that municipalities were making costly experiments in road-building, sewage disposal, waterworks plants, sales of bonds, accounting systems and other questions. A municipal department would be able to collect a great deal of information which would save the municipalities large sums of money, and a great deal of unnecessary work. He also urged that if a uniform system of accounting were provided it would be possible to publish annually statistics analysing and comparing the cost of civic works and governments.

He also pointed out the necessity for comparative municipal statistics, and recommended that each municipality prepare similar data for every department and sub-department.

AMERICAN AGRICULTURAL FINANCE COMMISSION

Report of Investigation is to be Compiled—Four Canadian Provinces are Represented

Plans have been perfected for the compilation of the report of the United States Federal commission on agricultural cooperative finance and agricultural co-operative associations, following the completion of its labors abroad. The organization has established headquarters in Washington with the senate committee on interstate commerce; the American commission on agricultural co-operation, which has co-operated with the Federal commission in its investigation into European methods, has also established itself in Washington, and will compile a report on the subject to be submitted to the governors of thirty-six States and the premiers of four Canadian provinces which were represented by delegates on the United States commission. The members of the commission executly returned from a three months trip abroad, having arrived home from Europe on July 26. In their quest for information on rural credit systems they visited Italy, Hungary, Austria, France, Germany, England, Ireland and Wales. Subcommittees also toured Russia, Denmark, Switzerland, Holland, Belgium, Norway, Sweden, Egypt, Spain and Scotland. A complete report is to be made to Congress by the commission before the end of the year. Since the commission's return, a statement has been issued by its Director General Dr. C. J. Owen, to the State governors' and farmers' organizations, in which he says:—

Value of Organized Rural Population.

"The commission is deeply impressed with the vital importance of a thoroughly organized and united rural population. In this respect the countries of Europe offer a lesson which may not long be disregarded in America without serious consequences. The agricultural interests of most of the European countries visited by the commission are organized along one or more of the following lines: Credit, production, distribution and social organization for the betterment of country life.

"It is the opinion of many of the leaders of this movement in Europe that the question of rural credit ought not to be divorced from co-operation for business purposes and the general organization of community life in rural districts. In some countries visited, agriculture and country life interests generally are thoroughly organized and co-ordinated. The studies of the commission emphasize the necessity of defining the functions, on the one hand, of the government, and on the other of voluntary organizations, in promoting the development of country life. In some of these countries great emphasis is placed upon the value of voluntary associations and such State aid as involves governmental control over the activities of rural organizations is deprecated as tending to stifle the initiative of the people.

Modify European Systems.

"Rural conditions, environment and temperament in Europe differ widely in the various countries and also differ from rural conditions, environment and temperament in America as conditions differ in our several States and provinces; therefore, it may be necessary in some cases to modify these European systems if they are to be adapted to meet the needs of American farmers. At the same time, cooperative effort among the farmers of America might well be more generally employed and the facts gathered should be of great value in developing methods suited to the needs of the farmers in the several sections, States and provinces.

"To this end, the United States Commission, with a

"To this end, the United States Commission, with a membership in the thirty-six States and in four provinces of Canada, has effected an organization, with headquarters in Washington, and invites the aid and co-operation of farmers and all agricultural organizations and persons concerned in promoting a more prosperous and contented rural life as the enduring basis of our material, social and civil welfare. The commission has selected two committees which will devote their entire time to drafting the final report regarding the investigation.

CROPS IN NEW BRUNSWICK

The farmers of New Brunswick are harvesting excellent crops, and much larger ones than was anticipated in the early summer. The potato crop will probably be the largest one on record, and already the question of outside markets is receiving attention. The United States market will be of some advantage if the new tariff in that country is adopted, although there will still be a duty on New Brunswick potatoes. The Munson Line has arranged to give a monthly service between St. John and Cuba for the benefit of potato shippers.

AUGUST FIRE LOSSES

Total is Over Three Million-Many Large Fires

 Fires exceeding \$10,000
 \$2,405,022

 Small fires
 233,915

 Estimates for unreported fires
 395,838

\$3,034,775

The following are the monthly totals of the losses by fire during 1910, 1911, 1912, and 1913:—

January \$ 1,275,2 February 750,6 March 1,076,2 April 1,717,2 May 2,735,5 June 1,500,0 July 6,386,6 August 1,667,2 September 0,2,795,7 November 1,943,7 December 1,444,8	6 \$ 2,250,550 \$ 5 941,945 8 52,380 7 1,317,900 6 2,564,500 0 1,151,150 4 5,384,300 920,000 5 1,123,550 580,750 8 1,506,500	1912. 3,002,650 \$ 1,640,153 2,261,414 1,355,055 2,251,815 4,229,412 1,741,371 1,164,760 883,949 1,416,218 1,184,010 1,760,005	1913. 3,913,385 2,037,386 1,710,756 1,470,622 2,123,868 3,069,446 2,579,698 3,034,775
--	--	--	---

\$23,593,315 \$21,459,575 \$22,900,712 \$19,939,936

Large Fires.

The fires at which the loss was estimated at \$10,000 and over were:—

Athabasca Landing,		
Alta.	business section	\$500,000
Montreal, Que	building	70,000
Toronto, Ont.	August fires	136,356
Wilkins, N.S.	box factory	50,000
Montebello, Que	twenty-nine buildings	80,000
Montreal, Que	factory	100,000
Erin, Ont.	business section	30,000
Hamilton, Ont.	foundry	20,000
Orillia, Ont.		10,500
Montreal, Que.	iron works	100,000
North Battleford, Sask.	store	15,000
Brock, Sask	business section	100,000
Cranbrook, B.C.	lumber mill	35,000
Charlottetown, P.E.I.	warehouse	30,000
Cobalt Ont	factory	25,000
Cobalt, Ont.	hotel, etc.	50,000
Montreal Oue	sash and door factory	25,000
London Ont	lumber mill	30,000
Moose Jaw, Sask	hotel stables	10,000
Sault Ste. Marie	business block	20,000
Wardner, B.C.	garage	10,000
Hepworth, Ont.	planing mill	30,000
Campbellton, N.B.	freight sheds, etc	10,000
Calgary, Alta	stores, etc	10,000
Stratford Beach, Ont.	garage	22,000
Humboldt, Sask	factory and cottages	250,000
Harcourt, N.B.	business section	50,000
Orillia, Ont.	houses, etc.	10,000
Revelstoke, B.C.	storehousehotel	16,166
Holland, Man.	elevator	40,000
Amherst, N.S.	building	10,000
Vancouver, B.C.	business block	14,000
Vancouver, B.C.	engineering works	30,000
Hamilton, Ont	automobile showrooms	10,000
Midland, Ont	lumber yards	15,000
Bridgeburg, Ont	planing mill	250,000
Goderich, Ont	furniture factory	20,000
Sherbrooke, Que	three residences	50,000
Sydney, N.S	Y. M. C. A. building	10,000
Ottawa. Ont	each and door factory	30,000
Marvfield, Sask	husiness section	
Montreal, Que	factory	20,000
Montreal, Oue	sheds	17,000
Montreal, Que	sheds building	14,000
744	8	15,000

Many Buildings Destroyed.

The structures damaged and destroyed included: 90 houses, 45 barns, 27 stores, 12 factories, 10 hotels, 8 sawmills, 5 business blocks, 4 garages, 3 schools, 3 lumber yards, 3 sash and door factories, 3 steamers, 3 restaurants, 2 stations, 1 transformer house, 1 elevator.

There were destroyed: Horses 73, cows 8, calves 9, sheep 16, pigs 20, chickens 200, automobiles 18, 12,400,000 feet of lumber, bushels of wheat 1,600, hay 220 tons, waggons 3, bug-

gies 3, 5 railway cars, 1 grain separator. Of the presumed causes, 39 were attributed to incendiaries, 20 lightning, 18 children and matches, 6 sparks, 3 dropped cigars or cigarettes, 3 spontaneous combustion, 3 mice gnawing matches, 1 each overheated dry kiln, motor burnt out, oil stove exploded, oil stove, picker, defective wiring, gas explosion, friction, defective chimney, candle.

During August 29 lost their lives through fire.

The following are the monthly totals compared with 1909, 1910, 1911 and 1912:—

	1909.	1910.	1911.	1912.	1913.
January	16	27	27	27	14
February	. 8	15	12	11	21
March	16	20	18	24	
April	18	37	20	15	22
May	21	15	28	18	II
June	THE PERSON NAMED IN COLUMN TWO IS NOT THE OWNER.	52	13	6	33
July	4	15	110	9	0
August	17	II	22	16	20
September	10	10	13	6	-9
October	26	16	17	21	
November	34	19	20	22	
December		19	17	28	
Totals	219	256	317	203	150

The fires at which the fatalities occurred were:-

Brockville, Ont. Montreal, Que. Grand Forks, B.C. London, Ont. Strathmore, Alta. New Dundee, Ont. Edmonton, Alta. St. Johns J. of Orleans	burning building coal oil set clothing alight burning building gasoline stove explosion gasoline stove explosion filling oil stove burning building set clothing alight lit fire with coal oil
Quebec	burning building oil stove caught fire burning building

Quebec burning building
St. Marys, Ont. oil stove caught fire
Montreal, Que. burning building
Montreal, Que. burning building
Little River, N.B. set clothing alight
Montreal, Que. set clothing alight
Regina, Sask. set clothing alight

Provincial Fire Losses.

The fire waste in each province for first eight months of this year has been estimated by The Monetary Times, as follows:—

Ontario			. \$6,067,461
• Alberta			. 5,357,028
Quebec			. 3,201,576
Manitoba			. 1.057,112
Saskatchev Nove Cost	van		
Nova Scott	a		
British Col	wick		909.230
Prince Eda	ward Island		. 768,234
Timee Eu	valu Island	32.3544.444	447,567
			\$19,939,936

CANADA INTERLAKE LINE

Payment has been made to those shareholders of Canada Interlake Line, Limited, who deposited their shares for cash under the recent offer made to them, write Messrs. A. F. Ames and Company, Toronto. It has taken a little longer than was anticipated to complete the organization of the new Canada Transportation Lines, and it will, therefore, be about two months before those who elected to take securities of this company in exchange for their Interlake shares will receive their new certificates. It will be recalled that in the issue of Interlake shares which was made in December last, the preference stock was offered at par, carrying a bonus of 15 per cent. in common stock, and holders have now received 107½ in cash, while many investors who purchased the preference stock at from 88 to a little over 90 in the open market have received \$100 a share. This has, no doubt, been pleasing to the holders, in view of the fact that many substantial securities have shown declines in the quiet markets which have obtained during the current year.

The eleventh annual convention of the Dominion Association of Chartered Accountants opened at Winnipeg on Tuesday.

An English corporation, the Canadian Resources and Development Company, has taken hold of Port Arthur's housing problem. The firm has a tract between the two cities cleared of bush and opened up with well made roads. They are embarking on building high-class workmen's cottages.

MUNICIPAL FINANCING

Ottawa Disposes of Its Issue to Toronto and Boston Bond Houses-Raising Debenture Interest

Ottawa disposed of its issue of debentures for general civic improvements, etc., amounting to \$928,706, to Messrs. G. A. Stimson and Company, of Toronto, for 94.55, and the school bonds, amounting to \$230,000, to Messrs. W. Harris and Company, of Montreal and Boston.

The bids were as follows:-

Geo. A. Stimson & Company, Toronto N. W. Harris & Company, Montreal and		School bonds.
Boston Bank of Otfawa Dominion Securities Corporation Wood, Gundy and Company, Toronto Murray Mather and Company, Toronto E. H. Rollins and Company, Boston Dominion Bond Company, Montreal C. Meredith and Company, Toronto	91.77 91.43 92.03 90.27 94.47	92.379 91.77 91.43 90.59 90.27 90.47

The different purposes and terms of years for which the amounts will be spent are as follows:—City's share local improvements, \$142,159.89, 20 years; local improvements amounts will be spent are as follows:—City's snare local improvements, \$142,159.89, 20 years; local improvements, \$145,150.23, 20 years; local improvements, \$860.43, 20 years; local improvements, \$17,545.21, 20 years; local improvements, \$144,590.64, 20 years; water works (aqueduct, etc.), \$85,000, 30 years; annex, Howick Hall (Lansdowne Park), \$12,000, 20 years; electric, \$150,-Hall (Lansdowne Park), \$12,000, 20 years; electric, \$150,000, 30 years; Keefer Street drain, \$2,400, 20 years; water works, \$78,000, 30 years; water works, \$35,000, 30 years; artesian wells, \$15,000, 20 years; water works, \$4,000, 30 years; water works, \$4,000, 30 years; water works, \$8,500, 30 years; Preston Street sidewalks, (moving), \$10,000, 20 years; bacteriological laboratory (equipment), \$10,000, 20 years; Smallpox Hospital, (equipment, etc.), \$10,000, 20 years; Kent Street relief sewer, (extension), \$7,500, 20 years; parks, \$51,000, 40 years; total, \$928,706.40.

Calgary's Needs and Proposals.

Saturday, September 27th, has been chosen as the date upon which the ratepayers of Calgary will express their wishes with regard to the \$2,300,000 by-laws for various municipal improvements. It is thought by having the vote on Saturday, to obtain a thoroughly representative opinion. As the city has more than ten thousand qualified resident property owners, the outcome is awaited with interest. The matter of issuing city bonds to citizens was discussed at the meeting of the city's finance committee, and the proposal was received favorably, though no definite action was taken. Information upon the subject will be obtained from other cities. The finance committee decided to recommend that the city solicitor be instructed to petition the Alberta legislature for permission for the city to raise the interest rate on a large block of securities from 4½ per cent. to five per cent. It has been found that the money market will not take 41/2s, and that in order to dispose of them they must be raised to fives.

"I think the legislature would give the city power to take that action. They realize the change in the financial situation, so there should be no difficulty in obtaining the consent of the government," suggested one of the aldermen.

A by-law was given readings changing the interest fixed on by-law No. 10 of 1913, from 6 to 7 per cent. at the Point Grey council. This by-law authorized the borrowing of \$250,000.

North Vancouver bonds may be placed before the public in units of \$100 if the suggestion made to the council is adopted. The treasurer reported there is little or no demand in London for short-time local improvement bonds, and proposed that the issue be sold over the counter in his The plan was referred to the finance committee for consideration.

Vancouver May Have Overdraft,

At the end of the present financial year, despite Van-couver's economy, there may be an overdraft which, although not as large as the existing one of \$1,631,336.11, will be in the neighborhood of \$800,000.

The proposal of the Calloby Advertising Company that Vancouver authorize it to sell local debenture bonds through a publicity campaign was not entertained.

Mayor Hardie and Alderman Williamson, of Lethbridge, are visiting Eastern Canada to dispose of an issue of that city's bonds.

"I see there is some disappointment in Canada at the failure of certain Canadian municipal loans, but with the whole world coming to London for money, with places elsewhere offering higher interest and giving security equal to that of the Canadian municipalities, this was to be expected." So said Lord Northcliffe, at Quebec.

"If it were not for the sentimental interest taken in Canada," he continued, "the loans would not have done as well as they have. Statements made in Canadian newspapers that attempts have been made to crab Canadian loans in London are preposterous."

Changes in Canadian bonds last week are cabled as follows:-Dominion of Canada loan, redeemable 1938, 3 per cent., 83-85; Province of Quebec issued, in Paris, 1919, 4½, 100-102; Province of British Columbia, 1941, 3 per cent., 77-79; Dominion of Canada, registered, 1938, 3 per cent., 83-85; Newfoundland inscribed, 1945, 3½ per cent., 90-92; Province of Saskatchewan, registered, 1951, 93-95; Victoria, B.C., sterling bonds, 1920-60, 86-89.

POOR IMITATION OF CANADA'S BANK ACT

That is How Well Known New York Professor Describes United States Currency Bill

That the Glass-Owen currency bill of the United States is a poor imitation of the Canadian Bank Act was the opinion expressed by Professor Joseph French Johnson, Dean of the New York University School of Commerce, Accounts and Finance, a well-known and practical man, in an interview with *The Monetary Times* this week. The professor thought that because Secretary of State Bryan had passed a resolution at the Democratic convention, unfavorable to the establishment of a central bank, the democrats were now trying to frame a banking bill in accordance with the Bryan resolu-tion but in reality on the central bank principle.

Like Twelve Wild Horses.

"We have, in the United States," said Professor Johnson, "tried every financial and banking experiment, except this The present currency bill is akin to a man in a vehicle, representing the federal currency board holding the reins of twelve horses but each with a jockey, representing the proposed twelve local boards. All the jockeys will be pulling a different way against the chief driver or the federal board, with what result one can imagine. Every local board will want a maximum amount of gold in times of stress and each district, through its local board, will be fighting the other with that end in view.

"The United States Chamber of Commerce passed a resolution favoring an advisory committee of bankers who would be paid a salary in keeping with the office, who would sit at the meetings of the federal board, be constantly in touch with and advise them. An advisory committee will be appointed but they will neither be paid nor will they attend the sessions of the federal board unless specially invited." Professor Johnson thought this would not work satisfactorily.

Not Much Like Canada's Act.

He added that some people in the United States thought the Glass-Owen currency bill would give that country a system similar to that of Canada but on examination of the two would show the Canadian system much superior, and indeed there were few points of resemblance.

Professor Johnson, who was a visitor to Toronto this week, thinks a good deal of the Canadian banking system, which he examined a few years ago on behalf of the National Monetary Commission of the United States. His report comprised about 200 pages and several charts.

"Canada's credit still shines brightly in London, will continue to do, providing care is exercised by those Canadians who are prominent in the financial world. It would be a mistake, of course, to say that Canadian propoa year or two ago in the money market of the world. The mere presence of the Canadian label on an issue no longer ensures its success. To be successful, the issue must bear the unquestionable stamp of merit. In view of the great fragment the property of the great fragment the stamp of the great fragment t financial stringency brought about by the recent Balkan war, London has necessarily to exercise greater care than ever in the process of loosening the strings of the money Canada, which, for a great many years to come must be a very heavy borrower, will, however, always enjoy favor in London as long as money is asked for the working out of sound and legitimate enterprises only."—W. L. Palmer, of London Financial News, now visiting Canada.

MARKETING CANADA'S GRAIN

VI.

SELLING BY SAMPLES

Commissioners Suggest Time is Ripe for Markets

The natural way of selling an article is to show it to When its volume becomes very large, as in the case of Canadian grain, this method becomes impracticable, with the result that there is shown instead either a sample of it, or a certificate stating its qualities according to the judgment of men accepted by both parties as competent and as disinterested.

Some countries sell by sample alone. The United States combines sample trading and trading by grades in every one of its grain markets. Canada is unique in having enacted legislation which made sample trading impossible. For in the terminal elevators through which most of the grain must pass, individual lots are merged in the general bin containing the grade to which the lots belong, and no trader can give a special price for a lot, the identity of which he cannot preserve.

The grading system undoubtedly cheapens transporta-tion and storage, gives buyers and sellers the advantage of expert opinion on the grain offered, makes easier the financing of the grain by means of warehouse receipts, facilitates trading on the Exchange, and in many ways assist the production, transportation, storing and trading of grain. And if a perfect set of grades could be found, a set that would represent differences in value, and that would give no privilege to any class or interest, much could be said in favor of the Canadian plan of making sample trading impossible.

Grain Crown in Certain Districts.

Few would claim perfection for the set of several hundred grades which were recognized until lately. That set of grades tends to rob the grading system of much of its value, tending, as it did, to confusion, and to the reduction of the storing and handling capacity of the elevators; and apart from these objections, few would claim that the differences fairly represented the milling value of the grain. Western milling companies show a preference, and give a small premium, for grain grown in certain districts. They buy this grain and they do not need to send it to the terminal elevators, where it would be marged with grain of the same vators, where it would be merged with grain of the same grade from other districts. They experience, therefore, no competition from those who send their grain to the terminals.

In every grade there are choice individual lots. For these the general grade price is too low. There is much grain slightly bleached, or slightly smutted, that really is as good as grain in high grades, but the law classifies it "bleached" and "smutted" and prevents the producer getting anything like its value. Western mills may give a small premium over the grade price for such grain, but there again the system of grading and binning gives them the field to them. tem of grading and binning gives them the field to them-selves. As a commercial question there is no doubt whatever that the co-existence of the two methods of trading— by sample and grade—is preferable to the sole existence of

The main objections to sample trading are two in number. One is about mixing the grain and the other is about transporting it. The one comes from some of the producers and the other from some of the railway men.

Mixing and Milling.

It is not denied that nature mixes, and that her mixtures have to be corrected before the grain is ready for milling. Part of the process may be done in the elevators, but part, it appears to be held, must not be done except in the mills. It is indeed charged that even in the terminal elevators mixing is done, and it is suspected by some that there is mixing practised in some of the transfers elevators, Canadian and American, through which Canadian grain passes to the foreign markets.

But the argument is that mixing will be profitable to the terminal elevators, and that none of that profit will go to the producers. Only the terminal elevators will have, it is said, mixing facilities. Only they then will be able to secure the lots of grain that have special mixing values, and as the mixing will lower the grades of export grain, the export price will fall, and upon this lowered export price the price paid to the producer will be based.

(To be Concluded.)

LONG SAULT DAM SCHEME

Is Condemned by the Conservation Commission—Strong Reasons Advanced

The project for damming the Long Sault rapids, which created so much discussion last year, is condemned by the Conservation Commission, Ottawa. Plans that were filed in 1910 have not been approved, and the New York State legislature has revoked the charter under which the pany concerned had secured certain rights on the United States side. Behind the project was said to be the Aluminum Trust, which sought a monopoly of half a million horsepower.

The Conservation Commission opposes the scheme on

the following grounds:-

(1) That the Ashburton treaty provides that "The channels in the River St. Lawrence on both sides of Long Sault, Croil and Barnhart Islands," shall be equally free and open to the ships, vessels and boats of Great Britain and the United States. No constructions which would interfere with navigation in the slightest degree can be erected in any of the said channels without the consent of Great Britain.

Serious Damage Might Result.

(2) It is quite possible that serious damage would result from the construction of the works. Engineers have it is true, given an opinion that there is no probability of such damages. On the other hand, the opinion of the residents along the shore and the most experienced navigators and observers is apparently almost unanimous in holding that the probability of serious damage is very

strong.

(3) The proposed diversion of water by the dam between the Long Sault Island and Barnhart Island would take from the main navigable channel between Barnhart Island and the United States mainland about 50 per cent. of its water. The effect of such a diversion of water from

the navigable channel is impossible to estimate.

(4) The construction of the dams in question will result in compelling navigation (other than by the Cornwall Canal) to follow a new route known as the South Sault Channel. Experienced navigators are of the opinion that this route will be much inferior to that now followed.

Small Expenditure in Canada.

(5) The time will undoubtedly arrive in the history of Canada, when deeper navigation upon the St. Lawrence will require to be provided for by the Canadian Government. Should the works proposed by the St. Lawrence Power Company be constructed, the government would no longer have a free hand in undertaking such an enterprise.

(6) The proposed scheme of the St. Lawrence Power Company contemplates making use of the Canadian side of the river simply as a convenient landing place for a dam. A very slight examination of the plans of the company is sufficient to make it clear that only a small portion of the contemplated expenditure will take place in Canada, and only a very small proportion of the total power developed will be developed in Canada.

(7) Looking at the whole scheme, it does not appear

that any serious attempt can be made to show that Canadian requirements or Canadian interests are an appreciable factor

in the plans of the company.

No Market for Power.

(8) No market exists at the present time upon the Canadian side for the power proposed to be developed, or for any adian side for the power proposed to be any large quantity of power is required in the territory tributary to the proposed works it can be otherwise divided.

(9) Should the time come when further power is demanded by Canadian interests, and the placing of a dam across the St. Lawrence River is determined upon, one-half of the power to be generated thereby will belong of right to Canada, and should be permanently retained for Canadian use without any exception or qualification.

Regarded as Illusory.

(10) The suggestion that power can be generated on the American side, or generated on the Canadian side and exported to the United States, and that thereafter, when it exported to the United States, and that thereafter, when it is required in Canada, the company can be ordered to deprive its United States customers of the power and deliver it in Canada, is regarded as being entirely illusory.

(11) The time will undoubtedly come when the powers will be of enormous value. The present proposal contemplates giving away a valuable asset, without substantial consideration, to a foreign company.

(12) The obvious conclusion from the facts also

(12) The obvious conclusion from the facts above recited seems to be that the plain duty of Canada is to retain her rights, ownership and jurisdiction absolutely unimpaired and untrammelled.

CANADA HAS FOUND FINANCE IN LONDON TOO SIMPLE

Discussing the famine of capital, the London Economist says: "Without being unnecessarily bearish, we may perhaps suggest that the young countries which have been so freely financed by Europe in the last fitteen years are passing through a phase that corresponds to the experience of the young, enterprising firm. The promise of Canada is undisputed, but there is not the same confidence in Canadian promotions, partly because so many fingers have been burnt in land companies, or timber limits, or manufacturing corporations. No doubt also the borrowing of municipalities has in the past been made far too easy, and as we look back in the light of current rates on some of the issues of four or five years ago, we can only wonder how the English investor five years ago, we can only wonder how the English investor ever came to put his money into them. There is, we think, a general feeling that Canada has found finance in London too simple, and that her natural enterprise has been overencouraged.

"Argentina is not the popular tune that it was five years ago, mainly because her railways have been less prosperous, and because the English investor now realizes that even in the Argentine it is possible to spend capital without an immediate return of interest. The readiness of British capitalists to supply funds enabled the Argentine Government to set the railways competing for the right to build, and to force the growth of railroad mileage with comparatively little regard for the interests of the railway shareholders. The finance of these Argentine companies is not likely to become easier in the next two years. In Mexico the illusion of a settled Government has been shattered since the fall of Diaz, and the rate of interest has suddenly jumped to an almost prohibitive figure. The bank manager, to return to our simile, has taken fright, and the country suddenly finds the tap turned off with a jerk. "Argentina is not the popular tune that it was five years

"This change in the attitude of the European capitalist will not, we think, be denied by anyone conversant with English finance, and in considering whether the rate of interest is going to fall, whether the famine of capital is going to continue, the fact that the change is taking place is of great significance. If the taps which supply capital to the new countries were suddenly turned off, the rate of interest, so far as they are concerned, would go up, and their development would be checked."

ONTARIO'S FIELD STATISTICS

The following statistics of the principal field crops of Ontario for 1913 show the acreage as compiled from individual returns made by farmers to the Ontario bureau of industries, and the yields as estimated by a staff of correspondents, who give probable yields according to conditions on August 11th, 1913.

Fall wheat: 646,533 acres will produce 15,835,814 bushels, or 24.5 per acre, as against 759,888 acres, 15,039,885 bushels, and 19.8 in 1912. The annual average for 31 years, 1882-1912, was 17,788,243 bushels, and 21.0.

Spring wheat: 116,581 acres, 2,012,984 bushels, or 17.3 per acre; as against 123,080 acres, 2,302,329 bushels, and 18.7 in 1912. Average, 16.0.

Barley: 623,658 acres, 17,295,811 bushels, or 27.7 per acre, as against 647,382 acres, 19,232,275 bushels, and 29.7 in 1912. Average 27.8.

Oats: 2,699,459 acres, 95,379,405 bushels, or 35.3 per acre, as against 2,601,735 acres, 98,444,807 bushels and 37.8 in 1912. Average, 35.6.

Rye: 118,429 acres, 2,017,965 bushels, or 17.0 per acre, as against 105,949 acres, 1,839,675 bushels, and 17.4 in 1912. Average, 16.4.

Peas: 177,303 acres, 3,190,613 bushels, or 18.0 per acre, as against 221,524 acres, 3,667,005 bushels, and 16.6 in 1912. Average, 19.2.

Beans: 66,639 acres, 1,201,005 bushels, or 18.0 per acre, as against 69,703 acres, 1,182,132 bushels, and 17.0 in 1912. Aver-

Hay and Clover (not including alfalfa): 3,261,139 acres, 3,543,957 tons, or 1.09 per acre, as against 3,177,410 acres, 4,760,502 tons, and 1.50 in 1912. Average, 1.46.

The acreages in other crops for which no estimates as to The acreages in other crops for which no estimates as to yield have been made at this date are as follows: buckwheat, 228,279. against 205,893 in 1912; corn for husking, 299,871 and 301,251; corn for silo, 388,138 and 377,982; potatoes, 159,661 and 158,888; mangel wurzels, 54,568 and 60,103; sugar beets, 19,083 and 21,054; carrots, 2,400 and 2,742; turnips, 97,572 and 101,529; mixed grains, 414,517 and 448,402; alfalfa, 127,707 and 189,959. 167,707 and 189,959.

There are 3,120,146 acres of cleared land devoted to ture; 268,487 in summer fallow; 306,746 in orchard; 24,360 in small fruits; 11,136 in vineyard; 55,029 in farm gardens; 41,063 in rape; 7,431 in flax; 12,137 in tobacco (Essex 6,490, Kent

VALUE OF LIFE INSURANCE

XXVIII.

Risks of Delaying Insurance

BY C. A. HASTINGS.

I need not detail the importance of insuring early; everybody recognizes this, but very few people appreciate it. Of course, the best age to insure is the year one, and it up to the parents and guardians to confer this very valuable boon on the child, and if the policy is chosen with care, there are many different advantages to be derived.

So many men express their appreciation of assuring early in life, and many of them assert that they intend to carry out their intentions forthwith, but they do not do so—thereby forcing a great risk on their dependants, to say nothing of increased premiums, if they are fortunate enough to get it later. Many a man has found himself in impaired health, and then blames every company that will not accept him, and if any company does so with a lien he blames that company also. This man evidently thinks he is the only policyholder, or that the company should accept his risk at the cost of the other policyholders, who have passed first class examinations.

Delay Never Receives Consideration.

Why any company should confer this blessing, for which he has none to blame but himself, passes all understanding. Nevertheless, delay never receives any consideration, and the man who hesitates is wasting more than time, for he is compelling his family to carry risks which he has no right to do—if he left them during his lifetime, the law would get after him. Is the crime any the less if he leaves them in want by early demise? Furthermore, in the event of him, at last, being able to make up what it pleases him to call his mind his premium is not only higher but he had lost in mind, his premium is not only higher, but he has lost in-terest on his capital as well.

Cost is Money Saved.

Many men will argue it does not matter because they have reached an age of forty or forty-five, but looking at a risk that has passed is not the right way to look at it. It is the present and the future that man must look to, but, home truths are not appreciated, and a man, by putting off insurance, compels his family to bear a risk which could be thrown, by insurance, upon institutions that are a refuge and a strength (if proper choice be made) to everyone who has sought their protection, while the "cost" of so doing is not money spent but money saved.

The first article in this series appeared March 1st, 1913.

NEW BRUNSWICK'S LUMBER INDUSTRY

(Special Correspondence.)

St. John, N.B., Sept. 3rd.

Premier Flemming says that of ten thousand four hundred square miles of timber limits controlled by the province, all but seven or eight hundred square miles have been or will be taken up under the new Crown Timber Lands Act, which he finds to be working out satisfactorily.

which he finds to be working out satisfactorily.

Because of a dispute about wages, all the saw mills at St. John, with one exception, have been idle since early in June. In the one that is now running, the men went back at the old rate of pay. There is still no indication of the others getting up steam. One result of the trouble has been that lime kilns which derived fuel from the waste of the saw mills are also idle, and St. John is now importing lime from the State of Maine. Enormous quantities of logs are stored, and even if the mills resumed operations at an early date, all of the logs could not be manufactured this year. Of course, there has been a great falling off in the export of lumber from this port. In all other parts of the province the mills have been running, and the lumber shipping trade active. There has been no trouble of any sort in connection with the shutting down of the mills at St. John, since all the men were able to secure other employment, because of the amount of building and general construction work in progress.

The Pokick Land and Water Company, Limited, is seeking incorporation with \$90,000 capital to carry on at Dumfries, York county, extensive lumber operations. The company controls some eighteen thousand acres of valuable timber lands. Most of the members of the company are Americans from the State of Maine.—H.

EIGHTY-SIX MILLIONS OF INVESTMENTS

This is Saskatchewan's Record-Loan Companies Have Placed the Largest Amount

Over \$86,000,000 represented the investments in Saskatchewan in 1912 of loan, trust and insurance companies, as the following table shows:-

Investments of Companies,	Amount Invested in
1912.	Saskatchewan.
Loan	\$47,133,318
Trust	
Life insurance	
Fire insurance	

\$86,833,510

Over half the amount has been invested by loan com-Over half the amount has been invested by foan companies. No less than 68 of these companies are doing business in the province. They hail from all parts of Canada, the United States, Great Britain and Holland. Some of them, by the way, are not of the highest standing. The following table, compiled by The Monetary Times, shows the number in each class of company doing business in Sas-

	Number doing busines in Saskatchewan.
Companies.	
Loan	68
Trust	28
Life insurance	27
Fire insurance	16
Accident and general insura	ince 3

Several Companies With Large Investments.

The loan companies which have invested over \$4,000,000 are as follows :-

Company.	Amount Invested.
Canada Permanent Mortgage Corporation	\$5,004,862
North of Scotland Canadian Mortgage Company.	4,523,940
Mortgage Company of Canada	
Trust and Loan Company of Canada	5,682,759

The trust and insurance companies which have invested over \$2,000,000 are these:-

A STATE OF THE PERSON OF THE P	Amount
Company.	Invested.
	Company \$2,661,139
Royal Trust Co	mpany 3,063,445
	Trusts Corporation 2,105,889
Canada Life As	surance Company 3,363,303
Confederation L	ife Association 2,515,422
	Assurance Company 3,995,155
Mutual Life As	surance Company of Canada 2,915,744
Manufacturers'	Life Insurance Company 3,719,318
Law Union and	Rock Insurance Company 2,123,656

The figures relating to the business of fire insurance companies doing business in Saskatchewan and licensed under the fire insurance act of the province, are as follows for 1912. Preliminary statistics were printed in *The Monetary Times* last week.

Gross amount written	\$97,840,491	
Premiums thereon	2,298,237	
Net premium income	2,072,202	
Net amount at risk, December 31, 1912	86,414,522	
Fire losses	801,464	

The hail insurance business in Saskatchewan is sum marized as follows:-

Amount of risk			 	 		 		. 9	\$19,016,628
Premiums (cash	basis)	 		*				1,110,625
Losses paid .			 						797,169

The amount of tornado insurance at risk in 1912 was \$2,-656,343, the premiums \$13,394, and the losses only \$80.

Heavy Premiums Collected.

The premiums collected by the various insurance companies in Saskatchewan in 1912, are summarized as follows in the report just issued by the registrar of joint stock companies and the superintendent of insurance for the pro-

Insurance premiums in	Amount,
Saskatchewan.	1912.
Life	\$1,570,949
Fire	
Accident and guarantee	361,803
Hail	1,000,880
Live stock	30,133
Automobile	3.988
Tornado	2,656,343
	\$7,848.025

Considering the number of automobiles in Saskatchewan, the premium income for automobile insurance is surprisingly small. On the other hand, in view of the good climate in Saskatchewan, the business written in tornado insurance is surprisingly large. This was due to the Regina cyclone. A disaster such as that will probably never happen again. The tornado insurance losses were only \$80—two chimneys blown down.

The report containing the statistics noted above is a tribute to the increasing popularity of the progressive province of Saskatchewan as an investment field.

NEW AUTOMOBILE INSURANCE COMPANY

The Motor Union Insurance Company, a new company to insure automobiles for all risks is selling capital stock. Those behind it are Mr. Maclean Stinson, Toronto, and Mr. T. G. Parkinson, of England.

The following gentlemen have consented to act upon the The following gentlemen have consented to act upon the permanent board of directors: Messrs. T. G. Wallace, M.P. Woodbridge; S. McNairn, president S. McNairn and Company, Limited, grain merchants and exporters, Toronto; W. J. Lovering, wholesale lumber, Toronto; F. E. Mutton managing director J. J. Gibbons, Limited, Toronto, past president Ontario Motor League; and John A. Campbell, M.D. Blenheim, Ontario.

BELDING-PAUL PASSES DIVIDEND

Monetary Times Office, Montreal, September 3rd.

The Belding-Paul Corticelli Company has passed the dividend on its preferred stock. The following item contains the notice to shareholders:

"Notice is hereby given that the directors of this company after carefully considering the auditors' report, for the first half of its fiscal year, which was submitted at a meeting held on August 29th, 1913, resolved to defer payment of dividend on the 7 per cent. cumulative preferred stock until further notice."

This is a somewhat disappointing climax to the early history of the Belding-Paul Corticelli Company. It may be recalled that this company was formed a couple of years ago—early in 1911—being an amalgamation of Belding-Paul and Company, the Corticelli Silk Company and the Cascade Narrow Fabric Company, which had been engaged in the silk business here for many years. The capitalization given the new company was as follows:—

	Authorized.	Issued.
Common	\$1,250,000	\$750,000
Pref. Cum. 7 per cent	1,250,000	850,000
Debentures	1,000,000	750,000

The report for the year ended November 30th, showed a net profit for the year of \$134,470. Out of this was paid \$37,613, being interest on debentures; \$59,808 being paid \$37,613, being interest on debentures; \$59,808 being dividend on preferred stock; besides which \$21,931 was provided for depreciation to plant and \$8,750 for sinking fund. This made a total of \$128,103, the balance of \$6,366 being surplus for the year. There was at the debit of profit and loss account at the beginning of the year \$2,552. This being deducted from the surplus of the year, left the amount of \$3. 814 to the credit of profit and loss at the end of the year.

Explaining the poor showing by the company, the president stated that the market for ribbons had been very poor on account of the fashion having changed. There was evidence of a change in this direction, however, which ought to benefit the company. The company had also suffered losses through changes in the management of its ribbon depart one of the difficulties being a strike.

Although the company has just been compelled to pass its dividend on its preferred stock, those who are informed concerning fashions state that ribbons will be more popular. Ribbon manufacturers will reap the benefit from this, and at least one department of the Belding-Paul Corticelli Company should show increases in earnings over last year.

Boards of trade of the Shuswap district, B.C., in the middle lower interior of British Columbia, have agreed to form a central association.

"I have seen thirty harvests in Western Canada, and this year's will be equal to any of them." Mr. G. H. Shaw, general traffic manager Canadian Northern Railway.

REVIEW OF THE MONTH

Canadian Flotations in London-Investment Offerings-New Stock Exchange Listings

SPECULATIVE AND INVESTMENT OFFERINGS

The following offering was among those made in Canada during July :

Spanish River Pulp and Paper Company, which recently absorbed the Lake Superior Paper Company. \$1,000,000 7 per cent. preference shares to shareholders.

NEW STOCK EXCHANGE LISTINGS

A block of £141,780 additional bonds or Price Bros. and Company, Limited, were listed on the Montreal Stock Exchange in August. The new listing comprises the bonds purchased a short time ago by the Royal Securities Corpora-The issue brings the total outstanding bonds of the company from \$5,110,000 at the beginning of the year to \$5,-800,000, or within \$200,000 of the authorized issue. Another bond listing on the Montreal Exchange was \$3,500,000 Nova Scotia Steel and Coal Company bonds.

Nova Scotia Steel and Coal Company, Limited, listed the following bonds on the Montreal Stock Exchange. \$3,500,000 currency and £513,680 sterling, these bonds are interchange-\$3,000,000 debenture stock.

Ames Holden McCready, Limited, listed 35,000 shares common stock, 25,000 shares preferred stock. \$475,500 and \$140,000 (fractional certificates.) £103,600 interchangeable 6 per cent. thirty year first mortgage, sinking fund gold bonds, due 1st April, 1941, on the Montreal Stock Exchange. The Canadian Car and Foundry Company have listed on the

Montreal Stock Exchange \$1,000,000 of 6 per cent. first mortgage gold bonds of which £57,540 and \$39,400 have been issued.

Price Brothers and Company, Limited, listed bonds of the above company, to the amount of \$708,900 on the Montreal Stock Exchange.

CANADIAN FLOTATIONS IN LONDON IN AUGUST

The following flotations of interest to Canadians were made in London during August :-

Grand Trunk Railway. -£500,000 5 per cent. 5-year notes

Canadian Northern Railway. -£1,500,000 5-year 5 per cent. notes at 98.

Vancouver, B.C.—£96,900 5 per cent. debentures North at 05.

AUGUST DIVIDEND CHANGES

Belding Paul Corticelli, Limited, directors deferred the quarterly dividend on the preferred, usually declared about this time.

ALBERTA'S CRAIN MARKETING FACILITIES.

(Special Correspondence).

Calgary, September 3.

Added grain marketing facilities for Alberta and that portion of Saskatchewan which may elect to use the Panama Canal route for transportation, are forecasted in the official announcement by Hon. Robt. Rogers that the third government interior terminal elevator will be erected at Calgary. Following this is the report of the provisional directorate of the Farmers' Elevator Company, which announces that fortysix line elevators will be ready to handle grain this fall. These latter are the outcome of the representations made to the provincial government last winter, when legislation was passed whereby the government provides 85 per cent. of the money necessary to build elevators, when the grain growers put up the balance.

As twenty locations were required before this legislation could become operative, the United Farmers of Alberta and the Grain Growers' Grain Companies, took hold of the prowith the result that the forty-six places have subposition, scribed the necessary stock. Five per cent. interest on the loan, and repayment within twenty years, are the terms on which the government deals with the farmers' elevators.

The interior terminal elevator for Calgary will cost \$1,-500,000, and have an initial capacity of 3,500,000 bushels. So much was the city council impressed with the possibilities to be developed in the grain and milling business, by the construction of a terminal elevator here, that, before the official announcement, it had secured a large block of property adjacent to the proposed elevator site, ready for the time when milling companies will require the land.

MONEY MARKETS

Messrs. Glazebrook and Cronyn, exchange and bond brokers, Toronto, report exchange rates as follows at closing:

Between Banks

	200011	con Danas.	
N V 6-1	uyers.	Sellers.	Counter.
N.Y. funds	. 3.64	p.m. 1-64 dis.	41 . 41
Montreal funds	. IOC.	dis. par.	1/8 to 1/4
Sterling—60 days	. 81/2	8 9-16 8 13	3-16 8 15-16
do. demand	. 9/4	9 5-16 9 9	9-16 9 11-16
Rates in New York:	93/8		1-16 9 13-16
Sterling 60 days? sight		Actual.	Posted.
Sterling, 60 days' sight do. demand		482.40	4831/2
donalid		485 70	180

BANK CLEARING HOUSE RETURNS

The following are the figures for the Canadian Bank Clearing Houses for the weeks of September 5th, 1912; August 28th, 1913; September 4th, 1913, with percentage change:

	sept. 5, '12.	Aug. 28, '13.	Sept. 4, '13.	Ch'g %
Montreal	\$50,125,140	\$44,450,697	\$45,035,481	—IO. I
Toronto	37,851,047	35,208,131	33,902,285	-10.4
Winnipeg .	21,525,238	21,422,045	19,809,062	- 7.9
Vancouver .	11,950,168	10,014,505	10,960,176	- 8.2
Calgary	4,269,314	3,937,230	4,188,157	- 1.8
Ottawa	3,169,069	3,353,148	3,337,206	+ 5.3
Edmonton .	3,572,208	3,219,752	3,454,155	- 3.2
Victoria	3,390,020	2,984,895	3,437,994	+ 1.3
Hamilton .	2,736,759	3,067,327	2,920,898	+ 6.7
Quebec	2,935,343	3,043,714	2,906,301	9
Saskatoon .	1,757,756	1,341,992	1,290,981	- ·9 - 2.6
Regina	2,221,226	1,633,076	1,684,504	
Halifax	1,752,667	1,781,003	2,164,993	—24. I
St. John	1,610,944	1,467,367	1,380,411	+23.5
London	1,418,758	1,436,721	1,330,603	-14.2
Moose Jaw .	1,115,517	971,274	827,478	- 6.2
Fort William	533,241	958,757	800,262	-25.8
Lethbridge .	554,014	434,886		+50.09
Brandon .	483,440	448,027	388,015	-29.7
Brantford .	453,568	553,792		
T		- 333,792	520,750	+14.7
Totals	\$153,425,446	\$141,728,429	\$	
New Westmin-				
ster		504,883	478,022	
Medicine Hat		531,756	469,980	
			1,3,900	

AUGUST BANK CLEARINGS

The following are the returns of Canadian Bank Clearing Houses for August, 1913, and July, 1913, with percentage increase or decrease over August, 1912:—

		THE RESIDENCE OF THE PARTY OF T	A CONTRACTOR OF THE PARTY OF TH	Market Co. Market Co.
Brandon	Aug., '12.	July, '13.	Aug., '13.	Ch'g %
Danast. v		-173-1000	\$ 2,230,260	-11.08
Colgaria		2,843,605	2,355,449	+ 4.6
Calgary	,4-0,030	19,725,926	18,692,392	-16.8
Edmonton	18,306,531	18,405,035	15,770,803	
Fort William.	3,002,987	4,936,000		_13.8
Halifax	8,158,190	9,658,991	4,0-3,409	+33.7
Hamilton		15,829,697	8,755,036	+ 7.3
Lethbridge .		2,390,879		+53.3
London	6,691,850	2,390,079	, , , , , , ,	-29.7
Medicine Hat	••••••	7,700,705	7,207,250	+ 7.6
Montreal		2,654,598		
Mass. T.	254,933,718	243,647,783	233,600,268	- 8.3
New Westmin-	5,118,419	4,365,191	4,054,051	-20.7
ster		2,496,289	3,353,651	
Ottawa	21,106,208	18,381,355	16,069,620	-23.8
Quebec	12,976,297	15,666,875	13,483,042	+ 3.8
Regina	9,401,192	9,632,905	8,381,642	-10.8
Saskatoon	9,122,020	7,484,875	6,186,479	
St. John	7,837,351	7,635,850		-32.7
Toronto	167,989,004	179,588,146	6,585,673	-15.9
Vancouver	55,929,314		158,540,281	- 5.6
Victoria	16,254,589	51,411,870	47,435,329	—I5.I
Winnipeg	108,553,442	15,428,229	14,133,320	-13.04
,	100,553,442	120,226,677	98,940,525	- 9.1
Totals	\$749,168,069	\$762,707,575	\$605,288,217	

The new Canadian Northern Road from Toronto to Ottawa will be opened about October 15th. The line is one of the main connecting links of the Canadian Northern Ontario lines, and will open a straight connection from Northern Ontario and Toronto to Montreal and Quebec.

AMONG THE LIFE UNDERWRITERS

Mr. J. B. Morissette, President of the Dominion Association, to be Dined at Quebec

The Ouebec province life underwriters' associations are naturally pleased with the honor bestowed upon one of their




J. B. MORISSETTE, QUEBEC. President, Dominion Life Underwriters' Association.

number, Mr. J. B. Morissette, by the Dominion Life Underwriters' Association, in electing him as president of the association. It was a graceful tribute to the energy which the French-Canadian underwriters and their colleagues in the province have for many years put into the association movement. The officers and members of the Quebec Association are tendering a banquet to Mr. Morissette at the Chateau Frontenac Hotel, Quebec, on Monday.

Presentation to Mr. Stanford.

One of the many pleasant events of the Life Underwriters' Convention at Ottawa was the presentation to the indefatigable secretary of a gold chain and pencil case.



C. J. ALEXANDER, RICHMOND, QUE. Executive member, Dominion Life Underwriters' Association.

This took place at the executive committee's meeting and thanks were briefly tendered by Mr. Stanford who expressed himself as earnestly in sympathy with the work.

A full report of the convention appeared in The Mone-

tary Times last week.


The officers of the Dominion association for the coming year are as follows:-

Honorary president-J. A. Tory, Toronto.

President-J. B. Morissette, Quebec.

Vice-presidents—J. A. Johnston, Calgary; A. J. Meikle-john, Ottawa, and the president of the National Association of Life Underwriters.

Executive Committee—Brantford, John Burbank; British Columbia, W. J. Twiss; Brandon, E. Daw; Brockville, H. B. White; Central Ontario, Gordon Hall; Calgary, P. A. Wintemute; Cape Breton, A. R. McIsaac; Edmonton, Dunlop; Eastern Townships, G. J. Alexander; Grey and Bruce, R. W. McGregor; Guelph, F. B. Hilliard; Hamilton, W. H. Seymour; Huron, Thos. Jolliffe; Kingston, J. B. Cooke; London, V. Reeve; Montreal, G. E. Williams, H. H. Kay; Winnipeg, J. A. Wilson, R. S. Rowland; Moose Jaw, Houston; Niagara Falls, McEvoy; Nova Scotia, S. D. Freeman; New Glasgow, P. Macfarlane; Ottawa, W. M. Stevens, W. Lyle Reid; Prince Edward Island, J. O. Hyndman; Port Arthur, E. J. Seeley; Prince Albert, T. C. Sinclair; Quebec, J. F. Belleau; Quinte, S. Burrows; Regina, J. H. H. Young; St. John, F. S. Farris; Sault Ste. Marie, R. H. Carney; Toronto, Fred



W. E. NUCENT, TORONTO. Executive member, Dominion Life Underwriters' Association.

Chance, W. E. Nugent; Victoria, A. B. Fraser; Windsor, A. G. Roberts; Waterloo, W. M. Lockhead.

Auditors-Geo. Jenkins and T. Johnson.

Representatives to Executive Committee, National Association Life Underwriters—Chairman of Executive Committee, ex-officio, W. McBride, for one year; J. A. Tory, for three

The Toronto Life Underwriters' Association are planning some interesting meetings during the coming autumn and winter.

EXPORTS OF MANUFACTURES

For the first four months of the present fiscal year ended July 31st last, Canada exported \$16,051,000 worth of manufactured goods, compared with \$12,659,000 worth for the corresponding period of 1912.

The exports of fish are rapidly increasing. For the first four months of the present fiscal year \$5,032,000 worth of fish was exported, as against \$3,748,000 worth for the first four months of the fiscal year of 1912. The products of the forests and mines show large increases in volume of export. Of minerals, Canada exported \$17,180,000 worth, and of products of the forest \$14,171,000 worth. These figures are considerably in excess of the exports for 1912 for the same period.

When Sir Thomas Shaughnessy proceeds upon his tour of inspection he will pass over a system which is represented by, roughly, 12,000 miles of track. When he made his first inspection as president, the road was represented by something like 6,000 miles.

JULY BANK STATEMENT SHOWS SMALL MUNICIPAL LOANS

Slight Decline in Deposits-Current Loans in Canada Increased

2	Deposits on demand	July, 1912. \$372,012,494	June, 1913. \$362,769,928	July, 1913. \$356,585,196	Year's inc. or dec	Month's inc. or dec.
	Deposits after notice	640,592,345	622,928,969	621,347,388	- 3.04	2
	* Current loans in Canada		899,260,009	901,550,453	+ 5.7	+ .2
	Loans to Municipalities			43,121,384		
	Current loans elsewhere	35,741,998	36,894,681	42,960,513	+20.1	+16.4
	Call loans in Canada	70,407,734	68,642,377	67,991,255	- 3.4	9
	Call loans elsewhere	117,961,437	89,363,520	89,266,235	-24.3	1
	Circulation	95,827,534	105,697,629	108,178,424	+12.8	+2.3

^{*} Including loans to municipalities.

The above are the principal changes in the position of the chartered banks of Canada during July. The statement is one of the most interesting of recent years, being the first to be made under the new bank act and having thirteen new columns, as will be noted from the detailed statement printed on other pages. Mention has been made by some of our contemporaries regarding what has been called "the belated bank statement," it having been forgotten that the document was naturally later than in previous months for the reason that the Bank Act, which came into force on July 1st, gives the banks up to the 20th of the month in which to mail their statements, or five days later than previously.

Decreases occurred during July in deposits on demand, deposits after notice, call loans in Canada and call loans out of Canada. They were all comparatively small losses. Gains were made during the month in current loans, both at home and abroad, and in circulation.

Domestic Deposits Accounts.

The following table shows the course of the domestic deposits accounts for the past thirteen months:—

Ig12—July	360,575,425 374,368,917 383,814,572 376,829,372 379,777,219 354,518,964 349,661,830 357,756,659 365,340,002 364,159,642	After notice. \$640,592,345 643,663,590 640,536,652 640,097,928 635,810,703 632,641,340 635,000,050 630,467,518 630,434,708 631,160,280 630,755,608
June July	362,769,928 356,585,196	622,928,969

Demand deposits are about \$16,000,000 less than a year ago and \$6,000,000 less than a month ago. The month's decrease is understood to be due chiefly to the withdrawal from deposits account of several millions by the Canadian Pacific Railway Company for the purpose of retiring in London, England, five per cent. bonds to the amount of thirtyfive million dollars. These bonds were not due until July 1st, 1915, but the company, desiring to extinguish its bonded indebtedness, anticipated the payment of the principal, offering a premium of two per cent, to induce holders to present the bonds for redemption in July last. This transaction naturally produced a reduction in the deposits of the company with its Canadian bankers.

Other Reasons for Decline.

Other reasons for Decline.

Other reasons for this decline were cited in an interview with Mr. D. M. Finnie, assistant manager of the Bank of Ottawa, who says: "There has been a general decline in the value of stocks and bonds followed by an increase in the rate of mortgages. While the financial market continues in the condition it has been for some time, there will continue to be a general falling off in deposits, for people with money will see better opportunities for investments with safety assured at a higher rate of interest than three per cent., as the banks pay. When there is a noticeable decline in one or more banks, then there may be some special reason. I assure you that we are not greatly concerned about that \$6,000,000 decrease in July compared with June." \$6,000,000 decrease in July compared with June.

After notice deposits declined by a little more than \$1,000,000 during the month, but show a decrease of about \$18,000,000 compared with the July statement of last year.

Four Years' Deposits Record.

The deposits record for the past four years is given in the following table compiled by The Monetary Times:-

July.	On demand.	After notice.	Total.
1909	\$222,555,749	\$466,337,816	\$688,893,565
1910	251,638,522	538,384,371	790,022,893
1911	316,973,780	570,789,435	887,763,215
1912	372,012,494	640,592,345	1,012,604,839
1913	356,585,196	621,347,388	977,932,584

The total deposits are still short of the billion dollar record, which was made and maintained for several months in 1912. Last month they totalled \$977,932,584. After notice deposits have shown a steady increase until the present year. During the past few months they have declined, partly for reasons mentioned above. Demand deposits as stated are less than a year ago, but are over \$100,000,000 greater than four years ago. four years ago.

Canadian Loans for a Year.

The following table shows the trend of the Canadian loans accounts for the past thirteen months:—

Loans. 1912—July August September October November December 1913—January February March April May June	Current in Canada. \$852,256,651 \$52,045,624 \$59,341,193 \$79,676,655 \$74,721,593 \$81,331,981 \$74,705,616 \$82,112,726 \$90,513,446 \$98,964,181 \$98,959,650 \$99,260,000	Call in Camada. \$70,407,734 75,194,735 72,205,261 73,959,866 70,668,521 70,655,661 71,376,510 71,286,799 70,731,030 69,757,912 69,982,540 68,642,377
July	899,260,009	68,642,377 67,991,255

Compared with the returns of the banks for July, 1912, call loans in Canada show a decrease in the year of \$2,416,-479; current loans in Canada, an increase in the year of \$49,293,802.

As to Municipal Loans. .

In the matter of current loans in Canada, a separate column in the bank statement has been added for loans to cities, towns, municipalities and school districts. Such loans, according to the statement issued for July, amounted at the close of the month to \$43,121,384, by which sum the statement of current loans in Caralysis. statement of current loans in Canada must be increased for purposes of comparison with the corresponding statement in previous months when municipal loans were not shown separately. This would give for July a total of \$901,550,453 in current loans, an increase of \$2,290,444 over the current loans outstanding at the end of June.

Municipal loans, it was thought, would be considerably heavier than is shown in the bank statement. The amount, \$43,000,000, is comparatively small, probably on account of the sales of municipal bonds which have been made. There is considerable activity in the municipal bond market, and an idea of this can be gathered from the fact that approxi-

(Continued on page 446).

Chartered Banks' Statement to the

to see the second second	entina.	CAPITAL	STOCK		ared		Bal. due			
NAME OF BANK		Capital Subscribed	Capital Paid Up	Amount of rest or reserve fund	Rate per cent. of last dividend declared	Notes in circulation	to Dom. Gov. after deducting advances for credits, pay-lists, etc.	Balances due to Provincial Govern- ments	Deposits by the public.	Deposits by the public, payable after notice or on a fixed day in Canada
	8	8	8	\$		\$	8	\$	\$	8
Bank of MontrealQuebec BankBank of Nova Scotia	5,000,000	16,000,000 2,726,400 6,000,000	16,000,000 2,703,120 5,981,150	16,000,000 1,250,000 10,863,610	10 7 14	14,188,228 2,420,287 5,275,926	2,684,695 37,485 452,039	2,841,305 129,527 213,665	49,500,886 3,531,374 38,625,800	93,649,494 10,054,653 4,795,469
Bank of British North America Bank of Toronto Molsons Bank	4,866,666 10,000,000 5,000,000	4,866,666 5,000,000 4,000,000	4,866,666 5,000,000 4.000,000	2,920,000 6,000,000 4,700,000	8 11 11	4,110,453 4,418,402 3,507,025	45,535 55,560 53,294	652,690 70,020 111,469	13,322,945 14,111,795 9,926,303	22,691,528 26,777,441 26,678,917
Banque Nationale	5,000,000 10,000,000 2,000,000	2,000,000 6,784,700 1,000,000	2,000,000 6,784,700 1,000,000	1,550,000 6,419,175 575,000	8 10 6	1,934,925 5,831,171 924,178	23,248 354,522 20,489	150,167 282,072 192,240	3,269,404 17,754,122 1,715,955	13,306,806 38,655,156 6.396,028
Union Bank of Canada	8,000,000 25,000,000 25,000,000	5,000,000 15,000,000 11,560,000	5,000,000 15,000,000 11,560,000	3,300,000 12,500,000 12,560,000	8 10 12	4,690,474 12,921,535 10,326,030	141,408 1,861,548 219,545	13,208,249 4,171,506 6,472,314	17,618,375 72,172,579 31,041,292	28,436,30 87,385,74 71,823,76
Dominion Bank	10,000,000 3,000,000 5,000,000	5,655,500 3,000,000 2.847,200	5,473,232 3,000,000 2,602,516	6,473,232 3,500,000 3,302,516	12 12 13	4,759,890 2,555,390 2,250,883	55,038 114,111 243,749	168,328 1,279,069 34,923	16 870,327 9,018,718 10,358,043	39,445,92 24,398,37 23,424,63
Banque d'Hochelaga	0,000,000	3,904,900 3,952,700 7,000,000	3,645,930 3,941,300 6,922,377	3,000,000 4,441,300 7,000,000	9 12 12	3,016,465 3,500,185 6,098,627	32,349 83,442 241,573	127,547 351,573 1,983,056	4,767,426 9,157,387 20,506,816	14,871,51 29,878,04 34,180,88
Sovereign Bank of Canada	2,000,000	3,000,000 1,000,000 2,000,000	3,000,000 1,000,000 1,939,330	1,250,000 650,000	10 7	26,345 914,432 1,615,825		65,744 16,862	2,937,251 2,653,781	5,598,63 6,613,79
Northern Crown Bank Sterling Bank of Canada Bank of Vancouver	3,000,000	2,862,400 1,223,600 1,174,700	2,786,284 1,133,349 864,215	300,000 300,000 40,000	6 6	2,053,428 1,016,505 585,732	40,416	62,696		7,067,05 4,056,97 816,56
Weyburn Security Bank				65,000					388,540	
Total	190,866,666	118,190,966	116,520,153	108,959,833		99,143,411	6,760,046	34,075,596	356,585,196	621,347,3

ASSETS

3 12 17 18 18		Gold and		Don	ninion No	otes	Minister security security	ral gold			other bks. in secured, inclu- rediscounted	Dep'sits made with	from banks	Due from bks. an
NAME OF BANK	In Canada	Else- where	Total	In Canada	Else- where	Total	Deposit with Minister of Finance for security of note circulation	Deposit in central reserves	Notes of other banks	Cheques on other banks	Loans to other Canada, secure ding bills redis	from	banking corres- pond'ts in the United King.	corres
	- 8	\$	8	\$	8	\$	\$	8	\$	8	\$	8	8	\$
Bank of Montreal Quebec Bank Bank of Nova Scotia	7,651,963 375,838 2,086,892		10,722,220 375,838 4,178,484	731,788	4,216	10,474,291 731,788 5,566,504	790,000 121,000 244,793		1,913,121 146,234 754,995	916,644		6	1,397,917	~104Q*d
Bank of British North America Bank of Toronto	804,354 863,079 562,496	164,186	863,079		13	2,998,097 3,870,647 3,643,904	228,000 200,000		311,272 368,418 349.892	2,439,349 1,987,056	128,600	26,433 8,101 22,429		1,041,3 1,152,0 1,293,2
Banque Nationale Merchants Bank of Canada Banque Provinciale du Canada	155,315 1,389,497 59,634	8,450 750,000			288	1,534,824 5,123,174 308,244	100,000 325,000 52,000		428,195 746,397 208,907	820,271 3,516,009 495,243		67,256 2,948 609,001		410,3 532,3 55,1
Union Bank of Canada Canadian Bank of Commerce Royal Bank of Canada	780,454 5,322,663 1,896,787	2,181,568	7,504,231	4,612,515 10,303,601 11,863,778	12,302	4,612,576 10,315,904 11,863,953	240,000 738,500 578,000		708,030 1,475,274 2,571.739			136,401 2,881 11,973	194.447	801.8 4.439.5 2,187.8
3 Dominion Bank 4 Bank of Hamilton 5 Standard Bank of Canada	1,644,908 739,859 578,652		739,859	5,518,614 3,321,191 2,106,214		5,518,614 3,321,191 2,106,214	260,000 150,000 130,000		546,908 319,630 235,320	1,490,548	9,500	276,131 196,127	130,258	
6 Banque d'Hochelaga 7 Bank of Ottawa 8 Imperial Bank of Canada	306,521 1,033,143 1,686,527		1,033,143	1,978,281 2,883,079 10,819,462		1,978,281 2,883,079 10,819,462			199,065 411,120 623,835			338,729 339,497 664,791		70. 509. 2,096.
Sovereign Bank of Canada Metropolitan Bank Home Bank of Canada	165,390	:::::::	165,390 98,222			697,326 863,050	27,320 51,500 89,600		104,776 141,040	404,090		158,414 101,038	54,643	100,
2 Northern Crown Bank 3 Sterling Bank of Canada 4 Bank of Vancouver	0/,010		288,842 57,518 21,569	613,044	11	873,703 613,044 220,645	53,747		165,345 136,030 36,410	392,855 135,412		102,252 10,000 124,124		111,5 224,8 62,9
5 Weyburn Security Bank			12,656	73,176		73,176	13,000		6.310	16,239		91,873		39,
											do-se			
Total	28,582,779	13,590,170	42,172,949	90,994,635	17,055	91,011,691	6,616,333		12,908,263	47,819,945	138,100	3,588,651	9,201,286	24,892,

. T. C. MONILLE.

Dominion Government---July, 1913

					63.1¥:14			LIABILI	TIES		1000 3					loa Tiesa	P 11
Deposits elsewhere than in Canada	includi	nks mand and ces other	i balan-	Due to banks and banking correspond- ents in the United Kingdom	Due to banks and banking correspond- ents else- where than in Canada or the U.K.	Bills payable	let	accept- ances under tters of credit	Liabilities not included under foregoing heads	To	otal vilities	Aggregat amount of loans to directors and firm of which they are partners	of amount current gold subside coin leading	nt of ent a and li liary h held	Average amount of Dominion Notes held during the month	Greatest amount of notes in circulation at any time during the month	
\$	8		\$	8	8	8	1	8	8		\$	8	\$	i	8	8	İ
27,548,498 11,191,494			,430,508 250,000 109,343	42,219 355,359 52,574	815,298 8,761 516,181	1,819,07 9,61	3	2,575,617 4,182 60,240	220,000 10,372	17,	095,329 021,246 303,109	1,109,000 508,129 517,579	373	3,787	12.231,440 735,921 5,475,445	15,616,458 2,660,305 5,553,607	
2,451,123			18,026 74,780 91,751	12,122 233,799 1,530	416,736 115,043 186,309	5,645,79		,732,207 712,319 79,053	3,256,455 709 387,594	46,	355,618 569,873 023,249	98,42 82,77 510,26	858	5,527 3,737 1,220	3,187,192 3,670,137 3,983,348	4,560,763 4,898,800 3,882,827	-
1,096,833 225,733 97,333			3,634 864,304 1,645	393 703 1,262,969 1,216,666	32,245 642,289 107,902			6,544 106,042	297,577 169,938 22,789	66,	515,091 148,317 695,229	436,866 574,34	5 156 5 2,118	5,290	1,038,226 4,983,410 158,854	1,965,840 6,660,866 970,208	
455,245 16,572,397 25,820,690			324,970 778,987 505,805	1,131,686 6.183,990 228,418	79,720 3,385,861 2,111,023	11,594,480 1,324,390		48,950 3,104,977 ,143,536	7,077 4,392	220,	135,383 140,683 021,206	860,860 1,144,083 700,833	5,876		4,614,255 11,511,000 13,146,920	5,016,634 13,827,000 10,919,177	111
1,140,848			194,935 1,207 769,062	75,220 245,620 682,071	117,362 55,431	775,78		766,283 130,613 162,978		. 37.	369,942 798,541 926,345	692,814 526,799 137,500	723	1,806 3,394 1,495	5,346,516 1,949,450 1,953,420	5,328,000 2,858,105 2,490,583	1
			437 144,229	1,000,119 628,873	756,605 128,655 164,065			42,382 178,170 193,862	285,593 61,042	43,	900,001 967,813 513,116	401,02° 436,05° 428.69°	2 1,030		1,623,114 2,774,523 10,257,216	3,302,617 3,819,500 6,839,497	1
			319,770 2,628	347,035 73,000				82,853	3,762,001	10,5	788,346 265,807 975,891	554,119 73,378		0,299 5,935	557,645 744,923	26,345 984,802 1,867,600	2
			7,513 109,423	61,112	73,534			3,438	8,886 1,841	7,	202,534 458,886 130,859	168,232 44,378 89,688	3 54	3,285 1,565 0,400	907,994 526,887 213,500	2,225,400 1,091.505 605,700	12
									41,557		974,853	9,47		2,240	65,142	206,285	
86,600,194			002,957	14,228,085	9,713,020	21,169,142		,134,246	8,537,905	1,275,	297,267	10,105,310	37,107	,557	91,656,478	108,178,424	
	L				NOME OF THE PARTY			Accepa				Sug	18	1			-
	gn se-		Call and	Call and		Othor	Ė	ASSET	5		910	1 1		1000	1-2	1	T
vincial Govern- ment	and Brit., fo olonial publ s other than	Railway and other bonds, deben- tures and stocks	short loans in Canada on st'cks debent- ures and bonds (not ex- ceeding 30 days)	short loans else- where than in Canada (not ex- ceeding 30 days)	Other current loans and discounts in Canada	Other current loans and disco'nts else- where than in Canada	Loans to the Govern ment of Canada	Loans to Pro- vincial Govern- ments	Loans to cities, towns, muni- cipalities and school districts	Over- due debts	Real estate other than bank pre- mises	gages on real estate	Bank premises at not more than cost, less amounts (if any) written off	tomer unde	of Other assets not include under the forest going heads	d Total	
8	\$	\$	\$	\$	8	8	8	8	8	8	8	\$	8	\$	\$	*	1
520,125 49,750 682,643	540,591 11 252,446 1 ,136,074 3	,826,479 ,939,076 3,288,386	2,217,589 4,157,578		113,788,672 12,251,957 38,608,604	8,425,825 5,115,038		301.214	6,494,440 306,669 723,781	75,325 165,019 184,017	1,622 48,250		4,000,000 1,201,007 1,568,548		182 148,53	5 21,206,778	3
111,472 437,000	,537,351 11,977 697,865	211,056 960,483 ,644,343	1,793,664	1	27,609,874 40,747,249 29,930,726			1,142	4,906,247 2,381,317 982,139	447,028 151,574 290,310	12,349		1,556,319 2,578,226 1,250,000		319	58,506,561	1
	973 754 1	035 526	2 950 959	The same of the same of	14 518 929		PHE PETER	The state of the	E40 E00	01.000		To the state of th	and the second	Section Section		A VILLED TO THE OWNER.	II.

Domin'n Govern- ment and Pro- vincial Govern- ment securi- ties	Can. municipal secuties, and Brit., forei and colonial public curit's other than Ca	Railway and other bonds, deben- tures and stocks		short loans else- where than in Canada (not ex- ceeding 30 days)	Other current loans and discounts in Canada	current loans and disco'nts else- where than in Canada	Loans to the Gover ment of Canada	Loans to Pro- vincial Govern- ments	Loans to cities, towns, muni- cipalities and school districts	Over- due debts	Real estate other than bank pre- mises	Mort- gages on real estate sold by the bank	Bank premises at not more than cost, less amounts (if any) written off	tomers under letters	Other assets not included under the fore- going heads	Assets	
8	8	8	\$	\$	8	8	8	8	8	8	8	\$	8	\$	\$	8	
520,125 49,750 682,643	252,446	11,826,479 1,939,076 3,288,386	2,217,589		12,251,957	8,425,825 5,115,038			306,669		48,250	79,997 20,775		4,182	148,535	21,206,778	3 2
111,472 437,000	1,537,351 11,977 697,865	211,056 960,483 1,644,343	1,793,664		27,609,874 40,747,249 29,930,726			1,142	4,906,247 2,381,317 982,139	447,028 151,574 290,310		806 14,532	2,578,226	712,319		58,506,561	1 5
559,829	873,754 518,899 1,163,623	1,035,526 4,350,221 1,921,887	2,950,952 4,608,838 1,712,574	2,982,973	14,518,929 49,757,358 5,220,778				542,569 1,315,716 248,597	24,963 173,061 72,617	73,134 26,386 11,321	85,267 16,099 38,999		106,042	15,682 162,796 143,740	80,022,015	8
620,707 2,594,156 1,185,112	2 495 725	2,705,621 17,392,175 13,645,438	9.982.188	5,903,776 10,625,189 8,092,725		679,798 10,921,538 14,019 957		214,857			207,805	83,088 419,177			4,491 76,745	75,368,546 250,576,288 177,121,952	3.11
431,302 301,253 598,110	579,623 2,913,139 1,214,778	6,007,753 609,245 768,025	1,333,298		48,000,276 29,134,136 29,781,632	86,646			727,383 1,536,117 1,513,168	182,878 118,924 118,349	4,000 186,883 21,000	81,210	2,945,453 2,016,962 1,051,113	766,283 130,613 162,978	269,153 14,068		1 14
899,974 1,299,327 557,268	1,628,949 2,029,595 1,166,470	204,500 825,302 803,549	472,489 758,522 4,504,486		20,841,120 35,157,204 40,242,388				2,148,452 3,813,173 3,274,706	97,885	43,249 82,926 98,220	35,635 59,465 456,784	1,664,703	e 42,382 178,170 193,862	143,471 1,000 43,495		17
45,193	291,373 34,818	1,000,000 1,089,444 293,582	938,874 1,843,044		8,251,223 8,654,124				68,058 242,863	17,035 57,904		1,400 6,931	378 578 699,445	82,853	3,574,231	4,601,551 12,763,229 13,659,274	20
65,000	125,246 281,135	610,805 446,366 103,568	643,140 1,050,020 275,000		13,117,275 5,211,641 1,783,963				398,780 156,200 83,133	114,041 10,385 76,372	44,088 1,628	97,669 15,000	359,245 311,691 57,729	3,438	76,403 51,729 56,395	9,025,678	23
		14,465			882,269						*****				39,609		
											7		***********	*******	*******		:
10.958,221	22,584,905	73,697,295	67,991,255	89,266,235	858,429,069	42,960,513		2,111,836	43,121,384	4,291,208	1,340,100	2,471,176	40,896,616	11,134,246	9,912,824	1,519,517,013	

JULY BANK STATEMENT

(Continued from page 443).

mately \$7,000,000 Canadian municipal bonds were sold in the United States in August, \$1,580,000 in Canada, and an issue of £96,900 in London.

Loans Record of Four Years.

The following table shows the expansion of loans at home and abroad, during the past four years:—

	(Current loans	Current loans	Call loans	Call loans
July.		in Canada.	elsewhere.	in Canada.	elsewhere.
1909		\$539,821,041	\$32,753,385	\$54,603,054	\$114,685,537
1910		653,008,336	40,267,390	60,081,256	102,436,037
1911		723,765,358	32,870,114	65,339,288	104,009,030
1912		852,256,651	35,741,998	70,407,734	117,961,437
1913		901,550,453	42,960,513	67,991,255	89,266,235

Current loans in Canada have almost doubled since 1909 while current loans abroad have depreciated only \$10,000,soo, In the four years the former account has changed from \$539,000,000 to \$901,000,000, and the latter account from \$32,000,000 to \$42,000,000. Call loans in Canada are \$2,000,000 less than a year ago but \$6,000,000 greater than in July, 1909. Call loans abroad are nearly \$30,000,000 less than a year ago. than a year ago.

New Form of Bank Statement.

The new form of bank statement requires more information than did the old form. Under the heading of Liabilities, two additional columns appear, "Bills Payable," and "Acceptances under Letters of Credit."

Considerable changes are made in the way the banks must report their assets month by month. Dominion notes, formerly reported in one column, are now divided—"In Canada" and "Elsewhere." The establishment of central gold reserves adds another column to the statement "Deposit in the Central Gold Reserves." Notes of and cheques on other banks previously lumped together, will be reported separatebanks previously lumped together, will be reported separately in future.

The two headings respecting call and short loans on stocks and bonds in Canada and elsewhere read as follows in the new statement:—"Call and short (not exceeding thirty days) loans in Canada on stocks, debentures and bonds," and "Call and short (not exceeding thirty days) loans elsewhere than in Canada."

The column in which the value of the banks' premises was reported, has hitherto been headed "bank premises." In future, the heading will be "Bank premises, at not more than cost, less amounts (if any) written off." Another new heading is "Liabilities of customers under letters of credit as per contra."

TO SUPERVISE MUNICIPAL BORROWING

News that the convention of Alberta municipalities have adopted a resolution urging the provincial government to exercise supervision over city borrowing, analogous to that exercised by the British local government board, is regarded in London as a prudent step, says a Canadian Associated Press cable.

The London Financial Times says it is a welcome sign that Canadian local authorities are becoming alive to the

danger of indiscriminate borrowing.

The raid of Canadian municipalities has been the feature of public borrowing in recent years, and it is about time a more sedate pace was adopted, continues that journal. Practically all colonial local borrowing is now done by Canada, and throughout the eight years of the decade in which the and throughout the eight years of the decade in which the Dominion figures it accounts for more than 63 per cent. of all colonial loans raised here. If the sanction of the provinces had first been obtained for municipal works there would be some assurance that works were necessary, and this would undoubtedly add to the confidence of investors and raise the status of bonds. Alternatively, a department of the Federal Government might be created to scrutinize and authorize local loans if the formation of such a bureau were not an invasion of constitutional rights of the provinces.

The text of the resolution passed by the Union of Alberta Municipalities, referred to in the above comments, is as

follows:

"Resolved, that the executive members thereof, as may be deemed advisable, wait upon the Minister of Municipalities with a view of urging upon the department to give some authoritative standing to bonds issued for public works, where the department have investigated the need of the work, the engineering feasibility of the work, the ability of the municipality to pay for the work, etc., with a view of leading up in time to giving such assistance in financing their securities as is now given by the local government board in the United Kingdom."

LOANS ON LIFE INSURANCE POLICIES

One Holder in Every Four Has Borrowed-Danger of Mortgaging Policies

The tendency on the part of ordinary policyholders to make use of the loan privilege in their policies has grown to such an extent that at the present time about one policy in four having a loan value has been borrowed upon, says President Dryden, of the Prudential Insurance Company, in a letter to the company's representatives.

Members of the field staff have already noticed this

tendency and its attending dangers, and it is both at their suggestion and because of a desire upon the part of the company to guard as far as possible the interests of its policyholders and their beneficiaries that we are writing you on this

subject.

Experience in both the field and the home office has demonstrated that many loans are unnecessary or ill-advised, and it is unfortunately the case that loading down a policy with loans is not only the frequent cause of its ultimate lapse, but under such circumstances the policyholder becomes a ready prey to that pirate of the insurance business known as the "twister."

Borrowing from the Beneficiary.

Borrowing on a policy has been well described as "borrowing from the beneficiary," and the disappointment of beneficiaries on finding that the amount payable under a claim has been diminished on account of such loans is well known to many of you.

It is with all these conditions in mind that the co-operation of the staff along two definite lines of action, were asked:

First-Strive for a reduction in the number and amount of new loans. When soliciting insurance do not make a special feature of the loans privilege, as the casual mention of it should be sufficient in most cases. Again, when a policy-holder applies for a loan, while you should remember that he is within his rights in so doing, you should, nevertheless, call his attention in a tactful and friendly way to the danger of mortgaging the policy and of thus reducing the protection and increasing the probability of eventual lapse.

Repayments and Reductions are Desirable.

If he finally decides to secure a loan, then show him the wisdom of applying for only such an amount as is absolutely

necessary to meet his emergency.

Second-Strive for repayment or reduction of outstanding loans and collection of interest. As opportunity offers, policyholders should be urged to repay their loans in full, if possible, or at least by regular instalments of \$5 or upwards. In any event, the interest when due should be collected whenever possible, thus avoiding any increase in the original loan.

Satisfactory results will be attained if at opportune times tactful influence is exerted upon the borrowing policy-

TRUSTWORTHINESS OF PUBLIC ADJUSTERS

The New York insurance department has found difficulty in obtaining the required information as to the competency and trustworthiness of public adjusters who have applied for licenses. So far over 100 persons have made applications accompanied by the \$25 fee which is required by law. Although the insurance department has submitted the list Although the insurance department has submitted the list of applicants to many companies and agents, as well as others who would know the qualification and trustworthiness of the adjusters applying for licenses, the information so far obtained has been meagre, and it is evident to the department that company officers are timid about stating what is their candid opinion about the requirements of those under consideration. A list of thirty who have been licensed is now being prepared and will probably be sent out this week. Many of the names are familiar in New York City, while others represent up-State adjusters. The insurance department evidently favors brokers taking out public adjusters' licenses, so that they may charge for adjusting their customers' losses. It is realized that reliable brokers can look after their customers' settlements in a satisfactory manner, and this turn of events has largely increased the number of applicants. applicants.

On August 18th the Great-West Life Assurance Company attained its majority. Founded in 1892, with headquarters at Winnipeg, the company has had twenty-one years of success. It has business in force exceeding \$92,000,000, protecting more than 44,000 policyholders.

BUSINESS AND BOOKKEEPING OF TRUST COMPANIES

I.

Synopsis of Activities—System of Accounting—Records and Books

The business of trust and loan companies embraces such varied transactions that it gives rise to great scope in the elaboration of accounting principles and systems. Of what, then, does the business of a trust and loan company consist?

The most widely known items prominent before the public at large are the banking department, the acting as executors or administrators of estates, and guardianships. But of far greater magnitude are the trusteeships of funds securing large bond issues, and also of sinking funds. In addition to these a trust company acts frequently in various capacities of agent, referee, receiver, liquidator or assignee for the handling of enterprises which may be active; or which may have become insolvent. Another feature is the transfer and registry work, in which case the company acts as agent for the registry and transfer of the stocks and bonds of corporations whose securities are traded in by the public.

However, the principal business of a trust and loan company is the loaning of funds upon first-class securities. Loans are made at the current rates of interest upon stocks or bonds and upon first mortgages upon improved real estate, said Mr. R. W. Lampmann, C.A., in a paper read to the Manitoba Chartered Accountants Society.

From the foregoing synopsis of activities it will readily become apparent that an accounting system which will embrace all of these points must of necessity present some complexities. It must be sufficiently elastic in the detail workings to cover all of the transactions arising, and at the same time present, in an easily accessible manner, concise statistics showing the progress of any of the departments. Upon the facility with which information is obtainable rests the value of the accounting system.

Deductive Analysis of Balance Sheet.

Probably a deductive analysis of the balance sheet will present the facts more lucidly than a constructive analysis. An explanation of the various assets and liabilities, in conjunction with the items of revenue and expenditure, will form a basis of discussion from which can be extended a series of supplementary details showing the routine features required to incorporate the transactions into a form as set forth in the balance sheet.

The most approved form of balance sheet for a trust and loan company divides the items into three distinctive groups usually styled (a) capital account. (b) guaranteed account, and (c) trust and agency account. There is an obvious advantage in this arrangement in that an observer of the balance sheet, presume, for example, a shareholder or a prospective investor, may see at a glance the exact status of the company as to the amount of funds actually constituting the capital moneys involved in the enterprise, which is not readily discernable where trust and other funds are shown in conjunction therewith.

The name capital account naturally admits of but one interpretation, viz.: items respecting the handling of the company's capital funds, including therein the reserves, contingency appropriations, and undivided profits.

The guaranteed account is so called from the plan under which the funds of the clients are held for investment.

The company guarantees to the investor a certain rate of interest for a definite period of time, and the repayment of the amount invested at the expiration of the term of investment, issuing to the investor a guaranteed investment receipt as security. Under the terms of the investment receipt the company is authorized to invest in such securities as it may deem advisable, within the restrictions of the charter under which it operates, and to retain for its own purposes any income by way of interest, or otherwise, over and above the amount guaranteed to the client.

Lastly, there is the trust and agency account. In contradistinction to the guaranteed plan of investment, certain clients prefer to invest in first mortgages upon real estate, paying the company a commission as remuneration for handling the investments. This method is commonly known as the trust or agency plan of investment. It has the advantage of obtaining for the client a higher rate of interest, but lacks the guarantee that the clients will receive the revenue, or principal, if desired, upon any particular date. Should the borrower default in his payments the client must await the collection thereof.

From the foregoing facts it will at once become apparent that the details of the accounting system must provide for the

separate classification of transactions affecting the several sections of the balance sheet previously discussed.

Now, approaching the details of the respective sections hereinbefore mentioned, the usual items shown as assets held on capital account, in condensed form, are as follows:—

Amount invested in (1) real estate mortgages, (2) in bonds, debentures and stocks, (3) in real estate, including office premises, (4) amount loaned on collateral securities of bonds and stocks, (5) cash on hand and in banks. The liabilities on capital account as follows:—(1) capital stock, (2) reserve fund, (3) mortgage loans in process of completion, (4) amount appropriated for dividends, (5) balance at credit of profit and loss account.

The interest accrued due to the company for amounts loaned to borrowers is incorporated in the total amounts shown under the respective headings. Also, it must be noted that interest accrued due on loans made from guaranteed funds is an asset upon capital account, and is included in the same manner as interest accrued from investment of capital funds.

Under guaranteed account are shown the following assets:—Amount invested in (1) real estate mortgages, (2) in bonds and debentures, amount loaned on collateral security of bonds and stocks, cash on hand and in banks. And the following liabilities:—guaranteed funds for investment, guaranteed trust deposits.

The assets are quite clearly set forth, and the liabilities consist simply of amounts invested by various clients, distinguishing between the usual long-term investments and the amounts held on deposit subject to withdrawal—usually in a savings banking department.

Passing now to the trust and agency account, the assets consist of a heterogeneous list of terms composing the properties and investments of divers estates, assignments, trusteeships and agencies, consolidated for convenience, and shown usually as one gross asset.

The corresponding liability is shown simply as the same amount due to the respective estates, trusteeships and agencies.

Details of Accounting.

It should be observed in passing that the various sections, "capital," "guaranteed," and "trust and agency" balance separately, having assets and liabilities equal. This is not always the case where inferior accounting methods obtain, and the several plans of investment are indiscriminately handled with each other and the capital funds. To obtain the separate balancing of each section it is necessary to have accounts designating investments made from each respective section, and separate banking accounts. The experience of years and the evolution of different plans of investment have proved the value of subdividing in this manner.

(To be Concluded.)

CRAND TRUNK'S RETURNS

Subject to audit, the accounts of the Gran Railway Company for the half-year to June 30th, the following results:— Gross receipts Working expenses	1913, show
Net receipts Deduct debit balance on account of rentals, outside operations, and car mileage	
Total net revenue Net revenue charges for the half-year, less credits.	£1,081,500 531,800
Balance Deduct— Canada Atlantic deficiency for the half-year £74,000 Detroit Grand Haven and Milwaukee deficiency for the half-year	£549,700
	W. Williamson
Surplus	£399,100

This surplus of £399,100, added to the balance of £12,-800 from December, 1912, makes a total amount of £411,900 available for dividend, which will admit of the payment of the full dividend for the half-year on the 4 per cent. guaranteed stock and first and second preference stocks, leaving a balance of about £16,100 to be carried forward.

of about £16,100 to be carried forward.

The accounts of the Grand Trunk Western Company for the year ending June 30, 1913, after providing for all fixed charges, including the debit balance of £16,144 brought forward from the previous year, show a deficit of £22,850, which amount is carried forward to the debit of the current half-

FORTY-FIVE NEW COMPANIES

Several Financial and Investment Concerns-Mining Companies

Forty-five new companies were incorporated in Quebec, Ontario, Manitopa, and British Columbia this week. The principal companies were:-

La Mine D'Or Huronia, Ottawa \$1,000,000
Pace, Harrison & Millar, Winnipeg ... 1,500,000
Koohinoor Gold Mines, Toronto 2,000,000
Yampa Consolidated, Toronto ... 10,000,000

Grouping the new concerns according to provinces in which the head offices are situated, we have the following

Province.	Number of Companies.	Capitalization.
Quebec	11	\$ 677,400
Ontario	19	14,170,000
Manitoba	5	1,620,000
British Columbia	10	1,364,000
	45	\$17,831,400

The following is a list of charters granted during the past week in Canada. The head office of each company is situated in the town or city mentioned at the beginning of each paragraph. The persons named are provisional direc-

New Westminster, B.C.-McAllister's, \$250,000, (furni-

Duncan, B.C.—Somenos Poultry and Produce Company,

Cariboo, B.C.-Prince George Investment and Developing Company, \$400,000.

Brantford, Ont.—H. M. Robertson, \$40,000, (chemists). J. Ruddy, A. G. Olive, E. Sweet.

Prince Rupert, B.C.-Railway Employees' Investment & Industrial Association, \$100,000.

Victoria, B.C.—Victoria Motor Country Club, \$50,000. Rubidge Mining Company, \$10,000.

Shoal Lake, Man .- Star Printing Company, \$5,000. J. Menzies, C. Findlay, M. McFadyen.

Hamilton, Ont.—Dixon Brothers, \$100,000, (jam manufacturers). W. Dixon, J. Dixon, R. A. Dixon.

Victoriaville, Que.—Arthabasca Motor Car Company, \$19.900. F. Bastien, J. O. Bastien, A. Quesnel.

Brampton, Ont.—The Brampton Men's Club, (no sh capital). C. S. McDonald, T. Thauburn, A. H. Milner.

Brandon, Man.—Waldron Cigar Company, \$25,000. A. Evans, Brantford, Ont.; J. H. Waldron, Brandon; Mrs. A. Evans.

Windsor, Ont.—The Point Improvement Company, \$40,000. R. F. Hurst, Mersea; W. Winter, Leamington; J. S. Austin, Windsor.

Saint Severin do Proulxville, Que.—Le Bon Marche Compagnie, \$20,000. A. Brunelle, Three Rivers; A. Bordeleau, J. Bordeleau, both of Saint Severin.

Shawinigan Falls, Que.—La Compagnie Manufacturiere de Shawinigan Falls, \$49,500. A. Brunelle, Three Rivers; G. Baril, J. Trepanier, both of Shawinigan Falls.

Vancouver, B.C.—Donaldson, McDonald Company, \$10,(flour and feed). Griffith Bread Company, \$10,000.

London and Pacific Mortgage Company, \$500,000. Richmond Arena, \$4,000.

London, Ont.—Ideal Electric Manufacturing Company, \$40,000. J. Sussex, R. J. Gracey, W. A. Cooper. Coilene Corset Company, \$50,000. J. McK. McDermid, D. H. McDermid, W. A. Finch.

Winnipeg, Man.—Pace, Harrison and Millar, \$1,500,000, (real estate). S. E. Richards, A. G. Kemp, D. McRiley. Industrial Builders' Association, \$50,000. S. S. Pocock. H. J. Quinn. J. E. Sexton. Schumacher-Grav Company. \$40,000, (electrical contractors). J. H. Schumacher, J. G. Brown, C. T. Kummen.

Ottawa, Ont.—Chats Falls Realty Company, \$50,000. G. P. Spittal, T. A. Beament, A. H. Armstrong. Castings of Ottawa, \$40,000. J. Oliver, W. Campbell, W. A. Oliver. Ouinn Giles, \$50,000, (chemists). G. A. Ouinn, J. R. Giles, F. P. Quinn. La Mine D'Or Huronia, \$1,000,000. C. Lafond. G. Morrisset, F. Giroux.

Montreal. Que.—Compagnie Nationale de Construction, \$49,000. J. Brosseau, G. E. Lanthier, both of Montreal; J.

A. Croteau, of Thetford Mines. Montreal East End Realty, \$99,000. R. Chenevert, F. Callighan, J. E. Saucier. Le Credit Immoblier de Boucherville, \$30,000. F. Turgeon, E. Cote, J. A. Turgeon. Montreal Home Land Investment Company, \$10,000. R. E. Fraser, H. M. Cockburn, Miss E. Fraser. Oriental Rug Renovating Company, \$50,000. J. R. Morton, N. F. McNeil, G. W. Stairs. Richer, Limitee, \$50,000, (boots and shoes). J. Richer, J. A. Payette, J. A. Patry. Freeholders, \$100,000. B. Lefebvre, J. Paradis, J. A. Guimond. Specialties, \$200,000. E. R. Bouchard, D. R. Kennedy, J. R. Perreault.

Toronto, Ont.—Koohinoor Gold Mines, \$2,000,000. S. King, A. Hayward, F. Watts. Greater Canadian Motion Picture Society, (no share capital). D. H. Thomas, G. Parker, M. D. Mack. Moffat-Irving Steel Works, \$100,000. J. W. Moffat, T. C. Irving, Junior, T. R. Loudon. Hepburn & Disher, \$150,000. (iron and steel manufacturers) J. W. Moffat, T. C. Irving, Junior, T. R. Loudon. Hepburn & Disher, \$150,000, (iron and steel manufacturers). J. T. Hepburn, C. T. Disher, C. Inrig. Ritchie and Allen, \$40,000, (hardware). R. D. Moorhead, L. Macaulay, J. E. Anderson. Cluff Manufacturing Company, \$300,000. A. W. Holmsted, C. J. F. Collier, D. J. McLean. Lake-Bourne Farms, \$150,000. R. D. Moorhead, Toronto, J. G. Farmer, L. Lee, both of Hamilton. International Tailoring Company, \$20,000. F. Steinberg, W. M. Muchnic, M. Link. Yampa Consolidated, \$10,000,000, (stock brokers). A. McL. Macdonell, H. C. Fowler, M. L. Gordon.

BOND TENDERS INVITED

Monetary Times' Weekly Register of Information for Bond Dealers and Municipal Officials

Consort Village, Alta.-The council has been authorized to borrow \$2,000.

Sovereign Village, Sask .- The council has been authorized to borrow \$1,500.

Clarence Township, Ont .- This township has an issue of drainage bonds for sale.

Big Arm R.M., Sask.—The council has been authorized to borrow \$15,000. C. S. Polin, secretary-treasurer, Stal-

Paradise Hill R.M., Sask.—The council has been authorized to borrow \$5,000. J. F. Burns, secretary-treasurer,

King George R.M., Sask.—The council has been authorized to borrow \$5,000. J. D. Smith, secretary-treasurer, Glenurg.

Bethune Village, Sask .- The council has been authorized Chas. McInnis, secretary-treasurer, to borrow \$1,500. Bethune.

Toronto, Ont.—Up to September 5th for \$115,000 5 per cent. 20-year separate school debentures. J. L. Hand,

-The council has been au-Maymont Village, Sask .thorized to borrow \$1,500. P. E. Knowles, secretary-treasurer.

Glenwood S.D., Man.—Up to September 15 for \$30,000 6 per cent. debentures. J. Edmond, secretary-treasurer. (Official advertisement appears on another page).

County of Middlesex, Ont.—Up to October 10th for \$25.000 5 per cent. debentures. A. M. McEvoy, county treasurer. London. (Official advertisement appears on another page).

Mayfield, Sask.—Tenders are required for \$17,000 15-year 7 per cent. debentures. E. L. Anderson, secretary-treasurer. (Official advertisement appears on another page).

Battleford, Sask .- Up to September 19th for an issue of \$40,000 5½ per cent. 10-year debentures. J. P. Marshall, secretary-treasurer, Battleford. (Official advertisement appears on another page).

Thibeault R.C. S.D., Alta.—Tenders are invited for \$14.000 6 per cent. 20 instalment debentures. J. B. Dalphond secretary-treasurer, Morinville. (Official advertisement appears on another page).

At the annual meeting of the Chatham, Wallaceburg and Lake Erie Railroad according to expectations the majority of the members of the board were Canadian Northern Railway representatives. The names of the new members are: Messre D. B. Hanna, A. J. Mitchell, R. G. O. Thomson, Hon, H. F. Phippen, L. D Morton of Toronto, D. A. Gordon of Wallachurg, and J. Kerr of Chatham.

NOTICES DIVIDENDS AND

THE HURON AND ERIE LOAN AND SAVINGS COMPANY

Quarterly Dividend and Bonus

Notice is hereby given that a Dividend of Two and Three-quarters per cent. for the quarter ending September 30th, 1913, being at the rate of Eleven per cent. per annum upon the paid-up capital stock of this Company, and a Bonus of One-quarter of One per cent. thereon, have been declared and will be payable at the Company's office in this city on and after Wednesday, October 1st, 1913, to shareholders of record at the close of business on September 15th, 1913.

By Order of the Board,

M. AYLSWORTH,

Secretary.

London, August 25th, 1913.

THE MONTREAL CITY AND DISTRICT SAVINGS BANK

Notice is hereby given that a Dividend of Two Dollars per Share on the Capital Stock of this Institution has been declared, and will be payable at its Head Office, in this City, on and after Wednesday, the 1st of October next, to Share-holders of record at the close of business on the 15th day of September next.

By order of the Board,

A. P. LESPERANCE,

Manager.

Montreal, August 29th, 1913.

THE SHERWIN-WILLIAMS COMPANY OF CANADA, LIMITED

Notice is hereby given that the ninth quarterly dividend of one and three-quarters per cent. (1¾%), being at the rate of seven per cent. (7%) per annum, upon the preferred stock of this Company, has been declared payable to shareholders of record the 15th day of September, 1913, and that cheques for the same will be duly mailed to them on the 1st day of October next.

Books not closed.

By order of the Board.

J. H. GORDON,

Secretary-Treasurer.

Montreal, September 2nd, 1913.

AMES HOLDEN MCCREADY, LIMITED

Quarterly Dividend

Notice is hereby given that a Dividend of One and Three-quarters (134) per cent. upon the Preferred Capital Stock of the Company, now issued and outstanding, for the current quarter, to Shareholders of record on the Transfer Books of the Company on the 20th day of September, 1913, will be payable at the office of the Company in Montreal on and after the first day of October, 1913.

By Order of the Board,

W. A. MATLEY,

Secretary.

Montreal, September 6th, 1913.

RECENT FIRES

Monetary Times' Weekly Register of Fire Losses and Insurance

Brandon, Man.—August 20—Mr. C. Scott's stable, 15 miles south of city. Loss \$2,000. Cause, lightning.

Cobalt, Ont.—September 2—Frame building. Loss \$5,-Cause unknown. Two deaths.

Edmonton, Alta.—August 25—Adam's Express and Cartage Company's premises. Loss \$10,000. Cause, lightning.

Fairbank, Ont.—August 29—Fairbank Hotel. Loss \$12,-Cause, supposed incendiary.

Fairfield, Ont.-August 27-Mr. W. Patterson's resi-Loss and cause unknown.

Frankford, Ont.-August 27-Mr. L. Sire's barn. Loss \$4,000. Cause, dropped cigarette.

Netherby, Ont.—August 28.—Mr. S. Winger's barn. \$ \$5,000. Cause, lightning. Loss \$5,000.

Odessa, Ont.—September 2-Mr. A. Storm's barn. Loss and cause unknown.

Rawdon, Ont.—September 2—Mr. A. McGee's residence and barns. Loss unknown. Cause, lightning.

Red Deer, Alta.—August 25—Valley City Lumber Company's sawmill. Loss and cause unknown.

Stratford, Ont.—August 26—Messrs. Schmidt's Brothers plant. Loss \$75. Cause, spontaneous combustion.

Thorold, Ont.—August 23—Mr. E. Manley's barn. Loss

Cause unknown.

Toronto, Ont.—August 29.—Ontario Cap Company's premises. Loss \$7,500. Cause unknown.

Strathburn, Ont.-August 29.-Mr. E. Currie's barn. Insurance \$1,200. Ekfrid Mutual Company. Loss \$3.000. Cause, lightning.

Winnipeg. Man.—August 26—Messrs. D. A. Ritchie's barn, Dufferin Avenue and Salter Street. Loss \$1,800. Cause unknown.

Belleville, Ont .- August 27-Barn and Mr. E. Mastin's auto. Loss \$1,400. Cause, lightning.

September 2-Several buildings. Loss \$15,000. Cause unknown.

Bankers' Burglar and Fireproof Safe for Sale at 1/2 Regular Price

A splendid bargain. In perfect condition. For full particulars and price, address The R. S. Williams & Sons Co., Limited, 145 Yonge Street, Toronto. Attention, Mr. Shelton.

Montreal, Que.-August 25-Mr. Skelly's auto. Loss unknown. Cause, lighted match.

August 29.—Windsor Star Theatre. Loss \$1,000. Cause, picture film. 1992 Christopner Columbus Street. Loss unknown. Cause, supposed dropped cigar. September 2—Messrs. Debenham's, 20 St. Helen Street, \$150,000. The MacFarlane Lumber Company, Mr. H. Gallagher, Canadian Sheet Metal Company, Mr. E. Lemire, corner of St. James and Richmond Streets, \$35,000. Cause unknown.

London, Ont.—August 29—Exhibition buildings. Loss \$50,000. Insurance, British American, \$8,000; Ætna, \$8,000; Fidelity Phoenix, \$2,000 Western Assurance, \$4,000; Guardian Assurance, \$4,000; Economical Mutual, \$4,000; Atlas. \$4,000; Sovereign \$2,000; London Assurance, \$4,000; \$50,000. Atlas, \$4,000; Sovereign, \$2,000; London and Lancashire, \$2,000; General American, \$2,000; Liverpool and Manitoba, \$4,000; Employers' Liability, \$3,000; Commercial Union, \$4,000; Mercantile Insurance, \$8,000; Insurance Company of North America, \$4,000; Scottish Union, \$4,000; Royal, \$8,000; Liverpool, London and Globe, \$4,000; London \$8,000; Liverpool, London and Globe, \$4,000; London Mutual, \$4,000; British Crown, \$1,500; Sun, \$3,000. Cause,

The usual monthly figures compiled by the London Bankers' Magazine of the aggregate value of 387 securities dealt in on the London Stock Exchange show an increase for August of £31,187.000, or 1.0 per cent., which follows a decrease of £11,203,000, or 0.3 per cent. in July, and £88,234,000, or 2.5 per cent., in June. British funds show an increase of £5,865,000, or 0.9 per cent.; foreign government stocks have an increase of £10,004,000, or 1.3 per cent., and African an increase of £3,415,000, or 5.6 per cent. Home rails advanced £341,000, or 0.1 per cent., and American securails advanced £341.000, or o r per cent., and American securities rese £4,220.000, or 1.2 per cent.

COAL MINED IN BRITISH COLUMBIA

How Use of Oil Fuel on Pacific Coast Affects Market Prices

The output of coal mined in British Columbia in 1912 (which includes the coal made into coke) was 3,025,709 tons (2,240 lb.) as compared with 2.297,718 tons in 1911 and 3,139,-235 tons in 1910. Had it not been for labor troubles at the mines of the Canadian Collieries (Dunsmuir) Limited, during the last quarter of the year, a result of which was that the output of those mines was about 150,000 tons less than in 1911, there is little doubt that 1912 would have been the record year for production of coal in the province. However, the year's output was only 113,526 tons less than that of the record year—1910—so that with this single exception it was greatly in advance of that of any other year. The net output of coal, that is, after deduction of 396,905 tons made into coke, was 2,628,804 tons, as compared with 2,193,062 tons in 1911 and 2,800,046 tons in 1910. In the last mentioned year, though, the quantity made into coke was somewhat smaller-The coke production for three years was: In 330,180 tons. 1912, 264,333 long tons; 1911, 66,005 tons; and 1910, 218,029 Only in one other year has there been a larger production of coke than in 1912, namely, in 1905, when the output was 271,785 tons. It will be seen that while there was a net decrease in output of coal in 1912, as compared with 1910, of 171,242 tons, there was an increase in coke of 46,304 tons. The difference in value of coal and coke produced in 1912, as compared with 1910, was \$321,523, the respective totals having been \$10,786,812 in 1912, as against \$11,108,335 in 1910.

The gross production of several collieries was as follows:

Long Tons.

28.674

1.261.212

3,025,709

Canadian Collieries (Dunsmuir) Ltd Western Fuel Company	51,589	44
Queen Charlotte Islands—		1,558,208
British Pacific Coal Co., Ltd Nicola Valley—		32
Nicola Valley Coal & Coke Co., Ltd	142,973	
Inland Coal and Coke Co., Ltd	31,300	
Diamond Vale Collieries, Ltd	3,310	
Similkameen—	3,3	177,583
Princeton Coal and Land Co., Ltd		
United Empire Mining Co	500	

Crow's Nest Pass Coal Co., Ltd Hosmer Mines, Ltd	
Corbin Coal and Coke Co., Ltd Gross production of coal	122,203

Of the 264,333 tons of coke, the Crow's Nest Pass Coal Company produced 218,954 tons, and the Hosmer Mines, Ltd., 45.379 tons.

Markets and Prices for Coal.

Vancouver Island-

The following extract from the report of Mr. W. Fleet Robinson the provincial mineralogist gives information as to the markets for the coal and coke produced, and prices ruling for the former:

"The coal fields of the province which are at present producing may be divided into main divisions—those of East Kootenay district and of the Coast district. These fields, from their geographic positions—the one at the extreme eastern boundary of the province, and the other at the extreme western edge—are in no way competitors in the market, their markets being quite separate and ruled by completely different conditions.

"The market of the East Kootenay field is provided primarily by the railways of the south-eastern part of the province and of the northern parts of the adjoining States of Montana and Washington, approximately two-thirds of the coal sold as such being exported to those states, while the other one-third goes to supply the demands of the south-eastern part of the province—its domestic needs, railways, steamboats, mines, and smelters. Coke, a product of the coal mines, is sold in the same markets, with the difference that the local consumption—chiefly by the smelters of Trail and the Boundary district—takes more than 80 per cent. of the product, while 20 per cent. is exported to the states mentioned. As regards the marketing conditions in this field, the East Kootenay collieries are, however, brought into direct competition with the collieries of Alberta just over the provincial boundary line, all these collieries being in the same

coal field, with practically the same grade of coal and working under similar conditions. This competition has kept the price obtainable for coal from \$2.25 to \$2.50 a ton, with little probability of any material increase in price, owing to the facility with which new collieries cam be opened and the very large reserve areas of coal in that district.

Use of Oil Fuel.

"The Coast district may be subdivided into two fields—the Nicola-Princeton and the Vancouver Island fields—in which the markets differ considerably. In the former field the consumption is chiefly by the local railways, while a small amount of coal finds its way to Vancouver, even under the handicap of what seems to be an excessively high freight charge. The Vancouver Island coal market is provided by the domestic and manufacturing requirements of the Coast cities, and of the ocean-going steamers calling at these ports. The demand for coal from the larger coasting steamers and from the railways has in the last two years diminished, as the Canadian Pacific Railway main line engines are nearly all burning California crude oil, and a large coasting steamer burning coal is now an exception. Notwithstanding heavy consumption of crude oil, the coal sales have remained about constant, approximately 70 per cent. of the coal sold having been in use in British Columbia, 20 per cent. exported to the United States. and 10 per cent. to other countries. chiefly Mexico. In the Coast district the demand for export coal has been so great and constant, particularly on the seaboard, and the prices obtainable so satisfactory to the shippers, that it has permitted of the domestic price being kept at a figure so high as to admit of the importation from California of fuel oil as a competitive fuel, where conditions permit of its use. It would appear, therefore, that the present price of coal on the seaboard, of from \$4 to \$4.50 f.o.b., is not liable to decrease for some time."

IS THE WESTERN FARMER DISCARDING TRACTION ENGINE?

That the western farmer is discarding traction power and is going back to horses is a statement being freely made. Writing on this subject, Hon. Mr. Motherwell, minister of agriculture for Saskatchewan, says: "For four or five years previous to last year there was a marked increase in the use of traction power on the farm. Many farmers were of the opinion that it was going to supersede horse power, particularly for heavy ploughing. The difficulty in obtaining competent engineers, however, together with the increasing cost of gasoline and oil, has been gradually bringing about a change of opinion regarding the profitableness of mechanical power on the field. At the present time, approximately 50 per cent. of the traction ploughing outfits that were in use last year are idle, and many farmers who are using them admit that they cannot plough as cheaply with gasoline or steam as they can with horses or oxen.

"Another objection to mechanical power on the field is that it is almost impossible to do as good work as with horses. Running heavy engines, particularly over our clay land, seems to pack the land under the wheels too tightly which has a tendency to develop a grain crop lacking very much in uniformity, as the growth is frequently very tardy where the heavy wheels have passed.

"As a matter of fact, mechanical power as I have found it in my own farming experience and from observations throughout the province, falls down at nearly every stage of the game. It may have served a useful purpose some years ago, when fuel was cheaper and help more efficient, in bringing large areas of our prairie land under cultivation quickly and developing such lands for sale. To-day, however, it is expensive and inefficient; it tends to encourage undesirably large farms, which in turn tends to drive men off the farm Indeed, it is the direct cause of more failures in Saskatchewan than probably any other. Unless engine power, engine implements and engine fuel can be made less expensive and more efficient in the field, traction power will, in my opinion, gradually disappear from the scene of field husbandry.

"Again, traction farming commits one still further to the policy of buying a commodity (power) that should be produced on the farm. And, as one step generally commits an individual to a second, so buying a tractor means buying fuel abroad instead of feeding oats grown at home.

fuel abroad instead of feeding oats grown at home.

"In theory, farm engines dispense with a very large proportion of the horse flesh that would otherwise be required. In practice, it doesn't work out that way, as almost as many horses are still required to perform certain classes of work for which a tractor is not suited. This leads to a power supply with suitable farm implements for each, and no farm in any country can stand such a heavy expenditure for equipment.

"From the above you can readily understand why the use of farm tractors on the land is on the decline in Sas-katchewan."

INTERNATIONAL INSURANCE CONGRESS

NATIONAL LAND AND APPLE SHOW

This Will Be Held at San Francisco in 1915—Canadian Delegates Will Attend

The Panama-Pacific International Exposition, to be held in San Francisco in 1915, will be the first undertaking of the kind at which insurance is recognized as an important industry. An insurance commissioner, Mr. W. L. Hathaway, Pacific Coast manager of the Mutual Life Insurance Company, of New York, has been appointed by Mr. C. C. Moore to conduct the representation of insurance at the exposition. Commissioner Hathaway invited the insurance interests of the world to participate in an international insurance congress, to be held in San Francisco in 1915, and the responses thus far received give promise that this congress will be the most notable insurance gathering that has ever been held.

Canadian Delegates to Attend.

An invitation to attend was received by the Life Underwriters' Association of Canada at its recent convention. The Association will hold its conference at Calgary in 1915 and many of the delegates will afterwards go on to San Francisco to the international insurance congress and the exhibition.

One of the latest acceptances to participate in this congress has come from the International Bureau of Insurance, which, at its recent meeting in Paris, decided that in 1915 it would not hold the usual congress of insurance brokers and agents, but would attend the international insurance congress in San Francisco in that year instead.

As the International Bureau of Insurance is a clearing house, or central body, of all the insurance organizations of Europe, this action on its part is equivalent to general participation in the San Francisco congress of the insurance interests of the Old World.

Fire Protection at the Exhibition.

The exposition management extended an invitation to both the national and local insurance organizations to confer with the exposition officials on the subject of fire protection. A result of this invitation was the forming of an underwriters' advisory committee, composed of Messrs. George W. Booth, chief engineer, committee on fire prevention, National Board of Fire Underwriters; F. H. Porter, manager, Fire Underwriters' Inspection Bureau, and George M. Robertson, chief engineer, Board of Fire Underwriters of the Pacific.

As a result of conferences between this committee and the exposition officials, a general scheme of fire protection has been evolved, and to carry out its provisions, a separate department of the division of works of the exposition has been formed, with Mr. W. M. Johnson as its chief. The department is called the department of water supply and fire protection, and all matters pertaining to those subjects fall within its province. By this means, it is expected, the fire hazard will be reduced to the minimum, with a maximum fire protection.

The three most prominent features of the scheme are (1) the location of the buildings, (2) the installation of a high pressure water system, and (3) a thoroughly organized and well distributed fire department.

HAZARD OF THE CELLULOID SCRAP.

In his report on the recent fire which occurred in the button factory at 141 West 20th Street, superintendent F. J. T. Stewart, of the New York Board of Fire Underwriters, says:—

"Extreme care should be exercised in the handling of lightly inflammable material such as celluloid scrap. This should be kept in standard metal cans with tight-fitting covers normally closed. The number of fires which have occurred just before the starting time in the morning suggests the advisability of employers and building owners using drastic measures to prevent lighted cigars or cigarettes being brought into factories. All elevator men or doorkeepers should have instructions not to allow and employee carrying a lighted cigar or cigarette to enter the factory. Fire escapes running in front of windows other than wired glass in substantial fireproof frames are dangerous.

The Maritime Oil Fields, Limited, have struck another gas well in Albert county, N.B., with a yield of about four million cubic feet per day. A well is now being sunk at Sussex in the hope that gas may be struck in that town also, and thus be available within forty-five miles of St. John. The financial stringency is said to have been the cause of a cessation of the work of developing the oil shales in Albert county.

Attractive Exhibition to be Held at Winnipeg in October —Every Province Will Help

Winnipeg is to have a land and apple show and apples will probably take first place. Winnipeg knows something about apples, for the story runs that a Winnipeg man once paid \$5.75 for a 75c. barrel of Ontario's fruit the question arising as to how the five dollars were divided.

There will be an "Ontario Day," a "British Columbia Day," a "Maritime Province Day," a "Prairie Province Day," etc., and on these days the problems involved in that question can be discussed, while it is intended to give away to visitors at the show souvenirs in the shape of a carton, the contents of which will be some product of the land. As this feature will be an advertisement for the particular province, district, society or grower, the management of the show expect the "carton souvenir" to be furnished by those directly benefiting by the advertisement. As a suggestion any district might contribute a potato carton, an apple carton, a vegetable carton, sample grain carton, etc. The land and apple show management are doing everything possible to co-operate with governments, railways, agricultural societies, fruit organizations, and individual exhibitors in making their exhibit attractive.

National in Scope.

That the land and apple show will be national in scope and purpose is shown by extracts taken from one of the booklets issued by the management, in which it gives the following reasons why:

Because in the first place Canada has never had an all-Canadian, Exhibition of the products of the farms of the Dominion big enough and broad enough to fit the greatness of the country. Second, the holding of Canada's land and apple show will demonstrate what Canada has done and is capable of doing, thus adding new strength and energy to every Canadian. And again, as it is pointed out, a definite invitation at a definite date, inviting people to see for themselves what Canadian farms can produce, will surely bring big results to exhibitors. Further, the Canada land and apple show will bring together what products Canada has to show, which will be put into a space where they will be presented in the best possible way. From a business standpoint the Prairie Provinces is the greatest market the fruit-growers of the older provinces have, and by its development it will advance the trade and commerce of all Canada. It is also certain that the Canada land and apple show will create and open up a home market for a great variety of our farm products that are now being imported into the Canadian West.

Rules and Regulations.

The regulations and conditions set forth in the official folder issued calls for the occupation of about 25,000 square feet of floor space, the total cost being sub-divided prorata among governments, railways, boards of trade and other exhibitors, and in the case of governments and railways does not exceed fifty cents per square foot, and that of boards of trade and agricultural societies twenty-five cents per square foot. Exhibits of governments, railways, boards of trade and agricultural societies remain the property of the exhibitors after the show, while on the other hand growers competing for the big cash prizes must comply with the rules and regulations in which it is intended that the Canada land and apple show pay all freight to Winnipeg on all exhibits for competition, arranging same in space provided free of cost to the grower and for which the exhibitor assigns to the Canada land and apple show their exhibit, the proceeds for sale of which is to go to the general prize and expense fund of the show.

Between July 31st and November 30th of last year, which covered the active part of the crop-moving season, the amount of bank notes in circulation increased from \$95,827,000 to \$115,473,000, or by nearly twenty millions. There should be no inconvenience caused to any legitimate interest this year in providing a like or greater amount of credit for crop-moving, and the activity in other lines of trade which begins with the close of the summer holiday season. Incidentally, it is to be remembered also that in some departments of more or less legitimate business there has been a healthy decline during the past twelve months; and this, while it may have adversely affected individuals, has not in any way reduced the actual wealth-producing powers of the country. With their larger resources generally and their larger capital and larger reserves, the latter two fixing the basis of their circulation, the banks this year have a new privilege, that of issuing notes against their contributions to a central gold reserve, to be held by trustees.—Montreal Gazette.

DEBENTURES FOR SALE

TENDER FOR DEBENTURES

Tenders will be received up to twelve o'clock noon on Friday, the 19th day of September, A.D. 1913, for the purchase of an issue of \$40,000 worth of debentures for the purpose of purchasing stock in the Laurentia Milk Company, of Saskatchewan, Limited, repayable at the end of a period of ten years, and bearing interest at the rate of 5½ per cent. per annum.

The highest or any tender not necessarily accepted.

J. P. MARSHALL,

Secretary-Treasurer,

Town of Battleford.

Battleford, Sask., 21st August, 1913.

DEBENTURES FOR SALE

Tenders will be received by the undersigned for the purchase of \$14,000.00 6 per cent. debentures of Thibeault R.C. School District No. 35, repayable in 20 annual instalments.

J. B. DALPHOND, Sec.-Treas.

Morinville, Alta.

DEBENTURES FOR SALE

The village of Maryfield, Sask., offer \$1,700 15-year, 7 per cent. debentures.

E. L. ANDERSON,
Secretary-Treasurer.

Maryfield, Sask.

TENDERS FOR COUNTY OF MIDDLESEX DEBENTURES

The County of Middlesex offers for sale Twenty-five Debentures of the amount of one thousand dollars each for which sealed tenders addressed to the undersigned and marked "Tender for Debentures" will be received by the undersigned up to eleven o'clock a.m., the 10th day of October, 1913. The County does not bind itself to accept the highest or any tender.

the highest or any tender.

Each Debenture is dated the twenty-fourth day of July.

1913, and is payable on the tenth day of November, 1933, with interest thereon at five per cent., semi-annually on the tenth day of May and the tenth day of November in each year during the currency thereof, on presentation of the coupons to each of said Debentures attached at the office of the Treasurer of said County, but not elsewhere or otherwise.

A. M. McEVOY,

County Treasurer, County Buildings, London, Ont.

August 30th, 1913.

SCHOOL DEBENTURES FOR SALE

Tenders will be received up to noon, Monday, September 15th, 1913, for \$30,000, 6 per cent. debentures, repayable annually on September 1st at Bank of Hamilton, Norwood, Man.

JOHN EDMOND,

Sec.-Treas.

Glenwood School District, No. 1537, Grandvital, Man.

CONDENSED ADVERTISEMENTS

Advertisements on this page will be accepted hereafter at the following rates:—"Positions Wanted" advts. one cent per word each insertion; "Positions Vacant," "Agents or Agencies Wanted" advts. two cents per word each insertion; all other advertisements, three cents per word each insertion. A minimum charge of 50 cents per insertion will be made in each case.

BANK MAN with ten years' experience wishes a position with a financial house or stock exchange firm. Box 239, The Monetary Times, Toronto.

FIRE INSURANCE INSPECTOR desires connection with first-class company. Eastern and Western experience. Best references. Box 237, The Monetary Times, Toronto.

YOUNG ACCOUNTANT who has had six years' training in Western Canada in office of wholesale hardware and lumber business where he had charge of very important work, is open for engagement. Can take full charge of accounting department, familiar with credit work. Can furnish excellent credentials as to ability and character. Address, Box 235, The Monetary Times, Toronto.

AN ESTABLISHED FINANCIAL HOUSE, dealing chiefly in bonds, desires to extend field of operations, and is willing to take in a live, energetic man with money as partner. Correspondence will be considered confidential. Box 241, Monetary Times, Toronto.

Hornibrook, Whittemore & Allan General Insurance and Mortgage Agents

CALGARY

Delaware Underwriters, Philadelphia
Equitable Fire & Marine Insurance Co.
Germania Fire Insurance Co. of New York
Rochester German Underwriters Agency
Yorkshire Insurance Company Limited

Agents wanted at unrepresented points in Alberta & Saskatchewan

WINNIPEC PASSES MINNEAPOLIS

The following statement shows the total inspection in the Western grain inspection division for the crop year ending August 31, 1913, viz.:—

	Bushels.
Wheat	141,715,125
Oats	59,763,600
Barley	14,833,000
Flax seed	22,081,500
Rye	16,000
-	
Total	238,409,225

The following statement showing receipts of grain at various points for the calendar year 1912:—

	Wheat (bush.)	Oats (bush.)	Barley (bush.)
Winnipeg	143,682,750	51,683,000	10,049,800
Minneapolis	113,635,280	15,804,530	24,599,630
Buffalo	108,225,504	10,580,150	12,176,925
Duluth	86,777,990	10,328,940	10,932,261
New York	45,976,100	24,152,650	7,070,864

	Wheat (bush.)	Oats (bush.)	Barley (bush.)
Kansas City .	. 43,719,600	6,682,700	186,200
Montreal	. 36,283,931	13,271,581	1,895,080
Chicago	. 35,014,000	118,491,300	20,355,200
St. Louis		21,152,650	7,070,864
Philadelphia .		9,600,214	
Omaha		12,903,000	386,012
Baltimore	00 0	17,481,271	1,192,800
Milwaukee .	, , , , ,	14,346,360	579,588
Cleveland	2.2	11,278,520	13,716,000

These figures rather preclude United States "explanations" to change the order of cities.

The number of Pacific liners that are now burning oil fuel has created a necessity for more oil tankers. The Union Oil Company expects to have three new tankers of 10,000 tons capacity each on the Pacific coast shortly. Each of these tankers will hold 72,000 barrels of fuel oil and yet the vessels like the big Canadian-Australian liner "Niagara" will take 5,000 tons, or half of one of these tankers, for a single voyage.

INDEX TO ADVERTISEMENTS

	Barristers and Solicitos	rs.		AGE 15	5 Insurance Companies	65	1	PAG	E
	Chartered Accountants		14 and	15	5 Investment and Loan Companies				
	Chartered Banks		2 t	0 7	7 Investment Offerings				
	Community Advertising	g .	16 and	17					
ĸ.			Ranga Transport (MV)	•	7 Trust Companies	11	to) 1	3
	Acadia Fire Insurance Co	66	Day Investment Co. A.B.		Company and appear to be not Plantage district to the property.				
	British America Assurance Co British American Bank Note Co. British American Trust Co. Ltd. British Canadian Securities British & Canadian Underwriters	60 63 59 1 562 65 7 15 72 650 7 7 7 7 2 15 60 8 7 7 7 7 15 16 8 8 8 8 8 8 8 8 8 8 8 8 8 8 8 8 8 8	Day Investment Co., A.P. Debentures for Sale Dividends and Notices Dominion Appraisal Co Dominion Bank Dominion Gran. G. & A. Ins. Co. Dominion of Can. G. & A. Ins. Co. Dominion of Can. G. & A. Ins. Co. Dominion Gresham Guarantee & Casualty Co. Dominion Life Insurance Co Dominion Savings & Inv. Soc'y Dominion Scavings & Inv. Soc'y Dominion School of Acc. & Fin. Dominion Scovities Corp. Ltd. Dominion Scovities Corp. Ltd. Dominion Stock & Bond Corp. Dominion Trust Co. Ltd. Dominion Trust Co. Ltd. Dominion & Western Agencies Don Valley Brick Works Dun & Co. R. G. Eastern Securities Co. Ltd. Economical Mutual Fire Ins. Co. Edwards, Morgan & Co. Empire Loan Co. Empire Loan Co. Semployers' Liability Assur. Corp Equity Fire Insurance Co. Pederal Life Assurance Co. Pederal Life Assurance Co. Pederal Life Assurance Co. Federal Securities Corporation Fidelity Trust Co. Frank, Wm. Gen. Accident Assur. Co of Canada General Financial Corporation Gilawell, Wilson & Co.	48249 449 588 689 691 100 133 188 188 199 101 112 112 116 116 116 116 116 116 116 11	Liverpool & Lon. & Globe Ins. Co Liverpool-Manitoba Assurance Co. Lloyds Bank Limited	co	Ltd	100- 100- 100- 100- 100- 100- 100- 100-	1572 1572 1572 1572 1572 1572 1572 1572
西西西西西西西西	British Colonial Fire Ins. Co British Columbia Life Ass. Co British Crown Assurance Corp British Northwestern Fire Scook & Allison Brown Bros. Ltd. Brown & Co., W. Graham Burgess & Co., C. H. Business Systems. Ltd. Butler, Byers Bros. & Codere	68 69 66 	Gladwell, Wilson & Co Goldie, A. W Goldie & McCulloch Co. Ltd Goldman & Company Gordon & Co., Ltd., H. F. Grand Trunk Railway Systems Great North West Investments. Great-West Life Assurance Co Great West Permanent Loan Co. Greenshields & Co Gresham Life Assurance Society Guardian Assurance Company.	14 14 20 20 63 18 - 70 63 57 70 68	Meredith & Co. Ltd., C	e Co	t Co	61 71 58 18 18 66 70	1 1 1 1 1 1 1 1 1 1 1 1 1 1 1 1 1 1 1 1
00000000000000	aldwell. Dunn & Fraser aledonian Insurance Co anada Industrial Bond Corp anada Life Assurance Co anada National Fire Ins. Co anada Nat'l. Mortgage & Inv. Co anada Permanent Mort. Corp anadian Securities Corp. Ltd anadian Agency, Ltd anadian Appraisal Co. Ltd anadian Bank of Commerce anadian Financial Corp	58	Guess & Haultain Hamilton Provident & Loan Soc'y Hanson & Co., Ltd., A. H. Harris & Co., Inc., N. W. Heath & Co., John Henderson & Co., W. A. Hettle & Co., J. O. Hextall & Co., J. Hodge, W. B. Home Bank of Canada Home Life Association of Canada Hopkinson, Joseph Hornibrook, Whittemore & Allan.	9 59 55 19 14 10 58 14 4 70	Nanaimo 16 Taylor & Colwill Title & Trust Co. Toole, Peet & Co. National Appraisal Co 72 Toole, Peet & Co. Toronto Gen'l Trust Co. Ltd 12 Toronto Mortgage National Finance Co. Ltd 12 Toronto Paper Mfg National Trust Co. Ltd 11 Tracksell. Douglas Natural Resources Security Co. 59 Tustee Company, Nay & James 55 Neely's Limited 55 Nesbitt. Thomson & Co 55 New Westminster 150 Village of the Co 150 Villag	sts Corp Co Co. Ltd & Co Ltd nnipeg tee Co	d	15 12 63 11 8 18 60 12 8 12	
0000000	apital Investment Co	18 65 62 61 64 14	Hudson Bay Insurance Co Huron & Erie Loan & Savings Co. Imperial Bank of Canada Imperial Canadian Trust Co Imperial Guar. & Accident Ins. Co. Imperial Life Assurance Co	68 9 60 2 12 69	North British & Mercan. Ins. Cc. 67 North Coast Land Co	nce Co Insurance	Co.	67 71 11 20	
Cc Cc Cc Cc	plumbia Trust Co. Ltd	9 58 13 52 71 71	Insurance Agencies Limited Insurance Co. of North America International Engineering Works Ltd International Securities Co. Ltd Island Investment Co. Ltd Jarvis & Co., Æmilius	66 20 — 8	Oakes-Gray Realty Ltd. 61 Occidental Fire Insurance Co. 65 O'Hara & Co. H. 56 Oldfield. Kirby & Gardner 59 Ontario Fire Ins. Co. 65 Ontario Loan & Debenture Co. 9 Osler & Hammond 64 Osler, Hammond & Nanton 64 Western Trust Co. 65 Western Insurance Co. 65 Western Empire Li Western Life Assurance Western Trust Co. 66	re Ins. Co Yorks Co. 1 ge	Ltd.	66 19 61 67 70 69 13	
Cr Cr Cr	edit Foncier, F. C	9 4 4 1 1 1	Jenkins & Hardy King Co., William S. Laing & Turner Law Union & Rock Ins. Co. Ltd. Lawson, Welch & Co Legal Notice	14 64 14 66	Pace, Harrison & Millar Weyburn Security Weyburn Security Whitaker & Co., G. G. Peerless Carbon Co. — Williamson & Co., F. Williamson & Co., F. Williamson & Co., F. Williamson & Perry. Peverett & Barrett. 62 Winnipeg. Phoenix Assurance Co. Ltd. 68 Wood. Gundy & Co. Policyholders' Mutual 70 Wood, J. & L. M.	Bank S Sutherford Co., J. H.(5	11 5 64 15 64 15 - 53	
	Show of San Asia								

The value of any paper as an advertising medium is the circulation multiplied by the purchasing power per subscriber, then divided by the rate. The reasonable advertising rates and good circulation of The Monetary Times are strong points in its favor, but the unusually high purchasing power per subscriber makes it one of the very best advertising mediums obtainable in Canada.

LESSONS FROM THE BINGHAMTON FIRE

MORE SLOPPY THAN IN TURKEY

Combustible Contents May Furnish Disastrous Fires Even in Fire-resistive Buildings

The National Fire Protection Association, through its committee on Safety to Life, of which Mr. H. W. Forster is chairman, has made a complete report on the recent fire in the plant of the Binghamton Clothing Company at Binghamton, New York. After describing the character of the risk, the origin and progress of the fire, the report submits the following lessons to be learned from the disaster:—

"That the ordinary brick building with wooden floors is highly combustible, and unfavorable conditions may make of it a fire flue or furnace.

"That combustible contents may furnish disastrous fires even in fire-resistive buildings, as was proven by the Triangle Waist Company fire of March 25, 1911.

"That twenty years in one factory building without a serious fire may lull the owner into an unwarranted feeling of security. Prompting to improve conditions must come from without.

Only One Stairway.

"That in this building there was but one stairway to the third and fourth stories, and this stairway was not enclosed by a fire-resistive partition. Ordinary open stairs permit the rapid upward spread of fire and are soon made impassable. Note.—It is recognized that enclosing wooden stairs by fireresistive partitions may not afford absolute protection. stairs themselves can burn, as in this case, or the doors may be open, and smoke and flames thereby get into the shaft. The so-called Philadelphia smoke-proof fire tower is the only safe type of vertical exit. A combination of enclosed stairways for ordinary use and of one or more fire towers for emergency exit purposes makes the ideal arrangement.

"That reliance for emergency exit from this building was placed upon one outside iron fire escape, a type of exit which, though allowed by the law, is condemned by the experience of many fires. Note.—To have any value at all in a building where many persons are employed, a fire escape must be ample as regards strength, have easy stairs and reasonably wide walkways, permanent stairs to the ground, or swinging counterbalanced stairs from the second floor to the ground, and either be located against a blank brick wall or have contiguous window openings protected by wired glass.

Fire Drills Not Enough,

"That fire drills alone do not insure safety of life in a fire trap. Note.—The one open stairway and iron fire escape which constituted the means of exit from the fourth floor where eighty persons were employed were together in-capable of accommodating more than about forty persons, and this overcrowding or excessive occupancy on the top floor placed the employees there in constant danger.

"That fires when promptly discovered can frequently not be handled by the local people because of lack of equipment, lack of knowledge how to handle equipment, or because people lose their heads.

Use of Automatic Sprinklers.

"Long experience and continually repeated demonstration prove that the automatic sprinkler, where properly installed and in operating condition, is always ready, operates quickly, and either extinguishes fire or holds it in check, and is the most reliable means of safeguarding lives in the ma-jority of existing manufacturing buildings. Enclosing stairs, building fire towers, properly constructing fire escapes, etc., are all means intended to permit of escape after the fire gets under way. The automatic sprinkler almost invariably prevents the fire from assuming serious proportions."

"In remembering our responsibilities we should ever be mindful that we are citizens not only of this great Dominion, but of a still greater Empire, and that those from whose loins we have sprung made unstinted sacrifices, endured untold hardships, and wrought mighty deeds in the years gone by to the end that Canada might remain a part of the British Empire, and that the flag which we delight to honor might continue to float over this fair land. The memories which are thus recalled, the traditions which have thus descended to us, the charge thus committed to our keeping. must never be forgotten. when we are called upon to consider and to estimate the duties and obligations of our citizenship."—Premier Borden at Toronto.

Canada's Business Methods

Here is a London Man Who Has Much to Say About

Mr. C. J. A. Dalziel, of London, in a letter to a representative in Lethbridge, Alta., criticizes the laxness of methods in the furtherance of Canadian loans as follows:

"I am very grateful to you for the trouble which you have taken in looking up the title to the property I wrote about. You, as well as I, were considerably relieved, I am sure, to know that it eventually landed here a few days after the receipt of your last cable, and I know you will regret, as well as I do, the fact that this negligence on the part of the Land Titles office at Calgary has resulted in postponement, if not an actual withdrawal of a further important proposed investment in the Lethbridge district on behalf of some of these people.

Fails to Recognize Competition.

"I can add nothing to my previous letter on the results over here of such laxness, and were it not for the persistent efforts of private individuals like myself, to cover up and atone for the indifference of those who are paid for doing the work, Canada's reputation over here for business-like methods would have been such as to make it impossible, instead of merely difficult to interest private capital in Canadian investments. The average Canadian who has something to sell seems to fail utterly to realize that in offering his goods over here he is against competitors, but his system of offering must at least compare favorably with theirs if he is to win. Far from this being the case, I have seen more sloppy business come from Canada in the last two cr three years than is sent over here by any other country excepting possibly Turkey.

Methods of Offering.

Canadian concerns started out some years ago with a high standing in England, but owing principally to these lax and unbusiness-like methods, there are now several other countries whose offerings are more favorably received than are those of Canada. You, as a salesman, know that after the quality of the goods offered, the method of offering and of delivering are of paramount importance, and if Canadians wish to preserve their diminishing credit in the old country and keep an open market here for Canadian securities, they will certainly have to revise the methods of doing business and to eliminate from their transactions the gross carelessness which seems to be the ear-mark of much of their dealings over here.

"As you know, and as I know, Canada is undoubtedly a fine, progressive country, and offers particularly favorable opportunities for investment of capital, but we must not for get that there are other countries which are making a big and successful bid for British capital, in competition with us, and I regret to say that instances of the kind which calls forth these remarks are frequently and promptly seized upon and used to our detriment by our competitors, and just so sure as this laxity and indifference is allowed to so on in Canadian business done over here so surely will those who handle these matters eventually decline to become in capacity and in capacity." terested in anything Canadian."

HARBOR FACILITIES AT ST. JOHN

(Special Correspondence.)

St. John, N.B., Sept. 3rd.

The question of increased harbor facilities is a live topic in St. John. Unless grain conveyers are constructed on two additional steamship berths before next winter—apparently additional steamship berths before next winter—apparently there is little hope of getting the work done—there will be greater congestion at West St. John than there was last winter, when the steamship companies made a very vigorous protest against the conditions. There is the most urgent need for increased facilities at West St. John. On the eastern side of the harbor also the need of more accommodations. need for increased facilities at West St. John. On the eastern side of the harbor also the need of more accommodation was illustrated recently, when the Red Cross Line asked for a berth for a steamer to provide a weekly service between St. John and New York. The harbor authorities had no berth available of the city council is now endeavoring to make and New York. The harbor authorities had no berth available and the city council is now endeavoring to make some arrangement by which the New York steamer may share berth with those of some other line. No terminal facilities are as yet under construction at Courtenay Bay for the traffic the Grand Trunk Pacific, which, it has been approximately of the Grand Trunk Pacific, which, it has been announced will be coming to the eastern seaboard within a year. This traffic will, therefore, be available before there are wharves at Courtenay Bay to handle it.—H.

DOMINION GOVERNMENT SAVINGS BANKS Statement of the Balance at Credit of Depositors on July 31st, 1913.

BANK	Deposits for July, 1913	Total Deposits	Withdraw- als for July, 1913	Balance on 31st July 1913.
Manitoba:—	s cts.	\$ cts.	\$ cts.	\$ cts.
Winnipeg	10,490,00	656,615,63	22,858.38	633,757.25
British Columbia :- Victoria	37,989,87	1,090,964.96	41,196.10	1,049,768.86
Prince Edward Island: Charlottetown	30,395,00	2,057,625.16	40,835.71	2,016,739.45
New Brunswick: Newcastle	2,516.00 68,410.76	295,108.06 5,760,383.35		291,543.27 5,661,431.05
Nova Scotia:- Acadia Mines				
Amherst	9,526,08	120,576.88	15,382,47 *120,576.88	375,959.69
BarringtonGuysboro'	40,00 2,437.00	150,195.56 124,898.72	46.73 777.96	150,148.83 124,120.76
Halifax	39,382,78 2,515,06	258,165,48	43,946,15 4,604,23	2,429,383,18 253,501,28
Lunenburg	1,360.00		2,002.92	420,434.24
Port Hood	1,247.00 4,080.45	219,970,48	3,908.81 6,615.97	105,801.2 213,354.5
Sherbrooke	1,487.26 2,379.06		1,262.38 1,015.02	91,977.3 129,492.7
Totals:	214,256,20	14,355,010.44	407,546,80	13,947,463.6

POST OFFICE SAVINGS BANK ACCOUNT (TUNE, 1913).

DR.		The state of the s	CR.
	\$ cts.		\$ cts
BALANCE in hands of the Minister of Finance on 31st May, 1913		WITHDRAWALS during the month	1,054,229,38
Deposits in the Post Office Savings Bank during month	957,342.14		
Transfers from Dominion Gov- ernment Savings Bank during month:—			
PRINCIPAL INTEREST accrued from 1st April to date of transfer		The second secon	
TRANSFERS from the Post Office Savings Bank of the United Kingdom to the Post Office Savings Bank of Canada	40,855.84	Property of the second	
Interest accrued on Depositors accounts and made principal on 30th April, 1913			
INTEREST allowed to Depositors on accounts during month	3,076.08	BALANCE at the credit of Depositors' ac- counts on 30th June, 1913	41,885,255.19
	42,939,484.57		42,939,484,57

^{*114,689.18} of this amount transferred to Post Office Savings Bank, July 28, 1913.

MONTREAL STOCK EXCHANGE—UNLISTED SECURITIES

Capit	al in	alue		lend	Price	Sales	Price	Sales	thou	tal in sands	alue		pu	Price	Sales		Sales
Auth- oriz'd	Iss'd	Par V	MINES	Dividend	Aug. 27 1913	end'd Ag. 27	Sept. 3 1913	and'd	The Real Property lies	Iss'd	>	Miscellaneous-contin'd	Dividence	Aug. 27 1913	Week ended Sep. 3	Sept. 3	Weel ender Sep.
\$ 3,000 3,000 4,000	\$ 3,000 3,000 4,000	1	Hollinger Porcupine Crown Miscellaneous Asbestos Corp. of Canada pref. bonds		12) 113	1353	125 120	736	10,000 40,000 5,000	\$ 12,600 10,000 25,000 4,121 1,000 470	100	Mexico Northern Power bonds Mexico North Western Rly bonds Mex. Mahogany & Rub. Corp. bonds Mont. Tramway Power Co		7	25	71	
5,000 1,250 1,250 1,000 1,000 1,000 1,500 500	850 750	100 100 100	bonds Beld. Paul & Corti. Silk Co pref. bonds. British Can. Canners, Ltd bonds Can, Felt. pref.	7 5	25		25		3,000 6,000 3,000	1,500 6,000 1,500	100 100 100	Nova Scotia Steel Bonds Ontario Pulp Co'y	6 5	91	4500	75	100
6,000 4,000 5,000	4,000 12,244 6,506	100 100 100	Can, Light & Power. bonds Can, Coal & Coke com. bonds Can, Venezuelan Ore pref. bonds	5	6 5			25	5,000 6,000 5,000	5,000 4,866 3,000 2,500 1,048 1,048	1000 100 100 500 100 500	Peter Lyall Construction Co. pref. bonds Price Bros. Prince Rup't Hydro Elec, Co Sherbrooke Rly, & Power Co. bonds bonds Construction of the Cons	5 5				250
											100	Toronto Paper Cobonds	5			55 54 27 26	

STOCKS AND BONDS TABLE-NOTES

Canadian Consolidated Rubber Bond Denominations, \$100, \$500 and \$1000. Steel Company of Canada, \$100, \$500 and \$1,000. Sherwin Williams, \$100, \$500 and \$1,000. Penmans, Ltd., \$100, \$500 and \$1,000. Canadian Cottons, \$100, \$500 and \$1,000. Sherwin Williams, \$100,

Figures in brackets indicate in footnotes date on which books close for dividends.
(1) Sept. 15-Oct. 1
(2) Aug. 16-Sept. 17
(3)

ls. etc.
(3) Aug. 30-Oct. 2
(4) Sept. 1-9
(5) Sept. 6-15

EMPIRE LIFE COMPANY TO SELL STOCK

The Empire Life Insurance Company which will write sub-standard life insurance, will shortly commence selling The cost of procuring subscriptions for stock will not stock. exceed 7½ per cent. of the capital stock and the cost of in-corporation of the company is placed at \$6,000. "We have corporation of the company is placed at \$6,000. "We have gone carefully into the matter of these costs and have found that these are inside figures and that it is impossible to carry it through for less," said Mr. G. Boyd Wickes, the company's general manager to The Monetary Times.

The company's president is the Hon. Thos. Crawford, M.P.P., late Speaker of the Ontario Legislative Assembly.

The general manager is Mr. George Boyd Wickes, for some

years with the Royal Insurance Company in this country organizing the agents of their life department both in the east and west. He has made a special study for some years of under-average business.

The actuary and secretary, Mr. R. W. Barton, A.I.A., was Medical and General Life Assurance Society of London, England. This society has specialized in under-average business for nearly a century. Mr. Barton has been on several occasions a contributor on life assurance subjects to the columns of *The Monetary Times*.

Dr. T. F. McMahon is a well-known medical referee and examiner to several life companies in Toronto and is a valuable acquisition to the personnel of the company.

reach the best men.

STOCKS AND BONDS-MONTREAL

VANCOUVER	Capit	tal and	Rest			pr			TORC	NTO		20			мо	NTR	EAL		
STOCK FACEANGE	Sub-	l aid-	Rest	Par Value	BANKS	Dividend	Pri Sep 19	t. 5	Price Aug. 28 1913	Pr Se	pt.4	Sales Week ended Sep. 4	Pri Sept 191	t. 5	Pri Aug. 19	28	Pri Sep	t. 4	Sales Week ended Sep. 4
Cap. in thou'ds thou'ds thou'ds thou'ds thou'ds thou'ds thou'ds thou thou thou thou thou thou thou thou	- on		_	_			Ask	Bd.	Ask Bo	i. Ask	Bd.		Ask	Bd.	Ask	Bd.	Ask	Bd.	
Auth- orized G Bd. Ask	4,866	\$ 4,866 15,000	2,920 12,500	\$ 243 50	British North Am Commerce	8		223	209	203	203	25	223	$222\frac{1}{2}$		202		148 203	36
\$ 2,500 100 B.C. Telephone Co pref	5,655	5,473	6,473	100	Dominion	12 12		231½ 262	197	223	222 200	14	i77						2
75 100 Burton Saw Works	3,904 2,000	3,615 1,939	650	100	Hochelaga Home Bank (u) Imperial	9 7 12	226	225	212 21	212	210	66							
3,000 1 Intern'l. Coal & C 34 200 10 Vancouver Devel 11	7,000 6,784 1,000	6,784	6,419	100	Merchants Bank Metropolitan Bank	10 10	192	200	188 190	1000	190		1924		182		1821	182	10
1,000 1 Van. Nanaimo Coal	4,000 16,000	16,000	16,000	100	Molsons	11 10 8	210 252		22	\$	2215			240	235	231		2344	90 25
500 1 Nugget Gold Mines 26 1,000 .25 Portland Canal 24 3	2,000 2,862 6,000	2,786 5,981	10,863	100	Northern Crown (u) Nova Scotia (1)	6 14		260	255 199			2	262			2541	2551	255	28
100 1 Stewart M.& D. Co	3,952 1,000	1,000		100	Ottawa Provincial Bank (u) Quebec	12 6 7									122	1211	122		50
2,5 0 100 B.C. Packerscom	2,726 11,560 2,847	11,560 2,602	12,560	100	Royal Bank	12 13	228 225		212 21 212 21	CON 1997 1		17				2104	217	216	135
1,500 pref 2 23 10,000 100 B.C. Copper 2 23	1.223	5,000	6,000	100	Sterling (u) Toronto Union Bank	6 11 8		207½ 15 ¼	138	3 206	204		152	100		138		138	
1,0 10 100 B.C. Trust Co. 102 15,000 100 Granby 62 93	3,400																		
2,000 100 National Finance 107					COMPANIES Trust														
100 100 Pacific Investment	1,500 1,250	1,250	1,100	100	Nat. Trust Co., Ltd Tor.Gen.Trusts Cor	10 10		205½ 191	184 180	184	215½	10 20							
7,500 100 Friderical Til. Con. 70	1.000	1,000	850	100	Union Trust	10	180	178	100	100					***	•••			
300 1 B.C. Refining Co. 46 54		9			Loan														
Ba'k'rs T. Cocom	6,000 2,410	1,205	910	100	Can. Per. Mtge. Cor Can. Ld. & N. Invt	9			157 156 186		182 155 1854								
3,500 Can. Call Switch 5 500 .50 Can. N.W. Oil 5	2,500 2,555 1,000	2,446	- 250	100	Cen. Can. L. & Sav Col. Invest & Loan Dom. Sav. & Inv. Sc	6 4+41		80 77	7	7	79 77								
500 .50 Glacier Creek 54	2,424 1,800	2,247 1,160	600 800	100	Gt. West Perm	9		135	130½ 13 21	130	133 212					••••			
Hudson Bay Fire	1,000		2,100	100	Ham. Prov. & L Sc Huron & Brie L. & S Huron & Brie 20% pd Imp. L. & I. Co., Ltd	6			40	40								****	
2,000 1 Lucky Jim Zinc 5	790 1,000	700 1,000	528 488	100	Landed B. & Loan L. & C. L. & A. Ltd	7		140	120	. 120	134	76	200		200		200	175	
1,500 100 Nicola Valley C.&C	2,550				Mont. Loan & Mtge Ont. L. & Deb. Lon Ont. Loan 20 % pd	8		162 152	16	170	1513								
3,000 1 Royal Collieries	725 1,000	1,000	800	100	Toronto Mortgage	8 10 7		132 200	20)	148	3							
1,500 1 Red Cliff Min. Co 61	500	500	160	40	Real Estate Loan							2.00							
West'n Union Fire	104000	104000		100	Transportation Brazilian T. L. & P	6			94 9	33 93		2566			94	937	934	93	1237
		180000			Can. Interlakecompref. Can. Pacific Railway(3)		0748	9741	64 9 221 22	219	95		2758	275à	221	2201	2193	2191	438
WINNIPEG	13.87	112 500		100	C.P.R. New Detroit United Rly	10		70	6	jį	701		704	703	701	708	721	72	380
STOCK EXCHANGE	12,000 10,000 3,500	$ \begin{array}{cccccccccccccccccccccccccccccccccccc$		100	Duittin 5.5. & A	1		75	62 6		611			151	100		160		
Cap. in 3	1,500	5,000	198	5 100	Halifax Electric pref	0													
Sub- Aug. 29	7,500 6,488 20,000	0,488	2.600	. 100	Mex. Tractionpref.	6	95	921					943	834			884		
\$ 500 50 Can. Rice 155	25,000 25,200	25,000 25,206 12,603		100	Mex. N.W. Rly	7 7 7		1533					1504	1493		1321			150
2,008 100 Canada Landed 157 200,235 100 C.P.R	500 10,000) 000		8 100	Montereypref.	5		105					125	120	200	150	200	150	
1,000 50 Com. L'n & Trust. 110 Empire Loan. 112 116	2,000 16,000				Montreal Tram.com Montreal Tram. deb Mont. Tram. Rights	10		125					85%	85	771			100	31300
2,398 100 G. West P I & S 127 130	1,000	0 1,000	139	2 100	Niagara Navigation Northern Navigation	8							67	65					
864 100 Home In. & Sav'g. 135 138 2,500 100 North. Crown 911 92 100 N.C.Mr.Co. 25%pd. 115	10,000 3,000 9,999	0			North Ohio Traction Porto Rico Rly Quebec R. L. H. & P.(4)	5	20	19	5	9	. 59	26	20	75 194	12	11	60	594	115
Nort.Mort. 30% pd. 100 103 50 Northern Trust 120 123 3,006 O'd'tal Fire 40% pd. 105 110	3,135	3,132	350	0 100 7 100	St. Lawr. & C. Nav	8 8 8	1111	1101	12	2 126	122	1.500	1114					108	182
50 Standard Trusts	3 00	10,968	4,34	2 100	Toledo Rly Toronto Rly Tri. City R. & Lpref.	8			13				1421		1000		139	138	
5,000 Union Bank 136 138	20,10	0 20,100	1,90	0 100	Twin City Rlycom. West India Elec	6	230	2264	107 10		106	211	230	2264	94		91	105	129
6,000 100 Wpg. Pa't & Gl's pf	9,00	7,00	1,60		Winnipeg Elec Railway	12			210	209		47			206			205	10
	120	A CITY OF	100		Tel., Light, Telegr., Power				1				-						
	15,00	0 15,00		. 10	Bell Telephone	8							153	150			155 50	150	27
	1,00	4 4,38 0 1,000	0	. 5	Consumers Gas	10	106	104	179 17	5 180		14		128		1221		190	
DO you need a	2,00	0 2,00	io 10	5 10	Kaministiquia London Electric Mackaycom		89	87	8	3 83				861					
Bond Salesman,	50,00 13,58	0 50,00 5 13,58	5	100	Mex. L. & P. Co	4	70 96	69	64	67		44	94	92	67½ 65	63	65	63	20
an Insurance Agent,	6,00	0 6,000 0 2,000 0 17,000	0	: 4	Mont. Teleg	8		234	20	9			148½ 229	2283	137 2101	135 209	139 2123	138 212	1383
or a Representative? Insert "Condensed		17,00			Ottawa, L. & P	81	1			:: :::			164	163	1631		164	***	796
Ad." in THE MONE-	9,00	9,00		100	Shaw. W. & P	6								147		133	137	135	10
TARY TIMES and	2,00	0 2.000	0		West Kootenaycom	4										7246	31	0.0	11111
reach the best men	11										0.00								

TORONTO AND WESTERN CANADA

Capit thous	al in			nd		Т	ORO	NTO		1		МО	NTR	EAL		1	i la cons	Allertic Control of the Control of t
Sub- scribed	Paid- up	Par	Industrial	Dividend Per Cent	Price Sept. 1912	5 At	rice ag. 28	Price Sept. 4		Pr Se	pt. 5	Pri Aug	28	Price Sept.	1 ende	d	and the	IS @ BONDS—Continued
3,500	3,500	10	00 Ames Hold'n M'C com.		Ask E	Bd. Asi	k Bd.	Ask Bo	i.	Ask	Bd.			Ask B	3d.		Sales Week ended	30000 115000 20000
2,500 635	2,500 635	10	Marie Hold'n M'C com. pref. B.C Packers (A). pref. B. C. Packers com.	7 7	i15 11	2		137 129	4.		113	74	733	735 7	73 2	27	Price Sept. 4	88 88 88 88 88 88 88 88 88 88 88 88 88
750	750 1,877		Burt, F. Ncom.	7	118	. 83	804	98 95	4 46					138 13		REAL		
5,000	3,500 5,000	10	0 Can. Carpref.	4 7	36	55 20	198	20 19	100	89	87 115	70		70 6	99 22		Price Aug. 28	88 : # Bd 198
13,500 10,500 9,715	13,500 10,500	10	0 Canada Cementpref	7 7	29 2	29½ 32 3½	315	325 32	300	287	284	32 93	31½ 92½	324 3 934 9	11 1 1 1 1 1 1 1 1 1 1 1 1 1 1 1 1 1 1	10	-	
3 575 2,805		10	0 Can. Con. Rubber	6						76 86	75 85	77 85	374 76 83	40 3 80 7 85 8	3	70	Price Sept. 5	3
1,990 1,733 10,000	1.733	10	0 Can. Converters 0 Can. Gen. Electric	7+1	ii5 ii	34 114		1139		45 1144	101	::::	96	42 4	6 7	i –	1	A 11 : 10 : 10 : 10 : 10 : 10 : 10 : 10
2,000 1,500 6,534	2,000 1,500	10	Canada Bread Canada Car pref. Canada Cement Can. Cement Can. Con. Rubber Can. Con. Rubber Can. Con. Rubber Can. Gan. Gen. Electric Can. Loco Can. Com. Can. Con. Com. Can. Com. Com.	7	5	4	. 40 89	90	86	55	53 15		41 89	91 8	9 2	20	Sales Week ended	1
995 700	666 700	10	0 Can. Salt	8 4	11	5 11 101	994	101 99						::			Price Sept. 4	B
450 5,212	6 212	10	City Dairy com. Crow's Nest Pass Dom. Bridge		80			99						90 11		TORONTO	-	
2,148 2,170 5,000	2,148 2,170	10	O Dominion Canners	6 7	1024	8 70 98	67	70 68 98	. 25	681	68	70	67	20 11 70 6 00	8 10	TOR	Price Aug. 28	H H H H H H H H H H H H H H H H H H H
3,000 400	3,000 400	10	0 Dom. Coal Co. pref. Dom. Park	7 6	108					1054	105 107 138	99	98 1	. 12	8	1		12:11
\$5,277 5,000 1,873	35,277 5,000 1,884	10	Dom. Bridge. 0 Dominion Canners 0 pref 0 Dom. I. & S. Copref. 0 Dom. Coal Copref. Dom. Park 0 Dom. Steel Corp'n. 0 Dom. Textilecom. 0 Elec. Can. P. & P	6 7		18	481	50		65½ 71	65 70	488 85	185 848	49 4 85½ 8 10	54 30	2 7	Price Sept. 5	103 103 103 103 103 103 103 103 103 103
1,500 3,000 1,750	1,500 2,894	10	0 ECan. P. & P 0 Elec. Dev. of Ont. pref.	6	8	0 82		82									Dividen per cent	DD4 :0:04:0:0 :0 :0:0:0:0:0:0
1,250 750	50 50 50	10	0 Goodwinspref. 0 Gould Mfg. Co	7						36½ 110	464 864 105	110	79	10	9			
750		10	BCan. P. & P. Blec. Dev. of Ont. pref. Goodwins com Goodwins pref. Gould Mfg. Co. pref. Hillcrest Collieries pref. Lake of Woods Mil. Lake Superior Laurenti's Paper ref. Laurenti's Paper rights									102 40 85	34 82	102 ·	4			
500 219 2,500	00	10	U Interc. Coalnref.	7 7									4 7	•••	4		ids nued)	H. & I H. & I H. & I Rly.
1,500	2,100 1,500	10	Lake Superior	7	34 3	3				130青	135	120		20	1	7	Bonds Continued)	ling. Ltd.
2,705 894	2,705 894	10	Laurenti's Paper " nref. " rights	8 7						2015	201	157½	1	57 15	30			ilivie Mililivie Mililivie Mililivie Mililivie Mililivie Mililivie Bross nebec Rhy o de Jano O Paulo. To John Richard Mililivie Mililivie Bross nebec Rhy and John Rhy anish Ri don Rhy anish Rhy Rhy Rhy Rhy Rhy Rhy Rhy Rhy Rhy Rh
2,500 2,500	2,500	10	MacDonald Co	5	70	27	26½ 41	257 28 46 42 94 53	2142			261	253	284 28	111			Ogilivi Ogilivi Ontar Porton Porton Price Quebe Rio. 2 Rio. 2 Rio. 2 Spani Spani Spani Steel, Josep West West West West West
1,275 750	1,275 750 3,000	10)pref.	7	0	3	89	90	10								Value	100000000000000000000000000000000000000
3,000 3,000 5,000	3,000 6,000 1,030	100	Montreal Cottons Ltd. pref. N. S. Steel & Coal. Ogilvie Flour Pacific Burt. Paton Mfg. Penman. com.	7 6	9:	2			100	106	57 105 90	781	57	56 58	30 30	ES	Janssi	1,000 1,570 1,000 1,000 1,000 1,000 1,000 1,000 1,000 1,000
1,080 2,500 2,000	2,500	100	Ogilvie Flour	8 8 7	120	6				125 129	120 127	125 1 118 1	23 13	25 123 18 11 <i>5</i>	209			3 .
650 650	650 650 600	100	Pacific Burtpref.	7	48 46	312		342	2					112			Sales Week ended Sep. 4	000 000
2,150 1,075	2,150 1,075 5,000	100	Penman	6 4 6	57 87	53		53		75 57	60 56 86	53	- I		4		Se se	M 96 11 12 190
1,500			Riordan P. & P. pref		i75 174							65 93	6	35	226	1 -	Pric Sept 191:	889 886 886 886 886 886 886 886 886 886
900 800	1,500 900 800	100	Russell M.C	7	110	108		108	3							MONTREA	Price Aug. 28 1913	B
1,500 1,500	800 1,500 1,500	100	Sawyer-Massey	;	961	1	304	70 30½	4	45 97	44 95à	35 88	30 3	5 30 88		MO	Pri Aug	Ask 99.000 1110 1110 1110 1110 1110 1110 11
\$,000 \$,000 8,750	4,000 3,000	100	Sherwin Williams pref. Shredded Wheat	7 5	80	1				52 101	50		17	:: :::	252		Price Sept. 5 1912	Bd. 94 973 973 973 973 973 973 973 973 973 973
1,250	8,750 1,250	100	Smart Woodspref.		90	100	713	75 744			101	60	6	io				48k 944k
2,000 1,500	4,000	100	Spanish River com.	7	93	69	60	174 17 601	1594 25	62			664 6	78 17	. 62		Sales Week ended Sep. §	
	11,500	200	Tooke Broscom.	7	274 27 893	86	22	23 224	337	27 89‡	11719		22 2	24 ···	100		Price Sept. 4 1913	B
12,500		100			87½		801	80	25			85 8	4			NTO		AS
1,50	1,500	160	West Can. F.M. (5) Windsor Hotel				0.4	42 94				40		95	78 15		Price ug. 28 1913	Mass 1 1 1 1 1 1 1 1 1
1,000	1,000	100	Mining	5						150 1	140 .						74	P
4,000 2,000 2000		1	Crown Reserve	6+1 7 60 3 39 .	60 751 30 325	170	165 1	95 680 73 168	510 1050		326 i	69 16	8 17	3 168	4475		Price Sept. 5 1912	M : : : : : : : : : : : : : : : : : :
7,493 6,000	7,493 6,00°	5	La Rose	10 2	85 275 825	230		1585 30 225 00 835	417		8	85	88	5			Divide per cer	
fasue 1	1,000	1	BONDS		45	28	22	28 22	500 .								,,,,,	
1000	1941		Bell Tel	6 5					,						1		Tila.	
1,200	1,940	800	Black Lake	6 .	94 93					02 1	01	93		. 98	3500		ds ued)	Mills.
· Const			Can. Car. Fdy	6		893	891	894 89	1600			051 10	3 106	54			Bonds (Continued)	& Steel le b b c c c c c c c c c c c c c c c c c
2,800	1946		Can Cottons	6						964	61	90 8	77	89	7000		0)	Iron lada lada la Blesst Constitution of the set Const
1 500	1940 ::	nó	Can. Conv	6 .						88 97 .	86	98	88	3 54			456,	Dom. I B. Can B. Can Blec. D Havan Halfar Havan Keewa Lake o Lauren Mex. E Mex. E Mont. Mont.
1,500 20,000	1951		C. N. R. W. R	4	90	97		97	500	99½	99	96	96	3	500		Value	NAMANALIMEN
7,000 2,999		00	Dom. Coal	5	34 1024	99		99		031 i 991 i	99 9	983	98	3 97	500 1000	nit 0's	lasue	1588 1600 1600 1600 1600 1600 1600 1600 16
1"											10	03 10	1 101		3500	000		7 77 79 77 77 77 99
1	The same			1	otes	In co	nne	ction	vith t	hese	Ta	bles	ap	pear	on P	age	455	The state of the s

Notes in connection with these Tables appear on Page 455

CANADIAN SECURITIES IN LONDON

Covernment Issues	1%		Price ug. 14	Railroads		Price	Railroads—(Cont'd)	Pr	ice	Miscellaneous-(Cont'd)		ice
MINION- nada, 1913	4	100	103		At	ıg. 14		Aug			Au	g 14
nada, 1909 ⁻ 34	31/3	93		Alberta and Gt. Waterway			Toronto, Grey & Bruce,4%bds	93	95	Canada Cement, ord. \$100	314	
Ditto, 1947	23	72	7	5% mort. bonds	103	106	White Pass & Yukon, sh., £10 Ditto, 5% 1st mort. deb. stk Ditto, 6% deben	2	3	Ditto, 7% pref. \$100	89	3 9
Ditto, Can. Pac. L.G. stock		92	9		97	99 94	Ditto, 5% 1st mort. deb. stk	95	97	Ditto, 6% 1st mort. bonds.	98	10
Ditto, 1930-50 stock Ditto, 1914-19	33	96	98	Algoma Cen. Term'ls,5% bds	91	93	Wisconsin Central 4% bonds	88 87	90	Canada Iron, 6% debs Canada Car & Foundry \$100	86	9
OVINCIAL - Alberta, 1938	4	93	94	Atlantic & N.W 5% honds	105	108		0.	00	Ditto, 7% pref. stock	107	7
erta, 1922	4 4 4 4 4 4	93	90	Atlan. & St. Law., 6% sh'res	134	137	Banks			Ditto, 6% debs	108	11
tish Columbia, 1917 Ditto, 1941		76	102	Buffalo & L. Huron, 1st mor 5½% bds	124	127	Bank of Brit. North Am., £50	74	76	Can. Coll. Dunsmuir, 5% debs Can. Cotton 5% Bonds	82	8
nitoba, 1923	5	102	104	Ditto, 2nd mor. 51/2% bonds	124	127	Can. Bk. of Commerce, \$50	£20½	211	Can. Gen. Electric ord \$100	108	11
oitto, 1928	4	95	97	Ditto, ord. shares, £10	113	121	Land Companies			Can. Gen. Electric ord., \$100 Ditto. 7% pref. stock Can.Min'r'lRub'r.6%deb.st'k	119	12
litto, 1947	4	94 93	96		92	94		-		Can.N.Pac.Fish5%deb.st'k	80	8
oitto, 1950	4	93	98	Can Atlantic 10/ hands	85	87 92	Alberta Land, 5% stock Brit. American Land, A, £1.	81	84	Can. Pacific Lumber 6% bds.	73	*7
oitto, 1953	43	100	102		90	92 92	Brit. Col. Fruit Lands, £1	3	3	Can. Steel F'nd's 6% 1st mor	1014	10
w Brunswick. 1934-44 va Scotia, 1942	31	94 83	96	Do., 4% (On.D.) 1st m. b'd:	85	87	Ditto, 6% deb. stock	90	93	Can. W.L'mb'r.5% Deb.stock	321	8
Ditto, 1949	3	74	76	Do., 3% (Dom.) guar, stock	74	87 76	Calgary & Edmonton Ld., 1s. Canada Company, £1	21	91	Can. W. L. mbr. 3% Deb. stock Can. W. Nat. Gas. 5% db. stk. C. Br'ton Coal. 6% 1 stm. bds. Cas. W. & P. 4½% bonds Cockshutt Plow 7%, pref. \$100 Col. Rr. Lumber 5% deb. Sk. Col. Valley Oschade 5% deb.	79 79	8
litto. 1954	31	80	82	Do., 4% Land Grant bond	94 90	96 92	Can. North West Land, \$1	77	82	Cas. W. & P. 42% bonds	89	9
tario, 1946	132	86 94	88			92	Can. Dom. Dev. prf. 12/6 pd			Col Pr Lumber 504 deb St	94	00 00 00 00
ebec, 1919	41	99	101		85	87	Can. City & Town Properties pref. 12/6			Col. Valley Orchards 6% dbs.	82 87	8
Ditto, 1928	4	95	97	Ditto 5% income deb. stocl	87 90	90	Can. North. Prairie Lands. \$5	21	23	Dom. Iron & Steel, 5% con. b'ds	911	9
Ditto. 1934	4	96	98	Ditto 4% 1st mor. stock Ditto Alberta,3½% deb. st'l	85	93 87	Canadian Wheat, £1	1	, 10	Dom. Steel	45	4
Ditto, 1937	3	103	10	C. N. Ont. 31/8 deb. st'k.	84	86	City Estates of Can. 6% pref. Hudson's Bay, £1	1	110	Ditto. 6% pref\$100 Elec. Develop. of Ont., 5% debs	86 914	8
skatchewan, 1949	4	93	9	Do., 3½% deb. stock, 1938.	84	86	Ditto, 5% pref. £5	111	11% 57	Ilmn Toh, of Can 6% nref £1		9
ltto,	4	92	94	Do., 4% deb. stock	30	83 86	Investment of Can. ord. st'k.		104	Kaministiquia Power \$100 5% gold bd's	120	15
itto, 1951 stock NICIPAI — Burnaby, 1950	41	92 82	94		89	91	Ditto. 4½% pref. stock Ditto, 4¼% deb. stock	58	88	Lake Superior, com. \$100	101	11
gary, 1930-40	41	91	9:	Can. Nor. Que., 4% deb. st'cl	80	83	Kindersley F'm Lands 6% dbs	89 93	92 95	Ditto, 5% gold bonds.	25	
litto, 1928-37	41	94	90	Do., 4% 1st mort. bonds	. 83	85	Land Corp. of Canada, £1	28	25	Ditto, 5% gold bonds Ditto, 5% income bonds	79	
nonton, 1915-47	5	99 92	109		97	102 98	Manitoba & N.W., £1	1	1	Lake Superior Iron,6% bonds	50	
itto, 1917-29-49 itto, 1918-30-51	11	93	9	Ditto, Algoma 5% bonds .	106	108	North Coast Land, \$5 Ditto 5% debs	82	94	Lake Superior P'p'r 6% gd bds Mond Nickel, 7% pref., £5 Ditto. ord., £1	91	
itto, 1932-52	45	93	9	Ditto, 4% pref. stock	944		N. Sask, Land 6% Bonds	86	90	Ditto. ord., £1	34	
tto, 1923-33	5	98	100		00	227	Scot'sh Ont. Land £3, £2 pd.	53	58	Ditto, 5% deb. stock	101	1
t William, 1925-4 milton, 1934	4	89	9		To B	50	South Winnipeg 5% deb. stk.	79	81	Monterey Rly., Power 5% 1st mort. stock	70	
itto 1930-40	4	89	9	bonds	100	102	Southern Alberta Land, £1 Ditto, 5% deb. stock	84	86	Montreal Cotton 5% dahe	943	
ibriage, 1942	198	89			. 88	90	West. Can. Invest. 5% pref. £1	3	1	Mont. Lt., Heat & Power, \$100	207	9
sonneuve, 1949 itto, 1952	5	93	10	Detroit, Grd. Haven, equip	106	108	Western Canada Land, £1	34	à	Montreal St. Rail. 4½% debs Ditto, ditto (1908)	97	
ncton, 1925	4	91	9	Ditto, mort, 6% bonds	106	108	Ditto, 5% deb. stock	89	91	Montreal Tram's, 5% gd. hds	98	1
itreal, permanent db. st'l	3	67	7		95	97	Loan Companies.			Montreal Tram's, 5% gd. bds. Mont. Water, &c., 4½% pr. lien Northern L. & P. 5% gd. bds.	93	
itto, 1932itto, 1933	31	94	9 8		. 92	94	Anglo-Canadian Finance, 10/-	01	101	Northern L. & P. 5% gd. bds.	15	
itto, 1942	32	83		stock	81	84	British Can. Trust, £5	9/-	10/-	Nova Scotia Steel,5% bonds. Ocean Falls, 6% bonds		
litto, 1948-50	4	94	9	Edm't'n. Dun. & BC 406 db	. 86	*88	45% pref. £5	13	5	Ogilvie Flour Mills, \$100	70	1
itto (St., Louis)	42	101			74	76	Brit. Emp. Tr'st, pref. ord.£1	78	11	Penmans, 2% gold hands	D. S. S.	
itto, 1951	40	102	10	Do., 4% 1 m.b'ds(I. Sun be	1 87	88	Ditto, 5% pref	113	111	Price Bros., 5% 1st Mort. bds. Pryce Jones, 6% pref. £1		
nse Jaw. 1950.	46	89	9	Do., 4% deb. stock	85	86	Ditto, ditto, £2 paid	21	28	Ditto, 6% 1st mort, bonds	91	
itto, 1951-2	5	99		Do., 4% b'ds (B. Mountain) 86	88	Ditto, 4% deb. stock	92	94			
w Westminster, 1931-61. rth Vancouver, 1931-2	42				86	88	Can. & Emp'e Inves. ord. st'k Do., 5% pref, stock	83 88	85 90	Riordon Pulp, 7% pref Ditto, 6% debs.		
litto 1961	48	92	9	IG. T., 6% 2nd equip, bonds	104	106	L'dn & B N. Am. Co. ord. st'k		100	Roy Elec of Mont 419 die	95	
awa, 1913	44			Do., 5% deb. stock	113	115	Ditto, 4½ pref. stock	81	84	Snaw, Water & Power, \$100.	126	1
nt Grey, 1930-61	4	91		Do., 4% deb. stock Do., Gt. West. 5% deb. st'	92		N. Brit. Can. Inves.,£5, £2 pd N. of Scot. Can. Mortgage,	2	21	Ditto, 5% honds	1043	
t Arthur 1930-40	45			Do N of Con 40/ 1-1-4	00	0.1	£10, £2 pd	51	53	Simpson (Robt.) 6% pfd. stk. 5% bonds	991	
itto, 1932-43	5	96	9	Do., W., G'y & Br'e, 7% b'd	120	124	Ditto, 4% deb. stock	34	96	5% bonds	86g 91g	
nce Albert, 1953	4.5			Do , 4% guar. stock	102	844	Trust & Ln. of Can.,£20,£5 pd		6	Spanish River Pulp, \$100	20	
itto, 1923,	4	95		Do., 5% 2nd pref. stock	96	97	Ditto, do., £3 paid Ditto, do., £1 paid	3	31	Ditto, 7% pref Ditto, 6% gold bonds.	000	
itto, 1958	4	93	9	Do., 4% 3rd pref. stock	547	551	Ditto, do., 4% deb. stock	93	95	Standard Chemical of Canada	96	
1TTO 1961	1					235	Western Canada Trust, 5%			I h pref stock		
itto, 1962 itto, 1963	31	84		10. 1. Junction, 5% mortgag	100	102	pref., £10	83	91	Ditto, 5% deb. stock Steel of Can. 7% pref. stk	96	
ina 1923-38	5	100	10	G.T. West'n, 4% 1st mort.bd	87	89	Mining Companies.			Ditto, 6% bonds	84	
itto, 1925-52	41	91		Ditto, 4% dollar bonds	88	90	Casey Cobalt, £1	93	21	Toronto Power, 45% deh ett	Chee	
John. N.B. 1934	1 5	98		Manitoba South Western 5%	108	110	Cobalt Town Site Silver, £1.	2章	25	Toronto Railway 41% hand	981	
itto, 1946-61	1 4	88	9	Minn. S.P. & S.S. Marie. 1s		110	Hollinger, \$5	31	38	Toronto Sub. Riv. 41% debatt		
Ratoon 1938	5	99	10	mort, bonds (Atlantic)	95	97	Kerr Lake, \$5	dag	78	Toronto Sub. Rly, 4½% deb stk Vanc'r. Power 4½% deb. st'k	864	1
itto, 1940 itto, 1941-51	10.4			Ditto let cone mout 10/ L.J.	-1 04	96 95	La Rose Le Roi No. 2, £5	7	18	west can. Collieries, b% dehe	76	
					144	149	North Ont. Exploration £1	3/-	1/-	W. Kootenay Power 6% bds. W. Can. Flour Mills, 6% bds.	106	
rbrooke 1933	4.	13	9	Ditto, common, \$100	1131	134	Miscellaneous Co's.			Western Can. Power 5% bds	39	
in vancouver, 1961	4	85		Ditto, 4% Leased Line stk	. 82	84 93	Acadia Sugar Ref. ord. £1.	13/6	1410	IW. Dom. Collieries 6% dale	00	
onto, 1919-20 itto, 1922-28	1	100		Nakusp & Slocan, 4% bonds	91	107	Ditto, pref., £1		21/6	Win'p'g Elec. 4½% d'b. stk.	984	
itto, 1913-21	4	94	. 9	Ditto, 4% deb. stock	93	95	Algoma Steel 5% bonds	861	881	Newfoundland Securities	1	ME
itto, 1929	34	85	8	Unt. & Que., 5% deb. stock.	1115	117	Ames-Holden-McCready, 6%				V.1211-20-03	
itto. 1944-8	4	01			140	143	Asbestos and Asbestic, £10.	101	104	Newfoundland Gov'm't, 3½% bds, 1941-7-8 and 1951		
itto.1936	4	91			97	99	Beld'g, Paul & C'tic'li 5% dbs		86	bds, 1941-7-8 and 1951. Ditto, 4% ins. stock, 1913-38 Ditto, 4% ins. stock, 1935. Ditto, 4% cons. stock, 1936. Ditto, 3% bonds, 1947. Ditto, 34% stock, 1945-50-52. Anglo-Newfound!'d Develor	83	
itto, 1932	4	88	*9	Wu'Appelle, Long Lake 49	8		Bell Telephone 5% Bonds	1031	105%	Ditto, 4% ins. stock, 1935	98	
itto, 1926-47	4	88		deb. stock	. 82	95	B.Col. Electric Ry., 4½% debs. Do, 4½% perp.cons.deb. stk.	100	102 971	Ditto. 4% cons. stock, 1936.	97	
itto, 1947-49 itto, 1950-1-2	4	88) W. & L. St.J., 4% deb. stk	78	81 81	Do. Vanc'v'rPow'r,41%d'bs	100	102	Ditto, 3% stock 1947	73	
toria 1920-60	- 4	86		Ditto, ord, stock	107	109	Ditto, 5% pref. ord. stock . Ditto, def. ord. stock	109	116	Anglo-Newfoundl'd Develop	89	
itto, 1962	4	86	3 8	St. John & Quebec 5% db. st	90	92	Ditto, def. ord. stock	124	129	ment, 5% deb. stock	99	
litto, 1962	. 4	98		St. Lawrence & Ottawa, 49	6 00	95	Ditto. 5% pref. stock Brit. Col. Telephone 6% pref.	1022	105	* Ex Dividend	1	
stmount 1954nnipeg, 1914	. 5	92			93		Ditto, 4½% deb. stock	941	96		1000	
Ditto, 1913-36	. 4	94	9	7 Temiscouata 5% pr. lien bd	s 99		Calgary Power \$130	53	56			
Ditto, 1940	. 4	92	9	Ditto, committee certs	. 37	40	Ditto, 5% bonds	90	92			
Ditto, 1940-60	. 4				1							
	1 4	3, 90	160	and the same was to the same of the same o				-				

PUBLIC DEBT	1913	REVENUE AND EXPENDITURE ON AC- COUNT OF CONSOLIDATED FUND	Total to 31st July, 1913
LIABILITIES— Payable in Canada. Payable in England Bank Circul'n Redemp. Fund Dominion Notes. Savings Banks Trust Funds. Province Accounts Miscel. and Banking Accounts.	2,258,296 50 258,679,819 47 5,550,810 84 117,256,733 90	Total	\$ cts. \$8,332,734 27 7,008,224 03 3,400,000 00 4,799,022 57 3,540,623 76 57,080,604 62
Assets—	488,535,913 27	EXPENDITURE ON CAPITAL	28,400,376 10
Investments—Sinking Funds Other Investments Province Accounts Miscel. and Banking Accounts	14,303,615 16 50,691,557 84 2,296,327 90 123,174,633 98	Public Works, Railways & Canals.	6,197,565 15 6,516,705 41
Total Assets	190,466,234 88		
Total Net Debt to 31st July Total Net Debt to 30th June	298,069,678 39 291,540,573 74		
Increase of Debt	6,529,104 65	Total	13,014,270 56

Source of Revenue	Amounts
Excise-	\$ cts.
Spirits	683,375 59
Malt Liquor	19.610 00
Malt	201,889 0
Tobacco	001.879 95
Cigars	52,206 se
Acetic Acid	8,261 Re
Seizures	1.093 54
Other Receipts	2,865 75
Total Excise Revenue	1,827,412 20
Methylated Spirits	
Ferries	8,933 36
Gas Inspection	11,287 58
Electric Light Inspection	5,575 30
Law Stamps	7,217 40
Other Revenues	528 00 381 58
Grand Total Revenue	1,861,335 39
	1001.5 15 39

TRADE OF CANADA BY COUNTRIES

The state of the s	R 10 18	MONTH	OF APRIL		1	WELVE MONTH	S ENDING MAR	СН
Countries	19	012	19	13	19	12	19	13
	Imports	Exports	Imports.	Exports	Imports	Exports	Imports	Exports
British Empire.	8	. 8	8 .	8	8	8	8	8
nited Kingdom	8,213,125	5,653,477	9,731,538	11,406,295	116,807,414	151,853,054	138,659,429	177,982,002
ustralia	38.707	158.215	46,751	188,406	431,701	3,950,895	443,381	3,995,387
ermuda	353	30,505	1,464	23,553	8,987	543,272	34,724	438,511
ritish Africa:	687	1 1/19		4 510	040 415	00 100	1.055	56.81
East	8,061	1,143 207,040	38,909	4,512 238,509	242,415 142,129	22,172 2,414,613	1,855 267,462	3,334,66
West	0,001	3,673	00,000	1,525	112,120	54,721	139	82,83
ritish East Indies	453,463	14,307	571,949	54,282	5,007,557	308,579	6,888,598	462,44
" Guiana	58,050	9,871	1,517	35,378	5,325,727	583,536	3,550,765	630,48
" Honduras	386,686	595 115,764	25,323	480	114	9,191	296,122	10,06 3,960,62
West Indies.	300,000	110,703	160,865	361,429 4,975	5,747,077 192,984	4,033,583	5,982,406 271,919	145,53
braltar		4,500		2,874	176	125,759 24,613	175	36,91
	53,641	9,390	107,901	191,878	789,354	581.339	894,958	776,61
altaewfoundland	107		24	14,425	3,807	24,684	2,338	42,62
ewfoundland	13,665	35,860	31,336	112,488	1,841,891	4,284,263	2,056,974	4,728,20
ew Zealand	157,778 3,728	81,767	267,855	83,955	1,331,337 12,026	1,340,882	3,066,699	1,698,09 3,52
		6,326,107	10.005.406	10 704 004		Pages	28,609	
Totals, British Empire	9,388,057	0,320,107	10,985,432	12,724,964	137,884,696	170,155,221	162,446,553	198,386,34
							ZODANIE SE	ALC: NO.
Foreign Countries.		THE PERSON						
gentine Republic	313,485	231,617	154,519	48,277	3,007,569	2,975,984	4,166,895	2,263,82
stria-Hungary	87,994	16,021	129,213	39,378	1,538,577	55,865	1,700,429	154,59
ores and Madeira Is			26		488	17,191	1.211	32.69
elgium	211,647	265,812	300,030	120,729	3,682,718	3,732,222	4,020,178	4,808,99
razil	86,618 23,702	4,316 3,992	130,589	35,226 17,276	1,097,980	773,688 132,303	1,295,521 182,497	974,46
ina	23,147	22,731	22,601	20,315	174,514 597,947	419,626	752,768	105,13 741,96
		413		5,975	305,655	175,253	625,021	136,10
ba enmark.	75,376	27,601	215,798	90,906	1,488,800	2,091,959	2,549,673	1,526,84
enmark	6,672	15,626	17,761	25,909	48,364	609,063	117,078	785,60
in. W. Indies	01 040	60	209	862	76,579	11,443	240,687	18,75
utch E. Indies	61,849	1,400 669	134,093	1,207	1,825,578	7,001	3,209,394	11,57 50,66
utch Guianauador	42	213		1,413 2,443	47,980 17,399	57,710 8,810	64,330 8,387	14.63
	3,594	TESO SELOSUTE	2,341	7,800	44,092	5,904	51,640	35,94
ance	1,007,189	58,068	1,087,554	183,442	11,744,664	2,123,705	15,379,764	2,570,49
ench Africa	3,493	4,525		2,786 2,742		223,521	5,429	65,40
rance	812,469	324 195,839	893,741		616	12,919		30,16
rmany eece	27,812	1,682	13 022	293,861 5,018	11,090,005	3,814,914	14,214,547	3,402,39 65,65
eece	7,251	1,002	1,027	3,528	552,265 30,429	8,644 133,711	545,595 41,689	76,62
		1,354		1,299	28	26,218	11,000	33,06
illandlly	376,768	84,501	417,112	144,488	2,423,902	1,782,726	3,109,554	2,735,81
ıly	121,930	21,323	150,405	27,266	1,146,822	285,091	1,713,585	605,71
pan	267,480	19,685 5,060	123,667	77,726	2,515.035	487,568 21,175	3,503,533	1,139,59
pati. exico	70.527	21,003	234,637	1,240	1,009,557	495,495	3,104,072	13,86 218,41
	305	21,000	4	4.574	11,909	142,851	7,068	162,67
WIND W	59,927	29,437	18,286	4,574 29,794	316,759	619,573	488,139	674,03
		2,485		20.559		229,258		206,79
nama ru ilippine Islands		476	127,900	428	167,136	12,873	314,686	11,15
ilippine Islands	636	2,093 15,038	577	9,238 22,542	70,846 833	22,524 689,620	23,640	75,40 611,80
rtugal	13,885	60	22,993	274	259,542	70,390	343,249	49,14
rtugese Africa	10,000	10,454	22,000	3,767	200,012	72,819	040,240	103,80
imania	186	4,615		237	753	97,395	1.380	106,08
0019	19,395	38,660	43,280	104,602	337,512	1,241,474	925,084	2,145,23
	156,280	4,170	149,522	2,917	1,176,567	29,254	1,803,963	53,08
m	5,488 51,826	3,692	8,982 44,930	2,208	25,619	539	40,517	18,69
ain	16,187	4,415	26,841	6,140	1,273,211 329,734	114,564 129,314	1,258,970 471,129	122.12
	269,135	2,438	260,526	1,346	3,458,006	19,518	4.297,951	15,35
rkeyited States	59,276	32,693	26,972	5,260	495,316	29,611	595,446	48,88
ited States	32,155,742	7,980,626	33,223,230	9,476,014	356,358,179	120,534,933	441,155,855	167,110,38
	2,105	2,540	8	2.794	164,249	362,440	86,689	382,78
Alaska S. of Colombia uguay nezuela	48,365	1,047	6,400	9.761	100,641	23,550	139,852	39.42
uguay	1.082	14,524 2,902	4,626	551	330,570	191,642	160,642	171,65
nezuela	6,625	2,802	378	5,348 224	131,943 20,898	23,301 14,817	202,750 58,079	65,89 22,43
mer toreign countries	36,465,496	9,154,233	38,027,570	10,869,720	109,497,886	and the same of th	512,981,615	194,845,71
		0,101,000	010,041,010	10,000,120	1 300,901,000	145,162,029	012.351.010	109,090,71
Totals, foreign countries	45,853,553	15,480,340	49,013,002	23,5+4,684	547,382,582	315,317.250	675,428,168	393,232,05

Quantity of Grain in Store at Terminal Elevators and at Public Elevators in the East.

Week ending July 24, 1913	Wheat	• Oats	Barley	Flax	Totals
Port William—C.P.R. Consolidated. Empire Elevator Co. Ogilvie Rlour Mills Co. Western Terminals Elevator Co. G. T. Pacific. Grain Growers' Grain Co. Port Arthur —Port Arthur Elevator Co. D. Horn & Co. Winter storage afloat.	220,268 664,796 373,138 15,946 194,569 338,708 1,155,563 122,422	Bushels 592,163 217,867 570,562 206,362 36,297 481,829 573,948 1,123,553 71,740	Bushels 141,715 51,185 109,424 73,277 41,419 72,070 222,838 42,702	Bushels 760,008 481,897 410,549 505,012 390,780 699,155 216,169	Bushels 1,850,037 921,217 1,755,331 652,777 557,225 1,108,547 984,726 3,192,109 453,023
Total terminal elevators	3,531,561	3,784,321	754,630	3,404,510	11,475,022
Depot Harhor Midland—Aberdeen Elevator Co Midland Elevator Co Tiffin, G.T.P. Port McNicol. Collingwood. Goderich	22,867 75,923 513,932 128,767	56,470 469,379 1,256 136,215 392,855	125,467 138,406	50,917 100,903 61,760 965,492	301,799 593,149 138,939 1,741,106 660,028
THE STREET I C. R	34.068			15,581	49,652
Point Edward. Kingston—Montreal Transportation Co. Commercial Elevator Co. Port Colborne. Prescott. Montreal—Harbour Commissioners No. 1.	63,825 63,825 334,147 3,914 363,731	119,805 7,586 13,702 4,800 569,566 869,729	38,620 1,369 60,850 230,676	119,139 20,759 179,721 314,629	331,461 72,280 368,608 8,714 1,173,868 1,731,355
Montreal Whg. Co St. John, N.B. West St. John, N.B.	\$3,551	160,466	199,621 24,997	153,446	832,430 108,548
Total public elevators		2.801,829	819,406	1,982,350	8,111,937
Total quantity in store		6,586,150	1,574,036	5,386,860	19,586,959

AUGUST MUNICIPAL BOND SALES

MANY MUNICIPALS MARKETED IN STATES

United States Firms Make Large Purchases-Domestic Almost Eight Million Dollars' Worth Sold There Last Sales Were Average

The municipal bond sales in Canada for August, as compiled by The Monetary Times, amounted to \$1,580,000, compared with \$1,591,924 for July, and \$1,649,547 for the corresponding period last year, and making a total for the year of \$14,593,941.

Seven provinces were in the market. The largest issue

was made by Ottawa.

The following are t												
Ontario			 					 				\$950,700
Quebec			 									385,000
Saskatchewan			 	. ,				 	. ,			114,000
Nova Scotia			 					 				60,000
Manitoba			 					 				45,000
british Columbia			 					 				13,300
New Brunswick			 					 				12,000

\$1,580,006 The following are the monthly totals during 1910, 1911,

	1910.	1911.	1912.	1913.
January \$	881,838 \$	420,337 \$	2,133,531 \$	1,337,500
February	1,272,977	1,037,287	2,596,378	1,038,806
March	1,169,730	6,271,025	1,926,716	1,035,492
April	6,805,078	3,910,288	927,160	3,693,857
May	5,964,896	3,946,047	1,928,748	1,880,630
June	2,187,588	3,983,670	1,690,344	2,435,726
July	1,536,424	1,594,566	1,967,476	1,501,024
August	1,312,953	1,493,507	1,649,547	1,580,006
September	,2,841,486	1,748,778	1,998,605	
October	2,211,461	1,730,075	1,060,507	
November	2,292,781	2,915,765	1,396,664	
December	566,113	1,243,596	491,590	

Total ... \$29,043,325 \$30,295,838 \$19,767,356 \$14,593,941

The following are the details:-

are the details:-			
Weston Grey County Ottawa	20,000		
	\$950,706		
Quebec.			
Montreal East Maisonneuve schools Westmount schools	205 000	5 5 5	1953
	\$385,000		
Saskatchewa			
Saskatoon schools	\$ 20,000	5	1943
Rosthern Melville S.D. Eldersley R.M.	20 000	6 6½	1943
THE CHARGE WE NEED TO SEE	\$114,000		
New Glasgow	\$ 60,000	5	
Brandon Manitoba	\$ 45,000		
Wanner British Colum			
Vancouver	\$ 13,300		
New Brunsw	vick.		
St. Stephen	\$ 12,000	5	

OCILVIE COMPANY MAKES ISSUE

Monetary Times Office,

Montreal, September 3rd.

The Ogilvie Flour Mills Company is to make an additional bond issue of \$600,000. A special general meeting of the shareholders of the company has been called for September 9, to consider the matter and to sanction it, if deemed advisable. The bonds will be known as series "C." They are being issued for the purpose of paying for the new mills erected at Medicine Hat, Alberta, and to pay for the erection of several additional elevators throughout the northwest. The letter calling the meeting states that the mills are now in operation and are a success.

At the end of the year, it will probably be found that more Canadian municipal bonds have been sold in the United States than during any previous twelve months. Almost \$8,000,000 worth were sold to United States financial houses in August, according to the records of The Monetary Times. Here are the details:-

Saskatoon	\$918,000
Toronto (Hydro-Electric),	4,506,500
Calgary Schools	750,000
Brandon	
Ottawa Schools	236,000

\$6,726,500

In addition, \$1,500,000 of Toronto Harbor Commission bonds were sold to Messrs. Reid & Company New York.

Some Unfair Comment.

Commenting on this development, the London correspondent of the New York Times Annalist says:—
"The Canadian cities, Brandon and so on, that have been selling their securities in New York of late are rather late in the day to seek the benefits of the fashion of foreign investment. In so far as their recourse to New York needs explanation, it is not far to seek. London has been overloaded with Canadian municipal securities. The flood of short-term notes in particular which have issued thence has loaded with Canadian municipal securities. The flood of short-term notes in particular which have issued thence has caused frequent and adverse comment. They have fallen into a certain disrepute, simply because there was too much of them, and people began to question the security of two shops and a shanty, born of a railway station. Even on the Canadian Pacific a railway station is not an immutable geographical fixture. So bankers and others have been shaking their heads to fresh proposals from the Canadian cities, and they have gone to the United States instead." they have gone to the United States instead.'

More Municipals for London.

That is obviously an exaggerated view, for no such small Canadian municipalities as indicated have sought funds in London. As a sarcastic simile even, it is unfair. The London market has been surfeited not only with Canadian municipal offerings, but with other Canadian issues and with offerings from many other countries. As soon as market conditions improve overseas, there will be offered several important Canadian municipal loans in London, and they will likely meet with a good response.

United States Houses Interested.

United States Houses Interested.

Financial houses of the United States are taking more of our securities every year. Messrs. N. W. Harris & Company, Boston, through their Canadian office, in charge of Mr. George Wills at Montreal, have purchased the following Canadian municipal issues during the past seven months: \$5,526,000 City of Toronto 4's, \$1,089,000 City of Vancouver 4's, \$267,000 City of Hamilton 4½'s, and \$336,000 City of Halifax 4½'s. In addition, this firm purchased in the period \$1,000,000 Dominion Power and Transmission Company 5's and Montreal Tramway 5's.

Other United States houses which have purchased or bid for Canadian municipals are:—

Other United States nouses which have putchased or bid for Canadian municipals are:—
Messrs. Terry, Briggs & Slayton, Toledo; Messrs. Sidney Spitzer & Company, Toledo; Messrs. Spitzer, Rorick & Company, Toledo; Harris Trust Company, New York; L. N. Rosenbaum & Company, Seattle; E. H. Rollins & Company,

OPPORTUNITY FOR INVESTMENT

A well-known and long established United States asphalt company are open to meet an investor with \$7,000 to \$10,ooo capital. The company which is already doing a good business in Canada, is willing to hand over its sole rights for ness in Canada, is willing to hand over its sole lights for Canada to a Canadian company which is being formed for the

"Canadian municipalities," says a London correspondent of the Wall Street Journal, "are making great play of the fact that certain New York financial institutions have recently been advancing them money. The Bank of Montreal and other concerns in close touch with the London market, have for some time past been restraining municipal outlay in Canada very severely. The old method of these municipalities was to commit themselves to expensive schemes and then come to the London market to finance them. Conditions have been against them, and the municipal bodies are angry with the banks in London. Quite an outburst of cabled messages follows every arrangement of a loan with a New York house, however, onerous the terms."