Technical and Bibliographic Notes / Notes techniques et bibliographiques

Canadiana.org has attempted to obtain the best copy available for scanning. Features of this copy which may be bibliographically unique, which may alter any of the images in the reproduction, or which may significantly change the usual method of scanning are checked below.

Canadiana.org a numérisé le meilleur exemplaire qu'il lui a été possible de se procurer. Les détails de cet exemplaire qui sont peut-être uniques du point de vue bibliographique, qui peuvent modifier une image reproduite, ou qui peuvent exiger une modification dans la méthode normale de numérisation sont indiqués ci-dessous.

	Coloured covers / Couverture de couleur		Coloured pages / Pages de couleur
	Covers damaged / Couverture endommagée		Pages damaged / Pages endommagées
	Covers restored and/or laminated / Couverture restaurée et/ou pelliculée		Pages restored and/or laminated / Pages restaurées et/ou pelliculées
	Cover title missing / Le titre de couverture manque	\checkmark	Pages discoloured, stained or foxed/ Pages décolorées, tachetées ou piquées
	Coloured maps /		Pages detached / Pages détachées
	Cartes géographiques en couleur	\checkmark	Showthrough / Transparence
	Coloured ink (i.e. other than blue or black) / Encre de couleur (i.e. autre que bleue ou noire	e)	Quality of print varies / Qualité inégale de l'impression
	Coloured plates and/or illustrations / Planches et/ou illustrations en couleur Bound with other material /		Includes supplementary materials / Comprend du matériel supplémentaire
	Relié avec d'autres documents Only edition available / Seule édition disponible		Blank leaves added during restorations may appear within the text. Whenever possible, these have been omitted from scanning / II se peut que
	Tight binding may cause shadows or distortion along interior margin / La reliure serrée peut causer de l'ombre ou de la distorsion le long of marge intérieure.		certaines pages blanches ajoutées lors d'une restauration apparaissent dans le texte, mais, lorsque cela était possible, ces pages n'ont pas été numérisées.
/	Additional comments / Continuor	us pagination.	

A Monthly Journal of Medical and Surgical Science,

Criticism and Aews.

(Index next page.)

Vol. XV. No. 4.

TORONTO, DECEMBER, 1882.

Price 30 Cents. \$3 per Annum.

* The LANCET has the largest circulation of any Medical Journal in Canada.

TO PHYSICIANS.

FORMULA.—Every fluid drachin contains 15 grs. each of pure Brom. Potas. and purified Chloral, and \(\frac{1}{2}\) gr. BACH of gen. imp. ext. Cannabis Ind. and Hyoscyam.

DOSE .- One-half to one fluid drachm in water or syrup every hour until sleep is produced.

BROMIDIA is the Hypnotic par excellence. It produces refreshing sleep, and is exceedingly valuable in sleeplessness, nervousness, neuralgis, headache, convulsions, colic, etc., and will relieve when opiates fail. Unlike preparations of opium, it does not lock up the secretions. In the restlessness and delirium of fevers it is absolutely invaluable.

F. H. DAVENPORT, M.D., Boston, Mass.

Asst. in Gynecology, Harvard University Medical Dep't.

J. K. BAUDUY, A.M., M.D., LL.D., St. Louis, Mo. Prof. Nervous and Mental Diseases, Mo. Medical College.

L, CH. BOISLINIERE, M.D., LL.D., St. Louis, Mo.

Prof. of Obstetrics and Diseases of Women, St. Louis Medical Col.

J. S. JEWELL, A.M., M.D., Chicago, Ill.

Ed. "Journal of Mental and Nervous Diseases," and Prof. Nervous and Mental Diseases, Chicago Medical College.

H. M. LYMAN, A.M., M.D., Chicago, Ill.

Prof. Physiology and Diseases of the Nervous System, Rush Medical College.

D. R. BROWER, M.D., Chicago, Ill.

Ed. "Chicago Medical Journal and Examiner," and Prof. Nervous and Mental Diseases, etc., Woman's Medical College.

L N. DANFORTH, M.D., Chicago, Ill.

Prof. Pathology and Diseases of the Kidneys, Woman's Hospital, Medical College; President and Lecturer on Pathology, Spring Faculty, Rush Medical College.

D. D. BRAMBLE. M.D., Cincinnati, O.

Dean; Prof Principles and Practice of Surgery and Clinical Surgery, Cincinnati College Medicine and Surgery.

WM. CLENDENIN, M.D., Cincinnati. O.

Prof. Descriptive and Surgical Anatomy, Miami Medical College.

J. B. MARVIN, M.D., Louisville, Ky.

Prof. Chemistry, etc., and Clinical Lecturer on Nervous Diseases, Hospital College of Medicine.

W. B. FLETCHER, M.D., Indianapolis, Ind.

Prof. Physiology, Hygiene, and Clinical Medicine, Medical College of Indiana

W. J. SCOTT, M.D., Cleveland, O.

Prof. Principles and Wooster University. Principles and Practice of Medicine, Medical Department,

H. H. POWELL, M.D., Cleveland, O.

Prof. Obstetrics and Diseases Children, Cleveland Medical College.

FORMULA.—Iodia is a combination of active principles obtained from the green roots of STILLINGIA, HELONIAS, SAXIFRAGA, Menispermum, and Aromatics. Each fluid drachm also contains five grains IOD. POTAS, and three grains PHOS. IRON.

DOSE .- One or two fluid drachms (more or less as indicated) three

House day, before meals, IODIA is the ideal Alterative. It has been largely prescribed in Syphilitic, Scrotolous, Cutaneous, and Female Diseases, and has an established reputation as being the best alterative ever introduced to

7. H. BYFORD, A.M., M.D., Chicago, Ill. President and Prof. Obstetrics, Woman's Hospital Medical College; Prof. Gynecology, Rush Medical Col ege.

CARL SEILER, M.D., Philadelphia, Pa.
Late Director of the Microscopical and Biological Section of the
Academy of National Science of Phila.—Lecturer on Diseases of

the Throat, University of Pennsylvania.

RICHARD McSHERRY, M.D., Baltimore, Md.
Prof. of Principles and Practice of Medicine, University of Maryland Medical Department.

C. F. BEVAN, M.D., Baltimore, Md.
Prof. of Anatomy, Genito-Urmary, and Orthopedic Surgery, College Physicians and Surgeons.

. M. KING, A.M., M.D., St. Louis, Mo. Prof. Physiology and Clinical Medicine, St. Louis College of Physi-cians and Surgeons.

. S. BARNES, M.D., St. Louis, Mo. Prof. Obstetrics and Diseases of Women, St. Louis College Physicians and Surgeons.

C. D. PALMER, M.D., Cincinnati, O. Prof. Medical and Surgical Diseases of Women, and Clinical Gyne-

cology, Medical College of Ohio.

A. LARRABEE, M.D., Louisville, Ky.
Prof. of Materia Medica and Therapeutics, and Clinical Lecturer on
Diseases of Children, Hospital College of Medicine.

M. P. COOM S. M.D., Louisville, Ky.
Prof. of Physiology and Ophthalmology in the Kentucky School of Prof. of Physic Medicine.

D. OVERLY CHRIST, M.D., Indianapolis, Ind.
Prof. Materia Medica and Therapeutics, Central College, Physicians and Surgeons,

I. W. WEBBER, M.D., Detroit, Mich.

Prof. Medical and Surgical Diseases of Women, and Clinical Gynecology, Detroit Medical College.

A. McCORKLE, M.D., Brooklyn, N.Y.

Prof. Materia Medica and Therapeutics, Long Island College

Hospital.

J. M. BIGELOW, M.D., Albany, N.Y.
Prof. Materia Medica and Therapeutics, Albany Medical[College.
J. L. WHITE, M.D., Bloomington, Ill.
Ex-President Illinois State Medical Society.

Complaints have been made to us by physicians that some dishonest druggists substitute an inferior preparation made by themselves when BROMIDIA is prescribed. Physicians are cautioned to look out for these substitutions, because the lives of their patients may be endangered and their own reputation injured as well as ours. We have employed Actactives, and shall protect our rights to the fullest extent of the law.

BATTLE & Co., Chemists, 116 Olive Street, St. Louis, Mo.

INDEX TO CONTENTS.

	*
ORIGINAL COMMUNICATIONS. Quinquinia vs. Quinine as an Anti-periodic.—By G. T. Mc- Keough, M.B., etc., Chatham, Ont	Sulphur in Whooping Cough Alkaloid from the Lily of the Valley 118 Proper Way to give Aconite Cooling Water Wounds of the Heart.—Easy Preparation of Catgut Ligatures. Singular Legacy to the French Government.—Treatment of Ringworm.—How to use Filix Mas.—Successfu Case of Transfusion.—Treatment of Membranous Dysmenorrhæa.—Atropine in Epilepsy.—Medical Education in the United States.—
Michigan State Board of Health	
SELECTED ARTICLES. Clinic by Dr. S. W. Gross, Philadelphia 10. Maltine in Nervous Diseases—Baudny 10. Cystitis—Treatment by Washing out the Bladder 11. Thomas Keith on Ovariotomy 11. Movable Liver 11. Ophthalmic Aphorisms 11. lodoform Dressing in Vienna 11. Autiseptics in Typhoid 11. The Non-identity of Croup and Diphtheria 11. Atropine in Mania 11.	EDITORIAL The "Gazeta Medica" and the "Uniao Medica" 121 Causes of Consumption 128 Medical Banquets 124 Aaron H. David, M.D. L.R.C.S.E. D.C.L. 126 John R. Dickson, M.D. F.R.C.S.Ed., etc. 126 Vital Statistics.—Peath from Chloroform.—The Ontario Medical Register.—Home for Little Boys.—Trinity University Convoca ion.—Personals.—Sad Calamity.—Appointments.— New York Medical Journal, etc. 127–126

W. H. Schieffelin & Co.'s SOLUBLE PILLS AND GRANULES.

Unequaled for Purity in Composition, Solubility in Coating, Uniformity in Size.

Perfection in Form and Finish.

The marked increase during the past few years in the demand for Pills made in accordance with the U. S. Pharmacopoeia, and other recognized formulas, induced us, some time since, to commence their manufacture in our own laboratory, and we are now furnishing Coated Pills, which, for beauty of finish, solubility, and general excellence are unequaled. We desire to call the attention of physicians and others to the following points:

- 1. The best materials are used in their manufacture.
- 2. No article required by a formula is omitted on account of its high cost.
- 3. No Pills are deficient in weight.
- 4. The Pills are Coated while soft.
- 51 There is but one Coating, which is perfectly soluble, and there is no sub-coating of resinous character.
- 6. The Coating is so thin that the Pills are not perceptibly increased in size, and yet it is entirely sufficient to protecthe Pills from atmospheric influences; and effectually covers any nauseous taste, thus rendering the Pill easy to be swallowed.
- 7. The Coating is so transparent as to clearly reveal the color of the mass.
- S. Their solubility is not impaired by age.
- 9. The various masses are so thoroughly worked that the materials are perfectly distributed.
- 10. The excipients are peculiarly adapted to the permanent solubility of the mass and its efficient therapeutic action

Particular attention s called to our GRANULES of MORPHINE, STRYCHNINE. ARSENIOUS ACID, and other powerful remedies, which are prescribed in minute doses. The desirability of having these medicines in this shape, occurately weighed and ready for administering, has long been recognized.

We also offer a line of GRANULES of RHUBARB, IPECAC, OPIUM, CAMPHOR, and other simple agents in such minute divisions that they can be administered in almost any required proportions. We have taken every precaution to insure accuracy in weight, and can give assurance that in this, as in other particulars, they can be implicitly relied upon.

W. H. SCHIEFFELIN & CO., New York.

N.B.—We have made arrangements with Messrs. Lymans, Clare & Co., of Montreal, whereby they can supply them upon most favourable terms.

Grimault & Co.'s Pharmaceutical Products,

Prepared with scrupulous care under the immediate supervision of a practical chemist, at their model laboratory at Neuilly, near Paris.

Offices and salesrooms, No. 8 Rue Vivienne, Paris.

The attention of the medical profession is directed to a few leading products:

Dusart's Syrup and Wine of Lacto-Phosphate of Lime

In these preparations phosphate of lime is presented in the combination in which it exists in the stomach, after it has been acted upon by the gastric fluid. They are especially adapted, and have been used with great success in Ruchitic and Scraft out Affections in children the Languar caused by too rapid growth and development in youth; the D-bhitiq attendant upon old age; Weethers in Femiles, caused by the unraing of children; Sluo Convalence acc; certain forms of Dispepsia, caused by the low vitality of the system. In cases of Fractures their use has been found to cause a more rapid communition of the Calvus, and in cases of wounds, the circuit existion has been more prompt, while its administration to children facilitates the general development, and especially the process of Ossification and Dentition.

Dessart's work on the "Physiological and Therapeutic Action of Phosphate of Lime," will be sent free on application to Messrs. Sugden

CHAPOTEAUI'S PEPSICAL PEPT INES.

These Peptones, prepared with great care, contain only Beef digested and rendered assimilable by a popular always titrated and regular, extracted from the stomach of the shee, digesting 700 to 800 times its weight of fibrine, and which cannot be found in commerce. They possess a great aliminatory power and give to the digestive organs an intense nutritive action. They must not be confounded with other Peptones prepared either with rennet of sheep or with pancreas of Pork, and containing a product coming more from the digestion of the mucous glands than from the meat.

These Preparations are sold in three forms:

IST. CHAPOTEAUT'S PEPSICAL PEPIONE POWDER.

This has only the taste of Meat and offers the advantage of being able to be taken with the first spoon of soup. It is soluble in water, bouillion, or wine. Each teaspoonful represents about 4 grammes of Peptone, or 21 to 22 grammes of Beef, entirely digested and assimilable. Each bottle contains 30 grammes of Peptone, representing 160 to 165 grammes of Beef, and sufficient for the nourishment of an adult.

2nd. CHAPOTEAUT'S PEPSICAL PEPIONE CONSERVE.

This article is a neutral, aromatic liquid, and keeps well. Each teaspoinful represents double of its weight of Beef, and is taken either pure or in soup, wine, jellies, or syrup, and also under the form of alimentary injections.

3rd. CHAPOTEAUT'S PEPSICAL PEPTONE WINE.

Each small wine-glass contains the Pepsical Peptone of 10 grammes of Beef. It has a very agreeable taste, and constitutes an excellent aliment, which the patient and children accept with pleasure. It is taken at the beginning of meals, in doses of one or two small wine-glasses.

IODIZED SYRUP OF HORSE RADISH.

Being an intimate combination of Iodine with the juice of the antiscorbutic plants Lepidium Communis, Cochleria Armorica and Cochleria Officinalis, so well combined according to Claude Bernard's process that it is insensible to the reaction of starch.

Our Syrup has replaced in the practice of a great many leading physicians C xl-Liver Oil, and most of the iodized preparations. It has been employed mostly in diseases of the Lymphates, Scrofula, Obstruction of the Glands, Rickets, eruptions, diseases of the skin, and in fact all ailments caused by a defect or acri lness of the blood. It is depurative, and at the same time a strengthener and a tonic.

Drs. Bazin, Cazenave, Devergie, of the Hospital St. Louis, prescribe it in all diseases of the skin, with or without syphilitic origin. Drs. Favrot, Ricord, and other syphilographists, consider it the most powerful depurative, as well as the surest, in old syphilitic affections, and never impairing the constitution already weakened by disease or by the effects of mercury.

GUARANA POWDER.

This substance is the resinous powder of the fruit of the "Paulinia Sorbilis," gathered by Guarana Indians in Uruguay. Taken to the dose of thirty grains (dose of each of our packages) in a glass of water with sugar, it is a sovereign remedy for Hemicrania (megrim), Headaches and Neuralgia.

The balsamic and astringent properties of this plant have caused it to be extensively used in general practice, and with great success, as a remely for diarrhœa and dysentery—the dose then being two or three powders a day, that is to say, from sixty to ninety grains daily.

MIDY'S ESSENCE OF SANTAL.—(Prepared by a first-class Chemist.)

The essence of **Santal** is employed with success in the place of copaiba and cubebs. It is inoffensive even in the largest dose. At the end of 48 hours its use causes complete relief, and the discharge is reduced to a serous oozing whatever may be the color or abundance of the secretion. Its use occasions neither indigestion, eructations, nor diarrhoea, and the urine does not exhibit any odor.

Midy's Santal is chemically pure. It is put up in the form of small round capsules, and taken in the dose of 10 to 12 capsules per day, and gradually diminished according as the discharge is lessened.

Agents for Canada: Messrs. H. Sugden Evans & Co., Montreal.
Toronto Agency, J. H. PEARCE & Co., 23 Front St., West.

Formulas of Maltine Preparations.

- **MALTINE—Plain**—A simple Extract of malted Wheat, Oats and Barley, without any medic. tion and is indicated in debility resulting from any cause. It is rich in Diastase.
- MALTINE with Hops—In many cases the sedative and tonic properties of the Hops will be found a valuable addition to the nutritive and digestive properties of MALTINE. Contains 2 per cent. of Hops.
- **MALTINE Ferrated**—This combination is especially indicated in Anæmia and Chlorosis, and in all cases of defective nutrition, where Iron is deficient in the system. Each fluid ounce contains *Pyrophos. Iron*, 8 grains.
- MALTINE with Alteratives—This preparation will be found a remedy of the highest value in Syphilis, Scrofula, and all depraved conditions of the blood. Each fluid ounce contains: Chloride Magnesium, 5 grains; Bromide Sodium, 5 grains; Iodide Potassium, 1 grain; Iedide Iron, ¼ grain.
- MALTINE with Beef and Iron—One of the most valuable combinations in cases of General Debility, Chlorosis, Anæmia, and Imperfect Nutrition. Each fluid ounce contains: Extract of one oz. of Beef; Citrate Iron, 4 grains.
- MALTINE with Pepsin and Pancreatine—One of the most effective combinations in Dyspepsia, Cholera Infantum and all diseases resulting from imperfect nutrition and malassimilation. Each fluid ounce contains: Pepsin, 15 grains; Pancreatine, 15 grains.
- MALTINE with Cod Liver Oil—A very agreeable mode of administering Cod Liver Oil.
- MALTINE with Cod Liver Oil and Pancreatine—Cod Liver Oil should never be presented except when combined with Pancreatine, the principle that digests all oleaginous substances. This preparation contains the best Norwegian Cod Liver Oil and sufficient Pancreatine to digest it, and it is a most perfect emulsion.
- MALTINE with Peptones—A concentrated digested food, indicated in convalescence in Fevers, Phthisis, Pulmonary Affections, and all Wasting Diseases. Each fluid ounce contains the nutritive properties of 1½ ounce of beef digested.
- MALTINE with Hypophosphites—This preparation is especially indicated in Phthisis, Rickets, and Deficient Ossification. Each fluid ounce contains: Hypophos. Lime and Soda, each, 3 grains; and Hypophos. Iron, 2 grains.
- MALTINE with Phosphates—Each fluid ounce contains: Phosphate Lime, 4 grains; Phosphate Soda, 4 grains; and Phosphate Iron, 3 grains.
- MALTINE WINE—This preparation consists of Maltine Plain in combination with the best Sherry Wine, making a most pleasant and nutritive cordial.
- MALTINE WINE with Pepsin and Pancreatine—Indicated in all cases of impaired digestion, or where the stomach is too debilitated to thoroughly accept MALTINE with Pepsin and Pancreatine. Each fluid ounce contains: Pepsin, 15 grains; Pancreatine, 15 grains.
- MALTINE with Phosphates Iron and Quinia—A powerful, general and nutritive tonic.

 Each fluid ounce contains: Phosphate Iron, 4 grains; Phosphate Quinia, 1 grain.
- MAITINE with Phos. Iron, Quinia and Strychnia—A powerful general, nutritive and new roots roots. Each fluid ounce contains: Phosphate Iron, 4 grains; Quinia, 1 grain;
- MALTINE with Phosphorus Comp.—Used in Impotency, or Lassitude of the Generative Organs. Each fluid ounce contains: Phosphorus, 1-50 grain; Quinia Sulph., 1 grain; Strychnia, 1-40 grain.
- MALTO-YERBINE—This is the most perfect remedy yet produced for Pulmonary Affections, Irritation of the Mucous Membrane, Difficult Expectoration, Bronchitis, and ordinary Coughs and Colds. Each pint of this preparation contains: MALTINE, 14 ounces: Carrageen, 1 ounce; Yerbine, 1 ounce.
- MALTO-VIBURNIN—Will be found a most effectual remedy in Dysmenorrhoea and Uterine contractions. Each fluid ounce contains the active principle of one-half ounce of Viburnum Prunifolium.

For particulars of the above preparations send for Reed & Carnrick's pamphlet on MALTINE.

Address,

II. P. GISBORNE.

MALTINE

A CONCENTRATED EXTRACT OF

MALTED WHEAT, OATS, AND BARLEY.

In its preparation the temperature employed does not exceed 150 deg. Fahr., thereby retaining all the nutritive and digestive agents unimpaired. Extracts of Malt are made from Barley alone, by the German process, which directs that the mash be heated to 212 deg. Fahr., .hereby coagulating the Albuminoids, and almost wholly destroying the starch digestive principle, Diastase.

LIST OF MALTINE PREPARATIONS.

MALTINE (Plain).
MALTINE with Hops,
MALTINE with Alteratives,
MALTINE with Beef and Iron.

MALTINE with Cod Liver Oil.

MALTINE with Cod Liver Oil and Pancreatine.

MALTINE with Hypophosphites. ALTINE with Phosphorus Comp.

MALTINE with Peptones.

MALTINE with Pepsin and Pancreatine.

MALTINE with Phosphates.

MALTINE with Phosphates Iron and Quinia.

MALTINE with Phosphates Iron, Quinia and Strychnia.

MALTINE Ferrated.

MALTINE WINE.

MALTINE WINE with Pepsin and Pancreatine.

MALTO-YERBINE.

MALTO-VIBURNIN

MEDICAL ENDORSEMENTS.

We append, by permission, a few names of the many prominent Members of the Medical Profession who are prescribing our Maltine Preparations:

J. K. BAUDUY, M. D., St. Louis, Mo.,
Physician to St. Vincent's Insane Asylum, and Prof.
Nervous Diseases and Clinical Medicine, Missouri
Medical College.

WM. PORTER, A. M., M. D., St. Louis, Mo.

E. S. DUNSTER, M. D., Ann Harbor, Mich.,
Prof. Obs. and Dis. Women and Children University
and in Dartmouth College.

THOMAS H. ANDREWS, M.D., Philadelphia, Pa., Demonstrator of Anatomy, Jefferson Medical College.

B. F. HAMMEL, M. D., Philadelphia, Pa., Supt. Hospital of the University of Penn.

F. R. PALMER, M. D., Louisville, Ky.,
Prof. of Physiology and Personal Diagnosis, University of Louisville.

HUNTER McGUIRE, M. D., Richmond, Va., Prof. of Surgery, Med. Col. of Virginia.

F. A. MARDEN, M. D.. Milwankee, Wis., Supt. and Physician, Milwankee County Hospital.

L. P. YANDELL, M. D., Louisville, Ky.,
Prof. of Clinical Medicine and Diseases of Children,
University, Louisville.

JOHN. A. LARRABEE, M. D., Louisville, Ky.,
Professor of Materia Medica and Therapeutics, and
Clinical Lecturer on Diseases of Children in the Hospital College of Medicine.

B. OGDEN DOREMUS. M.D., LL.D., New York,
Professor of Chemistry and Toxicology, Bellevue Hospital Medical College; Professor of Chemistry and
Physics, College of the City of New York.

WALTER S. HAINES. M. D., Chicago III

WALTER S. HAINES, M. D., Chicago, Ill., Professor of Chemistry and Toxicology, Rush Medical College, Chicago.

E. F. INGALLS, A. M.. M. D., Chicago, Ill., Clinical Professor of Diseases of Chest and Throat, Woman's Medical College.

H. F. BIGGAR, M. D.,

Prof. of Surgical and Medical Diseases of Women,
Homeopathic Hospital College, Cleveland, Onio.

Consulting Physician to Royal Hospital for Diseases of the Chest.

DR. T. F. GRIMSDALE, Liverpool, England, Consulting Physician, Ladies' Charity and Lying-in-Hospital.

WM. ROBERTS, M.D., F.R.C.P., F.R.S., Manchester, England, Prof. of Clinical Medicine, Owens' College School of Medicine; Physician Manchester Royal Infirmary and Lunatic Hospital.

J. C. THOROWGOOD, M.D., F.R.C.P., London, England, Physician City of London Hospital for Chest Dis-eases; Physician West London Hospital.

W. C. PLAYFAIR, M. D., F.R.C.P., London, England, Prof. of Obstetric Medicine in King's College, and Physician for the Diseases of Women and Children to King's College Hospital.

W. H. WALSHE, M.D., F.R.C.P., Brompton, England, Consulting Physician Consumption Hospital, Brompton, and to the University College Hospital.

A. WYNN WILLIAMS, M.D., M.R.C.S., London, England,
Physician Samaritan Free Hospital for Diseases of
Women and Children.

A. C. MACRAE, M.D., Calcutta, Ind.,
Dep. Insp.-Gen. Hosp. Indian Service, late Pres.
Surg., Calcutta.

EDWARD SHOPPEE, M. D., L. R.C. P., M.R.C.S., London, England. LENNOX BROWN, F.R.C.S., London, England, Senior Surgeon, Central Throat and Ear Hospital.

J. CARRICK MURBAY, M. D., Newcastle-on-Tyne, England, Physician to the N. C. H. for Diseases of Chest.

J. A. GRANT, M. D., F.R.C.S., Ottawa, Canada.

A. A. MEUNIER. M.D., Montreal, Canada, Prof. Victoria University.

MALTINE is prescribed by the most eminent members of the Medical Profession in the United State Great Britain, India, China and the English Colonies, and is largely used for patients at the principal Hospitals preference to any of the Extracts of Malt.

We will furnish gratuitously a one pound bottle of any of the Maltine Preparations to Physicians who will pay the express charges. Send for our 28 page Pamphlet on Maltine for further particulars. Address,

REED & CARNRICK. 182 FULTON STREET. New York.

CANADA BRANCH: 10 Colborne St., Toronto,

H. P. GISBORNE, Manager

DR WHEELER'S

ELIXIR FERRI ET CALCIS PHOSPH. CO.

LACTO-PHOSPHATES prepared from the formula of DR. DUSART, of Paris.

Compound Elixir of Phosphates and Calisaya—A Chemical Food and Nutritive Tonic-

THIS elegant preparation combines with a sound Sherry Wine percolated through Wild Cherry Bark and Aromatics in the form of an agreeable Cordial, 2 grs. Lacto-Phosphate of Iron, 1 gr. of of Alkaloids of Calisaya Bark, Quinia Quinidia, Cinchonia, and fifteen drops of free Phosphoric Acid to each half ounce.

In the various forms of Dyspepsia, resulting in impoverished blood and depraved nutrition, in convalescing from the Zymotic Fevers, Typhus, Typhoid, Diptheria, Small-pox, Scarlatina, Measles, in nervous prostration from mental and physical exertion, dissipation and vicious habits, in chlorotic anamic women, in the strumous diathesis in adults and children, in malarial diseases, after a course of quinia, to restore nutrition, in spermatorrhœa, impotence and loss of sexual orgasm, it is a combination of great efficacy and reliability, and being very acceptable to the most fastidious, it may be taken for an indefinite period without becoming repugnant to the patient. When Strychnine is indicated the Liquor Strychnine of the U. S. Dispensatory may be added, each fluid drachm of the solution, to a pound bottle, making the oath of a grain to a half fluid ounce of the Elixir, a combination of a wide range of usefulness.

The chemical working of the formula is peculiar to the originator, and the various imitations and substitutes offered

by druggists will not fill its place.

Dose.—For an adult, one tablespoonful three times a day, after eating; from seven to twelve years of age one dessertspoonful from two to seven, one teaspoonful.

Prepared by T. B. WHEELER, M.D., MONTREAL, D.C.



AUTHORS & COX.

91 Church Street, TORONTO.

Have had over twenty years' experience in the manufacture of

TRUSSES AND

Orthopædic Instruments,

Spinal Supports, Instruments for Hip Disease, Disease of the Knee and ankle, Bow Legs, Knock Knees, Club Foot Shoes, Crutches, etc.

REFERENCES: - Dr. Fulton, or any tof the leading Surgeons in Toronto.

PATENTS.

We continue to act as solicitors for patents, ceveats, trade marks, copyrights, etc., for the United States, and to obtain patents in Canada. England, France, Germany, and all other countries. Thirty-six years' practice. No charge for examination of models or drawings. Advice by mail free.

Patents obtained through us are noticed in the Scientific American, which has the largest circulation, and is the most influential newspaper of its kind published in the world. The advantages of such a notice every patentee understands.

This large and splendidly illustrated newspaper is published Weekly, at \$3.20 a year, and is admitted to be the best paper devoted to science, mechanics, inventions, engineering works, and departments of industrial progress, published in any country. Single copies by mail, 10 cents. Sold by all newsdealers.

Address, Munn & Co., publishers of Scientific American, 261 Broadway, New York.

Handbook about patents mailed free.

APIOL

OF DRS, JORET AND HOMOLLE

A PIOL is a specific for Menstrual disorders: it relieves Sup-A pression, regulates the Periods, and prevents or removes the pain which accompanies them. It is without danger, even in cases of pregnancy. But the trade issues, under the name of Ariot products more or less adulterated; among others, a greenish preparation which physicians should reject. In a state of purity Apiol is an eleganous liquid, of an amber color and denser than water. This is the character of that supplied by Dra. Joret and Homolie, the discoverars of this valuable examenagogua, the great efficacy of which has been established in the Hespitals of Paris.

It is prepared only at the PHARMAGES BRIARY, 189 Rue de Rivoli, Paris.

Doss.—One capsule morning and evening, during 6 days at the presumed period of the monthly courses.

Naso-Oral Respirator,

As devised by Dr. G. Hunter McKenzie, Edinburgh, For the Antiseptic Treatment of

Phthisis, Bronchitis, etc.,

See articles in January number of "Canada Lancet, 1882, by Dr. Philip, of Brantford, on "Antiseptic Treatment of Phthisis, etc.," also, "Braithwaite's Retrosject," January, 1882, by Dr. Coghill, Physician to the National Hospital for Consumption; by Dr. Williams, Physician to the Royal Southern Hospital, Liverpool, and others.

Manufactured by Gardner, Edinburgh, And For Sale by

J. S. MILLS, Chemist. BRANTFORD, ONTARIO,

Sole Agent for the Dominion

THE CANADA LANCET.

VOL. XV.

TORONTO, DECEMBER, 1882.

No. 4.

The Inebriates' Home, Fort Hamilton, N.Y.

INCORPORATED 1866.

A Hospital for the treatment of Alcoholism and the Opium Habit.

Visiting Physician, LEWIS D. MASON, M.D.; Consulting Physician, T. L. MASON, M.D.

The building is situated in a park of twenty-six acres, overlooking and commanding fine views of the Narrows, and the upper and lower bay of New York Harbor. The accommodations table, attendance and nursing are of the best character and suited to first-class patients.

For manner and terms of admission, apply to J. A. BLANCHARD M. 2. Superintendent at the Institution, Fort Hamilton (L.I.), New York.

SHADY LAWN.

Gothic Street, Northampton, Mass. ENLARGED, 11876.

A PRIVATE MEDICAL HOME FOR INVALIDS.

Chartered by Commonwealth of Massachusetts.

Lnnacy and Nervous Diseases, Ailments of Women. This veteran establishment—located in a beautiful town of twelve thousand inhabitants, on the Canada and New York express railway, Connecticut River R.R., with gas, public water from mountain streams, free public library, opera house, paved walks, charming scenery, a protected inland location and elimate, choice society, and at a distance from New York permitting a visit and return, either way, the same day—has been of late further equipped and improved. Steam heat has been introduced. The proprietor and founder is confident that it is now better suited than ever before to satisfy the eminent physicians who have honored it with their recommendations, as well as the class of invalids to whom comfort or luxury are indispensable. Progressive, selected studies, in certain mental cases a specialty. Original methods in managing and treating alcohol and narcotic habitués.

Reference, by kind permission, to Charles O'Reilly, Esq., M.D., Toronto.

A. W. THOMSON, A.M., M.D., (Harv.) Formerly of Northampton Lunatic Hospital. Ex-President Hampshire Medical Society.

The Diseases of Females.

J. W. ROSEBRUGH, M.D.,

Of Hamilton, May be consulted

IN REGARD TO THE DISEASES OF FEMALES,

Dr. A. M. Rosebrugh, 121 Church Street,

On Thursday, January 23th, and subsequently on the last Thursday of every month.

The Canada Pancet,

MONTHLY JOURNAL OF

Medical and Surgical Science, Criticism and News.

Subscription \$3 per annum in advance.

Issued promptly on the 1st of each month.

**All kinds of Printing for Physicians done promptly and in good style.

Office at Dudley & Burns, Printers, Colborne Street

BELMONT RETREAT.

PRIVATE HOSPITAL

FOR INSANE AND INEBRIATES.

THIS Private Hospital for the Insane, established in 1864, has still vacancies for a few patients. In no other institution in America are patients treated with greater care and comfort.

Apply to

G. WAKEHAM,

Quebec.

DR. R. A. REEVE

MAY BE CONSULTED AT THE

TECUMSEH HOUSE, LONDON

On the First Saturday of every month.

Residence and Office, 22 Shuter, St., Toronto.

NEW YORK POST-GRADUATE MEDICAL SCHOOL. SESSION OF 1882-1883

FACULTY. WILLIAM H. PORTEB,
Associate Professor of Histological and Pathological Anatomy.
EDWARD T. ELY, M.D.,
Associate Professor of Diseases of the Eye and Ear.
WHITFIELD WARD, M.D.,
Associate Professor of Diseases of the Throat.
W. T. ALEXANDER, M.D.,
Associate Professor of Diseases of the Skin.
HENRY HUGHES, M.D.
Associate Professor of Diseases of Women and of Operative Midwifery M. JOSIAH ROBERTS, M.D.,
Instructor in Orthopedic Surgery and Mechanical Therapeutics.

JAMES L. LITTLE, M.D., Professor of Clinical and Operative Surgery.
WILLIAM A. HAMMOND, M.D.,
Professor of Diseases of the Mind and Nervous System and of Medical

Electricity.

D. B. ST. JOHN ROOSA, M.D.,
Professor of Diseases of the Eye and Ear.
CLINTON WAGNER, M.D.,
Professor of Diseases of the Throat.
HENRY G. PIFFARD, M.D.,
Professor of Diseases of the Skin.
FREDERIC R. STURGIS, M.D.,
Professor of Diseases of the Operative Midwifery.
MONTROSE A. PALLEN, M.D.,
Professor of Diseases of Women and of Operative Midwifery.
THOMAS E. SATTERTHWAITE, M.D.,
Professor of Histological and l'athological Anatomy.
MARY PUTNAM JACOBI, M.D.,
Professor of Diseases of Children.

MARY PUTNAM JACOBI, M.D.,
Professor of Diseases of Children.
EDWARD C. SPITZKA, M.D.,
Professor of Medical Jurisprudence and State Medicine.
WILLIAM G MORTON, M.D.
Associate Professor of Diseases of the mind and Nervous System and
of Medical Electricity.
HERBERT G. LYTTLE, M.D.
Associate Prof. of Genito-Urinary Diseases and of Venereal Diseases.

M. JOSIAH ROBERTS, M.D.,

Instructor in Orthopedic Surgery and Mechanical Therapeutics.

SENECA D. POWELL, M.D.,

Instructor in Clinical Surgery.

GRAEME M. HAMMOND, M.D.,

Instructor in Diseases of the Mind and Nervous Systam and of Medical Electricity.

JOHN H. NESBITT, M.D.,

Instructor in Clinical Surgery.

C. A. VAN RAMDOHR, M.D.,

Instructor in Gynecology and Operative Midwifery.

G. FAIRFAX WHITING, M.D.,

Instructor in Diseases of the Throat.

S. S. BURT, M.D.,

Instructor in Diseases of the Eye and Ear.

J. HILGARD TYNDALE, M.D.,

Instructor in Physical Diagnosis and Diseases of the Chest.

rits present purpose, is conveniently situated at Nos. 209 and 211 East The College Building, which is commodious and well adapted for its present purpose, is conveniently situated at Nos. 209 and 211 East Twenty-third St., between the stations of the Second and Third Avenue Elevated Railways, and on the line of a surface road. It is also centrally located, with reference to the Hospitals and Dispensaries with which the faculty are connected, and from which they will obtain the material that is necessary to illustrate their lectures.

Instruction in the College Building will be conducted by the Professors of the several departments. It will comprise systematic courses of lectures, that will also be clinical so far as practicable. Hospital, Dispensary and Laboratory instruction will be given by the Associate Professors and Instructors, who will give practical demonstrations of the most approved methods in use, for the investigation and

treatment of disease.

The Session of 1882-83 will open on the first Monday in November next, and will close on the last Saturday of the following April. It will be sub-divided into three terms of seven weeks each, and it is designed that the chief topics of importance in each branch shall be presented in a practical manner, e-pecially adapted for the requirements of the general practitioner. The fee for any one course for a term of seven weeks is \$20. In some of the departments special instruction will also be given at special rates. Certificates of attendance in any department will be given, on application, to any graduate who has complied with the regulations of the Faculty governing this matter.

For further information, address

FREDERIC R. STURGIS, M.D., Sec'y., Nos. 209 & 211 East 23rd St., NEW YORK.

PRIVATE TREATMENT OF OPIUM HABITUES

Dr. J. B. MATTISON.

Continues to receive a limited number of Opium Habitués at his residence, 185 Livingston Street, Brooklyn N. Y., to whom he devotes his special professional attention.

For details, see adv. in the CANADA LANCET, Aug. 1882.

MEDICAL DEPARTMENT

WESTERN LONDON, ONT.

Lectures will commence on October 3rd, 1882. For full information or copies of the Announcement of the Faculty of Medicine, apply to

Dr. JNO. A STEVENSON,

York St. London, Ont.

D. W. KOLBE & SON,

Manufacturers of SURGICAL and ORTHOPÆDICAL INSTRU-MENTS, ARTIFICIAL LIMBS, TRUSSES, ABDOMINAL SUPPORTERS, ELASTIC STOCKINGS, &c.

1207 ARCH STREET, PHILADELPHIA

Late of 15 S. Ninth St.

🖝 CATALOGUE LIST FREE ON APPLICATION. 🐿

HOME FOR LITTLE BOYS.

THE family of a deceased Physician—the Misses Cole of Clinton, Ont.—have vacancies for three or four little boys, who will receive the kindert home care and training, with excellent Public and High Schools at hand. The home will be especially suitable for widowers' sons, or those whose parents are much away from home, or unable through illness to take charge of them. Clinton has the name of being exceptionally healthy and the schools unusally good.

TERMS.—Including board, washing and mending, \$40 per quarter; if remaining for the holidays, \$20 extra.

BEST OF REFERENCES GIVEN.

Address-

Misses Cole, Clinton, Ont.

VACCINE VIRUS,

-AND-

Prices Reduced VACCINATORS Prices Reduced

We continue as for several years to supply ANIMAL VIRUS propagated at our own stables, from lymph of the "Beaugency Stock," imported by ourselves expressly for this purpose. Results of experience enable us to recommend it as of unsurpassed excellency.

The establishment is under the care of a competent physician of long experience in this specialty, who will spare no pains to produce a perfect reliable and pure article, which we are prepared at all times to furnish in fresh and active condition.

Our new method Kine Crusts will be found much superior to the ordinary form, though points are recommended as the most reliable form of virus attainable.

All our Virus is put up in strong, air-tight, sealed packages, for safe conveyance by mail or express, and will be sent, (post-paid if by mail) upon the following terms:

Fifteen large Ivory Points, well charged on both sides. \$2 00
Seven Large Ivory Points, well charged on both sides, each 1 00
Large Ivory Points, less than Seven, well charged on both sides, each 0 25
One Crust, new method, in Air Tight Glass Capsule, prepared for immediate use 2 00

We will give a fresh supply in case of failure reported within twenty days for Points, thirty days for Human, and ninety days for Kine Crusts.

Orders by mail or telegraph answered by return train. Liberal discounts upon large supplies for Cities, Towns and Institutions.

Scarifying Vaccinator. Steel, Nickel Plated. (See Cut). Each, 25 cents.

CODMAN & SHURTLEFF,

Makers and Importers of Surgical Instruments,

13 and 15 TREMONT STREET, BOSTON, MASS.

N.B.—See our other advertisements in other numbers of this Journal.

CLINICAL THERMOMETERS.



Nos. 2 and 95. Selected rom one of the best English makers, by one of our firm: made expressly for us: warranted accurate, thoroughly seasoned, and very superior. Straight; self-registering; contraction in steam, to prevent loss of index; graduated to one-fifth degree.

No. 95 in addition to the above has patent lens front, causing the register to appear greatly magnified so as to be easily read, having plano-convex cross section it does not roll. Prices as follows:—

Also, a Full Assortment o. Surgical Instruments. Illustrated Priced Catalogue on Application.

N.B.—ASPIRATORS AND ATOMIZERS. Faulty and even dangerous imitations of our Aspirators and Atomizers having appeared, we suggest the need of special care in purchasing. Description of the Genuine on application.

CODMAN & SHURTLEFF,

Makers and Importers of Surgical Instruments,

13 & 15 TREMONT STREET, BOSTON, MASS.

See other advertisement above, and in writing please mention this Journal.

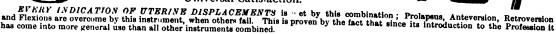


DR. McINTOSH'S

NATURAL UTERINE SUPPORTER.

No Instrument has ever been placed before the Medical Profession which has given such

Universal Satisfaction.



UNION OF EXTERNAL AND INTERVAL SUPPORT.—The abdomen is held up by the broad merocco leather belt, with con-CAVO. OF BATERNAL AND INTERVAL SUFFORI.—The addomining new up by the broad merocco leather belt, with concave front, and elastic straps to buckle around the hips. The Uterine Support is a cup and stem made of highly polished hard rubber, very light and durable, shaped to fit the neck of the womb, with openings for the secretions to pass out, as shown by the cuts. Cups are made with extended lips to correct flexions and versions of the womb.

ADAPTABILITY TO VARYING POSITIONS OF THE BODY.—The cup and stem are suspended from the belt by two soft elastic Rubber Tubes, which are fastened to the front of the belt by simple loops, pass down and through the stem of the cup and up to the back of the belt. These soft rubber tubes, being elastic, adapt themselves to all the varying positions of the body and perform the service

SELF ADJUSTING.—One of the many reasons which recommend this Supporter to the Physician is that it is self adjusting. The physician after applying it need have no fear that he will be called in haste to remove or readjust it, (as is often the case with rings and various pessaries held in position by pressure against the vaginal wall) as the patient can remove it at will, and replace it without assistance. It can be worn at all times, will not interfere with nature's necessities, will not corrode, and is lighter than metal. It will answer for all cases of Anteversion, Retroversion, or any Flexion of the womb, and is used by the leading Physicians with unfailing success, even in the

Our Reduced Prices are, to Physicians, \$7.00, to Patients, \$10.00.

Our Reduced Prices are, to Physicians, \$7.00, to Patients, \$10.00.

Instruments sent by mail at our risk, on receipt of price, with 35 cents added for Canadian Postage; or we can send by Express, C. O. D. Physicians in the Dominion can obtain the Instrument at above prices from ELLIOTT & CO., No. 3 Front Street, Toronto, or F. GROS3, 682 to 690 Craig Street, Montreal CAUTION.—We call particular attention of Physicians to the fact, that unscrippilous parties are manufacturing a worthless imitation of this Supporter, and some dishonest dealers, for the sake of gain, are genuine, the directions pasted in the cover of the box, with the head-line "DR. L. D. MCINTOSH'S NATURAL UTERINE SUPPO TER"; a cut on the right, showing the Supporter, and on the left its application; also the Fac Simile Signature of DR. L. D. MCINTOSH'S NATURAL UTERINE CAGO, ILL. Each box also contains our pamphlet on "DISPLACEMENTS OF THE WOME," and an extra pair of RUBBER TUBES.

McINTOSH NATURAL UTERINE SUPPORTER

192 and 194 JACKSON STREET, CHICAGO, ILL.

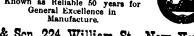
Our valuable pamphlet, "Some Practical Facts about Displacements of the Womb," will be sent you free on application.

Order the Best of American Manufacture.



Planten's Capsules,

Known as Reliable 50 years for General Excellence in



H. Planten & Scn, 224 William St., New York. * See note p. 64, Profs. Van Buren & Keyes on Urinary Organs.

SOFT and {CAPSULES} all kinds.



Suitable to administer Quinine and other nauseous medicine, with-out taste or smell. It prevents irritation of the mouth or throat, and at the same time avoids injury to the teeth. 100 by mail, 50 cents.

Suppository Capsules, 3 Sizes,

For Rectal Medication, Box 100, 50 Cents by Mail,

We also have Capsules adapted for giving medicines to Horses or Cattle, 2 Sizes, (Ounce and Half-Ounce), for liquids or solids. Box 10 Capsules, either size, by mail, 56 Cents.

N.B.—We make all kinds o Capsules to order. New Articles, and apsuling of Private Formulas

Sold by all Druggists. Samples Free. Specify on all orders, PLANTEN'S CAPSULES.

DR. MARTIN'S VACCINE VIRUS

PRICE REDUCED!

True Animal Vaccine Virus (Beaugency Stock)

15 Large Ivory "Lancet" Points...... \$2 99

ALL VIRUS FULLY WARRANTED.

It is hoped that the Profession will appreciate the importance of fully supporting Physicians devoted to this laborious and expensive specialty, and responsible for the quality of all Virus issued.

If the patronage of Physicians is distributed amongst all, who, often without any fitness, offer to supply true animal virus; the simple result will be that no one will receive enough to maintain a proper establishment.

Our Senior Partner has been for over twenty years devoted to the specialty of Vaccine supply. He introduced true Animal Vaccination into America in 1870; and our establishment is by far the most perfect and extensive in the world. Address

DR. HENRY A. MARTIN & SON.

Roxbury District, Boston, Mass.



SAMPLES

furnished on application.

THE POST OFFICE LAWS

FORBID anything of an oleaginous nature being sent through the mail.

In chemical composition, Cosmoline [Unguentum Petrolei] is an oleaginous hydrocarbon, corresponding to the heavy petroleum oils, and containing a large amount of the paraffines and olefines of formulæ C16 H34 & C16H32 It contains but a small percentage of the paraffines and olefines, corresponding to the formulæ C7 H16 and C7 H16, respectively, and the offensive and irritating properties of the crude oil have been carefully removed. In the process of purification, no acids, alkalies, or other chemicals are employed, and no injurious additions of any kind are made to the natural product. The result is a semi-solid, translucent substance, with a faint odor, an unctuous feel and a slichtly exercise.

slightly tarry taste.

Cosmoline [Unguentum Petrolei] melts at about 100° Fah. (38° Cent.); and boils at about 625° Fah. (329° Cent.); its specific gravity is about 0.875 at 60° Fah.

As it contains no oxydizable or organic matter capable of change by putrefaction or fermentation, and is absolutely without affinity for moisture, it offers to the profession an admirable unguent, which can never decompose, ferment, or become rancid in any climate or temperature.

291 MADISON AVENUE, NEW YORK, February 26th, 1878.

I have examined the preparations of Cosmoline as manufactured by E. F. Houghton & Co., Philadelphia, and believe them well adapted to the purposes for which they are designed. As lubricants, and as the bases of simple or medicated ointments, they have a decided advantage over the fixed oils and fatty substances in ordinary use, in that they do not become rancid, and do not acquire irritating qualities from atmospheric exposure.

ALFRED C. POST, M.D., LL,D.,

Emeritus Professor of Clinical Surgery in the University of New York, Visiting Surgeon to Presbyterian Hospital, etc.

218 SOUTH SIXTEENTH STREET, PHILADELPHIA, July 7th 1880.

MESSRS. E. F. HOUGHTON & Co. :

Gentlemen—The petroleum product prepared by you and supplied to physicians under the name of Cosmoline [Unguentum Petroleum], was first brought to my notice while I was a Resident Physician in the Pennsylvania Hospital, and it at once commended itself to me as a bland emollient, as an elegant substitute for Carron oil in burns and scalds, as a protective in excortations and certain diseases of the skin, and as an exciptent in the place of lard for applications to the eye and ear. For the last five years I have used the plain Cosmoline, both in hospital and private practice, in Gynecological Obstetrical cases, with perfect satisfaction, and consider it much superior to Olive of art, which cannot be too highly commended. I have the honor to be,

Very respectfully, yours,

FRANK WOODBURY, M.D.,
Physician to German Hospital.

Physician to German Hospital

PHILADELPHIA, July 10th, 1880.

MBESRS. E. F. HOUSBYON & Co. :

I have for a number of years made extensive use of Cosmoline [Unguentum Petrolef] and consider it a most valuable article for surgical purposes. Either as a dressing by itself, or as a vehicle for the application of medicaments, it is greatly superior to lard or other fatty matters, especially by reason of its non-liability to change by time or temperature.

Yours truly,

JOHN H. PACKARD, M.D.

1031 WALRUT STREET, PHILADELPHIA.

208 West 34th Street, New York.

Massas. E. F. Houghton & Co.:

I have used extensively Cosmoline [Unguentum Petrolei] both in Dispensary and private practice, with very great satisfaction. As a vehicle for making ointments it is invaluable, and far superior to lard, for the reason that it will not become rancid or undergo chemics change like the latter, when exposed to the atmosphere. I cannot too highly commend it as an application in various skin diseases.

Yours truly, JOHN V. SHOEMAKER, A.M., M.D., Physician to the Pennsylvania Free Dispensary for Skin Diseases.

Mesers, E F. Houseron & Co.,

Gavrs:—I fully appreciate the value of your Cosmoline or Ungt. Petrolei and prescribe it frequently in ointments. Fluid Cosmoline I have used constantly for several years, as a lubricant of urethral sounds. It is the classest oil I know of for this purpose.

Yours truly, GEO. HENRY FOR.

PREPARED BY

E. F. HOUGHTON & CO.,

211 6 FRONT STREET, PHILADELPHIA

LK FOOD. NESTLE'S

ITS CONSTITUENTS AND PREPARATION.

Manufactured only at Veray, Switzerland, it contains nothing but Milk, Wheaten Bread Crust and Sugar, and requires only water to prepare it for use.

The Milk is cow's milk, condensed in vacuo at a low temperature, to the form of a powder, so that, excepting con-

The MIIK is cow's milk, condensed in vacuo at a low temperature, to the form of a powder, so that, excepting condensation, the properties of the milk remain unchanged, while its freshness is preserved unimpaired.

The Wheaten Bread Crust is prepared from the best wheat by a peculiar method, which preserves all the nitrogenous substances, and makes the crust rich in gluten, while, by being baked at a high temperature, the gluten is rendered soluble; and being browned throughout to a certain shade, the starch is converted into dextrine, thus removing a very forcible objection made to many farinaceous foods, viz.: Infants cannot digest starch cells; further, the crust is pulverized to an impalpable powder.

The Sugar added is cane sugar, not for the purpose of sweetening, as it is already sufficiently sweet from the sugar of rulk in the condensation, but a small percentage for the purpose of supplying the carbon requisite, cane sugar

being about 98 per cent. pure carbon.

These constituents are then united in such proportions, that by the addition of water only (thus doing away with the danger of milk, usually impure and frequently diseased) in the proportion of ten of water to one of the food, it forms a liquid which, chemically analyzed, will be found to be almost identical with the analysis of Woman's Milk. Such are the constituents and preparation of NESTLE'S MILK FOOD.

I The unequalled favor with which Nestle's Milk Food has been received in Europe and America has, as might be expected, resulted in several imitations under the name of Milk Food. We request M. D.'s and mothers not to be

influenced by their experience of these imitations.

A pamphlet by Prof. H. Lebert, of Berlin, giving full particulars of the Food, sent to any address on application to

THOS. LEEMING & CO., Sole Agents, 40 St. Sacrament St., Montreal.

We would call attention to NESTLE'S CONDENSED MILK, as the richest and purest in the world.

Fig. No. 3 is a comfortable rup-port to the abdomen, but is not so effective as No. 8 in support-ing the bowels, spine or chest.

THE IMPROVED BODY BRACE. Fig. 8.



ABDOMINAL AND SPINAL SHOULDER AND LUNG BRACE.

F1G. 8.



THE BANNING

Truss and Brace Company's

SYSTEM

Mechanical Support

Has the unqualified endorsement of over five thous-and of the leading medical men of this country and Europe, and has been adopted by them in their practice

PRACTITIONERS

report to the Medical Journals and to us that cases of

Hernia, Spinal Deformities and Uterine Displacement.

which have gone through the whole catalogue of other Spinal Props, Corsets, Abdominal Supporters, Pessaries and Trusses,

Yield Readily to our System of Support.

AN EXPERIENCED PHYSICIAN IN ATTEND-ANCE FOR CONSULTATION.

BanningTruss&BraceCo.

704 BROADWAY.

New York City.

NO OTHER OFFICE OF ADDRESS. Send for our Descriptive Pamphlet.

Around the body, two inches below the tips of hip bones. 2nd. Around the chest, close under the arms. F #

\$rd. From each armpit to corresponding tip of hip bone. 4th. Height of person. All measures to be in inches. Measure over the linen, drawing the measure moderately tight.

No. 19. - THE IMPROVED REVOLVING SPINAL PROP, for sharp angular curvature, or "Pott's Disease" of the spine. Recent and important improvements in this have led to its adoption by the most eminent physicians.

Frg. 19.

WARNER & CO. SOLUBLE SUGAR-COATED

PHOSPHORUS PILLS.

Observe the following Trade Mark on each label as a guarantee of genuineness.



The method of preparing Phosphorus in pilular form has been discovered and brought to perfection by us, without the necessity of combining it with resin, which forms an insoluble compound. The element is in a perfect state of subdivision and incorporated with the excipient while in solution. The non-porous coating of sugar protects it thoroughly from oxidation, so that the pill is not impaired by age. It is the most pleasant and acceptable form for the administration of Phosphorus.

Specify WARNER & CO. when prescribing, and order in bottles of one hundred each when practicable, to avoid the substitution of cheaper and inferior brands.

PILLS SENT BY MAIL ON RECEIPT OF LIST PRICE.

WM. R. WARNER & CO., CHEMISTS, PHILADELPHIA.

Messrs. WM. R. WARNER & CO.

NEW YORK, November 11, 1877.

Gentlemen.—The Phosphorus Pills submitted to me for chemical analysis and microscopic examination, afford only traces of Phosphoric Acid, and contain the one-twenty-fifth of a grain (gr. 1-25) of the element in each Pill, as expressed upon the label; they do not exhibit particles of undivided Phosphorus, the mass being perfectly homogeneous in composition, soft in consistence and thoroughly protected by the non-porous coating of sugar from the oxidizing influence of the air. Each pill is an example of what skill, care and elegant Pharmacy can do.—I regard them as a marvel of perfection.

Very respestfully,

A. E. McLEAN,

Analytical Chemist and Microscopist,

(Late of Edinburgh, Scotland.)

40 and 42 Broadway, N. Y.

CENTENNIAL WORLD'S FAIR AWARD.

"The Sugar-Coated Pills of Wm. R. Warner & Co. are Soluble, Reliable and Unsurpassed in the perfection of Sugar-Coating, thorough composition and accurate subdivision."

"The pills of Phosphorus are worthy of special notice. The element is thoroughly diffused and subdivided, yet perfectly protected from oxidation."

Attest.

A. T. GOSHORN, Director-General. J. R. HAWLEY, President.

J. L. CAMPBELL.

🐼 Complete list of W. B. Warner & Co.'s Phospherus Pills mailed en application.

Caution to Physicians ! AVOID THE SUBSTITUTION OF CHEAPER AND INPERIOR BRANDS OF PHOSPHORUS PILLS AS THEY MAY PROVE INERT OR DANGEROUS.

As is commonly the case, the success of our preparations has excited the cupidity of a few unscrupulous persons, who seek to profit by the acknowledged merits of our peculiar method of treating Phosphorus, whilst they have no knowledge of it.

PHOSPHOPIE NEWED DE ADMINISTERED IN 1 IDEM DEED RATIONS.

WM. R. WARNER & CO.'S

PHOSPHORUS PILLS.

(PREPARED FOR PHYSICIANS' PRESCRIPTIONS.)

1.—PIL. PHOSPHORI 1-100 gr., 1-50 gr., or 1-25 gr. [Warner & Co.] DOSE.—One pill, two or three times a day, at meals.

THERAPEUTICS.—When deemed expedient to prescribe phosphorus alone, these pills will constitute a convenient and safe method of administering it.

2.—PIL. PHOSPHORI CO.

[Warner & Co.]

B: Phosphori, 1-100 gr.; Ext. Nucis Vomicæ, ¼ gr.

Dose -One or two pills, to be taken three times a day, after meals.

THERAPEUTICS.—As a nerve tonic and stimulant this form of pill is well adapted for such nervous disorders as are associated with impaired nutrition and spinal debility, increasing the appetite and stimulating digestion.

3.—PIL. PHOSPHORI CUM NUC. VOM.

[Warner & Co.]

Phosphori, 1-50 gr.; Ext. Nucis Vom., 1/8 gr.

Dose -One or two, three times a day, at meals.

THERAPEUTICS—This pill is especially applicable to atonic dyspepsia, depression, and in exhaustion from overwork, or fatigue of the mind. Phosphorus and Nux Vomica are sexual stimulants, but their use requires circumspection as to the dose which should be given. As a general rule, they should not be continued for more than two or three weeks at a time, one or two pills being taken three times a day.

4.—PIL. PHOSPHORI CUM FERRO.

[Warner & Co.]

He Phosphori, 1-50 gr.; Ferri Redacti, 1 gr.

Dose. -For Adults -Two, twice or three times a day, at meals; for children between 8 and 12 years of age—one, twice or three times daily, with fool

THERAPEUTICS — This combination is particularly indicated in consumption, scrofula and the scrofulous diseases and debilitated and anæmic condition of children; and in anæmia, chlorosis, sciatica, and other forms of neuralgia; also in carbuncles, boils, etc. It may be administered also to a patient under cod-liver oil treatment.

BE CAREFUL TO SPECIFY WARNER & CO. WHEN PRESCRIBING.

WARNER & CO.'S PHOSPHORUS PILLS.

5.—PIL. PHOSPHORI CUM FERRO ET NUC. VOM. [Warner & Co.]

Prospheri, 1-100 gr.; Ferri Carb., 1 gr.; Ext. Nucis Vom., 1/4 gr.

Dose.—One or two pills may be taken three times a day, at meals.

THERAPEUTICS. -- This pill is applicable to conditions referred to in the previous paragraph as well as to anemic conditions generally, to sexual weakness neuralgia in dissipated patients, etc.; and Mr. Hogg considers it of great value in atrophy of the optic nerve.

6.—PIL. PHOSPHORI CUM FERRO ET QUINIA.

[Warner & Co.]

Be Phosphori, 1-100 gr.; Ferri Carb., 1 gr.; Quiniæ Sulph., 1 gr.

Dose. -One pill may be taken three times a day, at meals.

THERAPEUTICS.—PHOSPHORUS increases the tonic action of the iron and quinine, in addition to its specific action on the nervous system — In general debility, cerebral anæmia, and spinal irritation, this combination is especially indicated.

7.—PIL. PHOSPHORI CUM FERRO ET QUINIA ET NUC. VOM.

[Warner & Co.]

[] Phosphori, 1-100 gr.; Ferri Carb., 1 gr.; Ext. Nuc. Vom., 1/2 gr.; Quinæ Sul., 1 gr.

Dose.—One pill, to be taken three times a day, at meals.

Therapeutics.—The therapeutic action of this combination of tonics, augmented by the specific effect of phosphorus, on the nervous system, may be readily appreciated.

8.—PIL. PHOSPHORI CUM QUINIA.

[Warner & Co.]

Be Thosphori, 1-50 gr.; Quiniæ Sulph., 1 gr.

Dose.—For Adults—Two pills may be given to an adult twice or three times a day, with food; and one pill, three times a day, to a child from 8 to 10 years of age.

THERAPEUTICS.—This pill improves the tone of the digestive organs, and is a general tonic to the whole nervous system.

9.—PIL. PHOSPHORI CUM OUINIA CO.

[Warner & Co.]

Phosphori, 1-50 gr.; Ferri Redacti, 1 gr.; Quiniæ Sulph., ½ gr.; Strychniæ, 1-60 gr.

Doss.—One pill, to be taken three times a day, at meals.

THERAPEUTICS.—This excellent combination of tonics is indicated in a large class of nervous disorders accompanied with anamia, debility, ctc., especially when dependent on dissipation, overwork, etc. Each ingredient is capable of making a powerful tonic impression in these cases.

10.—PIL. PHOSPHORI CUM QUINIA ET NUC. VOM. [Warner & Co.]

Phosphori, 1-50 gr.; Quiniæ Sulph., 1 gr.; Ext. Nucis Vom., 1/4 gr.

Doss.—One or two pills may be given to an adult twice or three times a day, at meals; to children, from 8 to 12 years of age, one pill, two or three times a day,

Therapeutics.—The therapeutic virtues of this combination do not need special mention .

BE CAREFUL TO SPECIFY WARNER & CO. WHEN PRESCRIBING

WARNER & CO.'S PHOSPHORUS PILLS.

11.—PIL. PHOSPHORI CUM QUINIA ET DIGITAL. CO. [Warner & Co.]

R. Phosphori, 1-50 gr.; Quiniæ Sulph., ½ gr.; Pulv. Digitalis, ½ gr.; Pulv. Opii, ½ gr.; Pulv. Ipecac., ½ gr.

Doss.—One or two pills may be taken three or four times daily, at meals.

THERAPEUTICS.—This combination is especially valuable in cases of consumption, accompanied daily with periodical febrile symptoms, quinine and digitalis exerting a specific action in reducing animal heat. Digitalis should, however, be prescribed only under the advice of a physician.

12.—PIL. PHOSPHORI CUM DIGITAL, CO.

[Warner & Co.]

R Phosphori, 1-50 gr.; Pulv. Digitalis, 1 gr.; Ext. Hyoscyami, 1 gr.

Dose.—One pill may be taken three or four times in twenty-four hours.

THERAPEUTICS.—The effect of digitalis as a cardiac tonic renders it particularly applicable, in combination with phosphorus, in cases of overwork, attended with derangement of the heart's action! In excessive irritability of the nervous system, in palpitation of the heart, valvular disease, aneurism, etc., it may be employed beneficially, while the diuretic action of digitalis renders it applicable to various forms of dropsy. The same caution in regard to the use of digitalis may be repeated here.

13.—PIL. PHOSPHORI CUM DIGITAL. ET FERRO.

[Warner & Co.]

R Phosphori, 1-50 gr.; Pulv. Digitalis, 1 gr.; Ferri Redacti, 1 gr.

Dose.—One pill, to be taken three or four times a day, at meals.

THERAPEUTICS.—This combination may be employed in the cases referred to in the previous paragraph, especially when accompanied with anæmia.

14.—PIL. PHOSPHORI CUM CANNABE INDICA.

[Warner & Co.]

Be Phosphori, 1-50 gr.; Ext. Cannibis Ind., 1/2 gr.

Dose.-One or two pills, to be taken twice or three times a day, at meals.

THERAPEUTICS —The Indian Hemp is added as a calmative and soporific in cases in which morphia is inadmissible from idiosyncrasy or other cause, as well as for its aphrodisiac effect.

15.—PIL. PHOSPHORI CUM MORPHIA ET ZINCI VAL. [Warner & Co.]

Phosphori, 1-50 gr.; Morphiæ Sulph., 1-12 gr.: Zinc. Valer., 1 gr.

Dose.—One pill may be taken twice or thrice daily, or two, at bedtime.

THERAPEUTICS.—Applicable in consumption attended with nervous irritability and annoying cough; in hysterical cough and neuralgia it may be given at the same time with cod liver oil.

16.—PIL. PHOSPHORI CUM ALOE ET NUC. VOM. [Warner & Co.]

Phosphori, 1-50 gr.; Ext. Aloes Aquosæ' ½ gr.; Ext. Nucis Vomicæ, ½ gr.

Dose.—One may be given daily at or immediately after dinner.

THERAPEUTICS.—In atonic dyspepsia, neuroses of the stomach hypochondria and constipation, this combination fulfils important indications.

BE CAREFUL TO SPECIFY WARNER & CO. WHEN PRESCRIBING.

THE CANADA LANCET,

A MONTHLY JOURNAL OF

MEDICAL AND SURGICAL SCIENCE, CRITICISM AND NEWS.

VOL. XV.

TORONTO, DEC., 1882.

No. 4.

Original Communications.

QUINQUINIA VS. QUININE AS AN ANTI-PERIODIC.

BY G. T. MCKEOUGH, M.B., M.R C.S.ENG.; L.R.C.P.ED.; F.O.S. LOND.; CHATHAM, ONT.

Quinquinia is a preparation said to contain 15 per cent. of quinine, the remainder of the preparation consisting of the other alkaloids of cinchona bark in their natural combination: quinidia averaging 15 per cent., cinchonidia 15 per cent., cinchona 25 per cent., chinoidine 30 per cent., and for which is claimed therapeutical properties equal to quinine, "grain for grain," with certain material advantages, viz.: the absence of symptoms of quinism during its administration, and the cheapness of the drug as compared with quinine. The specimen of the preparation which my partner Dr. Holmes received, has been administered by us to twelve patients. A short record of the results I thought might be interesting to the profession, especially to those practising in malarious districts who have not as yet given it a trial.

No. I. F. W., male, aged 44. Had general malaise with loss of appetite and high colored urine for several days, but continued following his usual occupation until the morning of the fourth day of his not feeling well, when he had a heavy chill followed by fever, headache and pains in his limbs and back; he was compelled to go to bed and sent to me for a bottle of ague medicine. sent him twenty grains of quinquinia to be divided into ten powders and one to be taken every two hours, with a purge of rhubarb and calomel. seeing him a few weeks afterwards he informed me that the medicine had cured him; that there had been no return of the ague; and he was glad I had "at last found a medicine that would cure ague

not producing the usual symptoms of cinchonism which quinine always produced in his head to a marked degree.

In a malarious district one not infrequently meets with cases similar to this, in which without the administration of any anti-periodic there is no return of the paroxysm, the malarial poison seeming to be eliminated after a single attack, apparently spontaneously. This might have been such a case and no credit due to the quinquinia for the favorable termination of the disease.

No. II. Sept. 12th. A. M., female, aged 56. Has had tertian ague for a week past, in all, four paroxysms. Prescribed 30 grains of quinquinia-3 grains every two hours. She commenced to take the medicine at one o'clock upon the fourth apyrexial day of the attack, the fifth paroxysm was expected the following morning about ten o'clock, but she escaped it, the remedy having been taken regularly as directed. We could scarcely expect more from quinine, probably a smaller quantity would have produced the same result. The ague returned in a fortnight, when 30 grains of quinine were ordered and broke it, quinquinia not being obtainable, our supply having become exhausted. She had no return of malarious symptoms when last seen, one month after her last attack. Whether quinine has superior prophylactic properties to quinquinia in malaria, my experience with the drug is too limited to state. This case would favor quinine as giving greater immunity to subsequent expressions of malaria.

No. III. F. J. G., female, aged 37. Was seen on the evening of Sept. 13th; complained of chilliness with headache, particularly over the left brow, pains in the limbs, no appetite, languid and Temp. 101° F., pulse 100. The day previous she was quite well. Ordered 30 grains of quinquinia-3 grains every two hours. seen the following evening her symptoms had not improved; there was some relief from the pain during the morning, but it increased in severity during the afternoon. The quinquinia having all been taken and my experience being so limited with the preparation, I did not feel justified in continuing its use any further. Knowing that quinine would certainly restore the patient in a few days to health, 36 grains of sulphate of quinine were ordered and the patient was well in a couple without having any quinine in it," the quinquinia of days. If I had had the same confidence in

quinquinia as I had in quinine and continued its use, the patient might have recovered as rapidly under the entire use of quinquinia, as it must be remembered that similar cases do sometimes require one drachm or more of quinine to effect a complete cure.

No. IV. Sept. 15th. F. D., female, aged 20. Two weeks ago had an attack of intermittent fever, for which she took 30 grains of quinine and recovered. Since then she has been taking liquor arsenicalis and liquor ferri dialyzati, partly for anæmia and partly as a prophylactic, having become somewhat anæmic from a succession of attacks of acute malaria. She has been feeling tolerably well since her last attack until this morning, when she lost her appetite, urine high colored, feeling of fatigue and languor, has chilly sensations. I saw her about 3 o'clock when 30 grains of quinquinia were prescribed, to be taken in the course of the afternoon and night. She took the remedy faithfully, hoping to ward off the expected paroxvsm but without the desired result, as the following morning she had a chill with fever and sent for some quinine, regretting very much that the other medicine did not cure her, as it did not make her "head ring and buzz" like quinine. She had no subsequent paroxysm after taking 30 grains of quinine.

No. V. J. T., aged 27, male. Tertian ague. The usual symptoms, together with a foul breath and thickly furred tongue. Ordered 30 grains of quinquinia and a purgative. He returned to our office in three days, stating that he had had no return of the fever, but his appetite had not returned and he had a "bad taste in his mouth." He was ordered a mixture of rhubarb, bicarbonate of soda and infusion of colomba, and when I last saw him a few days ago, he informed me that he soon regained his usual health and had no return of ague.

No. VI. G. S., male, aged 30. Has had attacks of malaria all summer. Came to our office on the 20th of Sept., complaining of his bones aching, loss of appetite, fatigue and languor, inability to work, no rise of temperature. Gave him 30 grains of quinquinia, and on the second day after commencing to take the prescription, he returned to work, feeling as well as usual.

toms for two days, with slight rise of temperature. Prescribed 20 grains of quinquinia—2 grains every two hours, which produced some relief from the aching and slight lowering of temperature. The prescription was repeated and made a complete

No. VIII. Sept. 27th. Mrs. R.'s baby, aged 2 years. Has had ague every alternate day during the past week. Ordered 10 grains of quinquinia -1 grain every two hours. No return of ague.

No. IX. G. J., aged 60, male. Has had two paroxysms of quotidian ague. 30 grains of quinquinia in four doses stopped the attack.

No. X. Sept. 29th. C. C., aged 32. Has had severe pains over his left brow every afternoon for the past four days. After taking 30 grains of quinquinia there was no return of the pain.

No. XI. Sept. 30th. A. McC., aged 24. been suffering from remittent fever for several days. Has taken 2 grains of sulphate of quinine every two hours since the beginning of his illness, in all about 2 1/2 drachms. The symptoms of quinism having become so distressing to the patient, I omitted the quinine and substituted 2 grains of quinquinia every two hours. He felt very grateful for the change, as "the deafness and buzzing in his ears" soon ceased. The fever abated on the second day after commencing to take the quinquinia, the ninth day of the disease. It is difficult, if not impossible to determine the relative value of the two drugs in this case. think it is doubtful if either the quinine or quinquinia had much influence in arresting the disease, the case probably being one of those types of remittent fever, described long ago by Cleghorn in his work on the "Epidemic Diseases of Minorca," which terminate spontaneously on the ninth

No. XII. T. R., aged 19, male. Complained that every other day for a week his bones ached, felt greatly fatigued and it was with difficulty that he performed his usual manual labor. He had no chills and when I saw him on one of his sick days, there was no rise of temperature. 36 grains of quinquinia-4 grains every three hours, restored him to health.

I think I may safely say that from the results of No. VII. Sept. 27th. L., aged 11. Has been its use in the above cases, it merits further trial. suffering from ordinary intermittent malarial symp-I As a tonic I have no experience with it, but as an

anti-periodic remedy, I doubt not it will prove as trustworthy and as reliable as quinine, "grain for grain." On the whole, its limited use in our hands has been satisfactory. That 30 grains of quinquinia will cure an attack of typical tertian or quotidian ague, there seems to be no doubt. Whether it will prove as useful in less typical and more obscure malarial affections, I do not know. decided benefit it has over quinine is, the absence of any of the unpleasant symptoms of cinchonism in the quantities in which we prescribed it, an advantage which will assuredly be appreciated by the quinine taking public. As to the mode of administering it, the preparation being of a gritty sandy consistence, does not mix well with water, minute particles getting into the crevices of the teeth, causing the taste—which is intensely bitter to be retained in the mouth for some time. If the patient can swallow a capsule or small wafer pellet, this will be found the preferable mode, otherwise rubbed up with pulv. acacia, elixir tarax. co. and syr. gaultheria, a not very unpalatable mixture is compounded. The remedy being apparently a useful one, especially so long as quinine remains as high priced as it is at present, it is to be hoped that the manufacturer will not permit of its adulteration.

DISLOCATION OF THE ELBOW.

BY W. S. CHRISTOE, M D., FLESHERTON, ONT.

The article by Professor Dupuis on this subject, in your last issue, was, in my opinion, in keeping with the facts. He says: "The diagnosis of injuries of the elbow-joint are admittedly difficult. The complicated nature of the joint, the number of epiphyses about it, which may be separated from their bones, especially in childhood, and the swelling which generally so quickly supervenes, all conspire to obscure the real nature of the injury, and to leave the inexperienced surgeon in doubt as to the character of the lesion before him, and hence unable to pursue the proper line of treatment."

Such is really the experience of surgeons, who have cared sufficiently to note, and have been honest enough to declare them. I confess the diagnosis of lesions of this joint has been fre-

it is not surprising then, that Professor Dupuis' sentiments command the heartiest endorsation. It brings forcibly to my mind some such cases; in numbers, however, a country physician is placed at a disadvantage, as the population is sparse, and such accidents seldom occur.

Case I.-Was a young married man, whose elbow was dislocated, and from the history given of the case the lesion comprised displacement of both bones of the fore-arm. When the patient was seen by me, four weeks after its occurrence, the limb could not be flexed to permit the finger to touch the lip with whatever force. Upon examination, the ulna was properly adjusted, but the head of the radius upon flexion impinged on the anterior surface of the humerus. There was no doubt at all but what the proper means were used to reduce this dislocation and the ulna successfully reduced, but the radius had been inadvertently overlooked by the operator. With the use of anæsthetics and pullies, it was remedied, but partially, and to this day there is an unpleasant embargo upon the free action of the joint. It taught a lesson, viz., hereafter to look sharply after all the members of the joint.

Case II.—Was a lad who fell and injured the The nearest medical man was called, who diagnosed it as dislocation, and accordingly herculean extension and counter-extension were made; again and again it was tried, but the reduced bones would not stay in place. The medical attendant then suggested chloroform, but having no anæsthetic, he brought the patient to my office. Upon placing my finger and thumb on the condyles of the humerus, I found complete mobility of the joint, and could flex the forearm well on the humerus, which could not be done if dislocation were present. The lesion proved to be a fracture of the lower fourth of the humerus. Having an angular splint, adjustable, one half was immediately applied to the fore-arm, then a little extension, and the limb brought to rest in the other half of the splint, without much pain. It was successfully set and made a good recovery.

Case III.—Was another young lad whom his parents said had fallen and struck his elbow. The joint was very much swollen, but at this time there was complete mobility, the arm could be bent to any angle. It was placed in a sling and a lotion quently most embarrassing in my own experience; applied to reduce the excessive swelling, with in

structions to bring the child again shortly, but it was not seen again for two weeks. The joint's action was materially interfered with now, resulting from retained position and the discovered lesion present. Upon examination of the joint carefully it seemed to be all right, as by slight force the arm could still be bent at an acute angle, and he could touch his lips unaided with the forefinger, but the joint evidently was not natural. What, then is the lesion? The ulna and the radius occupy their proper places, but compared with the sound elbow it is wider and sharper to the touch internally, and there seems to be a slight depression between the shaft of the bone and the inner condyle. Putting these together undoubtedly the diagnosis is a separation of an epiphysis, or if you please a fracture of the inner condyle. Now its condition made it impossible to diagnose exactly at first, and before it was again seen it was too late to attempt adjustment, if indeed it could have been at all, inasmuch as it is always a matter of doubt after the lapse of so much time. The object was to secure as much action as possible, not forgetting that the most carefully treated cases leave but a limited action. to accomplish which passive motion was ordered, even to bending the elbow at an acute angle occasionally, but the case did not progress to suit, and therefore was taken to another practitioner. Strange to say, his diagnosis was dislocation, and the poor little fellow had to undergo a process of extension and manipulation of a very painful char-Of course, if his ideas were correct it would require it after the lapse of four to five weeks. After this treatment, "It wasn't exactly as he would have liked it," he said, "but if he had got the case from the beginning, he could have made a good job of it." The arm was put in splints for two days, then treatment as directed by myself substituted, thus unwillingly evidencing against his own expressed diagnosis, for surely no man in his senses, would, after powerful extension and successful reduction, limit the application of the splints to two days, or grant such freedom of action.

Since the foregoing was written, the case has again come under my notice, and upon the closest scrutiny, no difference in the joint can be detected. The fragment is still there, but comparatively firm. The joint is wider, but as union has gone on strength has returned, and the lad can use it more

dexterously. The arm hangs at an obtuse angle, but will improve by suspending weights daily. He can place his hand to his nose, and upon the whole the recovery is not bad.

Case IV.—Is recent and is now under treat-This is a lad too, five years of age, who was pushed from the railing of a bridge backwards, struck his elbow and dislocated both bones posteriorly. The points mentioned by Professor Dupuis were very prominent here. Being a nervous, irritable lad, it was thought advisable to give him a little ether and chloroform. This done, extension and bending the elbow firmly over my fingers, reduced it immediately. An angular splint and bandage with arm carried in a sling, completed the procedure, and the case is progressing very favourably. By using passive motion occasionally, very soon no one will know that the accident ever happened to him.

To sum up then, on presentation of such in juries, the difficulties should be remembered, and criticisms on other's actions should be sparingly expressed. Where there is the slightest doubt, consultation should be had, and whether doubt or not the examinations should be for the first week frequent. One should never misrepresent a case for the sake of a little popularity, such cannot be honorable and will surely return in some shape. The best of us are liable to errors, it is only humanity repeating itself—"To err is human."

ON PLACENTA PRÆVIA.

BY W. O'DELL ROBINSON, M.D., ST. JACOBS, ONT.

I send you a brief report of the following cases which may interest your readers, and also show the various forms of cases one is called upon to treat from time to time.

CASE I. Feb. 2, 1880. Mrs. H. had nearly reached the seventh month of gestation, when I was summoned in great haste to see her. The hemorrhage was profuse, which, however, I succeeded in controlling by the usual palliative measures. There was no return of the hemorrhage for about four weeks, when I was again summoned. I found her in a very exhausted and weakened condition. Immediate action was called for. I at once introduced a piece of soft cotton, saturated with vinegar, and used it as a plug. I then gave

her a dose of ergot, and after this had been repeated a few times the flowing began to diminish. I now made an examination and found the placenta attached over the inner os; the presentation was A messenger was despatched for Dr. a breech. Passmore, of Conestogo, to meet me in consulta-By the time he arrived the flowing was very well controlled, the os was beginning to dilate, and we concluded to let the labor go on until the os was dilated sufficiently to allow of the separation of the placenta, which we did. I then introduced my hand, seized the foot and delivered the body. When the head became engaged in the inferior strait, all the traction we could make was of no avail, so I concluded to try other means, and for this purpose introduced the blunt hook, made it secure in the superior orbital surface of the maxillary bone and by strong traction delivered the head. The woman made a slow but good recovery.

CASE II. Feb., '81. Mrs. K. This case was similar to the first, with the exception that it was a head presentation. I adopted the same plan of treatment as in the first case, but continued it for a longer period. When the symptoms became alarming, Dr. Ullyot, of Elmira, was summoned to assist me. We at first thought of giving chloroform, but owing to the prostrated condition of the patient we concluded to deliver if possible without its administration. I then introduced my hand, well oiled, seized the foot, after some little difficulty, turned and delivered. There were some symptoms of metritis, which lasted only a few days; the woman made a good recovery.

Case III. April, '82. Mrs. B. had reached the eighth month of gestation when I was summoned by a messenger, who informed me that the pains were not very severe, but the flooding was alarming. When I arrived I found upon examination the os sufficiently dilated to allow me to ascertain how matters were. After using means to control the hemorrhage, I despatched a messenger for Dr. T. W. Vardon, of Hawkesville. The placenta in this case was attached laterally above the os internum and to the left side of the cervix. The presentation was natural.

We succeeded in pushing the placenta aside and delivered the child vertex first, removing the placenta afterwards. The patient being in a weak and anæmic condition made a very slow but good recovery.

Dr. Playfair in his admirable work on midwifery asks, Is it justifiable in cases of placenta prævia to use means to check the hemorrhage and allow pregnancy to continue? This is the course which has generally been recommended in works on midwifery. It is recommended to keep the patient cool and at rest on a hard mattress, and cold cloths applied to the vulva and lower part of the abdomen. Also to administer astringents to arrest the hemorrhage. The propriety of this plan of treatment has of late years been called in question. Dr. Greenhalgh (Obst. Trans., vol. vi, p. 188) advises the immediate induction of premature labor in all cases of placenta prævia. Many other eminent authorities are of the same opinion. In fact, labor very often comes on of its own accord, but when it does not do so, the patient's life must be considered in great danger until the delivery is effected, inasmuch as fatal flooding may come on at any moment. Dr. Playfair therefore says "that it may safely be laid down as an axiom that no attempt should be made to prevent the termination of pregnancy, but that our treatment should contemplate its conclusion as soon as possible." He would however make an exception to this rule. when the hemorrhage occurs for the first time before the seventh month of utero-gestation.

VENESECTION IN ACUTE RHEUMATISM.

BY T. W. DUNCOMBE, M.D., WATERFORD, ONT.

Mr. A. L-, æt 23, was attacked with acute rheumatism on the 20th of April last. The symptoms present were pain, tenderness, heat, swelling and redness of the skin in the neighborhood of the joints. Even the movements of the bed clothes, or the slightest pressure over the joints excited great pain. The swelling was most noticeable in the knee, ankle and hip, affecting first the right leg, and a week later the left. He had more or less pyrexia, and sweating was a prominent symptom at night. The treatment adopted was as follows, viz.: salicylate of soda, bicarbonate of potash, colchicum and quinine; but this did not seem to relieve the symptoms much, although he afterwards had less pain and pyrexia. the middle of April he was able to go around with crutches. From that time until the 1st of June. he did not improve any, when he came to me.

On examination of the heart I discovered wellmarked pericarditis, more or less pain and swelling in the joints, especially in the knee and ankle, pulse 112. temp. 102°. I prescribed salicylate of soda, and bicarbonate of potash, with a mercurial pill at bed-time. Again saw him on the 3rd, but as he was no better I at once suggested that bleeding might help him. Took a pint of blood from his arm; immediately the pyrexia abated somewhat, and the pain was greatly relieved. I also gave him two mercurial pills. On the 5th he was able to walk without crutches, and on the 7th the pulse and temperature were normal, the pain entirely abated and from that time he recovered rapidly, and is now apparently as well as ever, and says he thinks he could outrun me on a hundred yards race.

Correspondence.

RÖTHELN OR GERMAN MEASLES.

To the Editor of the CANADA LANCET.

SIR,—In a recent issue I read with much pleasure, "Cases in Practice," by Dr. Alexander, but I am of opinion that his conception of Rötheln which he terms German measles, is not quite correct. Measles are measles no matter if contracted by a German or a Turk.

So far as I have been instructed, Rötheln is a hybrid, and I had a marked case of it about three years ago, under the following circumstances:--I attended a lady in her first confinement, and after having finished my duties, was desired to look at an adopted daughter of the family, whom I found suffering from scarlet fever. I at once enjoined isolation. A neighboring lady whose entire family was down with measles, desiring to be of service to the young mother, visited her with her infant child in her arms, upon whom the eruption was still out. In the course of a week I was again summoned and found the infant highly fevered, (I did not enter the temperatures in particular) with an eruption of a duplicate character; as regards diffusion it was general like scarlet fever, but of a coppery hue with here and there a few crescentic spots slightly elevated, but not the well marked characteristic eruption of measles. There was coryza together with strawberry tongue, and

slight inflammation of the fauces. The infant being but a week old the treatment was of necessity of the mildest character—sponging and keeping up the action of the skin with liquor ammoniæ acetatis, and recovery was complete with desquamation. This, according to my view, is the only case of Rötheln I have seen where I could actually and clearly trace the source to double infection.

Fenwick, Tanner, and many German authorities confirm this view, and I am sure it would be highly interesting if Dr. Alexander could inform us if there was any chance of the double infection, remembering always that we may have scarlet fever without eruption, only having the tongue and throat symptoms with desquamation subsequently as a confirmatory point in the diagnosis.

Yours faithfully,

JAMES SKIRVING.

Tavistock, Ont., Nov. 1st, 1882.

NASO-ORAL RESPIRATORS.

To the Editor of THE CANADA LANCET.

SIR,-Will you kindly permit me a short space in reply to a communication which appeared in the last number of the CANADA LANCET, signed Medicus, who complains that he was charged four dollars by his Kingston druggist for one of the G. Hunter McKenzie Naso-oral Respirators. Whilst admitting that the instruments are well adapted for the purpose for which they were intended, he says they are so simple in construction that they might be sold for a much less sum, etc. You kindly explained in a foot note that the retail price of the instrument is \$3, or \$2.50 by the half dozen. but Medicus forgets, or does not know perhaps that we have to pay a duty of 25 % upon goods of this description coming into the country from Great Britain. This added to the original cost, together with the expense of advertising, sending circulars to each physician in the Dominion (introducing the instrument), forwarding the Respirators free by mail, etc., leaves but a small margin of profit to myself; and it is not for me to sav how much the manufacturer makes, but he should be well paid for inventing so simple an instrument, which, with ordinary care, is not likely to get out of order even with years of use. The very sim-

plicity of their construction is what has caused them to be used so extensively by physicians. sell them cheaper than any physician in the Dominion can bring them in for himself, and with them give one or two (as desired) prescriptions for their use. One of the physicians here got them for himself before I secured the agency, and they cost him \$3.75 each. I have sold several hundreds of them during the past six months to physicians of the various provinces of the Dominion, and have had only one or two complaints as to price, but on the contrary have had scores say that they are more than worth the cost; and have had most valuable testimonials as to their curative powers. They all think it is without doubt a decided advance in the treatment of phthisis, as well as bronchitis and nasal catarrh.

Yours, etc.,

J. S. MILLS, Sole Agent for the Dominion.

Brantford, Nov. 13th, 1882.

CASE OF POISONING FROM STRAMO-NIUM.

To the Editor of the CANADA LANCET.

SIR,—On Oct. 31st was called to see a child æt. 2 ½ years, said to be suffering from convulsions. Found the child in maniacal delirium, pulse small, intermittent, and so fast I could not count it; the body was covered with a brilliant red rash the pupils were widely dilated, and the little sufferer would scream out as though in fear of falling. From the appearances I thought it might be the effects of stramonium, and gave an emetic which it readily took from a nursing-bottle. I found in the vomited matter a number of the small ends of the datura stramonium. After the emetic had acted I gave a dose of castor oil which brought away about a large tablespoonful of the seeds. On looking around the place I found a plant of the strammonium species, when the sister remembered that the child had been playing with one of the capsules the day before. I think the case is remarkable from the number of seeds which passed through the child without causing death, as the number brought up by the emetic was very small, the greater portion having passed into the intestines and had time to produce their full effect. The child was all right the next day, except that the pupils were dilated.

Yours truly,

S. S. MURRAY.

Thorndale, Nov. 1st, 1882.

Reports of Societies.

TORONTO MEDICAL SOCIETY.

August 30, 1882.

In the absence of the President and Vice-Presidents, Dr. Macdonald occupied the Chair.

Dr. Machell showed an encephalic monster with two rows of spinal tubercles extending as low as the last dorsal vertebra, due either to spina bifida or a double row of spinous processes.

Dr. McPhedran stated that microspical examination of the ruptured uterus shown at last meeting demonstrated marked granular degeneration at the seat of rupture.

Dr. Workman read a paper on "Myoidema, or pachydermic cachexia," embracing a full resumé of the now well-known views of Gull, Ord, Mahomed, Goodhart, Charcot, and Haddow. The paper was a translation from the *Rivista Sperimentale*.

September 21, 1880.

The President, Dr. Geo. Wright, in the Chair. Dr. McPhedran showed a boy, aged six, suffering from summer prurigo. The eruption first showed itself early in the summer of last year. continning till the advent of the cold weather. when it dissappeared, reappearing again this sum mer, as soon as the weather became warm. It is much worse this summer than last. The family history contains nothing of importance. The child is vigorous and lively. The eruptions consist of pinkish papules, varying in size from a pin's head to three or four times that size, the apex capped with a thin whitish scale; in many papules the scale is replaced by a scab. The only parts free from the eruption are the scalp, upper part of face, axillæ, anal fissure, scrotum, palms and soles; it is most abundant on the outer side of arms and legs, where the skin is thickened, harsh and dry, and scratch marks and scabs are very numerous. At night the itching is intense, and the pain produced by scratching disturbs the child's sleep very much. There is but little itching during the day. The axillary, cervical and inguinal glands are enlarged, and the belly prominent, being at times especially so. Treatment has done no good as yet. Sulphur and tar baths have been tried, but the facilities for prolonged bathing are imperfect. Arsenic, iron, and cod liver oil have been given internally.

Dr. Graham said the case was a most typical one of summer prurigo, as described by Hutchinson. He had had two cases in his practice, but they were complicated by wheals, and might be looked upon as lichen urticatus. He had recently seen a case of the inveterate prurigo (Hebra) much benefited by napthone ointment.

Dr. Cameron said he had a similar case, to the one presented, of three years standing in an adult. He was inclined to believe that true prurigo occurred more frequently than acknowleged by the authorities. He saw a case a few years ago.

Dr. Oldright showed a case of leucoderma in a young man. It began two years ago, and occurred in small spots, chiefly on the right side of neck and chin. There was no evidence of any constitutional taint.

Dr. Cameron reported a similar, but more marked case under his care at the Toronto General Hospital at present, the hyper-pigmentation around the spots being very distinct. He advised the local application of liq. epispasticus, and the in ternal administration of cod liver oil, phosphides, especially the phosphide of silver, etc.

Dr. Graham saw a case treated successfully, temporarily, at least, by mustard plaster.

Dr. McPhedran next showed a young woman with a tubercular and bullous eruption, possibly due to the bites of the Cimex Lectularius.

Dr. George Wright read a paper on Rötheln, in which he gave a very full account of the disease, with its treatment. He traced its history from the time it was first described as a form of measles or scarlatina, or a hybrid of both, one hundred or more years ago down to the present time, when Rötheln has been accorded a place among the essential fevers.

Dr. Cameron thought the disease should be called Rubella, as suggested by the American Dermatological Association, and spoke particularly of the character and behaviour of the rash, the pulmonary and other symptoms. He said there had been an outbreak of Rubella in the House of Providence during the past summer, followed by, and continuous with it, another of measles. There were no deaths in the former, but a large number had terminated fatally in the latter.

Dr. Graham said an outbreak of Rubella had

occurred in Bramptom in 1872, and was described in an article in the Canada Lancet, by Dr. Heggie. This was a year before the first outbreak occurred in New York, according to Dr. J. Lewis Smith, as stated in the paper read this evening.

Dr. A. H. Wright said a wide-spread epidemic occurred in Colborne, Ont., during the second year he was in practice. He thought there was great difficulty in diagnosis owing to the varying character of the symptoms.

Dr. Oldright said outbreaks of what was called hybrid measles and scarlet fever, by the leading physicians, occurred in Toronto during 1863 65.

Dr. Temple referred to an outbreak which had occurred in one of the ladies' schools during the recent epidemic, and asked the opinion of the Society on the propriety of closing the school.

Dr. McFarlane said he had had some very severe cases during the recent outbreak, one child having died. In this case the rash came out quickly all over the body; was abundant, bright-colored at first, but became darker in a short time, and the child died from exhaustion in a few hours. Dropsy had followed in a few cases he had seen. He believed it was most likely confounded with scarlet fever.

In answer to Dr. Temple, Dr. Cameron said he thought the school should not be closed but quarantined, as the poison being disseminated in the early stages of the fever would be carried home by the ladies.

Dr. Nevitt agreed with Dr. A. H. Wright as to the great difficulty in making the diagnosis in many cases.

MICHIGAN STATE BOARD OF HEALTH.

(Reported for the CANADA LANCET)

The regular quarterly meeting of this Board was held Oct. 1st, 1882. The President read his annual address, reviewing the work of the Board, and suggesting work for the future in the line of securing the introduction of text-books on hygiene in the schools; greater attention by localities to the pay of health-officers, and some amendments to the public health laws, etc.

The Secretary presented a communication relative to wounds from toy-pistols, describing the pistols and the nature of the cartridges as determined by analysis, also a report of several cases of lockjaw and death following toy-pistol wounds. Dr. Lyster reported in preparation a paper on the present knowledge of typhoid fever, and he was requested to prepare his paper in the form of a document for publication in the Report, and for distribution. In this connection Dr. Baker presented two diagrams, showing for the year 1877-1880, the relations of deaths from that disease to population, from which it appears that the common opinion among physicians, that this disease prevails mostly between the ages of 18 and 35, and that there is little danger after 40, is not sustained by facts. A greater proportion have typhoid fever at the ages between 60 and 80 than at any other age in life.

The subject of compulsory registration of plumbers was referred to Mr. Parker, and Dr. Lyster, for the purpose of bringing it before the Legislature.

The committee on sanitary conventions was authorized to make arrangements for a convention at Muskegon about the last of November, or first week in December.

The Secretary was authorized to purchase a Thomson's Quadrant Electrometer, and by means of it to enter upon the observation of atmospheric electricity.

Mr. Parker presented a proposed bill, making it a criminal offence to communicate a contagious disease, and it was ordered to be published in the Annual Report, for the purpose of bringing it before the Legislature.

In Detroit, it was stated, that it was proposed to erect a "flame-ventilated" small-pox hospital as proposed by Dr. Wight, the Health-officer. Members questioned the practicability of the plan, and it was referred to a committee.

A committee consisting of Mr. Parker and Rev. Mr. Jacokes, was appointed on a plan for the regulation of medical practice. The next regular meeting will be on January 9th, 1883.

Selected Articles.

CLINIC BY DR. S. W. GROSS, PHILA-DELPHIA.

RETENTION OF URINE, ITS CAUSES AND TREAT-MENT.

GENTLEMEN.—This young man comes before us saying that he is suffering with retention of

urine. The first thing to be done when you are called to a case of this nature, or see one in your office, is to ascertain the cause of the retention. If it occurs in an infant you may assume that it is due to an elongated and contracted prepuce; if in an old man, that it is caused by an enlarged prostate gland; if in a young man, like the patient before us, you will usually ascribe it to a recent attack of gonorrhæa, or to a stricture of the urethra, and you can prepare your instruments accordingly. Of course there are exceptions to these rules, but these are generally true.

This man says he has suffered from inability to pass water for the past six weeks, off and on; that is to say, the retention has not been constant, but comes on frequently. He has had several attacks of gonorrhoea. He thinks his difficulty is caused by a stricture, although he has not had his urethra examined; but physicians who were called in to draw off the urine have told him so. He states, however, that they had no difficulty in passing the catheter into his bladder. According to his statement, he is not a drinking man. The present attack came on him after exposure to cold, and he says it was aggravated by excessive sexual intercourse; he always finds after such connection that he has retention of urine. There is some dribbling of urine, and pain is caused by pressure over the pubes, but the bladder is not very greatly distended, the dulness on percussion not extending much above the pubes.

By retention of urine we simply mean inability to evacuate the bladder. With it is usually found pain and tenderness, and, in addition to these symptoms, there is more or less pyriform tumor above the pubes, extending towards the umbilicus.

He passed a little water two hours ago; he has a constant desire to empty his bladder, and there is a little dribbling, which may be termed the incontinence of retention. When called to attend a patient—especially a woman—said to be suffering with incontinence of urine, do not treat the incontinence before examining the bladder; you may find that it is simply too full, and is overflowing.

It is important to remember that in all these cases of retention from stricture of the urethra, the real cause of the retention is not the stricture itselt. The narrowing of the urethra by a strict e is never so tight as to completely obstruct the flow; and, in the majority of cases, the cause of the trouble is swelling of the inflamed mucous membrane just behind the contraction, combined with spasm of the muscular fibres of the urethra, induced by exposure to cold or indulgence in alcoholic drinks. Therefore, in these cases, if you give your patient a hot bath, and a full dose of opium, you may relieve him; it is not always necessary to pass a catheter, for anything that will relieve the spasm will remove the retention. I will try to pass this small, olive-tipped, flexible

bougie. It goes in readily. Now, as I withdraw the instrument, I instruct him to try to pass his water, and you see it flows freely, the spasm being relieved. It is not always necessary to pass a hollow instrument, as you observe. There is nothing more to be done at present, but the young man is recommended not to neglect the stricture. but to return here, in the course of a few days for its treatment. He says that when he gets up in the morning he finds the meatus glued together by a slight discharge. I will order for him two copaiba capsules after each meal; each contains five grains of copaiba and five of cubebs with magnesia and carminatives so as to prevent disagreement with the stomach. He shall also use as an injection, several times daily—

R—Liq. plumbi subacetatis, f 3 j Aquæ, f $\overline{3}$ x.--M.

CARIES OF THE WRIST, FOLLOWING SYNOVITIS.

This man is 65 years of age; a weaver by occupation. He says that while lifting a heavy stone, about nine months ago, he sprained his wrist, and he has not been able to use it since, but it has remained stiff, painful and swollen. The pain has lately increased, requiring large doses of opium to give him rest at night. There is no history of syphilitic disease, or of any strumous trouble. There is no constitutional vice, therefore, to account for the outbreak; but, as he has just stated, it is the result of an injury received nine months ago.

He says that he thinks he twisted his wrist; it became swollen at once, but there was no marked discoloration at the time, as far as he can recall. The pain is getting worse, and sometimes the arm jerks and wakes him up from sleep. You will see, upon comparing the right arm with the left, that there is a marked distortion of the right wrist; it looks as if there might have been a subluxation of the joint, though, of course, there is nothing of this description. When I take hold of the forearm and hand, and press the bones together, it increases the pain; but when I make extension and counter extension the pain is at once relieved. one point on the outside of the joint there is an opening; he says that about four weeks ago it was so swollen and red that a physician lanced it, and it discharged freely. This incision is still open, and upon inserting a probe I find it comes immediately in contact with dead bones; I feel the roughened surface of the trapezium, and of the first metacarpal bone, with which the former articulates. There is a good deal of thickening of the joint, and, as you see, some suffering upon the introduction of the probe.

We have, then, a case before us of caries of the wrist-joint; or, at all events, of the trapezium, and probably of some other bones of the contiguous row. This commenced, probably as a synovitis I believe that the bone was not injured originally, the sheet-anchor of the treatment.

but becoming involved in the surrounding inflammation, the cartilage has been destroyed, and the bone itself carious. When I pressed the bones together you saw the man wince. On the contrary, when I made extension, so as to keep their inflamed surfaces separate, he told you that the pain was Please remember this. relieved. As regards treatment, whether it will come to the question of resection of the joint or not, I am unable to say at the present moment; but as suppuration was only apparent a month ago, it shows that the pus is of recent formation, and that active caries is still going on. In this state of affairs operative measures for relief of the caries would be ill-advised. We must apply remedies for the relief of the local inflammation, such as a strong solution of muriate of ammonia, or lead water. The application of a splint and extension are also necessary. aware that in all active joint-disease, whether of the knee, the hip, or vertebræ, the first objects of treatment are to keep the joint at rest and to apply extension and counter-extension.

I feared that there was destruction of the cartilage here, and that the joint was inflamed, before introducing the probe, because he spoke of the painful, spasmodic jerking of the limb at night; the inflammation of the joint transmits the sensation of pain to the spinal cord, where it is transformed into a motor impulse, causing a spasmodic contraction of the muscles around the joint, bringing the inflamed surfaces violently in contact, and producing so much pain as to wake the patient from his sleep.

The same general treatment is required as in Pott's disease of the spine, or inflammation of the knee or hip; the principle is identical; you need only have a modification of the apparatus.

In order to accomplish the desired end, I will have the fore-arm shaved, and I will apply two pieces of adhesive plaster, three inches wide, front and back, which shall extend from above the wrist to several inches beyond the fingers. I will then apply a straight splint, containing a mortise opening, and bearing at its extremity an iron hook, to which the ends of the strip are to be fastened, after sufficient extension has been made; the fore-arm being placed upon the splint, which is held in place by adhesive strips, elastic extension will be kept up constantly, with great relief to the patient. will rest better, his appetite will return, and his general health improve, soon after the apparatus is applied It does not interfere with any local treatment, or the use of the lotions already referred to. No internal medications will be needed. In joint disease the patient runs down, not so much from the cachexia or long continued suppuration, as from the constant suffering and loss of sleep, and as soon as you relieve the pain the patient picks In joint disease, rest, with relief from pain, is

SARCOMA OF THE ILIUM.

When this man lies upon his face you will notice a very great difference in the appearance of the buttocks. The left buttock projects as a hemispherical tumor, there is obliteration of the gluteofemoral crease, and the internatal line inclines to the affected side. I find that the local temperature is elevated two or three degrees, although the precise increase can only be determined with a surface thermometer. The tumor is elastic, and apparently fluctuating; but the integument is not discolored, nor are the subcutaneous veins enlarged and prominent.

Such a swelling, with elevation of temperature and fluctuation might be an acute abscess, and if there was no evident increase of heat, it might be a strumous abscess or what has been called a cold abscess, which often occurs in this location. Why may this not be a cyst? A cyst possesse, fluctuation and swelling, but no heat; at least I never Therefore the very presence of saw such a cyst. heat suffices to eliminate a cyst from the diagnosis. The elements of the age of the patient and the duration of the tumor must not be left out of our consideration. The man is 47 years of age; he only noticed the tumefaction twelve months ago; he says it began with a pain in the hip and back, and he thought he had rheumatism; he subsequently found that the part was swollen. There was no

injury, as far as he knows.

We have here a swelling which commenced without an assignable cause, and with pain of a rheumatoid character; it was a dull, heavy pain. Is it a tumor? I trace the outline of the limb; I find the upper border of the great trochanter, and I can also trace its posterior surface; hence I infer that we are not dealing with a growth from this process of bone. I can also trace the outline of the tuberosity of the ischium, so that it cannot be a tumor growing from this bone; but I cannot follow the innominate bone, and conclude that it possibly involves the ilium. We could ascertain the nature of its contents with an exploring needle, but we know that it is not an acute abscess, from the time required for its developement; it is a tumor, and from its comparatively rapid growth, I am safe in assuming that it is a sarcoma, without the use of the exploring needle. He tells us, however, that a needle was introduced by a physician a few days ago, and that nothing came out but a This is a sarcoma, a most malignant little blood. tumor of the connective tissue series. Its exceedingly rapid growth, attaining this large size in only twelve months declares its nature. We might have a chondroma, or a bony tumor in this situation, but they would be of much slower growth and of firmer consistence. The pains that he refers to, shooting down his legs, are probably caused by

with the distribution of which the description agrees.

From the symptoms, I regard this as an example of small-celled sarcoma. Nothing can be done in the way of surgical measures; but we may possibly retard the rate of growth, and prolong his life, by applications of sugar of lead.

ADENOMA OF THYROID GLAND OR GOITRE.

This woman presents herself with a tumor in the median line of the neck, which she first noticed when she was sixteen years of age; as she is now thirty-seven, it has existed nearly twenty-two years. For the last few months, however, she has had increasing difficulty in swallowing, and she says that last week it became almost impossible to get anything down except fluids. She has no difficulty with her voice whatever, only with deglutition. There is a slight cough. You observe that when the woman swallows, the tumor rises and falls; this shows that it is attached to the thyroid gland, the thyroid gland itself, as you know, being attached to the trachea, so that it moves when the larynx rises in deglutition. This tumor extends, on the one hand, as far down as the notch of the sternum, between the clavicles; and, on the other, as high as the pomum Adami, or the most prominent portion of the thyroid cartilage; on each side it extends under the border of the sterno-cleido-mastoid muscle. The growth is rather movable, prominent, dense, but not uniformly so; in some places it appears to be soft, as if undergoing degeneration.

We have here an adenoma of the thyroid gland, called by the Germans "struma," by others a goitre. Indeed, all goitres, in their beginning, are adenomata. Goitre is not very common in this country; it is more so in the mountainous regions of Europe. As we see it, goitre is not a very important affection; it occasionally produces difficulty in swallowing, as in this patient. There is no pain, and no evidence of pressure on the pneumogastric nerve.

There are several things which might be done for this disease. Sorbefacient remedies are often serviceable. A very common prescription with me is the following:—

Unguent. hydrarg. biniodid., Camphoræ, Cosmoline,

I direct the patient, each morning, to take a piece the size of a marrow fat pea, and to stand so that the direct (rays of the sun may fall upon the goitre while the ointment is rubbed in. The application may be repeated at night. I will also give her five drops of Lugol's solution, to be taken largely diluted, after each meal. You might order in place of this, muriate of ammonia; in twentygrain doses, three or four times in the twenty-four hours, and by gradually increasing the dose, we the pressure of the growth upon the sciatic nerve, might confidently look for some decrease in the

size of the growth. Under these remedies, we frequently find that the tumor almost entirely disap-

We might treat this case by parenchymatous injections; iodine in various forms, or ergotine, or Fowler's solution may be thrown into the tumor; but I do not think any great benefit would result. These interstitial injections have no special advantage to compensate for the danger of the occurrence of inflammation, necrosis, and abscess, which may endanger the life of your patient. There is also the operation of thyrectomy, which has been practiced for the last twenty-five years, but more particularly within the last ten years, with very fair Taking into consideration the difficulty of the operation, the neighborhood of important vessels and nerves, and the danger of diffused inflammation of the soft tissues of the neck, it is remarkable that the operation is so successful, the mortality being about twelve per cent.

This woman will use the ointment and Lugol's solution, as directed, and if the difficulty in deglutition increases so that the obstruction is permanent, she will return to have the gland extirpated. As good surgeons, you will always try the simple measures first, before resorting to harsh ones.

Let her report in three weeks.

SYPHILOMA OF THE STERNUM: CONGENITAL SYPHILIS.

This little child, eight years of age, is brought here by her mother, on account of the swelling over the upper bone of the sternum; she also has a skin eruption upon her lower extremities and other portions of her body. I will merely show it to you, as the mother refuses to allow me to give an anæsthetic, and the child is too noisy to permit any extended examination. It forms a fluctuating swelling of considerable size, and the skin over it is discolored. It is very evident that this is simply a broken down gumma over the sternum. case is one of congenital syphilis, and is under appropriate treatment.

SEBACEOUS CYST OF THE SCALP.

This man, who has a prominent swelling upon his scalp, tells me that his mother had a similar development. 1 asked him the question incidentally, because I had in mind the case of a man suffering with mammary cancer upon whom I operated at this clinic, whose scalp was covered with these excresences, and his daughter who came with him also had a number of them. Let me say in this connection that many of the surgeons mention as one of the points of difference between a malignant and a benign growth that only the former is inherited. They seem to overlook that this also occurs with innocent tumors, even with the simplest of all, the sebaceous cyst.

This, as you see, forms a roundish tumor beneath the scalp, feeling soft to the finger; it is

caused by occlusion of the orifice of a sebaceous follicle, and the retention of its contents. A sebaceous gland may have its duct terminating in a hair follicle, or it may open independently upon the surface of the skin. In either case the orifica may be closed by the introduction of a foreign body, or by inflammation; the cyst thus becomes dis tended, and its wall thickened, the epithelial cells keep on undergoing fatty degeneration and accumulating, and the tumor continues growing until it gets to be the size of a small apple, very rarely larger. They are most common on the scalp, face, and lobule of the ear; but may occur in other parts of the body, wherever sebaceous glands exist. They usually contain, a soft, pultaceous, putty-like mass, but in some the contents are fluid, and fluctuate upon pressure, and the sac is found to contain an oily fluid, the epithelial cells having undergone advanced fatty changes. Sometimes cretefaction occurs, and the cyst wall becomes calcified. These growths are gregarious, and are sometimes very numerous. They only give rise to annoyance by their presence; they are not painful. Sometimes, as when they are of long standing, they occasion, by constant pressure, absorption of the outer table of the skull immediately beneath them.

The proper treatment is complete enucleation, without leaving behind a particle of the cyst-wall, for the smallest fragment may lead to a new growth. In the most savorable cases, where the cyst is comparatively solid, we may make an incision, merely through the skin over the tumor, and enucleate it, like a filbert from its hull; even when it is more or less adherent it may often thus be removed without opening the sac. Some surgeons prefer at once transfixing the tumor with the bistoury, laying it open and discharging its contents, and tearing the cyst-wall out with the forceps. I prefer the former method when it is practicable. By a straight incision over the tumor, you see that its shining wall protrudes through the opening, and the entire cyst now slips out of its bed. I have not removed any of the skin, although it appears redundant, because it will soon shrink again in healing. One of the first principles of surgery is to clean the wound in order to obtain primary union. If I should close this immediately the blood would accumulate in the interior and cause suppuration. I will, therefore, let the patient wait until bleeding has ceased, and then bring the edges together with two points of the interrupted suture. The bleeding can be stopped by hot water applications, if it continues too long.

As regards sutures in the scalp, you will find it stated in the books that they may cause inflammation or erysipelas. Nothing can be further from the truth. You may apply them, whether of silk, silver, or other material, with as much freedom as covered with skin partially deprived of hair. It is in other parts of the body. The inflammation is the result of the operation or of the wound, and is not caused by the sutures, any more than by tying together locks of the hair; so you need never be afraid to introduce any kind of sutures into the

These sebaceous cysts may break down, and discharge by suppuration. Granulations will then spring up from the bottom, and will give rise to a very ugly appearance, causing them to resemble a malignant tumor. You will remember this possibllity in making a diagnosis.

TUBERCULOSIS OF THE CERVICAL AND OTHER GLANDS.

Here is one of those cases that I had before you at the last clinic, of trouble in the lymphatic glands of the neck. The neck is very much swollen, and there are openings in several places | MALTINE IN NERVOUS DISEASES, ETC. in each side. Some bloody discharge is escaping from one, which extends deep under the fasciæ behind the jaw. When I press this swelling, a little pus exudes from the sinuses. He says that this scar on the left side was caused by an operation performed at this clinic. About a year ago my colleague, Dr. Levis, cut down over the sternocleido-mastoid muscle and removed a mass of glands; but you see here another large mass under side have simply been lanced.

lymphatic glands. One of these glands first became diseased, and the infection has spread to the others, and they have undergone cheesy degeneration, a very common thing in tubercular processes, whether of the lungs or elsewhere. He tells me that the glands are also enlarged in the arm pits, and I find a large mass under the left pectoral muscle. to what we sometimes find in sarcoma; it is really a malignant infection of the glands. If at the beginning I could have got at the first gland and removed it, I would have succeeded in preventing the infection of the other glands; for that attack at least, for tubercle is apt to return.

Very much has appeared in the medical journals, of late, with regard to the bacilli of tubercle. They are small organisms which may be found with the microscope, with the power of about five hundred diameters, in sections taken from the lung and tuberculous glands. This micro organism is said to be the cause of tuberculosis originally, and the means by which it extends to other parts of the Klebs, in 1868, first called attention to it. but his observations were lost sight of, until they the bacteria which are found in suppurating wounds, and in septicæmia, I believe that the bacilli of tubercle do not initiate the trouble; they matter. Here we have an infectious disease of the nutritive elements in a preparation not unpalatable,

glands. Either through the opening made in the original operation, or through the subsequent openings, the bacilli entered the wounds from the external air, subsequently multiplied in, and migrated into other glands, carrying infection with

We will not attempt any specific treatment, whatever, in this case, but simply tell the man to live on good diet, to take milk punch, to exercise in fresh air, and attend to his general surroundings; we may also give him a tonic. In this way we endeavor to build him up, and render him capable of resisting the spread of the disease.—Col. and Clin. Record.

BY J. K. BAUDUY, M D., ST. LOUIS, MO.,

Professor of Nervous Diseases and Clinical Medicine, Missouri Medical College.

My very successful experience with maltine makes me feel it a duty to the profession to point out some of the principal features of merit this very valuable preparation possesses. Prof. Ogden the ear as large as an orange. These on the right | Doremus, of New York, claims that maltine "is nutritive to every tissue of the body, from bone to We have an example here of tubercle of the brain." The opinion of this very distinguished chemical observer seems well based in fact, when we consider the composition of maltine, containing, as it does, in a most concentrated form, the most valuable and nutritive constituents of malted wheat, oats and barley. It therefore contains three most nutritive and digestive agents, rich as they are in phosphates, diastase and albuminoids. This shows that the disease is general; it is similar | Hence at a glance, it is apparent that for constructive metamorphosis of the brain and nervous system at large, this preparation must prove most efficacious. The large proportion of brain and bone producing food it contains, therefore, makes it of incalculable benefit in many forms of wasting and asthenic disease. The large proportion of diastase and other albuminoids present in its composition, give it both digestive and nutritive value. Its digestive properties, in fact, enhance its nutritive or tissue forming capacity.

The nutritive constituents in these cereals vary respectively. The well ascertained fact that oats and wheat are preponderate in nitrogenized principles, is a substantial advantage possessed by a preparation of this character, and naturally very greatly elevates it in value over oleaginous articles were recently revived by Koch and others. Like rich in the hydrocarbons exclusively. Therapeutically, maltine thus has a much larger range as an analeptic measure, and supplies a want long experienced by the profession in the treatment of wastmerely act as carriers of the infection, just as the ing and neurasthenic maladies. The large amount white blood cell carries it. This is the whole of the phosphates, albuminoid and other valuable

and which keeps perfectly in all climates, is an duction of dyscrasia, that the latter remedy sooner is a practice fraught with future dangers to the spoonful. patient, for which the medical practitioner is, in a sive practical experience we have had of its value, we would be at an infinite loss to replace it in our daily practice now that our confidence in its real a few observations upon maltine considered theoparticularly specialize some of its advantages from a practical and clinical standpoint, illustrative of agent so rich in diastase, and very important nu- assimilation, and rapidly increasing bodily weight. tritive elements. At a glance it will be observed more particularly endeavor to individualize some has attained its greatest usefulness in our hands.

desirable to possess some agent to give in combin-

advance in nutritive preparations not too highly to or later superinduces, when its administration is be appreciated by the medical profession. Then, long continued, as it must needs be, in the treatagain, as Prof. Attfield observes, another advan- ment of that implacable affection. I have found tage of no mean value is, that it "belongs to the maltine most useful in this connection, especially non-alcoholic class, and is far richer, not only in when it is given with iron and quinine or the phos the directly nutritious materials, but in the farina phates, or some other of the various tonics with digesting diastase. In comparison with the alco- which the preparations of maltine are intimately holic malt extracts, maltine is about ten times as united. It has the effect of greatly obviating the valuable as a flesh former; from five to ten times unpleasantly depressing effects of the bromide as valuable as a heat producer; and at least five salts. In all the forms of dyspepsia, especially in times as valuable as a starch digesting agent." the dyspeptic complication of neurasthenic diseases With such chemical recommendations we can, which are so common, constituting a vicious circle, therefore, no longer doubt the genuine merits of one morbid condition reacting upon and aggramaltine. It occurs here to us to add that its non-vating the other, maltine is invaluable, especially alcoholic properties give it a signal advantage in when administered in combination with pepsin chronic conditions of debility, as the prescribing and pancreatine—which latter preparation contains of alcoholic preparations under such circumstances six grains of pepsin and pancreatine to the table-

In chorea, hysteria, and many allied neurotic moral point of view, directly amenable to charges conditions, where cerebro-spinal anæmia is one of of criminal carelessness, as our experience fully the principal underlying pathological conditions, attests. In a word, in all diseases of general debi- I know of no remedy which, as an auxiliary meiity, wasting or atrophic affections, and in nearly thod of relief, I consider more urgently indicated all varieties of indigestion, it is a therapeutic aux- when combined with the classical remedies which iliary, the most valuable we have as yet encounare resorted to in these diseases. As a nutritive tered, and with which we conscientiously say we tonic I use it exclusively in the place of cod liver do not tire, being daily more and more convinced oil, and alone or in emulsion with the latter, I of its advantages. With the long and very exten- deem it a most important and useful therapeutic agent in pulmonary affections, and, as I have said before, in neuralgia, epileptiform complications, many varieties of paralysis, chronic and numerous merits has been so fully established. Such being other neurotic affections, I have found it a most important adjunct when combined with the standretically in connection with its composition or ard remedies usually administered in such cases. most beneficial constituents, we will now more In many perversions of nutrition, such as the atonic and nervous varieties of dyspepsia, maltine has a most happy effect, correcting functional gasthe efficacious results attained by employing an tric disturbance, improving digestion, promoting

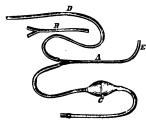
In neuralgia, when "the hungry nerve cries out that the field for this preparation is in cachetic for food," there is no analeptic preparation that and diathetic conditions, all perversions of nutri- equals it, especially when administered with phostion, difficult assimilation, disordered digestion, in phates or hypophosphites. Cod liver oil is hardly which individual or all the gastric and intestinal comparable, because there are so few stomachs functions are in abeyance, gastric and intestinal that will tolerate the latter remedy for a great lesions, pulmonary affections, diseases of debility, length of time, and at all seasons. The combinageneral prostration, wasting maladies and all detion of maltine with peptones is highly desirable in pressed or neurasthenic conditions of the nervous this affection, and is a very useful preparation, system. In a word, in the treatment of nervous which being highly nitrogenized and rich in albudiseases, maltine is one of the most valuable the minoids, cannot fail to be of service when adminrapeutic agents at our command. Such being the istered in conjunction with quinine, iron, the immense scope for its usefulness, we will now arsenical preparations, and other remedies which constitute the armamentarium of the physician in of the more special morbid conditions in which it neuralgic diseases. In grave and hopeless cases of organic nervous lesions, maltine is useful by In the treatment of epilepsy it has always been aiding nutrition and promoting the functions of digestion and assimilation which are so frequently ation with the bromides, in order to obviate the perverted. In such cases it certainly serves to very depressing effects and tendency to the pro- prolong life. Such are some of the more important

uses of this remedy which I have cursorily reviewed. Some I have, doubtless, overlooked, and many not analyzed in a sufficiently exhaustive manner.

One merit possessed by maltine is, to my mind, one of the greatest claims corroborative of its superiority and advantages over nearly all other analeptics, namely: that when administered alone, as I have not seldom witnessed, it will exercise in not a few instances the most happy and beneficial There are very few cases of chronic nervons diseases, or conditions of depression in other affections, not in any way allied to the neurotic group, in which I do not prescribe maltine, and xpect to reach results no longer a source of astoneshment to me, but which are daily witnessed in 1my practice from its administration.—St. Louis Med. and Surg. Fournal.

CYSTITIS-TREATMENT BY WASHING OUT THE BLADDER.

A. Male double current silver catheter with flanges for attaching rubber tubing. B. Female double current silver catheter without attachments. C. Household syringe attached to catheter with rubber tubing. D. Rubber tubing attached to the catheter for the purpose of conveying the fluid to a vessel at the bed-side of the patient, preventing soiling of the bed.



The treatment of diseases of the bladder has heretofore been very difficult on account of the crude means of applying remedies to the diseased organ. By the aid of a suitable instrument diseases of the mucous membrane of the bladder are as amenable to treatment as if located externally. The bladder must be kept free from decomposed urine, in order to effect a cure.

A continuous current of pure medicated water can be carried through the bladder, and the organ kept free from mucus, gravel, blood-clots, etc. There are bacteria in all decomposed urine which keep up constant irritation of the mucous membrane. Carbolized warm water passed through The instruments herethe bladder destroys them. tofore used for washing out the bladder have been very poorly constructed, and I have been very much annoyed with their use, hence the invention of this instrument.

1882, says, "The local treatment of cystitis is the most important. As regards the treatment of the urine, it must be borne in mind that the ammonium in the urine keeps the bladder in a constant state of irritation. The first thing to be done, therefore, is to wash out the bladder. The best way, perhaps, of doing this is to procure a gumelastic bag holding about four ounces, and to have a basin of water at 98° F., ready. Then after drawing the urine with a flexible catheter, whose end is smooth, allow the catheter to remain in situ, and the bladder may be washed out by simply connecting the mouth of the bag with the catheter. The warm water thus injected should be retained as long as possible, and then drawn off, and the operation repeated." With the use of the above instrument the patient can lie in bed and have any quantity of pure or medicated water passed through the bladder without removing the catheter, or distending the same in the least, but if desired to distend the bladder, compress the delivery tube with the thumb and finger, and continue to force water into the bladder until a sufficient quantity has been thrown in, then remove the pressure and let it pass out.

Some of our eminent surgeons have advised the operation of lithotomy for the cure of cystitis. The incision is kept open in order that the urine may pass off as soon as it is secreted by the kidneys, so that it will not remain in the bladder and keep up irritation of the organ. Such eminent men as Emmet, Parvin and others, have operated upon females and kept the incision open for twelve months in order to give the bladder rest, and nature a chance to repair the damaged organ. My mode of treating irritation of the mucous membrane of the bladder, from whatever cause produced, is to keep the bladder washed out thoroughly-if necessary keep a stream of water constantly running through the bladder, and not allow the urine to remain in the organ long enough to become decomposed. I will give a few cases, treated in this way, for illustration.

Mrs. M-, 39 years of age, the mother of nine children, the youngest five years old. She stated to me that she had been suffering intensely with her bladder for nearly four years. She has passed a great number of small calculi from the size of a pea to mere sand. Her suffering has been increasing, and calls to micturate have become more frequent, and painful, at the present time nearly every fifteen minutes. On examination of her urine I found it very scanty, high colored, and containing clots of blood, and a quantity of mucus. It also contained phosphates and bacteria in abundance. I washed out the bladder with warm water acidulated with nitric acid every day, and the sand came away in large quantities at each washing. The sand finally ceased passing and Prof. S. D. Gross, in the Med. Gazette for May, the patient improved in flesh and strength rapidly, but still the urine remained ammoniacal, and con- next case, though very similar, recovered, the spray The use of carbolized warm tained bacteria. water soon removed them, and the patient was entirely cured. Twelve months have elapsed since and the patient is in good health.

Mr. B.—, 40 years of age, stout and healthy, has had gonorrhœa and was under a surgeon's care for nine months for stricture of the urethra. The mode of treatment was dilatation, but he did not improve under that treatment and requested me to examine his case. I examined his urine under the microscope and found bacteria in abundance, and his urine ammoniacal. I washed out his bladder twice with carbolized water, which entirely relieved him.

Mr. H-, twenty-three years of age, single, had gonorrhœa two years ago. Says he has gleet and "the doctors can't cure him." He has been under treatment from physicians of his place for over a year, and is no better. I examined his urine and found it ammoniacal, and it contained mucus, blood, pus and bacteria. I washed out his bladder with carbolized warm water, and a quantity of mucus, blood and pus came away. I continued the stream of water until it came away as clear as when it entered the bladder. Three weeks treatment with washing out the bladder and a slight diuretic relieved him.

My friend, Dr. J. W. Pritchett, corresponding Secretary of the Kentucky State Medical Society, and ex-President of the McDowell Medical Society, has treated a number of cases of irritable bladder successfully with this instrument, that had resisted all other means employed.—Dr. Ross, in Am. Med. Weekly.

THOMAS KEITH ON OVARIOTOMY—It is never too late to notice the words of Thomas Keith on this subject. Especially are they of inrife in certain journals as to whether he has has abandoned the use of antiseptics in ovariotomies or not. This pamphlet contains his latest utterances, and they may be summarized as follows. During fourteen years prior to the use of antiseptics, the mortality in two hundred and thirty ovariotomies was nearly one in seven. In the year before the spray was used, in twenty-one cases, but one died. Of the entire number, only two had a temperature of 103°. Of the first eight | fatal case was due to carbolic poisoning. cases after using the spray, there were two deaths; then eighty successful cases. The spray solutions were weak. Then a five per cent. solution was used. Immediately it was noted that the temperature often rose above 103°, even to 107°. Finally he came to the conclusion that this rise was due to absorption of carbolic acid. Whilst cases of movable liver, all pertaining to the femiusing the spray, he had not drained as often as nine sex, and so clearly described that, notwith-

and drainage having been both used. Finally, four cases had hæmorrhage from the kidney; two of them died from pure carbolic poisoning. He was himself repeatedly ill from effects of poisoning, even to hæmorrhage from kidneys. So, after two years' faithful trial, he gave up the spray. He doubts if it is or any use whatever in ovariotomy. Since, he has had twenty-six cases without a death, without a temperature much above 100°. His present practice is to use sponges, usually disinfected by a one in twenty solution of carbolic acid, often only put in hot water. The ligatures are of silk for the pedicle, and deep sutures of horse-hair for the superficial. The wound is carefully closed; is not looked at for a week, and then is generally healed. It is covered with carbolized gauze softened with glycerin, a layer of cottonwool, a flannel bandage. Where there were extensive adhesions, and where the abdomen cannot well be cleansed, he drains. If there is not free drainage, he introduces a syringe through tube, and sucks out. Drainage tube, in general, removed in forty-eight hours. Since substitution of ether for chloroform, he has had scarcely any prolonged vomiting. The patient is in bed for a fortnight, sitting up in a week or ten days. The incision should be as small as possible, always, however, long enough to admit the hand. As to the time for operating, if a patient has a tumor, "if it is to come out, better have it out without loss of time." He taps a great deal; likes it. Only danger is from hæmorrhage, and this is lessened by using a small needle. Exclusive of cysts of broad ligament, he has tapped perhaps a dozen small cysts. and cured by tapping. Adhesions come from imperfect tapping. He makes no injections into cysts. Generally cauterizes the pedicle, though of late has been using silk ligatures a little. For the purpose of looking into the abdomen to see terest now. Since of late, discussion has been if all is clean, he uses a reflector, and finds it in-

> The question of removing fibroids is in same condition ovariotomy was twenty years ago. The rapidly growing ones in young women should be removed. Fibrous cysts should be taken out as soon as possible. Fibroids growing by pedicle from fundus he never touches, because they don't Internally ergot is of service. Has operated nine times, with eight recoveries. The one

> As for extirpation of the uterus for malignant disease, he has had no experience. You rarely see them in time, and if you do operate, the disease would return.—American Practitioner.

MOVABLE LIVER .- Science has recorded ten before. Lost a case from acute septicæmia. The standing the absence of anatomical verification,

BEEF PEPTONOIDS.

A Concentrated Powdered Extract of Beef, Partially Digested and Combined with an equal portion of Gluten.

We have pleasure in presenting, for the consideration of the Medical Profession, "Beef Peptonoids." We consider this product the most valuable that ever emanated from our Laboratory, and we feel confident it will be welcomed by the Profession in all parts of the world.

Beef Peptonoids contains only the nutritious portions of the beef. It contains no water, and no inert matter of any kind. We combine the dry Extract of Beef with an equal portion of Gluten to prevent a tendency to deliquescence, and in order to present the preparation in a powdered and portable form. It is well known that Gluten is the most nutritious substance found in the Vegetable Kingdom, and in nutritive elements is closely allied to Beef.

Four ounces of Beef Peptonoids represents as much nutritive and stimulating properties as forty-eight ounces of the best lean Beef.

Four ounces of Beef Peptonoids contains more nutritive elements than ten pounds of any extract made by Liebig's formula, and from four to six times more Albuminoids and Fibrinoids than any Beef Extract ever offered to the Medical Profession.

Our machinery and process for the production of Beef Peptonoids are perfectly adapted to the elimination of all inert portions of the Beef, and the retention of all the nutritive constituents.

Beef Peptonoids is much less expensive than any other preparation in the market, as it contains neither water nor inert matter.

The favor that **Beef Peptonoids** received at the hands of DRS. AGNEW, HAMILTON, BLISS, REYBURN, WOODWARD, BARNES, etc., the corps of eminent physicians, who employed the preparation with so much advantage in the treatment of the late PRESIDENT GARFIELD, proves conclusively its great value, not only as a food to be taken by the mouth, but also how important an agent it has been found in feeding by the Rectum.

Please refer to the very able article of Dr. D. W. BLISS, in New York *Medical Record*, July, 15th, 1882, in which he so frequently refers to BEEF PEPTONOIDS, having been used to so great an advantage not only in the case of the late PRESIDENT GARFIELD, but many others as well.

Great care is exercised in selecting the Beeves, and none except the most healthy and suitable are employed in making our Beef Peptonoids.

The use of Beef Peptonoids is indicated as follows:

Convalescence from all diseases, Fevers, Pneumonia, Weak Digestion, Diarrhœa, Dysentery, Phthisis, Cholera Infantum, Marasmus Sea Sickness, Excessive use of Alcoholic Stimulants, and in debility resulting from any cause, also per Rectum in all cases where the stomach cannot retain food, and the administration of food per orem is impracticable. Also a valuable adjunct in voyages and camp life.

We will be pleased to have the Profession everywhere test our assertions regarding this preparation, and for that purpose we will be happy to mail a sample to any regular practitioner desiring it; also circulars fully explanatory.


REED & CARNRICK,

Canada Branch:

182 Fulton St., NEW YORK.

H. P. CISBORNE,

10 Colborne St., TORONTO.



FORMULA.

EACH FLUID DRACHM CONTAINS

5½ grains free Phosphoric Acid (PO_b). 3 grains Phosphate of Lime (3CaO PO_b) ½ grain Phosphate of Magnes. (3MgO l'O_b) 1-6 grain Phosphate of Iron (Fe₂ O₃ PO_b) ½ grain Phosphate of Potash (3KO, PO_b)

Total amount of Phosphoric Acid in one fluid drachm, free and combined, 7 grains.

It contains no pyrophosphate. or metaphosphate of any base whatever.

For Dyspepsia, Mental and Physical Exhaustion, Nervousness, Diminished Vitality, Urinary Difficulties, Etc.

HORSFORD'S ACID PHOSPHATE,

Prepared according to the directions of Prof. E. N. HORSFORD, Cambridge, Mass.

There seems to be no difference of opinion, in high medical authority, of the value of phosphoric acid and no preparation has ever been offered to the public which seems to so happily meet the general wan as this.

It is not nauseous, but agreeable to the taste.

No danger can attend its use.

Its action will harmonize with such stimulants as are necessary to take.

It makes a delicious drink with water and sugar only.

W. A. HAMMOND, M.D., late Surgeon-General U.S.

Army, said that under the use of arsenic and Horsford's Paration on which Acid Phosphate, a young lady rescued her reason who had been rendered insane by a dream.

DR. M. H. HENRY, of New York, says: "Horsford's Acid Phosphate possesses claims as a beverage beyond anything I know of in the form of Medicine, and in nervous diseases I know of no preparation equal to it."

DR. REUBEN A. VANCE, of New York, "The preparation on which I place the most reliance is Horsford's Acid Phosphate."

The late WINSLOW LEWIS, M.D., of Boston, said: "Having in my own person experienced those ills for which the Acid Phosphate is prescribed, I have found great relief and alleviation by its use, most cheerfully attest my appreciation of its excellence."

PRICES REASONABLE.

Pamphlet giving further particulars mailed free on application to Manufacturers.

Physicians desiring to test it will be furnished a bottle free of expense, except express charges, if they mention
THE CANADA LANCET.

-Manufactured by the-

Rumford Chemical Works, Providence, R.I.

SEND FOR DESCRIPTIVE CIRCULARS.



SELECT MEDICAL OPINIONS. Sir Henry Marsii, Bart., M.D., T.C.D., | Sir. G. Duncan Gibb, Bart., M.D., LL.D.,

Physician in Ordinary to the Queen in Ireland.

"I have frequently prescribed DR. DE JONGH'S Light-Brown Cod Liver Oil. I consider it to be a very pure Oil, not likely to create disgust, and a therapeutic agent of great

Dr. JONATHAN PEREIRA, F.R.S.,

Author of "The Elements of Materia Medica and Therapeutics."

"It was fitting that the author of the best analysis and investigations into the properties of Cod Liver Oil should himself be the purveyor of this important medicine. know that no one can be better, and few so well, acquainted with the physical and chemical properties of this medicine as yourself, whom I regard as the highest authority on the subject. The Oil is of the very finest quality, whether considered with reference to its colour, flavour, or chemical properties; and I am satisfied that for medicinal purposes no finer Oil can be procured.'

DR. EDWARD SMITH, F.R.S.,

Medical Officer to the Poor-Law Board of Great Britain.

"We think it a great advantage that there is one kind of Cod Liver Oil which is universally ad nitted to be genuinethe Light-Brown Oil supplied by Dr. DE JONGH. It has long been our practice, when prescribing the Oil, to recommend this kind, since, amidst so much variety and uncertainty, we have confidence in its genuineness."

DR. BABLOW,

Senior Ph s'cian in Guy's Hospital.

"I have frequently recommended persons consulting me to make use of Dr. DE JONGH'S Cod Liver Oil. I have been well satisfied with its effects, and believe it to be a very pure Oil, well fitted for those cases in which the use of that substance is indicated.

DR. PROSSER JAMES,

Lecturer on Materia Medica and Therapeutics at the London Hospital.

"I have always recognized your treatise on Cod Liver Oil as the best on the subject, and adopted its concusion as to the superiority of the Light-Brown over the Pale Oil. I have the less hesitation in expressing myself in this sense, since I am only endorsing the opinion sent to you more than twenty years ago by Dr. Pereira, my illustrious predecessor in the chair of Materia Medica at the London

Physician and Lecturer on Forensic Medicine, Westminster Hospital.

"The experience of many years has abundantly proved the truth of every word said in favor of Dr. DE JONGH'S Light-Brown Cod Liver Oil by many of our first Physicians and Chemists, thus stamping him as a high authority and an able Chemist whose investigations have remained unquestioned.

Dr. LETHEBY,

Medical Officer of Health and Chief Analyst to the

City of London.
"In all cases I have found Dr. DE JONGH'S Light-Brown Cod Liver Oil possessing the same set of properties, among which the presence of choleic compounds, and of iodine in a state of organic combination, are the most remarkable. It is, I believe, universally acknowledged that this Oil has great therapeutic power; and, from my investigations, I have no doubt of its being a pure and unadulterated article."

Dr. LANKESTER, F.R.S.,

Late Lecturer on Medicine at St. George's Medical School. "I consider that the purity and genuineness of this Oil are secured in its preparation by the personal attention of so good a Chemist and intelligent a Physician as Dr. DE JONGH. He has also written the best Medical Treatise on the Oil, with which I am acquainted. Hence I deem the Cod Liver Oil sold under his guarantee to be preferable to any other kind as regards genuineness and medicinal efficacy."

Dr. BANKS,

King's Professor of the Practice of Physic at the University of Dublin.

"I have in the course of my practice extensively employed Dr. DE JONGH'S Light-Brown Cod Liver Oil, and I have no hesitation in stating that I consider it the best of all the specimens of Oil which have ever come under my notice. The fact that so able and accurate an observer as Dr. DE JONGII subjecting the Oil to careful analysis previous to its exposure for sale, is a sufficient guarantee of its purity and excellence.

Dr. EDGAR SHEPPARD,

Professor of Psychological Medicine, King's College, London.
"Dr. Sheppard has made extensive use of Dr. DE Jongh's Light-Brown Cod Liver Oil, and has great pleasure in testifying to its superiority over every other preparation to be met with in this country. It has the rare excellence of being well borne and assimilated by stomachs which reject the ordinary Oils."

DR. DE JONGH'S LIGHT-BROWN COD LIVER OIL is supplied ONLY in bottles sealed with BETT'S Patent Capsule impressed on the top with DR. DE JONGH'S Stamp, and on the side with his Signature, and the Signature of ANSAR HARPORD & CO.; and bearing under the wrapper a Label with the same Stamp and Signatures.

WITHOUT THESE MARKS NONE CAN POSSIBLY BE GENUINE.

Sold in Imperial Half-Pints, by the Principal Druggists in Canada and the United States, SOLE CONSIGNEES,

ANSAR, HARFORD & CO.

SHUTTLEWORTH'S FLUID EXTRACTS.

STANDARD STRENGTH—OUNCE FOR OUNCE.

FL EXT. CASCARA SAGRADA.

The high price of this useful remedy for Constipation has, heretofore, stood in the way of the general employment of the drug.

The true Bark is, however, now much lower, and the extract has been REDUCED IN PRICE to \$1.50 per lb.

FL EXT BERBERIS AQUIFOLIUM

The price of this Extract has also been reduced to \$1.50 per lb.

FL, EXT, ERGOT.

Every care is taken to keep up the reputation that this Extract has acquired, and it is guaranteed to produce the specific effects of the drug whenever such results are possible.

NEW REMEDIES.

All New Remedies are kept in stock and will be procured as soon as obtainable after their introduction.

SPECIALTIES.

LIQUOR CARBONIS DETERGENS.

An eligible solution of Tar for external use, as employed by English dermatologists.

SAPO VIRIDIS.

A medicinal green soap, prepared from pure olive oil, without coloring. Has been employed in the Toronto General Hospital, and by many city physicians. By solution in an equal weight of alcohol, Tinct. Sapo Viride may be produced.

EL'XIR CALISAYA.

A very agreeable tonic containing all the remedial power of the best Cinchona Bark. An excellent quinine vehicle.

Full supplies of my Extracts are kept by druggists generally, but physicians desiring to have them dispensed will much oblige me, and also ensure their orders being carried out, by affixing the initials E. B. S. after the name of the preparation, thus:—

Ext. Belladonnæ Fl., E.B.S.

E. B. SHUTTLEWORTH, MANUFACTURING CHEMIST.

TORONTO.

there can be no doubt as to their authenticity. The displaced organ floats in the inferior region of the abdomen, easily recognizable by its form and volume, and can without difficulty be replaced in the right hypochondrium. The laxity of the suspensory ligaments which permits of this condition is always consecutive to repeated pregnancies, but in the case we are abuot to relate there is a new element, viz., incurvation of the vertebral column due to Pott's disease.

The subject, a woman æt. 50 years, relates that in her youth she was healthy, menstruated at 16, and became suddenly hump-backed at the age of 28 years without any symptoms of paralysis. has had seven children—the last at the age of 41 years. Two of her confinements presented anomalies. During her last pregnancy she entered the hospital with an icterus which was qualified as catarrhal, and which appears not to have coincided with displacement of the liver. The labor was tedious-shoulder presentation-child lived. Since that time the patient has complained of dragging pains in the right side, with the characteristic sensation of an intra-abdominal mass, according with the movements of the body in the lateral decubi-The discomfort occasioned by this state of affairs has been so great as to incapacitate her for work and necessitate her entrance to the hospital.

The patient is of slender figure. The vertebral column deviates to the left, with posterior con-The deformity is confined to the inferior dorsal and lumbar region. The thorax appears well formed in front, but its inferior right border rests almost directly upon the crest of the ilium. Percussion elicits pulmonary resonance down to the sixth rib; then in place of the hepatic dulness, there is tympanism, which increases from above downward.

The abdominal wall is flabby and pendant. little below the umbilicus one sees a transverse projection, constituted by the sharply defined border of a tumor, moderately consistent, easily movable from right to left. At the junction of the right two-thirds with the left third there is a deep notch. The tumor is smooth, flat on percussion, and does not follow the movements of the diaphragm. It is the liver which has become movable in the abdo-It is found impossible to replace it in the right hypochrondium because of the dorsal and thoracic deformity. All the functions are normal. It is an acquired infirmity rather than a pathological condition, and the patient is afforded appreciable relief by means of a well-made belt.—Archives Generales de Medecine, July, 1882.

OPHTHALMIC APHORISMS .- Dr- J. J. Chisholm, of Baltimore, gives the following valuable aphorisms in a report presented to the Maryland State Medical Society at its last session:

1st.—Do not blister.

out of fifty, as I find it used by physicians at large, it is an additional and useless torture to the eye disease from which the patient is already suffering.

2nd.—Do not use nitrate of silver. As constantly prescribed by general practitioners, it is not beneficial in one case out of one hundred, and therefore is a very painful infliction to the ninetynine who would have been so very much better off without it.

3rd.—Do not prescribe sugar of lead. In every ca e zinc, tannin or alum is better, and then there is no fear of having insoluble deposits incorporating themselves with the exposed surface of corneal ulcers.

4th.—Always use weak solutions of the mineral and vegetable astringents in the treatment of eye inflammations which attack the mucus surfaces, and restrict their application to conjunctival diseases exclusively. One grain of alum, sulphate or chloride of zinc, sulphate of copper or nitrate of silver, in an ounce of water, will in the majority of cases of conjunctival diseases, do much more good and give much less uneasiness than the very painful five and ten grain solutions which are so often injuriously prescribed by physicians.

5th.—Solution of the sulphate of atropia, from one to four grains to the ounce of rose water, is an essential eye-drop in the treatment of acute iritis, to break up newly formed adhesions. One drop of the atropia solution in an inflamed eye is a most valuable means of establishing the diagnosis whether iritic complications exist or not, and should be used in most cases of eye inflammation to find out whether there are any adhesions of the pupil to the lens.

6th.—Eserine in solution of one grain to the ounce of water is the remedy for purely corneal lesions.

7th.—When physicians are in doubt as to the character of an eye disease, they should seek a consultation from specialists who are more familiar with eye diseases than general practitioners can possibly be. Such timely aid often saves the patient a lifetime of trouble.

If physicians would commit to memory and keep at their finger ends, and ready for use, these simple aphorisms, the amount of mental and bodily suffering which they will prevent in their eye patients is beyond calculation. While all good rules have necessary many exceptions, they may safely follow their simple guidance.—Ohio Med. Fournal.

IODOFORM DRESSING IN VIENNA.—In the general Hospital, Billroth, Albert, Dittel, Weinlechner use it, and so also do the surgeons in the other large civic and military hospitals here. In Billroth's clinic I have not seen the spray used once. part to be operated upon is scrubbed with soap and carbolized water, and then carefully carbolized again. The requisite operation is then made. All In forty-nine applications the instruments are laid in carbolized water, the

sponges also, and before dressing, the wound is thoroughly irrigated with a three per cent. solution. It is then dressed with iodoform gauze instead of the Lister gauze, with no intervening protective. Over the gauze is usually placed a moderately thick layer of absorbent cotton, and then something corresponding to the Mackintosh over this. whole is then closely and neatly bandaged; the strong gauze.

If advisable, the wound may be dusted with powdered iodoform. In subperiosteal amputations it is dusted in many cases under the periosteum; ends of the bone, and after extirpation of tumors many would sprinkle it upon the inner surface of the flaps. The drainage tube is much less resorted to now than when the strict Lister dressings were used; there being less need for it. Under the influence of iodoform there is much less suppuration, and whatever discharge takes place is more of the nature of a serous exudate. Indications for change of dressing are much as they were under the regime of Lister. An absolute indication for change is an elevation of temperature after it has been for several hours or days normal. Relative indications for the same are pain, and burning and itching in the part as they may seem to call for it.

Inasmuch as iodoform has an actual pain-stilling effect, which is, of course, in its favour, these latter symptoms occur comparatively rarely, and are largely the result of tight or improper ban-

daging.

Certainly, as an antiseptic, iodoform must rank ahead of carbolic acid. Further than this it undoubtedly promotes absorption more rapidly than any other medicinal agent. And for this reason it is very largely used by the syphilologists and dermatologists here for hastening the subsidence of buboes and of scrofulous adenoid enlargements. They inject it in ethereal solutions; and for the most part with excellent effect.—Dr. Park, Annals of Anatomy and Surgery.

ANTISEPTICS IN TYPHOID.—In his service at the Hotel-Dieu, Vulpian has made some comparative observations on the utility of the various antiseptics employed in typhoid fever. Iodoform has not given any good results. This is the more remarkable, since this agent now occupies an important place as a remedy in septic processes. Salicylate of bismuth is an excellent antiseptic, but it is not readily soluble, and hence the large dose necessary to obtain any result-from two to three drachms daily—presents many inconveniences. It is found, also to increase the tendency to nasal and intestinal hemorrhage. Boracic acid, carried up to the dose of three drachms daily, by regular increment of the daily dose, has not done any good. The best results have been achieved passing notice.

with salicylic acid. Vulpian has administered this in doses of three or four grains every half-hour until the daily quantity has reached the large proportion of three drachms. In some patients, especially in young men, he has produced some cerebral disturbance—a light delirium—in others albuminuria has appeared; but this is by no means an uncommon symptom in typhoid when left to bandage used being quite wide and made out of its own course, and in some cases the albuminuria disappears when as much as 200 grains of salicylic acid are taken daily. The real cerebral effect which may, then, be referred to salicylic acid, is a slight delirium. Under the salicylic-acid treatment in osteo-plastic resections, likewise, between the the temperature falls in forty-eight hours, three to four degrees; and this reduction of the body-heat is more persistent than that effected by carbolic At the same time there ensues a notable acid. amelioration of the general condition of the patient. But Vulpian does not pretend that the mortality from the disease, nor its duration, is notably diminished by the modification in its sym-

ptoms thus effected by salicylic acid.

In the course of the discussion on Vulpian's observations, it appears that the central idea of the antiseptic treatment of typhoid is to act on the typhoid germs introduced into the intestinal canal from without. Vulpian gives the preference to salicylic acid becauses it possesses so little toxic activity per se. He objects to the use of the carbolate of sodium for this purpose, because, owing to its solubility, it cannot be accumulated in the blood in sufficient quantity to act on the disease germs. The treatment by purgation during the period of invasion—the prodromal stage—was also considered. One of the modes of the "specific treatment" of typhoid, as pursued by our German colleagues, is the mercurial plan, which consists in the administration of purgative doses (ten grains) of calomel during the first week. Several doses of this kind must act in three ways: sufficient bichloride is produced to act on the typhoid germs as a poison; the germs are removed by a purgative action; the temperature is lowered by the combined result of these actions. The range of temperature has a certain relation to the number and activity of the germs present in the blood. Hence their destruction at an early period becomes very desirable. -- Med. News, Oct. 14, 1882.

THE NON-IDENTITY OF CROUP AND DIPHTHE-RIA.—Dr. McGillvary, of Sydney, N. S., writes to the Philadelphia Medical News as follows, in regard to the above subject :- In your issue of October 21, there appeared a lecture delivered by Dr. Morell Mackenzie, of London, at Bellevue Hospital Medical College, on "Diphtheria." In that lecture the learned Dr. pronounced croup and diphtheria one and the same disease. This is an utterance ex cathedra, and deserves more than

I do not think that the ipse dixit of this distinguished authority is sufficient to establish his doctrine of identity in regard to those hitherto considered separate diseases. But he goes farther, and states: "I believe though, after all, it is a mere theoretical question." I think it is very much more, not as far as the medical treatment is concerned, but it is of very great importance in regard to the question of contagiousness.

Diphtheria has been regarded as a most contagious disease. Croup has not been so regarded. In the one case it has been the rule to isolate the patient, quarantine the family, and exclude the other children, if there are any, from the public schools for a certain specified time. In the other case there has been no isolating, no quarantining, or limitation of personal freedom. If these diseases are identical, why this exhibition of inconsistency, why this wanton trifling with human life in the neglect of proper precautionary measures? If the members of the medical profession are to be regarded as the guardians of the public health, this question of the identity or non-identity of these diseases is of much more importance than a merely "theoretical question."

During an active practice of twenty years I have had quite a number of cases of membranous croup under my care. During ten of these years there has not been a case of diphtheria in the district, yet during these years an occasional case of true croup would appear, and in none of them was any attempt ever made to prevent the spread of the disease. Yet no second case ever occurred in the same family, nor were any other members of the household afflicted with sore throat of any kind near the time when the cases of croup arose.

In some of the cases that proved fatal, there were quite a number of other little children in the same These had constant access to the bed of the suffering one, and after death for two or three days, while the body remained in the house, these little ones would hover around where it was lying, and many fond kisses were showered on the loved form, and yet I have never had a second case in the same family. On the other hand, I have had cases of diptheria when every effort was put forth to prevent the spread of the disease, and while I might now and again succeed, yet in the large majority of cases the disease would spread in the face of all that I could do.

Now with facts such as these before me, and my experience does not differ from that of many others, is it any wonder that without something more than mere assertion I should still very respectfully maintain that croup and diptheria are two and distinct diseases, the one a highly contagious disease, the other not in the slightest degree contagious.

In order to save the profession from well-merited reproach an account of so much diversity of opin-

be appointed to deal with this matter and to arrive at some definite finding?

Atropine in Mania.—Dr. J. R. Gasquet (Lond. Pract.) finds atropine useful in cases which had been previously beneffted by hyoscyamin. He recommends the drug on account of its comparative safety and cheapness. - Fournal of Mental Science

Perforating Duodenal Ulcer.—John P., aged thirty-four, a coachman, and a well-built, active, muscular man, apparently in robust health, consulted me in November, 1881, having been suddenly seized with agonizing pain in the right hypochondriac region, extending downward and to the back. The pulse was slow, of good strength; the skin cool, and in twelve hours he was free from Morphia was injected subcutaneously. During the succeeding six months he had occasional attacks of abdominal pain and sickness, not however, of such severity as to induce him to seek medical aid or to interfere with his work. While in the act of stretching himself to hang a picture, on the evening of April 23, 1881, about an hour after a meal of tea and bread-and-butter, he was again suddenly seized with the same pain as before, and when seen was in a chair, moaning, with the knees drawn up, pale, with a cool skin and a slow but not weak pulse. Bowels had acted during the day. Morphia was again injected with but little relief, and by the following evening he was in a state of profound collapse, and died in twenty-four hours after the seizure.

The abdomen was examined twenty-four hours after death. Rigor mortis complete, with great lividity of surface and rapid decomposition. On opening the abdomen, fetid gas and about two quarts of turbid brown fluid, with yellow floating shreds, escaped, and on raising the transverse colon a round perforation, half an inch in diameter, was seen in the duodenum, which was perfectly free from adhesions. The omentum had limited to some extent the spread of the peritonitis, but there was much soft yellow lymph on the liver and the adjacent bowel. On removing the duodenum, the opening was seen to have a thick rounded margin, firm to the touch, surrounded by folds of mucus membrane radiating from it.

Three years ago George S., aged thirty-six years, while jumping on the hind step of a high gig, was seized with extreme pain in the abdomen, and faintness. When seen by me he presented the phenomenon of collapse in the most intense degree, and for about six hours showed no sign of rallying. Gradually the pulse became perceptible, and warmth returned, but the abdominal pain was extreme, and for three days he lay in a dangerous state. In eight days he had recovered sufficiently to be removed to his home, a distance of some miles, and when heard of six months ago was alive and well. ion on this subject cannot a Medical Commission | Previously for some months he had occasional at-

tacks of abdomonial pain, which he attributed to "cramp"-W. Henderson, M.B., Glasg. in The

METHODS OF AMPUTATION.—Prof. Stokes in his Address on Surgery, at the meeting of the British Medical Association, reviewed the different methods employed by different surgeons. According to Von Langenbeck Trelat, and others, the preservation of the periosteum is attended with ad-The formation of a periosteal curtain to cover the cut surface of the bone and its medullary canal is believed to act as a shield or barrier against septic agencies, and diminish the chance of the occurrence of some of the secondary calamities, notably osteomyelitis, following The method he has in some inamputations. stances adopted, and with success, is, making a somewhat quadrilateral-shaped flap at the membrane and letting it fall over the cut surface of the Another method, that of M. Trelat, is to detach the membrane all round the bone for fully an inch below the point where the bone had to be divided, making, in fact, a sleeve-shaped flap. This plan must, however, materially protract the operation. This led him to consider some other comparatively recent improvements in the operation of amputation, and to bear his testimony to the great advantages to be derived from the adoption of the principle of long anterior flaps, the chief credit for establishing which belongs to the late Mr. Teale, of Leeds.

Gritti's operation undoubtedly owes its parentage to that of Carden; but, although the retaining of the patella and consequent preservation of the normal attachments of the extensors of the leg is a plan as good as it was original with Gritti, still the details of this method prevented the realization of those advantages which in principle it embodied. Hence the modification which Mr. Stokes terms "supracondyloid amputation"—an operation which retaining the advantages of Gritti's method, eliminates its effects by lengthening the anterior flap, forming a posterior flap one-third the length of the anterior one, saturing the patella and femur together, and, lastly, and most important of all, by making a high femoral section. but one not involving the idedullary canal. The special advantages that may be claimed for supracondyloid amputation are:

1. That the posterior surface of the anterior flap being covered with a natural synovial membrane, the chances of suppuration and purulent absorption are diminished.

2. Any possibility of the split patella shifting from its place on the surface of the femur is prevented by the high femoral section, and by saturing the two bones together.

3. The vessels are dlvided at right angles to their continuity, and not obliquely, as in other flap operations.

4. The existence of a posterior flap diminishes the chances of any wide gaping of the wound; while the anterior flap, being oval, increases the chances of the stump tapering gradually towards its extremisy and assuming the form of a rounded

5. The preservation of the abnormal attachments of the extensors of the leg.

These advantages embody those of both flap and circular amputation of the thigh, and, at the same time, eliminate the defects.—Brit. Medical Fourn., August 12, 1882.

INFLUENCE OF OCCUPATION ON SYPHILIS .-- A paper recently read before the National Society of Medicines, of Lyons, by Dr. Guinard, on this subject, excited considerable discussion, from syphilographers and others, at the time. From a review of the question discussed in it, as to the hygiene of glass-blowers and the prophylaxis of syphilis, in the Archives of Dermatology, we learn that RivedeGier, which is to-day, from the industrial point of view, the first and principal centre of the manufacture of glass in France, was twenty years ago. from the medical point of view, the first and principal centre of observation of syphilis transmitted by glass-blowing. It was upon a workman in one of its factories that M. Rollet first recognized and demonstrated, in 1850, the contageousness of secondary lesions. That abundant opportunity for direct syphilitic infection is furnished by glass-blowing, is shown by the statement that three workmen pass the same tube from mouth to mouth 75 to 85 times hourly. Three epidemics produced in this manner are described in detail. In order to guard against their recurrence, bi-mensual inspections of all the workmen were instituted in some establishments, no one being employed without presenting a certificate of health from the physician in charge. These examinations, although successful in preventing further symptoms, being objected to by some of the workmen, the attempt was made to introduce the use of movable mouth-pieces for the tubes one being furnished each workman. Although this device seemed to answer the purpose at first, it was soon discovered that the men would not use them, and the occurrence of several new cases of buccal chancres caused the bi-monthly inspections to be resumed.—The College and Clinical Record.

THE ABORTIVE TREATMENT OF GONORRHŒA.— Believing that gonorrhœa is due to parasites, Dr. W. Watson Cheyne (in the Lancet) contends that the proper method to abort the disease is to destroy the parasites. The materials which he employed with the view of destroying the cause of gonorrhea were chiefly iodoform and eucalyptus oil, and these he still uses. As injections are apt not to penetrate sufficiently far, and as their effect are only momentary, he combines these substances with cocoa butter, and makes them up in ions on his tongue and his wrists. An internathe form of solid rods about 4 in. or 5 in. in length, and about the thickness of a No. 10 catheter. These rods weigh forty grains each, and each contains five grains of iodoform and ten minims of eucalyptus oil, introduced into the urethra, over the orifice of which a pad of boracic lint is applied, and outside this is a large piece of gutta percha tissue, the whole being fastened on by strapping, and retained for four or five hours, if possible. The cocoa butter soon melts, and a solution of iodoform in eucalyptus oil bathes the mucous membrane for some hours. Another rod may then be inserted, and a suitable injection be employed afterwards. This method is only of use, in his experience, before or during the inflammatory stage, and he employs it at any time till the inflammatory symptoms have disappeared, but generally within the first seven or eight days after the commencement of the discharge.—Medical and Surgical Reporter.

A New Method of Detecting Small Stones IN THE BLADDER.—Dr. S. Cuthbertson Duncan has used for about three years the following method of detecting stone when small or in fragments. He takes a nickle-plated sound, such as is used for that purpose, and holds it over the flame of an ordinary lamp or candle until the point is covered with a thin, black film. After it has become quite allowed to dry. proceeds to explore the floor of the bladder with a or any fragments left after lithotrity, its black covmetal show through. The author thinks this more delicate than Napier's indicator, the point of which | is made of lead, blackened by chemical agents; and this very method does not impair the conducting power of the sound in any degree. A short beaked solid steel sound is preferred, with a round handle, which has a flat disk about two inches from the end, at right angles to the curve of the beak, to serve as a guide for the direction of the point. The round handle allows it to be rotated between the index finger and the thumb, the most sensitive part of the hand-two things necessary for rapid and delicate manipulation.-British Med. Fournal.

A VICTORY OF SCIENCE.—A child nine years of age suddenly disappeared at Alexandria during May last. A short time afterwards his body was found drowned, and the Greeks accused the Jews of having killed Evangeli Fornaraki, after they day. Coffee renders good service, and an emetic had taken his blood for their religious rites. It should be given every two days.

tional medical commission was appointed to perform the post mortem examination, and this body decided that Evangeli Fornaraki's death was from drowning; that there were no wounds nor trace of wounds on his body. A Greek doctor, M. Counomopoulos, questioned the decision of the commission, refused to accept it, and affirmed that the child's death was not owing to submersion. but to an act of violence, probably strangulation. The Israelite community was in a perilous condition, and appealed to the arbitration of M. Brouardel, the well-known professor of medical jurisprudence, who testified to the absence of the slightest trace of violence, and endorsed the opinion of the commission. He pointed out that, the body having remained fifty hours under water, and having been subsequently exposed to the air during twenty-four hours, there was considerable putrefaction, which modified the symptoms of asphyxia due to submersion, and evident shortly after death; but those that were still present sufficed to show that death resulted from drowning.

WIRE LIGATURES FOR DIVIDED BONES -Dr. T. Sympson records two cases in the British Medical Fournal, wherein he obtained excellent results in approximating divided bones with wire ligatures. the first case was a crushed foot; he amputated according to Pirogoff, and fastened the os calcis to cool, it is dipped in a solution of collodion and the tibia by iron wires. The operation wound was He then oils it with castor oil, completely healed in ten days, but the wires were and introduces it a short distance in the urethra left in six weeks. The second case was a resection and withdraws it to see if it be injured. If not he of the knee joint. The femur and tibia were brought firmly together by two iron wires, one on sweeping lateral movement. If there be a stone the outer, the other on the inner aspect; a most complete union was obtained. The operations ering will be removed in patches, and the bright were performed under antiseptic precautions, and the wire caused no irritation. It is desirable that the apertures made by the drill should be at least a quarter of an inch from the sawn surfaces, and that these surfaces should be very accurately approximated by twisting together the ends of the wires; not more than twice, however, otherwise difficulty will be experienced in removing them. Iron wire, such as that used for the stilets of elastic gum catheters, in size about No. 22 of the guage, will usually be found the best.—The Med. and Surg. Reporter.

SULPHUR IN WHOOPING COUGH.—Dr. Luton recommends in the treatment of whocping-cough, especially in the convulsive period, the administration of sulphur. Flowers of sulphur 8 to 15 grains, sugar of milk 16 grains—in ten powders, one every two hours; carbonate of iron should be given to keep up the strength, ten grains in the Belladonna. was asserted that the supposed victim had incis- which has been considered the most efficacious

remedy in this disease, has been given by Trous- aconite is one of the most valuable and indispenseau as follows: -Ext. belladonna four grains, syrup of poppies and simple syrup of each one Index. ounce; one to eight tea-spoonsful to be given in the twenty-four hours, according to age. Dover's powder associated with extract of hemlock has been frequently given with the best results in the formula:-Dover's powder one grain, extract of hemlock in powder one grain, ginger in powder two grains, and sugar four grains, the whole to be given at bed-time, for a child of two years.— Medical Press.

An Alkaloid from the Lily of the Valley. -Prof. Germain Sée has brought to the notice of the Academy of Medicine a new substance which promises to be of great therapeutic value. It is an alkaloid extracted from the Convallaria majalis, or the lily of the valley. This new alkaloid has been discovered by Dr. Hardy, an eminent chemist, who also discovered the alkaloid from the jaborandi, to which he gave the name of "pilocarpin." Convallarine, the name of the new substance, has been experimented with by Prof. Sée, at the Hôtel Dieu, in conjunction with Dr. Hardy, of which hospital the latter is the chef du laboratoire. therapeutic action is compared with that of digitalis, for which it may be with advantage substituted, as it has none of the inconveniences attributed to digitalis. Dr. Hardy was led to make researches with this plant from the fact of its being generally used by the peasants in Russia, who employ the herb in dropsies, and in all cases requiring increased diuresis. According to Prof. See the convallarine is a powerful diuretic, and it has a marked influence on the contraction of the heart, which it regulates, while it lowers the pulse in a remarkable manner.—Lancet.

PROPER WAY TO GIVE ACONITE.—In the London Medical Record, Dr. William Murrell makes some judicious observations on the correct plan for administering aconite so as to secure its most advantageous action. He observes that aconite does act best in small doses frequently repeated Many practitioners get no good from aconite because they do not know how to use it. The dose of the tincture recommended in the British Pharmacopæia—from 5 to 15 minims—is absurdly large, and no one with any regard for his patient's safety or his own reputation would ever think of giving it. The best way is to put half a drachm of the tincture in a four-ounce bottle of water, and to tell the patient to take a teaspoonful of this every ten minutes for the first hour, and after this hourly for some hours. Even smaller doses may be given in the case of children. The great indication for the use of aconite is elevation of temperature; the clinical thermometer and aconite (1 to 5), in which it may be kept indefinitely. bottle should go hand in hand. If properly used, Medical News.

sable drugs in the Pharmacopæia. - Kansas Med.

COOLING WATER.—A simple contrivance for cooling water has been invented by M. Toselli, of France. It is described in Les Mondes, and consists of a cylindrical cup for holding any liquid, into which may be plunged an inner goblet shaped like an inverted truncated cone, and having a lid that rests upon the outer cup. Putting one hundred and fifty grams of nitrate of ammonia in the inner goblet, filling it with cold water, and stirring it so as to hasten the solution, the temperature of the outer liquid is soon reduced to at least 12° C., or 28° F. The salt may be used for an indefinite period by spreading it upon a plate after each trial, and exposing it to the sun until it crystalizes anew. The inventor prepares a salt which will lower the temperature 28° C., or 50° F., in the warmest countries.—Louisville Med. News.

Wounds of the Heart.—A recent leading article in the Lancet shows the fallacy of many popular and even medical opinions respecting the absolute fatality of wounds of the heart. According to this article there is no case of absolutely instantaneous death from cardiac wounds. Wounds of the apex only kill within an hour after the wound has been inflicted. In one instance cited, a man lived twelve hours after the heart had been bisected by a sabre. Out of twenty-nine cases cited in the article in question, only two died within fortyeight hours after receiving the wound. The others lived from four to twenty-eight days; death resulting in most cases from unavoidable complications. Recovery may take place even when the wound is extensive for a bullet has been found imbedded in the muscular wall six years after the receipt of the injury; the patient dying from a disease entirely disconnected with the cardiac wound.—Chicago Med. Review.

THE EASY PREPARATION OF CATGUT LIGATURES. -Whether one pins one's faith to the antiseptic system or not, the use of catgut ligatures is so important and so general that we call attention anew to the simple method of preparation which Mr. Lister introduced and published last year. Any doctor can prepare them for himself within a couple of days, and keep them constantly on hand.

Add one part of chromic acid and 200 parts carbolic acid to 400 parts of water. To this mixture (as it undergoes change in a short time) add immediately 200 parts of catgut of suitable thick-After soaking for forty-eight hours, dry the catgut and place it in a mixture of carbolic acid and sweet oil, a drachm and a half to the ounce

SINGULAR LEGACY TO THE FRENCH GOVERN- still and unconscious, lips and face blanched, her MENT.—M. Giffard has left to the French govern- eyes had assumed a dull and lifeless appearance, institutions, in which persons suffering from painful and incurable affections shall be allowed by the About four ounces of defibrinated blood were inuse of chloroform and other such agents, to termi- jected. Almost immediately respiration became nate their suffering under the direction of medical distinctly visible and audible. In a quarter of an experts and with the consent of their friends. M. Giffard secured euthanasia for himself by means of a special apparatus which he devised for inhaling view. chloroform. M. Renaud has joined the movement for the promotion of painless suicide in France, ouly stipulating that no man shall be by law entitled to take his own life until he has obtained the consent of his family.—Brit. Med. Journal.

THE TREATMENT OF RINGWORM.—A writer in the British Med. Fournal says :- The difficulty experienced in the treatment of ringworm is known to every one who has seen much of this disease. I therefore think your readers will be glad to hear of a remedy which I have recently used with complete success. Struck with the similarity that exists between the disease known in the East Indies as dobzitch and ringworm, and knowing how rapidly the former yields to the application of goa powder, I was induced to try the active principle of this substance, chrysophanic acid, in the proportion of one drachm to one ounce of vaseline. The result has been the rapid destruction of fungus, and consequently a complete cure. Chrysophanic acid has been recommended in the treatment of psoriasis, but I am not aware of it having been used hitherto for ringworm.

How to Use Filix Mas.—The success of cer-'tain German "worm doctors" in using extractum filicis led Herr Dietrich to suppose that the best results are obtained when castor oil is administered immediately after the extract, instead of waiting an hour or two, the extract being more likely to reach the worm undecomposed and less likely to irritate the stomach during its rapid passage. Upon experiment this was confirmed (Pharm. Zeit.); in fact, the most favorable results were obtained when the extract and oil were administered together. This, according to Herr Dietrich, is most conveniently done in flexible capsules, each containing I gramme of extract and 2 grammes of oil. A dose consisting of six such capsules, preceded as usual by a laxative, has been found quite effective.—Med. Press and Circular.

A Successful Case of Transfusion.—We are any of us liable at a moment's notice, to be called to one of these dreadful cases of post-partum hemorrhage, and it is comforting to hear of such success as Dr. William Walter records in the British Medical Fournal. The patient was lying 72, with 1,131 instructors, and 9,876 students.

menta singularlegacy. Hedesires that it shall be de-her pulse could be felt only at intervals, her exvoted to the establishment of suicidaria, or national tremities were cold and clammy. It was with great difficulty that a vein could be discovered. hour she became conscious. Her recovery progressed without interruption .- Chicago Med. Re-

> TREATMENT OF MEMBRANOUS DYSMENORRHŒA. -Dr. Orsby (New York Med. Record) gives five cases of painful menstruation, accompanied by the shedding of flakes of membrane, successfully treated with calomel in combination with opium. His formula is as follows:—R. Ext. opii, six grains; hydrarg. chlo. mit., twelve grains. Divide in twelve pills, one to be given every four hours till the gums are affected. He regards the known efficacy of mercury in all forms of hyperplasia. acute and chronic, as justifying a priori its exhibition in a complaint in which the hyperplastic element is recognized by pathologists and his practice has completely confirmed this view. Calomel has been the only salt of mercury tried, as it produces its effect rapidly with little irritation.—Chicago Med. Review.

> ATROPINE IN THE TREATMENT OF EPILEPSY.— Dr. David advises the treatment of epilepsy by the simultaneous employment of atropine and the bromides of potassium and ammonium. For a period of six months, he orders twenty grains of the bromide of ammonium—thrice daily. At the same time the patient is instructed to take a granule of one milligramme of sulphate of atropine morning and evening. At the end of six months the following pills are prescribed:—

Valerianate of zinc..... 4 centigr. Extract of belladonna...... milligr. Arsenious acid...... 2 milligr. Extract of gentian.....q. s.

Two of these pills are taken daily during twelve Should the faintest symptom of the threatened occurrence of the epilepsy appear the treatment must be kept up for yet another twelve months.—Lyon Medical.—Glasgow Med. Fournal.

MEDICAL EDUCATION IN THE UNITED STATES. The Annual Report of the Commissioner of Education, for the year 1880, has just been issued by the Government, and from it we learn that during the last decade the number of medical institutions, and of medical students in the United States has about doubled, and that the number of instructors has nearly trebled.

The number or "regular" schools is put down at

The "Eclectic" schools number 6, with 65 in-creased neither the tears, saliva nor defecation. structors, and 833 students. The "Homoeopathic" schools number 12, with 188 instructors, and 1,220 students. Med. News.

TREATMENT OF INFANTILE DIARRHŒA BY POW-DERED CHARCOAL.—Dr. Guerin, in referring to a recent communication to the Academie de Medicine, made by Bouchardat, remarks that for a long time he has been in the habit of combating infantile diarrhœa by mixing the milk in the suckingbottle with charcoal powder. He usually adds half a teaspoonful of the powder to one bottle of The infants take the milk readily, and in a few days the greenish stools of the little patients change to a dark yellow, while their consistence becomes increased. In addition to the admixture of powdered charcoal, the milk is diluted by one-half or one-third of its bulk of sugared He has frequently seen intractable summer complaints yield in a few days to this treatment - Canada Med. Record.

HIP-JOINT AMPUTATIONS .--- During the past month three cases of amputation at the right hipjoint were performed in England, with the aid of Mr. Davey's lever for controlling hæmorrhage. case where Mr. McLaren, of Carlisle, operated, lost two ounces of blood; a second patient, under Mr. Cowell's care, at the Westminster Hospital, lost three ounces; and the third case, where Mr. Paul Swain, of Plymouth, performed amputation, with the assistance of Dr. Bampton, lost but one ounce and a half. All these patients are progressing favourably .- Brit. Med. Fournal, August 12th, 1882

THE SEA-SIDE SANITARY HOTEL OF THE FU-TURE.—Anxious guest to hall-boy: "Boy, where are the water-closets?" "Hain't got any, sir; they breeds fever. Boat goes down the harbor every morning- Ladies at nine, gentlemen at ten." "Well. is dinner ready?" "No, sir. always carbolize the dining-room before meals. Now they are spraying the waiters, sir," Impatiently: "Well, where is your ice-water?" "Tain't healthy. Yonder's our Labarraque mixture flavored to taste. Have a glass, sir?" Guest retires and takes a thymolized julep.

TRAUMATIC TETANUS TREATED WITH ESERINE. -A case of tetanus is reported in the New Orleans Medical Fournal of a boy aged 11 years, who, being wounded in the foot by a splinter, developed the disease some three weeks afterwards. After chloral, cannabis indica, etc., had been used in last week, "for all the wealth of Creosote." Seevain, eserine, administered in the grain doses every ing a look of astonishment in the face of her audihour for several days, gave complete relief. The tors, she added: "Creosote, you know, was an old pupils were dilated on two occasions, but at all Roman god, and everything he touched turned other times responded to light. The eserine in into gold."

Pittsburg Med. Fournal.

M. Dujardin Beaumetz recommends the combination of the bromides and chloral as being very useful in whooping cough. He gives one desertspoonful of the mixture in a glass of milk, to which the yolk of an egg has been added, evening and morning.

> Potassii bromidi, 3 ss. Sodii bromidi, 3 j. Ammonii bromidi, 3 ss. Syr. chloral, 3 iss. Aquæ. 3 ij.

THE CASE OF GUITEAU.—The Boston Medical and Surgical Fournal, expresses in the following terms what we think will be the verdict of an enlightened posterity: "We feel it our duty to reiterate the opinion expressed by us from the first. that Guiteau was an irresponsible lunatic, and should neither have been tried by an ordinary criminal process nor have been sentenced to death." -Pacific Medical Fournal.

A New Use for Salicylate of Soda.—Dr. Theo. M. Kendall writes to the Lancet that he derived most gratifying results in a case of severe chalk gout from the use of a lotion of ten grains of salicylate of soda to the ounce. By its use, chalky deposits in the ear were softened, and in four days disappeared, leaving only a small scar.

THE VACATION OF A SUCCESSFUL PRACTITIONER. -Wife (to doctor just home from a week's hunting). "Well, James, did you shoot anything?" Doctor (sadly). - "No. Awfully bad luck; never killed a thing.'

Wife (who knows him—sweetly).—" My dear. you'd have done better if you had stayed at home."

A western professor who, according to the Peoria Medical Monthly, discovered the fact that the hair on the mons veneris of sterile women is always straight, was somewhat non-plussed on being asked by a student whether curling of the hair would not cure sterility.

THE combination of ergot, belladenna, and iodide of iron is used at Bellevue Hospital, and proves more useful torincontinence of the urine than either of the drugs alone, or in any other combination which has been tried.—Med. Digest.

"I wouldn't be in Egypt," said Mrs. McGill,

THE CANADA LANCET.

A Monthly Journal of Medical and Surgical Science Criticism and News

**Communications solicited on all Medical and Scientific subjects, and also Reports of Cases occurring in practice. Advertisements inserted on the most liberal terms. All Letters and Communications to be addressed to the "Editor Canada Lancet," Toronto.

AGENTS.—DAWSON BROS., Montreal; J. & A. McMillan, St. John, N.B.; Gro. Strret & Co., 30 Cornhill, London, Eng.; M. H. Man-Ler, 16 Rue de la Grange Bateliere, Paris.

TORONTO, DECEMBER, 1882.

The LANCET has the largest circulation of any Medical Journal in Canada.

THE GAZETA MEDICA AND THE UNIAO MEDICA.

Among our foreign exchanges there are none which we peruse with more gratification and instruction than the two Brazilian monthlies abovenamed, both of which, in the Portuguese language, are presented on excellent paper and in charmingly neat and clear type. We wish that we could say half as much in commendation of some of the numerous medical periodicals reaching us in our own tongue.

The July number of the Gazeta Medica, along with other highly interesting matter which gives clear evidence of the respectable status of medical education in the great Empire of Brazil, presents its readers with a full report of a "discourse by Dr. A. Pacifico Pereira, propounced on the occasion of his assuming the chair of General and Pathological Anatomy in the Faculty of Medicine of Bahia, on the 15th of July last. Did our space warrant the indulgence, it would give us great pleasure to present to our readers this truly eloquent and instructive discourse in its entirety. We must, however, content ourselves with the reproduction of a few scattered excerpts, which will, we doubt not, prove acceptable to the readers of the LANCET, who will please bear in mind that they have been taken from various parts, which, in some instances are rather distant from each other.

"Modern medicine," says Dr. Pereria, "pursues its prospering march, encircled by the numerous cortege of the sciences, and the study of any of its branches cannot be actually accomplished, in a

regular manner, unless by those powerful means of observation and experiment, which penetrate the depths of organization, and unfold the mysteries of life even in the ruins of death itself. We are now crossing a phase of civilization and progression; the scientific movement, which to-day is manifested in all countries, is incontestably superior to that of all preceding epochs. We have the happiness of living under a rule which guarantees to science the free exercise of its rights, without the tyranny of absurd laws, or those fanatical conceits of exquisite sensibility which force the sage physiologists of England to leave their own country, in order to be able freely to proceed in their experimental studies by vivisections, and free from the persecutions of a senseless law and the continual prosecutions of protectoral societies against the so-called 'scientific torture of animals.' Never let us recall to life the times of the ancient Romans, those cultivated and compassionate spirits, who devoted their piteous horror to the infamous study of anatomy, but delighted themselves, within their vast amphitheatres, with the spectacle of Christians torn to pieces by savage beasts, or burning in flames which consumed their pitch-besmeared bodies.

"A short time ago the Minister of the Empire. with that enlightened spirit and profound talent which he has manifested in the brilliant reforms so masterly projected in his programme, used, in relation to the Faculties of Brazil, the following memorable words:- 'The instruction in our Faculties is characteristically superficial, atechnical; it is absorbed, and it is lost, in theories; it does not tend to awaken, in either the professoriate or their alumni, the spirit of investigation; it recommends to special careers, intelligences unprepared for specialties, and inundates the practical professions with individuals without real initiation into the arts and the applied sciences. It is therefore an urgent necessity to remodel the programmes, to infuse into the courses a truly scientific vitality, to excite in the process of instruction a creative enquiry, arousing throughout, by the side of vigorous practice, the continual exercise of methodical observation, the untiring use of experimental processes, the instruction of facts, of causes, of laws, of relations, and of the mode of execution in our laboratories, our cliniques, our offices, our observatories, amphitheatres, museums, galleries of instruments and academic expositions. It is imperative that our Faculties should produce men capable of assimilating science, contributing to its progress, showing clearly its adaptation to the improvement of the conditions of our destiny, and opening to our country a new era of fruitful, reconstructive, independent labour."

It is practical instruction, generalized into all its classes, perfected in all its branches, developed in all superior studies, that gives to nations that

herculean force which rendered Germany an unastomical institute in accord with his plans. sailable colossus against a nation which had been reputed the first military power in the world. It is science that protects life, organizes the means of defence and reparation, and multiplies into prodigies of activity and movement the physical forces which are latent in nature. It is from the laboratories, in which observation and experiment have been exercised, with the powerful aid of the innumerable instruments of precision which science now has at her disposal, that have arisen the greater number of those marvellous inventions which have enriched the arts and industries, and have rendered states prosperous, strong and respected. And when nations lavish the best part of their substance on instruments of war, which unprofitably depresses them, is not the development of our centres of instruction, which are the foci of light, and the fountains of public glory, power and prosperity, an object worthy of some sacrifice? None of the civilized nations to-day withholds the resources necessary for the creation or development of its teaching institutions, and among these none has a greater right to the protection of the State than the institutions of medi-Medical education now exacts a very high degree of intellectual culture. Exalting itself in the social scale by the well known importance of its conquests, modern medicine, the daughter of the fugitive and criminal mother of the time of the Romans, holds to-day seats of nobility, resides in palaces, and walks in company with royalty. Illustrious princes, as Charles Theodore of Bavaria, the able opthalmologist and operator, studies and practises medicine, honoring with his name the noble profession which has rendered his talents illustrious. Most able physicians, as Bacelli in Italy, and Paul Bert in France, have been elevated to the eminent position of first men in the State, and have framed profound and noteworthy reforms, that mark an epoch of progress throughout their country. The deep-rooted conceits of the old aristocracy, whose glories were reflected merely in the splendour of their arms, have vanished from those most noble seats which have been won by science. Science and old nobility are now joined in honorable embrace, as that of the celebrated German surgeon, Esmarch, with an illustrious princess of his country. Scientific notables have today the high respect of Sovereigns, and the interests of science merit their special preferences. When the celebrated Recklinghausen was invited to take the chair of Rokitansky, in Vienna, with the inducements of the high remuneration of 10,-000 florins, the Prussian government, anxious to retain the eminent professor at Strasburg, asked him what he desired in order to continue in the university, which he had rendered illustrious by his fruitful instruction.

necessary to alter the line of the fortifications of the city in order to raise this magnificent structure, which cost the State a million (of florins?); but the government preferred this expenditure to the loss of its notable professor. What men have more brilliantly personified the scientific evolution of a country than Virchow in Germany, Botkin in Russia, Bacelli in Italy, and Bert in France, who have raised themselves to the prominent positions of prime politicians, moving with supreme distinction and unsurpassable vigor in their college chairs, in the tribune, and in the furtherance of those vast interests which are embraced in the real progress of a nation? Hippocrates, the Socrates of medicine, abandoning the merely speculative theories and vain hypotheses of the Greek schools, succeeded in placing the bases of science in positive data and observed facts. Galen, the man of the scalpel, the boldest experimenter-as Malgaigne has well named him—the laborious and untiring commentator of Hippocrates, although influenced by the dogmatism of the philosophy of Plato, proclaimed positive observation as the basis of all medical systems. In all the ages that followed, the experimental method was ever gaining ground, as the most reliable guide of medicine, in the investigation of the complicated phenomena of life. Harvey, the great reformer of physiology, who built up the true theory of the circulation, the basis of all modern scientific medicine, was the imponent example pointed to by the celebrated philosopher Decartes, in his famous discourse on the "Method of reasoning and of investigating truth in the sciences." It was after repeated and confirmed demonstrations, during nine years, that the illustrious English physiologist raised, in 1628, his monumental work, which was outlined in his book De Motu Sanguinis. John Hunter, dissatisfied with the results of human and comparative anatomy, elevated it to the interrogation of the living in the creation of experimental surgery, that prolific instrument of verification and progress. One of the loftiest spirits of this century, the eminent Professor Billroth, has said, 'I belong to the number of those who do not concede that there is any distinction of real value between the study of a natural phenomenon and its laws, and the study of the human body in a state of disease. There is, in my opinion, but one method of investigating nature and her laws, as also the physiological and morbid conditions of the animal or the human The task of the clinic is to employ this method at the bedside of the patient. The art of curing is the consequence, the final result of observation.'

"You are aware of the exceeding services which have been afforded to medicine by the microscope, The sage microscopist | that most potent instrument of study, equally inonly requested the erection of a pathologico-ana- dispensible to the physician and the naturalist. It

is to it that we owe the exact knowledge of the causes of many diseases, whose producing agents belong to the number of animal and vegetable parasites-the algæ and microscopic organismsepiphytes and entophytes, ectozoaria and entozoaria, which are now known and described in pathological histology within contestable exactitude. Recent admirable labors on the etiology of tuberculosis, malaria, lepra, chyluria, and hypæmia, further attest the immense value of its services, and we draw some glory from having had some of these studies made in Bahia, which has been a very memorable phase in our history. We require not to demonstrate the importance of microscopic research in the study of embryology and physiology, and the advantages of microscopic diagnosis on clinical study; but it is, above all, in the study of hygiene and of legal medicine, that the microscope has afforded incalculable services, which States recognize as a most valuable guarantee to public health and justice. In countries most advanced, the sanitary police, with its thousands of agents, make microscopic examination of aliments, thus preventing many poisonous consequences and the transmission of diseases, as trichinosis, tuberculosis, carbuncle, and many other parasitic affections, whose causes histology has clearly demonstrated. In the microscopic study of the soil and the air, as well as of aliments, innumerable causes of disease have been discovered, and in pathology no other means has afforded more valuable contributions to the study of the mechanism of morbid processes."

CAUSES OF CONSUMPTION.

With the view of obtaining information concerning the etiology of tubercular pulmonary phthisis, Dr. Playter of this city issued a series of questions to a large number of physicians in Canada and the United States. The questions related to the age, sex, temperament, occupation, general structure, habits, and ancestry of the patients. About 250 physicians replied, citing cases in practice, and the Dr. has prepared from these cases a concise report, which is before us, containing some valua. ble, practical information, and from which we gather the following:-The average age of the patients was 27 years; 46 per cent. were males, and 54 per cent. females: only 28 per cent. were married. The circumference of the chest was in every case much below the average of vigorous persons of the same height, being only 31 1/2 inches; the average height being 5 feet 51/2 inches. About 55 per cent. had light blue eyes and light hair, and the nervous temperament largely prevailed. Twothirds of the patients had been engaged in indoor, sedentary occupations, and spent but little time in the open air. Much the greater part of them had slept in small unventilated bedrooms, two in a bed; had not usually worn flannel next the skin, nor used habitually any form of bath. The general habits of nearly all had been good, and but very few had used alcoholic spirits to excess.

In the deductions drawn, it is stated that the "analysis of cases agrees with what statistics in Ontario and most other countries have taught us, viz., that consumption is much more fatal in the third decenniad of life,—between the ages of 20 and 30 years, than in any other decennial period -when the period of light-hearted, irresponsible youth has passed away, and the stern realities and responsibilities of life have to be faced and assumed; and, also, that more females than males die of the disease." We had not before observed any statistics showing that much the larger proportion of those who die of consumption are unmarried. Of the cases herein reported, nearly threefourths had not entered the married state. Though celibacy in these cases may have had but little connection with cause and effect, it is not improbable, the Dr. argues, that marriage, in certain conditions and certain stages of the disease, is unfavorable to the development of consumption. It appears from the report that any special influence or matter of a direct or specific hereditary character, as a factor in the causation of consumption in adults, or even in youths, is not of such constancy and importance as has been commonly supposed. In only a little more than one-half (53 per cent.) had any relatives been known to have died of the disease; and in not much more than one-third (36 per cent.) had any ancestors—parents or grandparents-from whom alone it could have been inherited, died of it. More than this in favor of heredity, as Dr. Playter states, could doubtless be said of scarlet fever and measles. But, in so far as configuration and structure of the body, and the relative size and vigor of different organs to each other are influenced by parentage, hereditary influence becomes a very important causative factor. Indeed about all that is inherited, he thinks, is want of general stamina from defective construc-

One of the most marked features, and perhaps the most important one, brought out in the analy-

sis of the cases, is the evidence that those who die of the disease under consideration have a small pulmonary capacity—a small, contracted chest. This is shown not only in the average of the cases, but in every case; in not one did the circumference of the chest even approximate that of a well developed individual of the same height and weight. According to the best authorities the circumference of the chest around or on a level with the nipples should be, for good development, equal to one-half the height, plus one-fifteenth the height, of the individual. The circumference of the chest, therefore, of one whose stature is 5 feet 51/2 inches—the average height of the cases above reported upon-should be, according to that, at least 37 inches; whereas the average circumference of the chest in these cases was only 31 1/2 inches, or only about five-sixths of that demanded by health and good natural development. about half the cases the chest was flat as well as small in circumference. While persons with small lungs had long been looked upon with suspicion aud regarded as being predisposed to pulmonary phthisis, we had not seen any statistics showing so conclusively that consumptives have so universally small a respiratory capacity.

In nearly all the cases the patients had been small or moderate eaters and had used but little oleaginous food except butter; they could not, it would appear, consume enough oxygen to utilize the digested products of a full diet, especially that containing much carbonaceous matter. Dr. Playter very properly suggests that this point should be taken into consideration before prescribing a highly carbonaceous diet, and may indicate why so many of this class will not readily tolerate cod liver oil and kindred remedies. But few suffered from indigestion; they could readily digest all the system could utilize with its small respiratory capacity.

The average weight of the cases reported was only 133½ pounds, while an individual 5 feet 5½ inches in height should weigh at least 140 pounds. Another marked feature in the analysis of the cases is, that nearly three-fourths of the patients had resided in a locality favoring a humid, cool atmosphere, confirming the results of the investigations many years ago of Drs. Buchanan and Bowditch, that dampness of soil, in a large measure if not wholly by giving rise to dampness of atmosphere, favored the development of consumption.

MEDICAL BANQUETS.

The annually recurring medical banquet has now come to be an established institution in nearly all the medical colleges in Canada, and is looked forward to with much interest and pleasure, by both students and professors. The custom is a good one, as it affords the faculty and students and a few friends an opportunity of spending a social evening together. The invited guests are nearly all representative men, and they have each, or nearly all, an opportunity of addressing a few words to the students; an opportunity is also afforded for the expression of different views upon matters affecting the interest of the profession. The arrangements for the dinner, the issuing of invitations, receiving the guests, and arranging their seats at the table are all under the management of the students, and reflect no small credit upon the manner in which the several duties are performed, and their capabilities to entertain their friends in a royal manner. Glee-Clubs are formed in each of the schools, and the proceedings of the evening are enlivened by songs, and also by the presence of a Band of music. One commendable feature of these banquets is that they are carried out on strictly temperance principles.

The Sixth annual banquet of Trinity Medical College, was held in the Rossin House on the 8th ult., and was successful in the highest degree. Alarge number of distinguished guests were present, besides many graduates and undergraduates of the College. Mr. F. W. Dickson, a fourth year student presided. After ample justice had been done to the good things provided, the Chairman delivered an address in which he spoke of the importance of the medical profession and the necessity for a thorough training in medicine. The doctor, he said, ushered the human being into existence, stood by him through life, and not unfrequently helped him out. He eulogized Trinity Medical College as a place where the embryo medicus might be fully developed, and from which he might go forth into the world a full-fledged and reliable practitioner. During the last few years Trinity has become famous as a medical training school, and to-day stands second to none on the continent, the list of students ever increasing, this year, exceeding all heretofore,-from the Maritime Provinces and Prince Edward Island in the east, Jamaica in the south, and from many of the Western States, as far as

those unable to attend, among others, one from the Dean of McGill medical college, tendering cordial greetings and best wishes for Trinity college which was enthusiastically received. The usual loyal and patriotic toasts were proposed and heartily responded to. Other toasts followed in rapid suc-The "Army, Navy and Volunteers" was responded to by Captain Drayton; "Dominion and Provincial Legislatures," responded to by Dr. Beaty, M. P., Hon. G. W. Allan, and Mr. Mulock, M. P.; "Mayor and Corporation," responded to by the Mayor; "The Press," responded to by Drs. Cameron and Fulton, and Mr. Pirie; "Universities with which we are affiliated and sister institutions," responded to by Hon. G. W. Allan, Mr. Mulock, Principal Caven, Principal Castle, and Mr. Buc-"The College of Physicians and Surgeons of Ontario," responded to by Dr. Canniff. Learned Professions," responded to by Mr, Goldwin Smith. Then followed the toast of the evening, "Trinity Medical College, and Graduates and Undergraduates," which was received with great applause

Dr. Geikie, Dean of the Faculty, in responding said, amongst other things, that the regular and steady growth of the school was very satisfactory to the faculty, and to its friends everywhere. gave the following figures:-In 1874-5, the class numbered 76; in 1877-8, the class numbered 128; in 1880-1, the class numbered 136; in 1881-2, the class numbered 168; in 1882-3, (the present year) the class numbered 188. He said the faculty had greatly improved the equipments of the school, furnishing it with every modern appliance, to promote practical instruction in the various branches. He emphasized very strongly the benefits being derived from the teaching of practical medicine and surgery at the hospital, clinical instruction being given every day in medicine and surgery in connection with the outdoor and indoor patients at that institution. He spoke of the arrangements and management of the Hospital as reflecting the greatest credit upon all concerned; and that to the Board of Trustees and the resident medical officer, Dr. O'Rielly, the students and the whole public owe a very great debt of gratitude. The doctor finished his speech by contrasting the advantages enjoyed now by students studying in Toronto, which are

Letters of regret were read from several, ion, with the state of things prevailing twenty-five or thirty years back. The toast was also responded to by Dr. G. O'Reilly, Mr. Casgrain, Mr. Freeman. and Mr. Lang.

> The concluding toasts were "Toronto General Hospital," responded to by Dr. G. O'Reilly. "The Ladies," responded to by Dr. Teskey, and a very pleasant evening's entertainment was brought to a close,

The Ninth annual dinner of the Toronto School of Medicine was celebrated in the Pavillion of the Horticultural Gardens on the 14th ult. A new departure was inaugurated by the admission of ladies in the galleries to witness the proceedings, and if one might judge from the numbers present and the cordial interest they seemed to take in the proceedings the innovation must be considered a success. Whether, as the morning papers stated, that interest was mingled with a tinge of jealousy, at the more favored position of the sterner sex in the arena, in having all the good things to themselves is not known, but certainly the wish given expression to by one or two of the speakers, that next year the annual gathering should take the form of a conversazione, must have engendered a responsive feeling in the minds of their fair hearers. hall was profusely and artistically decorated with flags, and the band of the Queen's Own enlivened the proceedings with choice selections. were a large number of guests and friends of the school present, yet the hall seemed sparsely filled, as its large size was somewhat out of proportion to the numbers present. The chair was occupied by Mr. H. S. Clerk. After the Dinner the Chairman delivered an address, in which he thanked his fellow students for placing him in the position he occupied, and also welcomed the guests who had honored them with their presence. He alluded to the change which he hoped met with their approval in beholding the beautiful countenances and bright eyes of the fair ones looking down upon them. The Ladies of Toronto were no strangers to the medical students; they frequently met at the Hospital and other places on their mutual errands of He also emphatically resented the indignities heaped upon the medical students, and counselled greater forbearance. In conclusion he expressed a hope that on some future occasion a conversazione would supplant the annual dinner so that the not exceeded, if equalled, throughout the Domin- ladies could the better enjoy themselves. After

the toasts of "the Queen" and "the Governor-General and Lieutenant-Governors," the Chairman proposed "the Dominion Parliament and Parliament of Ontario," which was responded to by Mr. W. Mulock, M. P.

Mr. Stewart, vice-chairman, then proposed "Universities, Colleges, and Sister Institutions." He coupled with the toast the names of Chancellor Blake, Rev. Dr. Dewart, Prof. McVicar, Principal Caven, Dr. Fulton, and Mr. Davidson, all of whom responded in appropriate terms.

The other toasts were:—"The Sister Professions," responded to by Rev. Mr. Pearson, Principal Buchan and D. Beaty, M.P.; "Our Faculty," responded to by Drs. Aikins and Richardson; "Graduates and Graduating Class," responded to by Dr. McLaughlin, M.P.P., and others; "The Toronto General Hospital," responded to by Dr. O'Reilly; "The Freshmen" and "The Ladies," completed the list of toasts, and the company dispersed after having spent a very enjoyable evening.

AARON H. DAVID, M.D., L.R.C.S., E., D.C.L.

The subject of the following notice was one of the oldest and most esteemed medical practitioners in Montreal. Dr. David was born in 1812, a native of Montreal, and commenced his medical studies in McGill College; he finished his course in the University of Edinburgh, graduating in honors. Returning to Canada, he practiced for a few years in Three Rivers, Que., and returned to Montreal in 1844, where he has resided since, and has been an active, zealous member of the profession. In 1852 he, with others, started the old St. Lawrence School of Medicine, and the same year, assisted by the late Dr. R. L. McDonnell, founded the Canada Medical Fournal, both of which were soon discontinued. In 1870, with the late Dr. Smallwood, and others, he established the Medical Faculty of Bishop's College, of which he was Dean and Prof. of Practice of Medicine until ill-health compelled him to reslgn. Dr. David was also long and favorably known as the General Secretary of the Canada Medical Association, and ever took a warm interest in its success. His geniality and amiable character made him a general

5th Fusileers, and served with them during the Fenian raid. He was also up to the time of his death, a Governor of the College of Physicians and Surgeons of Quebec; President of the Natural History College of Montreal; Corresponding Member of the Literary and Historical Society of Quebec; Extraordinary Member of the Royal Medical Society of Edinburgh; Member of the British Association for the Advancement of Science, etc. David's loss leaves a blank which will not soon He was greatly respected by young and old, both within and without the profession, and many of his warm friends will be pained to hear of his death. He was a most able and conscientious practitioner; a man of strict integrity of character, gentlemanly instincts, and a high sense of honor. He suffered for upwards of two years from cancer of the rectum, and bore his painful illness with great Christian fortitude and resignation, and even retained a degree of cheerfulness which was surprising to his friends. His family has our hearfelt sympathy, and the sympathy of all who knew the deceased.

JOHN R. DICKSON, M.D., F.R.C.S., Edin., &c.

We regret to announce the death of Dr. Dickson, of Kingston, at the comparatively early age of sixty-three years. He had been suffering from paralysis for some time past, and although his death was soon to be anticipated, it was unexpectedly sudden in the end. He came to Canada in 1837, and settled in Peterboro, where he practised for several years, but finding the work too laborious, he removed to Kingston. In 1854, he, along with others, established a medical school in connection with the University of Queen's College, and was appointed professor of surgery in the new school. This school subsequently became incorporated as the Royal College of Physicians and Surgeons in 1866. Dr. Dickson was the possessor of a number of medical degrees and diplomas, and held several very important appointments. He received the degree of M.D. in the University of New York in 1842, and M.D. in the University of Queen's College in 1863. He was also a member of the Royal College of Surgeons, Eng., member of the Royal College of Physicians, London, and Fellow of the Royal College of Surgeons,

In 1874 he was appointed surgeon to the Provincial Penitentiary, and was medical superintendent of the Rockwood asylum for insane from 1874 to 1879. He was a prominent member of the Ontario Medical Council during the first three years of its existence, from 1866-69, and was elected president for the first year. Ill health compelled him several years ago to resign all public appointments, and also to discontinue his practice. He was a man of sterling character, indomitable will, great energy and perseverance, and has left his impress upon everything he undertook. He was greatly respected by all who knew him, and his loss will be much felt by his family and friends. One of his sons is practising medicine at Wolfe Island, Kingston.

VITAL STATISTICS.—From present indications there seems every prospect that the Dominion government is about to concede the request of the medical profession as expressed by the Canada Medical Association. The report of the special committee on Sanitation and Vital Statistics presented by the chairman, Dr. Canniff, and adopted by the association, was to the following effect:

1. That for the present the sanitary statistics shall be confined to the cities and larger towns of the Dominion, such to be published monthly, and the deductions therefrom to be circulated in the various centres specified. 2. That for the future guidance in sanitary matters a commission should be appointed by the Dominion Government, in order, in consultation and co-operation with the various Local Governments, to arrive at some common basis of action in carrying out such sanitary measures as may be necessary for the guidance of the Dominion Government. 3. That such commission shall consist of at least two or more medical men with a legal adviser, whose duty it shall be to examine carefully into the various requirements of such action in sanitary matters.

We observe from the daily press that farrangements have been, or are being made, to hold a convention at Ottawa in relation to State Hygiene. We presume that this action is in accordance with the spirit of the preceding resolutions. As the Dominion Government has declared its desire to accede, as far as may seem practicable, to the earnestly expressed request of the profession,

actuated by a feeling not seemingly in its own interest, we presume that the movement is being carried out in harmony with the opinion of the committee to whom was intrusted this most important national work.

Death from Chloroform.—Another of those sad occurrences which are occasionally to be expected when powerful remedies are used to produce insensibility to pain, took place in Quebec. The patient was a boy, ten years of age, about to have a tooth extracted. The anæsthetic was administered by Dr. Russel, jr., with every possible care. On the first indication of alarming symptoms, the Dr. immediately discontinued the inhalation and commenced artificial respiration. In this case life was maintained for about two hours after the discontinuance of the chloroform, the patient seeming to die of gradual paralysis of the nerves of respiration and circulation.

THE ONTARIO MEDICAL REGISTER.—The new edition of the Ontario Medical Register has just been issued from the press. It is a great improvement upon previous editions, and we congratulate Dr. Pyne upon its very creditable appearance. Besides the names of the members of the College, 1700 in number, it contains the "Ontario Medical Act," rules and regulations of the Council, the boundaries of the twelve territorial divisions, and remarks on the penal clauses of the Act for the guidance of members. There is one practitioner to every 1125 inhabitants in Ontario.

HOME FOR LITTLE BOYS.—We take pleasure in calling attention to the establishment of a home for little boys by the family of a deceased physician—the Misses Cole, of Clinton, Ont. The home will be especially suitable for widowers' sons and those whose parents are much away from home, or unable through illness to take charge of them. For terms, etc., see advertisement.

Trinity University Convocation.—The annual Convocation of Trinity College was held on the 16th ult. The following gentlemen received degrees in mediciue:—

M.B.—Alexander Cameron, Walter Henry Day. M.D.C.M.—W. T. Stuart, C. Sheard, L. Teskey, Edward S. Wilson, James W. L. Hunter, Arthur D. Smith, Reginald W. Belt. C.M.—W. H. Macdonald, R. H. Barkwell. M.D.—W. M. Brett, Archibald C. Gaviller, Philip J. Strathy, Frederick D. Canfield.

The Professors of the Faculty of Trinity Medical College were admitted ad eundem gradum.

Personals.—Dr. J. R. Clark, of Trinity Medical College, who has been absent in Europe for several years, has commenced practice in Cobourg. He has taken the double qualification of L.R.C.P. & S., Edin.

Dr. H. E. Heyd, of Brantford, and Dr. K. McKenzie, of Richmond, Que., have recently returned from Europe, where they have been pursuing their professional studies for some time past. Dr. R. Bentley, of Kettleby, has also returned after a long absence.

Dr. Shupe, formerly of Stevensville, has removed to Port Elgin, Ont.

A SAD CALAMITY.—No greater calamity could befall any one than that which recently occurred to Dr. E. C. Seguin, the noted neurologist, of New York. His wife, in a fit of temporary insanity, shot all her little children—three in number—and afterwards herself. Mrs. Seguin is said to have been of an amiable disposition, kind and devoted to her husband, and showed no signs of insanity except occasional attacks of melancholia. Her husband had made arrangements for her to accompany him on a pleasure trip on the following day, but on coming home in the evening found himself suddenly deprived of his entire family.

APPOINTMENTS.—Mr. John Galbraith. Prof. of Engineering in the School of Practical Science, has been appointed a member of the Ontario Board of Health.—Dr. J. M. Lefevre, of Brockville, has been appointed surgeon in one of the eastern sections of the Canada Pacific Railway.—Dr. G. R. J. Crawford, of Canterbury Station, N.B., has been appointed House Surgeon to the St. John General Hospital.—Mr. H. R. Casgrain, of Trinity Medical College, has been appointed Assistant to the resident staff of the Toronto General Hospital.

New York Medical Journal.—After the 1st of January, 1883, the New York Medical Journal will appear as a weekly instead of a monthly as formerly. We wish the Fournal success in the new departure.

L.R.C.P., Edin.—A. D. Nasmith, M.D., of Toronto, has successfully passed the examination for the double qualification of L.R.C.P., Edin., and L.F.P. & S., Glasgow.

We regret to learn that Sir Thos. Watson, author of Watson's Practice of Medicine, who is now in his ninety-first year, is so seriously ill that his life is despaired of.

Dr. E. B. Sparham, who was sentenced a few years ago to imprisonment for life, has been pardoned by the Minister of Justice.

The death of Dr. Henry Draper, of the Medical Department of the University of New York, at the early age of 45 years, is announced.

CORONER.—Dr. J. P. Rankin, of Tavistock, Ont., has been appointed coroner for the Counties of Oxford and Perth.

The death of George Critchett, F.R.C.S., Eng., the celebrated oculist, at the age of 60 years, is announced in our British exchanges.

Dr. J. F. W. Howitt, of Toronto, has successfully passed his primary examination before the Royal College of Surgeons, England.

Births, Marringes and Deaths.

In Toronto, on the 14th ult., G. S. Ryerson, M.D., L.R.C.P. & S., Edin., Oculist and Aurist, Toronto, to Mary Amelia, second daughter of Jas. Crowther, Esq.

On the 15th ult., Hon. Dr. Duncan Campbell, of Port Hood, N.S., member of the N.S. Government, in the 38th year of his age.

On the 7th of October, Dr. John Fraser, of Font Hill, in the 76th year of his age.

In Hamilton, Ont., on the 1st ult., Dr. Edwiu Henwood, aged 67 years.

In Brantford, Ont., on the 24th ult., Dr. W. H. Bacon, in the 60th year of his age.

*** The charge for Notices of Rirths, Deaths, and Marriages is Fifty Cents, which should be jorwarded in postage stamps with the communication.

A NEW AND IMPORTANT CLASS OF REMEDIES.

PARVULES

SMALL DOSES FOR FREQUENT AND EASY ADMINISTRATION.

Parvules are a new class of medicines (minute pills) designed for the administration of remedies, in small doses frequently repeated, to children and adults; it being claimed by many practitioners that small doses given at short intervals exert a more salutary effect.

The efficiency of Parvules and the avoidance of cumulative effect depend on their ready solubility and our mode of preparation.

Price, 40 cts. per bottle of 100 each.

With 20 varieties, any selection desired, \$6.00 net.

" 10 " " 3.60 "

PREPARED ONLY BY

WM. R. WARNER & CO.

MANUFACTURING CHEMISTS,

1228 MARKET ST.,

49 CEDAR ST.,

PHILADELPHIA.

NEW YORK.

Supplied by Druggists or sent by mail on receipt of list price.

PARVULES. SMALL DOSES FOR FREQUENT ADMINISTRATION.

ACIDI ARSENIOSI1-100 gr. Medical properties.—Alterative, Anti- periodic.	FERRI REDACTI 1-10 gr. Med. prop. —Tonic.
ACIDI SALICYLICI 1-10 gr. Med. prop.—Antirheumatic.	GELSEMINI RAD1-50 gr. Med. prop.—Nervous and Arterial Sedative.
ACIDI TANNICI1-20 gr. Med. prop.—Astringent. ACONITI RAD1-20 gr.	HYDRARG. BI-CHLOR1-100 gr. Med. prop.—Mercurial, Alterative.
Med. prop.—Narcotic, Sudorific. ALOIN1-10 gr.	HYDRARG. CUM CRETA1-10 gr. Med. prop.—Alterative.
Med. prop.—A most desirable cathartic.	HYDRARG. IODID
ALUMINIS1-10 gr. Med. prop.—Astringent.	HYDRASTIN1-20 gr. Med. prop.—Tonic, Astringent.
AMMONII CHLORIDI1-10 gr. Med. prop.—Diuretic, Stimulant. ANTIMONII ET POTASS.	IODOFORMI1-10 gr. Med- prop.—Alterative.
TART1-100 gr. Med. prop.—Expectorant, Alterative.	IPECAC
ARNICÆ FLOR1-5 gr. Med. prop.— Narcotic, Stimulant, Diaphoretic.	MORPHIÆ SULPH 1-50 gr. Med. prop.—Narcotic, Sedative.
ARSENICI IODIDI1-100 gr. Med. prop.—Alterative.	NUCIS VOMICÆ1-50 gr. Med. prop.—Tonic, Stimulant.
BELLADONNÆ FOL1-20 gr. Med. prop.—Stimulant, Diaphoretic, Diuretic.	OPII1-40 gr. Med. propNarcotic, Sedative, Anodyne.
CALOMEL1-20 gr. Med. prop.—Alterative, Purgative.	PHOSPHORUS1-200 gr. Med. prop.—Nerve Stimulant.
CAMPHORÆ1-20 gr. Med. prop.—Diaphoretic, Carminative.	PIPERINÆ1-20 gr. Med. prop.—Tonic, Antiperiodic, Carminative.
CANTHARIDIS	PODOPHYLLINI1-40 gr. Med. prop.—Cathartic, Cholagogue.
CAPSICI1-20 gr. Med. prop.—Stimulant, Carminative. CATHART, CO. OFFICIN1-3 gr.	POTASS. BROMIDI1-5 gr. Med. prop.—Alterative, Resolvent.
Med. prop.—Cathartic. CATHART. CO. IMP1-3 gr.	POTASS. ARSENITIS1-100 gr. Med. prop.—Alterative.
Med. prop.—Cathartic. DIGITALIS FOL1-20 gr.	POTASS. NITRATIS1-10 gr. Med. prop.—Diuretic and Refriger- ant
Med. prop.—Sedative, Narcotic, Diuretic. DOVER'S POWDER1-3 gr.	QUINIÆ SULPHATIS1-10 gr. Med. prop.—Tonic, Antiperiodic.
Med. prop.—Anodyne, Soporific. ERGOTINÆ1-10 gr.	SANTONINI1-10 gr. Med. prop.—Anthelmintic.
Med. prop.—Emmenagogue, Parturient.	STRYCHNIÆ1-100 gr. Med. prop.—Nerve Stimulant, Tonic.
WILLIAM R. WARNER &	O PHILADELPHIA AND NEW YORK.

PARVULES.

Letters from prominent Medical Practitioners.

"Although a practitioner of over forty years, I think I may feel privileged to express my great pleasure and appreciation of the new class of remedies prepared by you called "Parvules," I regard them the greatest improvement in modern medicine, and I could scarcely practice my profession without them, as they are so handy, so convenient and easily taken by children and adults. Their most important quality is their unvarying and reliable strength and efficacy. I can obtain with a grain or less of Calomel, with a grain or less of Aloin, and with a grain or less of Podophyllin, divided respectively into the tenth, twentieth or fortieth of a grain, in "Parvules" all that I could desire in most cases, and in a more satisfactory manner than in the usual form. I have used successfully a "Parvule" of one-fiftieth of a grain of Sulph. Morphia repeatedly for two or three hours, and have relieved pain without the least nausea or vomiting in patients that could not bear opiates in any other form; I do not know what to attribute this to, except the peculiar mode of preparing the "Parvules" as they are so readily dissolved and absorbed after being taken, and in indorsing them I must disclaim any favoritism or sympathy with Homeopathy; a Parvule given every hour it will be seen is not Homeopathy, in theory or practice. I usually give two Parvules of Calomel every hour until six or seven doses are taken, and the result is the same as with ten grains of the same, without the embarrassing effect. I give four or five Parvules of Aloin, the effect is the same as four or five Cathartic Pills, also with the Podophyllin Parvules; they will relieve habitual constipation, derangement of the liver and digestive organs, if given, one or two, three times a day.

I have no doubt that every practitioner who will use these "Parvules" will find the same results which convinced me of their importance and convenience. I have no other medicine chest in my daily rounds, than my pocket case of Parvules."

REAVILLE, N. J.

GEORGE P. REX, M. D.

"I received the sample of your Parvules and I take great pleasure in saying that I regard them as the most elegant pharmaceutical preparations I have ever seen, and I find them as reliable as they are elegant.

MARION, IOWA.

DR. A. M. COLLINS

"I have delayed answering your favor to this date in order to give the Parvules practical tests. I would say I am more than pleased with the result. They are just what I as a physician have long wanted, viz: multem in parvo combined with prompt therapeutic results and an agreeable and happy exhibition of the respective remedies. I believe you have touched the acme of success."

JERSEY CITY, N. J.

HIRAM M. EDDY, M. D.

PARVULES.

CAUTION Imitations of Parvules offered under various of preparation ensures ready solubility, efficacy and potency, and the avoidance of cumulative effect.

Several years of study and experiment with this class of remedies, of which we were the originators, assure the above indispensable results.

ALOIN, Parv.....1-10 gr.

Med. prop.—A most desirable cathartic.

Dose.—4 to 6 at once. This number of Parvules, taken at any time, will be found to exert an easy, prompt and ample cathartic effect, unattended with nausea, and in all respects furnishing the most desirable aperient and cathartic preparation in use. For habitual constipation, they replace when taken in doses of a single parvule, the various medicated waters, without the quantity which they require as a dose, which fills the stomach and deranges the digestive organs.

CALOMEL, Parv.....1-20 gr.

Med. prop.—Alterative, Purgative.

Dose.—1 to 2 every hour. Two Parvules of Calomel, taken every hour, until five or six doses are administered (which will comprise but half a grain), produce an activity of the liver which will be followed by bilious dejections and beneficial effects, that twenty grains of Blue Mass or ten grains of Calomel rarely cause, and sickness of the stomach does not usually follow.

PODOPHYLLINI, Parv.....1-40 gr.

Med. prop.—Cathartic, Cholagogue.

Two Parvules of Podophyllin, administered three times a day will re-establish and regulate the peristaltic action and relieve habitual constipation, add tone to the liver, and invigorate the digestive functions.

PREPARED ONLY BY

WILLIAM R. WARNER & CO.

PHILADELPHIA AND NEW YORK.

Supplied by Druggists or sent by mail on receipt of price.

PURE COD LIVER OIL,

With HYPOPHOSPHITES of LIME and SODA, PERFECT,

PERMANENT. PALATABLE. The high character, and wide reputation Scott's Emulsion has attained through the agency of the Medical Profession, and the hearty support they have given it since its first introduction, is a sufficient guarantee of its superior virtues. The claims we have made as to high standard of excellence will be fully maintained. We believe the profession will bear us out in the statement that no combination has produced as good results in the wasting disorders, incident to childhood; in the latter as well as the incipient stages of Phthisis, and in scrofula, Anæmia and General Debility. We would respectfully ask the profession for a continuance of their patronage, and those who have FORMULA.—50 per cent, of pure Cod Liver Oil, 6 grs. of the Hypophosphite of Lime, and 3 grs. of the Hypophosphite of Soda to a fluid ounce.

SEE TESTIMONIALS OF PHYSICIANS.

Messrs. Scott & Bowns:

I have prescribed your emulsion of Cod Liver Oil with Hypophosphites for the past two years, and found it more agreeable to the stomach, and have better results from its use than from any other preparation of the kind I have tried.

W. M. CAMERON, M.D.

Messrs. Scott & Bowns:

Gentlemen—After three years experience, I consider your Emulsion one of the very best in the market.

W. S. MUIR, M.D., L.R.C.P. & S., Ed.

MESSES. SCOTT & BOWNE:

I have much pleasure in stating that for the last three years I have used your Emulsion of Cod Liver Oil and Hypophosphites in my practice, in cases of Phthisis, Nervous Prostration and Amemia, and always derived marked benefit from its use. That it does not decompose, is very palatable, and remains in the most fastidious stomach, are some of its greatest merits.

I have the honor to be, yours truly,

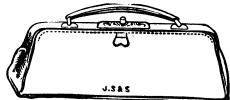
T. J. O. EARLE, M.D.

MESSES. SCOTT & BOWNE:

I have used for some time, and prescribed Scott's Emulsion of Cod Liver Oil, and find it an excellent fixed prepara-tion, agreeing well with the stomach, easily taken, and its continued use adding greatly to the strength and comfort of the patient. Petiteodiac, N.B., Nov. 5, 1880.

A. H. PECK, M.D., Penn. Med. Co lege.

SCOTT & BOWNE, Manufacturing Chemists, New York.



Is 15 inches long, 6 inches high, containing I Barnes' Craniotomy Forceps, I Barnes' Long Midwifery Forceps, I Pair of Perforators, I Blunt Hook and Crotehet, I Frænum Scissors, 1 Catheter, 4 Stoppered Bottles, 1 Chloroform Drop Bottle in case.

The whole in Bag of Superior Morocco Leather, or of B'ack Hide, with Lock and Fittings, engraved and gilt, price,

CLINICAL THERMOMETERS.

THE "PHŒNIX PERMANENT." WITH INDESTRUCTIBLE INDICES.

LOSS OF INDEX IMPOSSIBLE



The only Thermometer in which both the scale and the index are A certificate is supplied with each Thermomabsolutely permanent. eter showing the deviations, if any.

Postage, 6 cents.

(Descriptions on application.)

Manufactured by

STEVENS ČL.

Surgical Instrument Makers.

GOWER STREET, 40 Wellington St. E. London, Eng. Toronto, Ont.

The Practitioners' Obstetric Bag. John Reynders & Co.,

(Late of Otto & Reynders,)

No. 309 Fourth Avenue, New York.

Under the College of Physicians and Surgeons.

Manufacturers and Importers of

SURGICAL

AND

Orthopædical Instruments

SKELETONS.

AWD

ANATOMICAL

PREPARATIONS.

The Manufacture and Importation of every article used by Physicians and Surgeons our Specialties.

Our Illustrated Catalogue and Price List mailed on application, enclosing twelve cents for Postage.

Dr. J. Collis Browne's

ORIGINAL AND ONLY GENUINE

CHLORODYNE

Asthwa, Conchitis.

DR. J. COLLIS BROWNE'S CHLORODYNE. This wonderful remedy was discovered by Dr. J. Collis Browne, and the word Chlorodyne coined by him expressly to designate it. There never has been a remedy so vastly beneficial to suffering humanity, and it is a subject of deep concern to the public that they should not be imposed upon by having imitations pressed upon them on account of cheapness, and as being the same thing. Dr. J. Collis Browne's Chlorodyne is a totally distinct thing from the spurious compounds called Chlorodyne, the use of which only ends in disappointment and failure.

DR. J. COLLIS BROWNE'S CHLORODYNE.—Vice Chancellor Sir W. Page Wood Stated Publicly in Court that Dr. J. Collis Browne was Undoubtedly the Inventor of Chlorodyne, that the whole story of the defendant was deliberately untrue, and he regretted to say it had been sworn to.—See THE TIMES, July 13th, 1864.

DR. J. COLLIS BROWNE'S CHLORODYNE is a Liquid Medicine, which Assuages Pain of Every Kind, affords a calm, refreshing sleep Without Headache, and Invigorates the Nervous System when exhausted.

DR. J. COLLIS BROWNE'S
CHLORODYNE is the
GREAT SPECIFIC for
CHOLERA, DYSENTERY
DIARRHŒA.

The General Board of Health, London, Report that it Acts as a Charm, one dose generally sufficient. Dr. Gibbon, Army Medical Staff, Calcutta, states:—"Two Doses Completely Cured Me of Diarrhœa."

DR. J. COLLIS BROWNE'S CHLORODYNE rapidly cuts short all attacks of

EPILEPSY, SPASMS, COLIC,

PALPITATION, HYSTERIA

From Symes & Co., Pharmaceutical Chemists, Medical Hall, Simla.— January 5, 1880.

To J. T. Davenport, Esq., 33 Great Russell Street, Bloomsbury, London.

"DEAR SIR,-Have the goodness to furnish us with your best quotations for Dr. J. Collis Browne's Chlorodyne, as, being large buyers, we would much prefer doing business with you direct than through the wholesale houses. We embrace this opportunity of congratulating you upon the wide-spread reputation this justly-esteemed medicine has earned for itself, not only in Hindostan, but all over the East. As a remedy of general utility, we much question whether a better is imported into the country, and we shall be glad to hear of its finding a place in every Anglo-Indian home. The other brands, we are happy to say, are now relegated to the native hazaars, and, judging from their sale, we fancy their sojourn there will be but evanescent. We could multiply instances ad infinitum of the extraordinary efficacy of Dr. Collis Browne's Chlorodyne in Diarrhoea and Dysentery, Spasms, Cramps, Neuralgia, the Vomiting of Pregnancy, and as a general se-dative, that have occurred under our personal observation during many years. In Choleraic Diar-rhoea, and even in the more terrible forms of Cholera itself, we have witnessed its surprisingly controlling power. We have never used any other form of this medicine than Collis Browne's, from a firm conviction that it is decidedly the best. and also from a sense of duty we owe to the profession and the public, as we are of the opinion that

the substitution of any other than Collis Browne's is a deliberate breach of faith on the part of the chemist to prescriber and patient alike.

We are, sir, faithfully yours, SYMES & CO.,

Members of the Pharm. Society of Great Britain, His Excellency the Viceroy's Chemists.

DR. J. COLLIS BROWNE'S CHLORODYNE is the Pure Palliative in

> NEURALGIA, GOUT, CANCER.

> > TOOTHACHE,
> >
> > RHEUMATISM

From Dr. B. J. Boulton & Co., Horncastle.

"We have made pretty extensive use of Chlorodyne, in our practice lately, and look upon it as an excellent direct Sedative and Anti-Spasmodic. It seems to allay pain and irritation in whatever organ, and from whatever cause. It induces a feeling of comfort and quietude not obtainable by any other remedy, and it seems to possess this great advantage over all other Sedatives, that it leaves no unpleasant after effects."

MPORTANT CAUTION.

The IMMENSE SALE of this REMEDY has given rise to many UNSCRUPULOUS IMITATIONS.

N. B.—EVERY BOTTLE OF GENUINE CHLORODYNE BEARS on the GOVERNMENT STAMP the NAME of the IN-VENTOR,

Dr. J. collis browne.

SOLD IN BOTTLES, 1s., 1/1\d., 2/9. 4/6, by all Chemists.

Sole Manufacturer:

J. T. DAVENPORT, 33. GREAT RUSSELL STREET, W.C.

BELLEVUE HOSPITAL MEDICAL COLLEGE.

CITY OF NEW YORK.

SESSIONS OF 1882-83.

THE COLLEGIATE YEAR in this Institution embraces the Regular Winter Session and a Spring Session.

THE REGULAR SESSION will begin on Wednesday, September 20, 1882, and end about the middle of March, 1883. During this Session, in addition to four didactic lectures on every weekday except Saturday, two or three hours are daily allotted to clinical instruction. Attendance upon two regular courses of lectures is required for graduation.

THE SPRING SESSION consists chiefly of recitations from Text-Books. This Session begins about the middle of March and continues until the middle of June.

During this Session, daily recitations in all the departments are held by a corps of Examiners appointed by the Faculty.

Short courses of lectures are given on special subjects, and regular clinics are held in the Hospital and in the College building.

Faculty.

ISAAC E. TAYLOR, M.D., Emeritus Professor of Obstetrics and diseases of Women and Children, and President of the Faculty. FORDYCE BARKER M.D., LL.D., Professor of Clinical Midwifery and Diseases of Women. BENJAMIN W. McCREADY, M.D., Emeritus Professor of Materia Medica and Therapeutics, and Prof. of Clinical Medicine. AUSTIN FLINT, M.D., Professor of the Principles and Practice of Medicine, and Clinical Medicine. AUSTIN FLINT, M.D., Professor of Orthopodic Surgery and Clinical Surgery. LEWIS A. SAYRE, M.D., Professor of Orthopodic Surgery and Clinical Surgery. ALEXANDER B. MOTT, M.D., Professor of Clinical and Operative Surgery. WILLIAM T. LUSK, M.D., Professor of Obstetrics and Diseases of Women and Children, and Clinical Midwifery. A. A. SMITH, M.D., Professor of Materia Medica and Therapeutics, and Clinical Medicine. AUSTIN FLINT, JR., M.D., Professor of Physiology and Physiological Anatomy, and Secretary of the Faculty. JOSEPH D BRYANT, M.D., Professor of General, Descriptive and Surgical Anatomy. R. OGDEN DOREMUS, M.D., LL.D., Professor of Chemistry and Toxicology. EDWARD G. JANEWAY, M.D., Prof. of Diseases of the Nervous System, and Clin. Medicine. and Associate Professor of Principles and Practice of Medicine.

PROFESSORS OF SPECIAL DEPARTMENTS, ETC.

PROFESSORS OF SPECIAL DEPARTMENTS, ETC.

HENRY D. NOYES, M.D., Professor of Ophthalmology and Otology.

J. LEWIS SMITH, M.D., Clinical Professor of Diseases of Children.

EDWARD L. KEYES, M.D., Professor of Cutaneou and Genito-Urinary Diseases.

JOHN P., GRAY, M.D., LL.D., Professor of Psychological Medicine and Medical Jurisprudence.

FREDERIG S. DENNIS. M.D., M.R.C.S., Professor Adjunct to the Chair of Principles and Practice of Surgery.

MILLIAM H. WELCH, M.D., Professor of Pathological Anatomy and General Pathology.

JOSEPH W. HOWE, M.D., Clinical Professor of Surgery.

LEROY MILTON YALE, M.D., Lecturer Adjunct on Orthopædic Surgery.

BEVERLY ROBINSON, M.D., Lecturer on Clinical Medicine.

FRANK H. BOSWORTH, M.D., Lecturer on Diseases of the Throat.

CHARLES A. DORREMUS, M.D., Ps. D., Professor Adjunct to the Chair of Chemistry and Toxicology.

FREDERICK S. DENNIS, M.D., M.R.C.S.,

Demonstrators of Anatomy.

FACULTY FOR THE SPRING SESSION.

FREDERICK A. CASTLE, M.D., Lecturer on Pharmacology.
WILLIAM H. WELCH, M.D., Lecturer on Pathological Histology.
CHARLES A. DOREMUS, M.D., Ph.D., Lecturer on Animal Chemistry.
T. HERRING BURCHARD, M.D., Lecturer on Surgical Emergencies.
CHARLES S. BULL, M.D., Lecturer on Ophthalmology and Otology.

FEES FOR THE REGULAR SESSION.

	Fees for Tickets to all the Lectures, Clinical and Didactic. Fees for Students who have attended two full courses at other Medical Colleges, and for Graduates of less than three years' standing of other Medical Colleges 70 00 Matriculation Fee
	Matriculation Fee
_	FEES FOR THE SPRING SESSION. Matriculation (Ticket valid for the following Winter)
	For the Annual Circular and Catalogue 110 00

For the Annual Circular and Catalogue, giving regulations for graduation and other information, address

This article is intended to take the place of the ordinary Emp. Adhesive, on account of its superior quality and cheapness. It is pliable, water-proof, non-irritating, very strong, and extra adhesive. It is not affected by heat or cold, is spread on honest cotton cloth and never cracks or peels off; salicylic acid is incorporated with it, which makes it antiseptic. It is indispensable where strength and firm adhesion are required, as in counter-extension, or in the treatment of a broken clavicle. It has been adopted by the New York, Bellevue, and other large hospitals, and by many of our leading surgeous and by many of our leading surgeons.

Furnished in rolls 5 yards long, by 14 inches wide

Price by mail, per yard roll, 50 cts., 5 yards 40 cts per yard.

Prof. R. O. Doremus, of Bellevue Hospital Med. College, and J. P. Battershall, Ph. D., analytical tests conducted by York, to determine the comparative quantities of atropine in Belladonna Plaster, prepared by the different American manufacturers, disclosed in each case that our article contains a greater proportion of the active principle of Belladonna han any other manufactured. Samples of the various manufactures, including our own, for this test, were procured in open market by the above named chemists themselves. In the preparation of this article, we (one yard in each case), who can be forwarded by ma i to any part of the country.

Price, by mail post-paid, \$1.00.

IN RUBBER COMBINATION. We incorporate, by a fly (best selected Russian), with the rubber base, which constitutes, we believe, the most reliable cantharidal plaster known. It is superior to the cerate, and other cantharidal preparations, the value of which is frequently greatly impaire by the excessive heat used in preparing them, which volatilizes or drives off an active principle of the fly.

Price, by mail, per yard, \$1.00.

IN COTTON be removed without solling the skin. superior to the best richen makes, noes not crack or peel off, or tear when wet. Can CLO Always reliable.

ALL THE ABOVE ARTICLES TO BE OBTAINED OF CANADIAN DRUGGISTS AT PRICES MENTIONED.

90 PlattNewYork. Samples RESSI

sentnoapplication.

ALWAYS SPECIFY SEABURY & JOHNSON'S PLASTERS.

BUY THE BEST

Highly recommended by the Medical Faculty of both America and Europe, and adopted by the United States Government. More of them Sold than any other Battery in the World.

McINTOSH COMBINED Galvanic and Faradic Battery.

The first and only Portable Battery ever invented which gives both the Galvanic and Faradic Current; thus combining two distinct batteries in one case.

■No Physician can afford to be without one.

This Celebrated Battery is constructed on an improved plan. The zines and carbons are fastened to hard rubber plates in sections of six each, this manner of connecting brings the plates nearer together than in any other battery, thus giving less internal resistance. The rubber plate or cover will not warp or break, and is not affected by the fluid.

The cells are composed of one piece of hard rubber and are made in sections of six each with a drip-cup, thus one section can be handled emptied and cleaned as easily and quickly as one cell.

The fluid cannot spill or run between the sells, and there is no danger of breaking as with glass cells. The drip-cup is to receive the elements when the battery is not in use. The Faradic coil is fastened to the hard rubber plate or cover. The rubber plate to which the sines and carbons are attached is securely fastened over the cells when not in use, making it impossible for fluid to be spilled in carrying.

An extra large cell (with a zinc and carbon element) is added to the combined batteries for the purpose of producing the Faradic current. This cell gives as much power as is ever needed, and avoids exhausting the current from the galvanic cells.

Our Batteries weigh less, occupy less space, give a current of greater intensity and quantity than any other Battery manufactured. For simplicity of construction they cannot be surpassed, and any person reading our directions will have no trouble in operating them.

This is the only Battery in which the zinc and carbon plates can be kept clean and always in order by simply insing them.

We have the most complete line of electrodes yet offered to the profession. We also manufacture various styles of Table and Office Batteries, Bath Apparatus, etc., etc. Our manufacturing facilities are the largest of the kind in America, and we employ none but skilled mechanics, and men of scientific experience.

Our Illustrated Catalogue, giving full description of all our goods, and other valuable information, eent free on application.

McIntosh Galvanic and Faradic Battery Company.


192 & 194 JACKSON STREET, CHICAGO, ILL.

Or, F. GROSS, Chemist, 682 to 690 Craig St., Montreal, And, ELLIOTT & CO., Chemists, 3 Front St., Toronto.

WILLIAM SNOWDEN,

Manufacturer and Importer of

SURGICAL INSTRUMENTS, TRUSSES, OBSTETRICAL FORCEPS, ETC.



SNOWDEN'S PERFECTED BINAURAL STETHOSCOPE.-PRICE \$3.00.

All genuine ones have "WM. SNOWDEN, PHILADELPHIA," stamped on the Soit RubberCup of Bell (F). The Rubber Tubes are free from all woollen or silk coverings, thus avoiding all friction sounds arising from this source.

Established 1821.

MEINTOSH

COMBINED

GALVANIC & FARADIC BATTERY

No. 7 South Eleventh St., PHILADELPHIA.

MEDICAL ELECTRICITY!



Are considered

The BEST in the Market.

Faradic Batteries, Galvanic " of 10, 20, 30 or 40 cells. Far. and Galv, Batteries combined. Cautery Batteries.

Stationery Batteries, and all forms of Electrodes on hand. Send for Illustrated Catalogue

OTTO FLEMMING, 729 Arch Street, Philagelphia, Pa. W, F COLEMAN, M. D., M.R.C.S., Eng.

Formerly Surgeon to Toronto Eye and Ear Infirmary

OCULIST and AURIST

to St. John General Public Hospital. Practice limited to

EYE AND EAR.

Office 40 Cobourg Street, St. John, N.B.



Syr. Hypophos. Co., Fellows.

---CONTAINS-

The Essential Elements to the Animal Organization-Potash and Lime;

The Oxidizing Agents—Iron and Manganese;

The Tonics-Quinine and Strychnine;

AND

The Vitalizing Constituent—Phosphorus,

Combined in the form of Syrup, with SLIGHT ALKALINE REACTION.

LETTER FROM ROBERT W. PARKER, M.R.C.S., Eng., Med. Chir. and Obs. S.: Assist.-Surg. E. Lond. Children's Hospital; Author of 'Tracheotomy in Laryngeal Diphtheria."

DEAR SIR-

8 OLD CAVENDISH STREET, CAVENDISH SQUARE, LONDON, W.

I have used your Syrup of Hypophosphites in the Children's Hospital. I find that it is well taken, and consider it an important addition to our Pharmacopæial remedies. Combined either with Glycerine or Cod Liver Oil, it has proved itself an efficacious remedy in Scrofulous Diseases affecting bones or joints.

In the debility which often follows on the exanthemata, and especially in that which follows diphtheria, I have found it a very useful tonic.

I must thank you for the present of the Syrup to the Hospital.

Yours faithfully.

MR. FELLOWS.

ROBERT WM. PARKER.

Each Bottle of FELLOW'S HYPOPHOSPHITES contains over 100 doses.

Prepared by JAMES I. FELLOWS, Chemist.

PRINCIPAL OFFICES:

ST. ANTOINE STREET,

48 VESEY STREET.

MONTREAL, CANADA.

NEW YORK, U.S.

8 SNOW HILL, HOLBORN VIADUCT, LONDON.

Pamphlet sent to Physicians on application.

In corresponding with advertisers, please mention the CANADA LANCET.

TO PHYSICIANS.

Office J. WYETH & BRO.,

1412 WALNUT ST., PHILADELPHIA.

Since the introduction of our "PAPOMA" as an Infant and Invalid's Food, to the Medical Profession of the Dominion of Canada, we have reason to believe that it has been much appreciated by them, supplying as it does a want hitherto unfilled, namely, of being enabled to obtain and prescribe a food possessing the valuable properties of our "PAPOMA."

This Food is prepared from the entire kernels of the choicest Wheat. The Phosphates and all the constituents of the grain are retained, the gluten cooked, and the starch converted into dextrine; and the result is, that the elements necessary for the nutrition and support of the Infant body, are supplied in such a condition as to be easily digested and assimilated.

Extract from the CANADA MEDICAL RECORD, Montreal, F. W. Campbell, M.D.,

PAPOMA.

There has lately been introduced to the notice of the Profession in Canada, by J. WYETH & Bro., of Philadelphia, through their agents in Montreal, Perry Davis & Son & Lawrence, a farinaceous food for infants and children, which deserves more than passing notice. It has been advertised in the Record for some time, but we desired to practically test its usefulness upon a large scale before pronouncing our opinion. This we have done for the past four months, during which time PAPOMA has been the almost exclusive diet of artificially fed children under our charge. The results have been satisfactory in a high degree. The food was in every instance readily taken, digestion seemed to be carried on perfectly, and the bowels acted with marked regularity. Its power is great, for growth was steady. In several instances where development was apparently at a standstill, change of food to PAPOMA was followed in a few days by decided improvement. We have therefore no hesitation in recommending PAPOMA to our readers as a very valuable addition to the list of infantile foods.

July number, 1882.

JOHN WYETH & BRO., PHILADELPHIA.

Perry Davis & Son & Lawrence, Montreal,
Sole Agents for the Dominion of Canada.

Commutation Rates for 1883.

	••••	llowing periodicals will be furnished with the CANADA CET for one year at the following rates:			
LANCE	r an	d Braithwaite's Retrospect			
"	"				
"	"				
"	"				
"	"				
"	**	Le Progrès Medical (weekly) 9 00 Practitioner 9 00			
"	"				
"	• 6	London Medical Record (monthly) 6 25			
66	"				
"	"	Boston Medical and Surgical Journal (weekly) 7 00			
14	"	Medical and Surgical Bonard Dirinal (weekly) 7 00			
**	**	Medical and Surgical Reporter Phila (weekly) 7 00			
4.6	66	New York Medical Journal (monthly)			
44	**	Philadelphia Medical Times (bi-weekly)			
"	"	Cincinnati Medical News			
44	"				
**	• 6	Scribner's Monthly			
"	**				
"	"				
"	"				
**	"				
44					
"	"				
"	"				
"	"	Scientific American			
"	"	Supplement			
"		Frank Lesite's Monthly, or Sunday Magazine 5 50			
"		Ladies' Magazine (monthly) 5 00			
• • • • • • • • • • • • • • • • • • • •		weekiv a or			
"	**				
"	**	Littell's Living Age (weekly)			
Estimates will be furn shed for any other Journals or for any number that may be required					

imber that may be required. The amount of subscription, in advance, must in all cases accompany the order. Subscriptions may begin at any date

CANADA LANCET OFFICE.

Yours respectfully.

Toronto.

J. FULTON.

George Tiemann & Co.

F. A. STOHLMAN

ESTABLISHED 1826

ED. PFARRE.

67 CHATHAM STREET, NEW YORK.

MANUFACTURERS AND IMPORTERS OF

Surgical Instruments,

RECRIVED

- 2 Awards at Centennial Exhibition, 1876.
- 2 First Medals and 1 Honorable Mention at International Exhibition, Santiago. Chili, 1875.
- 2 Silver Medals and 1 Bronze Medal at International Exhibition, Paris, 1876.

First Prize Provincial Exhibition, London, 1881. Bronze Medal Toronto Industrial Exhibition, 1881



Toronto Artificial

AND COMPANY.

Manufacturers of

W. H. Swinburn's

Patent Legs & Arms,

Instruments for

Spinal Disease, Lateral and Angular Curvature, Hip Disease, Partial Paralysis of the Lower Extremities, Anchylosis of the Knee Joint, Chronic Inflammation of the Knee, Fractured Patella, Ununited Fractures. Knock Knees, Bow Legs, Weak Ankles, Club Foot Shoes, Trusses, Crutches, &c., &c.

All work guaranteed.

Repairing a speciality.

Surgical Instruments Sharpened, Repaired and made to order.

151 Bay Street,

Toronto.

(Between Richmond & Queen Sts.) Reference:

J. FULTON, M.D., M.R.C.S.



Blancard's Pills are specially recommended by the medical celebrities of the world for ecretia, (Themours, king's Evil, etc.), the early stage of consumption, Constitutional Weakness, Poorness of Blood, and for provoking and regulating its perio-dic course. The genuine have a reactive silver seal stached to the lower part of the cork, and a resultable of the cork, and a lower part of the cork, and a reen label on the wraper,

caring the fac simile of the ignature of

whithout which none are genuine.

BEWARE OF IMITATIONS

A. M. ROSEBRUGH M.D.,

(Surgeon to the Toronto Eye and Ear Dispensary.)

May be consulted at the residence of

Dr. J. W. Rosebrugh, Upper James St. Hamilton.

Last Saturday of every Month.

Puttner's Emulsion of Cod Liver Oil

WITH HYPOPHOSPHITES OF LIME AND SOCA, PANCREATINE, &c.,

PREPARED AFTER THE FORMULA OF

C. E. PUTTNER, Ph. M., Instructor of Pharmacy, Halifax College.

PUTTNER'S EMULSION was awar led First Diploma at the Provincial Exhibition held at Halifax, in 1881.

Over 13,000 bottles were sold in Canada alone during September and October, 1882, chiefty prescribed through Physicians; and over 60 gallons were used in the General Hospitals and Dispensary at Halifax during the year 1882.

The leading Physicians throughcut the Dominion are prescribing PUTTNER'S EMULSION, and speak very highly of its merits as a pharmaceutical preparation. No further proof of this is needed than a perusal of the following testimonials:

MR. C. E. PUTINER has shown me the composition of the preparation sold under the name of "Puttner's Emulsion of Cod Liver Oil and Hypophosphites." I believe the combination to be good and well suited for persons suffering from some of the diseases of the lungs and digestive organs. I think it will also be found very useful in cases where the nervous system is impaired in tone and debilitated.

HALIPAX, N.S.

D. McN. PARKER, M.D., Consulting Physician P. & C. Hospital.

MEDICAL STAFF HALIFAX DISPENSARY.

We, the undersigned physicians, attached to the Halifax Dispensary whose names are appended to this certificate. having had frequent occasion to prescribe "Puttner's Emulsion of Cod-Liver Oil, Hypophosphites, &c.," have much pleasure in stating that we have every reason to be satisfied with the results from its use, having found it not only an efficient and reliable remedy, but also one which could be taken without any of the disagreeable effects which so equently follow the use of Cod Liver Oil.

THOS. TRENAMAN, M.D., Visiting Surgeon.
CHAS. D. RIGBY, M.D., Surgeon.
ARCHD LAWS DN, M.D., &c., Surgeon.
D. A. CAMPBELL, M.D., Diseases of Women and Children.
J. VENABLES, M.D., Visiting Physician.
H. P. CLAY, M.D., Visiting Surgeon.

DEAR SIRS,—I prescribe your "Emulsion of Cod-Liver Oil with Hypophosphites" largely in my practice with most gratifying results. You may use my opinion in any way you desire. I cannot speak too highly of your preparation.

Yours truly, J. F. T. JENKINS, M.D., C.M.

MONTREAL, April 25th, 1882.

Messrs. The Puttner Emulsion Co. :

Dear Sirs, —I have used your **Emulsion** extensively during the past four years, and have much pleasure in adding my testimony as to its e i cacy. We had here last summer numerous cases of Whooping Cough and Scarlet Fever. I found the **Emulsion** naswer admirably when the acute symptoms had subsided, in very many instances. In most wasting disorders, especially those peculiar to children, your **Emulsion** has rendered me good service, being pleasant to the taste, and no feeling of nausea following its administration. It seldom fails to give good results, and I prefer it to any other preparation of the kind.

I am yours respectfully

I am, yours respectfully,

PORT HILL, P.E.I., April 7th, 1882.

J. F. BRINE, M.D.

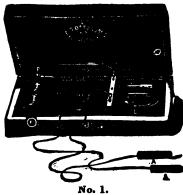
As The Physicians of Ontario informed your agent, who has lately interviewed them, that one great advantage Puttner's Emulsion holds over all others is that it is easily digested, and their delicate patients after rejecting all other Emulsions can retain Puttner's with ease.

SOLD EVERYWHERE, PRICE 50 CENTS.


PUTTNER EMULSION CO.'Y, 86 and 88 Upper Water St., HALIFAX, N. S.

F. G. OTTO & SONS,

Patent, Pocket Electro-Magnetic Machines. Drescher's PATENTED NOV. 4th,1879.








No 2

These new and powerful portable machines resemble in style and appearance the French "Gaiffe" instruments, but are far superior, embodying important improvements, whereby an electric current of much greater intensity and longer duration is produced with the same sharpe than in any instrument extant.

No. 1 —With one Battery Cell. Fitted in a neat management of No. 1. With two Battery Cells. This fine instrument is enclosed in a polished managemy case, similar in style to that of No. 1. \$7.50.



No. 3.

No. 3.—A superior Two-Cell Machine. Handsomely mounted in a double-lid case, as here illustrated, and fitted with extra electrodes, \$9.00.

MANUFACTURED ONLY BY

F. G. Otto & Sons

64 CHATHAM ST.,

New York City.

Manufacturers of Surgical Instruments, and Orthopedic Appliances.



DEMONSTRATED SUPERIORITY OF

LACTOPEPTINE

AS A DIGESTIVE AGENT.

Certificate of Composition and Properties of Lactopeptine by Professor ATTFIELD, Ph.D., F.R.S., F.I.C.. F.C.S., Professor of Practical Chemistry to the Pharmaceutical Society of Great Britain.

Lactopeptine having been prescribed for some of my friends during the past five years—apparently wit; very satisfactory results—its formula, which is stated on the bottles, and its general character, have become well known to me. But recently the manufacturer of this article has asked me to witness its preparation on the large scale, to take samples of its ingredients from large bulks, and examine them and also mix them myss. f, and to prepare Lactopeptine from ingredients made under my own direction, doing all this with the object of certifying that Lactopeptine is what its maker professes it to be, and that its ingredients are in quality the best that can be obtained. This I have done, and I now report that the almost inodorous and tasteless pulverulent substance termed Lactopeptine is a mixture of the three chief agents which enable ourselves and all animals to digest food. That is to say, Lactopeptine is a skilfully prepared combination of meat-converting, fat-converting, and starch-converting materials, acidified with those small proportions of acids that are always present in the healthy stomach; all being disseminated in an appropriate vehicle, namely, powdered sugar of milk. The acids used at the factory—lactic and hydrochloric—are the best to be met with and are perfectly combined to form a permanent preparation; the milk sugaris absolutely pure; the powder known as "diastase" or starcn-digesting (bread-, potato-, and pastry-digesting) material, as well as the pancreatin" or fat-digesting ingredient, are as good as any I can prepare; while the pepsin is much superior to that ordinarily used in medicine. Indeed, as regards this chief ingredient, pepsin, I have only met with one European or American specimen equal to that used by the manufacturer of Lactopeptine. A perfectly parallel series of experiments showed that any given weight of acidified pepsin, alone, at first acts somewhat more rapicly than Lactopeptine containing the same weight of the same pepsin. Sooner or later, however, the action of the JOHN ATTFIELD.

LACTOPEPTINE contains all the agents of digestion that act upon food, from mastication to its conversion into chyle, thus combining all the principles required to promote a Healthy Digestion.

One of its chief features (and the one which has gained it a preference over all digestive preparations) is, that it precisely represents in composition the natural digestive juices of the stomach, pancreas and salivary glands, and will therefore readily dissolve all foods necessary to the recuperation of the human organism.

FORMULA OF LACTOPEPTINE:

Sugar of Milk	Veg. Ptyalin or Diastase
- · · · · · · · · · · · · · · · · · · ·	n. drachm

LACTOPEPTINE is sold entirely by Physicians' Prescriptions, and its almost universal adoption by physicians is the strongest guarantee we can give that its therapeutic value has been most thoroughly established.

The undersigned having tested LACTOPEPTINE recommend it to the profession.

- Art of Surg. and Clinical Surg., University of Loui sville, Ky.
- L. P. YANDELL, M.D., Prof. of Clin. Med., Diseases of Children, and Dermatology, University of Louis-
- ROBT. BATTEY, M.D., Rome, Ga., Emeritus Prof. of Obstetrics, Atlanta Med. College, Ex-Pres. Med. Ássociation of Ga.
- CLAUDE H. MASTIN, M.D., LL.D., Mobile, Ala. PROF. H. C. BARTLETT, Ph.D., F.C.S., London, England.
- ALFRED F. A. KING, M.D., Washington, D. C.

 Prof. of Obstetrics, University of Vermont.

 D. W. YANDELL, M.D., Prof. of the Science and York.

 ALFRED L. LOOMIS, M.D., Prof. of Pathology and Practice of Med., University of the city of New York.
 - SAMUEL R. PERCY, M.D., Prof. Materia Medica, New York Medical College.
 - F. LE ROY SATTERLEE, M.D., Ph.D., Professor Chem., Mat. Med. and Therap. in N. Y. Col. of Dent.; Prof. Chem. and Hyg. in Am. Vet. Col, etc.
 - JAS. AITKIN MEIGS, M. D., Philadelphia, Pa., Prof. of the Institutes of Med. and Med. Juris. Jeff. Med. College; Phy. to Penn. Hospital.
 - W. W. DAWSON, M.D., Cincinnati, Ohio, Prof. Prin. and Prac. Surg., Med. Col. of Ohio; Surg. to Good Samaritan Hospital.

PROF. JOHN ATTFIELD, Ph.D., F.R.S., F.C.S., London, Eng.

For further particulars concerning Lactopeptine, the attention of the Profession is respectfully directed to our 32-page Pamphlet, which will be sent on application.

MANUFACTURED BY THE N. Y. PHARMACAL ASSOCIATION, NEW YORK. CANADA BRANCH: "H. P. GISBORNE, 10 COLBORNE ST. TORONTO.

VASELINE **PETROLEI GELATUM**

GRAND MEDAL at the Philadelphia Exposition, 1876. SILVER MEDAL at the Paris Exposition, 1878. MEDAL OF PROGRESS by the American Institute, 1880.

The attention of physicians, druggists and hospitals, is called to this article, and to the fact that it is favourably regarded and extensively used in the United States, on the continent and in England, by the profession and pharmacista as a base for

CERATES. OINTMENTS. &c..

As a dressing for WOUNDS, CUTS, BRUISES, PILES, RHEUMATISM, SKIN DISEASES, CATARRH, SORES or ERUPTIVE DISEASES, and all contused and inflamed surfaces, it is not equalled by any known substance.

In the treatment of COUGHS, COLDS, CROUP, DIPHTHERIA, and of THROAT and CHEST complaints. the best results are obtained.

One Pound Cans, 60cts. Five Pound Cans, \$1.50.

Extract from Report of Dr. Galezowski, the distinguished French Oculist.

"Vaseline is the best pharmaceutical preparation in the making of Ointments, as it is completely neutral and unchangeable. I saw it used for the first time in London by Dr. Lanson. I then procured the 'Vaseline' myself, and have experimented with it for four months on over one thousand patients, and I must declare that the knowledge acquired by practice has surpassed my expectations by far. " " " I have also prepared large quantities of eye ointments with 'Vaseline,' and have employed them on numerous maladies with very great success, and I can affirm that 'Vaseline' is very precious in ocular therapeutics, and must replace all the ointments in use at the present time. " " In conclusion, on account of its unalterability and its great affinity for perfumes, I believe that 'Vaseline' merits the attention of the scientific and industrial world."

DR. REUSCHE, of Hamburg (translation) says:

- "In six cases of small-pox I have used Vaseline with eminent success—one a severe case of variola vera—a boy sixteen years old, not vaccinated.
- "It developed the disease rapidly, and shortened considerably the duration of it-time varying from seven to twenty days, the latter period for the most set!ous case only.
- "While the application of Vaseline was regularly renewed, all inflammation and fever were kept off, and none of the patients, at any time, suffered any pain or great inconvenience, whereas, if neglected, the patient would become irritable and feverish.
 - "Applied internally, it removed the small-pox in the mouth and throat in a few days.
- "A few scars remained in only one case, but the patient will outgrow these, as they are very slight."

From the LONDON LANCET, Jan'y 5th, 1878:

"We have before noticed this preparation of petroleum in terms of warm praise. It is of the consistency of butter, is perfectly free from odor, and does not become rancid. We have now before us several new preparations made from it, which are so useful as to call for remark. They are a pomada, a cold cream, and a camphor its, all of excellent quality. We have tried all of them with most satisfactory results, having found them greatly superior to the preparations in common use.

. This article is one of great merit as a base for Ceratea, Cintmenta, etc., and the American for Medicinal and Toilet uses,

superior to the Caratos

patronage of F 3 F. W. HUNT, M.D. profession, and shows maintained

ě

We manufacture the following Standard Cintments, according to the United States Pharmacopoia, using Vaseline as a base instead of lard:

......Ung.: Zinci Oxidi. Cerat.: Plumbi Sub-acetatis (Goulards Cerate) Cerat.: Simplex.

We recommend them as vastly superior to anything in 180. PRICE 75 CTS. PER POUND. NO CHARGE FOR JARS. Send for Pamphlet.

Chesebrough Manufacturing Company, New York,

No. 249 NOTRE DAME STREET, MONTREAL.

Pomade Vascline, Vascline Cold Cream, Vascline Camphor Ice, and Vasclins Tellet S. ap, are all exquisite toilet articles made from pure Vaseline, and excel all similar ones.

many aninal and see for ointments, it has given very great advantage over many animal Bronze Medal and Diploma Awarded by the American Institute for 1874 for ij mention As a l gives in uses mentioned. 7 3 great value, and many or lia rancidity ಕ article

freedom

3 3

> bodies. atisfaction, fatty bod awarded

" Vaseline

by { P. W. BEDFORD, } Chemists

FINE PHARMACEUTICAL PRODUCTS

FROM THE LABORATORY OF

PARKE, DAVIS & CO.,

DETROIT., MICH, U. S. A.

NEW YORK: 60 Maiden Lane and 21 Liberty St.

CANADIAN DEPOT: T. Milburn & Co., Toronto, Ont.

Standard pharmaceutical preparations of the United States and foreign Pharmacopælas, and non-officinal preparations of large variety. Of the latter class we make a specialty of Fluid Extracts, prepared frem new and rare drugs from various parts of the world.

FLUID AND SOLID EXTRACTS. SUGAR AND GELATINE COATED PILLS. ELIXIRS, WINES, SYRUPS.

RESINOIDS AND CONCENTRATIONS. EMPTY GELATINE CAPSULES. SOFT FILLED CAPSULES.

NEW DRUGS.

FLUID EXTRACTS.

Aceitillo Bark. Adrue. Ailanthus Glandulosa. Alligator Pear Seeds. Alstonia Constricta, True. Anagallis Arvensis. Areca Nuts. Bamboo Briar Root. Baycuru Root. Bearsfoot. Berberis Aquifolium. Black Haw. Blood Flower. Poldo Leaves. California Fever Bush. California Laurel. Carnauba Root. Caroba Leaves. Cascara Amarga. Cascara Sagrada. Cedron Seed. Cereus Bonplandii. Cereus Grandiflorus.

Cereus McDonaldii. Cheken. Chewstick. Coca Leaves. Cockle Burr. Cocolmecan. Corn Silk. Coto Bark. Damiana. Dita Bark. Dubosia Leaves. Elephant's Foot. Ephedra Antisyphilitica. Eucalyptus Globalus. Evening Primrose. Ginger, Mexican. Grindelia Robusta. Grindelia Squarrosa. Guaco Leaves. Guarana.

Helianthella. Honduras Bark. Horsemint.

Ironwood. Iaborandi. Jamaica Dogwood. Jamaica Pimento Leaves. Iudas Tree. luriballi. Kamala. Kava Kava. Kooso Flowers. Lily of the Valley Flowers. Lily of the Valley Root. Manaca. Mango Bark. Mango Fruit. Manzanita Leaves. Mercury Weed. Mistletoe. Musk Root. Paraguay Tea. Pulsatilla. Quebracho Bark.

Quinine Flower.

Khus Aromatica.

Sabbatia Campestris. Sandal Wood. Sarracenia Flava. Sassy Bark. Saw Palmetto. Shepherd's Purse. Sierra Salvia. Stylosanthes. Sundew. Thapsia Garganica. Tomato. Tonga. Urechites Suberecta. Ustilago Maidis. Vaccinum Crassifolium. Vervain, White. Wild Bergamot. Yerba Buena. Yerba Del Manza. Yerba Del Polo. Yerba Reuma. Yerba Santa. Zoapatle.

SUGAR COATED PILLS.

Our list of Sugar Coated Pills of the United States and British Pharmacopeias, comprises most of the officinal and popular formulæ known to the profession, to which we have added several new and valuable combinations. Our pills are made entirely by hand, from the purest materials, and are sugar and gelatine coated by the latest and most approved processes. For solubility, regularity of shape, and beauty of finish, they are excelled by none.

IMPORTANT.—Onr pills being coated while the mass is yet soft, will remain so for years. To be convinced of their extraordinary solubility, it is only necessary to open a few of them—for instance, quinine, chinchonidia, or blue pills, all of which are usually found in the market hard and insoluble. Note also the rapidity with which the coating is dissolved in the saliva.

GELATINE PHARMACEUTICALS.

One of the greatest improvements of modern pharmacy is the use of Gelatine in various forms to render medicines more sightly, and to disguise their nauseous taste. This has given or gin to the Gelatine Coated Pill—a full line of which, of similar formulæ to our sug r-coated pills, will be found on our list—and also to the Hard, and the Soft Gelatine Capsules. We are dispensing Hard Capsules, empty and filled. The Soft Elastic Capsules, however, are, from the nature of their formation, always filled before leaving our laboratory. These Capsules are so soft and elastic that their walls may be brought into juxcaposition, and yet they will regain their original shape and size when the pressure is removed. This property renders them very easy of deglutition, and they will slip down like an oyster or the yolk of an egg, though the largest of them have a capacity of half a fluid ounce.

SPECIALTIES.

Warburg's Tincture. Solution of Sclerotic Acid. Nitrite of Amyl Pearls. Sanguis Bovinus Exsiccatus. Liquor Acidi Phosphorici. Liquor Acidi Phosphorici Comp. Soluble Elastic Capsules.

Liquor Ergotæ Purificatus. Chlor-Anodyne. Tonga. Hoang-Nan. Menthol. Chaulmoogra Oil. Gurjun Balsam.

Goa Powder. Crude Petroleum Mass. Chian Turpentine. Concentrated Ext. Witch Hazel. Me rure or Mercurio Vegetal. Sugar Test Flasks. Empty Gelatine Capsules.