PAGES MISSING

SUBSCRIPTION RATE: \$3.00 a year; \$1.75, six months; \$1.00, three months; postpaid anywhere

The Canadian Engineer

Published Weekly - Established 1893

A Weekly Paper for Civil Engineers and Contractors

Including chiefly municipal, railroad, hydraulic, structural, highway and consulting engineers; surveyors; mine managers; contractors; and water works superintendents



ENGINEER'S BRANCH LIBRARY, ROOM 817

Index to Volume 37 L

July 1 to December 31, 1919

10636

 Published every Thursday by THE MONETARY TIMES PRINTING CO. OF CANADA, LIMITED

 HEAD OFFICE: CORNER CHURCH AND COURT STREETS, TORONTO, ONTARIO

 JAMES J. SALMOND, President and General Manager

 ALBERT E. JENNINGS, Assistant General Manager

 Telephone Main 7404, Branch Exchange connecting all Departments

 Cable Address: "Engineer, Toronto"

 WESTERN CANADA OFFICE: 1206 McArthur Building, Winnipeg

 G. W. Goodall, Western Manager

The Canadian Engineer

INDEX TO VOLUME 37

July 1 to December 31, 1919

A

d

- Abbott, C. E.; Flat Rate vs. Meters. 221. Abrams, Duff A.; Effect of Rodding Con-crete**. 491.
- Abrams, Duff A.; Effect of Vibration, Jigging and Pressure on Fresh Concrete. 192.
- Abrams, Duff A.; Experiments Show Effect of Fineness of Cement. 438. Act-Regulations Under Canada High-
- ways. 567. Action Follows Electrolysis - Court[†].
- 553. Activities-Engineers Favor Employ-
- ment[†]. 449. Adams, Thomas; Housing and Town
- Planning*. 435.
- Adams, Thomas; Municipal Engineers and Town Planning. 178. Adams, Thomas; Planning and Develop-
- ment of Cities in Ontario. 509. Adams, Thomas; Regional Planning of the Niagara District. 187. Adams, Thomas; The Planning of Land
- in Relation to Municipal and Social Problems. 472. Advance in Book Prices. 223.
- Advantages to Owners-Concreting in Cold Weather Offers Strong; A. E. Wells. 411.
- Advisory Board to Dominion Highway Branch Confers with Provincial Officials. 283.
- Aeroplanes in Business Life[†]. 285.
- Agents-Rensselaer Valve Co. Appoints. 299.
- Aid in Procuring Contracts—Financial Statements in; Daniel J. Hauer. 440. Air-Lift Pumping; Chas. J. Deem. 441. Air-Lift Pumping*; John Oliphant. 121. Alberta Industrial Congress. 256.
- Algæ in Irrigation Canal—Screen Wheel
- for Removal of; E. Court Eaton. 242. Alleys—Laying Water Mains in†. 134. American Association of Engineers[†]. 499.
- American Association of Engineers—No Room for Trade Unionism in En-gineering Profession, Say Directors of. 498.
- American Association of Engineers-Unique Membership Campaign Launch-
- ed by. 444. American Society for Municipal Im-provements—The. 419.
- American Water Works Association to be Held June 21–26, 1920, in Montreal —Fortieth Annual Convention. 381. Amherstburg Filter Plant*. 526.
- Amos, Arthur; Water Power Policies of the Quebec Government. 235. Analysis of Concrete Proportioning Theories*; Roderick B. Young. 487. Anderson, J. T. Noble; Pressures in Pen-
- stocks Caused by the Gradual Closing of Turbine Gates. 425.
- Andrew Carnegie-Death of. 247.
- Approval of Plans-Municipal Bureau's. 276

- Aqueduct Arbitration-Montreal. 281. Aqueduct Construction-Earth Slides in
- Winnipeg*; Douglas L. McLean. 469. Arbitration—Montreal Aqueduct. 281.
- Arbitration vs. Investigation[†]. 394. Architects Meet in Toronto. 353.
- Area Proportioning Method—Studies in Surface.; Llewellyn N. Edwards. 359. Areas by the Method of Co-Ordinates—
- Computing Cross-Section*; J. A. Mc-Donald.
- Armstrong, J.; Backfilling the Red River Tunnel*. 367.
- Armstrong, James Wadsworth; Some Observations and Experiences in the Operation of Coagulating Basins*. 405.
- Armstrong, John H§. 554. Armstrong Returns to Canada, William. 290.
- Armstrong, William; Mineral Resources of Canada, with Special Reference to
- Lignites and Their Treatment**. 482. Arthur Young Co.'s Classification-Ob-jections to. 275.
- Asphalt Association-The[†]. 499. Association of Canadian Building and Construction Industries Constitutiont. 394.
- Association of C.B. and C.I. News Notes. 356.
- Association of Canadian Building and Construction Industries Proposed Constitution. 381.
- Association of Engineers-Americant. 499.
- Association of Engineers-Unique Membership Campaign Launched by American. 444.
- Association-The Asphalt[†]. 499. Austin, R. N.; Test Shows 82.1% Overall Efficiency of Motor-Driven Centri-fugal Pumps*. 347. Auto Truck Peril for Hydrants†. 116.
- Award Highway Contracts Early! +. 499. Awards Rescinded-Ontario Highway;.

R

- Babbitt, H. E.; Economics of Reinforced Concrete Walls for Uncovered Reser-
- voirs*. 258. Babcock, H. A.; Riveted Joints for Steel Penstocks and Tanks*. 195.
- Backfilling the Red River Tunnel*; J. Armstrong. 367.
- Bacteriology of Water-Studies in the; Denis B. Wood. 179. Baird, Geo. H.§; 230.

321.

- Balbach, E.; Convenient Method of Cal-culating Trash Racks*. 137.
- Baldwin's Canadian Steel Corporation. 243.
- Baltimore—Proposed Schedule of Civic Salaries at. 393.
- Bare vs. Weatherproof Wirest. 357.
- Basins-Some Observations and Experiences in the Operation of Coagulating*; James Wadsworth Armstrong. 405

*Illustrated. **Letter to the Editor. †Editorial. ‡Author of Book Review. §Obituary.

- Bass, Frederic; The Relation of the Engineering Profession to Engineering Education. 185.
- Bates, P. H.; Cements Producing Quick-Hardening Concrete. 113.
- Beall, John S.; Highways to Lower the High Cost of Living. 332. Beams—Doubly Reinforced Concrete*; E. Montgomery. 471. Bear River Bridge—The; A. T. Mac-
- donald. 311.
- Beaudin, J. A. A.; Piecework System in Meter Reading. 534. Beck, Edw. H.; Quantity Surveys vs. "Payment"**. 376. Belle Isle Dam—Strait of†. 485. Belle Isle Straits to Change Newfound-lend's Climate Propose Dem Accord
- land's Climate-Propose Dam Across. 316.
- Belleville, Ont., Water Supply*. 439. Bents—Formulæ for One-Story and Two-Story*; E. Maerker. 213. Bill Classifying Civil Service—Council of
- the Engineering Institute Supports. 407.
- Blanchard, Arthur H.; Education of Highway Engineers. 276.
- Blanchard's Appointment Prof.**; H. E. Riggs. 236.
- Blasting Explosive—TNT as a; Charles E. Munroe and Spencer P. Howell. 170.
- Block Units for Homes of Moderate Price-Lot and; Arthur Coleman Comey. 425.
- Blocks for Toronto Breakwater-Making Concrete*; Frederick Phillips. 119.
- Board Encountered Difficulties-Lignite. 216.
- Bond Premiums on Government Contracts. 222.
- Book Prices-Advance in. 223.
- Books Reviewed:-
 - Cost-Keeping and Construction Accounting, by G. Ed. Ross. 508. General Lectures on Electrical En-
 - gineering, by Dr. Charles Proteus
 - Steinmetz, reviewed by A. H. Hull. 326.
- "Bore for Power!" Says Sir Chas. Parsons. 417.
- Boulevard-Toronto's Marginal*; Reginald B. Evans. 543. Bowden, W. A.; Canada's Canal System.
- 243.
- Breakwater-Making Concrete Blocks
- for Toronto*; Frederick Phillips. 119. Bricknell, F. W.; Some Lessons and Prob-lems. 337.
- Bridge Inspection Points Requiring Special Observation and Investigation
- in; Herbert C. Keith. 145. Bridge-The Bear River; A. T. Mac-
- donald. 311.
- Bridging at the Front—Heavy Steel Highway*; A. C. Oxley. 377. Briquettes Next August—Lignite. 407.

British Columbia - Report on Water

British Columbia-Forests of †. 193. British Columbia-Power in†. 413.

Powers of*. 461.

- Columbia Road Construction British in. 572.
- British Columbia-Roads of. 506.

Index

- British Columbia Technical Association. 448.
- Columbia Water Powers of. British 223.
- British Columbia-Water Powers oft. 466.
- British Engineering Standards Reports. 294.
- British Industries Fair. 106.

- British Optical Firms Busy[†]. 431. Broken 24-in. Water Main—An Experi-ence with a; S. L. Etnyre. 444. Brookman, F. W.; Collection and Dis-posal of Refuse in the Future. 207.
- Brown, Stephen Pearson§. 536. Con-
- Brownridge, Charles; Problems C fronting Municipal Engineers. 282. Bureau Quebec Municipalities' En-
- gineering[†]. 413. Bureau's Approval of Plans-Municipal.
- 276.
- Business Life-Aeroplanes int. 285.

- C Calculating Trash Racks - Convenient Method of*; E. Balbach. 137.
- Campaign Launched by American Association of Engineers-Unique Membership. 444. Campbell, Duncan McD.§. 414. Canada—Central Electric Stations in†.
- 571.
- Canada Highways Act Regulations
- Under. 567. Canada Must Develop Her Great Fuel Resources; Arthur V. White. 349. Canada—Production of Coal in*; F. D.
- Gray. 238.
- Canada To-day-The Railway Situation in. 529.
- Canada's Canal System; W. A. Bowden. 243.
- Canada's Dependence on Electric Power.
- 135. Canada's Fuel Problem[†]. 173.
- Canada's Fuel Problem-Some National and International Aspects; Arthur V. White. 141.
- Canada's Needs of the Hour-Efficiency, Production and Conservation[†]. 321.
- Canadian Building and Construction In-dustries Constitution—Association of; 394
- Canadian Building and Construction In-dustries-G. B. Greene Heads Ottawa Branch. 561.
- Canadian Building and Construction Industries Now Has Dominion Charter. 458
- Canadian Building and Construction Industries Proposed Constitution-Association of. 381.
- Canadian Engineering Standards Association. 320.
- Canadian Good Roads Association. 288.
- Canadian Mining Institute Comment on Classification[†]. 394. Classification[†]. 394. Canadian Steel Corporation—Baldwin's.
- 243.
- Canal Diversion Chicago Drainage[†]. 431.
- Canal for Niagara-Proposes Drainage. 274.
- Canal—Progress of Queenston—Chip-pawa Power*. 249.
- Canal System-Canada's; W. A. Bowden. 243.
- Case, E. D.; Water Waste Control by House Inspections with District Metering. 163.
- Cauchon, Noulan; Ethical and Practical Sides of Town Planning. 512. *Illustrated. **Letter to the Editor. †Editorial. ‡Author of Book Review. §Obituary.

- Cauchon, Noulan; Town Planning, with Special Reference to Ottawa. 455, 477. Cement Co., Owen Sound-Federal. 412. Cement-Experiments Show Effect of
- Fineness of; Duff A. Abrams. 438. Cements Producing Quick-Hardening Concrete; P. H. Bates. 113.
- Central Electric Stations in Canada†.
- 571. Central Health Laboratory Required[†]. 152.
- Centrifugal Pump-Test Shows 82.1% Over-all Efficiency of Motor-Driven*; R. N. Austin. 347.
- Centrifugal Pumps--Horsepower Requirements of*: 237.
- Charter-Canadian Building and Construction Industries Now Has Dominion. 458.
- Chicago Drainage Canal Diversion[†]. 431. China-Engineering Opportunities in**;
- P. E. Doncaster. 481. Chlorination and Its Effect on Typhoid Fever—Advance in; John Kienle. 120. Christie, Fred.; Trade Unionism and Engineers**. 551.
- Cities for To-morrow-Zoning; W. J. Donald. 510.
- Cities in Ontario-Planning and Develop-
- ment of; Thomas Adams. 509. Citizen ?- Are You an Unresponsive†.
- 265.
- Civic Development-Reconstruction and; C. H. Mitchell. 423.
- Civic Salaries at Baltimore—Proposed Schedule of. 393.
- Civil Service-Council of the Engineering Institute Supports Bill Classifying. 407.
- Civilization—Electricity and. 283. Clamer, Gwilliam H.; Standardization. 225.
- Classification and Salaries of Engineers. 397.
- Classification-Canadian Mining Institute Comment on[‡]. 394.
- to Classification - Objection Arthur Young Co.'s. 275.
- Classification of E.I.C. Memberst. 303.
- Classifying Civil Service-Council of the Engineering Institute Supports Bill. 407.
- Clearing House for Information-Why Quebec Municipalities Should Have; Charles A. Mullen. 569.
- "Closing" the Profession in England†.
- Closure-Pressure Rise Caused by Gradual Gate*; Norman R. Gibson. 269.
- Coagulating Basins-Some Observations and Experiences in the Operation of*; James Wadsworth Armstrong. 405.
- Coal in Canada-Production of*; F. D. Gray. 238.
- Cobourg, Ont., Reconstruction of Water Works at*; A. E. Davison. 287. Cold Weather—Concreting in*. 516.
- Cold Weather Offers Strong Advantages to Owners-Concreting in; A. E. Wells. 411.
- Cole, A. B.; World's Most Powerful Prime Mover*. 125. Concreting in Cold Weather Offers
- Strong Advantages to Owners; A. E. Wells. 411.
- Collection and Disposal of Refuse in the Future; F. W. Brookman. 207. Comey, Arthur Coleman; Lot and Block Units for Homes of Moderate Price. 425.
- Commission-Nova Scotia Powert. 431. Commission-Nova Scotia Power. 458. Committee for Montreal Convention.
 - 458.

- Committee-Report of Joint Committee Technical Organizations Statust: 517.
- Committee to Joint Committee of Technical Organizations-Report Presented by Status. 501.
- Compensation Committee-Progress by Engineering Council's. 109.
- Compensation Ontario Hydro Asks. 264.
- Computing Cross-Section Areas by the Method of Co-Ordinates*; J. A. Mc-Donald. 561.
- Concrete Beams-Doubly Reinforced*; E.
- Montgomery. 471. Concrete Blocks for Toronto Breakwater
- -Making*; Frederick Phillips. 119. Concrete Cements Producing Quick-Hardening; P. H. Bates. 113.
- Concrete Construction-Significance of Cracks in Reinforced; Stanley H. Harris. 333.
- Concrete-Economics of Placing†. 535. Concrete-Effect of Rodding**; Duff A. Abrams. 491.
- Concrete-Effect of Rodding*; F. E. Giesecke. 217.
- Concrete-Effect of Vibration, Jigging A. and Pressure on Fresh; Duff Abrams. 192.
- Concrete Hardening-Acceleration of. 106.
- Concrete Houses-Conference on. 568.
- Concrete Materials-Proportioning oft. 375.
- -Preparation of Specifications Concretefor; I. F. Morrison. 160.
- Concrete-Proportioning Investigation oft. 517. Concrete — Proportioning of Pit-Run Gravel for*; Prof. R. W. Crum. 165. Concrete-Proportioning Theories — An-alysis of*; Roderick B. Young. 487. Concrete Railway Track Support*. 277.

Concrete Road Construction Gangs-the

Gillette. 244. Concrete Road Construction — Recom-

Organization of Efficient; Halbert P.

mended Practice of Mississippi Valley

State Highway Departments for. 260.

Concrete Road Slabs from Wheels of

Heavy Trucks-Stresses in. 264. Concrete Sands-Fine-Grained; F. E.

Concrete Walls for Uncovered Reservoirs

Concrete Wharf-Suggested Standard*;

Conference at Hamilton-Town Plan-

Conference at Ottawa-Joint Town-Plan-

Conference-The National Industrial[†].

Hour - Efficiency, Production andt.

Constituents of Garbage-Recovery of

Constituents of Garbage-Recovery of Valuable; Samuel A. Greeley. 495.

Constitution-Association of Canadian Building and Construction Industriest.

Constitution-Association of Canadian

Building and .Construction Industries

Conference-Inland Waterways. 494.

Conference on Concrete Houses. 568.

Congress-Alberta Industrial. 256.

Congress-National Industrial. 257. Conservation Canada's Needs of the

Valuable**; J. G. Pickard. 508.

at Detroit - Inter-Profes-

Concreting in Cold Weather*. 516.

-Economics of Reinforced*; H. E.

Giesecke. 279.

Babbitt. 258.

C. R. Coutlee. 140.

ning. 486, 514.

sional[†]. 466.

ning. 403.

Conference

357.

321.

394.

Proposed. 381.

- Construction Gangs-The Organization of Efficient Concrete Road; Halbert P. Gillette. 244.
- Construction of Highways Problems Affecting Design and; W. G. Thompson. 484.
- Construction-Significance of Cracks in Reinforced Concrete; Stanley H. Harris. 333.
- Consulting Engineering Ethics[†]. 246.
- Consulting Firm, Gore, Nasmith & Storrie, to Specialize in Public Health -New. 322.
- Consumption-Metering and Water; H. P. T. Matte. 181.
- Contract—An Improved Cost-Plus[†]. 152. Contract - Cost-Plus-Fixed-Fee; A. E. Wells. 301.
- Contract-Cost-Plus-Fixed-Fee**; J. A. L. Waddell. 522.

- Contract Forms[†]. 210. Contract-Letting Made Practicable Ideal^{*}; Dr. J. A. L. Waddell. 527.
- Contract Prices Should Lead Neither to Postponement Nor to Day Labor-High. 283.
- Contractor The Logical; William S.
- Wollner. 480. Contractors for Estimating—The Case Against Payment to; William Graves Smith. 331
- Contractors for Estimating-The Kelley
- System of Payment to. 315. Contractor's Salary as "Overhead"— The; J. F. Lidral. 479. Contracts—Bond Premiums on Govern-
- ment. 222.
- Contracts Early! Award Highway[†]. 499.
- Contracts-Financial Statements on Aid in Procuring; Daniel J. Hauer. 440.
- Contracts Protection of Owners on Cost-Plus*; F. A. Wells. 323.
- Contracts vs. Percentage Contracts— Unit Price; W. L. Darling. 131. Convention—Committee for Montreal.
- 458. Convention-New England Water Works.
- 374.
- Cooper, Theodore§. 286.
- Co-Ordinates-Computing Cross-Section Areas by the Method of*; J. A. Mc-Donald.
- Corner-Protecting Iron and Steel Standpipes from. 368. Corrugated Paper Used to Separate Wood Block in Paving St. Thomas Track Allowance*; John Stanley Cran-dell 555
- dell. 525. Cost of a Mile of Road*; George A.
- Cost of Living—Highways to Lower the High; John S. Beall. 332.
- Cost-Plus Contract—An Improved[†]. 152. Cost-Plus Contracts—Protection of Own-ers on^{*}; F. A. Wells. 323. Cost-Plus-Fixed-Fee Contract; A. E. Wells 201
- Wells. 301. Cost-Plus-Fixed-Fee Contract**; J. A. L.
- Waddell, 522. Cottrell, G. Gordon; Some Aspects of the Salvage and Wrecking Business. Council's Compensation Committee-Pro-
- gress by Engineering. 109. Courses U.S. Engineering
- Committee on Curricula Opposes Pre-Council's sent Adoption of Six-Year Engineering. 443.
- Court Action Follows Electrolysis⁺. 553. Coutlee, C. R.; Metric System Revised**; 193
- Coutlee, C. R.; Present System is Con-venient**. 173.

- Coutlee, C. R.; Suggested Standard Concrete Wharf*. 140.
- Cracks in Reinforced Concrete Construction-Significance of; Stanley H.
- Harris. 333. Crandell, John Stanley; Corrugated Paper Used to Separate Wood Block in Paving St. Thomas Track Allowance*. 525.
- Crandell, J. S.; Patrol Maintenance on Hard Surface Roads*. 542.
- Creager, William P.; Pressures in Pen-stocks Caused by the Gradual Closing of Turbine Gates. 434.
- Cross-Section Areas by the Method of Co-Ordinates-Computing*; J. A. Mc-Donald. 561.
- Crum, Prof. R. W.; Proportioning of Pit-Run Gravel for Concrete*. 165. Crushers—Large, Portable Road*; R. R.
- Shafter. 274.

D

- Dam Across Belle Isle Straits to Change Newfoundland's Climate - Propose. 316.
- Dam-Strait of Belle Isle⁺. 485. Dams-Effect of Water Uplift on Overturning of*; Erwin Maerker. 433
- Dams-Effect of Water Uplift on Over-turning of***; E. Maerker. 491.
- Dams Proposed for St. Lawrence River -Four. 545.
- Dams-Water Pressure Under†. 449. Darling, W. L.; Unit Price Contra vs. Percentage Contracts. 131. Contracts
- Davison, A. E.; Reconstruction of Water Works at Cobourg, Ont.*. 287. Day Labor—High Contract Prices Should
- Lead Neither to Postponement Nor to. 283.
- Dayton 10,000,000-Gal. Reservoir at. 369.
- Death Rate-Garden City's Low Infant. 513.
- Death Rates-Sanitation and Municipal; George A. Soper. 475. Deem, Chas. J.; Air-Lift Pumping. 441.
- Denis, L. G.; Detection of Water Waste. 187.
- Denis, L. G.; Super-Power Plants. 243. Depreciation to Investment—The Rela-tion of; W. C. Hawley. 127. Design and Construction of Highways—
- Problems Affecting; W. G. Thompson. 484
- Detroit Inter-Professional Conference at[†]. 466. De Vall, C.L.; Frost Heaves Street Rail-
- way Paving Slabs in Edmonton*. 493. Development of Cities in Ontario-Plan-
- ning and; Thomas Adams. 509. Development of Hamilton Harbor-Pro-
- posed*; John M. Wilson. 537.
- Development of the South Shore of the St. Lawrence River Opposite the City of Montreal-The Future*. 532.
- Development on the Seguin River-Hydro-Electric*. 231.
- Development-Reconstruction and Civic; C. H. Mitchell. 423.
- Development-Town Planning in Rela-tion to Industrial; C. W. Kirkpatrick.
- 524. Diehl, George C.; Cost and Service of
- New York State Highways. 190. Difficulties-Lignite Board Encountered.
- 216.
- "Direct Oxidation" Experimental Sewage Treatment Plant at Easton, Pa.-Operating Results of*. 389. Disease—More Flushing, Less[†]. 571.

*Illustrated. **Letter to the Editor. †Editorial. ‡Author of Book Review. §Obituary.

Disposal of Refuse in the Future-Collection and; F. W. Brookman. 207.

Disposal Problem-Present Status of the Sewage; Dr. George G. Nasmith. 519

Index

- Disposal Problem-Toronto's Sewaget. 339.
- Diversion Chicago Drainage Canalt. 431.
- Dobson, John§. 572.
- Dominion Charter-Canadian Building and Construction Industries Has No. 458
- Dominion Highways Branch Confers with Provincial Officials Advisory
- Board to. 283. Donald, W. J.; Zoning Cities for Tomorrow. 510.
- Doncaster, P. E.; Engineering Oppor-tunities in China**. 481.
- Downey, Joseph A.§. 486. Drafting Practice—Rules for. 388.
- Drafting Practice-Rules for**; Gerald Hamilton. 432.
- Draftsmen's Association Organized. 244. Drainage and Foundations-Road; Geo. Hogarth. 300.
- Drainage Canal Diversion Chicago[†]. 431.
- Drainage Canal for Niagara-Proposes. 274.
- Draney, J. R.; Correction**. 170.
- Drifting Sand Filters at Toronto-Operation of*; Norman J. Howard. 341.
- Drifting Sand Filtration in Toronto**; George A. Johnson. 507.
- Duff, Louis Blake; The Town Plan and
- the Factory. 544. Duren, George A.; The Cost of a Mile of Road*. 161.

E

Earth Slides in Winnipeg Aqueduct Construction*; Douglas L. McLean. 469. Earthwork—How to Reduce Risks in;

Eastern Canada—Town Planning in. 284. Eastern Part of York Township, Ont.—

mended for*. 540. Easton, Pa.; Operating Results of "Direct Oxidation" Experimental Sew-

Eaton, E. Court; Screen Wheel for Removal of Algæ in Irrigation Canal.

Economic Values in Sewage and Sewage

Economics of Placing Concrete[†]. 535. Edmonton—Frost Heaves Street Rail-way Paving Slabs in^{*}; C. L. De Vall.

Edmonton Public Utilities Improving.

Education-The Relation of the Engineering Profession to Engineering; Frederic Bass. 185.

Education of Highway Engineers; Ar-thur H. Blanchard. 276. Edwards, Llewellyn N.; Studies in Sur-

ments Show; Duff A. Abrams. 438. Effect of Rodding Concrete**; Duff A.

Abrams. 491. Effect of Water Uplift on Overturning of Dams***; E. Maerker. 491.

Efficiency, Production and Conservation Canada's Needs of the Hour[†]. 321.

Elections-Engineering Institute. 211,

257, 357, 450, 531. Electric Power—Canada's Dependence

face Area Proportioning Method*. 359. Effect of Fineness of Cement-Experi-

age Treatment Plant at*. 389.

Sludge; Raymond Wells. 563. Economical Size of Pipe for Given Loss of Head*; Prof. E. W. Rettger. 148.

\$2,357,000 Sewerage Scheme Recom-

Halbert P. Gillette. 224.

242.

493.

126.

on. 135.

E

Electric Power-Widening Radius for. 476.

Electric Stations in Canada-Central†. 571.

Electricity and Civilization. 283.

Index

- Electrification-The Prospects of Rail-
- road; F. H. Shepard. 387. Electrolysis - Court Action Followst.
- Elevator Investigation-Port Colbornet. 229.
- Employment Activities-Engineers Favor[†]. 449.
- Bureau Quebec Munici-Engineering Bu palities[†]. 413.
- Council's Compensation Engineering Committee—Progress by. 109. Engineering Courses—U.S. Engineering
- Council's Committee on Curricula Opposes Present Adoption of Six-Year. 443.

Engineering Ethics-Consulting[†]. 246.

- Engineering in Modern Warfare-Light Railway*; Lieut. C. H. R. Fuller. 101.
- Engineering Institute Elections. 211, 257, 357, 450, 531. Engineering Institute of Canada Mem-
- bers-Classification of t. 303. Engineering Institute of Canada-On-
- tario Provincial Division. 500. Engineering Institute of Canada Presi-dent-R. A. Ross to be. 414.
- Engineering Institute Supports Bill Classifying Civil Service-Council of the. 407.
- Engineering Opportunities in China**; P. E. Doncaster. 481.
- Engineering Profession, Say Directors of American Association of Engineers
- -No Room for Trade Unionism. 498. Engineering Profession to Engineering Education-The Relation of the; Frederic Bass. 185.
- Engineering Sta Canadian. 320. Standards Association -
- Engineering Standards Reports-British. 294.
- Engineering-Usefulness of Vegetation in Maritime*; E. T. P. Shewen. 32 Engineering Work at the Front†. 553. 327.
- Engineers-American Association oft. 499
- Engineers and Town Planning-Municipal; Thomas Adams. 178.
- Engineers-Classification and Salaries of. 397.
- -Education of Highway; Ar-Engineersthur H. Blanchard. 276.
- Engineers Favor Employment Activitiest. 449.
- Engineers-Problems Confronting Municipal; Charles Brownridge. 282.
- Engineers-Salary Schedule for Highwayst. 571.
- Engineers-Trade Unionism and**; Fred. Christie. 551.
- Engineers-Trade Unionism and**; N. C. Mills. 562.
- Engineers-Unique Membership Campaign Launched by American Association of. 444.
- England-"Closing" the Profession in†. 535.
- Essex Border Water Works. 567.
- Establish an "Interesting Corner"[†]. 303.
- Estimates-Supplementary. 124. Estimates-To Consider Pay for. 434.
- Estimating-H. W. Nelson's Plan of Payment for. 445.
- Estimating-The Case Against Payment to Contractors for; William Graves. Smith. 331.
- Estimating-The Kelley System of Payment to Contractors for. 315.

- Ethical and Practical Sides of Town Planning; Noulan Cauchon. 512.
- Ethics-Consulting Engineering[†]. 246. Etnyre, S. L.; An Experience with a Broken 24-in. Water Main. 444.
- Evans, Reginald B.; Toronto's Marginal Boulevard*. 543.
- Expenses Effect of the War Upon Water Works' Revenues and; Leonard Metcalf. 111.
- Experimental Sewage Treatment Plant at Easton, Pa.—Operating Results of "Direct Oxidation"*. 389.
- Explosive-TNT as a Blasting; Charles E. Munroe and Spencer P. Howell. 170. Exports-Large Imports and[†]. 413.

F

- Factory-The Town Plan and the; Louis Blake Duff. 544.
- Fair Play for the G.T.R.[†]. 321.
- Federal Cement Co., Owen Sound. 412. Ferry Service-Saskatchewan's Public*;
- G. A. Palmer. 523. Field - Mathematicians Enter Indus-
- trial†. 229. Filter Manufacturing Co.-Agents for Roberts, 108.
- Filter Plant—Amherstburg*. 526.
- Filter Plant-Proposed Peterboro'. 552.
- Filters at Toronto-Operation of Drifting Sand*; Norman J. Howard. 341.
- Filters at Toronto-Operation of Slow Sand; Norman J. Howard. 317.
- Filtration in Toronto-Drifting Sand**; George A. Johnson. 507.
- Filtration Works, Montreal-Point St.
- Charles*. 155. Financial Statements on Aid in Procuring Contracts. Daniel J. Hauer. 440.
- Financing of Highway Improvements;
- J. E. Pennybacker. 132. Fineness of Cement-Experiments Show
- Effect of; Duff A. Abrams. 438. Fire Lines—Water Departments and Private; Dow R. Gwinn. 335.
- Fires-Generator. 239.
- Flate Rate vs. Meters; C. E. Abbott. 221. Flushers Effect Big Savings-Motor; 553.
- Flushing and Cleaning Water Mains;
- William Molis. 418. Flushing, Less Disease—More†. 571
- Forests of British Columbia[†]. 193.
- Forms-Contract[†]. 210.
- Formulæ for One-Story and Two-Story Bents*; E. Maerker. 213. Foss, C. O.; Undeveloped Water Powers
- of New Brunswick. 310.
- Foundations-Road Drainage and; Geo. Hogarth. 300.
- Front—Engineering Work at the†. 553. Front—Heavy Steel Highway Bridging at the*; A. C. Oxley. 377. Front—Mining Methods and Tunnelling
- at the*; Capt. Jas. A. Knight. 556. Frost Heaves Street Railway Paving Slabs in Edmonton*; C. L. De Vall.
- 493. Fuel Problem-Canada'st. 173.
- Fuel Problem-Some National and International Aspects - Canada's; Arthur V. White. 141.
- Fuel—Pulverized[†]. 485. Fuel Resources—Canada Must Develop Her Great; Arthur V. White. 349. Fuller, Lieut. C. H. R.; Light Railway
- Engineering in Modern Warfare*. 101.
- Future Development of the South Shore of the St. Lawrence River Opposite the City of Montreal-The*. 532.
- *Illustrated. **Letter to the Editor. †Editorial. ‡Author of Book Review. §Obituary.

Gangs-The Organization of Efficient Concrete Road Construction; Halbert P. Gillette. 244.

G

- Garbage-Recovery of Valuable Con-
- stituents of**; J. G. Pickard. 508. Garbage Recovery of Valuable Con-
- stituents of; Samuel A. Greeley. 495. Garden City's Low Infant Death Rate.
- 513. Gasoline-Road Tax ont. 173.
- Gate Closure-Pressure Rise Caused by Gradual*; Norman R. Gibson. 269, 295.
- Gates—Pressures in Penstocks Caused by the Gradual Closing of Turbine; Eugene Halmos. 328.
- Gates-Pressures in Penstocks Caused by the Gradual Closing of Turbine**; Eugene Halmos. 481.
- Gates-Pressures in Penstocks Caused by the Gradual Closing of Turbine*; Ford Kurtz. 407.
- Gates-Pressures in Penstocks Caused by the Gradual Closing of Turbine; J. T. Noble Anderson. 425.
- Gates-Pressures in Penstocks Caused by the Gradual Closure of Turbine; Minton M. Warren. 356.
- Gates-Pressures in Penstocks Caused by the Gradual Closing of Turbine*; Otto V. Kruse. 370. Gates—Pressures in Penstocks Caused
- by the Gradual Closing of Turbine*; R. D. Johnson.
- Gates-Pressures in Penstocks Caused by the Gradual Closing of Turbine; William P. Creager. 434. Generator Fires. 239.

Gibson, Norman R.; Pressure Rise Caused by Gradual Gate Closure*. 269, 295.

Giesecke, F. E.; Effect of Rodding Con-

Giesecke, F. E.; Fine-Grained Concrete Sands. 279. Gillette, Halbert P.; How to Reduce

Risks in Earthwork. 224. Gillette, Halbert P.; The Organization

Gangs. 244. Gilpin, F. H.; New Stone and Gravel

Goiter-Relation Between Water Supply

"Good Roadsters"-Six Hundred Mani-

Gore, Nasmith & Storrie, to Specialize in

Government Contracts-Bond Premiums

Gradual Gate Closure—Pressure Rise Caused by*; Norman R. Gibson. 269.

Gravel for Concrete-Proportioning of Pit-Run*; Prof. R. W. Crum. 165.

Gravel Roads Insured by Surface Treat-

ment-New Stone and; F. H. Gilpin.

Gray, F. D.; Production of Coal in Can-ada*. 238. Greeley, Samuel A.; Recovery of Valu-able Constituents of Garbage. 495.

Greene Heads Ottawa Branch, Canadian

G.T.R.-Fair Play for the[†]. 321.

Guarantees-Pavement[†]. 553.

G.T.R.-Government Control of. 393. Guarantees for Pavements on Roads and

Streets-Economic Status of. 492.

Gwinn, Dow R.; Water Departments and Private Fire Lines. 335.

Building and Construction Industries-

Government Control of G.T.R. 393.

Public Health-New Consulting Firm.

of Efficient Concrete Road Construction

Roads Insured by Surface Treatment.

crete*. 217.

280.

322.

280.

G. B. 561.

and. 326.

toba. 493.

on. 222.

- Hall, Samuel; Stream Flow and Percolation Water^{*}. 291, 313. Halmos, Eugene; Pressures in Penstocks
- Caused by the Gradual Closing of Turbine Gates. 328.
- Halmos, Eugene; Pressures in Penstocks Caused by the Gradual Closing of Tur-bine Gates**. 481.
- Hamilton, Gerald; Rules for Drafting Practice**. 432.
- Hamilton Harbor Proposed Development of*; John M. Wilson. 537. Hamilton, Ont.—Mountain Highways at.
- 383.
- Hamilton Town Planning Conference at. 486, 514.
- Harbor Commission's Work-Toronto. 561.
- Harbor—Proposed Development of Ham-ilton*; John M. Wilson. 537. Hard Surface Roads—Patrol Mainten-ance on*; J. S. Crandell. 542.
- Harris, Stanley H.; Significance of Cracks in Reinforced Concrete Con-struction. 333.
- Harris, Wm. Dale§. 358.
- Hauer, Daniel J.; Financial Statements on Aid in Procuring Contracts. 440.
- Hawley, W. C.; The Relation of Depreciation to Investment. 127.
- Head-Economical Size of Pipe for Given Loss of*; Prof. E. W. Rettger. 148.
- Health Laboratory Required-Centralt. 152.
- Heaves Street Railway Paving Slabs in Edmonton—Frost*; C. L. De Vall. 493.
- Henry, Gabriel; Progressive Method of Road Improvement. 203.
- High Contract Prices Should Lead Neither to Postponement Nor to Day Labor. 283.
- High Cost of Living—Highways to Lower the; John S. Beall. 332.
- High Falls-Hydro-Electric Power Development at*. 451.
- Higher Price Level-World is on; T. S. Holden. 218.
- Highway Awards Rescinded-Ontario[†]. 321.
- Highway Bridging at the Front—Heavy Steel*; A. C. Oxley. 377. Highway Contracts Early! Award†.
- 499
- Highway Engineers-Education of; Arthur H. Blanchard. 276.
- Highway Engineers Salary Schedule fort. 571.
- Highway Improvements—Financing of; J. E. Pennybacker. 132.
- Highway Pavements-Cost and Life of New York State. 242.
- Highway Traffic Association-National. 561.
- Highway Traffic Regulations. 281.
- Highways Act-Regulations Under Can-
- ada. 567. Highways at Hamilton, Ont., Mountain. 383.
- Highways Branch Confers with Pro-vincial Officials—Advisory Board to
- Dominion. 283. Highways—Cost and Service of New York State; George C. Diehl. 190.
- Highways-Problems Affecting Design and Construction of; W. G. Thompson. 484.
- Highways to Lower the High Cost of Living; John S. Beall. 332.
 Hogarth, Geo.; Road Drainage and Foun-dations. 300.
 Holden, T. S.; World is on Higher Price Level. 218.

- Holland, Ray Kingsbury; Reconstruction of Small Water-Power Plants. 353.
- Homes of Moderate Price-Lot and Block Units for; Arthur Coleman Comey. 425.
- Hopewell Proposed Tidal Power De-velopment at*; W. Rupert Turnbull. 362
- Horsepower Requirements of Centrifugal Pumps*. 237.
- Horton, Robert E.; Water Expectancy in Tunnels, Mines and Deep Wells in Homogeneous Rocks. 110.
- Houses-Conference on Concrete. 568 Housing and Town Planning*; Thomas
- Adams. 435. Howard, Norman J.; Operation of Drift-ing Sand Filters at Toronto*. 341.
- Howard, Norman J.; Operation of Slow Sand Filters at Toronto. 317. Howell, Spencer P.; TNT as a Blasting
- Explosive. 170.
- Hull, A. H.‡. 326. Hydrants—Auto Truck Peril for[‡]. 116. Hydro Asks Compensation - Ontario. 264.
- Hydro-Electric Development on the Seguin River*. 231.
- Hydro-Electric Power Development at High Falls*. 451. Hydro-Electric Power Plants for Nova
- Scotia—Two New. 552. "Hydro"—Suit Against Ontario†. 553.

- Imports and Exports-Large[†]. 413. Improvement Progressive Method of
- Road; Gabriel Henry. 203. Improvements-Financing of Highway;
- J. E. Pennybacker. 132. Improvements The American Society for Municipal. 419.
- Industrial Conference-The National[†]. 357.
- Industrial Congress—Alberta. 256. Industrial Congress—National. 257.
- Industrial Development-Town Planning
- in Relation to; C. W. Kirkpatrick. 524. Industrial Field Mathematicians Enter†. 229.
- Industries Fair-British. 106.
- Infant Death Rate-Garden City's Low. 513.
- Inland Waterways Conference. 494.
- Inspection-Points Requiring Special Observation and Investigation in Bridge; Herbert C. Keith. 145.
- Institute Elections Engineering. 211, 257, 357, 450, 531.
- Institute of Canada-Town Planning. 340.
- "Interesting Corner" Establish ant. 303.
- Inter-Professional Conference at De-
- troit[†]. 466. Interswitching Problem—Owen Sound's[†]. 210
- Investigation-Arbitration vs.t. 394.
- Investigation of Concrete-Proportioning.† 517.
- Investigation-Port Colborne Elevatort. 229.
- Investment-The Relation of Deprecia-
- tion to; W. C. Hawley. 127. Investment—Water Meters a Profitable; W. H. Randall. 459.
- Irrigation Canal-Screen Wheel for Removal of Algæ in; E. Court Eaton. 242.

1

Jackson, Sir John§. 554. Japanse Decision on Trade Marks. Japanese Water Power Survey. 170. 330. *Illustrated. **Letter to the Editor. †Editorial. ‡Author of Book Review. §Obituary.

- Johnson, George A.; Drifting Sand Fil-tration in Toronto**. 507.
- Johnson, R. D.; Pressures in Penstocks Caused by the Gradual Closing of Turbine Gates*. 385.
- Joint Committee of Technical Organiza-tions Report Presented by Status Committee to. 501.
- Joint Committee of Technical Organizations Status Committee-Report of[†]. 517.
- Joints for Penstocks-Riveted[†]. 210. Joints for Steel Penstocks and Tanks-Riveted*; H. A. Babcock and J. R.
- Montague. 195. Jones, T. M.; Test of Riverdale Pump, Toronto*. 418.

K

- Keith, Herbert C.; Points Requiring Special Observation and Investigation in Bridge Inspection. 145.
- Kelley System of Payment to Contractors for Estimating-The. 315. Kienle, John; Advance in Chlorination
- and Its Effect on Typhoid Fever. 120. Kipawa Co.'s Pulp Mill and Power De-

265.

152.

216.

482.

425. Low, James§.

Adams. 472.

Bricknell. 337.

Wollner. 480.

- velopment*. 305. Kirkpatrick, C. W.; Town Planning in Relation to Industrial Development. 524.
- Knight, Capt. Jas. A.; Mining Methods and Tunnelling at the Front*. 556. Kruse, Otto V.; Pressures in Penstocks
- Caused by the Gradual Closing of Turbine Gates*. 370. Kurtz, Ford; Pressures in Penstocks
- Caused by the Gradual Closing of Turbine Gates*. 407.

L

Labor-Modern Machinery Supersedingt.

Laboratory Required-Central Health*.

Land in Relation to Municipal and Social

Laying Water Mains in Alleys[†]. 134. Legislation—More Discussion on. 106. Legislation—U.S. Water Power. 408.

Lessons and Problems-Some; F. W.

Level-World is on Higher Price; T. S.

Holden. 218. Lidral, J. F.; The Contractor's Salary as "Overhead." 479. Lift-Pumping—Air; Chas. J. Deem. 441. Lignite Board Encountered Difficulties.

Lignites and Their Treatment-Mineral

Resources of Canada, with Special Reference to**; William Armstrong.

Living-Highways to Lower the High Cost of; John S. Beall. 332.

Logical Contractor - The; William S.

Loss of Head—Economical Size of Pipe for Given*; Prof. E. W. Rettger. 148.

Lot and Block Units for Homes of Mod-erate Price; Arthur Coleman Comey.

M Macadam Roads-Construction of Water-

407.

Lignite Briquettes Next August.

Life-Aeroplanes in Business[†]. 285. Lines-Water Departments and Private

Fire; Dow R. Gwinn. 335.

414. Lower the High Cost of Living-High-

ways to; John S. Beall. 332. Lyman, Frank J.§. 395.

Bound; A. Paradis. 175.

Problems-The Planning of; Thomas

H

Macdonald, A. T.; The Bear River Bridge. 311.

- Machinery Superseding Labor-Modern[†]. 265.

Index

- MacKenzie, A. C.S. 194. Maerker, Erwin; Effect of Water Uplift on Overturning of Dams*. 433. Maerker, E.; Effect of Water Uplift on
- Overturning of Dams***. 491. Maerker, E.; Formulæ for One-Story
- and Two-Story Bents*. 213. Main—An Experience with a Broken 24-
- in. Water; S. L. Etnyre. 444.
- -Flushing and Cleaning Water; Mains-William Molis. 418.
- Mains in Alleys-Laying Water[†]. 134.
- Mains in Montreal South, Que.-Cost of Constructing Sewers and Water. 429. Maintenance on Hard Surface Roads-
- Patrol*; J. S. Crandell. 542. Manitoba "Good Roadsters"—Six Hun-
- dred. 493. Marginal Boulevard-Toronto's*; Regi-
- nald B. Evans. 543.
- Maritime Engineering Usefulness of Vegetation in*; E. T. P. Shewan. 327. Mason, William P.; Swimming Pool Man-
- agement. 459. Materials-Proportioning of Concrete[†]. 375.
- Mathematicians Enter Industrial Field[†]. 229
- Matte, H. P. T.; Metering and Water Consumption. 181.
- McDonald, J. A.; Computing Cross-Sec-tion Areas by the Method of Co-Ordinates*. 561.
- McLean, Douglas L.; Earth Slides in Aqueduct Construction*. Winnipeg 469.
- Members-Classification of E.I.C.[†]. 303.
- McReynolds, Frank N.§. 117. Membership Campaign Launched by American Association of Engineers-Unique. 444.
- Menace—Our Greatest National[†]. 375.
- Metcalf, Leonard; Effect of the War Upon Water Works' Revenues and Expenses. 111.
- Meter-Reading Piecework System in; J. A. A. Beaudin. 534.
- Metering and Water Consumption; H. P. T. Matte. 181. Metering — Water Waste Control by
- House Inspections with District; E. D. Case. 163.
- Meters A Profitable Investment — Water; W. H. Randall. Meters—Flat Rate vs.; C. E. Abbott.
- 221.
- Method of Calculating Trash Racks-Convenient*; E. Balbach. 137.
- Method-Studies in Surface Area Pro-portioning*; Llewellyn N. Edwards. 359
- Methods of Pumping in Ontario[†]. 485.
- Metric System Revised**; C. R. Coutlee. 193.
- Mile of Road-The Cost of a*; George A. Duren. 161.
- Mileage Since 1835-Increase of Railway. 280
- Military Use-Track Lifted for. 234.
- Mill and Power Development-Kipawa
- Co.'s Pulp*. 305. Mills, N. C.; Trade Unionism and En-gineers**. 562.
- Mineral Resources of Canada, with Special Reference to Lignites and Their Treatment**; William Arm-strong. 482.
- Mines and Dry Wells in Homogeneous Rocks-Water Expectancy in Tunnels; Robert E. Horton. 110.

- Mining Methods and Tunnelling at the Front*; Capt. Jas. A. Knight. 556.
- Mississippi Valley State Highway De-partments for Concrete Road Construc-
- tion-Recommended Practice of. 260. Mitchell, C. H.; Reconstruction and Civic Development. 423.
- Mitchell Installed at Toronto Dean. 386
- Modern Machinery Superseding Labort.
- 265. Molis, William; Flushing and Cleaning
- Water Mains. 418. Montague, J. R.; Riveted Joints for Steel Penstocks and Tanks*. 195.
- Montgomery, E.; Doubly Reinforced Concrete Beams*. 471.
- 339.
- Monthly Reports-Water Works†. 33 Montreal Aqueduct Arbitration. 281. Montreal Convention - Committee for. 458
- Cost of Con-Montreal South, Que. structing Sewers and Water Mains in. 429.
- Montreal-The Future Development of the South Shore of the St. Lawrence River, Opposite the City of*. 532.
- Moose Jaw Water Supply. 262.
- Morrison, I. F.; Preparation of Specifi-cations for Concrete. 160.
- Motor Flushers Effect Big Savings[†]. 553. Motor Trucks—Water Purification Units Mounted on^{*}; William J. Orchard. 201.
- Mountain Highways at Hamilton, Ont.
- 383 Mover-World's Most Powerful Primet.
- 134.
- Mover-World's Most Powerful Prime*;
- A. B. Cole. 125. Mullen, Charles A.; Why Quebec Muni-cipalities Should Have Clearing House for Information. 569.
- Municipal and Social Problems The Planning of Land in Relation to; Thos. Adams. 472.
- Municipal Bureau's Approval of Plans. 276.
- Municipal Death Rates-Sanitation and; George A. Soper. 475.
- Municipal Engineers and Town Planning; Thomas Adams. 178.
- Municipal Engineers Problems Con-fronting: Charles Brownridge. 282. Municipal Improvements—The American Society for. 419.
- Municipal Standard-The New. 426.
- Municipalities' Engineering Bureau -Quebec[†]. 413.
- Municipalities Should Have Clearing House for Information-Why Quebec;
- Charles A. Mullen. 569. Munroe, Charles E.; TNT as a Blasting Explosive. 170.

N

- Nasmith, Dr. George G.; Present Status of the Sewage Disposal Problem. 519. National Highway Traffic Association.
- 561. 357.
- National Industrial Conference[†]. National Industrial Congress. 257.
- National Menace—Our Greatest[†]. 375. Needs of the Hour—Efficiency, Produc-Needs of the Hour-Efficiency, Produc-tion and Conservation Canada's† 321.
- Nelson's Plan of Payment for Estimating —H. W. 445.
- New Brunswick Undeveloped Water Powers of: C. O. Foss. 310. New England Water Works Association.
- 330.
- New England Water Works Convention. 374.
- New York City-Canadian Engineer Proposes Big Railway Scheme for*. 430.
- *Illustrated. **Letter to the Editor. †Editorial. ‡Author of Book Review. §Obituary.

New York State Highway Pavements-Cost and Life of. 242. New York State Highways-Cost and

- Service of; George C. Diehl. 190. News Notes—Association of C.B. and
- C.I. 356.
- Niagara District-Regional Planning of the; Thomas Adams. 187.
- Niagara-Proposes Drainage Canal for. 274.
- Nova Scotia Power Commission[†]. 431. Nova Scotia Power Commission. 458.
- Nova Scotia-Two New Hydro-Electric Power Plants for. 552.

0

- Objections to Arthur Young Co.'s Classification. 275. Oil Storage Tanks 150 Miles by Water
- On Storage Tanks 150 Miles by Water Moving 60 ft*; A. J. T. Taylor. 107.
 Oliphant, John; Air-Lift Pumping*. 121.
 One-Story and Two-Story Bents—For-mulæ for*; E. Maerker. 213.
 Ontario Highway Awards Rescinded[†].
- 321.
- Ontario Hydro Asks Compensation. 264. Ontario "Hydro"—Suit Against†. 553.
- Ontario-Methods of Pumping int. 485.
- Ontario-Planning and Development of Cities in; Thomas Adams. 509. Ontario Provincial Division, Engineering

Ontario Trade-Excellent Report ont.

Operation of Drifting Sand Filters at Toronto*; Norman J. Howard. 341.

Opportunities in China-Engineering**;

Optical Firms Busy—British[†]. 431. Orchard, William J.; Water Purification Units Mounted on Motor Trucks^{*}. 201. Organizations—Report Presented by

of Technical. 501. Organizations Status Committee—Report

Status Committee to Joint Committee

of Joint Committee of Technical[†]. 517.

Construction Industries-G. B. Greene

Orr, Alexander§. 554. Ottawa Branch, Canadian Building and

Ottawa - Joint Town-Planning Confer-

ence at. 403. Ottawa—Town Planning, with Special Reference to; Noulan Cauchon. 455,

"Overhead"-The Contractor's Salary as;

Overturning of Dams-Effect of Water Uplift on***; E. Maerker. 491. Owen Sound-Federal Cement Co. 412.

Owen Sound's Interswitching Problem[†].

Oxidation Experimental Sewage Treat-ment Plant at Easton, Pa.—Operating

xley, A. C.; Heavy Steel Highway Bridging at the Front*. 377.

Palmer, G. A.; Saskatchewan's Public Ferry Service*. 523.

Paper Used to Separate Wood Block in Paving St. Thomas Track Allowance-

Parsons-"Bore for Power!" Says Sir

Chas. 417. Patrol Maintenance on Hard Surface

Roads*; J. S. Crandell. 542. Pavement Guarantees†. 553. Pavements—Cost and Life of New York

Bound Macadam Roads. 175. Parry Sound Water Works. 548.

State Highway. 242.

Corrugated*; John Stanley Crandell.

A.: Construction of Water-

Results of Direct*. 389.

Institute of Canada. 500.

P. E. Doncaster. 481.

Heads. 561.

J. F. Lidral. 479.

477.

210

Oxley,

525.

Paradis.

116.

- Pavements on Roads and Streets-Economic Status of Guarantees for. 492.
- Paving Slabs in Edmonton Frost Heaves Street Railway*; C. L. De Vall. 493.
- Paving St. Thomas Track Allowance-Corrugated Paper Used to Separate Wood Block in*; John Stanley Crandell. 525.
- Pay for Estimates-To Consider. 434. Payment for Estimating-H. W. Nel-
- son's Plan of. 445. "Payment" Quantity Surveys vs.**; Edw. H. Beck. 376.
- Payment to Contractors for Estimating —The Case Against; William Graves Smith. 331.
- Payment to Contractors for Estimating -The Kelley System of. 315.
- Pennybacker, J. E.; Financing of Highway Improvements. 132.
- Penstocks and Tanks-Riveted Joints for Steel*; H. A. Babcock and J. R. Mon-tague. 195.
- Penstocks Caused by the Gradual Closing of Turbine Gates-Pressures in; Eugene Halmos. 328.
- Penstocks Caused by the Gradual Closing of Turbine Gates - Pressures in**; Eugene Halmos. 481.
- Penstocks Caused by the Gradual Closing of Turbine Gates-Pressures in*; Ford Kurtz. 407.
- Penstocks Caused by the Gradual Closing of Turbine Gates-Pressures in; J. T. Noble Anderson. 425.
- Penstocks Caused by the Gradual Closing of Turbine Gates-Pressures in; Minton M. Warren. 356.
- Penstocks Caused by the Gradual Closing of Turbine Gates-Pressures in*; Otto V. Kruse. 370.
- Penstocks Caused by the Gradual Closing of Turbine Gates-Pressures in*; R. D. Johnson. 385.
- Penstocks Caused by the Gradual Closing of Turbine Gates-Pressures in; William P. Creager. 434.
- Penstocks-Pressure Rise in†. 285
- Penstocks-Riveted Joints fort. 210.
- Percentage Contracts-Unit Price Contracts vs.; W L. Darling. 131. Percolation Water—Stream Flow and*;
- Samuel Hall. 291, 313.
- Peril for Hydrants-Auto Truck[†]. 116. Peterboro' Filter Plant-Proposed. 552.
- Phillips, Frederick; Making Concrete Blocks for Toronto Breakwater*. 119.
- Pickard, J. G.; Recovery of Valuable Constituents of Garbage**. 508.
- Piecework System in Meter-Reading; J.
- A. A. Beaudin. 534.
- Pipe for Given Loss of Head-Economi-cal Size of*; Prof. E. W. Rettger. 148. Pit-Run Gravel for Concrete-Propor-
- tioning of*; Prof. R. W. Crum. 165.
- Placing Concrete-Economics[†]. 535.
- Plan and the Factory—The Town; Louis Blake Duff. 544.
- Planning and Development of Cities in Ontario; Thomas Adams. 509.
- Conference at Hamilton -Planning Town. 514.
- Planning-Ethical and Practical Sides of Town; Noulan Cauchon. 512.
- Planning-Housing and Town*; Thomas Adams. 435.
- Planning in Relation to Industrial De-velopment-Town; C. W. Kirkpatrick. 524.
- Planning Institute of Canada-Town. 340.

- Planning Municipal Engineers and Town; Thomas Adams. 178.
- Planning of Land in Relation to Municipal and Social Problems-The; Thos. Adams. 472.
- Planning of the Niagara District—Re-gional; Thomas Adams. 187.
- Planning, with Special Reference to Ottawa-Town; Noulan Cauchon. 455, 477.
- Plans-Municipal Bureau's Approval of. 276.
- Plants-Reconstruction of Small Water-
- Power; Ray Kingsbury Holland. 353. Plants—Super-Power; L. G. Denis. 243. Point St. Charles Filtration Works,
- Montreal*. 155.
- Policies of the Quebec Government-Water-Power; Arthur Amos. 235. Pool Management-Swimming; William
- P. Mason. 459.
- Portable Road Crushers-Large*; R. R. Shafter. 274.
- Port Colborne Elevator Investigationt. 229.
- Postponement Nor to Day Labor-High Contract Prices Should Lead Neither to. 283.
- Power-Canada's Dependence on Electric. 135.
- Power Canal-Progress of Queenston-Chippawa*. 249.
- Power Co., Ltd., Winnipeg River†. 229. Power Commission—Nova Scotia†. 431.
- Power Commission-Nova Scotia. 458.
- Power Development at High Falls-Hydro-Electric*. 451.
- Power Development at Hopewell-Proposed Tidal*; W. Rupert Turnbull.
- Power Development-Kipawa Co.'s Pulp Mill and*. 305.
- Power in British Columbia[†]. 413.
- Power Legislation-U.S. Water. 408. Power Plants for Nova Scotia-Two New Hydro-Electric. 552.
- Power Policies of the Quebec Government-Water; Arthur Amos. 235.
- Power, Says Sir Chas. Parsons-Bore for. 417.
- Power-Widening Radius for Electric. 476.
- Powerful Prime Mover-World's Mostt. 134.
- Powerful Prime Mover-World's Most*; A. B. Cole. 125. Powers of British Columbia-Report on
- Water*. 461. Powers of British Columbia --- Water.
- 223.
- Powers of British Columbia-Watert. 466.
- Powers of New Brunswick Undeveloped Water; C. O. Foss. 310.
 Practical Sides of Town Planning—
- Ethical and; Noulan Cauchon. 512. Practice of Mississippi Valley State Highway Departments for Concrete Construction - Recommended. Road 260.
- Premiums on Government Contracts-Bond. 222.
- Pressure on Fresh Concrete-Effect of Vibration, Jigging and; Duff A. Abrams. 192.
- Pressure Rise Caused by Gradual Gate Closure*; Norman R. Gibson. 269, 295.
- Pressure Rise in Penstocks[†]. 285.

Pressure Under Dams-Water[†]. 449.

- Pressures in Penstocks Caused by the Gradual Closing of Turbine Gates; Eugene Halmos. 328.
- *Illustrated. **Letter to the Editor. †Editorial. ‡Author of Book Review. §Obituary.

Pressures in Penstocks Caused by the Gradual Closing of Turbine Gates**; Eugene Halmos. 481.

Index

- Pressures in Penstocks Caused by the Gradual Closing of Turbine Gates*; Ford Kurtz. 407.
- Pressures in Penstocks Caused by the Gradual Closing of Turbine Gates; J. T. Noble Anderson. 425.
- Pressures in Penstocks Caused by the Gradual Closure of Turbine Gates; Minton M. Warren. 356.
- Pressures in Penstocks Caused by the Gradual Closing of Turbine Gates*; Otto V. Kruse. 370.
- Pressures in Penstocks Caused by the Gradual Closing of Turbine Gates*; R. D. Johnson, 385.
- Pressures in Penstocks Caused by the Gradual Closing of Turbine Gates; William P. Creager, 434.
- Prest-O-Lite Plant at Toronto-New. 552.
- Price Level-World is on Higher; T. S. Holden. 218.
- Prices—Advance in Book. 223. Prices Should Lead Neither to Postponement Nor to Day Labor-High Contract. 283.
- Prime Mover-World's Most Powerfult. 134.
- Prime Mover-World's Most Powerful*; A. B. Cole. 125.
- Problem-Canada's Fuelt. 173.
- Problem-Present Status of the Sewage Disposal; Dr. George G. Nasmith. 519.
- Problem-Some National and International Aspects-Canada's Fuel; Arthur V. White. 141.
- Problem-Toronto's Sewage Disposalt. 339.
- Problems Affecting Design and Construction of Highways; W. G. Thompson. 484.
- Problems Confronting Municipal En-
- gineers; Charles Brownridge. 282. Problems-Some Lessons and; F. W. Bricknell. 337.
- Problems-The Planning of Land in Relation to Municipal and Social; Thos. Adams. 472. Production and Conservation Canada's

Needs of the Hour-Efficiency[†]. 321.

Prof. Blanchard's Appointment**; Henry

Profession in England-"Closing" thet.

Profession, Say Directors of American Association of Engineers-No Room for Trade Unionism in Engineering.

Profession to Engineering Education-

The Relation of the Engineering; Fred-

Professional Conference at Detroit-In-

ter-†. 466. Proportioning — Investigation of Con-

Proportioning Method-Studies in Sur-face Area*; Llewellyn N. Edwards.

Proportioning of Concrete Materialst.

Proportioning of Pit-Run Gravel for Con-

crete*; Prof. R. W. Crum. 165. Proportioning Theories — Analysis of Concrete*; Roderick B. Young. 487. Provincial Division, Engineering Insti-tute of Canada. 500.

Public Utilities Improving-Edmonton.

Pulp Mill and Power Development-Kipawa Co.'s*. 305. Pulverized Fuel†. 485.

E. Riggs. 236.

eric Bass. 185.

crete[†]. 517.

535.

498

359.

375.

126.

Pump — Test Shows 82.1% Over-all Efficiency of Motor-Driven Centri-fugal*; R. N. Austin. 347.
Pump, Toronto—Test of Riverdale*; T. M. Jones. 418.

Index

- Pumping—Air-Lift; Chas. J. Deem. 441. Pumping—Air-Lift*; John Oliphant. 121. Pumping Facilities—Steel Co. Improves.
- 551. Pumping in Ontario-Methods of 7. 485.
- Pumps for Small Water Works; Henry A. Symonds. 289.
- Pumps Horsepower Requirements of
- Centrifugal*. 237. Purification Units Mounted on Motor Trucks*; William J. Orchard. 201.

Q

- Quantity Surveys vs. "Payment"**; Edw. H. Beak. 376.
- Quebec Government-Water Power Policies of the; Arthur Amos. 235. Quebec Municipalities' Engineering Bu-
- reau[†]. 413. uebec Municipalities Should Have
- Quebec Clearing House for Information-Why;
- Charles A. Mullen. 569. Queenston-Chippawa Power Canal—Pro-gress of*. 249.
- Quick-Hardening Concrete -Producing; P. H. Bates. 113. Concrete — Cements

R

- Racks-Convenient Method of Calculat-ing Trash*; E. Balbach. 137.
- Radius for Electric Power-Widening. 476.
- Railway Engineering in Modern War-fare-Light*; Lieut. C. H. R. Fuller. 101.
- Railway Mileage Since 1835-Increase of. 280.
- Railway Paving Slabs in Edmonton-Frost Heaves Street*; C. L. De Vall. 493.
- Railway Scheme for New York City— Canadian Engineer Proposes Big*. 430.
- Railway Situation in Canada To-day-The. 529.
- Railway Track Support-Concrete*. 277. Randall, W. H.; Water Meters a Profit-
- able Investment. 459. Rate vs. Meters-Flat; C. E. Abbott.
- 221. Rates-Sanitation and Municipal Death;
- George A. Soper. 475. Reading—Piecework System in Meter;
- J. A. A. Beaudin. 534. Reconstruction and Civic Development;
- Reconstruction and Olvic Development,
 C. H. Mitchell. 423.
 Reconstruction of Small Water-Power Plants; Ray Kingsbury Holland. 353.
 Reconstruction of Water Works at Co-bourg, Ont.*; A. E. Davison. 287.
- Recovery of Valuable Constituents of Garbage**; J. G. Pickard. 508. Recovery of Valuable Constituents of Garbage; Samuel A. Greeley. 495. Red River Tunnel—Backfilling the*; J.
- Armstrong. 367. Reduce Risks in Earthwork—How to; Halbert P. Gillette. 224.
- Refuse in the Future-Collection and Disposal of; F. W. Brookman. 207.
- Regional Planning of the Niagara Dis-trict; Thomas Adams. 187.
- Regulations—Highway Traffic. 281. Regulations Under Canada Highways Act. 567.
- Reinforced Concrete Beams-Doubly*; E. Montgomery. 471.

- Reinforced Concrete Construction-Significance of Cracks in; Stanley H. Harris. 333.
- Relation of Depreciation to Investment; W. C. Hawley. 127.
- Rensselaer, Valve Co. Appoints Agents. 299.
- Report of Joint Committee of Technical Organizations Status Committee *. 517. Report on Ontario Trade-Excellent[†].
- 116. Report on St. Lawrence River[†]. 413.
- Report Presented by Status Committee
- to Joint Committee of Technical Organizations. 501.
- Reports-British Engineering Standards. 294.
- Reports-Water Works Monthly*. 339. Reservoir at Dayton - 10,000,000-gal. 369.
- Reservoir for Winnipeg-\$500,000. 412.
- Reservoirs Economics of Reinforced Concrete Walls for Uncovered*; H. E. Babbitt. 258.
- Resources—Canada Must Develop Her Great Fuel; Arthur V. White. 349.
- Resources of Canada, with Special Reference to Lignites and Their Treat-ment-Mineral**; William Armstrong. 482.
- Rettger, Prof. E. W.; Economical Size of Pipe for Given Loss of Head*. 148. Revenues and Expenses—Effect of the
- War Upon Water Works; Leonard Metcalf. 111.
- Riggs, Henry E.; Prof. Blanchard's Appointment**. 236.
- Rise Caused by Gradual Gate Closure-Pressure*; Norman R. Gibson. 269.
- Rise in Penstocks-Pressure[†]. 285. Risks in Earthwork-How to Reduce;
- Halbert P. Gillette. 224.
- River Bridge-The Bear; A. T. Macdonald. 31k
- River-Hydro-Electric Development on the Seguin*. 231.
- River, Opposite the City of Montreal-The Future Development of the South Shore of the St. Lawrence*. 532.
- River Power Co., Ltd.—Winnipeg†. 229. River—Report on St. Lawrence†. 413.
- River Tunnel-Backfilling the Red*; J.
- Armstrong. '367. Riverdale Pump, Toronto-Test of*; T. M. Jones. 418.
- Riveted Joints for Penstocks; 210.
- Riveted Joints for Steel Penstocks and Tanks*; H. A. Babcock and J. R. Mon-tague. 195.
- Road Construction Gangs-The Organization of Efficient Concrete; Halbert P. Gillette. 244.
- Road Construction in British Columbia. 572.
- Road Construction-Recommended Practice of Mississippi Valley-State High-
- way Departments for Concrete. 260. Road Crushers-Large Portable*; R. R. Shafter. 274.
- Road Drainage and Foundations; Geo. Hogarth. 300.
- Road Improvement-Progressive Method
- of; Gabriel Henry. 203. Load Slabs from Wheels of Heavy Road Slabs from Wheels of Hea Trucks-Stresses in Concrete. 264.
- Road Tax on Gasoline[†]. 173. Road-The Cost of a Mile of*; George
- A. Duren. 161.
- Roads Association-Canadian Good. 288. Roads - Construction of Water-Bound
- Macadam; A. Paradis. 175. Roads Insured by Surface Treatment— New Stone and Gravel; F. H. Gilpin. 280.

*Illustrated. **Letter to the Editor. †Editorial. ‡Author of Book Review. §Obituary.

Roads of British Columbia. 506.

- Roads Patrol Maintenance on Hard Surface*; J. S. Crandell. 542. Roadsters—Six Hundred Manitoba Good.
- 493.
- Roberts Filter Manufacturing Co. -Agents for. 108.
- Rodding Concrete-Effect of**; Duff A. Abrams. 491.
- Rodding Concrete-Effect of*; F. E. Gie-217. secke.
- Rope-Results of Tests of Wire. 283. Ross to be Engineering Institute of Can-
- ada President—R. A. 414, Rotary Water Screens*; L. N. Thomp-son. 430.
- Rules for Drafting Practice. 388.
- Rules for Drafting Practice**; Gerald Hamilton. 432.

S

- St. Lawrence River-Four Dams Proposed for. 545.
- St. Lawrence River, Opposite the City of Montreal—The Future Development of the South Shore of the*. 532
- St. Lawrence River-Report on[†]. 413.
- St. Thomas Track Allowance—Corru-gated Paper Used to Separate Wood Block in Paving*; John Stanley Cran-
- dell. 525. Salaries at Baltimore—Proposed Sche-dule of Civic. 393.
- Salaries of Engineers-Classification and. 397.
- Salary as "Overhead"-The Contractor's; J. F. Lidral. 479.
- Salary Schedule for Highway Engineers; 571.
- Salvage and Wrecking Business-Some Aspects of the; G. Gordon Cottrell. 346. Sand Filters at Toronto-Operation of

Drifting*; Norman J. Howard. 341. Sand Filters at Toronto—Operation of Slow; Norman J. Howard. Sand Filtration in Toronto—Drifting**;

Sands — Fine-grained Concrete; F. E.

Sanitation and Municipal Death Rates;

George A. Soper. 475. Saskatchewan's Public Ferry Service*;

G. A. Palmer. 523. Savings-Motor Flushers Effect Bib⁺.

Screens-Rotary Water*; L. N. Thomp-

Seguin River-Hydro-Electric Develop-

Sewage and Sewage Sludge-Economic

Sewage Disposal Problem - Present

Sewage Disposal Problem-Toronto'st.

Status of the; Dr. George G. Nasmith.

Underground*; Charles W. Tarr. 415.

Sewerage Scheme Recommended for Eastern Part of York Township, Ont.

Sewerage Scheme Recommended for

Sewage Sludge - The Utilization of*;

John D. Watson. 420. Sewage Treatment Plant at Easton, Pa. —Operating Results of "Direct Oxida-tion" Experimental*. 389.

Sewers and Water Mains in Montreal South, Que.-Cost of Constructing.

Shafter, R. R.; Large Portable Road

Western Part of York Township, Ont.

Plant — Walkerville

Values in; Raymond Wells. 563.

George A. Johnson. 507.

Giesecke. 279.

553.

519.

339.

429.

Sewage-Pumping

\$6,000,000*. 559.

Crushers*. 274.

-\$2,357,000*. 540.

son. 430.

ment on the*; 231.

Shepard, F. H.; The Prospects of Railroad Electrification. 387.

- Shewen, E. T. P.; Usefulness of Vegetation in Maritime Engineering*. 327.
- Shore of the St. Lawrence River, Opposite the City of Montreal—The Future Development of the South*. 532.
- Size of Pipe for Given Loss of Head-Economical*; Prof. E. W. Rettger. 148. Sirois, J. E.§. 432.
- Six Hundred Manitoba "Good Roadsters." 493.
- Six-Year Engineering Courses-U.S. Engineering Council's Committee on Curricula Opposes Present Adoption of. 443.
- Slabs in Edmonton-Frost Heaves Street Railway Paving*; C. L. De Vall. 493. "Slide Rule"—Penetration. 124.
- Slides in Winnipeg Aqueduct Construction - Earth*; Douglas L. McLean. 469.
- Slow-Sand Filters at Toronto-Opera-tion of; Norman J. Howard. 317.
- Sludge, Economic Values in Sewage and Sewerage; Raymond Wells. 563.
- Sludge-The Utilization of Sewage*; John D. Watson. 420.
- Smith, Barry§. 414. Smith, William Graves; The Case Against Payment to Contractors for Estimating. 331.
- Social Problems-The Planning of Land in Relation to Municipal and; Thos. Adams. 472.
- Soper, George A.; Sanitation and Municipal Death Rates. 475.
- South Shore of the St. Lawrence River, Opposite the City of Montreal-The Future Development of the*. 532.
- Specifications for Concrete-Preparation of; I. F. Morrison. 160. Standards Association — Canadian En-
- gineering. 320.
- Standard Concrete Wharf-Suggested*; C. R. Coutlee. 140. Standard—The New Municipal. 426.
- Standardization; Gwilliam H. Clamer. 225.
- Standards Reports-British Engineering. 294
- Standpipes from Corrosion—Protecting Iron and Steel. 368.
- Stations in Canada—Central Electric[†]. 571.
- Status Committee-Report of Joint Committee of Technical Organizations; 517.
- Status Committee to Joint Committee of Technical Organizations-Report Presented by. 501.
- Status of Guarantees for Pavements on Roads and Streets-Economic. 492.
- Status of the Sewage Disposal Problem -Present; Dr. George G. Nasmith. 519.
- Steel Co. Improves Pumping Facilities.
- Steel Corporation-Baldwin's Canadian. 243.
- Steel Highway Bridging at the Front-Heavy*; A. C. Oxley. 377. Steel Industry for Toronto-Large. 126.
- Stone and Gravel Roads Insured by Surface Treatment-New; F. H. Gilpin. 280.
- Storage Tanks 150 Miles by Water-Moving 60-ft. Oil*; A. J. T. Taylor. 107
- Strait of Belle Isle Dam[†]. 485.

- Stream Flow and Percolation Water*; Samuel Hall. 291, 313.
- Street Railway Paving Slabs in Edmon-ton-Frost Heaves*; C. L. De Vall. 493.
- Stresses in Concrete Road Slabs from Wheels of Heavy Trucks. 264. Studies in Surface Area Proportioning
- Method*; Llewellyn N. Edwards. 359. Studies in the Bacteriology of Water; Denis B. Wood. 179.
- Suit Against Ontario "Hydro"†. 553.
- Super-Power Plants; L. G. Denis. 243.
- Support-Concrete Railway Track*. 277
- Surface Area Proportioning Method— Studies in*; Llewellyn N. Edwards. 359
- Surface Treatment New Stone and Gravel Roads Insured by; F. H. Gilpin.
- Surveys vs. "Payment" Quantity**; Edw. H. Beck. 376. Swimming Pool Management; William
- P. Mason. 459.
- Symonds, Henry A.; Pumps for Small Water Works. 289.
- System is Convenient-Present**; C. R. Coutlee. 173.

T

- Tanks 150 Miles by Water-Moving 60ft. Oil Storage*; A. J. T. Taylor. 107. Tanks-Riveted Joints for Steel Pen-
- stocks and*; H. A. Babcock and J. R. Montague. 195.
- Tarr, Charles W.; Walkerville Underground Sewage-Pumping Plant*. 415.
- Tax on Gasoline-Road[†]. 173. Taylor. A. J. T.; Moving 60-ft. Oil Stor-
- age Tanks 150 miles by Water*. 107. Technical Association-British Columbia. 448.
- Technical Organizations Report Presented by Status Committee to Joint Committee of. 501.
- Technical Organizations' Status Committee-Report of Joint Committee of†. 517.
- Test of Riverdale Pump, Toronto*; T. M. Jones. 418. Tests of Wire Rope—Results of. 283.
- Theories-Analysis of Concrete Propor-
- tioning*; Roderick B. Young. 487.
- Thompson, L. N.; Rotary Water Screens*. 430.
- Thompson, W. G.: Problems Affecting Design and Construction of Highways. 484.
- Tidal Power Development at Hopewell-Proposed*: W. Rupert Turnbull. 362.
- TNT as a Blasting Explosive; Charles E. Munroe and Spencer P. Howell. 170.
- To-morrow-Zoning Cities for; W. J.
- Donald. 510. Toronto Breakwater—Making Concrete Blocks for*: Frederick Phillips. 119.
- Toronto-Drifting Sand Filtration in**; George A. Johnson, 507.
- Toronto Harbor Commission's Work. 561.
- Toronto-Large Shear-Legs Built at*. 558.
- Toronto-Large Steel Industry for. 126. Toronto-Operation of Drifting Sand Filters at*; Norman J. Howard. 341.
- Toronto—Operation of Slow Sand Filters at; Norman J. Howard. 317. Toronto—Test of Riverdale Pump*; T.
- M. Jones. 418.
- Toronto Water Works Situation at. 109.
- Toronto-New Prest-O-Lite Plant at. 552.
- Toronto's Marginal Boulevard*; Reginald B. Evans. 543.
- *Illustrated. **Letter to the Editor. †Editorial. ‡Author of Book Review. §Obituary.

Toronto's Sewage Disposal Problem[†]. 339.

Index

- Town Plan and the Factory-The; Louis Blake Duff. 544.
- Town Planning-Municipal Engineers and; Thomas Adams. 178. Town Planning—Compulsory.
- 135. Town-Planning Conference at Hamilton.
- 486, 514. Town-Planning Conference at Ottawa-
- Joint. 403. Town Planning-Ethical and Practical
- Sides of; Noulan Cauchon. 512.
- Town Planning-Housing and*; Thomas Adams. 435.
- Town Planning in Eastern Canada. 284. Town Planning in Relation to Industrial
- Development; C. W. Kirkpatrick. 524. Town Planning Institute of Canada. 340. Town Planning in Western Canada. 314.
- Town Planning, with Special Reference to Ottawa; Noulan Cauchon. 455, 477. Track Allowance Corrugated Paper
- Used to Separate Wood Block in Pav-ing St. Thomas*; John Stanley Cran-
- dell. 525. Track Lifted for Military Use. 234. Track Support—Concrete Railway*. 277.
- Tracy, Robert E.; Private Wells and Privy Vaults. 239. Trade—Excellent Report on Ontario[†].
- 116.
- Marks-Japanese Decision on. Trade 330.
- Trade Unionism and Engineers**; Fred. Christie. 551.
- Trade Unionism and Engineers**; N. C. Mills. 562.
- Trade Unionism in Engineering Profession, Say Directors of American Association of Engineers-No Room for. 498.
- Traffic Association-National Highway. 561.

Truck Peril for Hydrants—Auto†. 116. Trucks—Water Purification Units Mount-

Tunnel-Backfilling the Red River*; J.

Armstrong. 367. Tunnelling at the Front-Mining Meth-

ods and*: Capt. Jas. A. Knight. 556. Tunnels, Mines and Deep Wells in Homo-

Robert E. Horton. 110. Turbine Design — Progress in Water.

Turbine Gates-Pressures in Penstocks

Turbine Gates-Pressures in Penstocks

Turbine Gates—Pressures in Penstocks Caused by the Gradual Closing of*;

Turbine Gates-Pressures in Penstocks

Turbine Gates-Pressures in Penstocks

Turbine Gates-Pressures in Penstocks Caused by the Gradual Closing of*;

Turbine Gates-Pressures in Penstocks

William P. Creager. 434. Turnbull. W. Rupert; Proposed Tidal

Two-Story Bents - Fomulæ for One-

Story and*; E. Maerker. 213.

Caused by the Gradual Closing of;

Power Development at Hopewell*. 362.

Caused by the Gradual Closing of; J.

Caused by the Gradual Closing of*; Otto V. Kruse. 370.

Eugene Halmos. 328.

Eugene Halmos. 481.

Noble Anderson. 425.

R. D. Johnson. 385.

Ford Kurtz. 407.

Caused by the Gradual Closing of;

Caused by the Gradual Closing of**;

geneous Rocks-Water Expectancy in;

ed on Motor*; William J. Orchard.

Traffic Regulations—Highway. 281. Trash Racks—Convenient Method of Calculating*; E. Balbach. 137.

201.

241.

Index

- Undeveloped Water Powers of New Brunswick; C. O. Foss. 310.
- Unionism and Engineers Trade**; Fred. Christie. 551.
- Unionism and Engineers-Trade**; N. C. Mills. 562.
- Unionism in Engineering Profession, Say Directors of American Association of Engineers-No Room for Trade. 498.
- Unit Price Contracts vs. Percentage Contracts; W. L. Darling. 131. Units for Homes of Moderate Price—
- Lot and Block; Arthur Coleman Comey. 425.
- Units Mounted on Motor Trucks-Water Purification*; William J. Orchard. 201. Unresponsive Citizen — Are You ant.
- 265. Uplift on Overturning of Dams-Effect of Water***; E. Maerker. 491.
- U.S. Engineering Council's Committee on Curricula Opposes Present Adoption of Six-Year Engineering Courses. 443.

U.S. Water Power Legislation. 408.

- Utilities Improving-Edmonton Public. 126.
- Utilization of Sewage Sludge-The*; John D. Watson. 420.

V

- Values in Sewage and Sewage Sludge-Economic; Raymond Wells. 563.
- Vaults-Private Wells and Privy; Robert E. Tracy. 239.
- Vegetation in Maritime Engineering-Usefulness of*; E. T. P. Shewen. 327.
- Vibration, Jigging and Pressure on Fresh Concrete—Effect of; Duff A. Abrams. 192. W

- Waddell, J. A. L.; Cost-Plus-Fixed-Fee Contract**. 522.
- Waddell, Dr. J. A. L.; Ideal Contract-Letting Made Practicable* 527.
- Walkerville Underground Sewage-Pump-ing Plant*; Charles W. Tarr. 415.
- Walls for Uncovered Reservoirs-Economics of Reinforced Concrete*; H. E.
- Babbitt. 258. Warfare—Light Railway Engineering in Modern*; Lieut. C. H. R. Fuller. 101. War Upon Water Works' Revenues and
- Expenses-Effect of the; Leonard Metcalf. 111.
- Warren, Minton M.; Pressures in Pen-stocks Caused by the Gradual Closure of Turbine Gates. 356.
- Waste Control by House Inspections with District Metering-Water; E. D. Case. 163.
- Waste-Detection of Water; L. G. Denis. 187.
- Water Consumption-Metering and; H. P. T. Matte. 181. Water-Bound Macadam Roads - Con-
- struction of; A. Paradis. 175.

- Water Departments and Private Fire Lines; Dow R. Girvin. 335. Water Expectancy in Tunnels, Mines and Deep Wells in Homogeneous Depart F. Harts 110 Rocks; Robert E. Horton. 110.
- Water Main—An Experience with a Broken 24-in.; S. L. Etnyre. 444. Water Mains—Flushing and Cleaning;
- William Molis, 418. Water Mains in Alleys—Laying†. 134.
- Water Mains in Montreal South, Que .-
- Cost of Constructing Sewers and. 429. Water Meters a Profitable Investment; W. H. Randall. 459.
- Water-Power Legislation-U.S. 408.
- Water-Power Plants-Reconstruction of Small; Ray Kingsbury Holland. 353.
- Water-Power Policies of the Quebec Government; Arthur Amos. 235.
- Water Powers of British Columbia. 223.
- Water Powers of British Columbia[†]. 466. Water Powers of British Columbia-
- Report on*. 461.
- Water Powers of New Brunswick-Undeveloped; C. O. Foss. 310.
- Water Power Survey-Japanese. 170.
- Water Pressure Under Damst. 449.
- Water Purification Units Mounted on Motor Trucks*; William J. Orchard. 201.
- Water Screens-Rotary*; L. N. Thompson. 430.
- Water-Stream Flow and Percolation*; Samuel Hall. 291, 313.
- Water-Studies in the Bacteriology of; Denis B. Wood. 179.
- Water Supply and Goiter-Relation between. 326.
- Water Supply-Belleville, Ont.*. 439.
- Water Supply-Moose Jaw. 262.
- Water-Turbine Design Progress in. 241.
- Water Uplift on Overturning of Dams —Effect of*; Erwin Maerker. 433.
- Water Uplift on Overturning of Dams -Effect of***; E. Maerker. 491.
- Water Waste Control by House Inspec-tions with District Metering; E. D. Case. 163.
- Water Waste-Detection of; L. G. Denis. 187.
- Waterways Conference-Inland. 494.
- Water Works Association-New England. 330.
- Water Works Association, to be Held June 21st to 26th, 1920, in Montreal-Fortieth Annual Convention of the American. 381.
- Water Works at Cobourg, Ont.-Recon-struction of*; .A. E. Davison. 287.
- Water Works Convention-Exhibitors at. 153.
- Water Works Convention-New England. 374.
- Water Works-Essex Border. 567.
- Water Works Monthly Reportst. 339.
- Water Works-Parry Sound. 548.

*Illustrated. **Letter to the Editor. †Editorial. ‡Author of Book Review. §Obituary.

Water Works-Pumps for Small; Henry A. Symonds. 289.

- Water Works Revenues and Expenses-Effect of the War Upon; Leonard Metcalf. 111.
- Water Works Situation at Toronto. 109. Watson, John D.; The Utilization of Sewage Sludge*. 420. Weatherproof Wires—Bare vs.†. 357. Wells, A. E.; Concreting in Cold Weather
- Offers Strong Advantages to Owners. 411.
- Wells, A. E.; Cost-Plus-Fixed-Fee Con-tract. 301.
- Wells and Privy Vaults-Private; Robert
- E. Tracy. 239. Wells, F. A.; Protection of Owners on Cost-Plus Contracts*. 323.
- Wells in Homogeneous Rocks-Water Expectancy in Tunnels, Mines and Deep; Robert E. Hortón. 110. Wells, Raymond; Economic Values in
- Sewage and Sewage Sludge. 563.
- Western Canada-Town Planning in. 314.
- Western Part of York Township, Ont .--\$6,000,000 Sewerage Scheme Recommended for. 559.
- Wharf-Suggested Standard Concrete*: C. R. Coutlee. 140.
- Wheel for Removal of Algæ in Irrigation Canal-Screen; E. Court Eaton. 2.42
- White, Arthur V.; Canada Must Develop Her Great Fuel Resources. 349. White, Arthur V.; Canada's Fuel Prob-
- lem-Some National and International Aspects. 141.
- Wilson, John M.; Proposed Development of Hamilton Harbor*. 537.
- Winnipeg Aqueduct Construction-Earth
- Slides in*; Douglas L. McLean. 469. Winnipeg-\$500,000 Reservoir for. 412.
- Winnipeg River Power Co., Ltd.[†]. 2 Wires—Bare vs. Weatherproof[†]. 357. 229.

Wollner, William S.; The Logical Contractor. 480.

- Wood, Denis B.; Studies in the Bac-teriology of Water. 179. World is on Higher Price Level; T. S.
- Holden. 218. World's Most Powerful Prime Mover†. 134.
- World's Most Powerful Prime Mover*; A. B. Cole. 125.
- Wrecking Business-Some Aspects of the Salvage and; G. Gordon Cottrell. 346. Y
- York Township, Ont .- \$6,000,000 Sewerage Scheme Recommended for Western Part of*. 559.
- York Township, Ont.-\$2,357,000 Sewerage Scheme Recommended for Eastern Part of*. 540.
- Young Co.'s Classification—Objections to Arthur. 275. Young, Roderick B.; Analysis of Con-crete-Proportioning Theories*. 487.

Z

Zoning Cities for To-morrow; W. J.

Donald. 510.

U

The Canadian Engineer

A Weekly Paper for Civil Engineers and Contractors

Light Railway Engineering in Modern Warfare

Principles of Construction, Maintenance and Operation — Movement of Supplies, Ammunition and Troops — Different Types of Light Railways Built by French and British Armies — Their Use in Gas Attacks — Inner Rail of Turnouts Slightly Raised

> By LIEUT. C. H. R. FULLER Formerly Assistant Engineer, Toronto-Hamilton Highway Commission


I^N the construction of standard gauge railways, highways and canals in Canada and the United States, light railways, in the last few years previous to the war, assumed a prominent part. The wise and energetic contractor or engineer found it cheaper to grade or haul material for his work, directly to the spot required, by light railway than by the old method of teams.

The nearest standard gauge railway siding is sought for, and the light railway laid from this to the work in question. Material is then transhipped and hauled to the work by flat cars or other types adjusted to the light rail.

In grading, the light railway may be laid parallel to the highway proposed or railway, as the case may be, and earth moved from cuts to fills by trains of dump-cars, thus reducing the cost to a great extent. As the work advances, the light railway rails are pulled up and moved ahead, the weight of the rails lending itself to this.

Value Not Realized at First

During the first year of the war the value of light railways was not realized; in fact, the British army, outside the building of a few trench tramways, had practically none at all; however, towards the end of the first year a few light railways were constructed on the Somme by Cana-




STANDARD TYPE OF BRIDGE ERECTED BY THE CANADIAN RAILWAY TROOPS

dians and Royal Engineers. These lines were mainly lines connecting broad-gauge railways to R.E. dumps for carrying materials.

The value of light railways used in the little work they performed during the first year was soon realized. An increase in the number of technical units or construction and operation of this type of railway immediately took place, most of the construction being handled by Canadian railway engineers and operation by Royal Engineers and Australians. Light railways then came into operation on all fronts, and an organization to handle this branch became imperative. A director of light railways for the British army was created; under him, for each army, were assistant directors. Each A.D.L.R. had his own organization for each armmy, which subsequently became as follows:—

A Light Railway Chief Engineer, in charge of construction, etc.; a Superintendent of Operation; an Army Loco-



BRICK ARCH NEAR COURTRAI BLOWN OUT BY HUNS, TRACKS CURIOUSLY REMAINING INTACT

motive Superintendent; and an officer in charge of telephones and signals.

When a construction unit comes into an army area, they automatically come under the A.D.L.R. for that army, and, consequently, the Army Chief Engineer. An operating company is controlled by the Superintendent of that army.

This organization was brought into a state of greater efficiency by opening up minor appointments in different parts of the work where needed.

Canadian Railway Units were in a corps composed of themselves alone for administration, discipline, etc., under a brigadier-general, but were distributed all along the front under different army A.D's.L.P. for their technical work.

Principles of Supply in an Army

The service of supplies in an army is assured by means of: (a) Supply depots on lines of communication; (b) railway trains; (c) mechanical transport supply columns; (d) trains; (e) supplies carried by transport units and the individual. Supply depots may be base depots, main supply depots, or field depots. A base supply depot is located at the base of operations to receive supplies from overseas. Main supply depots are placed along the lines of railways or at an advanced base. Field depots are small, temporary depots in the immediate neighborhood of troops.

Troops are supplied with supplies by rail and fastmoving mechanical transport, delivering daily to trains, and thence to troops from railheads. At railheads the supplies are received by the supply columns and conveyed to rendezvous and refilling points. A rendezvous is a spot where representatives of the H.Q. concerned, order the supply columns to refilling points situated in the locality concerned. These are usually fixed at the actual refilling point.

Ammunition differs somewhat from the system of supplies on account of the fact that the replenishment of am-

ANALYSIS		CARRY JOLAN	- SECTION -		
Traffic Dead Weight Tonnage	Ouderzeele	Watou	Vox Vrie	Weston Hoe	Iotal
Standard Weights	Tons	Tons .	Tons	Tons	Tons
Personnel	90	1,851	2,322	3,027	7,290
Ammunition	420	1,338	2,342	440	4,540
R.E. stores	1,403	192	814	814	3,233
Timber	36	60			96
Ordnance Stores: Guns					
Supplies	91	70	20	192	373
Coal and coke	5	581	105		691
Roadstone	- Carlos	72	Sentence Stre		72
Empty cases	A PART &	30	10	103	143
Salvage	AD SA NO.	41	1,350	1,344	2,694
Miscellaneous	54	152	180	46	432
Total army traffic	2,099	4,346	7,143	5,966	19,554
Ballast	3,320	2,626	880	163	6,989
Railway material	Charles States Provide States	1,003	1,284	600	3,786
Miscellaneous	891	342	486	219	1,938
Total traffic	7,847	8,317	9,793	6,948	3,2,267
Total ton miles	48,695	58,061	52,840	54,065	*213,661

*Includes 32,267 tons in French System.

munition is more or less spasmodic, and neither the precise quantities nor the times they will be wanted can be exactly foreseen.

The reserves of ammunition are divided as follows: (1) Regimental reserves; (2) artillery brigade ammunition column reserves; (3) divisional ammunition column reserves.

Parks are placed within easy reach of ammunition columns, who carry the ammunition forward. Refilling points may be placed at various distances from the parks to suit the situation.

"Personnel" includes the movement of troops, which is usually carried out by means of standard gauge trains and marches. Motor buses and lorries are also used for quick movements.

Wounded are brought to field ambulance units by ambulances or stretchers from advanced dressing stations and taken to clearing hospitals in ambulances.

Light Railways Supersede Older Methods

Light railways have superseded the supply column to a great extent. All kinds of supplies, such as trench material, steel, sandbags and cement, are carried from the supply depots to the most advanced dumps directly by light railway. Approximately 400 tons of R.E. material may be hauled in twenty-four hours on an army front under ordinary conditions of trench warfare, besides other supplies.

Under ordinary conditions of warfare, contours of country, etc., most ammunition is hauled from refilling points in the back areas to forward area dumps, or else direct to the batteries concerned. For heavy batteries ammunition is often transhipped directly from a railhead to light railways, and hence direct to batteries. These conditions illustrate the amount of labor and handling of ammunition which is done away with by making use of light railways. Many batteries are so situated that it would be impossible to get ammunition into them efficiently by any other way except by a light railway. Main lines are constructed through a battery area, with spurs running into each battery to be supplied. These main lines are connected in the rear by lateral lines and various other back area lines, enabling dumps to be placed out of reach of forward area shelling, although they may be subject to some long range shelling and bombing.

Another advantage of using light railways is the fact that they may be built through the front between roads. Ammunition carried along roads is subject to far heavier shelling owing to the fact that they are usually well marked by enemy batteries. A light railway is hard to range on, and when it is broken, is it very quickly repaired, causing practically no delay.

Within 500 Yards of the Trenches

Two thousand tons per twenty-four hours of delivered ammunition is an average carried by light railways under ordinary conditions. If abnormal battle conditions exist, as much as 5,000 tons may be carried forward.

Light railways are usually built up to within 500 yards of the trenches in the forward area. This enables them to be used also for the transport of infantry, working parties, etc. An infantry battalion going into rest, or a battalion going up to the front, may be brought directly back to approximately the location of their rest billets or taken up to within a short distance from their location in the trenches. This has a great advantage over the long marches "up the line" over roads constantly under shell-fire. Wounded cases are brought back directly to clearing hospitals from advanced dressing stations, which advantage is obvious.

The amount of personnel handled in twenty-four hours by light railways, of course, depends on the character of the front. If an offensive is in operation on one part of the front, more personnel will be carried than on a comparatively quiet front, although it is impossible to carry all the troops in the area and other supplies as well. On the Ypres front in May, 1918, approximately one complete division was carried forward to relieve another division which was carried out of the line back to rest stations, besides carrying on the supply of ammunition and material at the same time. The accompanying table shows the minimum mileage and tonnage figures per week in the Ypres system.

A new use of light railways was brought into use by the cloud gas attack during the end of the month of May, 1918. The method of operation was as follows:—

The object of this gas attack near Ague and Tmulet was to discharge gas at a very high concentration to produce a cloud of gas that would penetrate in lethal strength to a considerable depth behind the enemy's lines. The cloud was estimated to be highly lethal to a depth of 9,000 to 10,000 yards from the point of discharge.

The gas was discharged from trains of special trucks, containing cylinders fitted with an electrical device for opening all cylinders simultaneously. These trucks were conveyed from railway bases to power heads by tractors on the light railway. Forward of power heads, infantry pushing parties, consisting of fifteen parties of twenty men each, pushed the trucks ahead. Each light railway forward line was allotted seventy-five trucks, each containing twentyone cylinders. The number of cylinders amounted to about 4,725 in all.

The seventy-five trucks were sent up along each line in seven trains of ten trucks and one train of five trucks. The pushing parties, after pushing to the discharge points, were withdrawn to a trench system in the vicinity, where they awaited the completion of the attack. After completion, the pushing parties organized as before, hauled the empty trucks back to power heads by means of 40-foot ropes.

11-

which were used to keep the men away from residual gas. On reaching the power heads the trucks were made up into trains as before and conveyed by tractors back to the railway bases.

Royal Engineers load cylinders into the trucks and provide a sapper to accompany each truck. Maintenance of track was carried on during the attack by Canadian Railway Engineers, who ensured that the track stood the loads required. An adequate supply of material and tools were kept ready to fix breaks due to shell-fire. The importance of this is shown by the fact that due to breakage of tracks by enemy shell-fire the attack was delayed one hour and three quarters, although the track was immediately repaired.

A pilot engine was used to travel in front of each group to avoid every chance of delay by collisions and breaks in track, etc.

In order to carry out this attack, the Light Railways on the day previous had to be closed to ammunition and food supply from 12 o'clock noon onwards. It was arranged that two days' supply would be taken up on a previous day, thus allowing for one day's supply to be used following the night of the gas attack.

Construction of Light Railways

The following types of light railways existed in France during 1918:-

(a) Metre gauge railways.—Weight of steel 451 lbs. per yard.

(b) Light railways, 2 ft. gauge.—Weight of steel 20 lbs. per yard.

(c) French light railways, 60 c.m. gauge.-Weight of steel 9.5 kilos per yard.

(d) Artillery decauville, 60 c.m. gauge.-Weight of steel 9 kilos per yard.

Metre gauge railways were in use in France and Belgium long before the war. The rolling stock is limited and is seldom used except by French and the civic governments. Latterly they were used more extensively.

Light railways are the railways most used in the British army, which we are considering in this article. The gauge is 2 ft. and weight of steel 20 lbs. per yard. In back areas and rear forward areas wooden ties are used. In front areas sectional steel, assembled on steel ties with clip bolts, are used to ensure greater speed in maintenance.

The French light railway has slightly less weight than the English light railway, due to the fact that the French system of standard weights includes the ties, fastenings and both rails.

Artillery decauville is assembled steel on steel ties. It is primarily used for pushing small flat cars about in a battery position and also used for trench tramways in the extreme forward line. Locomotives are not used on it. It is valuable in serving as the connection between the light railway spur and the actual guns.

On Fronts After Advance

On the ordinary stationary front caused by the continual trench warfare, with little variance in the trench line of either side, a system of light railways is quickly built and reaches a point where maintenance and a few extra spurs here and there is the only work carried on; however, an advance by our forces quickly throws the construction machinery into action. Gun spurs, spurs into ammunition dumps, R. E. dumps, etc., then become useless due to the forward movement of batteries, dumps, dressing stations, etc. The main lines must quickly be extended to the forward batteries and spurs built into new positions. New switch lines must be constructed so that no delay occurs in the forward movement. New locomotive and storage yards also must be built forward of their former locations.

After an Enemy Advance

If the advance by the enemy is over considerable territory, necessitating a retirement (for strategical reasons) of the whole army affected, the network of light railways becomes nonexistent and must be relayed farther back to conform to the new front. This was especially the case after the German advance on the Ypres front extending to south of Armentieres in 1918. Every one knows the old military principle that a line of communication must run at right angles to the front line. After the enemy's advance a decided salient was created, causing the line of communication to swing around to the northwest to conform, thus causing the necessity of a large increase in new light railways to be built rapidly to serve new ammunition depots, new refilling points, new R. E. dumps, new workshops, new clearing hospitals, etc. This causes a feverish activity on the part of railway

This causes a feverish activity on the part of railway engineers, who work day and night building up a new system. The light railway line which exists farthest from the front line should be extended to enable all rolling stock, etc., to be evacuated quickly in case of a further advance by the enemy. Lines are constructed running parallel to the new front line caused by the salient. Every consideration is given to running lines to meet standard gauge railways for transhipment purposes. Spurs are constructed to serve ammunition depots, and in the case of the Ypres area it was



BRIDGE BETWEEN LILLE AND BRUSSELS DESTROYED DURING HUN RETREAT—REBUILT BY CANADIAN RAILWAY TROOPS

decided to built light railways in the French army area due to the close co-operation of the two armies at this stage.

When the above work is completed it is thought advisable to construct cross lines to serve reserve battery positions which are constructed in case of another advance by the enemy. Also in the new forward area all locomotive yards and storage yards are dismantled, leaving only the running tracks over the main lines. Any lines which are double tracked and are in the new forward area are also torn up, leaving only a single track. It was at this stage that the French army realized the full importance which was attached to the light railways and many appreciative remarks were made regarding this work. A letter from the general commanding the French army of the north appears on the next page.

On New Fronts

On new fronts devoid of light railways, an entirely new system, both in forward and back areas, must be built up. This will happen in an area taken from a force of different nationality than our own. A system of forward lines to feed batteries and dumps is first considered but not constructed. There may be three to six forward main lines decided on. Then a main back area line is located and built to serve the forward main lines which are then constructed in turn. As the track advances, forward locomotive and storage yards are constructed, spurs built into forward standard gauge lines for transhipment and the usual spurs to serve batteries.

Before an Advance

This is a case of advancing light railways as far as possible towards the trenches and constructing a few new spurs into advanced dumps established preparatory to the advances.

It was shown in 1918 that light railways could be maintained and constructed ahead of the H.Q. of the infantry battalion in the line. This enables the advance of our forces to be closely followed up by a network of steel and thus assisting their progress by bringing up supporting troops quickly from back areas to the line and delivering rations and ammunition.

In order to carry this out, a railway map of the existing light railway lines in the front under consideration should be consulted. The lines which could be used as main lines and those which could be used as cut-off lines or avoiding lines should be picked out and placed under increased maintenance so that these may be in the best running condition possible at the moment of the advance. As soon as the advance, progresses, if it is successful for

(Translation)

General Plumer, Commanding,

2nd British Army.

The chief lines making up the new network of 60 c.m. railways, the construction of which was decided last 12th May, have been completed by the British Army in every case very satisfactorily, very quickly, and well constructed.

I have the honor to express to you my very sincere thanks for the co-operation and the valuable aid which is given us also by the 60 c.m. railway construction services of the 2nd British Army.

Remaining yours respectfully,

(Signed) H. de Mitry,

Commander of Detachment of the Army of the North, French Forces.

any reasonable distance, the lines decided on should be immediately constructed on ahead with the avoiding lines so that ammunition, rations, etc., will follow without delay.

Before an Enemy Advance

The knowledge that an attack on any front is pending is usually gained by information received from prisoners, aerial observation and from our own spies; preparations should then be made in case it is necessary to retire for a short distance as after an enemy advance.

The strictest attention should be directed to light railway bridges the size of which would be sufficient to warrant demolition to cause delay to the enemy advance. These should be mined by means of gun cotton and fuses and sentries posted ready to demolish on receipt of orders from the proper authority.

Surveys, Construction and Maintenance

The principles of surveying and locating standard gauge railways in any country should be made to apply in light railway work. In some armies light railways are not surveyed but constructed only on information gained by a preliminary reconnaissance. This is poor practice and at the present time experience has shown that instrumental surveys and proper preparation of plans and profiles will give better results.

The first step in connection with any proposed light railway line should be to obtain the best available maps of the country in question. Sheets on a scale of 1/20,000 are very useful. On such maps routes may be sketched and a very good idea of the maximum grades of the railway obtained. Routes which are obviously unsatisfactory are eliminated from further consideration. Those that look favorable should be examined by travelling over them. This method minimizes the actual amount of field examination. Grades, curvature, length of time, earthwork and character of soil, bridging and general drainage should be taken into consideration.

Of course, in all consideration of these matters, the serving of R.E. dumps, ammunition dumps, gun positions, A.R.P.'s, etc., should not be lost sight of. The traffic to be accommodated by the proposed light railway may be heavy in one direction and light in the other, in which case a grade of 1 per cent. may not be as serious in one direction as a grade of 0.5 per cent. will be in the opposite direction.

An approximate route having been decided on, a preliminary survey is run, composed of a transit party, level party and an officer in charge. A profile of the preliminary line should be kept up to date during the progress of the survey to give aid in judging whether to push ahead or back up and run the line over different ground. On completion of the preliminary survey the final grade line is decided on and placed on the profile, due regard being given to keeping total quantities of excavations and embankments to a minimum. Long cuttings should be avoided, especially in the forward area. Vertical curves are not used, but short breaks in grade may be decided on to ease, for instance, a level grade connecting a 1 per cent. grade.

Lines should not be located across in front of artillery positions but always in rear when possible. Broad gauge crossings should be 90 degs., 75 degs., 60 degs., or 45 degs. Metre gauge crossings should be made to conform with above angles as nearly as possible. Main lines should not parallel roads closer than 200 yards distance and should be located to serve groups of batteries and not single units.

Plans of proposed lines are plotted on a scale of 200 ft. to 1 in. They should show nature of ground, buildings, roads and other railway lines, streams, the kind of crop and measurements of trees, etc., which may be destroyed. Profiles are plotted on scales of 200 ft. to 1 in. horizontally and 10 ft. to 1 in. vertically. A route map on standard square system must always be prepared to accompany plan^e and profile. Yard and station plans are plotted on a scale of 40 ft. to 1 in.

Construction by Railway Engineers

Grading .- On authority being received to commence construction, various units should be attached to railway engineers for unskilled labor. Each railway battalion is equipped with a complete set of slush escapers hauled by mule teams, which are used to grade the heavier portions of the line. A level party must lay out the work by means of slope stakes before grading. Quantities must not exceed 3,000 yards a mile. The general principles of standard gauge railway practice should be made to apply to light railways. A sufficient berm must be left between borrow pits and the toe of the embankment. All culverts should be properly bedded to take care of the drainage. Culverts should always be laid at right angles to the line diverting drainage courses where necessary. Concrete 8 ins. and 12 ins., and corrugated pipe 18 ins. and 24 ins. diameter are used.

Bridges.—Where a single span only is required, wood stringers 9 ins. by 18 ins., or 8 ins. by 16 ins., should be used. Wherever the soil is unsuitable, in case of wide spans, pile foundations will be driven by a track driver. A record of driving must be kept, giving penetration measurements.

Bridges should be avoided, if possible, in the forward areas, owing to their vulnerability. Another important point to note is that shore bents are not placed on sills but pile driven invariably.

Track.—Rails of 20 lbs. per yard are used on all lines. Track is laid with staggered or broken joints with nine ties per five metre rail length. If the formation is very soft, this number may be increased by two. Joints are supported and not suspended. In the case of soft formations, 5-in. by 2-in. slabs are laid under the ends of the ties, particularly inside of curves.

Assembled track is laid with even joints and 2,929 steel sleepers per mile. When metre gauge ties are used ,the spacing is 2 ft. 6 ins. centre to centre of the ties. Gauging should be most accurate, especially on curves. Tie plates shall be used, two per tie, on all curves of a lesser radius than 100 metres. Guide rails may be placed where necessary on inner rails.

All turnouts are of 30-metre radius. Where the turnouts are riveted through steel ties, the two rivets tying the check rails to the two centre ties are cut out. The centre block is removed and check rail jim-crowed, so that the clearance between it and running rail is $1\frac{1}{4}$ ins. The bolt, if present, is replaced and tightened and the block of wood wedged in between the check rail and the throat of the frog.

In case of unriveted turnouts, the gauge at the nose is exactly 2 ft. and a block of wood inserted between the middle of the check rail and the throat. The gauge throughout the curved part should be %-in. slack, easing off to the heel of the switch in a length of about 4 ft.

In order to facilitate the passage of Baldwin and petrol electric locomotives, a slight raise of the inner rail on turnouts has been found most satisfactory. This is an important point to remember in light railway practice.

The gauge of all curves should be %-in. slack, except where rails are riveted to steel ties, which, of course, cannot be altered.

Four spikes should be used on each tie, two inside, opposite one another, and two outside. On curves, eight spikes per tie should be used.

One-eighth-inch expansion should be left at the joint in each five metre rail length. Experience has shown that no elevation should be put on the outer rail of 50 metre curves. On 30 metre curves a slight super-elevation should be placed on the inner rail. This is done on account of the passage of very slow-moving trains hauled by Baldwin locomotives. One-half inch elevation on outer rail should be applied to curves of 100-metre radius.

Ballast.—Every attempt should be made to obtain ballast locally, particularly from ruined brick buildings. Ballast is also brought in by train. It may be sand or mine earth.

The minimum allowance of ballast per running yard of track is 0.2 cubic yards. The width of ballast should be 6 ins. beyond the end of the tie. The average lift is 6 ins. under the tie, made in two lifts of 3 ins. each, well tamped, two men working diagonally packing under the rail. Earth on no account should be packed on the ballast shoulder, as this stops drainage. A light earth skimming may be thrown on top of light sand ballast to prevent loss through wind storms.

Road and farm crossings should be built as required. Mine earth approaches and an inner platform of four rails inside the running rails and outer guard rails, filled with mine earth well packed, make good crossings.

Reports.—These should be turned in by company commanders to their chief engineer daily and weekly on a standardized form.

Daily reports should indicate the area in charge of the company, number of officers and other ranks employed on the work, including attached labor, also the number employed on each class of work. Work is usually classified as follows: Grading, tracklaying and ballasting, in yards lineal; unloading B.G. cars and distributing L.R. cars, number of cars; dismantling of track, number of rails, ties, etc.; salvage of mine earth, number of cars of light railway.

A separate daily report should show the number of breaks in last 24 hours, on account of shell fire, with time and main locations. Also another daily report should indicate the detail of work by power allotted to the construction unit. Weekly reports should show total grading, ballast, tracklaying, tons of ballast in dumps, amount of track salvaged during week, etc.

Maintenance

Forward Area.—Maintenance in the forward area is probably the most important part of light railway work, where the highest technical skill is required.

It is most essential that forward area lines be intact and in fine working order at all times. Patrols of all lines in charge of an officer of technical knowledge should be placed day and night. The patrol should be able to tell quickly what part of the lines require repair and to be placed under increased maintenance.

Assembled steel is usually used to repair shelled out track quickly. As many as 50 breaks may occur on a line in 24 hours. This will make it difficult for any but highly skilled railway construction men to keep the lines open for operation. Care should be taken that too much attention is not paid to any one section of line when other sections are in need of ballasting and lifting. Gauge of track should be checked continually. A sufficient supply of reserve material should be kept to repair blown-out track.

Forty miles of forward area maintenance may be handled by one company of railway engineers. Five or six petrol tractors should be allotted to each company and about twelve box cars. The line is patrolled by four or five patrols, each travelling by means of a train, made up of a tractor, one box car carrying the personnel, one box car of ballast and one box carrying steel rails, ties, tools, etc. Each patrol has a certain area to keep up. The strength of each patrol depends on the condition of the track in its area and the amount of shell fire and blown-out track.

It is found that the light railway lines lying between the trenches and the battery area require very little maintenance, while the track running through the battery areas requires the most maintenance. Consequently, parts of battery areas should be allotted to all patrols. It is found that spurs to batteries and tracks running along sides of roads are shelled out more than other parts of the lines. Hence, all such track should be carefully examined by patrols.

Back Areas.—The maintenance work in back areas is much different from forward maintenance, since track is very rarely shelled out. The principle of patrols being placed on the lines still exists but not necessarily in the same strength. Ballasting and lining is the principle work carried on. Attention should be paid to spurs which are used continually. Unloading of standard gauge ballast trains should be done by the company in charge of back area maintenance.

Construction of new spurs required is also part of the work of back area maintenance. Civilian labor may sometimes be used as maintenance patrols under supervision of back area maintenance engineers.

Operation of Light Railways

The general organization for operation is a superintendent, a chief traffic officer, central control, district controls and controls in sections.

All traffic matters of operation will be dealt with by the traffic officer. He should be on two telephone systems, with direct telephone. The central control and, under his orders, the district controls, do the actual operation of the line. N.C.O. traffic inspectors are also appointed. These men and a district control officer are forward every night to check up the deliveries.

Traffic priority is usually as follows:—Personnel, rations, heavy ammunition, field ammunition, R. E. material, construction material, wounded and stretcher cases returning home from forward area, unless otherwise stated by control.

Ammunition (heavy) is loaded at the railhead as in field ammunition. This will be labelled "day" or "night" by the railhead ordnance officer, and a copy of this on paper, giving wagon number, number of battery, and light railway group station name is shown. Ammunition marked "day" goes forward by steam power as early as possible by a transfer engine to a selected point. It then goes forward to its destination by petrol power. Ammunition marked "night" goes forward by steam power to a selected point and leaves in convoy at dusk.

Field ammunition goes direct to batteries at night. These trains remain at a selected point during day and go forward by night, using petrol power, as points of delivery are, as a rule, well forward.

The normal train for light railway work at night should, if possible, be five wagons (59 tons), otherwise there is a loss of power. It is more satisfactory to send five wagons for three nights per week, than fifteen wagons one night, or two wagons six nights and three on a seventh.

All engines and tractors should be supplied with rerailing ramps. Maps showing light railways and names of stations should be supplied to all concerned.

The types of petrol locomotives used in the forward area, with their permissible loads, are as follows: Petrol electric, 45 tons; 40 h.p. tractor, 35 tons; 20 h.p. tractor, 16 tons. Steam power should always be used in the back area, saving the petrol power for forward work. Several points in connection with conservation of power follow:----

(1) In 1918 the value of light railways was better realized than at any previous time. This caused a shortage of power and rolling stock and made necessary the greatest economy.

(2) About 15% of total power and stock available was allotted to construction units for hauling material. Power and wagons not actually required by these units should always be released to operation department.

(3) Locomotives and tractor parts were very scarce.

(4) Shop facilities for making repairs were entirely inadequate.

In view of the above, every care of power and rolling stock was enforced.

Varous operation rules follow here which also apply in forward area:---

(a) Trains should not run by a section control post without securing right of way by a green flag being shown.

(b) Trains should not be allowed to stop in between controls without notifying the control.

(c) Trains should not get right of way to one point and branch off to another.

(d) Loading or unloading on main line should not be permitted.

(e) No wagon bearing a repair label should be put into traffic.

(f) Engine fires should not be drawn in ammunition dumps. Cases of this have caused fires.

(g) Locomotives must not take water at odd places on the main line but at regular watering stations.

(h) Brigade reliefs should have priority over all other trains, personnel or otherwise.

The general analysis in back areas shows haulage of material, rations, etc., from railheads to ammunition refilling points, forward dumps, etc. This material is carried ahead from the forward dumps by other trains as required.

Military Importance of Light Railways

A railway system is a highly sensitive machine, easily dislocated by unskilled treatment. It is at the same time an organism most vital to the maintenance of the army. Subject to considerations of tactical security, the convenience of individual bodies of troops must be subordinated to the efficient working of the line as a whole.

BRITISH INDUSTRIES FAIR

THE British Industries Fair, to be held in 1920, will be limited to firms whose works and head offices are situated within the British Empire, and which are not controlled by foreign interests. In other words, as regards Canada, only such manufacturers as come within this definition will be eligible to exhibit. The fair will be held simultaneously in three different cities-London, Birmingham and Glasgow-representing three distinct sections, grouping various industries. Attention is drawn to the fact that these industrial fairs are not exhibits, but trade fairs, to which admittance is restricted to bona-fide buyers, seriously interested in the participating trades, and that admission is by invitation only, the general public being excluded. A preliminary event open this year for a period of eleven days drew an attendance of 17,600, and the authorities state that it resulted in the placing of orders amounting close on to \$10,000,000, thus indicating the importance of the Trade Fair for which arrangements are now being made. Canadian manufacturers who are desirous of securing exhibit space or more complete particulars should communicate with the following British government trade commissioners:-G. T. Milne 367 Beaver Hall Square, Montreal; F. W. Field, 260 Confederation Life Bldg., Toronto; or L. B. Beale, 610 Electric Railway Chambers, Winnipeg.

MORE DISCUSSION ON LEGISLATION

WHEN is an engineer not an engineer? That seemed to be the main question at a special meeting of the Toronto branch of the Engineering Institute of Canada, held June 12th, at the Engineers' Club, Toronto. The answer, claimed the younger members of the branch, is, "When he is an assistant engineer."

The meeting was called by special request of the younger members of the branch, to continue the discussion on the draft of the proposed legislation which will be sought by the Engineering Institute in order to close or partially close the engineering profession.

Clause 7i, dealing with assistants working under professional engineers, was the one to which objection was taken by the younger members. J. C. Krumm thought that if the bill were passed in its present form it would mean that no engineers other than chiefs of departments would be considered as professional engineers.

H. A. Goldman strongly defended the professional standing of salaried engineers who report to superiors, and complained regarding the injustice the bill would do to the professional standing of these men.

Frank Barber thought that the bill in its present form does not exclude all salaried engineers from being considered as professional engineers.

Willis Chipman read several letters from other members of the legislation committee stating that undergraduates cannot expect to be considered as professional engineers immediately upon graduation. Among others who took part in the discussion were E. T. Wilkie, F. B. Goedike, C. S. Gzowski and Major H. N. Gzowski. It was moved by J. C. Krumm and seconded by Frank

It was moved by J. C. Krumm and seconded by Frank Barber that a committee of five members be appointed to consider carefully the draft bill in detail and to submit recommendations to a general meeting to be called at a later date. This motion was carried and the following members were appointed to special committee:—

Willis Chipman (convenor), Prof. H. E. T. Haultain, Thomas Hogg, J. C. Krumm and H. A. Goldman. This committee will meet weekly until its work has been completed.

ACCELERATION OF CONCRETE HARDENING

A^S the result of some experiments made by the U.S. Bureau of Standards to develop a method to accelerate the rate at which concrete increases in strength with age, it was found that the addition of small quantities of calcium chloride to the mixing water gave the most effective results. A comprehensive series of tests was inaugurated to determine further the amount of acceleration in the strength of concrete obtained in this manner, and to study the effect of such additions on the durability of concrete and the effect of the addition of this salt on the liability to corrosion of iron or steel embedded in mortar or concrete. The results to date indicate that in concrete at the age of two or three days the addition of calcium chloride up to 10 per cent. by weight of water to the mixing water results in an increase of strength over similar concrete gauged with plain water, of from 30 to 100 per cent., the best results being obtained when the gauging water contains from 4 to 6 per cent. of calcium chloride.

Compressive strength tests of concretes gauged with water containing up to 10 per cent. of calcium chloride, at the age of one year, give no indication that the addition of this salt has had deleterious effect on the durability of the concrete.

At a recent meeting of the Engineering Council of the United States, Chairman Loweth, of the Committee on International Affiliation of Engineers, presented a verbal report to the effect that a few weeks previously he had visited Vancouver and met five or six prominent engineers, who were receptive to proposals for activities that might be of common interest.


1

MOVING 60-FT. OIL STORAGE TANKS 150 MILES BY WATER

BY A. J. T. TAYLOR Manging-Director, Taylor Engineering Co., Ltd.

EARLY in 1918 the Powell River Co., operating a very large paper mill at Powell River, B.C., were faced with the necessity of immediately providing additional fuel oil storage capacity of 45,000 barrels to accommodate the last cargo of fuel oil that they expected to be able to obtain from the California fields during the duration of the war.

The matter of providing this storage was placed in the hands of the Taylor Engineering Co., Ltd., of Vancouver, who upon investigation found that not only was the price of steel tank plate very high, but it was impossible to obtain the necessary plates within the desired time.




TANKS IN ORIGINAL POSITION AT BAMBERTON


Concrete storage tanks were considered, and it was found that a tank of the capacity of 45,000 barrels would have cost in the neighborhood of \$60,000.

The situation appeared almost hopeless until it was discovered that the Associated Portland Cement Co., at Bamberton, B.C., had three 15,000 barrel storage tanks that they were not using, and were willing to sell. These were purchased on the foundations, as they stood at Bamberton, for approximately \$24,000.

The question of transferring these tanks from Bamberton to Powell River was next tackled ,and it was at first thought that the only way of doing this would be the usual method of cutting the tanks down and re-erecting them. It was then found that, due to the large program of the Imperial Munitions Board for the construction of wooden and steel




vessels in the neighborhood of Vancouver, there were only three or four boiler makers available, and only one of these who had any experience in tank work. In other words, it was practically impossible to ge an adequate supply of labor to cut down and re-erect these tanks.



FIRST TANK LOADED AND LEAVING BAMBERTON

Therefore, it was determined to move the tanks in one piece after calculations had been made to determine the stability of each tank when mounted on a 30-ft. by 40-ft. scow. Two lines of piles were driven at Bamberton opposite the point at which the tanks were located. The tanks were lifted from their foundations by means of jacks, and set out over the water at a sufficient distance above the water so that the scow could be run in between the lines of piles at low tide, and after the tide came up, each tank would settle



TANK AT FOOT OF INCLINE, POWELL RIVER

on the scow and the scow and tank be pulled free of the trestles.

It was thought desirable to brace the tanks internally to eliminate so far as possible the strain that they would be subjected to in their journey from Bamberton to Powell River, and the method finally adopted was to drill a 2-in. hole in the centre of the bottom of each tank, and in this hole mount a shackle from which was set up a series of turnbuckle guys from the top edge of the tank to the shackle, the structure of each tank being depended upon to prevent the sides being pulled in by the strain on the turnbuckles.



READY TO HAUL UP INCLINE AT POWELL RIVER

Each tank, after it was floated onto a scow, was towed approximately 150 miles to Powell River, at which point four lines were driven, and between each pair of lines a space was left that would admit the scow. From the landing platform double tracks were extended up approximately 800

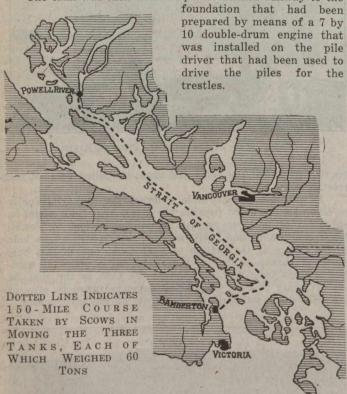


THE THREE TANKS IN FINAL POSITION AT POWELL RIVER

ft. to the final location for the tanks, these tracks being spaced so as to accommodate standard-gauge tracks.

The scow was floated between the trestles, which were at such a height so that at high tide there was ample space between the bottom of the tank, as it projected on each side of the scow, to enable the railway trucks to be run underneath, and as the tide lowered it left each tank supported on the trucks.

The tank was then hauled up the inclined runway to the



The three tanks were unloaded and the job completed within thirty days at a total cost of \$14,000, which was nearly \$5,000 lower than the lowest tender had received from local iron works for cutting down and re-erecting the tanks. The total cost to the Powell River Co. of the three tanks complete was \$38,650.

The tanks when loaded on their final foundations and tested, were found to be absolutely free from leaks, evidence that they were not seriously strained in the moving operation.

AGENTS FOR ROBERTS FILTER MFG. CO.

NNOUNCEMENT has been made of the appointment of E. J. Philip & Sons, Hamilton Trust Bldg., Toronto, as agents for Ontario for the Roberts Filter Mfg. Co., of Darby, Pa. Mr. Philip returned to Toronto last February after having spent two years in Porto Rico as resident engineer for the Roberts Filter Mfg. Co. on American government business in connection with emergency water supplies. Previous to his connection with the Roberts Co., Mr. Philip was manager at Brockville, Ont., of the gas, electric light and waterworks departments, and had previously held a similar position at Kitchener, Ont., where for seven and a half years he had been manager of the gas, electric light and street railway services. Prior to moving to Kitchener, he spent seven years as mechanical and electrical engineer for the T. Eaton Co., Ltd., Toronto. The Roberts Co. have been represented in Canada for some years past by Smiley Bros., of Edmonton, who will continue to have the agency for Albert and Saskatchewan, and by Arsenault & Plamondon, of Montreal, who will continue as the Quebec representatives.

PUBLICATIONS RECEIVED

TRAUTWINE, THE CIVIL ENGINEER'S POCKET BOOK.—First issue of the twentieth edition, published by the Trautwine Co., 257 South Fourth St., Philadelphia. Canadian selling agents, Renouf Publishing Co., Montreal. 1,528 pages, 4 by 6½ ins., flexible cover. Price, \$5 net. This new edition of this well-known and popular work was reviewed in advance in some detail in *The Canadian Engineer* for April 10th, 1919.

The Dominion Tar and Chemical Co., Ltd., have moved their Toronto office from the Bank of Hamilton Building to larger premises at 400 McKinnon Building, Melinda St. Their new telephone number is Adelaide 3827.

At the good roads convention in Quebec, T. Harry Jones, city engineer of Brantford, Ont., discussed Mr. Breed's paper on the use of concrete in roads, bridges and culverts. Referring to the tests described by Mr. Breed (see The Canadian Engineer for May 29th, 1919), Mr. Jones said that they were most valuable in concrete road work from a pioneer standpoint, as the machine had the same effect on the pavement as the caulks of horses' shoes. If proper methods are used in their construction, said Mr. Jones, there is no doubt about the absolute satisfaction that will be given by concrete roads. He inquired from Mr. Breed why fourteen days should be stated as the period which should be allowed to elapse before a newly completed concrete road is opened to traffic. Mr. Jones said that he could understand why seven days should be allowed to elapse, but he wondered whether there was any scientific basis upon which fourteen days were fixed. He had known engineers who claimed that two days were sufficient. Mr. Jones also referred to the longitudinal joints, which he said he had tried and found satisfactory. In replying, Mr. Breed said that he did not know of any scientific data upon which the fourteen day period was based. Some engineers say that seven days are sufficient, while others say that it is not safe to open the road to traffic even in fourteen days. In order to harden the concrete more rapidly, a 4% solution of calcium chloride had been used, thus increasing the strength of the structure, and after seven days with this treatment, the increase in strength of the pavement was approximately 20%. Mr. Breed called attention to the fact that longitudinal joints should be continued up into the new material when resurfacing a road. In regard to transverse joints, he said that New York had spaced them at various intervals from 25 to 150 ft. and that no definite conclusions had yet been arrived at as to the best spacing, as the state had been experimenting along these lines only three or four years and it was impossible yet to arrive at any definite conclusion.

WATER WORKS SITUATION AT TORONTO

Consumption is Increasing and Additional Filtration and Pumping Capacity May Soon be Required—Works Commissioner Favors New Construction

D ESPITE the new ver Mehr filtration plant, the city of Toronto is said to have insufficient filtration capacity for its present requirements. R. C. Harris, commissioner of works, has admitted that a certain amount of raw water had to be let through the mains recently because the combined capacity of the old slow sand filter plant and the new ver Mehr rapid sand plant was insufficient.

The slow sand plant is rated at 48-million gallons daily capacity and the ver Mehr plant at 60-million, so that on paper the city has 108-million gallons daily capacity, but it is only on paper, as the slow sand plant cannot filter with maximum efficiency more than 36-million gallons daily, as part of the plant is always "out" for cleaning, while the ver Mehr plant has had one or more units out of commission most of the time for one cause or another.

Difficulty with the Throats

The chief difficulty in connection with the ver Mehr plant has been the throats on the sand washers, which have been cut rapidly by the sand and water, and which have had to be constantly repaired and replaced. It is understood, however, that a heat treatment has been devised that is producing satisfactory results in these throats, and that the ones produced by this new process are lasting much longer. All of the units are now being equipped with these heat-treated throats.

Upon inspection of the plant a couple of weeks ago, The Canadian Engineer found that three of the ten units were out of commission. One was out on account of rapairs to the throats, and another for other necessary repairs. In the third unit all of the sand had been removed and a layer of fine graded gravel, mixed 1 to 15 with/portland cement, was being laid over the coarser gravel. It was stated that this was being done as an experiment to see whether it would hold down the coarser gravel, as trouble had been experienced during the back-washing with gravel being shot up into the sand.

Referring to the general situation, Works Commissioner Harris is reported to have said: "I can only say what I have said for years, and that is that the situation will never be satisfactory until we have a duplicate plant."

When he presented his plans in 1913, for a new filtration and pumping plant to be located at the east city limits (Victoria Park), the cost mentioned was \$6,033,700, including nearly \$2,400,000 for 32 miles of distribution mains. What the cost would be to-day is not known, but it would certainly be much higher. Some of the new mains have already been constructed, however.

In the two filter plants at the Island, Toronto has invested nearly \$2,000,000.

Pumping Station Nearing Capacity

The main pumping plant is also nearing its capacity. The capacity of the steam pumps at the John St. station is 102-million gallons, daily, but on account of repairs, etc., the average pumping capacity is often not over 78-million gallons. There are electrically-driven standby pumps of 88-million gallons capacity. As the maximum consumption has reached the rate of 90-million gallons daily (for a portion of a day only), part of this must be supplied by the reservoir. The consumption during the recent very hot weather was at times 78-million gallons daily.

As all Toronto's water, whether filtered or raw, is effectively chlorinated, there is no danger of an epidemic, says the health department. In fact the department announces a new low record in typhoid mortality in Toronto, there having been only three deaths from that disease during the present calendar year, and two of those cases originated outside of the city. This is largely due to the fact that no expense is spared in treating the water whenever it is in a dangerous condition. When there is an east wind, endangering the supply on account of the sewage outfalls, three grains of alum per gallon of water are used at the new filtration plant, and the amount of chlorine fed at John St. is also increased.

The alum consumption for the month of May averaged over two grains per gallon. For a time chlorination was tried at the Island, ahead of filtration, as well as after filtration at John St., and it was thought that by chlorination ahead of filtration the amount of alum required would be reduced. Although this was found to be the case, the Health Department objected to the two chlorinating plants on account of division of responsibility, and the Island plant was recently removed and the chlorinating again centred entirely at John St.

The only chlorinating plant at Toronto Island now is a small unit for chlorinating the supply for the Island itself, and it is connected into the suction of the pump that supplies the services on the Island.

It is rumoured that before asking any further money for the extension of filter plants or the construction of new pumping stations, the Works Commissioner will eliminate all underground leaks by means of thorough pitometer surveys, and that he will also recommend the reduction of waste in houses and industrial establishments by the metering of all services, both domestic and industrial. It is wellknown that nearly all of the city officials are keenly in favor of meters and also of constant surveys for underground and other leaks. A few years ago a very successful pitometer survey was conducted in Toronto, and this work is most likely to be taken up again in the near future, as the daily average consumption per capita is about 120 gallons and has at times probably exceeded 150 gallons.

PROGRESS BY ENGINEERING COUNCIL'S COMPENSATION COMMITTEE

R^{EPORTING} at the recent regular meeting of the United States Engineering Council, the committee on classification and compensation of engineers presented the following analysis of the situation:—

"In attempting to formulate standard rates of compensation for professional engineers, the first task is to find what rates are actually in force, especially in those fields where attempts at standardization have been made. The second task is to inquire what adjustment should be made to correspond to the great change which has taken place in the cost of living, or, in other words, in the value of the dollar. How great this change has been during the past 20 years is realized by few. Fortunately, an accurate determination is available in the statistical records of average prices which for many years have been gathered and published by leading commercial organizations.

"A record of average prices of the necessaries of life kept by R. G. Dun & Co., shows that prices have increased continuously for 22 years. A certain quantity of staple necessaries could have been purchased July 1st, 1897, for \$72.45. By January 1st, 1905, the same quantity cost \$100.32. On January 1st, 1914, before the outbreak of the war, the cost had risen to \$124.53; May 1st, 1917, to \$208.43, and October 1st, 1918, to the maximum of \$233.23.

"This enormous increase in prices of the necessaries of life has been accompanied by an increase in wages, especially among workers organized in unions which had the power to compel attention to their demands. In the unskilled labor market the relations of supply and demand raised wages during the war to points in some cases exceeding the increase in the cost of living. No such increase has taken place in the compensation of salaried workers in the professions. It has been assumed that these workers, living in a different social environment, had a margin of compensation sufficient to enable them to meet the increased cost of living. This assumption is not justified by the facts. Where salaries have been increased during the past three years, there are few cases in which the increase has been at all commensurate with the increase in prices of the necessaries of life, which the salaried worker, like the wage worker, has to purchase. That this is a correct statement is amply proved by many direct comparisons which have been made of the wages of the workers in various skilled trades and the salaries of the rank and file of technical and professional workers.

"There is little doubt that an unprejudiced investigation would show that a large proportion of the salaried workers in professional occupations during the past three years have been unable to pay their living expenses from their earnings and have been obliged to rely on income from property owned or to use up savings of other years in order to maintain themselves.

Present Prices Here to Stay

"A serious question is whether the present scale of prices is here to stay. There has been a general belief that with the coming of peace and the resumption of productive industries a heavy fall would occur. It has been assumed that the salaried worker would have to wait for this so that he could again live within his income. It now appears, however, to be the opinion of many financiers and economists that the present high prices of necessaries are likely to continue for a long time, probably for several years. The salary of \$2,000 a year which a man received from 1902 to 1905, will now buy less than \$1,000 worth of necessaries. This has been the case for two years. If this is to continue for two, three or four years to come, then surely the salaried worker, in a professional or any other occupation, has an equitable claim to have his compensation brought back in purchasing power to where it was fifteen years ago.

A Gross Deception

"There is another aspect of the compensation of the professional worker which has been frequently misunderstood, but which, with present knowledge, ought no longer to deceive. The pay of professional engineers has for many years been influenced by the idea that a young man in the earlier years of his work should expect moderate compensation because of the future to which he might look forward. In Great Britain this idea found expression for many years in the custom of the young engineer paying a premium during a number of years' service in order to learn the business. There was justification for this idea during the period when the development of engineering was so rapid that a large proportion of the men who were turned out from the few engineering schools or the engineering workshops were able eventually to rise to positions of large responsibility and importance, commanding high salaries.

"That condition has been altered. Of the men who begin technical engineering work to-day, only a very few selected ones can rise to positions of responsibility commanding high salaries. The rank and file must inevitably be ten times as numerous as the captains and lieutenants, and a hundred times as many as the majors and generals.

"The man of exceptional ability, indeed, may find it worth his while to work for low compensation because of the future awaiting him. But to hold up to the rank and file of technical workers the idea that they can afford to work for insufficient salaries for the sake of some future high position, which they have not one chance in twenty or fifty of attaining, is a gross deception.

In Public Interest that Engineers be Well Paid

"The committee believes, therefore, that in adopting standards for the compensation of workers in all technical fields, due consideration must be given to the great increase in the cost of living which has taken place. The dollar of salary must be considered with regard to what it will purchase to-day and is likely to purchase next year, and not with regard to the value of the dollar ten or fifteen years ago.

"This increase in compensation is necessary, not merely as a matter of justice to the engineer, but in order that engineering work may be maintained on the plane that it must be to secure economical and efficient work. Not only the leaders but the rank and file of technical workers often have it in their power largely to affect the cost of the work in their charge by the quality of the effort they exert."

WATER EXPECTANCY IN TUNNELS, MINES AND DEEP WELLS IN HOMOGENEOUS ROCKS*

BY ROBERT E. HORTON

I N planning deep subsurface structures such as tunnels and mines, it is desirable to form some idea in advance as to the amount of water which will probably be encountered and will require removal. Isolated test shafts are costly, and may not show average conditions. It is desirable to supplement such special data by considerations based on general experience as to the yield of underground water under similar conditions.

Data can generally be secured as to the yield of shallow or surface wells overlying the region where the underground structure is to be made. Such data have been published concerning many conditions and kinds of rock as to the average and usual range of yields of surface wells under different conditions.

It is the purpose here to present a method and formula by which data obtained from surface wells can be applied, under suitable conditions, to the estimation of the amount of water which it may reasonably be expected will be encountered in any deep excavation.

The method is limited to cases where the bed rock is somewhat uniform in character throughout all depths from the rock floor down to the bottom of the tunnel or other structure. For example, the method will apply to the estimation of probable water in a tunnel in granite, which extends to the surface, but will not apply to a tunnel in deep-seated granite overlain by thick beds of sedimentary rocks.

Without giving details it may be said that there are physical reasons, well confirmed by statistics and experience, showing that the frequency and water-carrying capacity of fissures, joint openings and solution channels in rocks decreases rapidly as the depth increases.

Assuming, for simplicity, and as fairly representing experience, that the water-yielding capacity of a given kind of rock varies inversely as the depth, and that q is the maximum yield per sq. ft. of surface at a depth 0 to 1 ft. below the water table. The quantity q corresponds to Slichter's "transmission constant" and its value can be determined from the measured yield of shallow wells in the given location and kind of rock. Then the yield per sq. ft. of surface at a depth h below the surface of the water table may be expressed by the equation

 $q_{\rm h} = q/\bar{h}$(1)

The total yield from one side only of a vertical surface one foot wide intersecting the water bearing rock from a depth h_1 to a depth h_2 will be to

$$Q' = q_1 \int_{h_1}^{h_2} dh/h...$$
 (2)

If p is the ratio of the perimeter of a tunnel to its height, or the ratio of the perimeter of a well to its diameter, then letting Q_1 equal PQ^1 , where Q_1 is the total yield of a horizontal tunnel per ft. of length, or the total yield of a well between any chosen depths per ft. diameter, there follows by integrating

If it is desired to determine the total yield of a well from surface to bottom, h_1 should be taken as unity to correspond to the conditions assumed in fixing the value of q_1 .

As a practical example, statistics gathered by E. E. Ellis, M. L. Fuller and others show the average yield for numerous shallow wells, on steep, rocky areas, in granitic gneiss and schist of southeastern New York and Connecticut, to be about 4 gals. per min. for 6 in. wells with an average depth in rock below the water table of about 150 ft. The perimeter of a 6-in. well is 1.54 ft. and the corresponding rate of yield for a flat surface 1 ft. wide and 150 ft. deep would be 2.60 gals. per min. Solving (3) for q_1 under these conditions:—

q1=2.6/log. 150=0.52 gals. per min.

*From the Journal of the American Water Works Association.

It should be noted that only wells with little cover of sand or other unconsolidated material have been considered in selecting the value of Q_1 to determine q_1 . Shallow wells in rock but with deep cover of loose material often receive much of their supply from above the rock, and may indicate water quantities in excess of the transmission capacity of the rock itself, even at the surface where it is most fissured.

Let it be required to determine the amount of water that will probably be encountered in a tunnel 15 ft. high and with 60 ft. perimeter, at an average bottom depth of 250 ft. below water table in granitic gneiss and schist, the length of the tunnel in rock being 11,000 ft. Using the value of q_1 above determined, and solving (3)

 $Q_1 = 0.52 \times 4 \ (\log_e \ 250 - \log_e \ 235) =$

0.135 gals. per min. per ft. of tunnel.

Let Q equal the total infiltration to the tunnel, the length being L. Then $Q = Q_1 L = 1485$ gals. per min. This indicates that provision should be made to dispose of 1485 gals. per min., or something over 2,000,000 gals. per day.

Experience in constructing the tunnel for which data are above given showed an average yield for some time of 1,000,000 gals. per day, and larger yields at times, approaching the amount above calculated.

Like most hydrologic methods and formulas, this one is not infallible, and its application requires intelligent discrimination in selecting surface-well data to determine q_i . It is intended to apply to fissured rocks such as granites, trap, basalt, gneisses, schists, and sometimes limestones and dolomites. It is possible that a large water vein may be encountered which will greatly increase the yield, but the

probability of this decreases with increased depth. In the case of unconsolidated materials and sandstones, the water transmission capacity may decrease little or none with increased depth, and formula (3) does not apply. The quantity of water obtainable from such deposits by means of wells, tunnels and infiltration galleries can be calculated by existing formulas given in various books on water supply.

In the case of shales, experience shows that the waterbearing fissures decrease very rapidly with increased depth, in fact little or no water is generally obtained in dense shales at depths more than 50 to 100 ft. below the rock floor. Observations by the author in the case of many deep wells in Hudson River shale as to the relation of depth to yield is fairly represented by the formula

 $Q_1 = 2q_1 p [(1/h_1) - (1/h_2)] \dots$ This is derived on the assumption that both the number and size of connected fissures in shale decrease as the depth increases, or that the transmission capacity per unit of surface varies inversely as the square of the depth. For example, if a 6-in. well extending 20 ft. below water table in shale yields 6 gals. per min., then solving for q_1p in (4) by taking $h_1=1$ and $h_2=20$

 $q_1p = 6/2 (1-1/20) = 3.15$

To find how much the yield of this well will be increased by extending it to a depth of 100 ft., we have from (4)

 $Q_1 = 6.30 \times (1 - 1/100) = 6.24$

The yield of the well would be increased 1/4 gal. per min. by extending it from 20 to 100 ft. depth.

The formula indicates that half the water obtainable will be found in the first foot of depth in shale rocks.

This result is certainly of the right order, since experience shows that nearly all the water obtainable in Hudson River shale is often found within 5 ft. below rock sur-A number of wells to depths of over 1,000 feet in face. shale in the vicinity of Albany, N.Y., afford their entire yield very near the surface and refute the popular belief that water can always be found in abundance if only a well is drilled deep enough.

Formula (3) can be applied in a manner similar to (4) to determining the probable increase of yield with depth for wells in granite, etc., and indicates little expectancy of increased yield at depths exceeding a few hundred feet, which also is verified by experience.

Formulas (3) and (4) are intended more especially for application to tunnels and mines rather than to wells, since the surface area of ground water interception in the case of the former is much larger and will generally approximate average conditions more closely than for isolated wells.

EFFECT OF THE WAR UPON WATER WORKS' **REVENUES AND EXPENSES***

BY LEONARD METCALF Consulting Engineer, Boston, Mass.

THE situation with regard to the water works of the United States is probably fairly shown by the accompanying comparative records of about 50 plants with aggregate annual revenue of about \$35,000,000 and supplying a total population of upwards of 9,000,000 persons, or nearly 9% of the entire population of the United States. The data for 1914-17, were presented to the association a year ago by its committee on war burdens of water works. The 1918 figures have been collected and added by the writer. These records indicate that :-

1. The annual revenues with such increase in rate schedules as were granted by the regulatory authorities

TABLE I.—COMPARATIVE	WATER	WORKS	REVENUE A	ND
EXPENSE, 1914-1918.	IN PER	CENTAGE	S OF 1915	

Group. Eastern	1914.	1915.	1916.	1917.	1918.
		100	110.1	112.8	120.6
Central	98.3	100	109.1	111.4	126.4
Southern	97.7	100	107.5	120.3	126.3
Western	101.7	100	107.3	109.5	117.5
Average	98.3	100	108.5	113.5	122.7
. Percenta	age Operating Ex	penses.	Including 7	axes.	
Eastern		100	121.9		
Central		100	109.3	141.1	149.7
Southern				137.3	162.3
TX7+ -	Contraction of the second s	100	109.7	134.6	165.9
western	98.6	100	109.9	117.4	128.0
Average	99.0	100	112.7	132.6	151.5
Net Revenue Applic	able to Depreciat	ion. Inte	rest. Divid	ends and	Sumlus
Eastern	90.9				
Contral		100	103.0	90.4	105.8
South		100	110.0	98.5	106.5
Wanter		100	96.3	104.0	89.1
Western	103.6	100	104.3	105.3	114.4
Average	97.4	100	103.4	99.6	104.0

and put into effect by the plants, have increased at an average rate of approximately 7% per annum, slightly less than a normal amount.

2. The operating expenses, including taxes where taxes are paid, and excluding them where none is paid, have in-creased over the year 1915, abnormally, by 13% in the year 1916, 33% in the year 1917, and 52% in the year 1918.

3. The net (operating) revenues applicable to depreciation, interest, dividends and surplus, have substantially stood still since the year 1915.

The average increase in population in this country has been at the rate of approximately 1.9%, compounded annually, and of the cities supplied by these 50 typical water works, about 3.1%.

The net revenue of water works usually increases at the rate of from 4% to 5%, compounded annually. Yet the total increase in the three-year period from 1915 to 1918, is but 4%, against a normal amount of from 12% to 15%, in spite of increases granted by the commissions.

The records gathered indicate further that the increases in rates granted to water works by the commissions seem to have amounted on the average to about 10%, serving thus to decrease the loss in net revenue in the year 1918, from 20%, more or less, to 10% or thereabouts. If this inference is sound, the loss in operation was divided equally between the works and their consumers.

It is clear, however, that the burden of increased operating expenses, plus the interest upon the new investment put into these properties during the war period, has been borne by their owners, in larger measure than by the public, except in the case of publicly owned works.

Unskilled Labor Costs, in cents per hour (see Table II.) did not generally feel the influence of the war until the middle of the year 1916. As compared with pre-war conditions,

*Read last month at the Buffalo Convention of the American Water Works Association.

Volume 37

TABLE II.-INCREASE IN COST OF LABOR AND MATERIALS TO WATER WORKS IN THE UNITED STATES, AS REPORTED TO THE EXECUTIVE COMMITTEE OF THE AMERICAN WATER WORKS ASSOCIATION,

			Margaria	TIDBUCIAI.	ION, MA	Y, 1918,	AND REV	ISED. A	PRIL 1	910
Number		Prices	per Unit							
Item. of	111111111	111005	per Univ	2 34 6	Per Cer	nt. Increas	e over 1915	No.	-Year 191	
Unskilled labor* in cents per hour:	1915	1916	1917	3 Mos.			3 Mos.	of	TT- 14	Per Cent.
(a) Western Group	Ar Malas			1918	1916	1917		Records	Unit Price	Increase
(b) Central Group	27.0c.	28.5c.	31.4c.	Still	FO	P (A PERSON		us	rrice	Over 1915
(c) Eastern Group	21.7	25.3	26.9	' increasing	5.0 17.0	16.0	Still	8	41.8c.	54.7
(d) Southern Group	23.0 17.9	26.7	30.4	in 40.6%	16.0	24.0	increasing	10	37.2	71.3
	22.4	20.6	24.5	of all	15.0	32.0	in	18	40.2	74.7
	22.4	25.3	28.3	groups	13.0	37.0	all	12	34.3	91.6
	\$24.23	25.2	28.3	10	14.0	27.0 28.0	groups	4	38.4	71.2
	11.18	\$30.70 12.64	\$51.60		26.7	112.9		48	38.4	73.2
Two markets	34.78	41.53	19.13	\$23.20	13.1	71.1	:::::		\$67.74	179.0
Two-way hydrants	26.69	32.04	65.22	69.00	19.4	87.6	$107.6 \\ 98.7$	23	19.13	71.0
	and the second	01.01	43.13	53.90	20.1	61.6	102.0	10	65.02	87.0
(b) Centrol Cream	\$2.98	\$3.80	\$5.96			Det Trank	102.0	38	5.80	94.0
(C) Southown Casar	2.41	2.77	3.75	\$7.04	27.5	100.0	136.3	16	0.00	and the second s
(d) Western Group	1.92	2.01	3.03	6.38	14.9	56.4	164.7	10	$6.00 \\ 4.53$	101.0
(e) Average of Groups (4)	3.97	4.37	6.31	4.02 7.89	4.7	57.8	109.4	10	4.53	88.0
	2.82	3.24	4.77	6.33	10.1	58.9	98.7	6	7.92	102.0
Fuel oil, cents per gallon South	\$2.62	\$3.04	\$4.52	\$5.69	14.9	69.2	124.4	4	5.57	99.0
Tuel UIL Cents Der gollon West	1.80c.	1.80c.	2.00c.	4.50c.	15.3 0.0	73.7	117.1	42	\$5.42	97.0 107.0
Alum, cents per pound.	1.38	1.50	2.57	3.55	8.7	11.1	150.0	1	4.28	138.0
(a) Western Group	1.14c.	1 01			0.1	86.2	157.3	4	4.05	193.0
(b) Central Group	0.91	1.21c. 0.91	1.51c.		6.1	41.4				100.0
(c) Eastern Group	1.12	1.72	1.25	A	0.0	41.4 37.0		3	1.53c.	34.0
(d) Southern Group 9 (e) Average of Groups (1)	1.08	1.38	1.48		54.0	32.7		6	1.50	65.0
	1.06	1.30	1.48 1.43		28.0	37.0		8	1.45	29.0
(-)	1.07	1.40	1.43		23.3	35.1	1	9	1.78	65.0
(g) New York market werage of Monthly		the second second	1.44	0	30.6	34.4		4 27	1.56	47.0
(g) New York market price;Prices	2.08	4.63	3.57	5 Months	2 Arte	Carry Prover	19	41	1.59	49.0
*Note. It was generally reported that at	112 - 51 - 51 - 1			3.15	123.0	71.6	51.4			

*Note. It was generally reported that there has been also a marked decrease in efficiency of labor since 1914, variously estimated at between 20% and 50%; and that the increase in wages paid to labor by water-works had not kept pace with contract prices, owing probably to the ad-isee "Journal of Industrial and Engineering Chemistry." Note that 1915 price was an advance of 34% over the 1914 average price before the advances listed went into effect.

reflected by the prices prevailing in 1915, they increased one-eighth in 1916, one-fourth in 1917, and nearly three-fourths in 1918. The increase was felt most markedly in the south and upon the eastern seaboard, being nearly doubled in the first, and increased by three-fourths in the latter district. The wages paid upon the Pacific coast before the war, which were much higher, have advanced relatively less than elsewhere, so that at the present time the eastern and western unskilled labor prices are about the same. Thus the average rate in the western group increased from 27c. per hour in 1915, to 42c. in 1918; while the southern rate increased from 18c. to 34c.; the central group from 22c. to 37c.; and the eastern group from 23c. to 40c.

In spite of the general business uncertainty and resulting depression, wages paid to unskilled labor, by water works in the vicinity of Boston, have advanced from approximately 41c. per hour, under date of September 14th, 1918, to approximately 46c. per hour in April, 1919, without allowance for the effect of vacations and holidays under pay, granted by some works. Present (June, 1919) conditions give little if any indication of reduction in prices this year, or hope for any marked reduction in the future.

Cast-iron pipe prices (Table II.) which had about trebled at their maximum point, have now receded to about twice pre-war figures. Valves, hydrants and pumps, which had more than doubled in price, are now to be had at an advance of something over seven-eighths of pre-war prices. Coal and fuel oil prices, which more than doubled, have receded somewhat. Chemicals used in the purification of water, which, by reason of outstanding contracts showed an average advance of but one-third, though the market price had increased approximately three-fourths, have decreased so that the present excess cost is about one-half over prewar prices.

Future prices-Engineers prefer the role of interpreter of facts to that of prophet. It is desirable, however, to note here probable future price tendencies. First, with respect to unskilled labor, no marked change is to be looked for; and with respect to the rates paid to water works employees, it is believed that the prices now paid are likely to continue in most cases, and to increase rather than to decrease in the remaining cases. Unless Bolshevism runs its course in this country, or industrial depression should follow the war-neither of which seems likely-an active demand for labor is to be looked for in the near future. It is to be remembered that, despite the war, the population

of this country has been increasing at a rapid rate. migration has been at a standstill, and in the light of home demand for labor abroad, does not seem likely to be active for some time to come. Many employers, contractors and labor leaders believe that in the not distant future this country is sure to feel the competition for available labor and that this will stimulate yet higher wage scales.

Necessary Improvements Should Go Forward

Second, with respect to materials of construction, there is greater hope for relief. Nevertheless, no substantial reduction in the price of cast-iron pipe, valves and hydrants seems likely for the present year, and but a gradual reduction is to be looked for in the future. In spite of the increased facilities for production, the labor, transportation and money conditions involved seem likely to make themselves adversely felt for some time, and the losses result-ing from the war seem likely to be permanent.

Third, the materials of operation-coal, fuel oil, and chemicals-do not appear likely to decline markedly in cost, and such tendency toward decrease as there may be will probably cause the making of short-time, rather than longtime, contracts for such supplies.

The Future-The conclusion to be drawn from the present physical and financial condition of water works in the United States seems clearly to be that necessary improvements should go forward as rapidly as possible. desirable to restore public confidence and further the government's wise wish to give employment to idle labor. More important yet, improvements are seriously needed to restore our normal high standard of water service, to safeguard adequately the public health.

While city officials and water works men are hesitating, the large manufacturing interests, dominated by shrewd, farsighted business men, are going ahead with their construction work, with their plant extensions and housing projects, confident that postponement will at best offset increased cost in small measure; will probably involve loss in service or profit far exceeding any saving in construction cost; and at worst will involve yet higher costs, coupled with increasing difficulties due to a vanishing labor surplus.

The public is far more vitally interested in thoroughly good and adequate present service than in any probable saving to be effected by delaying construction to a later date, in anticipation of further, more or less problematical, decline in costs.

CEMENTS PRODUCING QUICK-HARDENING CONCRETE*

BY P. H. BATES

I N the course of the investigations which the Pittsburgh Branch of the Bureau of Standards has been conducting dealing with the various problems relating to Portland cement, there have been made a number of cements which are characterized by a very high early strength. This is developed when the cements are used either as mortars or concretes. These cements have been made in a manner differing in no wise from that used in the manufacture of Portland cement. However, the composition of the materials entering into their manufacture was decidedly different, limestone and calcined alumina having been used in

		1287	6 BY 12-1	N. Cyln	NDERS. ST	RENGTH	IN POUND	S PER S	QUARE INCH.	
Proportions by Volume	Percent: Cement by		24 Ho	24 Hours.		48 Hours.		yz	Per cent HrO in Portland-	Providence
volume.	Portland.	MgO.	Portland.	MgO.	Portland.	MgO.	Portland.	MgO.	Cement Concrete,	Per cent MgCls in Sorel Cement Concrete
T suries a	piles to	110-27	attakent	(tradi	GRAV	EL AGG	REGATE.	- YES	a chinadi	· MARTINE I
1:05.15 1.1.0:30 1:15:45 1:15:45	33 3 20 0 14 3	20.3 11 3 7 8 14 3		1740 1705 1755 2880	1570 1115 680	3490 2260 2145 3315	2965 2020 1430	2910 2850 2240 2720	12.1 7.8 7 9	14 7 9 5 9.8 12 1
	114		Entre 1		LIME	STONE A	GGREGATE.		ANTER AND AND A	The second
	35 2 21 4 15 4	21.8 12.2 8 5 15 4		2985 1940 1935 3270	2260 1340 655	3990 2805 2330 4020	3930 2990 1755	4320 2970 2480 4320	12 2 9 9 9 5	18.5 13.7 12.8 13.7
17 2 2 8	100	100	in and	and the	COARSE	SAND A	GGREGATE.	1		Terrate Sal
1 0 5 1.5 1 1 0 3.0 1 1 5 4 5 1 3 4 5	34 0 20 6 11 7	20 8 11 6 8 0 14 7		2060 1910 935 2355	1715 545 325	2570 2225 1695 3260	3270 1635 985	2735 2430 1870 3190	13 2 11 4 11 4	20 0 16 0 14 7 15 7

some of the raw mixes, and in others the alumina was replaced in part by kaolin or bauxite in order to determine the effect of impurities on their general properties. While such materials have been the subject of research by others, especially Spackman, their property of developing very high early strengths is not generally known. It is believed that the data presented in this paper, especially that dealing with the concrete, are the first of their kind ever presented.

The data dealing with the aluminates are augmented by some obtained in making concrete from "Sorel cement" which, as is generally known, is light calcined magnesite guaged with magnesium chloride. It has been unofficially reported that during the recent war the enemy used a concrete made of such a cement for "setting up" their large guns. As it obtains the greater part of its strength within 24 hours, and as this strength equals that obtained by a Portland cement at the end of two or three weeks, the possibility of using it becomes very attractive. The data herewith presented were obtained in making a limited number of concretes, but it is believed that such data, in so far as they relate to concretes, have never before been presented.

Concrete Made with Sorel Cement

It is not intended to go into any great detail in presenting these data. For this reason, the nature and general properties of this cement will be touched upon but briefly. The fact that magnesium oxide, when mixed with a solution of magnesium chloride, will harden was possibly first known by Sorel in 1853. From him it has at least taken its more common name. The physical character of the oxide and

*Paper read at the annual meeting of the American Society for Testing Materials, June 24th to 27th, 1919. the permissible impurities, the concentration of the chloride and its permissible impurities, and the nature of the hardened material have all been the subject of extended investigations. Briefly, the results show that the purer the ingredients, both oxide and chloride, the better the resulting cement. The oxide must be produced by burning a carbonate to such a temperature only that a plastic mass results when it is gauged with water. Too high a temperature of calcination produces a very inferior oxide. The nature of the hardening has never been satisfactorily solved. For a late investigation and discussion of these points and a satisfactory bibliography, reference should be made to Bulletin No. 879 of the University of Wisconsin.

At the present time this cement is used in rather large quantities for making a resilient flooring which is usually referred to as "composition flooring." When so used the

composition nooring." When so used the aggregate is composed of asbestos fibre, sawdust, inert finely ground filler as sand and coloring matter. This flooring is widely used in a monolithic form in office buildings, passenger and subway cars and interior ship decks. Recently a mortar very similar in nature to the above, excepting the omission of the fibrous material, has been rather successfully used as a stucco.

The magnesia used in the present investigation was made from magnesite mined in California. It was a mixture of two shipments from two manufacturers of flooring. Both had given satisfactory results when used in flooring mixes. No data are at hand which would enable one familiar with portland cement to form an idea of the relative strengths which these would develop in the usual small briquette or compression specimen. The small specimens made were of a flooring composition and as such were composed of 50% magnesia, 12% asbestos, 10% sawdust, 22% ground sand and 6% iron oxide, all by weight. This mixture when gauged with 52% of a solution of chloride having a gravity of 1.1885 (about 23° Baumé) gave the following strengths in pounds per square inch:-

A	Specimen.	24 Hours.	7 Days.	28 Days.	90 Days.
P	Tension	531.	841	1087	1034
	Compression .	2240	3795	5300	4340
D	Tension	576	900	935	1049
	Compression .	2900	4240	5300	5370

The tension specimens were of the form specified in the A.S.T.M. Standard Specifications and Tests for Portland Cement. The compression specimens were 2 by 4-in. cylinders. All specimens were stored in air until broken.

The analyses of the mixed oxides and the chloride were as follows:---

	Oxide.	Chloride.
Silica	5.14 per cent.	
Alumina	0.78 "	
Iron oxide	0.57 "	
Lime	5.69 "	0.20 per cent.
Magnesia	85.01 "	9.24 "
Ignition loss	2.86 "	1
Potassium oxide	"	0.17 "
Sodium oxide		0.70 "
Chlorine	"	16.54 "

In Table 1 is shown the strength of the concrete made from this mixed oxide and also the compressive strength developed by a Portland-cement concrete using the same proportions of the same aggregates. Notwithstanding the fact that the specific gravity of the magnesia is very close to that of Portland cement (3.08 for the magnesia and 3.12 for the cement), the volume occupied by the same weight of the two differs very materially. As the magnesia weighed but 51 lb. per cu. ft., the actual percentage by weight of the magnesia in any one concrete was decidedly less than the percentage of Portland cement. For this reason the 1:6 concrete was proportioned both by weight and by volume, when the magnesia was used as the cementing material. All specimens were stored in the air until broken. The gravel used was obtained from the Allegheny River and was screened between a ½-in. and 1½-in. screen. It contained an excessive amount of the finer sizes. The lime stone was a rather soft stone screened between the ¼-in. and 1-in. screens. The "coarse sand" aggregate was sand from the Allegheny River screened between the ½-in. and ¼-in. screens.

As the information sought had to do alone with early strengths, specimens were made for breaking at 24 hours,

TABLE 2-COMPOSITION, CONSTITUTION AND	TEMPERATURES
OF BURNING OF CALCIUM-ALUMINATE	CEMENTS
ALL COMPOSITIONS IN PER CENT.	ALK DE COLLECT

Cement No	í	2	3	4	5	6	7	8
SiOs AlsOs PerO. CaO MgO ' Ignition loss	0.44 62.31 0.51 36.69 0.36 0.07 100.38	0.76 61.25 0.60 36.32 0.48 0.50 99.91	9.41 55.09 2.04 30.73 2.95 0.08 100.30	10.48 46.71 2.13 39.79 1.04 0.32 100.47	17.23 39.96 2.57 38.84 1.29 0.14 100.03	17.38 30.52 1.85 46.72 2.27 0.78 100 52	11.33 47.66 3.10 34.87 3.66 0.17 100.19	0.68 74.11 0.40 23.82 0.81 0.38 100 20
Temperature of Burning, deg. Cent.	1460	1480	1490	1380	1455	1360	1445	1500
Constituen ts1	3C 5A CA 2CS	CA 5C 3A 2CS	CA 3C 5A 2CAS	2CAS CA 2CS	2CAS CA 2CS	2CS 5C 3A CA	2CAS CA 2CS	CA 3C 5A 2CAS

 $\dot{C} = CaO; A = Al_2O_2; S = SiO_2.$

48 hours and 7 days in the case of those made with magnesia and 48 hours and 7 days when Portland cement was used.

The results show that the Sorel-cement concretes, with but two exceptions, have a strength at 48 hours greater than that obtained by the use of Portland cement in 7 days. However, it is also seen that there is in general but little increase in the strength of the former between the 48-hour period and the 7-day period. The results obtained at all periods from the Sorel-cement concrete proportioned by weight are generally higher than those obtained when the proportioning was done by volume, regardless of what the proportions were. This clearly shows that for such a light material the proportions should be decidedly different from

TABLE 3—TIME OF SETTING AND FINENESS OF CALCIUM-Aluminate Cements

and the		Initial	Set.	in the		Final	Set.	1111	Per cent	
Cement No.	Gillmore. br. min.		Vicat. hr. min.		Gillmore. hr. min.		Vicat. br. min.		Passing 200-Mesh.	
1	0	55	0	25	4	45	2	10	83.0	
	0	30	0	12	2	0	0	50	80.0	
8	6	25	5	15		6-2.	7	0	81.2	
	0	35	0	7	3	30	1	15	78 0	
5	0	40 "	Ó	15	4	45	3	15	80.2	
6	0	7	0	2	0	45	0	12	76 4	
7	6	0	3	45	1983	a			79.8	
8	7	0	3	30	The said	a .			86 6	

those generally used with Portland cement. It would seem as if too much magnesia was used in the rich concretes and too little in the lean ones when the proportioning was carried out by volume.

Attention should be called to the difference in the manner in which the hardening of the two concretes takes place. In a Portland-cement concrete, the cement hardens by the action of the added water. During the process of hardening it is immersed in an atmosphere containing in a greater or less degree one of the essential elements of the process, that is, water, either as a liquid or vapor. On the other hand, in the Sorel-cement concrete the hardening takes place as a result of the action of the chloride on the oxide. The chloride is always essential, but any deficiency, as for instance the use of a too dilute solution, or any marked excess, is injurious. Therefore, not only the ratios between the aggregate and the magnesia must be studied, but also the ratio between the chloride and the magnesia.

While the results do show the lack of proper proportioning of both the magnesia and the chloride, yet these poorly proportioned concretes show in 24 hours as high strengths as the more properly proportioned Portlandcement concretes show in seven days. Another point should be remembered in regard to these Sorel-cement concretes, that is, they cannot be frozen. Temperatures below freezing will retard the hardening to a degree, but the freezing point of the solution is so low that no care need to taken to prevent damage from low temperatures.

Concrete Made with Calcium-Aluminate Cements

The calcium aluminates were all made in the experimental rotary kiln of the bureau. The composition of these, the constitution arranged in order of the amounts present, and the temperatures of burning are given in Table 2. The fineness and the time of setting* are given in Table 3.

With the exception of cement No. 6, no particular difficulty was encountered in burning. On account of the composition of this cement, its position in the ternary system CaO-Al₂O₃—SiO₃ was such that it was located in a field having both a low burning temperature and also one in which the orthosilicate predominate. This combination

 TABLE 4—Compressive Strength of 1:3 Standard Sand

 Mortars, from Calcium-Aluminate Cements

ALL	VALUES	IN	POUNDS	PER	SQUARE	INCH.
-----	--------	----	--------	-----	--------	-------

Tested at	24 Hours.	7 Days.	28 Days.	28 Days.	90 Days.	26 W	leeks.	1 Year
Stored in		Water.	24	C. S.	Water.	Water.	C. S.	Water
Cement No.	3570	5945	3765	6815	3945	5330	6015	3045
2	4260	4760	3945	7625	4735	4570	5290	4430
3	2240	4940	6475	8000	7180	7760	11 050	5315
4	4410	4880	5285	6400	4565	3470	3480	3200
5	1035	1400	1820	2875	2070	2900	3845	2410
6	1340	1260	1425	3130	1680	1895	4345	2310
7	2165	5140	3930	7085	5205	3605	6090	5225
8	2860	8610	7845	10 690	8260	6380	8045	8945

 C_{\cdot} S_{\cdot}=Stored for one quarter of period in water and the remainder in the air of the laboratory.

always produces a material which fluxes at such a temperature that the silicate on cooling reverts to the T form from the β form of the silicate. This reversion is manifested by the "dusting" of the clinker. It was possible to produce this particular cement only either in a decidedly underburned condition, or overburned to such a degree that it fell from the kiln in large, soft balls, which dusted on cooling unless quickly water quenched. The latter procedure of burning, without quenching, was used. Cement No. 4 was made from a very hard clinker but the latter did not show any tendency toward dusting. The clinker of the other cements was of the porous character of normal Portland clinker. Those low in iron oxide were white to yellowish in color; none of them had the glistening black appearance of Portland clinker, the darkest being a dark reddish The raw materials used were calcined alumina brown. and limestone for cements Nos. 1, 2 and 8; in Nos. 3, 4 and 5 the same materials were used but part of the alumina was replaced by a kaolin, thus reducing the alumina content of the mix but increasing the silica con-

*In carrying out the investigation presented here, no addition of SO_3 in any form was made to the cements. Work carried on at the same time as this presented here showed that such additions accelerated the time of set and caused a reduction in both the tensile and compressive strength. tent. In No. 6 it was necessary to add some very finely

ground flint, in order to secure the desired silica content, in addition to the kaolin, alumina and limestone, and iron oxide. In No. 7 bauxite, limestone and iron oxide were the raw materials.

Reference should be made to the work of Rankin, "The Ternary System CaO-Al₂O₃-SiO₂," and the author, "The Hydraulic Properties of the Calcium Aluminates," for further information in regard to the general properties of the constituents of these cements. For this present paper dealing more particularly with concrete made from them, it is not desirable to give more in regard to their properties than their reaction with water. Those aluminates indicated in Table 2, as being present in these cements, all react with water to form the hydrated form of 3CaO . Al2O3.* Such a reaction requires the formation of hydrated alumina. The amount of the latter will depend upon the amount of the alumina in the cement, consequently the $3CaO.5Al_2O_3$ will give the most and the $5CaO.3Al_2O_3$ the least. This hydrated alumina tures used in these three exceptions were not much in excess of that infrequently used in making the latter cement and can be comparatively easily reached in a rotary kiln. One point in particular should be noted: it is impossible to produce an unsound cement unless a temperature far below that used in Portland cement practice were attempted. Slight underburning or burning at a temperature of 100° lower than that given would have produced an aluminate lower in alumina and free alumina.

Table 5 shows the strengths produced by the cements when tested in the form of a 6 by 12-in. cylinder as a 1:11/2:41/2 gravel concrete. In order that some idea may be obtained in a comparative way of their deportment as a mortar, the compressive strengths of some 1:3 standard sand 2-in. cubes are given in Table 4. Previous work showed that, on account of the large amounts of colloidal material formed in the process of hardening, retrogression is likely to be shown by any specimens stored continuously in water or the damp closet. At certain periods, therefore, some of the specimens were removed from the water or

damp closet and placed in the air of the laboratory until broken.

These two latter tables very clearly show the high 24-hour strengths. Special mention should surely be made of strengths of 2,800 to 3,100 lb. per sq. in. for a 1:6 concrete at the end of 24 hours. The strengths of some of the 1:3 mortars at the end of the same time is just as unusually high. The gain in strength with aging is also quite large, although maximum strength is reached at a comparatively early period. Consequently some very phenomenal strengths for either kind of a specimen are developed. A compressive strength of 8,610 lbs. per sq. in, at seven days for 1:3 mortar or 6,010 lbs. at the same period for 1:6 concrete are surely striking. While these results represent some of the maximum ones obtained, there are many other very exceptional high strengths shown in the tables, when these are compared with the results generally obtained with Portland cement.

An examination of the tables shows that the maximum strength for the water or damp closet stored specimens was attained at some period previous to one year. As stated before, the quick hardening is due to a great amount of hydrated material rapidly formed. This is also in the colloidal form and will, therefore, in the presence of excess water, take up in a comparatively short time such an excess of the latter that there is a reduction in strength. It will not take up enough from air of the usual humidity to materially affect the strength. It does, however, lose water to the latter to a certain extent. It is this latter loss of water with consequent drying out of the colloid which causes the increase in strength of the water-air or damp closetair storage over the storage in the water or damp closet alone.

It is interesting to note that in the case of the mortar specimens, cements Nos. 3, 5 and 6 developed the highest strengths by the combined method of storage at the end of the 26-week period, while the other cements developed their maximum strength by this method of storage at 28 days. Apparently, therefore, the latter were much quicker hardening than the former. Concrete specimens aged by the combined method were broken only at the one-year period. At this period, by this method of storage, maximum strength was developed by all the cements except Nos. 4 and 2. These latter developed maximum strength by damp closet storage at 7 and 28 days respectively. The continued storage of these two in the damp closet until removed to the air apparently caused such excessive hydration that subsequent drying out could not cause sufficient gain in strength to bring back the maximum strength shown at the earlier period. A shorter period of damp closet storage before the removal to the air would have been necessary in these two cases to have brought out higher (Concluded on page 117)

TABLE 5-COMPRESSIVE STRENGTH OF 1:6 AND 1:12 GRAVEL CONCRETE, FROM CALCIUM-ALUMINATE CEMENTS ALL VALUES IN POUNDS PER SQUARE INCH.

1 cated	24 Hours.		7 Days.		28 Days.		90 Days.		26 Wecks.		1 Year.			
Proportions.	1.6	1:12	1:6	1:12	1 6	1:12	1:6	1:12	1:6	1:12	1.6	1:6=	1:12	1:12*
Cament No.	R.A.F.	NO.	1236	R. All	N. S. C.	1000	27.058	10.11	100	1	1.12	1		
1	2825	·	3270		3310	1	4150		4180	1	3310	3590		1. 16
3	3000		4150		4740		2480		1760	1	1760	2360		
3internet	Soft		2175		3680		3900		4525	2.238	4135	5660		- Con
The American and the	3145	880	3570	· 1005	3370	1000	2930	875	2565	800	2965	3280	960	1275
5	310	Soft	885	225	1250	365	1050	390	1270	550	1460	2110	570	870
6	840	275	765	275	990	305	1260	400	1515	470	1440	2035	470	810
7 mainten	1475	455	4135	1405	4625	1500	4640	1600	4450	1580	4650	5300	1350	1815
8	2930	890	6010	2270	7060	3415	7050	3980	7610	3910	6720	8220	3930	4445

 All specimens in these columns were stored for the first 4 months in the damp closet and for the remainder of the period in the air laboratory. All other specimens were stored in the damp closet for the entire period aged.
 Contained 3 per cent plaster. of the la

is, as is well known, a colloid and, when formed under the conditions indicated above, constitutes the greater part of the cementitious material of these compounds.

The higher the alumina content in any of the aluminates, the slower will be the reaction with water and consequently the slower will be the time of setting. This is shown in Table 3, but not very clearly unless studied in connection with the relative amounts of the constituents shown in Table 2. The former table shows that cement No. 3 has a slower setting time than cements Nos. 1 or 2, and also a lesser alumina content. The latter table, however, shows the presence of a large amount of silica and therefore the presence of a quantity of silicate which reduces the amount of alumina in the former cement and also retards the setting time. The two silicates present in these cements react very slowly with water, in fact the ternary compound 2 CaO,Al2O.SiO2 reacts so slowly that it will not form a cementing material, while the orthosilicate, 2 Ca $O.SiO_2$, at the end of a year shows but little more than 5% water of hydration but a very satisfactory strength. Also a comparison of cement No. 8 with cements Nos. 1 and 2, or cement No. 7 with Nos. 5 and 6 will confirm the statement that increasing alumina content gives a slower setting cement. This has been more strikingly shown in other work carried on with the pure compounds when it was found that the tricalcium aluminate-the aluminate lowest in alumina-always gives a flash set.

With the exceptions of cements Nos. 2, 3 and 8, the burning temperatures used were either those generally used in burning Portland cement or a little lower. The tempera-

^{*}The amount of water of hydration has never been very closely determined. Some water is lost at such low temperatures, that adhering water or moisture cannot be removed without removing some combined water.

PAGE

The Canadian Engineer

Established 1893

A Weekly Paper for Civil Engineers and Contractors

Terms of	Subscription,	postpaid to	any address:
One Year	Six Months	Three Months	Single Copies
\$3.00	\$1.75	\$1.00	10c.

Published every Thursday by

The Monetary Times Printing Co. of Canada, Limited

President and General Manager JAMES J. SALMOND ALBERT E. JENNINGS

HEAD OFFICE: 62 CHURCH STREET, TORONTO, ONT. Telephone, Main 7404. Cable Address, "Engineer, Toronto." Western Canada Office: 1206 McArthur Bldg., Winnipeg. G. W. Goodall, Mgr.

PRINCIPAL CONTENTS

The Dia Training in Modern War-	
Light Railway Engineering in Modern War-	101
fare, by Lieut. C. H. R. Fuller	101
More Discussion on Legislation	106
Moving 60-ft. Oil Storage Tanks 150 Miles by	
Water, by A. J. T. Taylor	107
Water Works Situation at Toronto	109
Water Works Situation at Toronto	The Course
Progress by Engineering Council's Compensa-	100
tion Committee	109
Water Expectancy in Tunnels, Mines and Deep	
Wells in Homogeneous Rocks, by Robt.	
E. Horton	110
E. HOILOII Water Works Devenues	
Effect of the War Upon Water Works Revenues	111
and Expenses, by Leonard Metcalf	111
Cements Producing Quick-Hardening Concrete,	
by P. H. Bates	113

EXCELLENT REPORT ON ONTARIO TRADE

I N his first annual report on the trade of the Province of Ontario, Fred. W. Field, His Majesty's Trade Commissioner at Toronto, has covered a vast range of subjects in a most succinct and business-like manner. His report is not at all perfunctory, but to the contrary, enters into the subject in a most enthusiastic manner, and portrays real interest in the work.

While compiled entirely for the information of the British manufacturer, and presented to the British Parliament last month by command of His Majesty, the report will prove very interesting to the business men of Ontario and Canada generally. It is prefaced with a brief report on the trade of Canada and Newfoundland, owing to the fact that G. T. Milne, His Majesty's Senior Trade Commissioner in Canada, was transferred from Australia only a few months ago and had not been in Canada sufficiently long to undertake a report on general conditions.

The report is published in a booklet of 96 pages, 6 ins. by 9½ ins. The Canadian report covers financial conditions, crops, railways, minerals and mining, fisheries, lumber, immigration, scientific research, credit conditions and commercial failures, war work, iron and steel, shipbuilding and shipping program, pulp and paper, motor cars and trucks, and import trade.

The Ontario report, which forms the major portion of the booklet, covers representation of British firms in Canada, selling goods on consignment, invoices, New York agencies, designs and patterns, advertising, catalogues, moving pictures, keeping in touch with one's countrymen, visits to Ontario, engineering practice, conventions, correspondence, general conditions, crops, farm live stock, wool, minerals, lumber, fisheries, commodity prices, rubber, financial conditions, railways, canals, Toronto harbor improvements, HydroElectric Power Commission, road building, public works, vocational training for returned soldiers, Ontario Bulk Sales Act, Ontario Temperance Act, new lines being manufactured in Ontario, new works, munition works, national manufacturing works, banking assistance, earnings of industries, Reconstruction Association, supply of raw materials, raw materials and finished products, export trade, United States factories in Ontario, United Kingdom factories in Ontario, maintenance of industrial activity, industrial and trade organizations, iron and steel shipbuilding, lumber, pulp and paper, textiles, wool, linen, chemicals, dyes, motor cars and trucks, rubber industry, dry goods, cotton goods, gloves, metals and machinery, tools and hardware, cutlery, paints and varnishes, electric lamps, illuminating glassware, chinaware and groceries.

Appended to Mr. Field's report are brief reports from the Imperial trade correspondents at Halifax, St. John, Quebec, Winnipeg, Calgary, Victoria, Vancouver and St. John's, Nfld.; also appendices covering statistics of the pulp and paper industry for the year 1917 for the Province of Ontario, and imports into Canada for the fiscal years ended March, 1914 and 1918, compared.

In his advice to United Kingdom manufacturers seeking trade in Ontario, Mr. Field urges a larger measure of support of the Canadian representatives of British firms. The United States firms, he says, generally appoint the right man as agent and allow him adequate expenses and considerable freedom of action, whereas often a British representative is hampered by an inadequate allowance and other restrictions.

During the periods of trade depression, says Mr. Field, it is not advisable nor desirable to sever connections with a good agent as some British firms did, for example, at the outbreak of war. "A satisfactory local agent is an excellent asset," he states, "and it is a far better policy to make some arrangement to retain his services even when a dull business period arrives. This is done by our principal competitors in this market. A Toronto agency, for instance, was paid a substantial monthly retainer by a German house in New York, one of their principals, despite the fact that business was not obtainable in Ontario in their line for a considerable period. The German house wrote the Toronto firm saying: Even if you cannot sell goods at present, your experience and knowledge of the market are of value to us. Send us a detailed monthly report of conditions and the outlook in our line.'

Mr. Field also urges more extensive advertising in the trade and technical journals of Canada. "With the keen competition to be met in all lines," he says, "and in a market which buys largely the goods for which publicity has helped to create a demand, it is necessary to have a continually favorable atmosphere to assist the salesman. Spasmodic advertising is of little value. A well prepared and properly conducted campaign, occupying a long period, then to be renewed, gives the greatest service."

Mr. Field has been extremely active during the first year of his office as trade commissioner, and his report reflects the great benefit that will accrue to British manufacturers and Canadian importers as a result of his further efforts. Few men are better posted than is Mr. Field on general economic and trade conditions in Canada; moreover, while working in the interests of British trade, he does not ignore the rights of Canadian manufacturers, and rarely does he encourage the importation of goods that can be satisfactorily supplied by Canadian factories.

AUTO TRUCK PERIL FOR HYDRANTS

DURING the round table discussion at the Buffalo convention of the American Water Works Association, it became very evident that a new problem has appeared for the water works engineers and superintendents of Canada and the United States, namely, the destruction of post hydrants by the heavy auto trucks that are now in general use. New York's experience has shown that the strength of the hydrants cannot be increased sufficiently to withstand the impact of a heavy auto truck skidding against it or backing into it. High pressure hydrants having a thickness of metal of 15/16-in. have been broken, as well as the ordinary type of hydrants.

William W. Brush, deputy chief engineer of the water works department of New York City, has advised the American Water Works' Association that there are several possible answers to the problem. First, there is the flush hydrant, but this type has not yet made appreciable progress. Secondly, in Boston a change has been made in the type of post hydrant which up to date has opened with the pressure. The compression type of hydrant opening against the pressure, is being substituted. A third possible solution is to move the hydrants from the curb line to the building line, but most water works superintendents will probably leave the hydrants in their present location and assume the additional cost of maintenance.

The cost of repairing the broken hydrants is materially reduced if the standpipes are repaired by welding, which can be done successfully with modern machinery, says Mr. Brush, at a cost of from \$6 to \$8 per standpipe.

CEMENTS PRODUCING QUICK-HARDENING CONCRETE

(Continued from page 115)

maximum strengths. It should be remembered that the high early strengths are due entirely to rapid and more thorough hydration in the short intervals.

After the high results of the 1:6 concretes were obtained, it was thought desirable to make some leaner concretes. Consequently a 1:3:9 gravel concrete was made, using certain of the cements of which there was a sufficient amount available. Even such lean concretes developed surprising strengths in several cases. This is especially true of cement No. 8 which developed a strength of 3,415 lbs. per sq. in. at 28 days and 3,980 lbs. at 90 days, and a maximum strength, by the combined storage, of 4.445 lbs. per sq. in. at one year.

In conclusion it may be stated, therefore, that the aluminates of lime, even when they contain such amounts of impurities as 10% silicia and 3% iron oxide, constitute a material which is a very valuable cementing medium when gauged with water. This particular value lies in the high early strengths which they develop. The greater the amount of the alumina present, as an aluminate of lime, the greater will be the early strength. Under certain conditions of curing there is a marked increase of strength with age, but this does not extend over a very long period of time. It also appears that if the concrete is subjected to an excess of water during curing there will be a decrease in strength. Such amounts of moisture as are usually present in the air do not materially affect the strength. It appears, therefore, that these cements might be of considerable value for certain special uses, where the principal requisite would be quick hardening.

The United States Engineering Societies' Employment Bureau received 2,891 applications for employment from December 1st, 1918, to May 1st, 1919, and placed 423 of the applicants. The total expenses from January 1st to May 31st were \$5,815. The manager of the bureau states that there is every reason to believe that many more have been placed who have failed to notify the bureau, so that the average cost of placing these men probably did not greatly exceed \$10.

The Ohio Electric & Controller Co., of Cleveland, Ohio, have appointed the following representatives:—Kelly Powell, Ltd., 403 McArthur Bldg., Winnipeg; Wonham Bates & Goode, Inc., Dominion Express Bldg., Montreal. They have also appointed the following export agents:—Gustave Neilson, A. S., Christiana, for Norway, Sweden and Denmark; Mitsui & Co., 65 Broadway, New York, for Japan, China, Phillipine Islands and Hawaii; Wonham Bates & Co., Inc., 17 Battery Place, New York, for Great Britain, France, Cuba and South America.

PERSONALS

LT.-COL. HAROLD L. TROTTER, who is a partner in the Henry Holgate firm of consulting engineers, Montreal, recently returned to Canada in command of the 11th Battalion, Canadian Engineers. Col. H. L. Trotter is a son of Col. W. C. Trotter, who for many years has been president of the Standard Clay Products, Ltd., of St. John's, P.Q., and New Glasgow, N.S. Col. H. L. Trotter graduated in 1903 from the Royal Military College, Kingston, with high honors, and then joined the firm of Ross & Holgate, consulting engineers, Montreal. When Mr. Ross and Mr. Holgate dis-

solved partner-ship, Col. Trotter joined Mr. Holgate as a junior partner. When war was declared, he enlisted immediately in the Canadian Engineers and was employed on fortifications below Quebec, and later installed new machinery in the Quebec Arsenal. He was also engaged in the construction of the Artillery Testing Depot in Quebec. From there he proceeded to Ottawa and, with the rank of major, took charge of an engineering com-



pany, but in England he was transferred to the 4th Division and placed in command of the 11th Field Company, which **later became the 11th Battalion**. This battalion particularly distinguished itself at the Somme in September, 1916, and at Canal du Nord two years later. The battalion was engaged in many other operations, however, including Vimy Ridge, Desire Trench, Arleux and Fresnoy, Lens, Hill 70, Passchendaele, Arras, Queant Drocourt Line, Denain, Valenciennes and the advance towards Mons. Col. Trotter was twice mentioned in despatches and was awarded the D.S.O.

DR. FRED A. ADAMS of the Department of Health, Toronto, has been appointed medical health officer for the Essex border cities by the Essex Border Utilities Commission.

LIEUT. RAYMOND STEVENSON, of Fredericton, N.B., who recently returned home after four years' service overseas, has received an appointment on the Welland Canal staff.

JOSEPH RACE, formerly city chemist and bacteriologist of Ottawa, Ont., returned home this week after six months' service in Siberia with the Canadian expeditionary force. Capt. Race will sail next week for a two or three months' visit to his former home near Manchester, England.

OBITUARY

1.5

FRANK N. MCREYNOLDS, of the firm of Fussell & Mc-Reynolds, sewer contractors, Toronto, was accidentally drowned last Friday night at Honey Harbor, Ont., where he had gone for the purpose of repairing his summer cottage. A plank, across which Mr. McReynolds was walking, broke and dropped him into seven feet of water, where he was found on Sunday morning. It is thought that one end of the plank struck him on the head, rendering him unconscious. Mr. Mc-Reynolds was born 36 years ago at Cleveland, Ohio, but had resided in Toronto for the past eight years.

CONSTRUCTION NEWS SECTION

Readers will confer a great favor by sending in news items from time to time. We are particularly eager to get notes regarding engineering work in hand or proposed, contracts awarded, changes in staffs, etc.

inet to

BRIDGES, ROADS AND STREETS

Alnwick, Ont .- The contract for building the Hill Brook concrete arch culvert and roadway embankment in parish of Alnwick, Northumberland County, has been awarded to F. E. Berryman, Woodstock. Tender price about \$6,800.

Annapolis Royal, N.S .- Tenders will be received until July 14th by board of highway commissioners, department of public works, Halifax, for concrete abutments and bridge sheets on ten existing piers.

Burlington, Ont .- The department of public works plans to construct new steel lift bridge across the channel at Burlington. Plans have not yet been prepared. It is thought probable that foundations may be put in this year and the superstructure completed early next spring.

Compton, Que .- Tenders for gravelling the Sherbrooke-Norton road in the limits of the village of Compton, from the south to the north limits of the macadam road of the township of Compton, will be received until July 5th, by J. A. Rivard, secretary-treasurer, Compton.

Crowland, Ont .- The Crowland township council has awarded contract for concrete pavement to be constructed from the M.C.R. to Ontario Rd. and then along the Ontario Rd. west to the canal, to Somerville and Dilworth, at \$18,454. One other tender was received from Shaffey and Shaughnessy at \$21,608.

Edmonton, Alta .- Repairs to Jasper Ave. estimated at \$200,000 is proposed by the city council.

Edmonton, Alta .--- It is proposed to repair road to Clover Bar and to construct several culverts.

Elora, Ont .- Tenders will be received until July 11th by S. Aitcheson, reeve of Pilkington township, Elora, for construction of 75-foot steel bridge, with concrete abutment, over Grand River.

Eriksdale, Man .- Contract for grading 24 miles of road has been awarded to Madden-Ledger Co., Eriksdale.

Fredericton, N.B .- New tenders have been called for the Harris bridge in Sunbury County and for the bridge at the mouth of Parks Brook, in Northumberland County.

Gladstone, Man .- Tenders will be received by P. St. C. McGregor, secretary-treasurer, Westbourne municipality, Gladstone, Man., until noon, July 10th, for the construction of two pile bridges over Whitemud River. Plans, specifications, tender forms and other information may be obtained from the secretary-treasurer's office, municipal hall, or from the highway commissioner, parliament buildings, Winnipeg.

Hading, Man .- M. Kelly, Winnipeg, has the contract for concrete culverts. Tender price, \$9,555.25.

Kingston, Ont .- Arrangements are practically completed for a highway crossing the counties of Frontenac, Leeds, Lanark and Carleton.

Lachine, Que .- The town council will shortly present bylaw for repairing portion of public highway.

Lunenburg, N.S .- Contract for pavement and sidewalk has been awarded by the town council to J. E. Lusby, Amherst, N.S.

Marmora, Ont .- The county council contemplates the expenditure of \$30,000 on highways to the north in Tudor boundary to Maynooth. On the road from Belleville to Maynooth there has already been spent \$10,175. Twelve bridges, at a cost of \$21,000, are to be constructed.

Marquis, Sask .--- Jedeberg and Gusa, Swift Current, have been given the contract for road work. Tender price, approximately \$10,000.

Montreal, Que .- The Automobile Club of Canada has recently been taking up the matter of constructing a good road through to St. Anne de Bellevue, about 24 miles from the centre of the city. This road follows along the lakeshore.

Montreal, Que .- The city council is planning to construct 21,420 square yards of pavements on Cote des Neiges Rd. The total cost of paving with granite blocks will be \$153,987. Grading will cost \$7,568, concrete foundation \$32,130, granite blocks \$98,532, curbstones \$1,061, gulleys and manholes \$698. Inspection and engineering is estimated at about \$13,998.

Montreal, Que .- The municipality of St. Victoire plans considerable macadamizing work this year.

Montreal, Que .- Paving of Redpath St., at a cost of \$21,-700 is contemplated.

Newmarket, Ont .--- Tenders will soon be called for bridge on Prospect Ave.

North Bay, Ont .- Tenders will be received until noon, July 18th, by H. J. McAuslan, for curbs and gutters, sidewalks and pavements. Official advertisement in this issue.

Oakville, Ont .- Tenders will be received until July 7th, by the town clerk for material and construction of tarvia or asphalt-macadam pavements on six streets; also a concrete pavement and curb on Dunn St. N. Engineers, Jas. A. Bell and Son, St. Thomas, Ont.

Ottawa, Ont .- Tenders will be received until noon July 18th, by Lynwode Pereira, secretary, department of the interior, Ottawa, for construction of Castle-Laggan highway, second section from station 355+00 to station 960+00, Rocky Mountains Park, Alberta. Contractors may tender for the complete work, or separately, for two timber bridges, one over Corral Creek at station 785+00, and one over Pipestone Creek at station 732+00. Also for Mount Revelstoke highway, from station 643+00 to station 747+00, Mount Revelstoke Park, Field, B.C. Plans and copies of contract may be examined and specifications may be had from the commissioner of Dominion parks, Ottawa, Ont., the superintendents of the Dominion parks at Banff, Alta., Jasper, Alta., or Field, B.C., the Dominion lands offices at Moose Jaw, Edmonton, Calgary, Revelstoke, Kamloops and New Westminster, and the office of the inspector of Dominion lands agencies, Winnipeg, Man.

Ottawa, Ont .- The proposed new Cummings bridge will cost about \$200,000.

Ottawa, Ont .- The county council has sanctioned the taking over of the Metcalfe Rd., Montreal Rd., Ottawa-Pembroke Rd. and the Ottawa-Kingston Rd. No estimate as to the proposed cost has been made.

Ottawa, Ont .- Work on the 84 miles of road, from Hull to Maniwaki Rd., will be started this summer.

Overbrook, Ont .- Tenders will be received until noon, July 7th, by Patterson and Byrne, 711/2 Sparks St., Ottawa, for the construction of approximately 7,425 lineal feet of granolithic sidewalk, four feet in width, on Prince Albert and Queen Mary Sts., from the Russell Rd. to Victor St.

Owen Sound, Ont .- Tenders will be received until July 18th, for construction of asphalt concrete pavements. Official advertisement in this issue.

Pembroke, Ont .- The Renfrew county council at its recent session gave assent to a by-law for the raising of \$150,-000 for the county good roads system. The money will be secured by the issue of debentures over a period of twenty years. With the provincial grants which will go with the expenditure of this money, the total will aggregate about \$225,000.