

CIHM/ICMH Microfiche Series.

2.2

CIHM/ICMH Collection de microfiches.

1



Canadian Institute for Historical Microreproductions / Institut canadien de microreproductions historiques



### Technical and Bibliographic Notes/Notes techniques et bibliographiques

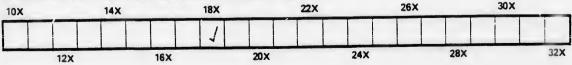
The Institute has attempted to obtain the best original copy available for filming. Features of this copy which may be bibliographically unique, which may alter any of the images in the reproduction, or which may significantly change the usual method of filming, are checked below. L'Institut a microfilmé le meilleur exemplaire qu'il lui a été possible de se procurer. Les détails de cet exemplaire qui sont peut-àtre uniques du point de vue bibliographique, qui peuvent modifier une image revroduite, ou qui peuvent exiger une modification dans la méthode normale de filmage sont indiqués ci-dessous.

	Coloured covers/ Couverture de couleur	Coloured pages/ Pages de couleur	
	Covers damaged∕ Couverture endommagée	Pages damaged/ Pages endommagées	
	Covers restored and/or laminatad/ Couverture restaurée et/ou pelliculée	Pages restored and/or laminated/ Pages restaurées et/ou pelliculées	
	Cover title missing/ Le titre de couverture manque	Pages discoloursd, stained or foxed/ Pages décolorées, tachetées ou piquées	
	Coloured maps/ Cartes géographiques en couleur	Pages detached/ Pages détachées	
	Coloured ink (i.e. other than blue or black)/ Encre de couleur (i.e. autre que bleue ou noire)	Showthrough/ Transparence	
	Coloured plates and/or illustrations/ Planches et/ou illustrations en couleur	Quality of print varies/ Qualité inégale de l'impression	
	Bound with other material/ Relié avec d'autres documents	Includes supplementary material/ Comprend du matériel supplémentaire	
	Tight binding may cause shadows or distortion along interior margin/ Lareliure serrée peut causer de l'ombre ou de la distorsion le long de la marge intérieure	Only edition available/ Seule édition disponible Pages wholly or partially obscured by errata	
	Blank leaves added during restoration may appear within the text. Whenever possible, these have been omitted from filming/ Il se peut que certaines pages blanches ajoutées lors d'une restauration apparaissent dans le texte, mais, lorsque cela était possible, ces pages n'ont pas été filmées.	slips, tissues, etc., have been refilmed to ensure the best possible image/ Les pages totalement ou partiellement obscurcies par un feuillet d'errata, une pelure, etc., ont été filmées à nouveau de façon à obtenir la meilleure image possible.	
_	Additional comments:/		

Commentaires supplémentaires:

4

This item is filmed at the reduction ratio checked below/ Ce document est finaté au taux de réduction indiqué ci-dessous.



The to th

The poss of th filmi

Orig begi the sion othe first sion or il

The shall TIN white

Map diffe entibegi righ requ met ils lu difier ine age The copy filmed here has been reproduced thanks to the generoeity of:


Library, Geological Survey of Canada

The images appearing here are the best quality possible considering the condition and lagibility of the original copy and in keeping with the filming contract specifications.

Originel copies in printed peper covers are filmed beginning with the front cover and ending on the lest pege with a printed or illustrated impression, or the back cover when eppropriate. All other original copies are filmed beginning on the first page with e printed or illustrated impression, and ending on the lest pege with e printed or illustrated impression.

The last recorded frame on each microfiche shall contain the symbol  $\longrightarrow$  (meening "CON-TINUED"), or the symbol  $\nabla$  (meening "END"), whichever applies.

Maps, pletee, cherts, atc., may be filmed at different reduction ratios. These too lerge to be entirely included in one exposure are filmed beginning in the upper left hend corner, left to right and top to bottom, as meny frames as required. The following diegrame illustrate the method:



L'exemplaire flimé fut reproduit grâce à la généroeité de:

Bibliothèque, Commission Géologique du Canada

Les images suivantes ont été reproduites avec le plus grand soin, compte tenu de le condition at de le netteté de l'exemplaire filmé, et en conformité avec les conditions du contrat de filmege.

Les exempleires origineux dont la couverture en pepier est imprimée sont filmée en commençant per le pramier plet et en terminant soit per la dernière pege qui comporte une empreinta d'impression ou d'illustration, soit per le second plet, seion le cas. Tous les eutres exempleires origineux sont filmés en commençant par le première page qui comporte une empreinte d'impression ou d'illustration et en terminant par la dernière page qui comporte une telle empreinta.

Un des symbolæs suivents apperaîtra sur le dernièra imege de chaque microfiche, selon le cas: le symbole → signifle "A SUIVRE", le symbole ▼ signifle "FIN".

Les certes, plenches, tableaux, etc., peuvent âtre filmés à des taux de réduction différents. Lorsque le document est trop grand pour âtre reproduit en un seul cliché, il est filmé à partir de l'angle supérieur gauche, de gauche à droite, et de haut en bas, en prenent le nombre d'Images nécesseire. Les dizgrammes suivants illugtent le méthode.



1	2	3
4	5	6

rata D

elure, à





A. R.C. Lelivy Ref. 7 7. 1. Director Gerl. Sur. Co With the Conthine l.

NOTES ON SOME

# NORTH AMERICAN PYRRHOTITES,

AND OTHER

# Minerals Containing Z

AND ON THE


# RELATIVE COMPOSITION

OF

# ULEXITE AND FRANKLANDITE;

BY

HENRY HOW, D. C. L., PROFESSOR OF 'CHEMISTRY, UNIVERSITY OF KING'S COLLEGE, WINDSOR, NOVA SCOTIA. CORR. MEM. MIN. SOC. G. B. AND I.



### NOTES ON SOME NORTH AMERICAN PYRRHOTITES AND OTHER MUNERALS CONTAINING NICKEL.

8.1

#### Reprinted from the Mineralogical Magazine and Journal of the Mineralogical Society of Great Britain and Ireland, April 1877.

It is a well-known fact that Pyrrhotite, or Magnetic Iron Pyrites, frequently, if not invariably, contains nickel, generally with cobalt in various proportions, amounting together from traces up to nearly six per cent., and that most of the nickel of commerce is derived from this mineral.

The following notes contain in the first place the results of the examination of a few varieties of Pyrrhotite, occurring in Nova Scotia, New Brunswick, and the United States, chiefly with reference to presence or amount of nickel and cobalt, and they show also that remarkable differences exist in the intensity of the magnetism displayed, which ranges from distinct polarity in the mass, down to very feeble attraction by a magnet in the finely powdered state of the mineral, and further, that the most feebly magnetic of the specimens examined is that containing the largest per centage of nickel. The subsequent notes relate to other species from Nova Scotia and Newfoundland.

Pyrrhotite from Cape Breton Island, N. S. Of this mineral, four pieces were examined, they were all polar in action on the magnetic needle, one piece being very strongly so; the mineral was in the massive state, with, however, somewhat lamellar structure, associated with quartz. Portions of each of the four pieces were taken together for analysis, the object being to get an average of the whole, which, for the following metals, amounted to

Oxides of nickel and cobalt . . . 0.50 per cent. in these, on separation by potassium nitrite, there proved to be at least

Metallic nickel . . . . . . . . 0.36 per cent.

and there was a triffing loss in the operation. The locality of this specimen, I should say, I find is not certainly known to the person from whom I obtained it.

Pyrrhotite from Nictaux, Annapolis Co., N. S. The mineral occurs here also massive, with quartz; it attracts both ends of the magnetic needle. Analysis gave :--

Nickel with a little cobalt . . . 0.10 per cent.

Pyrrhotite from Geyser's Hill, Halifax Co., N. S. In this case no note is on record as regards magnetic intensity, but the mineral gave a distinct reaction for nickel.

Pyrhotite from Latete, New Brunswick. Several specimens from this locality, where, I understand, on good authority, the mineral occurs in considerable quantity, examined at different times, have given results showing that the quantity of nickel and cobalt is far from uniform. The mineral is massive, finely granular, and attracts both ends of the needle readily. No attempt was made to separate the nickel and cobalt found, the metals were thrown down as oxides, and calculated as from protoxide of nickel.

No.	1	afforded,	per	cent.	0.09	"nicke
"			<b>~</b> ((	"	0.36	
"	3	66	66		0.80	66
"	4	"	"	"	0.40	*6

the "nickel" was proved to contain a considerable proportion of cobalt in the last three cases, no note was preserved as regards the first; in the last, No. 4, manganese was detected before the blowpipe by the soda test. This sample was averaged on the spot by an experienced person interested in obtaining a correct representation of the deposit, and the "nickel" obtained above is just the average of that got in the three preceding experiments; a circumstance I did not observe till these notes were put together.

Pyrhotite from Lowell, Massachusetts, U. S. Specimens of this were placed in my hands, last autumn, as of a mineral containing 25 to 30 per cent. of nickel. It is found over a considerable area, and is, I believe, being worked. The mineral is coarsely granular, no crystals were seen on the specimens given to me; it occurs with a highly silicious rock containing a little mica, which runs in veins sometimes half an inch thick through the ore in handspecimens. The magnetism is so feeble that it is only perceived by actual contact of the finely powdered mineral with a magnet, when an exceedingly small quantity is retained. This property and the similarity in some characters, and in qualitative composition to Pentlandite, together with the statement as to the amount of nickel present, made a quantitative analysis desirable. The results of one on a piece of pure looking ore were these :—

Sulphur
Iron 53.75
Nickel 2.41
Gangue 8.30
Magnesia and Loss 1.63

PENTLANDITE	
36.0 41.9	
100.0	

The nickel obtained in this and in a qualitative analysis gave no indication of cobalt with borax before the blowpipe On comparison of the per centage of nickel with that in the mineral from Cape Breton Island above, and of the respective magnetic powers, it appears that the polar mineral contains only 0.36 per cent. of "nickel." while this metal in the scarcely magnetic species from Lowell approaches ten times that amount.

Mispickel from Montague. Halifax Co., N. S. This mineral, trequently associated with gold, which it sometimes holds in visible quantity, in various parts of this Province, has before been shown to contain cobalt at the locality indicated (Mineralogy of Nova Scotia, p. 6), by experiments made at Freiberg. The specimen now referred to gave me, approximately

Metallic Cobalt . . . . . . 0.09 per cent., containing manganese, as shown by the soda test before the blowpipe.

Mispickel from Lunenburg Co., N. S. This was from a gold district some 50 miles S. W. of the preceding. Qualitative tests showed small quantities of both nickel and cobalt. I may mention that mispickel occurs here in exceedingly well-defined crystals of brilliant lustre.

Matrix of Pickeringite, Newport, N. S. When in 1863 I published (Journal of the Chemical Society) the analysis of Pickeringite, which resulted in the establishment of a pew group of salts and minerals (Pseudo-alums, Odling, Outlines of Chemistry, p. 282, and "Halotrichite Group" Dana, Mineralogy, 5th Ed., p 651), I showed that the N. S. mineral contained some two thousandths of nickel and cobalt. and that I failed to find these metals in the rock from which the mineral had been formed. The method of attack on the rock used at the time was fusion with carbonated alkali. I have since found that by treating about 50 grains of the slate, taken (by myself) from the interior about 'wo feet from the outer edge, with aqua regia, distinct evidence of the presence of both metals was obtained from the rock, which looked quite free of any sulphides or other minerals of metallic lustre.

Millerite from Tilt Cove, Newfoundland. A specimen of "nickel ore" given to me last year proved to be Millerite; it was of pure yellow color, in six-sided crystals and plates, associated with pearl-spar, and quartz, and a green mineral in small quantity, probably zaratite It appeared to be very pure, giving the blowpipe reactions of sulphur and nickel only. It is found at the same place "in leaves like the purest gold," and also in radiated crusts, such as occur at Gap Mine, Pennsylvania, according to a gentleman who said specimens he had seen from Tilt Cove, were like what 1 showed him from the U. S. locality named. From the same authority I learned that this species forms but a small part of the nickel ore at Tilt Cove which is chiefly Kupfernickel occurring in pockets with the copper pyrites so largely mined the last tew years. Specimens of this Kupfernickel, in my possession, consist almost entirely of the massive mineral with dolomite. About 113 tons of the ore were shipped in 1869 and the following year; later statements I have not at hand.

## ON THE RELATIVE COMPOSITION OF ULEXITE & FRANKLANDITE.

## Reprinted from the Chemical News, Vol. XXXV p. 189.

In the Philosophical Magazine for April, (p. 286,) Prof. J. Emerson Reynolds describes a new mineral borate, found with Ulexite at Tarapaca, Peru, which he names Franklandite. I wish to point out that, in comparing the composition of the two minerals, the author has adopted the wrong formula for Ulexite. In the Chemical News, (vol. xv., p. 192,) I showed that the formula for Ulexite, (then called natroborocalcite, &c.,) originally proposed by myself, but subsequently erroneonsly termed "Kraut's," was the correct expression of the composition of the mineral. This formula, changed to the new notation, is

### Na2O,2CaO,5B2O3,15H2O,

and it came to be design chemist preferred it to a melsberg's \* the name of Kraut because this among them doubtless to Ram-

#### NagC

### 3,18H2O,

on account of its general , upon comparison of the numerous analyses published, e-pecially of the Peruvian mineral "Tiza" &c. This formula of Rammoisberg's was particularly shown by Dr Lunge, not to agree so well as "Kraut's," even with its author's own analysis; and another mineral like Ulexite appears to exist in in the same deposit, having closely similar composition, as indicated by the same writer, (*Chem. News*, vol. xv., p. 86:) but, as I mentioned in "Contributions to Mineralogy of Nova Scotia," III. & V., (*Phil. Mag.*, January, 1868 and April, 1870,) the mineral now known as Ulexite occurs here under comparatively simple conditions, affording purer material for analysis than the mixture of salts frequently examined from Peru, and hence, no doubt, the correctness of my formula.

Now, on comparing Ulexite and Franklandite, Professor Emerson Reynolds gives, as the empirical formula of the latter,-

## 2Na20,2Ca0,6B203,15H20,

which differs from mine for Ulexite, above, by having in ex :ess,-

### Nag0.B203;

but he takes as the formula of Ulexite that advanced by Rammelsberg, just mentioned as specially shown by Lunge to be incorrect.

It follows that my formula being almost universally received as correct for Ulexite (whatever the other minerals found with this in Peru may be), the difference between this mineral and Franklandite is not, as Prof. Emerson Reynolds gives it, "that the substitution of one molecule of sodic oxide (NagO) for three molecules of water is capable of converting Ulexite into Franklandite, as far as composition is concerned," but that the latter differs from the former by containing one molecule of sodium metaborate (NagO.BgO3) in addition.

Windsor, N. S., April 21, 1877.

