

DOCS CA1 EA11 81T01 ENG Canada/U.S. relations. --32766973

Canadä

Canadian Foreign Policy

TEXTS

T 81/1

Min. des Allairas exterioures

April 1981

REFURN TO DRYARTMENTAL LIGRARY REFURSE A LA REDUCTHEOUE DU MINISTERE

CANADA/U.S. RELATIONS

The Magnitude and Complexity of the Relationship

Probably no other two countries in the world have so complex and extensive a relationship as Canada and the United States. Two-way trade in 1980 was approximately Cdn \$94 billion and the two countries are each other's largest supplier and customer. Canada and the USA cooperate to ensure the security of the North American continent and through NATO, Western Europe as well. They share and manage an environment along a 5,000 mile border. There are countless personal, family, academic, cultural, professional, business and trade union ties. The two countries are each other's largest source and destination of tourists with over 30 million border crossings each way annually.


Although most contacts between Americans and Canadians do not involve government participation, management at government level is essential to the harmony of the relationship. The embassies and diplomatic services of the two countries are the principal channels of communication on policy matters. Bilateral agreements, arrangements and understandings have been reached on a vast array of subjects. Crossborder regional affinities are strong and there are many links between Canadian provinces and American states within their areas of jurisdiction. The recent visit to Canada of President Reagan provided a valuable opportunity to establish personal contact between the two heads of government and produced a renewed commitment to careful management of the Canada/USA relationship.

43-235-136

External Affairs Canada

Affaires extérieures Canada

Domestic Information Programs Division Direction des programmes d'information au Canada



Canadian Representation in the USA

In addition to the Embassy in Washington, Canada has fourteen consular posts in the USA in Atlanta, Boston, Buffalo, Chicago, Cleveland, Dallas, Detroit, Los Angeles, Minneapolis, New Orleans, New York, Philadelphia, San Francisco and Seattle. Consulates represent Canada in their territories and implement general relations, trade, immigration, tourism, consular, information and cultural programs. Several Canadian provinces, British Columbia, Alberta, Ontario, Quebec and Nova Scotia, maintain non-diplomatic offices in the USA.

Trade and Investment

In 1980 the value of Canadian exports to the USA was over Cdn \$46 billion, that is, more than twothirds of total Canadian exports. Canadian imports from the USA were over Cdn \$48 billion or about 20 per cent of all U.S. exports. The USA sells almost as much to Canada as to the entire European Community and about twice as much as to Japan, its next largest single trading partner. With two-way trade and economic relationship on this scale, commercial and financial policies in one country can have a disproportionate effect on the other.

Implementation of the Multilateral Trade Negotiations will have a significant and beneficial effect on bilateral trade relations. It is estimated that over 90% of Canadian exports will enter the USA at tariffs of 5% or less and almost 80% will be duty-free. The agreements reached on non-tariff measures such as subsidies, countervailing duties, and product standards should make market access between Canada and the USA more secure. The strengthened procedures for settlement of disputes in the General Agreement on Tarriffs and Trade should provide a means to resist protectionist pressures. However, the proliferation of U.S. federal and state "Buy America" legislation and the percentage of government contracts set aside for small business have been a source of concern to Canada as they increasingly restrict our access to the U.S. market.

Canada and the USA enjoy free trade in automotives under the Auto Pact signed in 1965. However, this sector currently presents particular problems for

Add an no indintering as there?

In addition to the buckset of the USA in Atlante, Soston, Buildio, Chicado, Cleveland, Dallas, Detroit, Los Augeles, Minnaquirs, New Orleans, Nev York, Philadelphis, San Practico and Spattle. Consulates represent canada in their territories and implement general relations, trade, Insignation, tourism, consdiel, uniconstion and cultural programs. Several Consadiel, uniconstion and cultural programs. Ontario, Gashed Move Scotle, Majoian

Treade and Investment

In 1960 the velop of Canadian exports to the thirds of fotal Canadian exports the than twofrom the dat Canadian exports. Canadian imports from the dat wire over add by builded of about 20 per cent of all U.S. subgets. Ins USA seals simost as much to Canada as to the chair: Serepan Community and about trading partner. Wire thorses, insult next integer trading partner. Wire thorses, insult and the second relationship of this state, common the and that relationship of this state, common the add that the set of the chair thorses in the second relationship of this state, common the add that relationship of this state, common the add that the set of the chair the second the set of the chair state of the second tradic set of the chair state of the second the set of the set of the second the set of the set of the set of the set of the second the set of the set of

Megotisticos wili have a signs cant and paneticial effect an arlatecal liger colstations. It is estimated that over 90% of Canadian conditions will enter the 0% and carific of 5% or less ind these colstants will enter the 0% and daty-tice. The sizespents contents will be address and measures such as subsidies, countervaling daties, and product clandatic include and angular in the detwest actually and the 0.0 % and these access between could be and the 0.0 % and the offer the date of the 100 and the offer of the 100 sector of the stress dates access between for sector of the 0.0 % and the offer the dates and the 0.0 % and the strengthened proto sector of the offer the the formation of the stress and the offer the the formation of the stress interval the dates for static dates and the strengthened proto the dates for static dates into the strengthened proto the formation of the formation of the strengthened proto sector of the formation of the stress in the formation to cannot be the dates into the state and the formation the formation of the formation of the stress into the formation the dates for static business have been and to be the states the date of the formation of the states of the states of the date into the formation of the states of the states of the dates have the formation of the states of the states of the dates for states business have been and to be states of the dates for states formation of the states of the states of the dates for states formation of the states of the states of the dates for states formation of the states of the states of the dates of the states formation of the states of the states of the dates for states formation of the states of the dates of the states of the sta

Canada and the USA anior trea trade in autonotives under the Adto Fost argued in 1955. However, Canada. In 1979 we had a deficit of over Cdn \$3 billion in automotive trade with the USA. Preliminary data for 1980 show an improvement of almost \$1 billion in the balance. At the same time, total two-way automotive trade slipped by \$3.4 billion, reflecting the drop in automotive sales in both countries. Last year, Canada initiated discussions with industry in the USA and ministerial consultations to determine appropriate measures that would allow Canadian manufacturers to participate fully and effectively in the new generation of motor vehicle production. President Reagan confirmed in Ottawa that his Administration is prepared to continue these consultations.

Canada and the USA are each other's foremost destination for foreign investment. The USA has over Cdn \$52 billion in direct and portfolio investment in Canada and Canada has an estimated Cdn \$9 billion in the USA.

Energy

Energy issues, important nationally and internationally, continue to figure prominently in Canada/USA relations. While both countries are pursuing their respective domestic programs, there is continous consultation and cooperation in areas of mutual benefit.

The Canadian government's basic energy policy is spelled out in its National Energy Program of 1980. This comprehensive program is designed to restructure Canada's energy system to balance domestic oil supply and demand by 1990 and achieve an equitable sharing of energy benefits and burdens among Canadians. Its intention is to produce a high level of Canadian ownership and control of energy, expand public ownership in oil and gas and ensure greater industrial benefits from energy development. Its purpose is to end Canada's dependence on imported oil and to correct a system which has worked against increased Canadian participation in the energy sector and in favour of the larger, mostly foreign-owned petroleum companies. In 1979, for example, 72% of oil and gas industry revenues went to foreign-owned companies at a time when the industry claims an ever rising share of our wealth. While this program will necessarily affect multinationals operating in Canada, including

Canada: In 1979 we had a deligit of over and y billion in automotive trade with the USA. Preliminary data for 1980 show an improvement of almost \$1 billion in the balance. At the same time, total two-way automotive trade simples by 31.4 billion cellecting the drop in automotive safes in both countries. Last year, and ministerial discussions with industry in the USA and ministerial discussions with industry in the USA participate fully and effectively in the new generation of motor venicle production. President heads of antor venicle production. President heads conficmed in Octawa that his Administration is prepared

Canada and the USA are each other's foremost destination for formign investment. The USA has over Cdn \$52 billion is direct and partfolto investment in Canada and Canada has an estimated ten \$9 billion in the USA.

Energy

Enternationally, continue to figure protinently in Canada/BEA reletions. Unile ceth countries are putsuing their respective comeacts programs These continous semeal tation and cooperation in areas of autual benefit.

The constant of the National sheard from the 1990 of 1

U.S. firms, it continues to provide foreign investors with terms that compare favourably with those available in most other producing countries.

Canada, like the USA, must import oil to meet its domestic needs. At the same time, Canada produces significant surpluses in other forms of energy including natural gas, heavy oil and electricity, which we export to the USA. These exports are not large compared to total U.S. consumption, but they are important and reliable sources of supply for certain U.S. markets and earned Canada about \$6.6 billion in 1979.

Other areas of bilateral cooperation abound. The most significant example is the 1977 Northern Gas Pipeline Agreement. The southern segments of this project are well under way and will be used to export some of the current Alberta natural gas surplus until 1985 when, with the completion of the northern segments, Alaska gas can be transported to U.S. markets.

In 1979, the two countries published a joint study on <u>Electricity Exchanges</u> which identifed opportunities for increased trade. With Alberta and Saskatchewan as full participants, they also signed an understanding on tar sands and heavy oil research and development. Since 1975, oil has been swapped across the border to maintain supplies to certain U.S. refineries with savings on transportation costs. The two countries are now looking into further cooperation on increased use of coal, petroleum product swaps and tar sands development.

Canada also cooperates closely with the USA and other nations on international energy questions and related financial issues in multilateral organizations, notably the International Energy Agency.

Environment

Cooperation on environmental matters predates even the 1909 signing of the Boundary Waters Treaty, which underpins our water resource management and environmental relations. Both countries assign high priority to the close monitoring and resolution of transboundary environmental problems of public concern on both sides of the border. U.S. firms, it continues to provide foreign investors with terms inct compare favourably with those available in most other producing countries.

Canada, like the DSA, must import oil to mouse its domestic needs. At the same time, Canada produces significant surpluses in other forms of energy including setural gas, neavy oil and electricity, which we export to the DSA, whese significant hat they are important pared to total U.D. Consumption, but they are important and reliable sources of comply for certain 0.5. markets

Other scalas of bilsteral cooperation abound. The most significant example is the 1977 Worthern Gas Pipeline Agreembat, The Southern segments of this project are well under way and will be used to export some of the current Alberta datural gas surplus until 1988 when, with the completion of the northern sugments.

in 1979, the two countrites publicated a joint attics of thorecased trade, atta alberta and beskatcheese as full participates, they also signed an understanting of the series since heavy all research and development. Since 1975, but has been swapped topas the border to maintain supplies to bellain the reliasries with savings on transportion costs. The two countries are now looking into further constants on increased use of cost petroleum product swaps and the sands revelopment

Canada algo coomercies closely with the Upa and other maticms on int reational deerdy questions and related tigancial issues in multilateral organizations notably the International Energy Agency.

Environment

Cooperation on caviforiestic matters front?

- - - - - - <u>- - - - - -</u>

There are frequent bilateral consultations and negotiations on a wide variety of projects relating to the transboundary environment. The International Joint Commission, established by the Boundary Waters Treaty, plays an active and valuable part in these. It has certain regulatory functions and, at government request, undertakes special studies and makes recommendations.

- 5 -


An important recent development, reflected in a Joint Statement, July 26, 1979 and a Memorandum of Intent, August 5, 1980, is the commitment by both to reduce transboundary air-borne pollutants. This problem, and particularly the phenomenon known as acid rain, has been identified as a major threat to large areas in both countries.

Canada and the USA are committed to cooperative efforts to clean up the Great Lakes under the 1972 and 1978 Great Lakes Water Quality Agreements. The disposal of hazardous and toxic waste, particularly in the Great Lakes region, has recently become a matter of increasing concern to both governments.

The Garrison Diversion project in North Dakota, which could pollute the Hudson Bay watershed in Canada, is a continuing concern, as are tanker traffic, both on the West Coast and associated with the proposed oil refinery at Eastport, Maine, and the proposed U.S. flooding of the Skagit Valley in British Columbia.

Defence Relations

Close cooperation between Canada and the USA during World War II established a lasting pattern of joint defence planning. The Permanent Joint Board on Defence, established by the Ogdensburg Agreement of 1940, ensures continuous consultation on defence policy and plans. Canada and the USA are founding members of NATO. The North American Aerospace Defence Command (NORAD) Agreement between Canada and the USA has provided for joint command of the air defence of North America since 1958. The Agreement was renewed for five years on March 11, 1981, during President Reagan's visit to Ottawa.



The Canada/USA Defence Development and Defence Production Sharing Arrangements (DD/DPSA) are intended to ensure the maintenance of a long-term balance in reciprocal procurement of defence items and to utilize the industrial, scientific and technological resources of both countries in the interests of continental defence. During his visit to Ottawa President Reagan reaffirmed the importance the USA attaches to the Arrangements as the basis for cooperation in the defence economic field.

Fisheries and Maritime Boundaries

In January 1977, Canada extended its fisheries jurisdiction to 200 miles; the USA followed suit in March. The two claims overlapped. It then became necessary to establish a new bilateral framework for fisheries management and cooperation as well as to delimit the maritime boundaries in the Strait of Juan de Fuca and Dixon Entrance in the Pacific, in the Beaufort Sea in the Arctic and off the east coast.

On August 1, 1977 the two governments appointed special negotiators to recommend a resolution of these issues. After eighteen months of negotiations, agreement was reached on fisheries and maritime boundary settlement procedures for the east coast. Treaties were signed in Washington, D.C. on March 29, 1979. Negotiations on the three other maritime boundaries have been in abeyance pending final determination of the east coast boundary.

One of the treaties signed in March 1979 provided for the submission of the east coast boundary dispute to adjudication by the International Court of Justice. It was directly linked to the fisheries treaty, which provided for cooperative management and for specific access and entitlements to particular east coast fish stocks of mutual concern. For two years, the U.S. Senate did not act on the treaties. This became the most serious of all Canada's bilateral issues with the USA. It was exacerbated by U.S. overfishing of stocks covered by the treaty during this period.

In March 1981, the U.S. Administration abandoned the fisheries treaty, separating it from the maritime boundary treaty and withdrawing it from the

- 6 -

The Canada/USA Defence Development and Defence Production Sharing Arrangements (BD/DFSA) are intended to ansure the maintenance of a long-term balance in reciprocal procurement of defence items and to utilize the industrial, sofentific and technological resources of both countries in the interests of centinental defence. Bering his visit to Ditawa President the Arrangements at the basis for cooperation in the the Arrangements at the basis for cooperation in the defence economic field.

And Bariting Boundering

In January 1977, Canada extended its frame ries juriadiction to 200 miles, the ush followed suit in March. The two claims overlapped. It then became becessary to establish a usw bilateral framemork for fisheries management and cooperation as well as to delimit the maritime boundaries in the Parall of Juan de Fuce and Dixon Intranes in the Parific, in the beaufort Sea in the Arctic and off the cost concl.

On August 1, 1977 the two doubt a read ution appointed special regolistors to recommend a read ution of these issues. After eightees months of megolistions, agreement was reached on fisheries and nei time boundary settlement procedures for the east coost. Treaties were signed in weshington, 2.5. os morther const. 1979, wegatistions of the three eight marine const is the same been in appyment pending final determination rices have been in appyment pending final determination

One of the breakies and the seek coest boundary dispute to adjudication of the seek coest boundary Justice. It was directed for coorderative management and treaky, which provided for coorderative management and for specific access and estimationers to perticutor cast for specific access and estimationers to perticutor cast became the most sations of all canada a bilaters isques with the USA. It was estimated a bilaters the test with the USA. It was estimated to bilaters isques with the USA. It was estimated to bilaters the test at stocks to way the treation of the test isques with the USA. It was estimated to U.S. over

In March 1981, the U.S. Administration abandoned the fisheries treaty, separating it from the marifiles boundary treaty and withdrawing it from the Senate on grounds that the Senate would not consent to ratification. The Canadian Government has made known its profound disappointment at this action. The USA is proceeding to ratify the maritime boundary treaty alone and Canada is reviewing its position on the issue.

On West Coast fisheries, discussions have continued towards a comprehensive salmon interception agreement and a formal round of negotiations took place at the end of April, 1981.

On August 22, 1980, Canada and the USA agreed to an interim arrangment for reciprocal fishing of albacore tuna off the Pacific coast while negotiations proceeded towards a longer term treaty which would also provide for reciprocal landing of tuna at designated ports. A treaty to this effect was initialled in February and will be signed when Canada has assurances that it is approved by the U.S. senators most concerned and would therefore be ratified by the USA. Canada will continue to pursue its GATT rights which were impaired from the time the USA imposed an embargo on Canadian tuna products in 1979 until the lifting of the embargo when the interim arrangement was in place. This trade matter is now before a GATT panel.

Taxation

A Canada/U.S. Double Taxation Convention was signed in 1980 and is now awaiting U.S. Senate consent to ratification.

Extraterritoriality

An increasingly frequent irritant between Canada and the U.S. is the extraterritorial application of U.S. jurisdiction. Recent or current examples include: the Federal Reserve Board's involvement in certain Canadian bank activities with other Canadian financial institutions; the Inter-State Commerce Commission's efforts to deregulate U.S. railways in a way that could adversely affect Canadian railways in Canada; and attempts to have the Federal Maritime Commission regulate Canadian shipping between Canada and third countries when U.S. cargo or ports are involved. Senate on grounds that the Schate wolld not consent to ratification. The Canadian Government has made known its profound disappointment at this action. The USA is proceeding to ratify the maritime boundary treaty alone and Canada is reviewing its position on the issue.

On West Goast Hisnertes, discussions have continued towards a comprehensive salmon interception scresment and a formal round of negotiations took place at the and of April, 1981.

On August 22, 1980, Canada and the USA agreed to an interim arrangment for reciprocal fishing of albacore tune off the Pacific Dest while acquitations proceeded towards a langer term treaty which would also provide for reciprocal landing of tune at designated ports. A treaty to this stread of tune at designated that it is approved by the 0.8. connects most concerned will continue to pursue its GATT rights which were inpaired from the time the USA isonated an and would therefore be tatified by the USA. Connect of the first approved by the USA connects which were will continue to pursue its GATT rights which were impaired from the time the USA incosed an ambridge of the trade matter is now bridge a OAT panel.

& Canada MLS. Double Taxation Convolution was signed in 1930 and is now swalting W.S. Senate consult to ratification.

Sxtraterritorialist

An include in 2 is the catraterrisectal application of U.S. Jurisdistion. Second of catraterrisectal application include: the Sectoral Beserve board's involvendat in cortain Canadian cank activities with other Ganadian financial institutions: the Incercouste Construct Commission's efforts to deregulate U.S. Tailways in way that could adversely attact Canadian fallways in Canadas and attempts to have the Folder Malitike Commission regulate Canadian shipping between Canadia and third counties when U.S. Cargo of parts are involved.

- 7 -

Antitrust litigation in U.S. courts, launched by U.S. private parties against Canadian and other uranium producers, has raised serious concerns for Canada. The Canadian government maintains that actions of Canadian companies, taken outside the USA, which were required by Canadian law and pursuant to Canadian policy, should not be called into question by U.S. courts. Legislation (Bill C-41) was introduced in Parliament in July 1980 to protect Canadian citizens and corporations from extraterritorial rulings by foreign tribunals.

Broadcasting Measures

In 1976 a section of the Canadian Income Tax Act (Section 19.1) was amended so as to ensure the viability of the Canadian broadcasting industry by encouraging greater use of Canadian television outlets for Canadian advertising directed to Canadian markets. This action was opposed by the owners of a number of U.S. television stations near the border because it reduced their advertising revenues from Canadian sources.

In August 1978, a group of United States broadcasters filed a complaint with the office of the United States Trade Representative (USTR) imputing injury to United States commerce. On July 31, 1980, President Carter agreed with the USTR recommendation which found broadly in favour of the broadcasters' complaint. As a result of this decision the Administration has proposed legislation which would mirror Section 19.1. Congress has yet to act on this proposal. Section 19.1 remains an important feature of Canadian policy and there are no plans to change it.

Canada,-

Antitrict introction 10 0.5. courts, feining 0.2. private darries suarder Canadian and other nium producers, has relead serious concerns for ada. The Canadian dovernment maintains that actions Canadian companies, taken outside the USA, which consolian companies, taken outside the USA, which icy, should not he calies into question by 8.8. ity, should not he calies into question by 8.8. ity, should not he calies into question by 8.8. ity, should not he calies into question by 8.8. ity, should not he calies into question by 8.8. ity, should not he calies into question by 8.8. ity, should not he calies into question by 8.8. ity, should not he calies into question by 8.8. ity, should not he calies into question by 8.8. ity, should not he calies into question by 8.8.

Service of the servic

In 1976 & Section of the consure the ability of the Canadian broadcasting industry by noouraging greater use of Canadian Estevision outlot by Canadian advertising integred to Canadian terkets is action was opposed by the owners of a custor of is action was opposed by the owners of a custor of is action their stations near the border broats it sduced their advertising revenues from Canadian

In August 1978, a group of unless of the coedcasters filed a completion with the office of the nited States Yrade Representative (USTR) inputing ajury to United States donnerce. On July 31, 1980, resident Carter sareed with the USTR recommendation high found broadly in favour of the broadcasters' cation has proposed legislation which wolde mirer ration has proposed legislation which wolde mirer rection has proposed legislation which wolde mire rection has proposed legislation which wolde mire rection in. . Generase has yet to act of this rection has point the there are no plane to change it.

CANADA/USA ECONOMIC INDICATORS

GNP

| (| Canada Cdn current \$ billions) | USA (U.S. current \$ billions) |
|------|------------------------------------|-----------------------------------|
| 1976 | 191.0 | 1718.0 |
| 1977 | 208.8 | 1918.0 |
| 1978 | 229.7 | 2156.1 |
| 1979 | 260.3 | 2413.9 |
| 1980 | 288.1 | 2627.4 |

TRADE (Cdn. \$ millions) (customs basis)

TOTAL

WITH USA

| | (incl re-exports) | Imports | (incl re-exports) | Imports |
|------|-------------------|----------|-------------------|----------|
| 1978 | 53,182.8 | 50,101.6 | 37,371.6 | 35,436.3 |
| 1979 | 65,514.3 | 62,724.0 | 44,452.4 | 45,419.5 |
| 1980 | 75,932.9 | 68,979.4 | 48.058.4 | 48.414.1 |

(% Change)

TOTAL

WITH USA

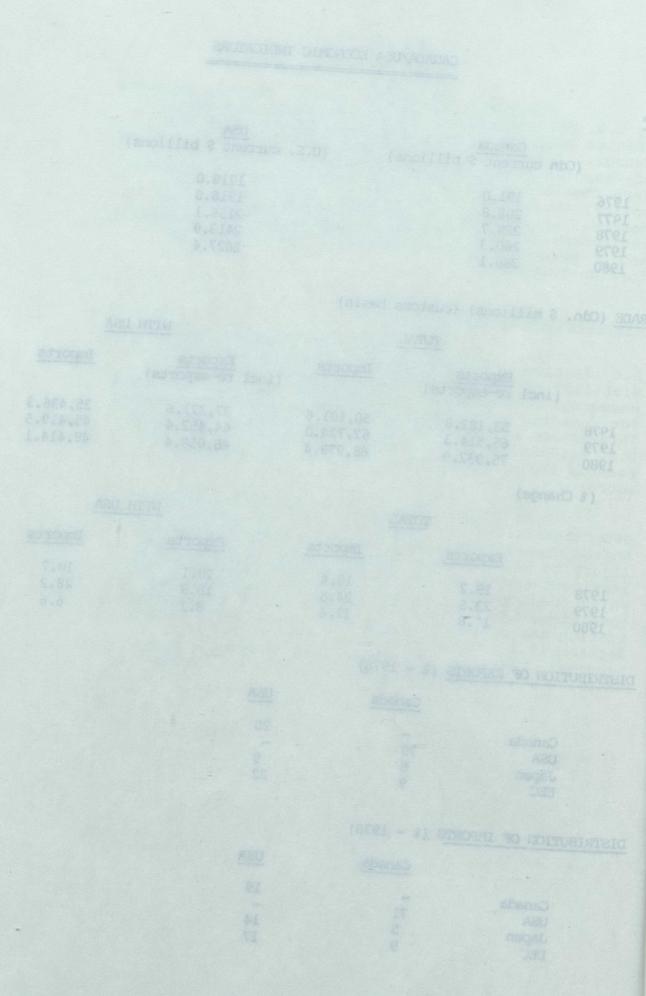
| | Exports | Imports | Exports | Imports |
|------|-------------------|---------|---------|---------|
| 1978 | 19.2 | 18.4 | 20.1 | 18.7 |
| 1979 | 23.5 | 24.5 | 18.9 | 28.2 |
| 1980 | 1 ⁻ .8 | 11.4 | 8.1 | 6.6 |

DISTRIBUTION OF EXPORTS (% - 1978)

| | Canada | USA |
|--------------|--------|-----|
| Canada | -4747 | 20 |
| USA | 70 | - |
| Japan EEC | 6 | 9 |
| EEC | 9 | 22 |
| | | |

DISTRIBUTION OF IMPORTS (% - 1978)

| | Canada | USA | |
|--------|--------|------|--|
| Canada | 1525 | 19 | |
| USA | 71 | 2762 | |
| Japan | 5 | 14 | |
| EEC | 9 | 17 | |



| BILATERAL TRADE (1980) (customs basis) | (Cdn \$ billion) |) |
|--|--|---|
| Top ten Canadian Imports from USA (1980) | 48.4 | |
| Motor vehicle parts, except engines Passenger autos and chassis Crude Petroleum Electronic Computers Precisous metals incl. alloys Motor vehicle engines Other metals in ores, concentrates, scrap Trucks, truck tractors and chassis Aircraft complete with engines Coal | 5.8 3.4 1.7 1.6 1.4 1.1 1.0 1.0 0.8 0.8 | |
| TOD Ten Canadian France (1000) | | |
| Top Ten Canadian Exports to USA (1980) | 48.1 | |
| Passenger autos and chassis Natural gas Newsprint paper Crude Petroleum Motor vehicle parts except engines Trucks, truck tractors and chassis Lumber, softwood Precious metals incl alloys Wood pulp Petroleum and coal products | 4.2 4.0 2.9 2.9 2.7 2.3 2.0 1.9 1.9 1.5 | |
| and coar products | | |
| | | |

1980 BALANCE OF PAYMENTS WITH USA (Current Account/Cdn \$ Millions)

| | | | NON-MERCH |
|--------------------------------------|---|-----------------------------------|---|
| | TOTAL | MERCH TRADE | TRADE |
| 1976 1977 1978 1979 1980 | -4090 -4115 -4747 -7774 -8250 | 519 1496 2241 171 799 | -4609 -5611 -6988 -7945 -9049 |

RECEIPTS & PAYMENTS ON TRAVEL ACCOUNT/USA (Cdn \$ Millions)

| | RECEIPTS | PAYMENTS | BALANCE |
|------|----------|----------|---------|
| 1976 | 1346 | 1956 | -610 |
| 1977 | 1525 | 2280 | -755 |
| 1978 | 1650 | 2553 | -903 |
| 1979 | 1881 | 2457 | -576 |
| 1980 | 2061 | 2844 | -783 |

- 2 -

(Odin & billion)

| | | LI CLIANT LAST |
|--|--|--|
| | | and the second s |
| | | and the second |
| | | mathemath ma- |

| 5.8 | btor ventole parts, except emines |
|-----|---|
| | Assenger autos and chassis |
| | Crude Petroleun |
| | Electronic Computers |
| | Precisous metals incl. alloys |
| | ator vehicle engines |
| | Other metals in ores, concentrates, sorap |
| | Trucks, truck tractors and choseis |
| | Airocaft complete with engines |
| | 1500 |

| | Ten Canadian Exports to tEA (1980) |
|--|---|
| | Panaeoper autos and chaseis Natural gas Crose Petroleum Potor vehicle parts except engines Trucks, truck tractore and chassis Lumber, softwood Nood pulp Petroleum and coal products |

| | A DE L'AMPERENT PARTY AND A CONSTRUCTION | |
|--|--|--|
| | | |

| | STATT KORM | | and the second |
|--|------------|--|--------------------------------------|
| | | | 1976 1978 1978 1978 1980 |

| | 1346 1525 1825 1850 1881 2061 | |
|--|--|--|

1980 CURRENT ACCOUNT - USA

...

| | \$ Millions |
|--|-------------|
| Merchandise Trade Balance | 799 |
| Services Trade Balance | - 9179 |
| Travel | - 783 |
| Interest and Dividends | - 4516 |
| Freight and Shipping | - 195 |
| Other Business Services | - 3685 |
| Net Personal and Institutional Transfer Payments | 130 |
| (Services Trade Balance Including Transfer Payment) | - 9049 |
| TOTAL CURRENT ACCOUNT BALANCE | - 8250 |
| | |

PRICES & COSTS (% Change)

| | CPI-CDA (% Change) | <u>CPI-USA(yr to yr</u>) (% Change) | | |
|--------------------------------------|--|---|--|--|
| | Total Food Non-Food | Total Food Non-Food | | |
| 1976 1977 1978 1979 1980 | 7.52.79.48.08.37.98.915.56.49.113.27.910.210.710.0 | 5.83.16.66.56.36.57.710.07.211.310.911.412.4n/an/a | | |
| | Industry Selling Price Index/CDA (%Change) | Producer Price Index (Finished Goods)/USA (%Change) | | |
| 1976 1977 1978 1979 1980 | 5.1 7.9 9.2 14.5 13.4 | 3.3 6.6 9.2 12.6 11.7 | | |
| | United Labour Costs/CDA (1971 = 100) | United Labour Costs/USA (Non-farm Business Sector 1967 = 100) | | |
| 1976 1977 1978 1979 1980 | 165.9 178.0 187.6 202.2 224.5 | 166.0 175.2 190.4 210.2 n/a | | |

- 3 -

S Willions

SALAS TADOOA TREAST

CRE-ISLALVE to VE

| (apanga) | | | | | | |
|----------|--|--|--|--|--|--|
| | | | | | | |
| | | | | | | |

Pressurer Price Index

Parviston

| | 4. |
|--|----|
| | |
| | |
| | |
| | |
| | |
| | |
| | |
| | |
| | |
| | |
| | |
| | |
| | |
| | |
| | |
| | |
| | |
| | |
| | |
| | |
| | |
| | |
| | |
| | |
| | |
| | |
| | |

United Labour Content

10

EMPLOYMENT

| | Labour Force/CDA (% Change) | Labour Force/USA (% Change) |
|--------------------------------------|---------------------------------|-----------------------------|
| 1976 1977 1978 1979 1980 | 2.3 2.8 3.6 3.0 2.8 | 3.4 3.1 2.5 n/a |
| | Unemployment Rate/CDA | Unemployment Rate/USA |
| 1976 1977 | 7.1 8.1 | 7.7 7.0 |

| 8.4 | 6.0 | |
|-----|-----|--------------------|
| 7.5 | | |
| 7.5 | | |
| | | 8.4 6.0 7.5 5.8 |

USA DOLLAR IN CDN CENTS (average noon spot rate)

| 1976 | 98.60 |
|------|--------|
| 1977 | 106.34 |
| 1978 | 114.07 |
| 1979 | 117.14 |
| 1980 | 116.92 |

FOREIGN INVESTMENT (Latest Statistics Canada Estimates)

| U.S. Direct Investment in Cda | \$34.9 billion (end of 1976 cumulative) |
|--------------------------------------|--|
| U.S. Portfolio Investment in Cda | \$18.3 billion (end of 1975 cumulative) |
| Canadian Direct Investment in USA | \$6.05 billion (end of 1976 cumulative) |
| Canadian Portfolio Investment in USA | \$3.2 billion (end of 1975 cumulative) |

IMMIGRATION

| | Canada to USA | USA to Canada |
|------|---------------|---------------|
| 1975 | 6,034 | 20,155 |
| 1976 | 12,256 | 17,315 |
| 1977 | 20,663 | 12,888 |



abour Force/18A (* change

Unerployment, Mennyolorenti

IN CDN CENTS (average naon spor saver

N HWESTMENT (Latest Statistics Canada Satinates)

... DIFOCE TRANSPORT

S. Portiolio Investment in an

andtan Direct Investment in USA

INT TASE

BORDER CROSSINGS (millions)

| | Canada to USA | USA to Canada |
|------|---------------|---------------|
| 1975 | 32.9 | 34.5 |
| 1976 | 35.9 | 32.2 |
| 1977 | 37.9 | 31.8 |
| 1978 | 37.3 | 31.6 |
| 1979 | 34.4 | 31.2 |
| 1980 | 34.7 | 38.5 |
| | | |

POPULATION

| | Canada | USA |
|------|------------|-------------|
| 1980 | 24,000,000 | 222,807,000 |

U.S. GENERAL RELATIONS DIVISION

(RECENTION (MILLIONS)

DOCS CA1 EA11 81T01 ENG Canada/U.S. relations. --32766973