CIHM Microfiche Series (Monographs) ICMH Collection de microfiches (monographies)



Canadian Institute for Historical Microreproductions / Institut canadien de microreproductions historiques



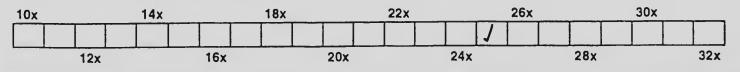
# Technical and Bibliographic Notes / Notes techniques et bibliographiques

The Institute has attempted to obtain the best original copy available for filming. Features of this copy which may be bibliographically unique, which may alter any of the images in the reproduction, or which may significantly change the usual method of filming are checked below. L'Institut a microfilmé le meilleur exemplaire qu'il lui a été possible de se procurer. Les détails de cet exemplaire qui sont peut-être uniques du point de vue bibliographique, qui peuvent modifier une image reproduite, ou qui peuvent exiger une modification dans la méthode normale de filmage sont indiqués ci-dessous.

$\square$	Coloured covers /		Coloured pages / Pages de couleur
	Couverture de couleur		Pages damaged / Pages endommagées
	Covers damaged /		
	Cc uverture endommagée		Pages restored and/or laminated / Pages restaurées et/ou pelliculées
	Covers restored and/or laminated /		
			Pages discoloured, stained or foxed /
	Couverture restaurée et/ou pelliculée		Pages décolorées, tachetées ou piquées
	Cover title missing / Le titre de couverture manque		
			Pages detached / Pages détachées
	Coloured mana / Carton adoptophiques en couleur		
	Coloured maps / Cartes géographiques en couleur		Showthrough / Transparence
	Coloured ink (i.e. other than blue or black) /		
	Encre de couleur (i.e. autre que bleue ou noire)		Quality of print varies /
			Qualité inégale de l'impression
<u> </u>	Coloured plates and/or illustrations /		
	Planches et/ou illustrations en couleur		Includes supplementary material /
	Planches evou illustrations en couleur		Comprend du matériel supplémentaire
		<u> </u>	Comprend du materier supplementaire
	Bound with other material /		
	Relié avec d'autres documents		Pages wholly or partially obscured by errata slips, tissues, etc., have been refilmed to ensure the best
	Only edition available /		possible image / Les pages totalement ou
	Seule édition disponible		partiellement obscurcies par un feuillet d'errata, une
	Settle editori disponible		pelure, etc., ont été filmées à nouveau de façon à
			obtenir la meilleure image possible.
	Tight binding may cause shadows or distortion along		obtenir la melleure image possible.
	interior margin / La reliure serrée peut causer de		
	l'ombre ou de la distorsion le long de la marge		Opposing pages with varying colouration or
	intérieure.		discolourations are filmed twice to ensure the best
			possible image / Les pages s'opposant ayant des
	Blank leaves added during restorations may appear		colorations variables ou des décolorations sont
	within the text. Whenever possible, these have been		filmées deux fois afin d'obtenir la meilleure image,
	omitted from filming / II se peut que certaines pages		possible.
	blanches ajoutées lors d'une restauration		
	apparaissent dans le texte, mais, lorsque cela était		
	possible, ces pages n'ont pas été filmées.	•	

Additional comments / Commentaires supplémentaires:

This item is filmed at the reduction ratio checked below / Ce document est filmé au taux de réduction indiqué ci-dessous.



The copy filmed here has been reproduced thanks to the generosity of:

Library Agriculture Canada

The images appearing here are the best quality possible considering the condition and legibility of the original copy and in keeping with the filming contract specifications.

Original copies in printed paper covers are filmed beginning with the front cover and ending on the last page with a printed or illustrated impression, or the back cover when appropriate. All other original copies are filmed beginning on the first page with a printed or illustrated impression, and ending on the last page with a printed or illustrated impression.

The last recorded frame on each microfiche shall contain the symbol → (meaning "CON-TINUED"), or the symbol ♥ (meaning "END"), whichever applies.

Maps, plates, charts, etc., may be filmed at different reduction ratios. Those too large to be entirely included in one exposure are filmed beginning in the upper left hand corner, left to right and top to bottom, as many frames as required. The following diagrams illustrate the method: L'exemplaire filmé fut reproduit grâce à la générosité de:


Bibliothèque Agriculture Canada

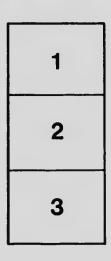
Les Images sulvantes ont été reproduites avec le plus grand soin, compte tenu de la condition et de la netteté de l'exemplaire filmé, et en conformité avec les conditions du contrat de filmage.

Les exemplaires originaux dont le couverture en papier est imprimée sont filmés en commençant par le premier plat et en terminant soit per la dernière pege qui comporte une empreinte d'impression ou d'illustration, soit par le second plat, selon le cas. Tous les autres exemplaires originaux sont filmés en commençant par la première page qui comporte une empreinte d'impression ou d'illustration et en terminent par le dernière page qui comporte une telle empreinte.

Un des symboles suivents apparaîtra sur le dernlère image de chaque microfiche, selon le ces: le symbole  $\longrightarrow$  signifie "A SUIVRE", le symbole  $\nabla$  signifie "FIN".

Les cartes, plenches, tableaux, etc., peuvent être filmés à des taux de réduction différents. Lorsque le document est trop grand pour être reproduit en un seul cliché, il est filmé à partir de l'angle supérieur gauche, de gauche à droite, et de haut en bas, en prenant le nombre d'Images nécessaire. Les diagrammes suivants illustrent la méthode.







1	2	3
4	5	6

#### MICROCOPY RESOLUTION TEST CHART

.

(ANSI and ISO TEST CHART No. 2)





1653 East Main Street Rochester, New York 17554 UsA (716) 484 - 300 Phone (716) 288 5989 Fax

# THE

# LARGE LARCH SAW-FLY (Nematus erichsoni).

C. GORDON HEWITT, M.Sc., F.E.S.,

Legturer in Economic Zoology, University of Manchester.

REPRINTED FROM THE "JOURNAL OF THE BOARD OF AGRICULTURE," Vol. XV, No. 9. DECEMBER, 1908.

a cry

# C. GORDON HEWITT, M.Sc., F.E.S.,

To tures in K. down Z. J. U. A. Man he ter.

An account of the Large Larch Saw-fly (Nematus crichsoni) has already been given in this Journal.\* In it Packard's account of its life-history as well as the history of the pest in America and Europe, was summarised, but as the insect was practically a new pest, its hfe-history and bionomics had not been studied in this country. The present paper is intended to supplement MacDongall's account, and contains the results of a study of the life-history, parasites, and natural enemies of the saw-fly, together with recommendations as to remedial and preventive measures resulting from the investigation. The complete manuer in which the previous history of the pest is given in Packard's careful description? of its occurrence in the United States of America, and in MacDongall's résumé, makes it unnecessary to repeat this information here, and the subject is now taken up at the point at which these authors left off.

The egg, larva, female saw-flies and cocoons have been described, but the male, so far as 1 am aware, has not been

(15390)

 $\Lambda$ 

<sup>\*</sup> MacDong, 9, K. S. "The Large Lands Sow fly (Ac, ital crick on)," Journ. Read of Agriculture, vol. vol. vol. 985 304, 1 pb., October, 1006.

<sup>+</sup>  $Pa \oplus ad$ , I, S. 1 (th Report of the United States Latomological Commission, "On Insects Injurious to Forest and Shade Trees" (*N. orbor add*), pp. 879-890, pls, ix and xxvi.

mentioned. Packard does not appear to have seen one. This is no doubt on account of its rarity. N. crichsoni has been shown by the present investigation to produce almost solely by parthenogenesis, that is, the larvæ hatch out from eggs which have not been previously fertilised by males. This phenomenon occurs in other species of saw-flies (Tenthredinidæ), for example, in the common Gooseberry or Currant Saw-fly, N. ribesii. That this form of reproduction takes place was proved not only by segregating the females immediately on their emergence from the cocoons, but also by the fact that out of 300 cocoons which were specially observed only 2 males emerged to 298 females.

Description of Male.—The male is smaller than the female. Its length is 9 mm, and expanse of wings 15 mm, (the female is 11 mm, in length with a wing expanse of 20 to 21 mm.). The terminal portion of the abdomen is broadly rounded. The legs are paler in colour than those of the female, and only a small portion of the distal extremities of the tibiæ of the third pair of legs is dark coloured.

Life-history .- The female saw-flies began to emerge from the cocoons on 27th April (at an average temperature of 55° F.), but the largest number emerged from 29th May to 3rd June. At my request, Mr. Edwards, Forester on the Manchester Waterworks estate at Thirlmere, kindly observed the appearance of the saw-flies in the plantations, and the first was recorded on Ist June, which agrees with the period of maximum emergencies in my experiments. I observed females still on the wing in the Thirlmere district towards the end of July. From this it might be inferred that there were two annual broods, such as occur in certain other species of saw-flies, for example, in the Pine Saw-fly Lophyrus pini, but I was not able to obtain two broods in my experimental studies, even from the earliest emerged batches. The emergence of the saw-flies from the cocoons of the previous year under natural conditions extends over a period of about eight weeks, and this fact explains the frequent occurrence of both full-grown and recently hatched larvae on the same tree, which, together with the presence of the adult saw-flies over such an extended period, might be taken as indicating that the species was double-brooded, in the absence of evidence to the contrary.

The females begin to deposit their eggs almost immediately after emerging from the cocoons, especially if the weather is warm and summy; as they reproduce parthenogenetically there is no necessity for them to await fertilisation by the male. The eggs are deposited on the stems of the fresh green terminal shoots in small slits made by the saw-like appendages of the ovipositor. The slits are made along the shoots with the result that the green terminal shoot is killed by the numerous wounds and curls round in a characteristic manner (Fig. 3). The presence of these brown and curled dead terminal shoots is often a means of detecting the presence of the larvæ when they do not occur in sufficient numbers to indicate their presence by much defoliation of the twigs. The egg. appear to be deposited chiefly on the lower branches of the trees, as I found that on the trees which were only moderately attacked the larvæ were most minierons on the shoots of the lower branches and these usually showed signs of defoliation before the branches nearer the top of the tree. The beginning of the attack on the lower branches is probably explained by the fact which has already been mentioned, namely, that the females begin to lay almost immediately after emergence; they would naturally on emerging from the cocoons lying beneath the turf, &c., fly on to the lower branches first.

As Fackard's detailed description of the different stages of the life-history has been given in a summarised form by MacDongall, I shall not repeat those of my results which are merely confirmatory. In one respect, however, my experiments did not agree with those of Packard. He for ai that the larvæ moulted three times, that is, there were four larval stages. The larva which 1 reared and kept nuder observation, several hundreds in number, monited five times, there being six larval stages. This difference in our results may be due to the fact that the observations were made in different countries, and in the case of saw-tly larvæ, as also in lepidopterous larvæ, one cannot be dogmatic with regard to the number of larval stages. The larvæ hatched out in eight to ten days after the eggs had been deposited. The larval life extended over a period of three to four weeks, each larval stage lasting from three to four days. A typical life-history (Exp. No. N. 2) was as follows :----

Eggs deposited	31st May to and June.
Lars chatched	10th June.
1st moult	) phao i ph lune.
and m	(Stle June)
Jud or	21-80 Junes
ath n	21th func.
stle is	28th June
Lary chegan to spin corochs	and July.

These larve were still alive in their cocoons on the 7th October, which is against the occurrence of a second brood, as previously mentioned.

The following facts may be noted in addition to those detailed by Packard. The larva begin to use the posterior end of the body for clinging in the second larval stage. When a little more than half grown, that is, after the third monit, the larvae begin to congregate in masses similar to those formed by the Pine Saw-fly, L. pini; this fact is important practically as will be shown in discussing the remedial measures. The mature larvae congregate to a certain extent but not so densely as the younger ones.

Packard states that once shaken off the trees the larvae cannot ascend the trunk, and he consequently recommends jarring the trees as a good remedy. I have very frequently observed the larvae ascending the trunks of trees from which they have been either shaken off or washed off by rain; they travel slowly but ultimately regain the twigs,

General description of the Attack and its Effects.—The ages of the larches which are attacked by the saw-fly vary from 5 to about 100 years, that is, practically from the youngest to the oldest. Many of the young plantations consisting of larches of six to eight years of age were badly attacked, but the older plantations of trees from twenty to fifty years of age were affected most seriously, and the results of defoliation by the larva are more apparent on the older trees than on the trees in the young plantations.

The effect on the trees of the defoliation by the larva has been a matter of considerable discussion among owners and others, and there appears to be a tendency to minimise the evil which may result from such repeated annual defoliation. In the United States of America, Packard mentions that in certain regions from 10 to 30 per cent, of the trees were destroyed by the larva. There is now, however, evidence in the Lake District of the fatal effect of repeated defoliation. In the

Dodd plantation on the south-east side of Bassenthwaite Lake, which belongs to Miss Spedding, and which I visited in July, about 200 acres are attacked, and the trees were denost entirely defoliated at the time of my visit. The presence of the larvæ, I was informed by Miss Spedding's head woodman, has been visible for about six years, but he had never seen anything similar to it either in the Dodd or in the neighbouring plantations during the sixty years he had lived in the district. The result of this prolonged attack is that many hundreds of the trees have already been killed and many are dying ; of the trees dead and dying 3,000 have been cut down and, I am informed, there are twice as many still to be felled.

It is not difficult for the biologist to understand how the death of these trees has been caused by the rayages of the larvæ. Like most rather closely planted fell-side larches they have merely a crown of green leaves from which to obtain their organic food ; if this small supply is repeatedly cut off, although possibly for only half its annual life, the tree cannot procure even a minimum amount of food. The result, therefore, of the repeated diminution of the annual store of food over a series of years is, as one would expect, fatal. The vitality of the tree is also affected in another manner. As a result of the defoliation, which is often complete by the beginning of August, the trees respond by putting forth a second crop of green leaves, and the defoliated plantations have a green appearance when all the unattacked larches have lost their leaves. This will not only weaken the already duminished vitality by drawing on the small amount of the stored food of the tree, but further injury may result through the destruction by frost of the second crop of leaves.

Distribution of Nematus crichsonii in the Lake District.— A fairly complete inspection of the district was made in August, 1908, with a view to ascertaining the extent and intensity of the attack, but as it was not possible to visit the whole of Cumberland and Westmorland the absence of a plantation from this list does not necessarily indicate the absence of the saw-fly from that district. I believe, however, from visits that I have made to neighbouring localities, that the attack is at present confined to the Lake District. The insect was found in the following localities :— Windermere District. – North. Between Rydal Water and Grasmere (p.),  $\bullet$  W. side of Grasmere (d.p.), Elterwater (p.), Skelwith Bridge (p.), S.W. of Clappersgate (p.), near Lady Park (p.), about Bain Gates Inn (p.), Black Crag plantation (p.), near Borwick Lodge (p.). East. Garburn Pass (p.), Troutbeck (p.), Borrans (p.), N. of Staveley (p.), Long Sleddale (p.). South. Near Newby Bridge. West. Esthwaite Water, E. side (p.), Sawrey (p.), Claife Heights (p.), Grizedale (p.).

Coniston District.-East. Heald Brow plantation (p.), Coniston Moor plantation (p.). North. Waterhead (p.), High Cross plantation (p.), Hawkshead Hill (p.).

The Langdales.—Chapel Stile (p.), plantations on N. and W. sides of Lingmore Fell, N. of Great Langdale Beck and near Mill Beck (p.), Blea Tarn (p.), N. of Little Langdale Tarn (p.), plantations on High Park Fell and Park Fell (p.).

Eskdale and Wastwater.--Eskdale (p.), near Santon Bridge (p.), near Strands (p.), W. of Wastwater (p.), Wastdale and Mosedale (p.).

Ennerdale District,-W. end of Ennerdale (p.), about Lamplugh (p.).

Lowestoater .- Larches on S. side (d.p.).

Lorton Vale,-Plantations along and on W. side of the vale (p.), W. of Low Lorton (d.p.), Whinrigg plantation (d.p.).

2

Buttermere. -- Plantation, S.W. (v.b.), N.E. plantation (b.), plantation near Gatesgarth (v.b.).

*Forrowdule District.*—Seathwaite (b.). Thornythwaite (v.b.), Rosthwaite (Johnny Wood, &c.) (d.p.), Watendlath (d.p.).

Derwent Water District.-Lodore (d.p.), Brandelhow Park and Lingholm (d.p.), Keswick (p.), Great Wood (d.p.), Rakefoot Pike (d.p.).

*Bassenthwaite Lake.* – N. of lake (p.). *West* and *South West*. Mines (?) plantation (b), Combe plantation (v.b.), Hospital plantation (v.b.), Braithwaite (d.p.). *South East*. Dodd plantation (v.b.), Millbeck (b), Latrig (d.p.).

Thirdmere District.-North. Shoulthwaite plantation (v.b.), St. John's Vale (p.). E. et and West. Plantations (b.), chiefly (v.b.).

Ullswater District.-IFest. Matterdale (p.) and (d.p.), W. side of lake (p.), Glenridding (p.). South. Hartsop (p.).

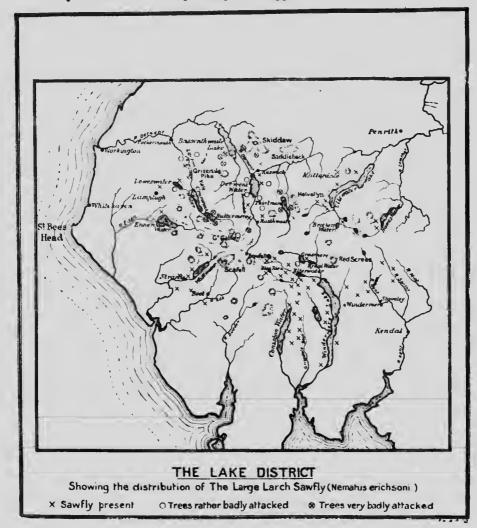
Hawes Water .- Larches at S. end (p.).

The distribution of the saw fly and the intensity of the attack will be readily understood from the accompanying map.

Means of Detection.—If the larvæ are present in any number there will be sufficient evidence of their presence in the number of defoliated twigs, which give a brownish winter appearance to the branches when seen from a distance. If the larvæ are still young their presence can be detected by the brown and slightly curled appearance of the green leaves near the ends of the twigs, which is due to the young larvæ partially devouring them, usually along one side. In the case of larvæ occurring at the top of tall trees, if their presence cannot be detected by the defoliation of the twigs of the lower branches, it is generally indicated by the small green cylindrical fæcal pellets which may be found round the base of the tree; these are figured in

\* NOTE. — (p.) indicates that the insect was present, though in such small numbers that its presence would not be noticed by an untrained observer. (d.p.) in these plantations or groups of trees the insect was distinctly present. (b.) indicates that the trees were hadly attacked, and (v.b.) indicates that the attack was very bad, the trees being completely defoliated.

MacDougall's paper. A further means of detection has already been mentioned, namely, the dying off and curling round of the short terminal shoots, which is caused by the injury inflicted by the females in depositing their eggs.



3

Natural Enemics.—The most important factors in the natural control of the saw-fly which have so far been discovered are birds, and, as will appear strange, the small Field Vole—*Microtus (Arvicola) agrestis.* 

When the larvæ were in the earlier stages it was found that the three species of Tits—the Great Tit, Cole Tit, and Blue Tit fed upon them to a considerable extent. They were also assisted by Chaffinches, which were found feeding on the fullgrown larvæ. In addition to these birds, which perform no little service, great destruction of the larvæ was effected by the Rooks, Jackdaws, and Starlings which were to be seen in large flocks in and about the more seriously attacked plantations. They not only fed upon the larvæ on the trees but also followed them on to the ground when about to spin their cocoons beneath the turf. When the larvæ had reached this stage one frequently found that the Rooks had riddled the turf round the bases of the trees with holes in search of the larvæ.

Birds do not normally care for such resinous larvæ as those of N, *crichsoni*, but the present case is an example of a phenomenon which sometimes occurs when an insect assumes unnatural proportions and becomes a pest, and where the presence of a large mount of food temporarily alters the feeding habits of many of the birds of that locality.

During the winter months when the larvæ are enclosed in their tough cocoons they are safe from the attacks of their avian enemies, but it was discovered as a result of observation and experiment that the small Field Vole, Microtus agrestis, Flemming (Fig. 1), proves itself of very great service in extracting the larvæ from the cocoons and eating them. This small rodent burrows beneath the turf and litter round the bases of the trees in search of the cocoons; having found a cocoon it nips a small piece off one end and draws out the enclosed larva,\* which it then devours. The presence and activity of the voles is attested by the numbers of empty cocoons gathered in small groups in the runs that they have made and the teeth-marks of the voles can be readily distinguished on the empty cocoons (see Fig. 2). During last winter (1907-8) these animals destroyed large numbers of the larvæ in all the plantations on the Thirlmere watershed which were badly attacked. From observations made in different plantations I calculated that they had destroyed to it 25 per cent. of the pupating larvæ. Further, dissections of their stomachs and microscopic examina-

<sup>\*</sup> The saw-fly larva remains in the larval stage in the cocoon until about May of the following year, when it changes into the pupa.




FIG. 3. DEVE FERMINAL SHERES OF LARCH.

Soc. I. ICHNELMON - Mesodeins authens Gran.,
A. PARASHE OF DR. LARGE LARGE SAWLEY.



tion of the contents showed that they were largely subsisting on the saw-fly larva. The normal phytophagous habits of this vole are well known, and this raises a fine question as to the real economic value of the animal in the case of the present attack ; this will be discussed later.

Insect Parasites .--- It sometimes happens that an insect pest which has assumed large proportions in a certain region disappears almost as quickly as it appeared. This is often due to the fact that the insect parasites of the injurious insect increase to so great an extent that almost every individual becomes a host and is consequently destroyed. As in the case of lepidopterous larvae the chief parasites of the saw-fly larvae are the larval stages of the lehneumons and certain other minute Hymenoptera. The larvæ of certain Diptera, such as the Tachinidae, are also parasitic on the saw-fly larvae. One of the objects of the present investigation was to discover what species of parasitic insects atfected Nematus cricksonii. So far two parasites have been found, one of which is an Ichneumon, which Mr. Claude Morley very kindly identified for me as Mesoleius aulicus, Grav., and the other was a dipterons larva.

Mesoleius aulieus, Grae. (Fig. 4) .- It was found that the proportions of cocoons which contained this parasite varied in batches of cocoons from different plantations. From one batch of 136 cocoons 13 Ichneumons emerged that is, 9.4 per cent. of the larvae had been parasitised; a batch of 176 cocoons from another plantation yielded only 6 Ichneumons, that is, only 3+4 per cent, of the saw-fly larvae contained the parasites. It is of importance to study the numerical proportions of the parasites in the different localities, as it may eventually be found that in certain localities the percentage of cocoons containing parasites is so great that some practical benefit may accrue from the distribution of these highly parasitised cocoons in localities where the percentage of parasites is much lower. This species of Ichneumon appeared to be fairly numerons this year, as I saw several on the wing during my July visit to the affected plantations.

Description of M. aulicus,\* -This insect belongs to the

<sup>\*</sup> For a full description, see E. H.  $u_Sren.$  "Forsek till uppstallning och beskrifning af de i Sverige funna Tryphonider."  $K(n_S)$ , when which Hand's, 1855, p. 134.

group of Ichneumons—the Tryphoninæ. The head is black except in the male, in which the facial region is yellow. The antennæ, which are long and 34-jointed, are black, as also is the rest of the body of the insect. The first and middle pairs of legs are uniformly coloured yellowish brown. The basal joints of the third pair of legs are resinous brown, the tip of the third (femoral) joint being black, the rest of the leg from about the middle of the fourth (tibial) joint is also black. Its length is 9.5 mm. (about  $\frac{3}{8}$  in.) and the breadth across the wings is 17 mm. (almost  $\frac{11}{6}$  in.).

Dipterous Larea.—Two specimens of the larva of a species of Dipteron were obtained from the larva of *N. crichsoni*. As no mature insects of this parasite were obtained it is extremely difficult on account of our scanty knowledge of the larva of Diptera to identify even the genus. I believe, however, that they are Tachinidæ belonging to the sub-family Sarcophaginæ. They appeared to be mature and measured 10 mm. in length.

Remedial and Precentive Methods.—In combating a pest of this nature, where large areas of mature trees, growing chiefly on mountain and fell sides that are difficult – f access, are attacked, we are faced with enormous difficulties. In the first place many of the methods usually suggested against such insects, although they may be suitable for isolated trees of an ornamental character or small groups of trees, if they are not quite impracticable on a large scale, entail a greater expense in their execution than the value of the timber will allow.

It was found that the method of burning the litter and turf which surrounds the bases of the trees and contains the cocoons though very efficacious was much too costly, even where the plantation was fairly accessible.

The plan of jarring the ' ces suggested by Packard is not to be recommended as I have already mentioned, unless the larvae be caught in outstretched sheets beneath the trees and subsequently burnt.

Where plantations of young trees are attacked it is easier to take active measures. Spraying with arsenite of copper is effectual and has the advantage of being cheap. A pound of arsenite of copper is dissolved in 150 gallons of water; from 4 to 6 quarts of flour are mixed with the solution to make it more ad sive to the foliage, the flour being put into the

solution through a fine wire gauze to divide it finely. But a still more effectual method of destroying the younger larvæ is to crush them with a gloved hand. For this method to be carried out rapidly and to secure the best results, the larvæ must be carefully watched until they reach the stage where they congregate in masses, that is, about the third and fourth larval stages; in this stage of the life-history I have counted as many as sixty larvæ in a single mass, all of which could be easily destroyed by a single closing of the hand. If they are dealt with in this manner a number of men can quickly clear a plantation of young tree from five to eight years of age. Spraying might be restricted to the slightly older trees whose upper branches are out of reach. Hand-picking also proved very effectual in the case of young trees.

In the older plantations it is necessary to rely on natural means of control, such as have been mentioned already. Some natural means of control, however, can be assisted and angmented, and such is the case with regard to the birds which have been mentioned as feeding on the larvæ; chief of these are rooks, starlings, jackdaws, and tits. In the districts where the trees are badly attacked these birds should not be destroyed on any account. The starlings and tits should be encouraged and protected by feeding them during the winter and thus preventing the customary great mortality which results from hard weather, and also by the provision of nest-boxes in the plontations. Larch plantations are singularly devoid of suitable nesting places for these birds and they should therefore be supplied. In England these insectivorous birds are not sufficiently encouraged in places where nesting sites are absent by the provision of nesting boxes, the value of which form of forest protection has been recognised for a number of years in Continental forests. The best type of nest-box is that designed by Baron von Berlepsch.\*

As the Field Vole, M, agressis, has been shown to be an important means of control by destroying the larvæin the cocoons, it would be in the interests of the forester not to destroy the vole until the saw-fly attack shall have subsided. If it is found that they are increasing to any alarming extent and a tacking

<sup>\* &</sup>quot;How to Attract and Protect Wild Birds," by M. Hiesemann, Translated by Emma S. Buchheim, London : Witherby, 1908.

young trees, it will be necessary to take active measures against them, but unless this occurs, in view of the great assistance derived from their presence in combating the saw-fly, it would be advisable neither to destroy nor encourage them.

In districts where the attack of the saw-fly is prononneed it would be well to postpone the planting of young farch trees, unless some remedial measures such as have been suggested can be carried out. If the land cannot be spared another species of conifer might be planted, as N, *crichsoni* strictly confines its attention to the farch.

If the natural means of control, such as birds, are encouraged, and it is upon these and the parasites that the extermination of the pest chiefly depends, the attack will last for a much shorter length of time, and there will ultimately be a less pecuniary loss than if a policy of *laisser faire* be adopted.

#### IN Sum IL W.

- Fig. 1. The Small Field Vole, *We share in the winter works*, which to ds largely on the large of the saw fly during the winter months. (Three-quarters natural size.)
  - a. 2. Concorrect N (equal (2)) norm which the bry characterizated by the first (A) obset. The term which is fast if y visible on many of the econs shown. (N (the dot 2))
  - 3. Del Lienand sho ts el la che se will che et risie cuiled appearance. e ras d'hythew padar e che se achytecte ad sewali s'andepositing then edgs.
- $a_{1} = W \otimes W \otimes V W$ , every Angel, Angel ha an expression of the latch saw-fly. Three times natural size, which is shown by the errors lines.

I am ind bool to In. O. V. Durashare to photo pupping Pays, 1 and 2



