

Mo nells im Ruby FISH AND HOW TO COOK IT Issued by The Department of the Naval Service, Ottawa, 1914 COPIES MAY BE OBTAINED BY APPLYING TO THE DEPARTMENT.

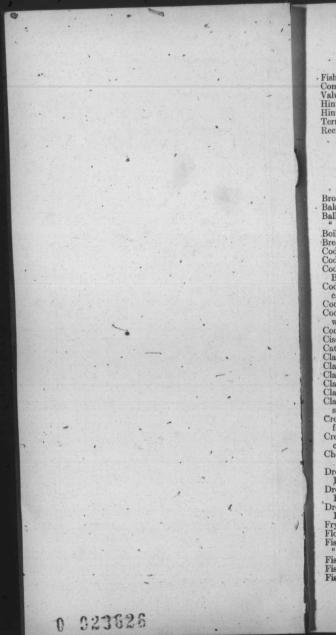


TABLE OF CONTENTS

	PA	GE
Fish as Food		9
Comparative Value of Fish as Fo	od	10
Value of Canadian Fisheries		22
Hints on Frying Fish		22
Hints on Boiling Fish.,		23
Terms used in Cookery		25
Recipes for Fish Food		29

INDEX OF RECIPES.

FISH

• P.	AGE		GE
Broiled Fish	62	Fish Chowder, No. 1.	64
Baked Fish	62	" " No. 2.	65
Balls, Fish No.1	63	Goldeyes	61
" " No. 2	63	Hake Steak, with fried	
Boiling Fish	23	Onions	32
Bread Stuffing for Fish	63	Halibut, Broiled	32
Cod, Broiled	29	Halibut, Baked	33
Cod Boiled	29	Halibut Cutlets	33
Cod, Boiled	49	Halibut, Fried Fillets of	33
Cod Steak, baked with	31		35
Bacon	01	Halibut Rabbit	35
Cod Steak, with Ma-		Halibut Scalloped	00
caroni	31	Haddock, Baked	
Cod, Curried	31	Stuffed	35
Cod, Baked Shredded,	Children P.	Haddock, Baked	36
with cream sauce	31	Haddock, Finnan or	~ ~
Codfish Balls	32	• Smoked	36
Ciscoes	.60	Herring, Baked Fresh.	38
Catfish	61	Herring, Fried Fresh	39
Clam Chowder	70	Herring, Kippered	39-
Clams, Fried	70	Herring, Canned in	
Clam Fritters	70	Tomato Sauce	39
Clam Stew	71	Herring (Fresh Water)	60
Clam Escalops	71	Herring, Smoked	39
Clams, an inexpensive		Mackerel, Salt	39
supper dish	71	Mackerel a la Creme	41
Creamed fish for break-		Mackerel, Boiled'	. 41
fast.	62	Mackerel, Fresh	41
	02	Mackerel, Boiled Fresh	41
Creamed Fish with	63	Mackerel, Broiled	41
cheese	- 1		43
Chowder, Fish, No. 1. "No. 2.	64	Mackerel, Fried	43
	65	Mackerel, Baked	71
Dressing for Baked	00.	Mussel Stew.	11
Fish, No. 1	63 .	Mussel Chowder, New	71
Dressing for . Baked		England Style	71
Fish, No. 2	63	Mussels, when not to	
Dressing for Salmon	1	use	72
Loaf	65	Oysters, Preparation	150
Frying Fish22 and		for Cooking	67
Flounder, Baked	37	Oysters, Fried, No. 1. "No. 2.	68
Fish Balls, No. 1	63	" No. 2.	68
Fish Balls, No. 1 " " No. 2	63	Oysters, fried in batter	68
Fish Salad	63	Oysters, Baked	68
Fish Cakes	64	Oysters, Pigs in Blan-	
Fish Toast	64	kets	68
		A REAL PROPERTY AND A REAL	

Index of Recipes-Continued

FISH

PA	GE		GE
Oysters, Creamed	68	Salmon Scalloped, No. 1	52
Oyster Salad	69	" " No. 2 " No. 3	53
Overtein Scalloped	69	" " No.3	53
Oysters, Scalloped	69	" " No.4	53
Oyster Patties, No. 1 "No. 2"	69	Salmon and Tongue en	
- NO. 2		Casserole	53
Pollock	29	Casseroie	00
Pickerel	60	Salmon in Potato Bor-	54
Perch	60	der	1000
Pike	61	Salmon'a la Creole	54
Panned Fish	61	Salmon, Barbecue of	54
Salt Fish.	67	Salmon a la Newberg.	55
Salad, Fish	63	Salmon Hollandaise	55
Smoked or Finnan Had-	122.12	Salmon, Creamed in	1.2.1
dock	36	Chafing Dish	55
	37	Salmon in Chafing	
Skate, Boiled	38	5 Dish	55
Skate, Fried		Salmon Creamed No. 1	55
Salmon, Boiled	43	Baimon, Orcameu, No. 2	56
Salmon, Boiled Plain	43	Salmon, Creamed, No. 1 "No. 2 " No. 3	56
Salmon Croquettes	45		56
Salmon and Rice	45	Salmon Curried	
Salmon Salad, No. 1	45	Salmon Fritters	.56
" " No. 2	45	Salmon Stuffed Hot	
Salmon Cream Salad	45	Rolls	56
Salmon Salad Sand-		Salmon Croquettes	57
wiches	45	Salmon with white	
Salmon and Pea Salad.	47	sauce	57
Salmon a la Deutsch .	- 47	Salmon Patties	-57
Salmon en Casserole.	47	Salmon Omelette	57
	47	Salmon Hash	57
Salmon in Mold		Salmon Eggs	58
Salmon, Supreme	48		58
Salmon, Timbales of Salmon Loaf	48	Salmon Soup	58
Salmon Loaf	, 48	Smelts	60
Salmon Loaf, with rice Salmon Loaf, Baked	49	Sardines	71
Salmon Loaf, Baked	49	Sea-Mussel Stew	11
Salmon, Baked Canned	49	Sea-Mussel Chowder,	
Salmon Cons (Ger-		New England Style.	71
man)	49	Stuffing for Baked Fish	
Salmon Patties	50	No. 1	63
Salmon, Baked in Pep-		Stuffing for Baked Fish	
per cases	50	No. 2	63
Salmon, Baked Cream-		Stuffing for Baked	
Saimon, Dakeu Cream	50	Trout	. 63
ed, with Spaghetti	50	Steamed Fish	61
Salmon, Deviled			61
Salmon, Potted a la	-	Salad, Fish	60
Hebrew	51	Trout, Lake	61
Salmon Turnovers		Tullibee	64
Salmon Souffle, No. 1.	. 52	Toast, Fish	
" " No. 2.	. 52	Whitefish	60

FISH SAUCES.

Dressing for Loaf Sauce for Salmon	65 65	Oyster Sauce Melted Butter Sauce	66 66	
Tomato Sauce	65	Egg Sauce	66 65	1
Whitefish Sauce	66 67	Cream Sauce	00	

PREFACE

This booklet is issued by the Department of The Naval Service in the hope that it will come into the hands of many in whose homes fish has not yet become an important part of the diet of the household, and who will, by a perusal of its pages, be led to see the wisdom, from the standpoints of both economics and health, of giving fish as an article of food a prominent place.

55

5

556

6

66

6

7

777757 5858

30

71

71

63

63

63

61 61

60

61

64 60

66

66 66

65

Up to a few years ago the demand for fresh fish in the inland portions of Canada was comparatively small, and the more important markets, such as Toronto and Montreal, were being mainly supplied from United States' sources, and in some instances with fish that had first been exported to that country. In 1907 the Department of Marine and Fisheries undertook to see if something could not be done to change these conditions. It found that the dealers were handicapped by lack of transportation facilities and high transportation charges. Except for a limited through trade, mainly in halibut, from the Pacific coast to Toronto and Montreal, the business was so small that the railways did not find it feasible to place cold-storage facilities at the disposal of the shippers. The express rate on fish from Halifax or Mulgrave to Montreal, for instance, is \$1.50 per 100 lbs., while from Portland it is but 80c. While there is an import duty of \$1.00 per 100 lbs., giving a gross rate from Portland of \$1.80 per 100 lbs., the short haul from United States' ports, and the reliance that could be placed in having orders promptly filled, more than offset the small advantage of 30c. per 100 lbs. to the Canadian shipper.

Under a guarantee from the Department to the railway as to earnings, a limited cold-storage fast freight service for the transportation of fresh and mildly cured fish was inaugurated, and the Department undertook to pay one-third of the express charges on all shipments in less-than-carload lots, on shipments from the Atlantic coast to points in Quebec and Ontario, and from the Pacific coast as far east as Manitoba, inclusive.

With these facilities and express rates the dealers soon showed their ability not only to gain control of the markets, but to expand them. Last year the transportation facilities were further greatly improved by the inauguration of a limited cold-storage express service from the Atlantic coast to Montreal. It is anticipated that this service will shortly be enlarged and extended farther west.


The volume of the business now being done will be appreciated from the following:

During the fiscal year 1913-14 the Government's share of the express charges, on shipments from the Atlantic coast, was \$37,518.00 and from the Pacific \$44,114.00. In addition, several carload lots per week, on which no assistance is given by the Department, reach Montreal and Toronto from the Pacific coast, and shipments have also reached carload capacity lots from the Pacific coast to Winnipeg and Calgary. The above figures take no account of the now quite large quantities of fish that are being shipped in coldstorage fast freight cars.

While the expansion of the trade during the past few years is very gratifying, it is only an index of what can and should yet be done. Fishermen, transportation companies, wholesale and retail dealers must all do their part, as the consumers must be provided with a prime article. Careless handling on the part of any one of these will prevent this being done.

The Department desires to express its cordial thanks to the New England Fish Exchange, of Boston, for allowing it to use information and recipes contained in the valuable little work published by it, entitled "Recipes for Sea Foods"; to the National Sea Fisheries' Protection Association of Great Britain, for permission to use recipes in the booklet published by it, entitled "Tasty Ways of Cooking Fish"; and to the United States' Bureau of Fisheries, for authorizing the use of information contained in Bulletins published by it.

Dept. of The Naval Service, Ottawa, July 1st, 1914.



SPECIAL NOTICE TO HOUSEWIVES.

In buying fresh fish, see that the eyes are bright and prominent and the flesh firm, not flabby.

FISH AS FOOD

In these days when the cost of living has become such an important factor, it is necessary for the average housewife to give careful thought to providing for her table. The articles procured must not only be reasonably cheap, but they must be palatable and nourishing.

As fish meets these requirements, attention is called to it as one of the articles that should daily have an important place on each bill of fare.

Not only from an economic, but from a health, standpoint is it desirable that fish should be much more freely used. Sir James Crichton-Browne, M.D., D.Sc., Lord Chancellor's - Visitor, etc., in an article on the Value of Fish as Food, states that it cannot be too strongly insisted on that for working people of all classes,-those who work with their heads as well as those who work with their hands,-fish is an economical source of energy necessary to enable them to carry on their work, and that for children and young persons it furnishes the very materials that are needed to enable them to grow healthy and strong.

The same authority states that another very important reason why fish should be generally used is its easy digestibility. Even feeble stomachs, that cannot readily deal with butcher's meat, find little difficulty in assimilating fish. The rapidity with which any kind of meat dissolves

in the stomach depends largely on the fineness of its fibres. Thus beef is less digestible than mutton, because the fibres are longer and harder, and again mutton is less digestible than the breast of fowl. In fish the muscle fibres are very short and are arranged in flaky masses, which are easily separated from one another. Hence fish lends itself to comparatively speedy digestion. Of course, fish differ greatly in digestibility, the lean kinds being more readily disposed of than the fat, and salt fish; owing to the hardening of the fibre during salting, lingers longer in the stomach than fresh fish. Moreover fish is less stimulating as a food than meat, which is a matter of importance in these days of heavy nervous tension.

In this connection, however, an important feature must not be overlooked, viz. that, as in other foods, the digestibility and nutritive value of fish largely depends on the cooking of it.

fiv

e

h si

te

a

COMPARATIVE VALUE OF FISH AS FOOD

As is explained in "Recipes for Sea Foods," although foods are so different in appearance and taste, analysis shows that they are made up of a comparatively small number of compounds. These are water and the so-called nutrients—protein or nitrogenous materials, fat, carbohydrates and ash or mineral matter. Familiar examples of protein are the lean of fish and meat, white of egg, casein of milk and gluten of wheat. Fat is found in the fat of fish and meat, in milk (butter) and oils. Starches, sugars and woody fibre or cellulose form the bulk of carbohydrates.

Food serves the twofold purpose of supplying the body with material with which it is built up and repaired and the energy for heat and muscular work. The value of a food depends upon the amount of digestible nutrients it contains, and the cheapest food is that which supplies nutriment at the lowest cost.

In order to compare the nutritive value of different foods some measure is necessary. All energy may be measured in terms of heat. In the following table the calorie, which, roughly speaking, is the amount of heat required to raise one pound of water four degrees, Fahrenheit, is taken as being the most convenient as a unit. To enable a clear understanding of the amount of heat in a calorie, it may be explained that if one pound of starch were burned in an apparatus that would utilize every bit of the heat produced, it would raise 1,900 lbs. of water four degrees in temperature.

COMPOSITION OF FISH

See pages 12, 13 and 14.

From this table it will be seen that fish, like meat, is a nitrogenous food. While it contains fat it is not a fertile or economical source of such, nor of carbohydrates. It should therefore, as a food, be supplemental to cereals and other vegetables, which, though rich in these elements, are deficient in protein.

1. : .)	- 12
Fuel-Value per Ib.	Callories 2006 2006 2006 2007 2017 2014 2014 2014 2014 2014 2014 2014 2014
Ash Mineral Total Fuel-Valu Matter Nutrients per Ib.	2012 112 112 112 112 112 112 112 112 112
ab Z Ash Miner Matter	8,00,00,00,00,00,00,00,00,00,00,00,00,00
Composition of Fish Fat hydrates As	8
	400041 0011 0011000040004000000000000000
Protein by factor (n x 6.25)	111.0 10.1 10.1 10.1 10.1 11.0 11.0 11.
Water	$\begin{array}{c} & & & \\ & & & & \\ & & & \\ & & & & \\ & & & & \\ & & & & \\ & & & & \\ & & & & \\ & & & & \\ & & & & \\ & & & & \\ & & & & \\ & & & & \\ & & & & \\ & & & & \\ & & & & \\ & & & & \\ & & & & \\ & & & & \\ & & &$
Refuse (Bone, Skin, etc.)	280 280 290 290 200 200 200 200 200 200 200 20
of Material	FREM FIEN Cod (Arcessed) Cod (Arcessed) Cusk (Arcessed) Cusk (Arcessed) Flounders (Common) (Arcessed) Haake (Arcessed) Haake (Arcessed) Mackerel (Arcessed) Mullet (Arcessed) Pretch, vellow (Arcessed) Prickerel (Arcessed
	Cood Revealed the second of th

	13	En in the
	Fuel Value per Ib. Calories, 2222 136 150 141 150 131 358	998 1207 913 2363 744 1034 313
	al Total Nutrients Nutrients 2.5 2.5 8.4 8.4 8.4 8.4 8.4 8.4 8.4 8.4 8.4 10.9 20.0	33.6 31.7 31.8 31.8 31.8 31.8 31.7 35.6 31.8 31.8 31.8 31.8 31.8 31.8 31.8 31.8
13	on of Fish hydrates Matter Nutriem bydrates Matter Nutriem % 3.3 1.1 1.5 1.1 1.5 1.5 2.2 2.2 2.2 2.0 0 .0 2.0 0 .0	
	Composition of Fish Fat hydrates 1.3 3.3 3.3 1.3 3.3 1.1 1.1 1.1 1.5 1.5 1.5 1.5 1.5 1.5 1.5	9.9
~		24.0 24.0 54.8 54.8 112.3 4.0
	Protein by factor (n x 6.25) 6.0 6.0 5.0 5.9 5.9 15.8 15.8	14.8 13.0 14.5 84.5 84.5 84.5 13.7 16.1 3.3
	Water Water 83.3 83.3 83.3 83.3 83.7 77.8 83.7 77.8 83.7 77.8 83.7 70.0	49.4 43.3 49.3 26.1 49.3 49.3 87.0 87.0
	Refuse (Bone, Skin, etc.) % % 81.4 81.4 61.7 61.7 61.7 61.7 61.7 61.7 61.7	17.4 19.3 19.4 11.2 25.9 22.7
	Kinds of Material FRESH FISH—Continued Oysters in bulk. Oysters in shell. Little-neck Clams in the shell. Little-neck Clams in the shell. Little-neck Clams in the shell. Little-neck Clams in the shell. Libbeter in shell. Crabs in shell. Crabs in can. OrtHAR ANTWAL FOODS	Beef, side, medium fat Mutton, side. Average of Beef, Veal and Mutton. Pork, side Chicken. Turkey. Milk.

..

---O

0.80

---TC

Kinds of Material VEGETARIE FOOMS	Refuse (Bone, Skin, etc.)) 3.25)	Composit	PO P	1 1	Z	Fuel Valt
1	%	%	%	2020	%	%	%	Calories
Wheat Flour		12.0	11.4	1.0	75.1	·5	88.0	1610
Wheat Bread		35.3	9.2	1.3	53.1	1.1	64.7	1215
Beans, dried		12.6	22.5	1.8	59.6	3.5	87.4	1560
Potato	20.0	62.6	1.8	1.	14.7	8.	17.4	303
Cabbage	15.0	2 22	1.4	.2	4.8	·•6·	7.3	122
Dugar					100.0	•	100.0	1860

an

The contents of this table are taken, by permission, from one published by the New England Fish Exchange, in a valuable little book entitled "Recipes for Sea Foods."

14

COST OF PROTEIN AND ENERGY IN FISH AND OTHER FOOD MATERIALS

See pages 16 and 17.

As previously stated, the two functions of food are to furnish protein for building and repairing the body and to supply energy for heat and muscular work. While fish and meats, in general, may be regarded as sources of protein, they nevertheless furnish considerable energy, particularly the fatter varieties. In the following table, also taken from "Recipes for Sea Food." is shown how much one pound of protein or one thousand calories of energy would cost in different kinds of fish and other foods, and also the amount of total weight of protein and energy which ten cents' worth of fish and other materials would yield at the prices given:— Comparative cost of protein and energy as furnished by a number of food materials, at certain prices.

.

5

Kind of Food Material	Price per Pound	Cost of 1 Poun Protein	Cost of I Pound Cost of 1,000 . Protein Calories Energy	Food Materi	Amounts for 10 C of Protein al	Cents Energy
Codfish, whole, fresh	Cents 10	. Dollars	Cents 48	Pounds 1.000	Pound .	Calories
Codfish, steaksBluefish	12	12.	36	-833	.142	274
Halibut	18	1.18	40	-556	.085	172 953
Codfish, salt	7.01	•44	23	1.429	.229	437
	12	.62	18	.833	.163	998 547
Ovsters (solids, 50 cents quart)	15	2.50	68	- 667	.040	147 *
	18	3.05	129	.556	.033	77
Beef, sirloin steak	25	1.52	26	:400	990.	380
Beef, round	14	17.1	16	.714	.136	475 .
Deef, stew meat	202	•38	2	2.000	.266	1,862
Mutton Chone Join	02.00	.95	33	.400	.106	303
Mutton. leg.	066	1.46	14	.500	.068	1694
· · · · · · · · · · · · · · · · · · ·		04.T	07	404·	• 069	394

16

Energy	$\begin{array}{c} Calories\\ 1,016\\ 1,729\\ 891\\ 5,363\\ 8,055\\ 8,055\\ 2,020\\ 4,040\\ 4,44\\ 444\\ 1,420\\ 414\\ 1,420\\ 2414\\ 2414 \end{array}$
Amount for 10 Cents Weight Material Protein	Pound - 112 - 014 - 110 - 084 - 110 - 120 - 120 - 240 - 220 - 028 - 011 - 011
Total of Food	Pounds • 454 • 454 • 454 2 • 557 3 • 333 3 • 333 5 • 000 6 • 000 1 • 000 1 • 000 1 • 429 1 • 429
Cost of I Pound Cost of 1,000 Protein Calories Energy	Cents 10 11 10 10 10 10 23 23 23 23 23 23 23 23 23 23 23 23 23
Cost of 1 Poun Protein	Dollars 90 1-65 1-06 91 -91 -91 -91 -73 -73 -75 -75 -75 -75 -75 -75 -75 -75 -75 -75
Price per Pound	Cents 12 355 355 23 25 25 25 25 25 25 25 25 25 27 25 27 27 27 27 27 27 27 27 27 27 27 27 27
Kind of Food Material	Pork, roast, loin. Pork, smoked ham. Milk (7 cents quart). Milk (6 cents quart). Wheat Flour. Corn Meal. Potatoes (95 cents bushel). Potatoes (45 cents bushel). Corn, eanned. Corn, anned. Strawberries.

If the prices for the different articles, or any of them, are not those prevailing in the community of the reader, the relative cost of articles can be readily figured out in connection with the previous table. For instance, market cod can usually be obtained in Ottawa for 8c. per pound, or even less. It contains 11.1% protein, so that one pound of protein purchased there, in the way of cod-fish, would cost slightly more than 72c. Beefsteak contains nearly 15% protein and would be considered moderate in price at 20c. per pound. At this price one pound of protein purchased in the form of beefsteak would cost \$1.33. Fresh haddock contains 8% protein and usually sells in Ottawa for 8c. per pound. One pound of protein purchased in the form of haddock would thus cost \$1.00 and in halibut, selling at 16c. per pound, \$1.041/2; whereas one pound of protein purchased in the way of mutton chops at 20c. per pound would cost \$1.54.

Generally speaking, fish may be classed as from 2% to 4% poorer in nutritive nitrogenous ingredients than meat; but owing to its less price it is a much cheaper food than meat.

In the light of the above, why is it that . fish is not more largely and more generally used? The following suggest themselves as amongst the more important reasons:—

I. It is only within the last few years that it has been possible in the inland portion of the country to procure fish, particularly sea-fish,—in prime condition and at moderate prices.

2. Possibly as a consequence of the above, too few housewives yet know how to properly cook fish. Sir James Crichton-Browne, M.D., etc., in the article previously referred to, states,—"the digesti-"bility, absorbability and nutritive value of "fish must largely depend on the cooking of "it. When presented in a savoury form "it not only stimulates the flow of saliva; "but by its mere flavour sets the gastric "glands aworking, even before it has "reached the stomach; whereas when "served in a watery and insipid way it "fails to afford either stimulus or satis-"faction. The flavouring ingredients in "fish, as well as other useful, solvable "solids, salts and extractives are readily "washed out of fish fibre, and hence "boiling, unless expertly conducted, is "not, as a rule, the best way of cooking it."

3. Retailers frequently do not present fish to their customers in an attractive manner.

4. While fish is cheap as compared with meat, it is not yet nearly as cheap to the consumer as it should be.

For this consumers are partly to blame. They generally insist on procuring only the choicest varieties of fish and then all of good size. It must not be forgotten that fishermen catch little as well as big fish, all of which they take to the wholesale merchant. If the latter cannot sell the little ones he must get more than he otherwise would require for the larger ones. Though somewhat more work is involved in preparing a meal of small than of large fish, the small ones do not rate second in flavour or food value.

Then, again, there are several kinds of fish which are caught in considerable numbers, such as skate, silver hake and the much hated dog-fish, which are of excellent food value; but for which in this country there is no market. If the fisherman had a market for his whole catch he could afford to sell it all cheaper to the wholesaler, and so on to the consumer. To again quote from Dr. Crichton-Browne, "fishcake of common skate is a delicacy that "an epicure need not despise." One of our largest wholesale fish merchants expressed the opinion that about 30% of the fishermen's catches is now being thrown away. There are signs that this condition of affairs is changing. Only a few years ago sturgeon was regarded as useless for food. Now it is amongst our highest-

s,

g

e y

18

ner

70

n

h,

f-

d

ce

le

msh

ly

ne m

in

2;

ed

er

ed

ve

er

ly

rs

r-

on

he

w

n-

re-

ti-

of

of

m

ric

at .

priced fish, apart altogether from the caviare which is made from the roe of the sturgeon.

5. Fish is now largely handled in meat shops, which is not a desirable condition. It is not as pleasant to handle as meat, and its sale is consequently not forced, as are other commodities.

Customers should insist that all fish purchased is strictly in first-class condition. No matter how much care and skill may be exercised in preparing and cooking it, a fish that is not prime will not make satisfactory food. In this respect there is a community of interest from the fisherman to the consumer. Carelessness on the part of the fisherman, the wholesaler or the retailer will minimize the best efforts of the housewife.

CANNED FISH

There is another form in which fresh fish, with all its nutritive qualities intact, is always available in a convenient form, viz, in cans.

The rivers on the Pacific coast are visited during a portion of each year by five different varieties of salmon., These come in such numbers as to make marketing them in a round state, as they are caught, out of the question. Hence they are canned, and in this form they will keep in perfect condition for an unlimited time, and may be had all over the country. The fish are delivered at the canneries fresh and firm from the cold waters, and by the use of labour-saving machines they are handled rapidly and in great numbers. The canneries are all operated under Government inspection to assure perfect cleanliness in all the operations. It is on account of the large numbers in which these fish are handled that the canned article can be sold as cheaply as it is. It is a very economical food at its price, considering its excellent food qualities. The five varieties are,-

8

1

.

y

;,

e

e

e

S

r

st

h

t,

a,

re

y

se

ng

t,

re

ep

le,

y.

 \mathbf{sh}

he

re

rs.

ler

ect

on

ese

an

ery

ng

ive

The Spring, Quinnat or King Salmon, The Coho, or Silver Salmon,

The Humpback, or Pink Salmon,

The Dog-Salmon, or Chum.

Of these the most valuable variety is the Sockeye. Its flesh is red and it is rich in oil. As it was practically the only variety canned in Canada for some years, many people have gained the impression that unless canned salmon is red in colour, it is not really salmon. The other four varieties. which are not so highly coloured, are all excellent in quality and in flavour. As their genuine excellence will become better known, the demand for them will be sure to rapidly expand.

The Spring Salmon, the largest variety, is generally red in colour and of excellent flavour. The Coho is reddish in colour; but is paler than either of the others. It is also of excellent flavour. The Humpback, or Pink Salmon, is still paler in colour and the flesh is somewhat softer. The Dog-Salmon, or Chum, is quite pale in colour and is soft when canned. Its flavour is not as good as that of the others.

As has been previously pointed out, the cheapest food is that which supplies digestible nutriment at the lowest cost. Keeping this in view, canned salmon is a very cheap food. The same quantity of nutriment as is contained in a can of salmon, if purchased in the way of eggs, sirloin steak or mutton, at the prices usually obtaining for each of these articles, would cost from twice to about two and one-quarter times as much.

Another important consideration is that while meats or fresh fish spoil quickly at home, canned fish will keep indefinitely if the cans are left unopened.

OntheAtlanticcoastlobstersandsardines are largely canned, and to a considerable extent finnan haddies and other fish, as well as clams. While canned lobster is a choice and wholesome food, it is now so high in price as to come within the category of luxuries.

Canned sardines,—or as they really are, young herring,—are cheap and very palatable. These fish are caught in enormous quantities in the Bay of Fundy and Passamaquoddy Bay. While the Canadian demand for them is growing rapidly, their excellence in quality and taste merit for them much more general use. Sardines, like all other canned fish and shell-fish, are packed under Government inspection.

THE VALUE OF CANADA'S FISHERIES

The total value of all kinds of fish and fish products taken by Canadian fishermen is now nearly \$35,000,000.00 annually. Of this amount over \$30,000,000.00 is contributed by the sea fisheries. Over 90,000 persons engage in the industry, almost 66,000 of whom are actual fishermen.

CLASSES OF FISH

Fish may be divided into two classes, viz. oily and non-oily. Of the two, oily fish are the more nutritious; they comprise such kinds as salmon, trout, mackerel, herring, and eels, and have the oil mingled through the flesh. Haddock, cod, hake, pollock and halibut, etc., are non-oily fish; that is, the oil is contained in the liver and is removed when the fish is dressed for cooking. They are thus more suitable for invalids, and people of weak digestion, than the oily kinds.

In preparing fish for cooking it should not be allowed to stand in water for a long time. It spoils the flavour, and the food substances are likely to be dissolved.

HINTS ON FRYING FISH

There are three ways of preparing fish for frying, viz. firstly, dipping it in milk and flour; secondly, coating it with prepared batter; and thirdly, egging and crumbing. The last is considered the nicest, but is also the most expensive. re, laous nd an eir for es, sh, on.

nd erly. is ver y, en.

es, ro, ey it, he ek, are ed sh us ole

ld ng od

sh lk end he The pan used for frying should contain sufficient fat to thoroughly cover the fish. Dripping, lard, or oil can be used for frying purposes.

The fat must be quite hot—in fact, be smoking—before the fish is put in, so as to harden the outside, thus preventing the fat from entering into the fish, which would spoil the flavour and make it indigestible.

Only a small quantity of fish should be fried at a time, and the fat should be allowed to get thoroughly hot before the next lot is put in.

As soon as the fish is brown on both sides, drain it on paper or a cloth, so as to absorb all the fat. It should then be dished up on a folded paper and placed on a hot dish.

When the frying is ended, allow the fat to cool a little, strain it to remove any loose crumbs or bits of batter, and the fat will then be quite fit for future use.

HINTS ON BOILING FISH

Clean and wash in plenty of cold water the fish intended for boiling. Add a little salt to the water; this will help to clean it, and keep the fish firm.

Cod, haddock, conger eel, mackerel, hake, etc., are best suited for boiling.

The fins should be cut off and the eyes taken out, if a small fish such as haddock or mackerel.

> Put the fish into warm water; add sufficient salt and vinegar to taste. Vinegar helps to keep the fish firm and white.

Allow about ten minutes for each pound of fish, and fifteen minutes over, if large. A moderate-sized fish usually takes from fifteen to twenty minutes to cook. Fish must not be allowed to boil fast; the slower it boils the better. When cooked, it should have a creamy appearance, and come easily from the bones. When done, lift it out carefully, let it drain, and place it on a hot dish. Serve with melted butter, parsley, caper, eggs, or anchovy sauce. Boiled fish, when once cooked, should be served promptly.

The water in which fish is boiled should not be thrown away, for it can be used as stock for soups and fish sauces and stews.

Canadian fishermen annually bring to land large quantities of the two classes previously mentioned—Haddock and Mackerel.

FURTHER HINTS

In buying fish see that the eyes are bright and prominent and the flesh firm, not flabby.

Plain boiled or mashed potatoes should always be served with fish. Squash and green peas also go well with it.

As the remains of boiled fish can be warmed up with a little butter, pepper, salt and water, making an excellent stew, they should always be saved.

Canned fish should never be allowed to remain long in the can after opening. It should be used at once.

While cold-storage facilities enable fresh fish, in prime condition, to be available during all months of the year, it should not be forgotten that most varieties are caught more plentifully at certain seasons of the year, and should then be available most cheaply.

Atlantic salmon are caught mainly in June, July, and August. Pacific salmon of different varieties are caught nearly all the year round.

Cod are mainly caught from April to November; but are most plentiful from June to September, both months inclusive.

Haddock are caught most plentifully from April to January; but most plentifully from June to August and from November to January.

Herring are caught on the Atlantic coast from April to November. They are in best condition from July to October. On the Pacific coast they are most plentiful from November to February. ed,

led be nd

to ses nd

re

nd

be er, w,

ed g.

le be

r, st t

n n

0

n

. y

....

C

7

Mackerel are caught from May to November. They are most plentiful in May, June, and in September and October.

Halibut are caught all the year round. They are most plentiful from May to November.

Smelts are caught from October to February. They are most plentiful in December, January, and February.

Oysters are taken in October and November; but as oyster culture is now being undertaken on a large scale they will soon be available during several months in the year.

Little-Neck or Hard-Shell Clams are taken in May, June, and September. Long-Neck or Soft-Shell Clams are taken all months in the year.

Sea Mussels are available during the whole open-water season.

TERMS USED IN COOKERY*

A la. A la mode de, after the style or fashion of.

Anglaise (à l'). English style. Something plain roasted or plain boiled.

Aspic. Savory jelly. Au Gratin. Covered with sauce, bread-crumbs, etc., and browned in the oven or under a salamander.

Béarnaise. A word much used in cookery for a rich white herb sauce.

Béchamel. French white sauce. Recognized as one of the four foundation sauces. The name of this sauce is supposed to come from the Marquis de Béchamel.

Bisque. Name given to certain soups usually made with shellfish.

Blanc-Mange. A white sweet food. A sweet cream set in a mould.

Bouchées. Small puff-paste patties (petit pâtés), small enough to be a traditional mouthful offly.

Bouillon. A plain, clear soup. Unclarified beef broth.

Braisé or Braising. A slow cooking process. Meat cooked in a closely covered

stew-pan (braising pan or braisière) to prevent evaporation, so that the meat thus cooked retains not only its own juices, but also those of the articles added for flavoring.

Caramel. Burnt sugar. A substance made by boiling sugar to a dark brown.

Charlotte. Name of a hot or cold sweet dish.

Compôte. Usually applied to a delicately prepared dish of stewed fruit, or fruits and jelly.

Consommé. Clear, strong gravy soup. The clarified liquor in which meat or poultry has been boiled.

Croquettes and Rissoles. Names of small, light entrées (prepared with minced meat, etc.).

Croustades. Shapes of bread fried, or baked paste crusts, used for serving game, minces, or meats in or upon.

Croûtons. This slices of bread cut into shapes and fried, used for garnishing dishes and in soups.

Dessert. The remains of a meal. Now indicating fruits and sweetmeats served after dinner.

Éclair. A French pastry filled with cream.

Emincé. Finely sliced or shred.

Entrée. A course of dishes, or corner dish for the first course.

Escalope. Thin, round steaks of veal, called "collops."

Espagnole. A rich brown sauce; the foundation of nearly all brown sauces.

Filet. The under cut of a loin of beef, mutton, veal, pork, and game.

Foie Gras. Fat goose liver.

Forcemeat. Meat for stuffing.

Fricassée. A white stew of chicken or veal.

Fritter, Beignets. Anything dipped in batter, crumbed, or egged, and fried.

Gâteau. A round, flat cake, generally decorated.

Glacé. Frozen, iced.

Gumbo. The American term for okra soup or other preparations from okra. to leat ces, for

nce

old

elior

eat

of

ed, ing

cuting

eal.

ith

ner

eal,

the

of

or bed

ra

Hors-d'oeuvre. Appetizers. Dainty relishes, served cold before the soup.

Liaison. The mixture of yolk of eggs, cream, etc., used for thickening or binding white soups and sauces.

Macédoine. A mixture of various kinds of vegetables or fruits, cut in evenshaped disks.

Maître d'Hôtel (à la). Hotel steward's fashion. Also the name of a flavoring butter, mixed with chopped parsley and seasoned with lemon-juice, pepper, and salt.

Mayonnaise. A cold salad sauce, or dressing.

Menu. The bill of fare. Literally the word means minute detail of courses.

Meringue. Light pastry, made of white of eggs and sugar, filled with cream or ice.

Nougat. Almond rock candy.

Paprika. Hungarian red pepper; less pungent than the Spanish pepper.

Pâté. A pie; pastry; a savory meat pastry, or a raised pie.

Potage, Soup. Broth or liquor; the first course of a dinner.

Potpourri. A stew of various kinds of meats and spices.

Purée. A smooth pulp; mashed vegetables; thick soups.

Ragoût. A rich stew of meat, highly seasoned.

Relevé. A course of a dinner, consisting of large joints of meat, game, etc.

Rémoulade. A cold sauce, flavored with savory herbs and mustard, used as salad dressing, etc.

Rôti. The course of a meal which is served before the entremets.

Roux. A preparation of butter and flour, used for thickening soups and sauces.

Salmi or Salmis. A compôte of game set to finish cooking when half roasted.

Sauter (ée). To toss over the fire, in a satté or frying-pan, in little butter or fat; anything that requires a sharp fire and quick cooking. Sorbet. An iced Turkish drink; also a partly set water ice.

F

F

(

5

8

Soufflé. Literally "puffed up." A very light baked or steamed pudding, an omelet.

Soufflé Glacé. A very light, sweet cream mixture, iced and served in cases.

Tartare. A cold sauce, made of yolks of eggs, oil, mustard, capers, gherkins, etc., served with fried fish or cold meats.

Timbale. A kind of crusted hash baked in a mould.

Tutti-Frutti. A mixture of various kinds of fruits or cooked vegetables.

Vol-au-vent. A light, round puffpaste crust, filled with delicately flavored ragoûts of chicken, sweetbread, etc.

*Taken from "Recipes for Sea Foods," published by New England Fish Exchange. lso

A an eet

lks

sh

ff-

s," ze.

24. "

20 - -

RECIPES FOR COOKING FISH AND INFORMATION

REGARDING DIFFERENT KINDS OF FISH

COD, HAKE AND POLLOCK

. Cod and the other fish named in this class are of the same family, and provide some of our best fish foods, either fresh or salted.

The quantity of cod taken by Canadian fishermen in an average year amounts to over 100,000 tons.

The bulk of this great catch is salted and dried, while about 7,000 tons are consumed fresh.


About 13,000 tons of hake are taken annually, most of which is dried, while of pollock 12,000 tons is an average annual catch. This also is chiefly dried.

Many more of these fine nourishing fishes could be consumed fresh in this country, with beneficial results to both the producer and consumer.

The most popular ways of cooking fresh cod, hake, and pollock are boiling, baking, and frying.

Boiled Cod.—Put the fish into a large pan with enough tepid water to cover. Add salt and enough vinegar to flavour the water, boil gently till the fin or tail bone will come out if lightly pulled. When fish is boiled too fast the skin will break. A medium-sized piece of fish usually takes from fifteen to twenty minutes to cook. When done lift the fish carefully out of the water, drain it, and dish up. Serve with melted butter, anchovy or parsley sauce.

Broiled Cod.—Procure two or three slices of cod, about three-quarters of an inch thick, wipe the fish, and season with salt and pepper; broil the slices over or in front of a good fire, for about fifteen minutes, with a little butter spread on



each slice. Use a gridiron, or else cook the fish on a hot dish; garnish with parsley and slices of lemon and serve quickly.

Baked Cod Steak with Bacon.— Procure a slice of cod weighing from onehalf to three-quarters of a pound. Wipe it, and place on a buttered baking-tin. Prepare a mixture of bread-crumbs, savoury herbs, and parsley, and bind it with a little beaten egg. Place this upon the fish, and season. On top put one or two thin slices of bacon, and bake for about twenty minutes in a moderate oven. Dish up, pour around some anchovy sauce, and serve.

Cod Steak with Macaroni.—Two slices of cod, one ounce bread-crumbs, one teaspoonful of chopped parsley and mixed herbs, a little egg, two ounces boiled macaroni, one ounce butter, onehalf ounce flour, one-half pint fish stock or milk, one-half tablespoonful anchovy essence, and a little grated cheese.

Wipe the fish, and place on a buttered baking-tin. Prepare a stuffing of the bread-crumbs, savoury herbs, and parsley, and bind it with a little beaten egg. Place this upon the fish. On the top put the cooked macaroni, besprinkle with grated cheese, and bake for about twenty minutes in a moderate oven. Prepare the anchovy sauce. Dish up the fish when cooked, pour over the sauce, and serve.

Curried Cod.—Two slices large cod, or remains of any codfish, three ounces butter, one onion sliced, a teacup of white stock, thickening of butter and flour, one tablespoonful of curry powder, one-quarter pint of cream, salt and cayenne to taste. Flake the fish and fry to a nice brown, color with the butter and onions; put this in a stewpan, add the stock and thickening, simmer for ten minutes. Stir the curry powder into the cream; put it with the seasoning into the other ingredients; give one boil and serve. Time, three-quarters of an hour. Sufficient for four persons. Shredded Cod baked with Cream

Sauce.-Boil four or five pounds of fresh cod. When cooked, drain and shred in fine pieces and set away to cool. Make the following sauce for a five-pound piece of fish: Boil one quart of milk with one onion and a little finely chopped parsley. Set it aside. Mix one cup of butter with enough flour to absorb it. Add this to the milk and boil until it is the consistency of custard. Season with a dash of cayenne and salt to taste. Put a layer of shredded fish in a baking dish, cover with a layer of sauce, then a layer of fish and so on until the dish is filled. Have the last layer of cream. Cover with fine bread-crumbs. Sprinkle with pieces of butter and bake in the oven until the top is a nice brown. Small boiled potato balls covered with cream sauce should be served with this.

Codfish Balls.—Boil one cup codfish with four good-sized potatoes; when done mash potatoes and fish together, add good-sized piece of butter, a little pepper and one egg beaten; roll in a little flour to form balls and place in frying-pan; fry brown on one side in butter, turn and brown the other side.

Hake Steak With Fried Onions.— Proceed as directed for cod steak, using a thick slice of hake in place of cod. Skin and slice thinly one large onion, or two small ones; fry this, in one ounce of butter or dripping, to a golden brown. When the fish is cooked, dish it up, and surround with the fried onions, then serve.

HALIBUT

Of this excellent food fish over 12,000 tons are brought to land annually in Canada; almost five-sixths of the catch is secured in the waters of the Pacific, and largely finds its way to table in eastern Canada.

This fish may be cooked in the same way as directed for cod, haddock, etc.

Broiled Halibut.—Season the slices with salt and pepper and fry them in t


f

melted butter for half an hour, having them well covered on both sides, roll in flour and broil for ten minutes over a clear fire. Serve on a hot dish, garnishing with parsley and slices of lemon. The slices of halibut should be about an inch thick, and for every pound there should be three tablespoonfuls of butter.

Baked Halibut.-Arrange six thin slices of fat salt pork (about two and onehalf inches square) in a baking pan. Wipe a two-pound (or as much as you happen to have) piece of halibut with a damp cloth and place it in the pan. Mask the fish with three tablespoonfuls of butter creamed and mixed with three tablespoonfuls of flour; then cover the top with three-quarters of a cupful of buttered cracker crumbs and arrange five thin strips of fat salt pork over the crumbs. Cover with buttered paper and bake fifty minutes in a moderate oven, removing the paper during the last fifteen minutes to brown the crumbs and pork. Garnish with thin slices of lemon (cut in fancy shapes if desired) then sprinkle with finely chopped parsley. Serve with the following sauce: Melt three tablespoonfuls of butter, add three tablespoonfuls of flour; stir until well blended, then pour on gradually, while stirring constantly, one and one-half cups of hot water. Bring to the boiling point; add three tablespoonfuls of butter and season with one-half teaspoonful of salt and one-eighth teaspoonful of pepper.

Halibut Cutlets.—Cut your halibut steaks an inch thick, wipe them with a dry cloth, and season with salt and cayenne pepper. Have ready a pan of yolk of eggs well beaten and a dish of grated breadcrumbs. Put some fresh lard or beef drippings in a frying-pan and hold it over the fire till it boils. Dip your cutlets in the egg, and then in the bread-crumbs. Fry a light brown; serve up hot. Salmon or any large fish may be fried in the same manner.

Fried Fillets of Halibut .-- Remove



the skin and bones from a slice of halibut weighing one and one-quarter pounds. Cut each of the four pieces thus made, in halves lengthwise, making eight fillets. Sprinkle with salt, pepper, and lemon juice. Roll and fasten with small wooden skewers. Dip in crumbs, egg, and crumbs, and fry in deep fat.

Halibut Rabbit.—Melt one teaspoonful butter, add a few drops of onion juice and one tablespoonful corn-starch mixed with one-half teaspoonful salt and onequarter teaspoonful paprika, then pour on gradually one cup milk, add three-quarters cup of soft cheese, cut fine, and one cup of cold, flaked, cooked halibut. When cheese is melted add one egg slightly beaten and one tablespoonful lemon juice. Serve on crackers.

Scalloped Halibut.—Shred one cupful of cold boiled halibut; pour in the food pan one and one-half cups milk and let come to a boil; add butter size of an egg, salt and pepper, then the crumbs of four crackers, add lastly the halibut; let it cook five minutes, then add two hard-boiled eggs chopped fine, and serve on a hot platter with bits of buttered toast.

HADDOCK

This favorite fish is taken in large quantities on the Atlantic coast. No less than 26,000 tons are landed annually by Canadian fishermen; while the greater proportion of the catch is consumed fresh a very large part is smoked and presented to the consumer in the form of the toothsome "Finnan Haddie."

Baked Stuffed Haddock.—Wash, scale, and wipe a large fresh haddock, and remove the eyes. Prepare a stuffing with one ounce chopped suet, two ounces of bread-crumbs, one teaspoonful herbs and parsley, and season with salt and pepper. Mix the stuffing with half an egg. Stuff the body of the fish with this, and sew up the opening. Pass a trussing needle, threaded with string, through the tail of the fish, centre of body and the eyes, draw the fish up into the shape of the letter S, brush over with beaten egg, and sprinkle over some bread-crumbs and a few pieces of dripping. Bake in a brisk oven for about half an hour or longer, basting frequently. Dish up and serve with brown sauce or melted butter or a little gravy.

Baked Haddock.—Clean a four-pound haddock. Sprinkle with salt inside and stuff and sew. Cut gashes on each side of backbone and insert narrow strips of salt pork. Place on a greased fish sheet or something to raise it from the bottom. Sprinkle with salt and pepper, dredge with flour, and place around fish small pieces of salt pork. Bake one hour in a hot oven, basting often. Serve with drawn butter sauce or egg sauce.

Smoked or Finnan Haddock.—The following methods for cooking smoked haddock are especially recommended:—

1. Put a smoked haddock into a flat saucepan or frying-pan with a pint of milk, or half milk and half water; sprinkle over a grate of nutmeg, and cover the fish with a plate. Cook in front of a fire or in the oven for about 20 minutes; then take up the haddock, place it on a hot dish and serve.

2. Cook one or two haddocks in a Yorkshire pudding tin, with a little water, in the oven for about thirty to thirty-five minutes, according to the size of the fish. When done, take up, drain, and place on a hot dish. Put a few small pieces of fresh butter over the top and serve.

3. Cook the fish as directed in one of the foregoing ways; remove the bones carefully, and place it on a hot dish; Spread over with fresh butter, and put a few nicely poached and trimmed eggs on top, and serve.

FLOUNDER

This is a fish that is not so generally

us co til

ou br

or

cu in we on

tw

gr fin po wi

vii ha br a th

a sei lif

fo

ar th fo wl to

m

ha tw vi ar

ar

used as it should be. When properly cooked it provides a light and easily digestible food.

The flounder is plentiful on all parts of our coast, but not more than 500 tons are brought to land in the course of a year.

This fish may be fried in the usual way or baked as follows:—

Baked Flounder.—Fillet a flounder, cut the bones into small pieces, and put in a sauce pan with sufficient water to well cover them. Add a little salt, half an onion, one clove, and cook for fifteen or twenty minutes. (This will make fish stock.)

Place the fillets neatly on a wellgreased dish or tin, sprinkle over some finely chopped parsley, and a pinch of powdered sweet herbs (if handy), season with salt and pepper, add a dash of vinegar and just enough fish stock to half cover the fish. Sprinkle over with bread-crumbs to well cover the fish, place a tiny piece of lard or butter here and there, and bake in a hot oven for about a quarter of an hour. If a dish is used, send it to table in the same dish; otherwise, lift the fish carefully out on to a hot dish.

The remainder of the stock can be used for sauce or other purposes.

SKATE OR RAYS

These fish are extremely plentiful around our shores, but for some reason they are scarcely used as food in any form. It is a favourite dish with those who know its fine flavour, and the twenty tons annually taken to land should be many times increased.

Skate may be cooked as follows:-

Boiled Skate.—Take one and onehalf pound of fish, one bay leaf, one or two slices of onion, one dessert-spoonful vinegar, one dessert-spoonful salt, and one and one-half ounce butter.

Procure the fish skinned; cut into strips, and twist into rings. Skinning fish is rather a tedious operation; it is therefore advisable to get it skinned and dressed from the fishdealer. Put the fish into a stew-pan or fish-kettle, with enough salted water to well cover it; add a bay leaf, the onion slices, and the vinegar. Bring it to the boil, remove the scum, and cook till tender. Take up the fish, drain well, and put it on a hot dish. Melt the butter in a frying pan, allow it to get brown, then pour it quickly over the fish; sprinkle over a little chopped parsley, and serve.

Also fry in ordinary way.

HERRING

This never-failing part of our sources of fish supply yields over 100,000 tons annually.

It is to be regretted that only a very small proportion of the great annual catch of this wholesome fish is used as food in this country. Not more than about 4,000 tons are consumed fresh.

Baked Herring.—Six fresh herring, one-third teacupful vinegar, one-half teaspoonful salt, one bay leaf, one-half teaspoonful pepper, one-half teacupful water.

Fresh herring should not be washed, unless in exceptional circumstances. They should be emptied, the heads taken off, the scales scraped off, and then the herring well wiped. With a sharp knife split the herring up the back and lay it open; cut it in half; lift the bone out, beginning at the head; now roll each half up into a nice firm roll, beginning at the head. From six herring you will have twelve of these rolls. Stand them in a small pudding dish with the back uppermost-they will quite fill the dish. Now pour in half a teacupful of water and one-third of a teacupful of vinegar, mixed, a bay leaf slipped in at the side, and the pepper and salt.

Cover the dish with a plate, and cook at the side of the fire or in the oven, for half an hour. The herring may be served in the dish in which they are cooked. They are good either hot or cold.

38

ab

off

wi

ov

pla

pa fry

Fr

in

be

or

D

to th

a

m

in

tł

0

b

CI

C

st

0

b

b

t

fl

r

t

t

b

d

S

S

8

5

Fried Fresh Herring.—Prepare as above, namely, empty the herring, take off the heads, scrape the scales off and wipe them quite clean; then split them open from the back and lay them flat. Dust over them a little pepper and salt.

Have a clean frying-pan, quite hot; place the herring in it, the skin next the pan, and fry them for five minutes; then fry the other side about the same time. Fry the skin side first. Good herring need no dripping, as they contain sufficient oil in themselves to fry in.


Kippered Herring.—Place the herring between a greased gridiron, and cook before or over a bright fire for about ten minutes. Dish up, spread a little butter over the top, and serve. Another way is to fry the fish over the fire in a frying-pan with a little butter or dripping, but the former method is preferred by most.

Canned Herring in Tomato Sauce. —This will be found a particularly appetising and piquant dish, and quite ready for the table.

MACKEREL

In an average year there are 8,000 tons of mackerel caught and landed in Canada by our fishermen. Many of these fish are cured in salt, but the greater part of the catch is sent to the consumer in a fresh state.

Salt Mackerel.—Keep mackerel and other pickled fish under the salt and pickle by putting a weight on them. They must be soaked in plenty of water for ten or twelve hours before cooking, having the flesh side of the fish down and, if possible, raised from the bottom of the vessel so that the water can circulate freely and draw out the salt. It is well to leave the vessel beneath the faucet and allow the water to drip continuously, thus providing a constant supply of fresh water. One trial will show you just how long to soak them. By some it is considered better to leave a little salt in them.




Mackerel à la Creme.—Soak the salted fish forty¹eight hours. Place in a shallow pan, barely cover with milk; place on the top of the stove and let it boil about fifteen minutes. Carefully remove the fish to the platter, skin side down; sprinkle with pepper and pour the milk over it; garnish with parsley and slices of lemon. Prepared thus, the fish contains the least amount of salt.

Boiled Mackerel.—Freshen the fish and place in cold water. Boil gently thirty minutes and serve with drawn butter, made as follows:—One-quarter cup butter; two tablespoonfuls flour; one pint boiling water; little salt and pepper. Mix in the order given. Melt half the butter, add flour and stir until smooth. Pour on the boiling water gradually, stirring all the time until the sauce is thick and smooth. Then add the seasoning and rest of the butter, and stir until well blended.

Fresh Mackerel.—Take four to six fresh mackerel, twelve pepper-corns, one blade mace, one gill vinegar, one-half gill water, one-quarter teaspoonful salt. Wash and clean the mackerel, cut off the heads and fins, remove the backbones carefully. Roll up the fish, place them in a pie-dish. Mix all the ingredients together, and pour over the fish. Cover the dish closely with paper, and bake in a cool oven about thirty minutes. Serve cold, and garnish with parsley.

Fresh Mackerel Boiled.—If not cleaned, open them at the gills, take out the insides, wash clean, and pin in a fishcloth. (Do not use the cloth that you use to boil 'mackerel for any other fish.) Drop into boiling water, and boil fifteen minutes. Serve with drawn butter.

Broiled Mackerel.—Split down the back and clean. Be careful to scrape all the thin black skin from the inside. Wipe dry and lay on the gridiron; broil on one side a nice brown, then turn and brown the other side; it will not take so long to brown the side on which the skin is. (All



fish should have the side on which the skin is turned to the fire last, as the skin burns easily and coals are not so hot after you have used them ten minutes.) Season with butter, pepper and salt.

Fried Mackerel.—Fry brown six goodsized slices of pork. Prepare your mackerel as for broiling. Take out your pork, sprinkle a little salt over the mackerel, then fry a nice brown. Serve the fried pork with it.

Baked Mackerel.—Split fish, clean and remove head and tail. Put in buttered dripping pan and sprinkle with salt and pepper and dot over with butter (allowing one tablespoonful to a medium sized fish), and pour over two-thirds cup milk. Bake twenty-five minutes in hot oven.


Mackerel will not keep fresh as long as other fish; it is therefore necessary that is should be consumed whilst perfectly fresh.

SALMON

There are about 60,000 tons of salmon taken on the Atlantic and Pacific coasts in an average year. The bulk of this catch reaches the consumer prepared for use in the familiar can, but no less than over 5,000 tons are consumed annually in a fresh condition.

Boiled Salmon.—A piece weighing six pounds should be rubbed with salt, tied carefully in a cloth, and boiled slowly for three-quarters of an hour. It should be eaten with egg or caper sauce. If any remain after dinner it may be placed in a deep dish, a little salt sprinkled over, and a teacupful of boiling vinegar poured over it. Cover it closely and it will make a nice breakfast dish.

Salmon, Boiled Plain.—Have ready a fish kettle with enough boiling soft water to cover the fish; wash off the water from the fish and let it come rather slowly to the boil again. Simmer very gently till done, allowing about fifteen minutes to each



pound. Throw in one tablespoonful salt just before it is done. Serve with plain drawn butter sauce.

Salmon Croquettes.—One can salmon, one-half cup of milk, one tablespoonful of flour, one egg; come to a boil until thick; a little lemon juice; roll in crumbs and fry in hot lard.


Salmon and Rice.—Form freshly boiled rice into flat cakes, brown slightly in butter on both sides and place on a warmed platter. Warm a can of salmon and dip over the rice. Over this pour a white sauce into which has been stirred the whites of two hard-boiled eggs cut in dice. Garnish with the yolks cut into slices.

Salmon Salad.—Flake 1 can of salmon fine, 1 cup of cabbage cut fine, 1 cup of celery cut fine, sprinkle a pinch of salt, dash of paprika; mix lightly and chill them. Mix with mayonnaise dressing. Serve on lettuce leaves.

Salmon Salad.—One large can of red salmon, 1 cup chopped celery, 1 cup chopped English walnuts, 4 or 5 sweet pickles (gherkins). Mix well with cream mayonnaise.

Salmon Cream Salad.—Beat 4 egg yolks; add slowly while stirring onequarter cup of olive oil, 4 tablespoonfuls of vinegar, and 1 tablespoonful of lemon juice: cook in a double boiler until it thickens; when cool add one-quarter cupful of olive oil, 1 tablespoonful of pulverized sugar, 2 level teaspoonfuls of salt, 3 tablespoonfuls of finely minced pimentoes, and 1 cupful of double cream; mix well with 1 can of salmon (drained, and with skin and bones removed), garnish with finely chopped whites of hard-boiled eggs, and the hard-boiled volks forced through a potato ricer; heap in a salad bowl and encircle with slices of hard-boiled eggs and sprays of watercress or parsley.

Salmon Salad Sandwiches.— One pound can of salmon, 1 tablespoonful



of any preferred salad dressing, 2 tablespoonfuls of finely chopped cucumber pickles (sour), 1 teaspoonful of grated onion or onion juice, one-half teaspoonful mixed salt and pepper. Mix thoroughly and spread between thin slices of bread.

Salmon and Pea Salad.-Prepare 1 quart of aspic jelly (made with gelatine after the regulation recipe), half fill a mold with it, and allow to set; arrange in it 1 can of minced salmon (drained and with skin and bones removed), pour over it a little more of the liquid jelly which has been kept in a warm place, add a few slices of hard-boiled eggs; let set again until it stiffens, then pour over all the remainder of the quart of liquid jelly. Set in a cold place; when ready to serve, turn out and decorate with cold boiled peas (or canned peas which have been washed in cold water and drained). Serve with mayonnaise dressing.

Salmon à la Deutsch.—Remove the skin and bone from 1 can of salmon; cut into half-inch cubes enough cold potatoes to make 1 cupful; chop fine onehalf cupful of hard-boiled eggs and add to the salmon and potatoes; marinate with a French dressing; when ready to serve, moisten with any good boiled salad dressing, and garnish with chopped pimentoes, slices of hard-boiled eggs, and sprays of parsley.

STEAMED DISHES

Salmon en Casserole.—Cook one cup of rice; when cold line baking dish. Take one can of salmon and flake, beat two eggs, one-third cup of milk, one tablespoonful of butter, pinch of salt, dash of paprika. Stir into the salmon lightly, cover lightly with rice. Steam one hour, serve with white sauce.

Salmon in Mold.—One can of salmon; three eggs beaten light; one-half cup of fine bread-crumbs; salt, cayenne, parsley; four tablespoonfuls melted butter; remove oil, bones, and skin from the fish; mince fish fine; rub in butter until smooth; add crumbs to the beaten eggs; season fish; add eggs and crumbs; put in a buttered mold and steam one hour; serve with sauce.

ł

8

0

f

t

a

a

i

C

n

n

aP

ir

W

m bi sl

W

a

fr

Se

m

cr

OI

h

10

sk

in

wi

pa

th

m

sli

sea

an

wł

the

ca

ste

sm

Salmon Supreme.-Drain liquor from one can of salmon; remove bones and skin; chop fine; rub into it until smooth four tablespoonfuls of melted butter; season with salt, pepper, one tablespoonful minced parsley, and three tablespoonfuls chopped celery; beat four eggs well, and add onehalf cup rolled cracker crumbs; mix all well together; pack into buttered mold; steam one hour. When done turn out on a heated platter, surround with peas (seasoned and drained), and serve with following sauce: Melt 1 tablespoonful butter; rub into it one tablespoonful of corn starch; add slowly one cup hot milk, the salmon liquor, salt, pepper, and tomato catsup to suit taste; stir until smooth and thoroughly cooked; serve in separate dish.

BAKED DISHES

Timbales of Salmon.-One can of salmon; four hard-boiled eggs; three eggs; salt; pepper; lemon juice; white sauce; parsley; flake canned salmon into bits, removing all bones and skin; rub the yolks of four hard-boiled eggs to a paste, and stir them into the minced fish; mince the white of the eggs as fine as possible, and stir them into the salmon mixture; season with salt, white pepper, and lemon juice, with a dash of cayenne; beat the mixture into the well-beaten yolks of three eggs; add the whites of eggs beaten stiff; pour into buttered nappies or timbale cases; set these in pan of boiling water and bake about twenty-five minutes; turn out on hot platter; pour about the timbales a white sauce, into which chopped parsley has been stirred.

Salmon Loaf.—One small can of salmon; one cup of cracker crumbs; one egg; two tablespoonfuls of sweet milk; small amounts of nutmeg, paprika, salt; remove bones from salmon, break into small pieces, add well-beaten egg, seasoning, and cracker crumbs; bake in a well-buttered dish for fifteen minutes; serve hot for lunch. (For Dressing, see "Fish Sauces.")

Salmon Loaf with Rice.—One can of salmon; two cups hot boiled rice (one cup before being cooked); two eggs beaten; two tablespoonfuls melted butter; juice of half a small lemon; salt and pepper to taste; add liquor from salmon can and mix ingredients lightly with a fork; bake in a covered pan set in water one hour in a moderate oven; serve with tomato sauce made by straining and slightly thickening a cup of canned tomatoes well seasoned. Peas, either fresh or canned, may be used instead of the rice, in which case serve with a cream sauce.

Baked Salmon Loaf.—One can salmon, one pint of mashed potatoes, one cup browned cracker crumbs, two cups of parsley sauce. Grease a good-sized mold with butter, sprinkle with cracker crumbs, and line with mashed potatoes. Drain oil from salmon and remove skin and bones. Season with pepper and salt and pack in mold. Cover with potatoes and then cracker crumbs, put a few pieces of butter on top, and bake one-half hour in fairly hot oven. Turn out and pour parsley sauce over.

Baked Canned Salmon.—Take off skin from a fine canned salmon steak. Lay in a small granite baking pan and sprinkle with a little pepper and salt and minced parsley. Over the salmon place an inchthick layer of well-seasoned and beaten mashed potato, shaping to conform to a slice of fish. On top put buttered and seasoned fine bread-crumbs. Bake half an hour in a hot oven, basting once in a while with a little butter and cream that the salmon may not dry out. Place carefully on a platter and pour around the steak a cream gravy.

Salmon Cakes (German).-To one small can of salmon add one pint of mashed potatoes, prepared as for table use; add one beaten egg_n 1 tablespoonful of melted butter, salt, and pepper to taste (if too dry add a little milk); make into flake cakes; place in buttered pan. Brown in hot oven.

t

r

8

S

r

a

0

10

S

iı

h

g

h

p

W

Se

tł

SE

31

tł

01

ja

fo

01

W

do of

or

de

on

sp

co

wi de

Salmon Patties.—Line individual patty pans with a rich paste; put alternate layers of salmon forcemeat and mashed potatoes into them until the pans are filled, having the mashed potatoes on top; bake one-half hour and serve hot. Prepare the forcemeat for the above as follows: Take one can of salmon, one cupful of fine breadcrumbs, the beaten yolks of two eggs, one tablespoonful of butter, one teaspoonful of salt, one tablespoonful of chopped parsley, one tablespoonful of grated onion, and one cupful of milk; cook together for five minutes, stirring carefully.

Baked Salmon in Pepper Cases. One can of salmon, eight green peppers, crackers, butter, etc. Remove skin and bones from one can of salmon, season with salt and pepper and onion juice. Mix with an equal quantity of cracker crumbs moistened with butter, or left-over stuffing can be used instead. The mixture should be quite moist; if not, add a little milk. Cut lengthwise eight sweet green peppers, remove seeds, parboil five minutes and fill with fish. Put in baking pan, surround pan with hot water, and cook until cases are soft but not broken.

Baked Creamed Salmon with Spaghetti.—One can of salmon, one-half pound of spaghetti broken fine, butter size of egg, one pint of milk, two eggs. Boil spaghetti in salted water until tender, drain in a colander, and pour cold water through it; grease baking dish and put layer of spaghetti, layer of salmon, bits of butter and pepper; continue until all is used. Beat eggs, add milk, and pour over and bake forty-five minutes. Serve with or without white sauce.

Deviled Salmon.—One can of salmon, two eggs flour, milk, butter, spices, potatoes. Mince one can of salmon after removing skin and bones, add the yolks of two hard-boiled eggs finely mashed, a little minced parsley, season with salt and pepper and one tablespoonful of lemon juice. Make a thick sauce of one tablespoonful of butter, one tablespoonful of flour, and twothirds cup of milk. Pour sauce over salmon, and mix. Butter baking dish, fill with mixture, and cover with meringue of mashed potatoes; dot with bits of butter and brown in oven.

Potted Salmon à la Hebrew. Scald and drain three cans of salmon; remove the skin and bones; rub together in a bowl one-half saltspoonfull of paprika, one-half teaspoonful of mace, and one level teaspoonful of salt; mix half of this spice mixture with the salmon and place it in an earthen baking dish. Wash free from salt one-half pound of butter; put half of it over the salmon, and one clove of garlic sliced thinly; cover and bake onehalf hour. Remove the salmon on to a platter; now put the remainder of the washed butter into the baking dish and set aside until the salmon is cold; then add the remainder of the spice mixture to the salmon, and another clove of garlic, peeled and mashed; rub the salmon until smooth, then pour the contents of the baking dish over it and mix well. Pack into small jars, and it will be ready for use in twentyfour hours. Covered with melted paraffin or suet, it will keep in a cool place for weeks.

Salmon Turnovers.—Make a light dough as for shortcake. Take one can of salmon and remove liquid and bones, one can of green peas. Roll out a disk of dough about six inches across. Fill with one tablespoonful of salmon, one tablespoonful of peas, a little salt and pepper, bits of butter. Moisten the edges with cold water, turn over, and press together with a fork. Bake in moderate oven until delicate brown. Salmon Soufflé, No. 1.—Separate one can of salmon into flakes; season with salt, paprika, and lemon juice. Cook one-half cup of soft stale bread-crumbs in one-half cup of milk ten minutes and add to salmon; then add the yolks of three eggs beaten until thick and lemon-colored, and cut and fold in the whites beaten stiff and dry. Turn into a buttered baking dish and bake until firm.

Salmon Soufflé, No. 2 .- Drain and remove the skin and bones from one can of salmon; dissolve two tablespoonfuls of cornstarch in three-fourths cup of cold milk; add one tablespoonful of butter to the milk; season with salt and pepper, and stir over fire until thick and smooth; add the volks of two eggs and one teaspoonful each of lemon and onion juice; now add one teaspoonful of chopped parsley, one-half cupful of bread-crumbs, and the beaten whites of two eggs; stir well together, add the salmon, mix thoroughly and put into a buttered baking dish; set the baking dish in pan of boiling water and place in hot oven to brown. Garnish with parsley.

Scalloped Salmon, No. 1.-One pound can of salmon, one-half cup of fine dry bread-crumbs; one tablespoonful butter; one heaping tablespoonful flour; one pint good rich milk; salt, pepper, and paprika. Melt butter in a saucepan and add flour and stir until melted and mixed but not browned. Remove from the fire and slowly add milk until smooth. Then return to fire to thicken like cream. Add a little salt, pepper, and paprika to suit taste. Remove salmon from the can, remove any bits of bone and skin, and separate the flakes of salmon with a fork. Now butter a pudding dish, add a layer of bread-crumbs, then a layer of salmon, and cover with the dressing. Lastly cover top with crumbs and bits of butter and place in the oven about 20 minutes to heat through thoroughly and brown on top. The size of the baking dish will regulate the number of layers of salmon, etc.

Scalloped Salmon, No. 2.—One can of salmon; remove all bone and bits of skin; mince fine. Roll one dozen crackers fine. Put in a buttered baking dish in alternate layers, adding bits of butter and a sprinkling of salt and pepper to taste. Have the top layer of crackers, and add sufficient milk to moisten the whole mass (about one pint). Bake thirty minutes and serve hot.

Scalloped Salmon, No. 3.-One can of salmon, one pint of milk, one egg, one heaping tablespoonful butter, two rounding tablespoonfuls flour. Put the milk on stove in double boiler, keeping out one-half cup. Mix butter and flour to a smooth paste, and add the egg well beaten, then the one-half cup of cold milk. Mix well and then stir into the milk, which should be scalding. Stir until smooth and thick like gravy. Season with salt and pepper and set aside to cool. Butter a baking dish and fill with alternate layers of flaked salmon and the cream dressing. The top layer should be of the dressing. Sprinkle with cracker crumbs and bake one-half hour in moderate oven.

Scalloped Salmon, No. 4.—One can of salmon, four tablespoonfuls of butter, two tablespoonfuls of flour, 1½ pints of milk, one teaspoonful salt. Mix cream, butter, and flour together, add the milk, and cook until thick. Butter, the baking dish, cover the bottom with fine cracker crumbs (or flaked hominy), add a layer of salmon picked apart and bones removed. Then add a layer of cracker crumbs (or hominy), alternating with salmon. Pour the hot dressing over it. Place in the oven and bake twenty minutes.

BOILED DISHES

¹ Salmon and Tongue en Casserole.— One can salmon, one veal tongue, butter, sherry wine or vinegar. Cook veal tongue in salted water until tender. Cut tongue into small pieces, place in casserole with one can of salmon freed from skin and bones, dot well with butter, add one-fourth cup boiling water. Pour over whole a wineglassful of sherry wine or two tablespoonfuls tarragon vinegar. Boil slowly about three-quarters of an hour and do not open until ready to serve.

Salmon in Potato Border.—While potatoes are boiling prepare the salmon as follows: To one can add two tablespoonfuls of butter, one teaspoonful of salt, a little paprika, two cups of milk, and one cup of fine bread-crumbs. Boil together in a saucepan and rub until smooth; keep in a warm place while you mash the potatoes and arrange them in a border on a platter. Heap the hot salmon in the centre; dot the potato border with butter. An extra touch may be added by pouring a cup of white sauce over the salmon and garnishing with slices of hard-boiled eggs.

Salmon a la Créole.—Cook in two heaping tablespoonfuls of butter one finely chopped green pepper, one minced onion, and one chopped tomato (or one-half cup of canned tomatoes); add one cup of milk; stir until the pepper and onion are soft; add one can of salmon, drained and minced; simmer; serve hot.

FOR CHAFING DISH

Barbecue of Salmon.-Marinate one can of salmon in one tablespoonful of pure olive oil, one tablespoonful of minced onion, one teaspoonful of cider vinegar, one teaspoonful of salt, and one tablespoonful of Worcestershire sauce. Into the upper part of the chafing dish put one-fourth teacupful of tomato catsup, one tablespoonful of butter, a few capers, and one-fourth cup of hot water; stir until hot and add the marinated salmon; stir well; add one-half can of peas (drained and washed); cover and let stand over the hot water pan until quite hot. Serve hot from the chafing dish, accompanied by sandwiches of thinly sliced brown bread.

Salmon à la Newberg.—Dissolve one dessertspoonful of cornstarch in one pint of cold milk; add one tablespoonful of butter, one beaten egg, and cook until thick; season with salt and paprika to taste; add one can of drained salmon, one teaspoonful of lemon juice, and three tablespoonfuls of double cream. Serve on toasted bread or crackers.

Salmon Hollandaise. — Melt two tablespoonfuls of butter in the upper pan, add one can salmon (drained), one can of peas (drained and washed in cold water); one level teaspoonful of salt, and a little paprika; add the juice of one lemon and stir until hot; serve on toasted crackers.

Creamed Salmon in Chafing Dish.— Three large tablespoonfuls of butter; melt; stir in a large tablespoonful of flour and one-half teaspoonful of dry mustard; one cup of milk; stir until a thick gravy; then stir into this one cup of flaked salmon; season well with salt, pepper, and paprika; one-fourth teaspoonful of Tabasco sauce, and, the last thing, pour into this one-half cup of catsup; serve on hot toast or on toasted crackers.

Salmon in Chafing Dish.—Put into the blazer two tablespoonfuls of butter, a finely minced onion, a sweet green pepper minced and seeded; and a cup of tomatoes; let it cook 2 or 3 minutes; then add onehalf cup of boiling water and one-half pint of canned salmon; salt to taste; serve as soon as fish is heated.

CREAMED SALMON

Creamed Salmon, No. 1.—One can of salmon; one quart sweet milk; three ounces butter; three eggs; two ounces flour; one ounce chopped onion; salt, pepper; melt together butter and flour, and when creamy add one quart hot milk; add onion, salt, and pepper; break in three raw eggs, and draw to back of stove till eggs set and will remain in chunks when stirred; add salmon after removing skin and bones; put back on fire and let boil up-once. Creamed Salmon, No. 2.—Make a good white sauce by rubbing a tablespoonful of flour into a tablespoonful of melted butter; when smooth add one cup of cold milk, and stir while it is cooking; add one can of salmon separated into small pieces; if the sauce seems too thick, add a little of the liquor from the fish; serve this on soft buttered toast or square soda crackers; this may be varied by adding one-half teaspoonful of curry powder to the sauce, rubbing it in with the flour and butter; serve for breakfast, dinner, or supper. It can be prepared in ten minutes.

56

Creamed Salmon, No. 3.—One can of salmon; one cup milk; two level tablespoonfuls flour; two level tablespoonfuls butter; one teaspoonful chopped parsley; melt butter; add flour, rubbing together over blaze until flour begins to cook; add milk, stirring constantly; boil till smooth; add parsley and salmon; keep on stove till salmon heats through; serve on squares of buttered toast or in pastry cups.

Curried Salmon.—Melt two tablespoon.'uls of butter in a saucepan, add onethird cup of flour, and one teaspoonful of curry powder; rub smooth in one pint of milk; stir until it boils; season with salt; add one can of salmon, and heat thoroughly while stirring; place in centre of a platter, and border with hot boiled rice seasoned with salt and dotted with butter.

Salmon Fritters.—One and one-third cupfuls of pastry flour, two level teaspoonfuls baking powder, one-fourth teaspoonful of salt, 1 egg, two-thirds cup of milk. Mix and sift dry ingredients, add milk gradually, then egg well beaten. Season three-fourths of a cup of minced salmon with salt, cayenne pepper, and lemon juice, if desired. Add to the batter and drop by spoonfuls into deep fat and brown. Drain on brown paper and serve hot with Tartar sauce.

Salmon Stuffed Hot Rolls.—Bake ordinary full crust rolls. Use one roll for each person; cut off the tops of the rolls, scoop out the crumbs, brush inside and flo see ha or A st ar sa fo eg m la

to

cu

ta

in

sa

0

h

Ν

p

ir

S

c

0

ta

p

ta

C

St

le

fr

la

SE

p

tł

a

P

ai

SI

SI

outside with melted butter, and put into hot oven until they are a delicate brown. Make a creamed salmon with chopped parsley and the whites of hard-boiled eggs in it. Heat the cases, fill with the creamed salmon, cover, and serve.

Salmon Croquettes.—One pint of chopped salmon, two-thirds cup of cream, one large tablespoonful of butter, small tablespoonful of flour, two eggs, two-thirds pint of bread-crumbs; salt and pepper to taste. Mix the flour and butter, let cream come to boiling point, stir in butter and salmon and seasoning. Boil two minutes, let get cold. Form into croquettes and fry in hot lard.

Salmon with White Sauce.—One large-sized can of salmon. Heat the salmon and put on platter in one piece if possible. Make white sauce and pour over the salmon. Have three eggs hard boiled and slice over top. Garnish with parsley.

Salmon Patties.—One can of salmon. Pour off oil and remove all skin and bones and break into flakes. Melt one tablespoonful of butter in a saucepan, mix smoothly with it two tablespoonfuls of flour; then add slowly two cups of milk and season with one teaspoonful of salt, onehalf teaspoonful of pepper, a dash of mace, one teaspoonful parsley minced very fine. Add flaked salmon, cook four minutes, stirring constantly. Put in patty shells and serve.

Salmon Omelette.—One-half can of salmon, four eggs, nutmeg, salt and pepper, four tablespoonfuls of boiling water. Beat eggs light (the whites separately), add salmon minced and drained, seasoning, and lastly add hot water. Put in well-buttered omelette pan, cook till firm. Serve with toast for breakfast.

Salmon Hash.—One can salmon flaked coarse; one cup rolled cracker crumbs; one cup milk. Have a skillet hot; place two tablespoonfuls of butter; when melted, put in the cracker crumbs, stir; then the flaked salmon; stir these together, season well with pepper, salt, a dash of cayenne, and then mix one-fourth teaspoonful of dry mustard with the oil that was on the salmon and stir in the mixture, then one cup of milk. When the whole is thoroughly heated through and thick it is ready to serve. This makes an excellent dish to prepare on short notice.


Salmon Eggs.—Three hard-boiled eggs, one-half cup shredded salmon, two tablespoonfuls mustard pickles, four chopped green olives, salt and pepper to taste, three tablespoonfuls of mayonnaise (thin with lemon juice or vinegar). Cut eggs in half, remove yolks. Mix together yolks, salmon, pickles, olives, mayonnaise, salt, and pepper. Put this mixture into the halved whites of eggs. Serve on lettuce leaves, with a teaspoonful of thick mayonnaise on each egg.

Salmon Soup.—One can of salmon; bring one quart of milk to boil in double boiler, season with pinch of salt, pepper, and Spanish saffron, also a dash of nutmeg, if liked; then thicken with three tablespoonfuls of flour rubbed into three ounces of butter. Add contents of a can of salmon carefully freed from bones and skin and rubbed to a paste. Blend all carefully, and just before taking up add one-half teaspoonful onion juice and sprinkle with shredded parsley.

SMELTS

About 5,000 tons of these dainty little fish are caught annually on the Atlantic coast. They are always sold fresh.

Smelts.—The only way to cook smelts is to fry them, although they are sometimes baked. Open them at the gills. Draw each smelt separately between your finger and thumb, beginning at the tail; this will press the insides out. (Some persons never take out the insides, but it should be done as much as in any other fish.) Wash them clean, and let them drain in a colander; then salt and roll in a mixture half flour and



half Indian meal. Have about two inches deep of boiling fat in the frying-pan (drippings if you have them; if not lard); into this drop the smelts, and fry brown. Do not put so many in that they will be crowded; if you do, they will not be crisp and brown.

SARDINES

These fish are caught in enormous quantities in weirs in Charlotte and St. John Counties, New Brunswick. The greater quantity is sold at the weirs to buyers from United States' sardine canneries; but there is a rapidly growing canning industry in Canada. About 100,000 cases are now being canned annually in Charlotte County.

They are ready to serve as they come from the can.

WHITEFISH

From our inland waters there are taken annually nearly 7,000 tons of an excellent food fish known as whitefish. This fish may be cooked by frying in the usual manner, or by baking according to the recipe for baked stuffed haddock given on page 35.

FRESH-WATER HERRING

This variety of whitefish, generally known as herring, is a delicious fish. It is taken in considerable quantities from the great lakes bordering the province of Ontario.

The average annual catch amounts to nearly 5,000 tons. It may be cooked in the manner prescribed for whitefish.

LAKE TROUT may be baked, broiled or fried. The meat is very white and particularly sweet.

PICKEREL may be baked, broiled or fried.

PERCH are best when fried.

PIKE is a white-fleshed, wholesome fish and is best when baked or boiled.

CAT-FISH should be skinned and fried.

TULLIBEE is very similar to Whitefish and should be cooked in the same manner.

GOLDEVES are a little larger, but otherwise similar, to herring and are very tasty when fried.

To cook, they should be placed in a shallow pan which has been covered with brown paper. Heat thoroughly in the oven with a moderate fire until the fish spread open. When cooked the heads and skin are easily removed. Serve whole on a hot platter and garnish with lettuce or parsley.

MISCELLANEOUS

Frying.—Procure slices about threequarters of an inch thick, wipe and season with salt and pepper; fry in the ordinary way; place the cooked fish on a hot dish; garnish with parsley and slices of lemon and serve quickly.

Panned Fish.-This is suitable for any small fish or such as can be cut in slices. Have the fish well cleaned, seasoned with pepper and salt and dried with a little flour or, better still, very fine bread-crumbs. Have a large frying-pan smoking hot with as little grease in it as will keep the fish from sticking. Dripping from good, sweet salt pork is the best, but any sweet dripping will do. When the fat begins to smoke blue lay in the fish and brown quickly on both sides, then cover closely and set back to cook more slowly, from ten to twenty minutes, according to size of the fish. Bass in all its varieties is suitable to cook in this way, so are butter-fish, cisco, perch, herring, trout, bream, etc.

Steamed Fish.—Clean carefully, but without removing head or fins. Rub inside and out/with salt, pepper, and lemon juice, laying slices of onion inside, if liked. Lay on a buttered paper and steam till the flesh parts easily from the bones. Lay on a folded napkin, dress with lemon and parsley and send to the table with Poulette sauce.

tı

g

b

h

n

S

S

p

Īe

a

C

S

S

0

C

Τ

S

W

p

n

n

re

e

a

p

A

N

fı

tı

ir

e

p

CI

fi

t]

a

8

a

fr

Baked Fish (fresh-water). The best fresh-water fish to bake are Whitefish, Bass, Pickerel, Pike, etc., all having white flesh. They should be basted often and a stuffing also serves to keep the fish moist, as well as to season it. Clean, wash and wipe dry the fish. If fish is slimy, like Muskalonge, scald with hot water before attempting to clean. Rub with salt inside and out, stuff and sew with soft cotton, leaving knot at one end, so cotton can easily be removed when fish is cooked. Put fish on a sheet and rub all over with soft butter, salt and pepper, cut gashes about two inches apart and place narrow strips of salt pork in them. Dredge with flour, if desired, and put in hot oven, without water, basting with hot water and butter as soon as it begins to brown, and repeat every ten minutes. Remove it carefully from the fish sheet and place it on a hot platter, remove string, wipe off all water or fat which runs from the fish and remove the pork. Pour drawn butter sauce around (not over) the fish. Flavour sauce with lemon, piling potato chips lightly around fish. Garnish the head with parsley or water-cress.

Broiled Fish.—Clean, wash and dry the fish. Split so that the backbone will be in the middle when the fish is lying flat, or remove the backbone. Sprinkle with salt and lay, inside down, upon a buttered gridiron over a clear fire until it is nicely coloured, then turn. When done put upon a hot dish, buttered plentifully, and pepper. Serve hot.

Creamed Fish for Breakfast.—Soak the required amount of fish overnight. In the morning turn off the water, tear the fish into small pieces, cover with fresh water, bring to a boil, drain, and cook one minute in a rich cream sauce. The addition of a beaten egg makes it very delicious. Serve on buttered toast. Creamed Fish with Cheese.—Prepare the fish as in the preceding recipe, turn into a buttered baking-dish, sprinkle grated cheese thickly over the top and bake a delicate brown.

Fish Salad.—Shred some boiled salmon halibut, or other fish, mix with it half as much boiled potato cut in small cubes; serve on lettuce leaves with salad cream. Shredded lettuce or peas may be used in place of potatoes. Garnish with sliced lemon and boiled beets cut in fancy shapes.

Stuffing for Baked Fish, No. 1.—For a fish weighing four to six pounds take one cup of cracker crumbs, one saltspoonful of salt, one saltspoonful of pepper, one teaspoonful of chopped onions, one teaspoonful of chopped parsley, one teaspoonful of capers, one teaspoonful of chopped pickles.

Stuffing for Baked Fish, No. 2.— Take about half a pound of stale bread and soak in water, and when soft press out the water; add a very little chopped suet, pepper, salt, a large tablespoonful of onion minced and fried, and, if prepared, a little minced parsley; cook a trifle, and after removing from the fire add a beaten egg.

Stuffing for Baked Trout.—To enough breadcrumbs add a little onion and anchovy sauce. Crumble a small piece of cooked salmon into the dressing. Add butter, pepper, salt and savoury. Mix thoroughly.

Fish Balls, No. 1.—Take the fish left from the dinner, put it in your chopping tray, being careful that there are no bones in it; chop fine. Pare and boil potatoes enough to have twice the quantity of potatoes that you have of fish. When cooked turn them into the tray with the fish, mash fine, and make into balls about the size of an egg. Flour the outside lightly; have the fat boiling hot, and fry a light brown. The fat should be half lard and half salt pork. Have the slices of pork a nice brown, and serve with the fish balls.

Fish Balls, No. 2.—One cup salt fish, freshened and stripped; two cups potatoes

cut in cubes; one teaspoonful butter: pepper, one egg, well beaten. Boil the fish and potato together about fifteen minutes, or until the potato is done; drain off the water and mash together until fish and potatoes are perfectly blended. Add the butter and pepper, and beat with a fork until light. Let it cool a little and then add the egg. Shape lightly in a spoon, slip into a frying basket and fry one minute in smoking hot lard. Do not fry more than five at a time, as more cools the fat. Drain on a paper, garnish with parsley, and serve hot. These may be served with a tomato (See under "Fish Sauces.") sauce.

Fish Cakes.—Wash salt codfish and separate in pieces; there should be one cupful. Wash, pare and soak potatoes and cut in pieces of uniform size; there should be two cupfuls (heaping). Put fish and potatoes in kettle with a generous supply of boiling water, and cook until potatoes are soft. Drain, return to kettle, mash, add one egg, well beaten, one teaspoonful butter, one-eighth teaspoonful pepper, and a few drops of onion juice. Shape in flat cakes, roll in flour and sauté in pork fat.

Fish Toast.—One cup flaked cold fish, free from skin and bones. Heat in water sufficient to moisten, add butter; pepper and salt. When hot pour on slices of buttered toast; garnish with eggs poached in muffin rings.

Fish Chowder, No. 1.—Take a fresh haddock of three or four pounds, clean it well and cut in pieces of three inches square. Place in bottom of your dinner pot five or six slices of salt pork, fry brown, then add three ohions, sliced thin, and fry these brown.

Remove the kettle from the fire, and place on the onions and pork a layer of fish. Sprinkle over a little pepper and salt, then a layer of pared and sliced potatoes, a layer of fish and potatoes, till the fish is all used up. Cover with water, and let it boil for half-hour.

an bu te

S

0

b

0 C

0

fı

a

J

b

to

S

ts

t٤

Pound six biscuits or crackers fine as meal and pour into the pot, and lastly add one pint milk. Let it scald well and serve.

Fish Chowder, No. 2 .- Skin a fourpound haddock, wash thoroughly, and cut the fish from the bones in pieces about two inches square. Cover the head and bones with cold water and boil one-half hour. Slice two small white onions in a pan with four slices of thin, fat, salt pork. When tender, skim out the pork and onions and add the strained bone liquor and one quart of sliced raw potato. Cook ten minutes. then add the fish, one tablespoonful of salt, one-half teaspoonful of white pepper, when the potatoes are tender, add one quart of hot milk which has been thickened with two ounces of butter and flour mixed together. Do not break the fish by needless stirring. Split six crackers, arrange in a tureen, and pour the fish chowder over them.

FISH SAUCES

Dressing for Salmon Loaf.—One cup sweet milk (added to the juice of salmon), one tablespoonful butter, one tablespoonful of flour; cook till thick. Add one egg beaten light and pour over loaf.

Sauce for Salmon.—Thicken one cup of boiling milk with one teaspoonful of cornstarch (or flour) and one tablespoonful of butter rubbed together. Add liquor from the salmon, season with salt, cayenne, and one tablespoonful of tomato catsup. Just before taking from the fire add one beaten egg.

Tomato Sauce.—One-half .can tomatoes; one-half onion, minced; three peppers. Stew these together ten minutes. Melt one tablespoonful butter, add one heaping tablespoonful flour, strain the tomato on to this. Cook till it thickens, and pour around fish.

Cream Sauce.—Two tablespoonfuls butter; two tablespoonfuls flour; one-half teaspoonful salt; one-half saltspoonful pepper; one pint milk. Melt the butter, add the flour, and stir until the lumps disappear. Pour the milk on gradually, stirring constantly, add the salt and pepper and cook until it thickens.

White Fish Sauce.—One-half ounce cornflour, one-quarter ounce ordinary flour, one and one-half ounces butter, onehalf pint fish stock, one gill milk, salt, and pepper.

Boil the stock and milk with a bay leaf and a slice of onion for five minutes. Melt the butter in a small sauce or stew-pan; when hot, put in the flour and cornflour, and stir over the fire for a few seconds, taking care that the flour does not brown, then slowly pour on the boiled stock and milk. Stir the whole till it boils, and let it simmer for about ten minutes. Strain, season to taste with salt, pepper, and a few drops of lemon-juice.

Oyster Sauce.—Blanch six large-sized oysters, remove the beards, and cut the oysters into quarters or eights. Have ready about one-half pint whitefish sauce, to which add the strained liquor of the oysters, boil up and add the oysters. Reheat and add a few drops of lemon-juice.

C

a

n

C

3

C

0

F

q

S

b

S

if

n

s

0

k

b L u

Melted Butter Sauce.—One and onehalf ounces of butter, one ounce of flour, about one-half pint of cold water, a pinch of grated nutineg, salt.

Put the butter in the saucepan, let it melt, stir in the flour, now add the water gradually (if it is to be served with fish, use fish stock in place of water), stir, and bring it gently to a boil. Add a pinch of salt and rather less than a pinch of grated nutmeg. This sauce is served with all kinds of fried, boiled, or grilled fish, etc.

Egg Sauce.—Remove the shell from a hard-boiled egg, separate the yolk from the white, and chop the latter rather finely. Mix this with one-half pint whitefish sauce, heat up, and pour over boiled fish so as to completely cover it. Rub the yolks through a strainer or sieve, and with it decorate the surface of the fish.

Tartare Sauce .- Put two yolks of eggs in a basin, place it in a shallow pan containing some crushed ice, add one-half teaspoonful of salt, a good pinch of white pepper, a pinch of cayenne, and one-half teaspoonful of mustard; stir well together and gradually add one-half pint of salad oil, and about one-quarter of a gill of vinegar; when the sauce is smooth and creamy, stir in a good tablespoonful of cold white sauce, one teaspoonful of chopped gherkins, one of chopped capers, one-half of chopped parsley, and about one-quarter of a teaspoonful of finely chopped tarragon and chervil. Do not mix the gherkins, capers, etc., until the sauce is finished, as it is likely to cause the sauce to turn if put in too soon. A few drops of lemon-juice may be added if the sauce is found too thick.

SALT FISH

All salted fish must be rinsed thoroughly to remove the outside salt before being put to soak. Always tear it in pieces, never cut with a knife.

SHELL-FISH

Lobsters and Oysters

To inland dwellers the lobster and oyster are well known, and it is unnecessary to say more of these than that the annual average catch of the former amounts to about 30,000 tons, most of which reaches the consumer preserved in cans, while the catch of the latter is 3,000 tons annually.

To Prepare Oysters for Cooking.— Pour half a cup of cold water over one quart of oysters; take out each oyster separately with fingers and free from any bits of shell. The oyster liquor may be strained and used in soup, stew, or escallop if desired. (Fried and broiled oysters are much better and cook easier if parboiled slightly before crumbing. Place one pint of cleaned oysters in a frying basket and keep it for one-half minute in a kettle of boiling water deep enough to cover them. Drain, dry on a soft towel and proceed as usual. Fried Oysters, No. 1.—Select large oysters, clean, and parboil slightly to draw out some of the water. Drain and dry on a towel. Roll in fine bread and cracker crumbs, dip in mayonnaise dressing, then in crumbs again. Let them stand five minutes, and if they seem moist, dip again in crumbs, and cook in deep hot fat for one minute. Being already cooked, they only need to be thoroughly heated and the crumbs browned.

Fried Oysters, No. 2.—Select the largest oysters, drain and dry between towels; dip in beaten egg, then in dry sifted bread-crumbs which have been seasoned with salt and pepper, and fry in a wire basket in deep fat.

These may be prepared some hours before cooking and the breading process repeated after the first coat is dry.

Oysters Fried in Batter.—One cup of milk, two eggs well beaten, pepper, salt, and flour to make a moderately stiff batter.

Add one cup of oysters with their liquor, season with grated nutmeg, and drop by spoonfuls into deep fat and fry. One-half a teaspoonful of baking powder sifted into the flour will make a light and puffy batter. If preferred the oysters may be dipped in the batter one at a time, but small oysters are better when mixed with the batter.

Baked Oysters.—Put a round of toasted bread into a small baking cup or dish; spread with butter and fill with oyster; season with salt, pepper, and butter. Fill as many cups as required, place them in a baking pan in oven, cover with a pan and bake about ten minutes.

Pigs in Blankets.—Have at hand oysters, salt, pepper, sliced fat bacon. Clean and season some nice large oysters, with salt and pepper. Wrap each oyster in a slice of thin bacon, pinning it with a toothpick. Cook them until the bacon is crisp.

Creamed Oysters.—Prepare cream sauce, taking one-half the quantity of butter; scald the oysters until the edges b

C

fi

in

v

CI

0

W

CI

le

m

m

CI

CI

of

p

SE

SI

CI

SC

ju

B

al

0]

CL

CS

m

fi

pa

01

01

01

flo

ac

G

cr

p

sr

St

pa

w

ke

pi

'n

begin to curl, drain and drop them into the cream sauce; let all stand in bain marie for five minutes to season thoroughly. Serve in Swedish timbales or in pâté shells. It is very nice used as a filling for short cake, croustade, or on toast.

Oyster Salad.—First bring to a boil one pint of oysters, drain from liquor, and when cold mix with two stalks of celery cut in fine pieces; place on a bed of lettuce leaves or watercress and serve with mayonnaise dressing and crisped crackers.

Scalloped Oysters.—Clean one pint of medium-sized oysters. Moisten one teacup of cracker crumbs with one-third of a cup of melted butter. Spread one-quarter of the crumbs in a baking dish, over them put one-half of the oysters, season with salt, white pepper, and lemon-juice. Then spread another quarter of a cup of the crumbs, then the remaining oysters. Season again with salt, pepper, and lemonjuice, and cover with the remaining crumbs. Bake in quick oven until the liquor bubbles and the crumbs are brown.

Oyster Patties, No. 1.—One quart oysters, minced fine with a sharp knife; one cup rich drawn butter based upon milk; cayenne and black pepper to taste. Stir minced oysters in drawn butter and cook five minutes. Have ready some shapes of pastry, baked in pattie-pans, then slipped out. Fill these with the mixture; set in oven two minutes to heat, and send to table.

Oyster Patties, No. 2.—Work one ounce of butter and one tablespoonful of flour into a smooth paste. When warm, add a little ground mace, salt, and cayenne. Gradually stir in three tablespoonfuls of cream. Boil for three or four minutes, then pour in the strained liquor of two dozen small oysters. Lastly, add the oysters. Stir for a few minutes and fill patties prepared as follows: Line some patty pans with thin puff paste, fill with rice so they will keep their shape, cover the top with another piece of pastry. Bake in brisk oven. the rice, fill with the oysters, which have been kept warm, replace cover, and serve.

CLAMS

There is another shell-fish, however, which is not so well known inland, but of which there is a plentiful supply on both the east and west coasts of this country. It is the clam, of several varieties.

In an average year over 10,000 tons of clams are brought to land. A large part of these is used by deep-sea fishermen for bait. Probably a third of the catch is preserved and presented to consumers in cans. The following modes of cooking this common but delicious bivalve will be found to produce an excellent dish.

When the liquor is not used in the recipe it may be served as broth, or in a soup.

Chowder.—Three slices salt pork, cut in small pieces; four potatoes, sliced; three onions, sliced; one can clams; pepper and salt. Fry out the pork and remove the scraps. Put in the kettle a layer of potatoes, etc., until all are in. Add pepper and salt and cook ten minutes in just enough water to cover. Add the clam liquor and clams and one cup milk and cook five minutes longer, or until the potatoes are done. If the clams are very large, cut them in pieces. Lastly, add three or four common crackers, and serve.

Fried Clams.—Remove clams from can, dip each one in cornmeal, beaten egg, and meal again, and fry in smoking-hot deep fat until brown. Bread-crumbs may be substituted for cornmeal if you prefer it.

Clam Fritters.—Make a fritter batter. as for griddle cakes, stir into it the clams cut in small pieces and drop by the spoonful into smoking-hot deep lard. Fry brown, drain on paper and serve with slices of lemon. The clam liquor may be used instead of milk in making the batter and they may be fried in a spider, like griddle cakes. Clam Stew.—To a can of clams add three cups of milk and three cups of water, scalded together. Add three crackers rolled, a tablespoonful of butter, pepper and salt, and bring the whole to a boil. Serve immediately.

Clam Escalops.—Wash and chop clams quite fine, butter a baking dish first, put in a layer of cracker crumbs, one tablespoonful of the liquor, add bits of butter, salt and pepper and a layer of clams. Proceed until dish is full, having crumbs on tops, moisten with half a cup of milk. Bake about twenty minutes. Salmon baked this way instead of clams is nice.

An Inexpensive Supper Dish.—Take one pint clams, remove the black, chop clams into small pieces. Butter baking dish, put clams, peppered and salted, into bottom of dish. Cream four large potatoes and lay in on top of clams. Mash three large carrots and season with pepper, salt and butter. Put carrots on top of potatoes and press down well. Sprinkle cracker crumbs and grated cheese on top. Lastly, pour on one-half cup of milk and bake until a golden brown. This dish can be gotten up for twenty-five cents and will serve five people.

SEA-MUSSEL

Sea-Mussel Stew.—One-half peck of mussels steamed and cleaned as usual. Remove the meats from the shells and place in a soup tureen with their own liquor. Add a pint of boiling milk, four ounces of butter, salt and pepper to taste, and serve piping hot with oyster crackers.

Mussel Chowder, New England Style.—Clean and cook the mussels as usual. Remove the meat; take out the beard, preserving the broth or liquor in another dish. To a half peck of mussels take three ounces of salt pork, cut in small dice, and fry in a kettle; add two onions, sliced, and cook well, but do not let brown; add a teaspoonful of flour; stir well. Then add the liquor with the same amount of water. Let it come to a boil, and add three potatoes sliced thin. Boil slowly until they are done, then add the mussels and a pint of boiling milk. Season well, and serve with pilot or soft crackers.

WHEN NOT TO USE SEA MUSSELS

Sea mussels are wholesome, but, as in the case of all animal foods, there are con ditions under which they should not be gathered or eaten. Dead or stale mussels are apt to contain the same dangerous decomposition products, ptomaines, as are found in other stale or putrefying animal foods. They should be alive when purchased, and this can be determined by observing if the shells be closed. If the shells gape, the mussels are either dead or weak and possibly dying, and should not be used.

SPECIAL NOTICE TO HOUSEWIVES

In buying fresh fish, see that the eyes are bright and prominent and the flesh firm, not flabby.

