Technical and Bibliographic Notes / Notes techniques et bibliographiques

The Institute has attempted to obtain the best original copy available for scanning. Features of this copy which may be bibliographically unique, which may alter any of the images in the reproduction, or which may significantly change the usual method of scanning are checked below. L'Institut a numérisé le meilleur exemplaire qu'il lui a été possible de se procurer. Les détails de cet exemplaire qui sont peut-être uniques du point de vue bibliographique, qui peuvent modifier une image reproduite, ou qui peuvent exiger une modification dans la méthode normale de numérisation sont indiqués ci-dessous.

Coloured covers / Couverture de couleur		Coloured pages / Pages de couleur
Covers damaged / Couverture endommagée		Pages damaged / Pages endommagées
Covers restored and/or laminated / Couverture restaurée et/ou pelliculée		Pages restored and/or laminated / Pages restaurées et/ou pelliculées
Cover title missing / Le titre de couverture manque	\square	Pages discoloured, stained or foxed/ Pages décolorées, tachetées ou piquées
 Coloured maps /		Pages detached / Pages détachées
Cartes géographiques en couleur		Showthrough / Transparence
Coloured ink (i.e. other than blue or black) / Encre de couleur (i.e. autre que bleue ou noire)	\checkmark	Quality of print varies / Qualité inégale de l'impression
Coloured plates and/or illustrations / Planches et/ou illustrations en couleur	[]	Includes supplementary materials /
Bound with other material / Relié avec d'autres documents		Comprend du matériel supplémentaire
Only edition available / Seule édition disponible		Blank leaves added during restorations may appear within the text. Whenever possible, these have been omitted from scanning / II se peut que certaines pages blanches ajoutées lors d'une
Tight binding may cause shadows or distortion along interior margin / La reliure serrée peut causer de l'ombre ou de la distorsion le long de la marge intérieure.		restauration apparaissent dans le texte, mais, lorsque cela était possible, ces pages n'ont pas été numérisées.

Additional comments / Commentaires supplémentaires: Continuous pagination.



MEDICINE and SURGERY.

VOL. VIII.-No.

ACADENY OF M

43 Q

MAY, 1896.

Subscription \$1 per annum.

"The Doctor Said

Recovery depended largely upon her receiving the proper nourishment."

Yes, real nourishment—soluble, perfectly diffusible and assimilable.

Here is a typical clinical report showing the life sustaining power of proper nourishment.

"Panopepton saved my life—for my stomach was in so irritable a condition when I began to take Panopepton, that it would not tolerate even the peptonised milk. I lived on it for ten days, taking nothing else. After that period I was able to take a little milk gruel, partially peptonised with your Extraction Pancreetis. I still continue the use of Panopepton and find it quite invaluable as a support and nourishment during the night."

PANOPEPTON peptonised bread and beef in a perfectly soluble and absorbable form, is of incalculable value in feeding the sick, sustains the system and quickly enables the digestive functions to resume their normal power.

FAIRCHILD, BROS. & FOSTER, NEW YORK.

FRINTEN BY JALFS BOWES & SONS, 142 HOLLIS ST., HALIFAX.

🔿 CONTENTS. 🌾

ORIGINAL COMMUNICATIONS

MEDICAL PROGRESS.

Sτ	IR	GΕ	R	r :	

naesthesia—Coxa Vara-	-Coley's Antitoxin	Treatment	of Malig-	
nant Tumors-Sutur	e of Arteries-Infi	ltration-Ana	esthesia—	
Gonorrhœa	· · · · · · · · · · · · · · · · · · ·		•••••	154-157

EDITORIAL.

Meetings of the Nova Scotia Medical and Maritime Medical Association.				
Canadian Medical Association	•••••	160		
Dangers of Diphtheria Antitoxin	· · · · · · · · · · · · · · · · · · ·	160		
Small Pox at Gloucester, G. B	·····	161		
EXAMINATIONS MEDICAL FACULTY OF	DALHOUSIE UNIVERSITY	163		
BOOK R	EVIEWS.			

International Medical Annual and Practitioner-TREAT	164°	
Virginia Medical Monthly	164	•
Electricity in Electro-Therapeutics-HOUSTON	164	• •

BOOKS AND PAMPHLETS RECEIVED.

				A			 · · · ·	
Durfanation	:	Datania	Terren	Wirggin .	6-0		•	 102
Perioration	111	renteric	rever-	· WIGGIN;	acc.		 	165
		4				and the second		

SELECTIONS.

Medical Notes, &c....

- 1896

Nova scotia medical society,

28TH ANNUAL MEETING.

THE Annual Meeting will be held in Sydney, on Wednesday and Thursday, July 1st and 2nd, commencing at 9 a. m. on Wednesday. A most attractive scientific programme has been prepared, including three discussions. Railway fares at reduced rates. Get certificates at starting point.

R. A. H. MACKEEN, M. D.	W. S. MUIR, M.	D .
President,		ecretary,
Little Glace Bay, C. B.		Truro, N. S.

167

PAGE.

PIL ORIENTALIS (THOMPSON.

ENDORSED BY THE MEDICAL FACULTY AS THE ONLY RELIABLE APHRODISIAC UPON THE MARKET, AND THAT IT HAS NO RIVAL IN PHARMACY FOR IMPOTENCY OR LOSS OF ERECTILE POWER. CONTAINS THE NEW APHRODISIAC

"AMBROSIA ORIENTALIS."

Dr. C. H. Harriman, Whitinsville, Mass., says: "I believe Pil Orientalis is the nearest to being a Specific for Impotency of anything ever recommended.

Dr. F. L. Sim. Memphis, Ten., says: "Your pill will have a great future...,....They are reliable.

Dr. B. B. Hill, Philadelphia, Pa., says: "They are proving very efficient, and all you claim for them."

Dr. Young, (L. R. C. P., London, England.) Toronto, Canada, says: "I am using your pills frequently, and find they give the best re-ults."

Dr. M. Randolph Latimer, M. D., Aquasco Md. (1855), says: "I had my druggist obtain me a bottle, which I used on an old gentleman over 70 years, for functional impotency, with during the rest. decided benefit.

The above were sent with orders, and in no case have complimentary samples been sent to influence testimonials.

One Dollar (Canadian) by mail upon receipt of price. In boxes, containing 12 bottles, plain label, for dispensing, \$9.50 net. For sale only upon physicians prescriptions, and not advertised in any manner to the laity. Address for literature, formula, etc.

THE THOMPSON LABORATORY CO., Washington, D. C., U. S. A.

Order direct from our Laboratory, or from the following firms who hold our products :

BROWN & WEBB, Halifax, N. S. W. R. INMAN & CO., Winnipeg. Man. **REDDEN BROS.**, Charlottetown, P. E. I. LYMAN BROS. & CO., Ltd. Toronto. AUBREY E. SMITH, Truro, N. S.

INTEGRITY.

Physicians are called upon almost daily to test the integrity of medicines. Their prescriptions call for combinations that test the intelligence and integrity of the druggist. New preparations are presented for their judgment, and there is constant vigilance on the part of the doctor needed to maintain the high standard of even the remedies they prescribe.

We believe that the integrity of Scott's Emulsion of Cod-liver Oil and Hypophosphites is never doubted. We ourselves know that the high standard of our preparation is always maintained, and we believe it justifies the con-There is no substitute for Scott's Emulsion in cases fidence of physicians. where Cod-liver Oil is indicated.

Physicians in their practice will find Scott's Emulsion always the same. It does not separate or become rancid. The ideal combination of the finest Norway Cod-liver Oil, Hypophosphites and Glycerine is found in no other remedy, and the way children take it shows its palatability.

Physicians know better than we when Scott's Emulsion is needed. We merely claim to know better than anybody else how to make a perfect mechanical emulsion of Cod-liver Oil, and we have the best means for making such.

We hope physicians will pardon a word of caution when we call their attention to the growing evil of substitution. If Scott's Emulsion is prescribed, Scott's Emulsion, and not an inferior substitute, should be taken by the patient.

Scott & Bowne, Mf'g Chemists, New York.

OF THE MANY PREPARATIONS of Codliver Oil now offered to the Physician, PUTTNER'S EMULSION, introduced twenty years ago, IS UNDOUBTEDLY THE BEST maintaining its superiority over all competitors, RICH IN OIL. partially predigested by pancreatine, PALATABLE AND ACCEPTABLE even to delicate stomachs, IN LARCE BOTTLES making it the cheapest to the patient, ALWAYS FRESH. being made daily in Halifax, IT DESERVES THE PREFERENCE of the intelligent prescriber.

Established

LEITH HOUSE.

1818.

KELLEY & GLASSEY,

SUCCESSORS A. MCLEOD & SONS.)

Wine and Spirit Merchants.

IMPORTERS OF ALES, WINES AND LIQUORS.

Among which is a very superior assortment of

Port and Sherry Wines, Champagnes, Bass's Ales, Guinness's Stout, Brandies, Whiskies, Jamaica Rum, Holland Gin, suitable for medicinal purposes: also, Sacramental Wine, and pure Spirit (65%) for Druggists.

WHOLESALE AND RETAIL.

Please montion the MARITIME MEDICAL NEWS.

IV

POST GRADUATE COURSES.

۲.

MCGILL UNIVERSITY, MONTREAL.

FACULTY OF MEDICINE.

A Special Course of Instruction for General Practitioners has been arranged by the Members of the Faculty of Medicine of McGill University. This course begins Tuesday, May 5th. and closes June 20th, 1896. It will consist of :--

- A.-Evening lectures, four per week, on the recent advances in Medicine and Surgery.
- B.--General Clinics, four per week, on groups of cases in the Medical and Surgical wards of the Montreal General and Royal Victoria Hospitals.
- C.--Clinics on special departments of Medicine and Surgery, in Ophthalmology, Otology and Gynacology, two per week. In Dermatology, Genito-Urinary Surgery, Orthopedics, Laryngology and Pediatrics, one per week.
- D.--Special Clinics, one or more as required, on modern treatment of Diphtheria, (Hospital for Infectious Diseases), Pelvimetry and Aseptic Midwifery (at the Maternity Hospital). Mental diseases at Verdun Asylum, Medico Legal Autopsy Methods, etc.
- E.--Laboratory courses for which a small extra fee will be charged to cover cost of material, will begin in Operative Surgery, Clinical Bacteriology, Clinical Microscopy of dejecta and blood. Clinical Chemistry and post mortem methods.

The above course of instruction is given wholly apart from the regular Lectures, Clinics, etc., for under-graduates in medicine.

The fee for the full course, including hospital fees is \$50.00.

The fee for the course of 24 evenings lectures alone is \$10.00.

For any set of six lectures \$5.00.

The following Members of the Staff of the Medical Faculty, among others, will act as Instructors, viz :--

IN SURGERY. - T. G. RODDICK, F. J. SHEPHERD, JAS. BELL, GEO ARMSTONG.

IN MEDICINE.-JAS. STEWART, GEO. WILKINS, F. G. FINLEY, H. A. LAFLEUR.

IN SPECIAL LECTURES AND CLINICS.-WM. GARDNER, F. BULLER, J. C. CAMERON, T. J. ALLOWAY, H. S. BIRKETT, J. J. GARDNER, C. E. WILSON.

IN PATHOLOGY .- GEO. ADAMI, WYATT JOHNSON, CHAS. MARTIN.

SPECIAL COURSES.-WESLEY MILLS, A. D. BLACKADAR, R. F. RUTTAN, J. M. ELDER, G. G. CAMPBELL, J. BURGESS.

Practitioners who purpose attending this course may obtain time tables and fuller details on application to

PROF. R. F. RUTTAN,

Registrar.


Elixir Sumbul

THIS ELIXIR is Purely a Vegetable Compound made upon scientific principles A Stimulative Nerve Tonic. It imparts Vigor to the System, indicated in all diseases resulting from a disordered state of the Stomach and Liver Purifies the Blood.

٧.1

A GREAT MORNING TONIC.

DOSE.-From half to one wine glass full three or four times a day.



THE

MARITIME MEDICAL NEWS,

A MONTHLY JOURNAL OF MEDICINE AND SURGERY.

Vol. VIII.	HALIFAX, N. S., MAY, 1896.	No. 5.
	فسيفاق والمحج ومراجع والمراجع والمراجع والمراجع والمراجع والمراجع والمراجع	. Ma – Laip Mary M., and M. and – Mary J. 1999. Annual Mary Partners Mary Mary Mary Mary Mary Society Standard Street Mary Mary
	Original Communications.	
	THE TREATMENT OF INSOMNIA.	

BY W. H. HATTIE, M. D., HALIFAX.

(Read at Meeting of Maritime Medical Association.)

So many causes underlie the inability to sleep, which is such a frequent and such a distressing symptom, that it will be impossible to afford time for the discussion of all. Yet the question of etiology is by far the most important matter for consideration when the treatment of insomnia is demanded. So regularly do authorities insist upon it that insomnia is only a symptom, that I almost feel an apology is due you for reminding you of the fact. And yet it is a little information which may prove dangerous. The loose tendency to treat symptoms rather than diseasea tendency which is all too prevalent-is perhaps especially manifested in connection with this very symptom insomnia. The patient complains of sleeplessness-the physician prescribes chloral, or morphia, or bromide, or one of the host of semi-proprietary preparations so much vaunted in the advertising pages of our journals. Relief is, of course, afforded, and without any further consultation with his physician, the patient has the recipe repeated time and time over, has the chloral, or morphia, or some drug-habit superadded to his original habit of sleeplessness, and quickly degenerates both physically and morally, until the last state of that man has become decidedly worse than the first. For the very reason, then, that insomnia is only a symptom, it behooves the

physician to think the case over well before attempting its relief—to strive to discover the underlying condition in order to direct treatment to it, and, always remembering the possibility of establishing a habit for certain drugs, to avoid such agents whenever possible.

Many notable physicians of to-day manifest an inclination to cry down the class of drugs known as hypnotics. I share this inclination only to a slight extent, feeling assured that in many instances drugs have been blamed for bad effects which should have been attributed to the ignorance or carelessness of the prescriber. But I quickly join with those authorities who urge. for hypnotic medicines, a careful, rational use, and use only in those conditions where other measures —of hygienic rather than of strictly medicinal nature—are unlikely to prove of service. Frequently nothing short of a full dose of an active hypnotic will avail, but much more frequently will the persistent, intelligent maintenance of a suitable regimen prove quite sufficient to bring about restoration of the normal condition.

Sleeplessness may, in a general way, be said to be due to pain, to emotion, or to some disturbance of brain nutrition. The pain may be that which follows injury, or which is associated with acute or chronic disease processes. It need not necessarily be very severe. Sometimes a dull teasing pain may be quite as efficient in preventing sleep as sharp, intense suffering would be. The annoyance, which scarcely amounts to pain, caused by cardiac palpitation or by the coughing which so frequently comes on when the position for sleep is assumed, is often enough to prevent rest.

When pain or physical distress of any kind is the cause of sleeplessness, it is generally a necessity to fall back upon opium or one of its alkaloids. The drug is prescribed rather for the purpose of relieving the pain than for its narcotic effect, and it should be administered in doses sufficiently large to produce its analgesic action *but not larger*. If it is found that so small a dose has a tendency to produce mental excitement rather than repose, it is well to combine it with small doses of chloral. Chloral by itself is of little use in the sleeplessness of painful conditions, but it materially aids the action of morphia in many cases—the drugs being combined in much smaller doses than would be required if either agent were used singly. The morphia in this combination materially diminishes the danger which attends the administration of chloral to patients who have weak hearts, and on the other hand the chloral lessens the likelihood of gastric disturbance following the use of morphia. A small dose of either morphia or chloral given singly, frequently brings about more or less cerebral excitement and thus defeats the object in view, while their combination is usually free from this objection.

I have said that in the sleeplessness due to pain it is generally notessary to employ opium. In many of these instances, however, the newer analgesics—phenacetin, acetanalid, lactophenin, etc.,—may prove ability to allay the pain, and in cases of the neuralgic type should perhaps receive a trial before opium is resorted to. It should always be a primary consideration to prevent the establishment of a drug habit, and in neurotic patients, naturally possessed of little self-control, the physician must exercise care in the composition of his prescription. Less danger attends the use of the synthetic analgesics than of opium, in such patients, yet their use is not entirely free of risk, and consequently their exhibition must be with due caution.

The sleeplessness due to physical or emotional states which have passed the bounds of normal, is usually found in persons of somewhat delicate constitution, whose minds are very active and frequently overworked. These people give much thought to all matters-great and small-and even though the excess of thought may hardly amount to worry or anxiety, it may maintain the mental processes in such a state of excitability as to preclude repose. Homesickness, disappointment and kindred states of mind, we all know to be ready causes of sleeplessness. In some of these cases the general health may appear good, but the rule is to find more or less debility. In other woods the rule is to find emotional causes of insomnia associated with the disturbance of brain nutrition which must, in the nature of things, go hand in hand with disturbance of the bodily functions. Where, however, there is no apparent systemic disorder, the treatment can only be directed to the symptom which is the patient's sole complaint. In these cases, symptomatic treatment is justifiable, because it must of necessity be symptomatic. There is a tendency for the insomnia to become a habit, and oftentimes a few night's sleep, secured by means of a carefully chosen drug, may suffice to break a habit which has not become too firmly established. Generally one of the milder agents will be found all that is required. Sulfonal in a dose of from 15 to 30 or perhaps even 40 grains administered in hot solution, or in capsule and followed by a hot draught, is a common and usually a successful prescription. Urethan, especially when combined with a bromide, say 15 to 20 grains each of urethan and bromide of sodium, does not often fail in bringing about the desired effect. Chloralamid gr. xx - gr. xlv. or chloralose gr. iv. - gr. vi. are, with me, favorite medicaments. Chloralose is a peculiar drug,

having sometimes a marked psychic effect with notable defect in memory which persists for some hours after the hypnotic action has ceased. Trional and tetronal are other drugs, of fairly recent introduction, which are indicated in these cases of so-called simple insomnia. They are, however, expensive, and as far as my experience with them has extended I have been able to see little difference in their action from that of sulfonal or chloralamid. The dose of trional is the same as that of chloralamid. Tetronal should be given in smaller quantity, from 5 to 10 grains. Paraldehyde is also adapted to such cases. It is a disagreeable drug, but has the advantage of being a liquid. Some authorities say that it causes gastric derangement, but, altho' I have prescribed it freely. I have not seen an instance of such effect. And I have a memory of an article from the pen of an English investigator, published some years ago in the British Medical Journal, in which he claimed experimental proof that not only was paraldehyde the least irritating to the stomach of the various hypnotics, but that it actually aided digestion. It is also said to have an irritant action upon the respiratory mucous membrane. Of this I cannot speak, but I can assert that in an asthmatic patient I have repeatedly seen paraldehyde relieve the spasm in the most charming manner. affording the patient perfect ease. Gelsemium has sometimes the power of relieving simple insomnia in a very marked degree. Ten to fifteen minims of a reliable tincture should be administered at bedtime, and if the dose does not prove sufficient, a smaller quantity may be given an hour later.

Probably the general practitioner is consulted for insomnia most frequently by persons who regularly overwork the brain. Students, professional men, who spend much time in the library or at the desk and have little bodily exercise-business men, who all day long are occupied in complex dealings with their fellow men, who spend their evenings in the consideration of monetary matters, and who retire with their attention still directed towards some question of dollars and cents. These men indulge in little exercise and less diversion. They eat hastily and at irregular times, and defer their responses to natures calls as long as is possible without suffering great discomfort. They are "uncertain in all their ways" except in the fulfilment of required duties. Such people often suffer terribly from insomnia, and are very prone to indulge on their own account, in hypnotic medicines. They are unwilling to spare the time which consultation with a physician demands, and quickly learn the habit of dropping into a drug store and asking for a sleeping potion-which the druggist usually gives without hesitation. It is only after the potion begins to fail in its effect and the patient begins to feel that a drug habit is becoming fastened upon him that the physician is consulted.

In the treatment of such cases the first and probably chiefest point is reform in the mode of life. There must be a due amount of time set apart for exercise, recreation and the ordinary bodily requirements. Regularity in the matter of meals, of retiring to bed, of bathing, of defecation, etc. etc., should be insisted upon. If the patient has already been taking hypnotics, it becomes a question as to whether or not such agents should be continued. The solution of this problem rests of course, with the circumstances of the case. Frequently the health is much impaired, and it is often the case that a great deal of the ill-health is the result of the drugs used to overcome the sleeplessness. In such an instance either all hypnotics should be dropped, or the one which is in use should be substituted by another. If an hypnotic is prescribed, it should only be for a few days, because the most important consideration in the treatment of these cases is to restore the general health, and with it the normal tendency to sleep.

This class of patients generally present a more or less evident lack of vaso-motor tone. They are likely to be anaemic to a greater or less degree. A common condition in these cases is ability, even desire, to sleep while in a sitting posture, but when the prone position is assumed the sleepiness vanishes. The reason for this is well known. When the patient is in an upright position, the lack of vascular tone allows a gravitation of blood from the brain and brings about the anaemic condition of the cortex which normally favors sleep. Once the patient lies down, however, the influence of gravitation is in the other direction, the cerebrum now become flushed with blood, and wakefulness is the result. Of course this loss of tonicity in the vessels implies insufficient or abnormal nervous control, and is frequently if not ordinarily only one of many evidences of "nervous exhaustion." And the "nervous exhaustion" may in most cases be attributed to ill-nutrition or malnutrition dependent upon an anaemic or a toxaemic condition. A local (cerebral) anaemia, the result of lessened blood supply, is normally a condition necessary to sleep, but a general, systemic anaemia is a frequent cause of most obstinate incomnia-which is more likely to be due to the presence of some abnormal element in the blood rather than to the mere absence of a normal constituent from that fluid. This opens up such a large field, however, that we must not enter upon it at this time.

The treatment adopted in these cases should have the correction of the pathologic condition as the goal. Means to restore tone to the vasomotor system—cold or tepid spongings followed by brisk towelling, prescribed muscular exercise, the administration of strychnine, etc., often work wonders. The anaemia must receive careful attention. If there be much muscular unrest, a sense of uneasiness, or the "fidgets"—some motor depressant might be added to the tonic mixture for a few days. The combination of strychnine or nux vomica with hydrobromic acid is physiologically heterodox but is found practically to be of decided service in many instances. Or, digitalis and a bromide may be prescribed for a short time, to be supplanted by a tonic as quickly as the case may justify it.

In many of these cases a "night cap" in the shape of a moderate draught of good, ripe whiskey in hot water, has a most pleasing effect. Often a glass of bitter ale is even more efficient in securing a good night's rest. The good effect of a stimulant at bedtime is practically limited to just such cases as those of which we are now speaking, the result being due, probably to a temporary toning up of the vessels, and perhaps to a certain extent, to the detraction of blood to the stomach. But alcohol should be used with much caution, as very frequently indeed it is found to have just the opposite effect to that which is desired. In fact it is the general rule that, during the evening at any rate, all cerebral excitants should be avoided, and very often this exclusion should extend throughout the day. This applies in troublesome cases, not only to alcohol, to tea, coffee and similar agents, but also to exercise of the mental faculties beyond a certain very limited extent. For the two or three hours immediately preceding bedtime, mental exercise should, in some people, either be interdicted as far as possible or should be allowed only under definite regulation. If reading is prescribed, the books should be of a dull, monotonous type rather than of an exciting nature. Poetry is usually a good recipe because the subject matter is usually of a quieter nature than that of the ordinary novel, and the rhythm of verse has in itself a soothing effect upon the psychic centres. Tennyson has said so:

> "But, for the unquiet heart and brain, A use in measured language lies : The sad, mechanic exercise, Like dull narcotics, numbing pain."

The happy effect of a light lunch at bedtime, which many patients suffering from this type of sleeplessness experience, should not be lost sight of. A sola cracker or two, with a good sized bowl of hot milk or During Lactation WYETH'S LIQUID MALT EXTRACT is particularly beneficial. It is a most agreeable and valuable nutrient, tonic and digestive agent, containing a large amount of nutritious extractive matter and the smailast percentage of alcohol found in any liquid preparation of malt.

MEDICAL OPINIONS upon WYETH'S MALT EXTRACT.

KINGSTON, ONT., Feb. 27, 1896.

"Wyeth's Liquid Malt Extract I think is a very excellent preparation. One great advantage is the pleasant taste. M. SULLIVAN, M. D., (Senator). MESSIS, JOHN WYETH & BRO.

"I have used your Liquid Malt Extract, and am highly pleased with it. In cases of mal-nutrition where Malt is indicated, its action is satisfactory. Especially during lactation, however, when the strength of the mother is delicient, or the secretion scanty, its effect is highly gratifying. Its reasonable price brings it within the reach of all." A. A. HENDERSON, M. D., Ottawa.

ST. ANNE DE LA PERADE, Nov. 27, 1895.

"I cannot recommend too highly Wyeth's Liquid Malt Extract in convalescence from puerperal fevers, in fact it is the only tonic that I find good."

FRS. A. MARCOTTE, M. D.

DR. J. LESPERANCE, St. Denis St., Montreal, tells us that he can express no higher opinion for Wyeth's Extract of Malt than to say that he has at present some sixty patients using it. "In Wyeth's Extract of Malt I believe you have produced an article the want

"In Wyeth's Extract of Malt I believe you have produced an article the want of which was felt, and that it will prove a great benefit to convalescents, and those of weak digestive powers. I will gladly recommend it in suitable cases."

E. H. T., M. D., Montreal.

DR. A. R. GORDON, Toronto, writes :--

"Messrs. John Wyeth & Bro., --I write you regarding your Liquid Malt Extract and congratulate you upon its merits, and may say that during the past year I have ordered in the neighborhood of 30 doz. of same, besides my prescriptions. Have been highly satisfied with its effects."

DR. C. R. CHURCH, Ottawa, writes :--

"I have employed Wyeth's Liquid Malt Extract in my practice for some time past, and am in ever; way satisfied that it is a most valuable asisstant to the processes of digestion. Its taste is agreeable, and is in my opinion a nutritive tonic."

J. H. DUNCAN, M. B., Chatham, Ont., writes :--

"It affords me great pleasure to say that ever since its introduction I have prescribed Wyeth's Malt Extract with gratifying results. I believe it to be a most valuable and reliable aid and stimulant to the processes of digestion and assimilation, in addition to its purely nutrient qualities, which from analysis given must be of a high order."

DR. DEMARTICNY, St. Denis St., Montreal, also tells us that he has some thirty patients using Wyeth's Malt Extract, and recommends it very highly.

"I have often had much difficulty in getting patients to take the semi-solid Extracts of Malt and your preparation of Wyeth's Liquid Malt Extract I think will fill a long felt want, and I see a very large field for its use."

F. WAYLAND CAMPBELL, M. A., M. D., L. R. C. P., Lond.

DR. F. A. MARCOTTE, of St. Anne de la Perade, also writes :--

"I prescribed Wyeth's Malt Extract as a tonic in great feebleness produced by laborious accouchement with excellent results, and 1 can recommend it above all as a tonic to augment lacteal secretions."

DAVIS & LAWRENCE (0., (Lim.,) Montreal,

General. Agents in Canada for JOHN WYETH & BRO.

We have no hesitation in stating, that as a Tonic, Stimulant and Roborant, WYETH'S BEEF, IRON AND WINE has proven more uniformly beneficial than any combination we have ever known It is substantially a universal tonic.

In the majority of cases, along with failure of strength, and indeed as one cause of that failure, there is an inability to digest nourishing food. Hence it is very desirable to furnish nourishment in a form acceptable to the stomach, at the same time to excite this organ to do its duty. On the other hand, again, wine stimulus, although needed, is ill borne if given by itself, producing headache, excitement and other symptoms which may be avoided by the addition of nutritious substance, such as the Essence of Beef. Iron, also, can be taken in this way by by the most delicate or sensitive woman or child, to whom it may be inadmissible as usually given.

Conditions in which Physicians recommend

WYETH'S BEEF, IRON AND WINE.

To give strength after illness.—For many cases in which there is pallor, weakness, palpitation of the heart, with much nervous disturbance, as, for example, where there has been much loss of blood, or during the recovery from wasting fevers, this article will be found especially adapted. Its peculiar feature is that it combines Nutriment with Stimulus.

To those who suffer from weakness it is a Nutritive Tonic, indicated in the treatment of Impaired Appetite, Impoverishment of the Blood and in all the various forms of General Debility. Prompt results will follow its use in cases of Sudden Exhaustion, arising either from acute or chronic diseases.

To Growing Children—Especially those who are sickly, get great benefit from this preparation. It builds up by giving just the nourishment needed, and in a very palatable form.

To people who are getting old, who find their strength is not what is used to be, they experience a decidedly tonic effect from its use as occasion requires.

To clergymen, teachers and members of other professions, who suffer from weakness, WYETH'S BEEF, IRON AND WINE is very effectual in restoring strength and tone to the system after the exhaustion produced by over mental exercise.

For Overwork—Many men and women know that the continuous fatigued feeling they labor under is due to overwork, still they find it impossible just yet to take complete rest. WYETH'S BEEF, IRON AND WINE gives renewed vigor, is stimulating, and at the same time is particularly nourishing.

JOHN WYETH & BRO. DAVIS & LAWRENCE CO. Ltd. Mont'l.

Munufacturing Chemists, Philadelphia,

General Agents for the Dominion.

gruel, has oftentimes proved a pronounced success. But unfortunately this method fails quite as often as it succeeds and nothing that we now know can tell us which result will obtain in any case.

We have already seen that anaemia causes sommolency, when the state is a localized one, dependent merely upon a lessened supply of normal blood, or wakefulness, when the condition is general and when the blood is altered in its composition. When instead of cerebral anaemia we get cerebral hyperaemia, here too we may get sommolency or wakefulness according to whether the congestion be of a passive or of an active type. The sleeplessness of an active hyperaemia of the cortex depends upon the condition which underlies the vascular disturbance, such as increased heart action—whether from primary "simple" hypertrophy or from the hypertrophy accompanying renal disease—or the vaso motor paralysis resulting from strong emotion, etc., or the effect of certain drugs such as alcohol, amyl nitrite, etc. The treatment must be that indicated by the pathologic state underlying the hyperaemia.

Organic disease of the brain, unless the lesion be of a syphilitic nature, rarely causes insomnia. This is said to be so regularly the case that sleeplessness in a patient the subject of brain tumor should at once arouse the suspicion of specific disease, and lead to the use of an iodide in rapidly increasing doses—combined if considered necessary with mercury. Inflammation of the brain membranes has commonly associated with it, in greater or less degree, an active congestion of the brain substance and consequently insomnia. This applies at least to the earlier stages of the inflammatory process. The therapy of the meningitis includes the therapy of the accompanying insomnia.

The sleeplessness attendant upon the insanities is sometimes overcome by surprisingly mild means, but at other times yields only to most active measures. The treatment, of course, depends much upon the form of alienation. Usually it is necessary to employ measures for the specific purpose of securing sleep, as every night spent sleeplessly and in meditations upon his delusions, not only adds to the fatigue of body and mind, but materially strengthens a patient's belief in his false conceptions. Moreover the restoration of the patient's general health, and with it the natural sleep, ordinarily extends over such a prolonged period that it would be cruelty to permit such a length of time to elapse without giving at least occasional remissions of the suffering by artificially produced sleep. This is especially the case in melancholia. In this disorder sleeplessness is likely to be very obstinate, yielding only to fairly full doses of hypnotic drugs. What I have already said concerning the treatment of the insomnia of general debility, applies to that of melancholia. In cases where the mental symptoms are associated with motor restlessness, and when it is desired to use one of the anilin series, it is well to combine with the chosen drug a moderate grainage of a bromide. Opium and cannabis indica are frequently indicated.

In acute mania it is often possible to secure sleep without employing drugs. In sturdy patients a warm or even a hot bath at bedtime, maintained for 15 to 20 minutes, has a markedly soothing effect, and if the patient can be persuaded to reinforce the bath by swallowing a bowl of hot milk or gruel, the result is often charming. In such cases, too, the wet pack is of decided benefit and can sometimes be used when the general bath is out of question. If circumstances do not permit the use of these measures, it is as a rule advisable to employ drugs, although they should be given sparingly and with judgment. If the physical condition of the patient be good, and the physician can supervise him closely, the hydrobromate of hyoscin is the drug of drugs. The hundreth part of a grain given hypodermically rarely fails to bring sleep quickly, even in the most acutely maniacal states. Chloral comes next in efficiency, and with a bromide it makes a powerful combination which should not be administered with so free a hand as is the custom with some practitioners. Sulfonal is slow in its action and is of much more service in chronic than in acute mania. If used in acute cases it should be combined with Morphia is generally bad treatment in mania. potass, bromid.

As to the toxic insomnias—including those due to such agents as alcohol, tobacco, tea, coffee, etc., and also those depending upon gastric derangement, the treatment resolves itself into removal of the cause and the employment of such general means as may appear indicated.

My paper is already so long that I dare not venture further, although I have only been able to outline my subject, and to mention such lines of treatment as can be adopted by any practitioner. I have purposely said nothing respecting the merits of electricity, of massage, or of advanced hydrotherapy in the treatment of insomnia, inasmuch as it is only in rare cases that these methods of therapy are available. It is not because I underestimate their value, but because I realize the difficulty in the way of their general adoption.

PROPHYLAXIS OF TUBERCULOSIS.

BY J. F. MACDONALD, M. D., HOPEWELL, N. S.

(Read at meeting of Maritime Medical Association.)

"The contagiousness of tuberculosis," says Fleck, of Philadelphia 'has been recognized by the greatest minds of every age, and has at times taken strong enough hold of the lay as well as the medical mind. to beget successful measures of prevention, yet at no time in the history of medicine, prior to the present age, had it been recognized and understood by the medical profession as a boly." That tuberculosis is a emtagious disease is now admitted by the profession and so taught in our medical schools. The moot and experimental stage is passed. Wherever preventative measures have been enacted, the death rate from this disease has materially decreased.

While the question of contagion is established, the here litary side of the question is still of prime importance. For while in order to have a case of tuberculosis there must have been a pre-existing case-a source from which the contagion came. There must also have been a pre-existing, suitable soil for the growth and propagation of the bacilli. In other words, an inherited or acquired pre-disposition. The two essential factors in the production of tuberculosis are the specific element, the bacillus tuberculosis, without which there can be no tuberculosis, and the pre-disposing causes, which, being absent, the danger of contagion is greatly The tuberculous bacilli are disseminated through the dismodified. charges from broken down tuberculous tissues, whether that be from lung, bowel, kidney, bone, skin, or any glandular organ. This infectious material finds entrance into the uninfected from the hands of those attending the infected by articles handled by the infected, as food, clothing, books, dishes, and all instruments used in taking food and drink, by actual contact between the infected and others, as in kissing, &c., (indiscriminate kissing is reprehensible); and by these bacilli laden discharges becoming dried and floating in the air as dust, this last is probably one of the most dangerous media of infection. If the above statements are correct, and I think they will not be challenged, the dissemination of the contagious material is capable of prevention, with almost mathematical precision, provided proper preventative measures are adopted.

When we take into consideration the almost universally unlimited supply of contagious material, everywhere disseminated, and the large death rate from this disease, the importance of preventative measures is apparent. The percentage of deaths from phthis is in the Dominion, as per bulletin No. 15, 1891, was nearly 12 per cent of the whole number of deaths from all causes; and examining the tables we find a large percentage of the deaths ascribed to other cases is no doubt due to tuberculosis, viz.: catarrh, diarrhoea, scrofula, diseases of joints, cerebro-spinal, lung diseases, throat affections, stomach affections, enteritis and bowels, the percentage of deaths from tuberculous diseases is nearer 20 than 12 per cent.

Although the contagiousness, the universally disseminated contagium, the prevalence and fatal termination of tuberculosis are, or ought to be, well known, nothing practical has yet been done, in this country, in the way of control or prevention. Large sums are annually spent by government for the prevention of cholera, a disease in our climate comparatively harmless. If a case of smallpox, a disease shorn of its virulence, appears in city, town or village, the citizens are almost panic stricken and the local authorities at once take the necessary precautions to prevent its spread, while no attempt is made to prevent the spread of this, the most prevalent and fatal disease to which our race is subject. It seems rather, that every possible means for its spread is used, in the migrating of consumptives from place to place.

To successfully prevent the dissemination, and propagation of tuberculosis, legislation is necessary. Before legislation can be obtained the laity must be educated to the importance of getting such legislation. How are the people to be educated ? Who are to do the educating ? The medical, periodical, literature and standard medical works are not accessible to the laity. The individual physician can and doubtless does much in that line, but that is not sufficent. People are seeking information in reference to the preservation of health, and how to avoid contracting disease, and they find a certain kind of information in objectionable, quasi medical literature, that is so freely bestowed upon a credulous public. From this source they get a little education which for the most part is dangerous, because enough information is given to make the victim imagine they are diseased, then they are told that the "Elixir of Cucumber," price \$1.00 per bottle will restore health. From this class of literature the people get some truth, some knowledge of their physical being; some information hygienic, some sanitary advice : and much that is fatal and diabolic. People complain that the medical

profession is too conservative too selfish, in keeping their professional knowledge to themselves. Medical literature is not available to the general public, and if it were would not be of much service it being only intended for the medical trained mind. Those who have written upon the subject of the prevention of tuberculosis agree that legislation is necessary; they also tell as that before such legislation can be secured the public mind must be educated to its necessity. Who are to do the educating; I suggest that it is the duty and the privilege of our profession? How shall it be done? I have already given my ideas upon that subject, and now seek more light.

Many of our best minds have been, and still are, by research and experimental investigation seeking a remedy for tuberculosis, and we hope for a realization of their aims. This is well, and these investigations deserve every help and encouragement, but if prevention is possible which it is, that is still better. The State of Pennsylvania has a society for the purpose of educating the people upon this subject of prevention, which is doing a great work. An institution of the same kind might be made use of for the education of the popular mind upon this subject. We want legislation; to get which we must educate legislators and constituencies.

So far we have studied tuberculosis and its propagation in reference only to the human subject. There is however, another and probably a more dangerous source of contagion that menaces the public health, viz: that from our domestic animals, upon which we are dependent for a large and important portion of our food supply. It is well known that the animals from which we get our milk and meat are to a certain extent infected with tuberculosis. Yet we have no means of ascertaining to what extent our live stock is infected. This is a serious defect and calls for remedial legislation. The flesh, the milk, and its products from tuberculous animals, are vehicles by which the bacillus tuberculosis is conveyed to the human subject, and thus becomes a prolific source of contagion. Here we have a contagious most prevalent, and fatal disease infecting both man and the lower animals, capable of being transmitted from one to the other. Many valuable horses die of it annually. Those suffering from consumption are often not careful as to where they deposit their bacilli laden sputa. These people let their sputa fall upon the food they are giving their animals, and in this way communicate the disease to them. When we consider the many and prolific sources of contagion of tuberculosis, and the facilities for conveying it to the human subject the wonder is that the death rate is not much greater. It seems that every one in almost every place is exposed to the contagion and if it were not for some protecting force the race would be consumed. From this we infer two important conditions. First the conditions favorable to the development of the organisms within the body are not so often present as might be expected, in fact the healthy body gives to the invading bacilli a rather warm reception, and the resisting power is sufficient to effectually dispose of the enemy. Second that the conditions outside the living body are not altogether congenial to the growth, life, and propagation of the organisms. May not the healthy non-tuberculous body by constantly taking in a new supply of tuberculous organisms lose its power of resistance? Or will this very condition render the system immune?

Considering all the known facts regarding this disease it is confidently believed that had we a thorough system of preventative legislation rigidly enforced it would soon cease to be the scourge it now is. To get the needed legislation, may be difficult; but difficulties exist to be overcome. In the past reforms for the welfare of the people, for the preservation of health and life and for the prevention of disease advocated by our profession have met either with indifference or determined oposition so now we may in some degree expect to meet like difficulties. For in this enlightened nineteenth century we still have much ignorance, even among the educated, with its twin offspring prejudice and superstition which the experience of the past has taught us to overcome. A partial system of legislation so far as the human subject is concerned was outlined in a previous paper. I wish now to have a few words in reference to the elimination of disease germs from our food supply coming from our domestic animals. Milk, butter, cheese and meat form a large and important part of the everyday food supply of the people, rich and poor; hence the necessity and importance of knowing that the source from which these come is free from disease, especially that of tuberculosis. This disease tuberculosis, is capable of being entirely eliminated from our animals, provided the necessary legislation be procured. This is a subject that concerns every citizen of our country, for the feeling of uncertainty as to whether our meat, butter, etc., which we are eating does or does not contain the germs of consumption, is at least uncomfortable. The following legislation is suggested. The appointment of a "live stock sanitary commission or board" to be composed of practical and professional men not politicians. (This board should contain at

152

least one veterinary surgeon one medical practitioner, one bacteriologist.) This sanitiary board or its agents should have full power to enter all places where animals and carcases of animals are kept and to use such means as are necessary to obtain the required information as to the infection or non-infection with tuberculosis of all animals and dead meats: to enter and examine all infected places, have them cleaned and disinfected. To have power to enter all dairies, cheese and butter factories, examine thoroughly such places, stock and products thereof. To destroy all animals infected with tuberculosis, compensation being given the owners upon the valuation of the sanitary board or its agents. Suspected animals to be isolated until proved diseased or not. All products of the dairy or slaughter house found to contain disease germs to be destroyed also. Consumptive persons should be prohibited from attending animals, from milking cows, from handling in any way, milk, its products, or dishes in which the products are kept. This is a mere outline of what is needed in the way of legislation.

The necessity for the bacteriological inspection of milk and the source from which it comes that supplies our towns and cities is urgent. Tuberculous milk is a prolific source of contagion especially to young and weakly children. It is more than probable that the large mortality among the children in towns and cities is due to infected milk. In the old cities of Copenhagen and Stockholm, there is an excellent system for supplying pure, healthy milk to the consumers in those cities, which recommends itself as probably the best yet adopted in any other city, either in Europe or on this continent. The system is adopted and worked out by private companies; and the milk supplied is pure and free from disease germs. The citizens of these cities are so far in advance of our citizens that they are willing to pay the extra price necessary for this pure milk, while those who care nothing about the purity or impurity of what they eat or drink can get the article they want.

How long will it take to educate our people up to this standard? It depends, I believe, very much upon the action taken by our profession. The subject requires to be constantly kept before the public. The press, both secular and scientific should be freely used for this purpose. The legislature should be memorialized by our medical association and by our citizens. And if the profession as a body as well as individually undertake this work in earnest, I believe it will not take a very long time until we will have such a revolution as will relegate tuberculosis to a place among the rare diseases. Fifty years of prophylactic treatment. thoroughly carried out will almost if not altogether exteriminate tuberculosis,

MEDICAL PROGRESS.

NOTES, ABSTRACTS, SELECTIONS.

Surgery.

REPORTERS-J. STEWART, M. B., Halifax, MURRAY MACLAREN, M. D., M.R.C.S. St. John.

Rosenberg's researches in Anæsthesia.

The chloroform-theory of the Edinburgh School has been amply supported by the investigations of the Hyde, abad Chloroform Commission, and the experiments of Rosenberg published last year give additional proof that the respiratory centres are of paramount importance in chloroform anæsthesia.

He observed that in animals inhaling chloroform through a tracheal tube, much less disturbance of the pulse occurred than during inhalation through the nostrils. He made a large number of experiments. normal pulse tracing was obtained by a kymographion, and then chloroform was administered on a mask held over the nostrils. The pulse curve at once underwent characteristic changes becoming shorter and shallower. If now the mask was removed from the nose and held over the tube inserted in the trachea, the normal pulse was restored, or at least it became much more natural. If during inhalation through the cannula, and while the heart's action was quiet and regular, chloroform vapour was sprayed into the nostrils, the pulse at once became disturbed again, the same changes occurring in the pulse wave as those induced by irritation of the pneumogastric nerve. Rosenberg concluded that this cardiac disturbance was a reflex irritation transmitted to the centres in the medulla through the fifth nerve, the terminals of which ramify in the nasal mucous membrane, and then reflected along the pneumogastric to the heart. He argued that the application of a solution of cocaine to the mucous membrane of the nose would render it insensible to the irritating fumes of chloroform, and so the reflex loop would be broken. And on trying the experiment he found it so. After applying cocaine in this way, he found that chloroform might be administered on a mask held over the nostrils, without causing any disturbance of the pulse wave.

The same results were obtained in experimenting with ether, and it appears quite reasonable to suppose that sudden death during the administration of ether or chloroform, is due to this reflex inhibition of the heart.

Rosenberg has applied these results to surgical practice. He maintains that the application of cocaine to the nares renders anosthesia much safer, and less distressing to the patient, obviating the sensation of suffocation, shortening the period of excitement, and rendering vomiting less frequent. He advises the spraying of a few drops of a ten per cent. solution of cocaine into the nares, this may be repeated in two minutes, and then anosthesia is begun. Every half-hour a few drops more of cocaine are to be employed, about one grain of cocaine each time. Dr Gerster, of New York, (Annals of Surgery, Jan. 1896.) has made extensive trial of this method and thinks favorable of it. His paper, read at the New York Surgical Society, contains a tabular statement of the conditions present in "100 unselected and consecutive cases." He used a five per cent solution of cocaine. Dr. Willy Meyer considered the method presented great advantages, but Dr. Abbe indicated the undoubted risk of cocain-peisoning.

A very important point bearing on the "drop method" of administering chloroform, is noted by Rosenberg. Although the laryngeal nerves are so much less sensitive to the irritation of chloroform than the nasal branches of the fifth, they are affected to some extent. At the commencement of inhalation, and with every fresh addition of chloroform, there is a transient disturbance of the pulse wave, in other words, more or less inhibition of the hearts action, and this disturbance is proportional to the amount of chloroform poured on the mask. By adopting the continuous drop method, this source of disturbance is reduced to a minimum.

Schleich's "Infiltration-anæsthesia."

In the MARITIME MEDICAL NEWS for March, there was a note on this method of local amesthesia. Dr. Schleich's first paper was read about eighteen months ago, before a Medical Society in Berlin. His method appears to have been widely used. Quite recently a report has been published, of 100 cases treated in Professor Bruns, clinic at Tubingen, and including such operations as the removal of atheromatous cysts, ganglia of the wrists, epithelioma of the lips, warts, nœvi, lupus, also tenotomy, tracheotomy, circumcision, extraction of needles, removal of ingrowing toe-nail, excision of varix of the saphena vein, extirpation of a goitre, and even amputation of the arm. In the vast majority of cases, the success was complete, the operations being entirely painless. Many patients however complained of the pain caused by the injections themselves, especially in dense tissues, such as the fingers, and a burning and itching is frequently felt for a day or more. Then the cedema caused by the injection of the fluid interferes somewhat with the operator. The method appears applicable in a very large class of cases, and the exceedingly dilute solution 1 per 1000, appears devoid of danger of cocainpoisoning.

Coxa Vara.

Prof. A. Ogston, of Aberdeen, gives this name to a peculiar affection of the thigh, of which he has been taking notes for some years, and which has been independently studied by some German surgeons. It is liable to be confounded with hip joint disease, but is an affection of the neck of the femur, which becomes curved, its concavity upwards, so as to cause abduction and apparent lengthening of the limb. Dr. Ogston gives some cases with examinations and illustrations.—*Practitioner*, *April*, 1896.

Coley's Antitoxin Treatment of Malignant Tumours.

Nothing of much note has come under our notice in this connection since our January retrospect. Experiments have been carried out at Leipzig, under the direction of Prof. Thiersch, following the directions laid down by Dr. Coley, but with negative results. Thirteen cases were epithelial carcinoma and four were sarcoma. In one case of sarcoma there was improvement which lasted a long while and encouraged further experiment in sarcomata.

At the New York Surgical Society in November last, Dr. Abbe showed a child, eighteen months old, with a large sarcoma growing in the temporal region which he had attempted to remove, but found inoperable. He then began the use of the erysipelas-toxins, and these had now been used for eleven months: the tumour was smaller, and the general condition of the child was much better.

Senn, in his recent work on tumours, considers that in inoperable cases we are encouraged to make use of Coley's method.—Annals of Surgery, Jan. and Feb., '96.

Suture of Arteries.

The closure of wounds made in veins has been frequently successful, but it is only recently that cases have been reported of the successful suturing of an artery. At last three cases are now on record. One was the common iliac, another was the common femoral, and the third, lately reported by Heidenhain, the axillary, wounded during the removal of cancerous glands from the axilla. The bleeding was arrested by digital pressure, and the wound, which was longitudinal, was closed by continuous suture of catgut. The patient made a good recovery, and the axillary artery can be felt beating distinctly in the axilla.—Brit. Med. Journ., 1896; Epit., 6.

Ichthyol Irrigations in Gonorrhœa.

Dr. Canova, at the Hospital du Midi, Paris, describes his method of treating gonorrhea. "An irrigator is filled with a solution of ichthyol of the strength of 1 or 2 per cent., which is conveyed to the urethra by an india-rubber tube terminating in a nozzle, which is introduced into the urethra for 2 or 3 centimetres (about an inch) and which is so constructed as to block up the meatal orifice and so prevent the solution from escaping. The ichthyol solution is introduced into the urethra until that tube is distended to its utmost, and is then allowed to escape, a procedure which is repeated till a litre (about $1\frac{3}{4}$ pints) of the solution has been utilized."

This treatment may be employed in the acute stage, say twice a day, but if not well horne had better be postponed until the period of decline, when it generally cures rapidly. Lane, of St. Mary's Hospital, London, after an experience of this method, speaks very highly of it.—Practitioner, March. '96.

FELLOW'S HYPOPHOSPHITES!

Specific Effects and Instructions for Use.

TO STIMULATE THE APPETITE .- Take half the Tonic Dose, as directed, in very cold (not iced) water, fifteen minutes before eating.

TO STIMULATE DIGESTION AND ASSIMILATION .--- Take the remaining half of the Touic Dose, during meal-time, in water,

To INCREASE RAPIDLY IN WEIGHT, -Take the Tonic Dose, as directed, and adopt the free use of new milk in addition to the regular food.

To SUSTAIN MENTAL EXERTION .- Mix two teaspoonfuls in a tumblerful of cold water, and drink small quantities occasionally during the hours of intellectual work.

TO GIVE POWER TO THE VOCAL CHORDS .- Take the Touic Dose lifteen minutes before singing or lecturing.

Where mucous expectation is difficult, the Tonic Dose repeated every two hours will effect its removal with very little effort.

TO PREVENT RECURRENCE OF NIGHT SWEATS .- Take the Tonic Dose at each meal and at bed-time. The contractile power is imparted to the nerves, which are connected with the sweat-glands,

To PREVENT SWEATING HANDS AND FEET .- Take the Tonic Dose as directed, avoid undue excitement, and occupy the mind with pleasant unwearying pursuits.

Fon CONVALESCENCE from Typhoid and other low Fevers, and Debility from residence in hot or malarial localities, employ the Tonic Dose.

TO STRENGTHEN AND DEVELOP NURSING INFANTS, --- Let the mother take the Tonic Dose as directed with the food.

To PROMOTE SLEEP. - Take the Tonic Dose before eating. This applies particularly to sufferers from shortness of breath.

DOSES.

TONIC.—One teaspoonful at each meal in a wineglassful of water (cold). For CHILDREN, the dose should be regulated according to age, viz.: from 9 to 12, one-half. From 5 to 9, third. From 1 to 5, one-quarter. To secure the full remedial effect, ALWAYS dilute largely with cold water. one-third.

Employ the TONIC DOSE for sleeplessness, loss of memory, loss of voice, lack of energy, timidity, despondency, night sweats, dyspepsia, hysteria, hypochondria, palpitation, and interrupted action of the heart, weak respiration, and congenital incapacity.

NOTICE-CAUTION.

The success of Fellows' Syrup of Hypophosphites has tempted certain persons to offer imitations of it for sale. Mr. Fellows, who has examined samples of several of these. FINDS THAT NO TWO OF THEM ARE IDENTICAL, and that all of them differ from the original in composition, in freedom from acid reaction, in susceptibility to the effects of oxygen, when exposed to light or heat, IN THE PROPERTY OF RETAINING THE STRYCHNINE IN SOLUTION, and in the medicinal effects.

As these cheap and inefficient substitutes are frequently dispensed instead of the genuine preparation, physicians are earnestly requested, when prescribing to write "Syr. Hypophos. FELLOWS.

As a further precaution, it is advisable that the Syrup should be ordered in the original bottles: the distinguishing marks which the bottles (and the wrappers surrounding them, bear can then be examined, and the genuineness-or otherwise-of the contents thereby proved.

For Sale by all Druggists.

DAVIS & LAWRENCE CO., LTD.

Wholesale Agents, MONTREAL.

THE

Maritime Medical News.

Vol. viil

May. 1896.

JAMES MACLEOD, M.D.,..., Charlottetown, P.E.I. J. W. DANIFL, M.D., M.R.C.S. St. John, N.B. MURRAY MACLAREN, M.D., M.R.C.S.....

Communications on matters of general and local professional interest will be gladly received from our friends everywhere.

Manuscript for publication should be legibly written in ink on one side only of white paper.

All manuscript and literary correspondence to be addressed to

DR. D. A CAMPBELL. 130 Gottingen Street, Halifax.

Business correspondence to be addressed to

DR. G. M. CAMPBELL, 407 Brunswick Street, Halifax.

Editorial.

The Annual Meeting of the Nova Scotia Medical Society will be held at Sydney, on Wednesday and Thursday, July 1st and 2nd and, that of the Maritime Medical Association at Charlottetown, Wednesday and Thursday of the following week, viz.: July 5th and 9th. The Nova Scotia Medical Society elect members of the Provincial Medical Board. which with a well filled programme assures a large gathering. The Maritime Medical Association should also be well attended as the Association is well worthy of the active support of every practitioner in the three provinces. The Association has brought about not only reciprocal registration between the maritime provinces but has also helped to advance the consideration of reciprocal registration between the various provinces of the Dominion. It goes without saying that the Sydney and Charlottetown men will leave nothing undone to give all a hearty and cordial reception.

No 5

There is no reason whatever why those who go to Sydney should not also go to Charlottetown, combining needed recreation and intellectual advancement in the most happy way. Our advice would therefore be to attend the Sydney Meeting, spend Friday and Saturday in visiting points of interest in Cape Breton, then to leave Monday for Charlottetown. The "tight little island," will then look its very best. These meetings more than counterbalance any loss pecuniary or otherwise, which attendance could possibly entail. They lift a man above the monotonous routine of everyday life, they bring him in contact with his fellow workers, they help him to a more careful consideration of his cases, they supply him with new ideas or old ideas appear in a new light. Our life is all too short, and if spent in isolation and without change means serious loss not only to the individual but also to the public.

CANADIAN MEDICAL ASSOCIATION.

The Annual Meeting of the Canadian Medical Association will be held at Montreal on August 26th, 27th and 28th.

The late date is likely to ensure a large attendance from all parts of Canada, and there will be no interference with the work of Provincial Societies.

The attendance from the maritime provinces is likely to be greater than any past meeting, owing to the ease with which Montreal can be reached, and the important questions likely to come up for discussion. The subject of Inter-Provincial Registration will be thoroughly ventilated, and it is hoped that some basis of agreement may be arrived at.

Already many prominent members have announced their intention to read papers and take part in discussions.

An effort will be made to secure a cheap travelling rate.

The Secretary, Dr. Starr of Toronto, is pushing the work and will be pleased to hear from any who are likely to be present.

DANGER OF DIPHTHERIA ANTITOXIN.

Some cases recently reported, show that Diphtheria Antitoxin is not wholly free from danger.

A child of Professor Langerhans of Berlin, aged one year and nine months was given an "immunising" dose of Behring's serum, and died a

EDITORIAL.

few minutes later. The child was in good health at the time and a *post mortem* examination gave no clue as to the cause.

The sensation caused by the sudden death of the child was increased by the announcement in the press in large type that "the funeral of my beloved child *poisoned by the Behring antitoxin serum* will take place," etc.

Another sad case is related by Dr. James L. Taylor in the Journal of the American Medical Association. Some members of a family were affected with a mild form of diphtheria and an immunising dose of Behring's serum was given to a five year old boy in whom the disease had not appeared. The boy was asleep when the injection was given and up to that time he had seemed to be in perfect health, but in five minutes he was dead.

We are inclined to think that in both instances death was the result of syncope which in some instances may prove fatal even when induced by triffing causes. Such cases show that the greatest care should be taken in the use of the diphtheria antitoxia.

SMALL-POX AT GLOUCESTER, G. B.

The present outbreak of small-pox in the City of Gloucester, England, where Jenner practiced for many years and during the centenary year of the discovery of vaccination is full of instructive lessons, especially to communities where either through neglect or a feeling of security against danger a large percentage of the juvenile population are unvaccinated.

The health authorities of Gloucester failed to carry out their duty under the Vaccination Acts, for nearly ten years. As a result they find themselves face to face with one of the severest outbreaks of small-pox, which has been recorded in England for many years.

During the last seven weeks the notifications of fresh cases of smallpox in Gloucester dating from the week ending Feb. 15th, to the last of March, are as follows:

First week 9, second week 61, third week 50, fourth week 79, fifth week 130, sixth week 155, seventh week 154. Since then there has been a more rapid extension of the disease.

So far 118 deaths have been recorded, the great majority being among unvaccinated children The hospitals are crowded and even extra provision made for this has proved insufficient.

The authorities realized when too late the terrible blunder they had been guilty of. First, they urged the people to be vaccinated and revaccinated, and getting still more alarmed they finally decided to enforce the compulsory clauses of the Vaccination Acts.

The lesson of this terrible outbreak should be impressed upon those who fancy themselves secure from danger. In these maritime provinces for instance, vaccination has been neglected since the great Montreal epidemic in 1885, and we are not wide of the mark in stating that at least nineteen twentieths of our young population have not been vaccinated. At any moment the disease may make its appearance and sad havoc may follow in its train. We are pleased, therefore, to note that Dr. Carleton Jones of Halifax, has been persistently bringing this question to the notice of the public and the health authorities.

Dalbousie Eraminations.

The following persons having passed all examinations and fulfilled all other requirements of the Medical Faculty, Dalhousie University, will receive the degrees of Doctor of Medicine and Master in Surgery (M. D., C. M.) at the convocation of Dalhousie on Tuesday, the 28th: William Henry MacDonald Clara M. Olding Henry Emanuel McEwen Samuel W. Williamson. Duncan Murray Results of degree examinations-M. D., C. M., April, 1896. I.-PAST LISTS.-(Alphabetical.) PRIMARY M. D., C. M. EXAMINATION. (A)-FIRST YEAR. Armstrong, Tremaine Ernst McDonald, Daniel Atkinson, Fdward Payson McDonald, Edward Murray Brehm, Robert Almon MacKay, John St. Clair Dickey, Hugh Leverette McLean, Murdoch Thomas Forrest, William Duff Morton, Angus McDonald Fraser, Alexander Munroe, James Gilbert Goodwin, Wendell VanKleck Randall, May Leila Lange, Christian Christoph Andrew Rodgerson, James Alex. Cummings. (B)-SECOND YFAR. Archibald, Matthew George Lange, Christian Christoph Andrew Brehm, Robert Almon McDonald, Daniel Brown, Mattie Wyman McKenzie, Murdock Daniel Dorman, Oscar Chipman Morton, Angus MacDonald Fraser, Alexander Shaw, Sydney Everett Gandier, George Gaw Thompson, Alfred FINAL M. D., C. M. EXAMINATIONS (A)-THIRD YEAR. Bentley, Robie Dugwell Grierson, Robert Bissett, Ernest Eugene Lloyd, Cyrus Decker Brown, Mattie Wyman MacDonald, William Henry Dorman, Oscar Chipman Murray, Duncan Fraser, Alexander Payzant, Henry Austin Slawenwhite, Stephen Sinclair Gates, Charles Randall (B)-FOURTH YEAR. Olding, Clara Mary MacDonald, William Henry McEwen, Henry Emanuel Williamson, Samuel W.

Murray, Duncan

Book Reviews.

International Medical Annual and Practitioner, Index 1796, Fourteenth Year, New York, E. B. Treat. 8 vo., Pp. 728 Morocco Cloth \$2.75.

This is most unquestionably the best production of its kind for the general practitioner. It is small in compass yet very comprehensive. The special articles are of unusual interest and include one on the remedial value of cycling by Dr. Oscar Jennings of Paris. The work is divided into four parts: Part 1 is devoted to therapeutics: Part 2 to diagnosis, etc.; Part 3 a dictionary of new treatment while Part 4 refers to a number of subjects of interest which have cropped up during 1895. An excellent account is given of the Rontgen method of photography. The illustrations are numerous and well executed. The volume as issued is uniform with "Treat's Medical Classics."

The Virginia Medical Monthly appears in a new dress and will in future be known as the Virginia Medical Semi-Monthly. It is a well managed and interesting journal and its pages are clean and free from any objectionable features. We wish it a full measure of success.

Electricity in Electro-Therapeutics by Edwin J. Houston, Ph. D. and A. E. Kennelly, Sc. D. Pp. 412. Published by The W. J. Johnston Company, 253 Broadway, New York.

This is one of the Elementary Electro-Technical Series. It is a book which can be easily read. The fundamental electrical principles of electro therapeutics are clearly defined. The authors are peculiarly well fitted from practical work and experience in teaching to write such a work. The publisher's work has been well done in every respect. There are 138 illustrations throughout the volume.

Books and Pamphlets Received.

Perforation in Enteric Fever. Its Surgical Treatment. By Frederick Holme Wiggin, M. D., visiting surgeon New York City Hospital. Reprinted from proceedings Connecticut Medical Society, 1895.

Report of Commissioner of Public Charities, Nova Scotia, 1895.

Report of Victoria General Hospital, 1895, A. P. Reid, M. D.

Chronic Perivesical Inflammation. By Lucius Wales Hotchkiss, M. D., New York.

Laryngeal Neoplasms. By Walter F. Chappell, M. D.; New York.

The Necessity of Complete Extirpation of Tumors and the Importance of Rapid Cicatrization of the Wound. By Frederick Holme Wiggin, M. D., New York.

Sleep in its Relations to Disease of the Skin. By L. Duncan Bulkley, M. D., New York.

The Treatment of Laryngeal Tuberculosis by the Application and Submucous Injection of Creasote. By Walter F. Chappell, M. D., New York.

Report of a Case in which Laparotomy was performed for intestinal perforation occurring in the course of typhoid fever. By L. W. Hotchkiss, M. D.

Report of the Halifax Dispensary, 1895.



In deference to the growing popularity of Kola Nut and its preparations, we have for some time prepared it in the form of Compressed Tablets and a plain Elixir as well as the well-known and extensively used Fluid Extract. At the suggestion of several eminent practitioners we have devised the above combination which has given the most satisfactory results.

The introduction of Kola as an active Cerebro-Cardiac tonic and stimulant was inaugurated some years ago. Its popularity has rapidly increased until now it is recognized by the profession as a most valuable remedy in the treatment of various forms of nervous disorders. In conjunction with the invigorating action of Coca and the well merited stimulating properties of Celery, it presents a combination which we think cannot fail to enlist the attention of the medical profession, generally. This preparation is specifically indicated in cases of nervous prostration occasioned by over excitement and fatigue of mind and body, imparting to the system under extreme physical exertion and strain, a vigor and buoyancy that is most marked. Its administration will be found particularly valuable in counteracting the distre sing consequences of undue indulgence in alcoholic stimulants, smoking or other excesses, relieving the morbid depression which invariably follows; promoting a healthy tone and vigor in the patient's condition. It also exerts a direct action upon the hepatic functions, augmenting the secretion of urine, and stimulating the nervous system and heart.

In the treatment of nervous exhaustion, melancholia, and atonic dyspepsia as well as in various forms of heart disease, asthma, sea-sickness, etc., it will be found to afford great relief. The flattering reports which we have already received, regarding the therapeutic action, and the remarkable increase of its use, are sufficient to attest its undoubted merit as well as to justify the claims which we make.

Each fluid ounce contains 48 gr. Kola, 48 gr. Celery and 64 gr. Coca.

DOSE.—A dessertspoonful every two or three hours, or as may be required according to the condition of the patient; in cases of extreme prostration a tablespoonful may be given as the preliminary dose.

JOHN WYETH & BROTHER. DAVIS & LAWRENCE CO. (LIMITED), MONTREAL general agents.

Selections.

MEDICAL NOTES.

FROM THIRTY-EIGHTH REPORT OF THE NOVA SCOTIA HOSPITAL FOR THE INSANE.

We have nothing to add to the remarks in last year's report in regard to the medical treatment of epilepsy. We have gone on upon the lines referred to therein, and with about the same general average results.

We have used sulfonal freely among our excitable chronics—a class I am sorry to say steadily on the increase—and have seen no bad consequences. Our average dose is gr. xxx per diem. This is at times increased to gr. xl, and in one case gr. xc was taken by a strong robust man in two doses, with no very marked effect. We discontinue its use when ataxia shows. Speedily upon its withdrawal the patient rallies and is restored to an ordinary condition. No toxic symptoms have been seen.

In some selected cases we tried Kola as a tonic stimulant. We can report no positive results. As a hypnotic in certain cases of maniacal excitement we think a combination of paraldehyd and chloral gives better results than either drug separately. Chloralamid in doses of from grs. xxx to grs. xl we find useful in certain forms of melancholia with sleeplessness. It seems more soluble in gin than in anything else.

Believing that auto intoxication may account in many cases for some of the mental changes in our patients, we endeavour to carry out a treatment having for its object intestinal disinfection.

Copious draughts of hot water, and the free use of salol, calomel, and permanganate of potash, are frequently ordered, and when we can get the treatment faithfully and continuously tried, with appropriate dieting, the results are, in some cases, decidedly beneficial.

We have had three cases of typhoid fever during the year. The cause of the first case we can trace to nothing, unless it be a visit made by relatives of the person who subsequently developed the disease. These visitors lived in a portion of Halifax in which the disease existed, and brought fruit with them, which the patient ate. About ten days after, the first case occurred. The patient was an imbecile and could give no account of anything. She died, and an autopsy showed the ordinary lesions of the disease. The next case was in a man who worked in the wash house, and may have been infected from some of the first patient's clothing (although every effort was made to disinfect and sterilize it), and the third case was a female patient, who had rinsed out the urine stained sheets of the first patient, but who had not come in any way in contact with fecal discharges.

One patient died, the others are quite well again. We can discover nothing wrong either with our water or drainage.

COMPARATIVE VALUE OF THREE HYPNOTICS .- Bresslauer and Joachim (Centralbl. f. d. gesammte Therapie, August, 1895) compare the value of these hypnotics: (i) Sulfonal has certain disadvantages. Its action is slow, owing to its being nearly insoluble, and sleepiness rather than sleep is produced. The authors have had no bad results since they made a rule never to give it for more than three days in succession, in doses not exceeding 2.0 Gm. pro die, and to regulate the bowels and kidneys. It should be exhibited always in hot water (tea, etc.) in as good solution as possible. (ii) Trional acts excellently in neurasthenic insonnia, chronic and periodic mania, etc. The authors (contrary to the experience of many, have had good results also in melancholia, and hallucinations accompanied by violence, even 0.5 Gm. having a sedative effect. Its action is cumulative and delayed from 15 minutes to 3 or more hours after administration, but this is not nearly so marked as with Sulfonal. Sleepiness continues in some cases during the next day and even night. The following rules are necessary in its administration : (1) Trional must never be given continuously in larger doses than 1.0 to 2.0 Gm., and always in a large quantity of warm fluid-soup, tea, etc .- in which it is readily soluble. (2) After administration for four to six consecutive days, breaks of several days must be made. (3) The patient should take some natural alkaline mineral water during the course. (4) Constipation must be corrected. (5) If hamatoporphyrinuria be present, the drug must be discontinued at once, diuresis and free evacuation of the bowels obtained, and the blood neutralized with 4 to 6 Gm. sodii. bicarb. pro die. If these precautions be taken, Trional is one of the best and relatively safest hypnotics. (iii) Tetronal has all the disadvantages of Sulfonal without its power, its action being more sedative than hypnotic. If given, all the precautions necessary for Sulfonal and Trional must be taken.-British Medical Journal

LATE SUPPERS.—The old tradition that to eat anything just before going to bed was sure to produce indigestion and render sleep impossible is now happily exploded. It is not good, as a matter of fact, to go to bed with the stomach so loaded that the undigested food will render one restless, but something of a light palatable nature in the stomach is one of the best aids to quietude and rest. The process of digestion goes on in sleep with as much regularity as when one is taking violent exercise to aid it, so something in the stomach is a very desirable condition for the night's rest. Some physicians have declared, indeed, that a good deal of the prevalent insomnia is the result of an unconscious craving of the stomach for food in persons who have been unduly frightened by the opinion that they must not eat before going to bed, or who have. like many nervous women, been keeping themselves in a state of semistarvation.

Nothing is more agreeable on retiring for the night than to take a bowl of hot broth, like oat-meal gruel or class soup. It is a positive aid to nervous people, and induces peaceful slumbers. This is especially the case of cold winter nights, when the stomach craves warmth as much as any other part of the body. Even a glass of hot milk is grateful to the palate on such occasions, but a light, well-cooked gruel is better, and in our climate, during the cold months of winter, should be the retiring food of every woman who feels, as man do, the need of food at night.— *Canada Lancet.*

EXTERNAL USE OF CHLORAL HYDRATE.-Dr. Broadnax uses it in toothache.

 R Chloral hydrate, Camphor, Carbolic acid, Glycerine, aa v (5 i1).

Introduce a ball of cotton moistened with this mixture in the cavity of the tooth.

In earache:

R Chloral hydrate,

Camphor,

Carbolic acid, aa 50 (gr. xiiss).

Castor ol., 15 (3 iv).

Instill a few drops of this mixture previously warmed.—College and Clinical Record.

SELECTIONS.

EUGENE FIELD'S POEM ON THE PNEUMOGASTRIC NERVE

Upon an average twice a week, . When anguish clouds my brow, My good physician friend I seek, To know "what ails me now." He taps me on the back and chest, And scans my tongue for bile, And lays an ear against my breast And listens there awhile. Then he is ready to admit That all he can observe Is something wrong inside, to-wit : My pneumogastric nerve ! Now when these Latin names within Dyspeptic hulks like mine Go wrong, a fellow should begin To draw what's called the line. It seems, however, that this same Which in my hulk abounds, Is not despite its awful name. So fatal as it sounds : Yet of all torments known to me, I'll say without reserve. There is no torment like to thee. Thou pneumogastric nerve. This subtle, envious nerve appears To be a patient foe-It waited nearly forty years Its chance to lay me low: Then like some withering blast of hell It struck this guileless bard, And in that evil hour I fell Prodigious far and hard. Alas ! what things I dearly love-

Pies, puddings and preserves— Are sure to rouse the vengeance of All pneumogastric nerves.

SELECTIONS.

Oh, that I could remodel man !

I'd end these cruel pains By hitting on a different plan

From that which now obtains.

The stomach, greatly amplified,

Anon should occupy

The all of that domain inside

Where heart and lungs now lie. But, first of all, I should dispose

That diabolic curve

And author of my thousand woes, The pneumogastric nerve !

VACCINATION NEGLECTED .- In Europe vaccination is done with much greater thoroughness than is the rule in this country. There they vac-We vaccinate. They take pains to saturate. We do not. When cinize. they get through we find three or four sears on each arm. We are through when the patient has two scars. In view of these various facts is it surprising that we have an outbreak of small-pox every few years? The subsidence of an epidemic lulls us into the negligence of fancied security: spurious vaccinations mislead: the immunity conferred by genuine vaccination dwindles away : children are not vaccinated till they reach the school age, and many are not vaccinated then : a case of smallpox is imported, and lo ! another epidemic appears. How many lessons of this kind are necessary to arouse the medical profession to a proper sense of duty, and the community at large to a common sense appreciation of the demands of self-protection ? The experience of the world has demonstrated again and again with terrible impressiveness that so long as unvaccinated children are allowed to accumulate, and so long as people continue to neglect renewal of immunity by re-vaccination, epidemics of small-pox are certain to make their appearance. Such epidemics are a hideous disgrace to civilization. The disease is preventable. It is eradicable. And yet I question if a particle of progress has been made in the direction of eradicating it from our own country during the past quarter of a century. We do just as our predecessors did-vaccinate furiously when small-pox becomes, or threatens to become, epidemic, and then neglect vaccination until the next epidemic arrives. Carelessness is growing and the results of it are multiplying .- William E. Quine, M. D., Chicago, President Illinois State Board of Health.

MEDICO-LEGAL POINTS IN REGARD TO MALPRACTICE.-1. A physician is guilty of criminal malpractice when serious injury results on account of his gross ignorance or gross neglect. 2. A physician is guilty of criminal malpractice when he administers drugs or employs any surgical procedure in the attempt to commit any crime forbidden by statute. 3. A physician is guilty of criminal malpractice when he wilfully or intentionally employs any medical or surgical procedure calculated to endanger the life or health of his patient, or when he wilfully or intentionally neglects to adopt such medical or surgical means as may be necessary to ensure the safety of his patient. 4. A physician is civilly responsible for any injury that may result to a patient under his care, directly traceable to his ignorance or negligence. 5. A physician is expected by the law to exhibit in the treatment of all his cases an average amount of skill and care for the locality in which he resides and practices. Further than this he is not responsible for results, in the absence of an express contract to cure. 6. A physician is not relieved of his responsibility to render skilful and proper treatment, or reasonable care and attention, by the fact that his services are gratuitous. 7. A physician is not obliged to undertake the treatment of any case against his will, but having once taken charge he cannot withdraw without sufficient notice to allow his patient to procure other medical assis-A physician having brought suit and obtained judgment tance, S. for services rendered, no action for malpactice can be thereafter brought against him on account of said services. 9. A physician is relieved of all responsibility for bad results in connection with the treatment of a case when there can be proven contributory negligence on the part of the patient. 10. A physician is civilly responsible for any injury to his patient resulting from the ignorance or carelessness of his acknowledged assistants, but he is in no way responsible for their wilful criminal acts .-- The General Practitioner, American Medical Review.

BREWERS YEAST IN DIABETES.—At the French Congress of International Medicine, Cassact reported good results obtained in diabetes by administration of brewer's yeast in daily doses of one and onehalf ounces. It is readily taken, tolerance being soon established. The weight of patients increased three to eight pounds in a fortnight; strength also increased. The proportion of sugar diminished two-thirds to three-fourths in a fortnight.—Medical Times and Register. EARLY RECOMMITION OF UTERINE CANCER.—L. Kessler (St. Petersharg Med. Woch., Sept. 28, 1895.) remarks that the diagnosis of uterine carcinoma is not very difficult in the majority of cases. It is by no means always associated with cachexia, a miserable pale aspect, suffering expression of the face, frequent hemorrhages, discolored and fetid discharges, as the majority of text-books would lead one to believe. But a serous discharge, a bleeding between menstrual periods, and especially a haemorrhage after the menopause, should make one very suspicious of a malignant disease. He deprecates the practice of giving ergot or styptics in uterine hemorrhages when there is a suspicion of carcinoma, because while using these drugs the disease is progressing and valuable time is lost.—Amer. Gynec. & Obstet. Jour.

CUTANEOUS IRRITATION OF MEASLES, ETC.—Balsam of Peru is a useful addition to many ointments, both on account of its pleasant odor and because it is in itself a valuable non-irritating antiseptic. When added to vaseline it is much more readily mixed if a few drops of alcohol or caster oil are added. The following may be recommended to allay the cutaneous irritation of measles, chicken-pox, etc.:

R Lanolini puris, 5 j.
Vaselini, 5 iij.
Ol. ricini, M iij.
Aq. dest., 5 v.

Ft. ung. Sig. Apply as required.

Preparations of vaseline or parolene can have a pleasant odor given to them by the addition of a few drops of oil of wintergreen.—*Practitioner*.

COUCH-MIXTURE.—A cough-mixture containing no opiate is that of Warburton Begbie. It is thus given in the Pharmacopoeia of the Edinburgh Royal Infirmary :

R Acid, hydrocyan, dil, 5 ss.
Acid, nitric, dil, 5 iij.
Glycerini, 5 j.
Inf. quassiæ, ad 5 vj.

Ft. mist.

Sig.: A tablespoonful in a wineglass of water three times a day. It is both a sedative and tonic in cases of phthisis.—*Practitioner*. PLASTER-OF-PARIS BANDAGE—TO REMOVE EASILY.—In La Semaine Medicale, No. 3, 1895, L. Gigli recommends a plan to facilitate the disagreeable task of removing a plaster-of-Paris bandage, which is worth considering. After applying the usual layer of cotton around the limb a layer of parchment paper previously moistened and rung out is wrapped above this and then a large sized cord well rubbed with vaseline is placed upon this in the direction that one wishes to saw open the apparatus. Over this the plaster bandage is laid on. When, in the course of time, the dressing is to be removed, this cord, whose ends have been tied together, is loosened and one end tied to a thin steel wire which has been nicked at close and regular intervals and the wire drawn through. Each end of this wire is attached to a handle and with a backward and ferward motion the plaster is at once sawed through, after which the dressing may be immediately laid off.

TRIFACIAL IRRITATION.

Dr. Capp recommends the insufflation, through an ordinary insufflator or other appropriate tube, of from two to four grains of pulverized table salt, as a measure tending to give immediate relief in facial pain or headace arising from trifacial irritation from decayed teeth, eye-strain or from other causes such as ear affections, hysteria or uterine reflexes. The measure was first applied, according to the author, by Leslie, and published in the *Edinburgh Medical Journal*; the latter had successfully employed in the treatment of obstinate and long-standing cases, as well as acute neuralgia, headache, faceache, earache, toothache and bronchial asthma. The application causes about the same temporary discomfort as would a pinch of snuff, but is not followed by bad results, and is usually successful.—*Texas Medical Journal*.

ITCHING IN ECZEMA.-

- k Chloral hydrate,
 Camph. pulv., aa 5 ss.
 Acidi carbolici, gtt. x.
 Balsam Peru, 5 j.
 Menthol, 9 j.
 - Ung zinci oxidi, q. s., ad. 5 j.

M. Ft. Ungent. Sig. Apply morning and night .-- Clinique.

WARM SALT BATHS IN THE TREATMENT OF NIGHT-SWEATS IN PHTH-ISIS.—The treatment of night-sweats in phthis is a question which has received much attention from the profession at large during recent years but the result as yet has not been highly satisfactory; many drugs have been proposed and tried in turn, and though some have proved successful in isolated cases, none have met with lasting favor.

Seeing the failures of internal remedies Vintras naturally sought another field of investigation. Bearing in mind the beneficial action of saline baths on the scrofulous diathesis generally, and imbued with a firm belief in the direct association between scrofula and phthisis in the light of cause and effect, he determined to try what influence such baths might have in improving the condition of patients suffering from consumption.

The result was the finding of an almost sure means of checking the night-sweats of this disease, and moreover, as anticipated, of determining in each case an amelioration of the general condition so marked as to encourage the author in calling particular attention to the use of these baths.—*Ther. Guzette.*

MEDICAL MEN TO AVOID.—The one who has acute exacerbations of insanity when exposed to any new fad. The one who is always successful with all his difficult operations. The one who always sees hundreds of cases of a rare disease. The one who can always match your case and improve on your treatment. The one who always finds you have omitted something in the examination of your case. The one who thinks he can talk well, and is always ready to discuss any paper of the evening. The one who is always the first to do the new operation. The one who is in a chronic fear of being anticipated in his important discoveries. The one who in consultation feels it his conscientious duty to explain to the patient why he differs with the attending physician.—Med. Record.

GONORRHEA IN WOMEN.—In genorrhea urethral and vesical irrigation should be made with a solution of potassium permanganate, 1 per 1000 to 1 per 2000, according to the case. The quantity at each irrigation should be at least one litre. The irrigation should be practiced every day, the usual duration of treatment being from ten days to two weeks, or thereabouts.—Cumston, N. Y., Med. Record. TREATMENT OF HEMORRHOIDS.—Dr. Schmey recommends a simple means of treating hemorrhoids which he has successfully employed in a number of cases, three of which are reported in detail. It consists in painting the nodules once daily with a 2-per-cent. solution of nitrate of silver, which causes a gradual reduction in size without the least pain. In the cases reported the tumors had entirely disappeared in the course of one or two weeks. As there are many patients who positively refuse operative treatment, this new procedure is well worthy of attention.— International Journal of Surgery.

A CLINICAL STUDY OF ANTIKAMNIA.—The New York Medical Record contains an exhaustive article under the above caption by Samuel Wolfe, A. M., M. D., Physician to the Philadelphia Hospital; Neurologist to the Samaritan Hospital, Philadelphia. He summarizes as follows:

"I feel justified from my experience, to formulate the following conclusions:

"That antikamnia is valuable for reducing temperature in febrile complaints.

"That it is of service in many forms of pain connected with febrile diseases.

"That it has a field of use in rheumatic and gouty affections.

"That in neuralgic and myalgic pains, it is not only palliative, but along with other measures, assists in ultimate cures.

"That in neurasthenia, hysteria and migraine, it is a valuable adjuvant to the other recognized therapeutic measures.

"That in organic nervous diseases, it has a field of application.

"That it is the least depressing of all the drugs that can exercise so extensive a control of pain, and also least disturbing to the digestive and other organic functions." He further states:

"The scientific physician prefers always to treat a cause or condition, rather than a mere symptom. If he can remove pain, by abolishing its cause, he will do so, rather than to blunt the sensory structures so that the pain is not felt. The demand for relief from mere symptoms, however, frequently becomes imperative, and this is especially the case when pain is present. We would cease to respect the physician, who in the presence of an acute agonizing pain, which mechanical or other means could not quickly relieve, who would withold the hypodermic morphia. On the other hand, we applaud the sentiment which seeks for measures to combat this symptom, carring with them less of the remote dangers, which are inherent in the frequently repeated and long continued use of opiates."

1866 to 1896.

A Record Unsurpassed in Medical Annals.

"H. V. C."

HAYDEN'S VIBURNUM COMPOUND,

A Special medicine which has increased in demand for THIRTY YEARS, and has given more universal satisfaction in that time, to physician and patient than any other remedy in the United States, especially in

THE AILMENTS OF WOMEN, in and OBSTETRIC PRACTICE.

For proof of the above statements we refer to any of the most eminent physicians in this country, who will endorse our record.

NON TOXIC, perfectly safe, prompt and reliable. Send for our new HAND BOOK, free to physicians.

All druggists, everywhere. Caution. avoid the Substitutor.

NEW YORK PHARMAGEUTISAL COMPANY,

BEDFORD SPRINGS, MASS.

1896.

Maritime Medical Association.

SIXTH ANNUAL MEETING.

The Annual Meeting will be held in Charlottetown, P. E. I., on Wednesday and Thursday, July 8th and 9th, commencing at 10 a. m. on Wednesday.

Extract from Constitution :

"All registered Practitioners in the Maritime Provinces are eligible for membership in this Association."

Railway fares at reduced rates. Get Certificates at starting point.

P. CONROY, M. D.,

GEO. M. CAMPBELL, M. D.,

President, CHARLOTTETOWN, P. E. I. Hon. Secretary,

HALIFAX, N. S.

WHEELER'S TISSUE PHOSPHATES

WHEELER'S COMPOUND ELIXIR OF PHOSPHATES AND CAL'SAYA. A Nerve Food and Nutri-tive Tonic for the treatment of Consumption, Bronchitis, Scrofula, and all forms of Nervous Debility. This elegant preparation combines in an agreeable Aromatic Cordial, acceptable to the most irritable con-ditions of the stomach: Cone-Calcium, Phosphate Ca., 2PO, Sodium Phosphate Na., ftPO,, Ferrous Phos-phate Feg. 2 PO, Trihydrogen Phosphate II PO, and the active Principals of Calisaya and Wild Cherry. The special indication of this combination is Phosphate in Spinal Affections, Caries, Necrosis, Unu ni-ted Photophone Depulse and Chelder Depulsion. Deceded Depulsion.

The special indication of this combination is Phosphate in Spinal Affections, Caries, Necrosis, Unu ni-ted Fractures, Marasmus, Poorly Developed Children, Retarded Deutition, Alcohol, Opium, Tobacco Habits Gestation and Lactation to promote Development, etc., and as a physiological restorative in Sexual De-bility, and all used-up conditions of the Nervous system should receive the careful attention of the rapeutists NOTABLE PROPERTIES,—As reliable in Dysperpsia as Quinine in Agne. Secures the largest percent-age of benefit in Consumption and all Wasting Diseases, by determining the perfect digestion and as-similation of food. When using it, Cod Liver Oil may be taken without repugnance. It renders success possible in treating chronic diseases of Women and Children, who take it with pleasure for prolouged periods, a factor essential to go-d-will of the patient. Being a Tissue Constructive, it is the best general utility compound for Tonic Restorativ-purposes we have, no mischievous effects resulting from exhibiting it in period. it in any possible morbid condition of the system.

Phosphates being a NATURAL FOOD PRODUCT no substitute can do their work.

Dose. — For an adult, one table spoonful three times a day, after eating; from 7 to 12 years of age, one dessert-spoonful; from 2 to 7, one teaspoonful. For infants, from five to twenty drops, according to age. Prepared at the Chemical Laboratory of T. B. WHEELER, M. D., Montreal, P. Q.

for To prevent substitution, put up in bottles only, and sold by all Druggists at ONE DOLLAR.

BELLEVUE HOSPITAL MEDICAL COLLECE, CITY OF NEW YORK. Sessions of 1896-97.

The REGULAR SESSION begins on Monday, September 21, 1896, and continues for twentysix weeks. During this session, in addition to the regular didactic lectures, two or three hours are daily allotted to clinical instruction. Attendance upon three regular courses of lec tures is required for graduation. The examinations of other accredited Medical Colleges in the elementary branches, are accepted by this College.

The SPRING SESSION consists of daily recitations, clinical lectures and practical exercises. This session begins March 22, 1897, and continues until the middle of June.

The CARNEGIE LABORATORY is open during the collegiate year, for instruction in microscopical examinations of urine, practical demonstrations in medical and surgical pathology, and lessons in normal histology and in pathology, including bacteriology.

For the annual Circular, giving, in full, requirements for graduation and other information, address Prof. AUSTIN FLINT, Secretary, Bellevue Hospital Medical College, foot of East 26th Street, New York City.

H.W. CAMERON,

Pharmaceutical Chemist and Druggist.

219 BRUNSWICK STREET, HALIFAX, N. S.

PURE DRUGS, CHEMICALS, RUBBER GOODS, TRUSSES, ATO-**MIZERS, CLINICAL THERMOMETERS, HYPODERMIC SYRINGES,**

BANDAGES, ANTISEPTIC GAUZES, Etc.

Physieians Supplies a Specialty

Orders by mail promptly attended to.

TELEPHONE 339.

NIGHT BELL AT DOOR.

HALIFAX MEDICAL COLLEGE. HALIFAX, NOVA SCOTIA. Twenty-Eighth Session, 1896-97.

THE MEDICAL FACULTY.

THE MEDICAL FACULTY.
ALEX. P. REID, M. D., C. M.; L. R. C. S. Edin.; L. C. P. & S. Can.; Emeritus Professor Medicine and Professor of Medical Jurisprudence.
WM. B. SLAVTER, M. D.; M. R. C. S. Eng.; L. R. C. P. Lon.; F. O. S. Dub.; Emeritus Professor of Obstetrics and Gynaecology.
EDWARD FARRELL, M. D., Professor of Surgery and Clinical Surgery.
JOHN SOMERS, M. D., Professor of Surgery and Clinical Surgery.
JOHN SOMERS, M. D., Professor of Surgery and Clinical Surgery.
JOHN SOMERS, M. D., Professor of Surgery and Clinical Surgery.
GRORGE L.SINGLAR, M. D., Professor of Nervons and Mental Diseases,
DONALD A. CAMPBELL, M. D., C. M.; Professor of Medicine and Clinical Medicine.
A. W. H. LANNSAY, M. D. C. M.; Professor of Materia Medica.
F. W. GOODWIN, M. D., C. M.; Professor of Materia and Gynaecology
STEPHEN DODGE, M. D., Professor of Ophthalmology and Otology.
MURNOCH CHISHOLM, M. D., C. M.; L. R. C. P., Lond.; Professor of Clinical Medicine and Therapeutics. Therapeutics. Therapeutics. NORMAN F, CUNNINGHAM, M. D., Adjunct Professor of Surgery. WILLIAM TORIN, F. R. C. S., Irc., Professor of Laryngology and Rhinology. G. CARLETON JONES, M. D., C. M.; M. R. C. S., Eng.; Professor of Diseases of Children. LOUIS M. SILVER, M. B., C. M., Edin.; Professor of Physiology.

LECTURERS, DEMONSTRATORS, ETC.

GEO, M. CAMPBELL, M. D., Lecturer and Demonstrator of Histology.
W. D. FINN, M. D., Lecturer and Demonstrator of Pathology.
F. U. ANDERSON, L. R. C. S., L. R. C. P. Ed.: M. R. C. S. Eng.; Demonstrator of Anatomy,
C. E. PUTTNER, P. M., Instructor in Practical Materia Medica.
W. H. HATTIE, M. D., C. M., Lecturer on Bacteriology and Hygiene.
W. H. HATTIE, M. D., C. M., Lecturer on Bacteriology and Hygiene.
W. M. HATTIE, M. D., C. M., Lecturer on Medical Jurgiene.
W. H. HATTIE, M. D., C. M., Class Instructor in Practical Surgery.
MONTAGUE A. B. SMITH, M. D., Class Instructor in Practical Medicine.
C. DICKIE MURRAY, M. B., C. M., Edin, : Lecturer and Demonstrator of Pathological Histology.
JOHN STEWART, M. B., C. M., Edin, : Lecturer on Anatomy.

EXTRA MURAL LECTURER.

GEORGE LAWSON, PH. D., etc., Professor of Chemistry and Botany at Dalhousie College.

FACULTY OF PHARMACY.

AVERY F. BUCKLEY, L. PH., Lecturer on Pharmacy, F. W. GOODWIN, M. D., C. M., Lecturer on Materia Medica. G. M. CAMPBELL, M. D., Instructor in Microscopy, GEORGE LAWSON, PH. D., etc., Professor of Chemistry and Botany, ALBERT H. BUCKLEY, PH. M., Examiner in Mat, Med, and Botany, W. H. SIMPSON, PH, G., Examiner in Chemistry.

The Twenty-Eighth Session will open on Wednesday, Oct. 2nd, 1896, and continue for the

The Twenty-Eighth Session will open on wennesday, oct. 2nd, 1836, and continue for the seven months following. The College building is admirably suited for the purpose of medical teaching, and is in close proximity to the Victoria General Hospital, the City Alms House and Dalhousie College. The recent enlargement and improvements at the Victoria General Hospital, have increased the clinical facilities, which are now unsurpassed, every student has ample opportunities for practical work.

The course has been carefully graded, so that the student's time is not wasted,

The following will be the curriculum for M. D., C. M. degrees: 1st YEAR.—Inorganic Chemistry, Anatomy, Practical Anatomy, Botany, Histology. (Pass in Inorganic Chemistry, Botany, Histology and Junior Anatomy.)

2ND YEAR —Organic Chemistry, Anatomy, Practical Anatomy, Materia Medica, Physiology, Embryology, Pathological Histology, Practical Chemistry, Dispensary, Practical Materia Medical (Pass Primary M. D., C. M. examination.)

3RD YEAR —Surgery, Medicine, Obstetrics, Medical Jurisprudence, Clinical Surgery, Clinical Medicine, Pathology, Bacteriology, Hospital, Practical Obstetrics, Therapeutics. (Pass in Medical Jurisprudence, Pathology, Materia Medica and Therapeutics.)

4TH YEAR.—Surgery, Medicine, Gynacology and Diseases of Children, Ophthalmology, Clinical Medicine, Clinical Surgery, Practical Obstetrics, Hospital, Vaccination. (Pass Final M. D., C. M Exam.)

Fees may now be paid as follows: One payment of

I

Two of

			Three	of	-			. /	-		÷	-	2		.90
Instead	of by	class	fees.	Stu	den	ts	ma	۲.	how	ever.	still	pay	bv	elass	
For	furth	er inf	ormat	ion :	and	a	nnı	ial	ann	ound	emer	nt. a	กกไข	v to	

G. CARLETON JONES, M. D.,

-

Secretary Halifax Medical College.

\$250 00

130 00

90 00



JAMES BOWES & SONS.

Wно Bings?

Knowles',

COR. GEORGE & GRANVILLE STS. HALIFAX.


Write for Prices, &c., for Lancet, Journals, Charts, MEDICAL NEWS, &c., &c., &c.



CAN SUIT YOU.

ane ionest . who have bad near ience in the patent business. tions strictly confidential. A. Handbool formation concerning Patents and how A. Handbook of Inain them sent free. Also a catalogue of mechan-

The abelia scientific books sent free. Patents taken through Munu & Co. re special notice in the Scientific American. thus are brought widely before the public out cost to the birmates while before the public special notice in the Scientific American, and thus are brought widely before the public with-out cost to the inventor. This splendid paper, issued weekly, elegantly illustrated, has by far the largest circulation of any scientific work in the world. \$3 a year. Sample copies sent free. Building Edition, monthly, \$2.50 a year. Single copies, 2.5 cents. Every number contains beau-tiful plates, in colors, and photographs of new houses, with plans, enabling builders to show the latest designs and sceure contracts. Address MUNN & CO., NEW YORK, **361** BROADWAY. and



JAMES BOWES & SONS, PRINTERS. 142 HOLLS STREET, HADIFAX.

Asthma. Consumption. Bronchitis.

THE AMICK CHEMICAL TREATMEN

CURES THESE DISEASES WHEN ALL OTHERS FAIL.

More than 100.000 cases treated by More than 40.000 Physicians. Largest Percentage of Actual Cures Known. Merits of Method now fully Established by unimpeachable evidence open to all. The medicines are the best and purest drugs science can produce. Physicians may prescribe them with implicit confidence and with absolute certainty of better results than may be obtained from any other known line of treatment.

THE AMICK CHEMICAL COMPANY, 166 West Seventh Street, Cincinnati, Ohio.

DR. LAPTHORN SMITH'S PRIVATE HOSPITAL

MIDWIFERY AND DISEASES OF WOMEN, 250 BISHOP STREET, MONTREAL.

Dr. Lapthorn Smith announces to the medical profession that he has opened a Private Hospital for Obsterical and Gynacological cases. For particulars as to weekly charges, address

DR. LAPTHORN SMITH, Montreal.

PRIVATE HOSPITAL

FOR DISEASES OF WOMEN,

AND FOR CASES

REQUIRING SURGIGAL GREAMMENN, 64 Argyle st., Halifax.

Dr. Slayter announces to the Medical Profession and to the Public that he has opened a Private Hospital at the above address.

Trained Nurses, Electric Lighting, and all Modern Conveniences. Moderate charges.

For Information and Terms, address

THE MATRON,

Or DR. SLAYTER, 76 Morris Street. Private Hospital, 64 Argyle St., Halifax.



Z.7.1

Returning prosperity will make many rich, but nowhere can they make so much within a short time as by successful Speculation in Grain, Provisions, and Stock.

SIO.⁶⁰ FOR EACH DOLLAR INVESTED can be made by our Systematic Plan of Speculation

originated by us. All successful speculators operate on a regular system.

It is a well-known fact that there are thousands of men in all parts of the United States who, by systematic trading through Chicago brokers, make large amounts every year, ranging from a few thousand dollars for the man who invests a hundred or two hundred dollars up to \$50,000 to \$100,000 or more by those who invest a few thousand.

It is also a fact that those who make the largest profits from comparatively small investments on this plan, are persons who live away from Chicago and invest through brokers who thoroughly understand systematic trading.

Our plan does not risk the whole amount invested on any trade, but covers both sides, so that whether the market rises or falls it brings a steady profit that piles up enormously in a short time.

WRITE FOR CONVINCING PROOFS, also our Manual on successful speculation and our Daily Market Report, full of money-making pointers. ALL FREE. Our Manual explains margin trading fully. Highest references in regard to our standing and success.

For further information address

THOMAS & CO. Bankers and Brokers, 241-242 Rialto Building, CHICACO, ILL.





Wine and Spirit Merchant,

ST. JOHN, N. B.

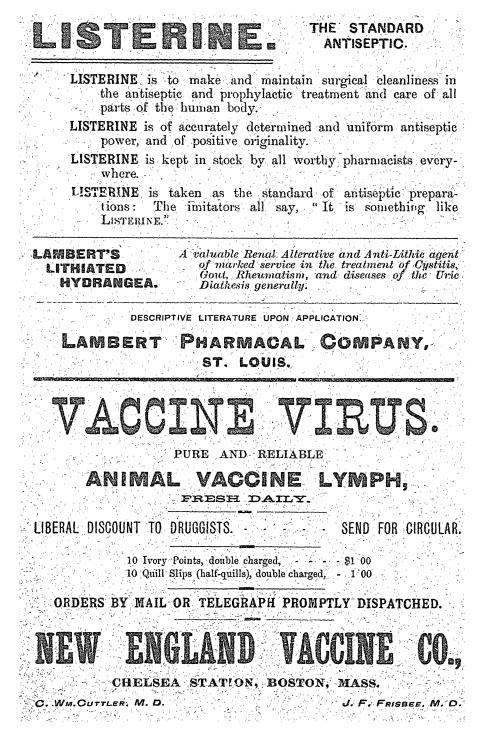
A Complete Assortment of:-

ALES, LAGERS; PORT, SHERRY, MADEIRA, CLARET, BUR-GUNDY and CHAMPAGNE WINES; SCOTCH, IRISH, WELSH, BOURBON and RYE WHISKIES, BRANDIES, Etc., Etc.,

From the Most Reputable Distillers and Vine Growers of the World.

Recommended for Medicinal Purposes being guaranteed Absolutely Pure.

MAIL AND EXPRESS ORDERS SOLICITED.



A Powerful

Taka-Diastase

Starch-Digestant.

Acts more vigorously on starch than does pepsin on proteids.

Pepsin is In the digestion of starchy foods. of no Value

For the relief of Amylaceous Dyspepsia

If you will cut out and send in the attached coupon we shall be very glad to forward you by return mail our literature upon the subject, accompanied by REPORTS OF CASES.

PARKE, DAVIS & COMPANY,

WALKERVILLE, ONT.

GENTLEMEN :--Please send me detailed information upon Taka-Diastase, with Reports of Cases.

Name

Laviline Mcilical

Street and No.

City _____

Province

영화에서 영화가 많이 집중했다. 영향 영향 위

M. D.

Taka=

Diastase