Technical and Bibliographic Notes / Notes techniques et bibliographiques

Canadiana.org has attempted to obtain the best copy available for scanning. Features of this copy which may be bibliographically unique, which may alter any of the images in the reproduction, or which may significantly change the usual method of scanning are checked below.

Canadiana.org a numérisé le meilleur exemplaire qu'il lui a été possible de se procurer. Les détails de cet exemplaire qui sont peut-être uniques du point de vue bibliographique, qui peuvent modifier une image reproduite, ou qui peuvent exiger une modification dans la méthode normale de numérisation sont indiqués ci-dessous.

	Coloured covers / Couverture de couleur		Coloured pages / Pages de couleur
	Covers damaged / Couverture endommagée		Pages damaged / Pages endommagées
	Covers restored and/or laminated / Couverture restaurée et/ou pelliculée		Pages restored and/or laminated / Pages restaurées et/ou pelliculées
	Cover title missing / Le titre de couverture manque	\checkmark	Pages discoloured, stained or foxed/ Pages décolorées, tachetées ou piquées
	Coloured maps /		Pages detached / Pages détachées
	Cartes géographiques en couleur	\checkmark	Showthrough / Transparence
	Coloured ink (i.e. other than blue or black) / Encre de couleur (i.e. autre que bleue ou noire	e) 🗸	Quality of print varies / Qualité inégale de l'impression
	Coloured plates and/or illustrations / Planches et/ou illustrations en couleur Bound with other material /		Includes supplementary materials / Comprend du matériel supplémentaire
	Relié avec d'autres documents Only edition available / Seule édition disponible		Blank leaves added during restorations may appear within the text. Whenever possible, these have been omitted from scanning / II se peut que
	Tight binding may cause shadows or distortion along interior margin / La reliure serrée peut causer de l'ombre ou de la distorsion le long of marge intérieure.		certaines pages blanches ajoutées lors d'une restauration apparaissent dans le texte, mais, lorsque cela était possible, ces pages n'ont pas été numérisées.
/	Additional comments / Continuor	us pagination.	

Journal of Medical and Surgical Science. Mouthly Criticism and Aews.

(Index next page.)

Vol. XV. No. 6.

TORONTO, FEBRUARY, 1883.

Price 30 Cents, \$3 per Annum

. The LANCET has the largest circulation of any Medical Journal in Canada.

PHYSICIANS. TO

fluid drachin contains 15 grs. each of pure Brom. Potas. and purified Chloral, and | gr. BACH of gen. imp. ext. Cannabis Ind. and Hyoscyam.

One-half to one fluid drachm in water or syrup every hour until sleep is produced.

BROMIDIA is the Hypnotic par excellence. It produces refreshing BROMIDIA is the Hypnotic par execuence. It produces refreshing sleep, and is exceedingly valuable in sleeplesness, nervousness, neuralgia, headache, convulsions, colic, etc., and will relieve when opiates fail. Unlike preparations of opium, it does not lock up the secretions. In the restlessness and delirium of fevers it is absolutely invaluable.

P. H. DAVENPORT, M.D., Boston, Mass.

Asst. in Gynecology, Harvard University Medical Dep's.

J. K. BAUDJY, A. M., M.D., LL.D., St. Louis, M.

Prof. Nervous and Mental Diseases, Mo. Medical College.

L. C.L. BOISLINIERS, M.D., LL.D., St. Louis, Mo. Prof. of Obstetrics and Diseases of Women, St. Louis Medical Col.

J. S. JEWELL, A.M., M.D., Chicago, Ill. Ed. "Journal of Mental and Nervous Diseases," and Prof. Nervous and Mental Diseases, Chicago Medical College.

H. M. LYMAN, A.M., M.D., Chicago, Ill.

Prof. Paysiology and Diseases of the Nervous System, Rush Me dical College.

D. R. BROWER, M.D., Chicago, Ill.

Ed. "Caicago Medical Journal and Examiner," and Prof. Nervous and Mental Diseases, etc., Woman's Medical College.

L N. DANFORTH, M.D., Chicago, Ill.

Prof. Pathology and Diseases of the Kilneys, Woman's Hospital, Medical Dilege; Pesident and Lecturer on Pathology, Spring Faculty, Rush Medical College.

D. D. BRAMBLE. M.D., Cincinnati, O.

Dean; Prof Principles and Practice of Surgery and Clinical Surgery, Cincin acti College Medicine and Surgery.

WM. CLENDENIN, M.D., Cincinnati, J.

Prof. Descriptive and Surgical Anato ny, Miami Medical College.

J. B. MARVIN, M.D., Louisville, Ky.

Prof. Clanistry, etc., in 1 Hi ited Lecturer on Nervous Diseases, Hospital College of Medicine.

W. B. FLETJHER, M.D., Indianapolis, Ind.

Prof. Physiology, Hygiene, and Clinical Medicine, Medical College of Indiana.

W. J. SCOFF, M.D., Cleveland, O.

Principles and Practice of Melicine, Medical Department, Wooster University.

H. H. POWELL, M.D., Cleveland, O.

Prof. Obstetrics and Diseases Children, Cleveland Medical College.

FORMULA.—Iodia is a combination of active principles obtained from the green roots of STILLINGIA, HELONIAS, SAXIFRAGA, Menispermum, and Aromatics. Each fluid drachm also contains five grains IOD. POTAS, and three grains PHOS. IRON

DOSE.—One or two fluid drachms (more or less as indicated) three times a day, before meals.

IODIA is the ideal Alterative. It has been largely prescribed in

Syphilitic, Scrofulous, Cutaneous, and Female Diseases, and has an established reputation as being the best alterative ever introduced to the Profession.

W. H. BYFORD, A.M., M.D., Chicago, III.
President and Prof. Obstetrics, Woman's Hospital Medical College;
Prof. Gynecology, Rush Medical College.

CARL SEILER, M.D., Philadelphia, Pa.

Late Director of the Microscopical and Biological Section of the
Academy of National Science of Phila.—Lecturer on Diseases of the Throat, University of Pennsylvania.

RICHARD McSHERRY, M.D., Baltimore, Md.

Prof. of Principles and Practice of Medicine, University of Maryland Medical Department.

. F. BEVAN, M.D., Baltimore, Md. Prof. of Anatomy, Genito-Urmary, and Orthopedic Surgery, College Physicians and Surgeons.

M. KING, A.M., M.D., St. Louis, Mo.
Prof. Physiology and Clinical Medicine, St. Louis College of Physicians and Surgeons.

. S. BARNES, M.D., St. Louis, Mo. Prof. Obstetrics and Diseases of Women, St. Louis College Physicians and Surgeons.

D. PALMER, M.D., Cincinnati, O. Prof. Medical and Surgical Diseases of Women, and Clinical Gyne-cology, Medical College of Ohio. A. LARRABEE, M.D., Louisville, Ky.
Prof. of Materia Matica and Therapputies, and Clinical Lecturer on
Diseases of Children, Hospital College of Medicine.

M. F. COOM IS, M.D., Louisville, Ky.
Prof. of Physiology and Ophthalmology in the Kentucky School of

Medicine.

DOVERLY CHRIST, M.D., Indianabilis, Ind. Prof. Materia Medica and Thorapeutics, Contral College Physicians and Surgeons,

N. W. WEBBER, M.D. Detroit, Mich. Prof. Medical and Surgical Diseases of Women, and Clinical Gyne-

cology, Detroit Medical College.

A. Mc JORKLE, M.D., Brooklyn, N.Y.

Prof. Materia Medica and Therapeutics, Long Island College
Hospital.

Hospital.

J. M. BIGELOW, M.D., Albany, N.Y.
Prof. Materia Medica and Phoraportics, Albany Medical College,
J. L. WHIFE, M.D., Bloomington, Ill.
Ex-President Illinois State Medical Society.

Complaints have been made to us by physicians that some dishonest druggists substitute an inferior preparation made by themselves when BROMIDIA is prescribe 1. Physicians are cautioned to look out for these substitutions, because the lives of their patients may be enlargered and their own reputation injured as well as ours. We have employed detectives, and shall protect our rights to the fullest extent of the law.

BATTLE & Co., Chemists, 116 Olive Street, St. Louis, Mo.

INDEX TO CONTENTS.

	\$•
ORIGINAL COMMUNICATIONS. Clinic on Intercostal Neuralgia, Acute Pleurisy, with effusion, Mitral Insufficiency, and Croupous Bronchitis—By S. S. Burt, M. D., New York	Treatment of enlarged tonsils - The "Salisbury" treatment of Phthisis—Safety Hypodermic Injector—Acute Miliary Tuberculosis—Atropia for ear-ache—Puerperal Fever—Linear Incision for cancer of the rectum—Easy method of extirpating small tumors and ulcers—Gelseminum in Tetanus—Banting outdone—Sodium Sulphocarbolate in vomiting—Novel use for Pepsine—Hydrobromate of iron in chorea—Treatment of Erysipelas—Ether spray an immediate cure in Neuralgia—Cough of Phthisis—Anti-Asthmatic Mixture—Restoration of frozen persons—To remove freckles—Nervous debility177-18
Semper Paratus—Syntax	EDITORIAL.
Naso-Oral Respirators	adii onina
REPORTS OF SOCIETIES.	Overwork and underwork
Toronto Medical Society	Professional Responsibilities 187
Ontario Board of Health	Nature of Puerperal Septicemia—Malaria in skin diseases—
SELECTED ARTICLES.	City Board of Health—The Kingston Embroglio—Trinity Medical College—Appointments—Bathurst and Rideau Medi-
Chronic Alcoholism	cal Association - The United States Dispensatory Prevention
Cancer of the Stomach - Pepper	of Blindness-Journalistic Changes-Canadian Volunteer Sur-
Complicated case of Inguinal Hernia—Bell	geons - Defective Vital Statistics - Removals - Removal of the Gall-Bladder - The treatment of Fibroids of the Uterus - Pre-
Indications for the use of Digitalis – Fothergill	sentation—Bishop's Medical College Annual Dinner—Ontario
Diseases of the Heart—Balfour	Board of Health—Peterboro' Waterworks—Horsford's Acid
Hystero-Trachelorrhaphy—Rules for examination of urine—Se-	Phosphate - British Diplomas - Parliamentary - Coroner 188-191
quel of a memorable operation—Eczema, (Hutchinson)—Myx-	Books and Pamphlets
ædema, (Hamilton)—The bacillus—Spoon in the Stomach—	Births, Marriages and Deaths

W. H. Schieffelin & Co.'s

SOLUBLE PILLS AND GRANULES.

Unequalled for Purity in Composition, Solubility in Coating, Uniformity in Size. Perfection in Form and Finish.

The marked increase during the past few years in the demand for Pills made in accordance with the U. S. Pharma copeia, and other recognized formulas, induced us, some time since, to commence their manufacture in our own labora tory, and we are now furnishing Coated Pills, which, for beauty of finish, solubility, and general excellence are unequaled. We desire to call the attention of physicians and others to the following points:

- 1. The best materials are used in their manufacture.
- 2. No article required by a formula is omitted on account of its high cost.
- 8. No Pills are deficient in weight.
- 4. The Pills are Coated while soft.
- 5! There is but one Coating, which is perfectly soluble, and there is no sub-coating of resinous character.
- 6. The Coating is so thin that the Pills are not perceptibly increased in size, and yet it is entirely sufficient to protecthe Pills from atmospheric influences; and effectually covers any nauseous taste, thus rendering the Pill easy to be swallowed.
- 7. The Coating is so transparent as to clearly reveal the color of the mass.
- S. Their solubility is not impaired by age.
- 9. The various masses are so thoroughly worked that the materials are perfectly distributed.
- 10. The excipients are peculiarly adapted to the permanent solubility of the mass and its efficient therapeutic action

Particular attention is called to our GRANULES of MORPHINE, STRYCHNINE. ARSENIOUS ACID, and other powerful remedies, which are prescribed in minute doses. The desirability of having these medicines in this shape, accurately weighed and ready for administering, has long been recognized.

Securately weighed and ready for administering, has long been recognized.

We also offer a line of GRANULES of RHUBARB, IPECAC, OPIUM, CAMPHOR, and other simple agents in such minute divisions that they can be administered in almost any required proportions. We have taken every precaution to insure accuracy in weight, and can give assurance that in this, as in other particulars, they can be implicitly relied apon.

W. H. SCHIEFFELIN & CO., New York.

N.B.—We have made arrangements with Messrs. Lymans, Clare & Co., of Montreal, whereby they can supply them upon most favourable terms.

NEW BOOKS FOR THE PROFESSION.

Willing & Williamson

Will mail any work in this list, on receipt of the price, postpaid.

BARTHOLOW	's Practice of	F MEDICINE	, cloth						:	\$ 5	00
"	"•	66	leather							6	00
STEPHEN SI	MITH'S MANUA	L OF OPERA	tive Sur	GERY,	cloth			••		4	00
NETTLESHIP	's Guide to	Disease s of	тне Ече	, cloth						2	00
JACOBI ON	Diphtheria, o	cloth	•••							2	00
BEARD ON	Nervous Exh	AUSTION								2	00
HARILLAND HALL'S DIFFERENTIAL DIAGNOSIS: A Manual of the Comparative Semeiology of the more important Diseases; 2nd edition, with exten-											
sive	additions	•••	•••	•••	•	• •				2	00
	HILL'S CLINIC			EASES	PECU	JLIAR	то	Wo	MEN;	2	25
MacMunn's	THE SPECTR	OSCOPE IN M	ledicine,	with o	coloui	red p	olates				00
SCHAFER'S I	PRACTICAL HI	STOLOGY								2	00
ROBINSON O	ON NASAL CAT	ARRH				•••				I	75
ATKINSON'S THERAPEUTICS OF GYNÆCOLOGY AND OBSTETRICS, comprising the Medical, Dietetic, and Hygienic Treatment of Diseases of Women, as set forth by distinguished contemporary specialists											
			• •	•			••		••	3	00
Ringer's H	AND-BOOK OF	THERAPEUTI	ics; 8th e	dition		• •		• •		4	50
Емметт'я Р	RINCIPLES ANI	PRACTICE	of Gynæ	COLOG	Y; cl	oth	••		••	5	00
"	"	"		"	le	eathe	r	••		6	00
GANT'S SUR	GERY; new ed	ition, 2 vols							•••	9	50
Physicians'	VISITING LIST	s for 1883.									

A complete reference Catalogue of English, American, and Canadian Medical Works, giving dates of last edition, etc., may be had on application

Willing & Williamson,

7 and 9 KING STREET EAST, TORONTO.

Formulas of Maltine Preparations.

- **MALTINE—Plain**—A simple Extract of malted Wheat, Oats and Barley, without any medication and is indicated in debility resulting from any cause. It is rich in Diastase.
- MALTINE with Hops—In many cases the sedative and tonic properties of the Hops will be found a valuable addition to the nutritive and digestive properties of MALTINE. Contains 2 per cent. of Hops.
- **MALTINE Ferrated**—This combination is especially indicated in Anæmia and Chlorosis, and in all cases of defective nutrition, where Iron is deficient in the system. Each fluid ounce contains *Pyrophos. Iron*, 8 grains.
- MALTINE with Alteratives—This preparation will be found a remedy of the highest value in Syphilis, Scrofula, and all depraved conditions of the blood. Each fluid ounce contains: Chloride Magnesium, 5 grains; Bromide Sodium, 5 grains; lodide Potassium, 1 grain; lodide Iron, 1/2 grain.
- MALTINE with Beef and Iron—One of the most valuable combinations in cases of General Debility, Chlorosis, Anæmia, and Imperfect Nutrition. Each fluid ounce contains: Extract of one oz. of Beef; Citrate Iron, 4 grains.
- MALTINE with Pepsin and Pancreatine—One of the most effective combinations in Dyspepsia, Cholera Infantum and all diseases resulting from imperfect nutrition and malassimilation. Each fluid ounce contains: Pepsin, 15 grains; Pancreatine, 15 grains.
- MALTINE with Cod Liver Oil—A very agreeable mode of administering Cod Liver Oil.
- MALTINE with Cod Liver Oil and Pancreatine—Cod Liver Oil should never be presented except when combined with Pancreatine, the principle that digests all oleaginous substances. This preparation contains the best Norwegian Cod Liver Oil and sufficient Pancreatine to digest it, and it is a most perfect emulsion.
- MALTINE with Peptones—A concentrated digested food, indicated in convalescence in Fevers, Phthisis, Pulmonary Affections, and all Wasting Diseases. Each fluid ounce contains the nutritive properties of 1½ ounce of beef digested.
- MALTINE with Hypophosphites—This preparation is especially indicated in Phthisis, Rickets, and Deficient Ossification. Each fluid ounce contains: Hypophos. Lime and Soda, each, 3 grains; and Hypophos. Iron, 2 grains.
- MALTINE with Phosphates—Each fluid ounce contains: Phosphate Lime, 4 grains; Phosphate Soda, 4 grains; and Phosphate Iron, 3 grains.
- MALTINE WINE—This preparation consists of Maltine Plain in combination with the best Sherry Wine, making a most pleasant and nutritive cordial.
- MALTINE WINE with Pepsin and Pancreatine—Indicated in all cases of impaired digestion, or where the stomach is too debilitated to thoroughly accept Maltine with Pepsin and Pancreatine. Each fluid ounce contains: Pepsin, 15 grains; Pancreatine, 15 grains.
- MALTINE with Phosphates Iron and Quinia—A powerful, general and nutritive tonic. Each fluid ounce contains: Phosphate Iron, 4 grains; Phosphate Quinia, 1 grain.
- MAITINE with Phos. Iron, Quinia and Strychnia—A powerful general, nutritive and nervous tonic. Each fluid ounce contains: Phosphate Iron, 4 grains; Quinia, 1 grain; Strychnia, 2-75 grain:
- MALTINE with Phosphorus Comp.—Used in Impotency, or Lassitude of the Generative Organs. Each fluid ounce contains: Phosphorus, 1-50 grain; Quinia Sulph., 1 grain; Strychnia, 1-40 grain.
- MALTO-YERBINE—This is the most perfect remedy yet produced for Pulmonary Affections, Irritation of the Mucous Membrane, Difficult Expectoration, Bronchitis, and ordinary Coughs and Colds. Each pint of this preparation contains: MALTINE, 14 ounces; Carrageen, 1 ounce; Yerbine, 1 ounce.
- MALTO-VIBURNIN—Will be found a most effectual remedy in Dysmenorrhoea and Uterine contractions. Each fluid ounce contains the active principle of one-half ounce of Viburnum Prunifolium.

For particulars of the above preparations send for Reed & Carnrick's pamphlet on MALTINE.

Address,

II. P. GISBORNE,

MALTINE.

A CONCENTRATED EXTRACT OF

MALTED WHEAT, OATS, AND BARLEY,

In its preparation the temperature employed does not exceed 150 deg. Fahr., thereby retaining all the nutritive and digestive agents unimpaired. Extracts of Malt are made from Barley alone, by the German process, which directs that the mash be heated to 212 deg. Fahr., hereby coagulating the Albuminoids, and almost wholly destroying the starch digestive principle, Diastase.

LIST OF MALTINE PREPARATIONS.

MALTINE (Plain). MALTINE with Hops. MALTINE with Alteratives. MALTINE with Beef and Iron. MALTINE with Cod Liver Oil. MALTINE with Cod Liver Oil and Pancreatine. MALTINE with Hypophosphites.

MALTINE with Phosphorus Comp.

MALTINE with Peptones.

FALTINE with Pepsin and Pancreatine.

MALTINE with Phosphates.

MALTINE with Phosphates Iron and Quinia.

MALTINE with Phosphates Iron, Quinia and Strychnia.

MALTINE Ferrated.

MALTINE WINE.

MALTINE WINE with Pepsin and Pancreatine.

MALTO-YERBINE.

MALTO-VIBURNIN.

MEDICAL ENDORSEMENTS.

We append, by permission, a few names of the many prominent Members of the Medical Profession who are prescribing our Maltine Preparations:

J. K. BAUDUY, M. D., St. Louis, Mo.,
Physician to St. Vincent's Insane Asylum, and Prof.
Nervous Diseases and Clinical Medicine, Missouri
Medical Co.lege.

WM. PORTER, A. M., M. D., St. Louis, Mo.

E. S. DUNSTER. M. D., Ann Harbor, Mich., Prof. Obs. and Dis. Women and Children University and in Dartmouth College.

THOMAS H. ANDREWS. M.D., Philadelphia, Pa., Demonstrator of Anatomy, Jefferson Medical College.

B. F. HAMMEL, M. D., Philadelphia, Pa., Supt. Hospital of the University of Penn.

F. R. PALMER, M. D., Louisville, Ky.,
Prof. of Physiology and Personal Diagnosis, University of Louisville.

BUNTER McGUIRE, M. D., Richmond, Va., Prof. of Surgery, Med. Col. of Virginia.

F. A. MARDEN, M. D.. Milwaukee, Wis., Supt. and Physician, Milwaukee County Hospital.

L. P. YANDELL, M. D.. Louisville, Ky., Prof. of Clinical Medicine and Diseases of Children, Prof. of Clinical Means University, Louisville,

JOHN. A. LARRABEE, M. D.. Louisville, Ky., Professor of Materia Medica and Therapentics, and Clinical Lecturer on Diseases of Children in the Hos-pital College of Medicine.

B. OGDEN DOREMUS. M.D., LL.D., New York,
Professor of Chemistry and Toxicology, Bellevue Hospital Medical College; Professor of Chemistry and
Physics, College of the City of New York.

WALTER S. HAINES, M. D., Chicago, Ill., Professor of Chemistry and Toxicology, Rush Medi-cal College, Chicago.

E. F. INGALLS, A. M.. M. D., Chicago, Ill., Clinical Professor of Diseases of Chest and Throat, Woman's Medical College.

H. F. BIGGAR, M. D.,

Prof. of Surgical and Medical Diseases of Women,
Homeopathic Hospital College, Cleveland, Onio. DR. DOBELL, London, England,
Consulting Physician to Royal Hospital for Diseases
of the Chest.

DR. T. F. GRIMSDALE, Liverpool, England,
Consulting Physician, Ladies' Charity and Lying-in-Hospital.

WM. ROBERTS, M.D., F.R.C.P., F.R.S., Manchester, England, Prof. of Clinical Medicine, Owens' College School of Medicine; Physician Manchester Royal Infirmary and Lunatic Hospital.

J. C. THOROWGOOD, M.D., F.R.C.P., London, England, Physician City of London Hospital for Chest Dis-eases; Physician West London Hospital.

W. C. PLAYFAIR, M. D., F.R.C.P., London, England, Prof. of Obstetric Medicine in King's College, and Physician for the Diseases of Women and Children to King's College Hospital.

W. H. WALSHE, M.D., F.R.C.P., Brompton, England, Consulting Physician Consumption Hospital, Bromp-ton, and to the University College Hospital.

A. WYNN WILLIAMS, M.D., M.R.C.S., London, England,
Physician Samaritan Free Hospital for Diseases of
Women and Children.

A. C. MACRAE, M.D., Calcutta, Ind.,
Dep. Insp.-Gen. Hosp. Indian Service, late Pres.
Surg., Calcutta.

EDWARD SHOPPEE, M. D., L. R.C. P., M.R.C.S., London, England. LENNOX BROWN, F.R.C.S., London, England, Senior Surgeon, Central Throat and Ear Hospital.

J. CARRICK MURBAY, M. D., Newcastle-on-Tyne, England, Physician to the N. C. H. for Diseases of Chest.

J. A. GRANT, M. D., F.R.C.S., Ottawa, Canada.

A. A. MEUNIER, M.D., Montreal, Canada, Prof. Victoria University.

MALTINE is prescribed by the most eminent members of the Medical Profession in the United State Great Britain, India, China and the English Colonies, and is largely used for patients at the principal Hospitals preference to any of the Extracts of Malt.

We will furnish gratuitously a one pound bottle of any of the Maltine Preparations to Physicians who will pay the express charges. Send for our 28 page Pamphlet on Maltine for further particulars. Address,

REED & CARNRICK. 182 FULTON STREET, New York.

CANADA BRANCH: 10 Colborne St., Toronto,

H.A.P. GISBORNE, IManager.

HENRY J. ROSE,

WHOLESALE AND RETAIL DRUGGIST-COR. QUEEN AND YONGE-STS.. TORONTO.

The following prices will serve as a guide to intending purchasers, subject to market fluctuations, quality being of the first importance. Tinctures, Syrups and Liquors are kept in 8 oz bottles, and the price quoted includes the bottle. 23 Terms Cash; less 5 per cent.

Acid, Carbolic. oz. " Sulph. Ar. 8 oz. bot. " Hydrocyan. 1 " Æther, Nit. 8 oz. bot. " Sulph. " " " Co. " Antim. Pot. Tart. oz. Argenti Nit. fus. 8 oz. bot. Balsam Copaib. 8 oz. bot. Bismuth, Car. oz. Cerii Oxalas. " Chloral Hy rate " Chlorodyne " Chlorform lb.	\$ c 0 07 0 20 0 23 0 22 0 33 0 28 0 08 1 20 0 50 0 20 0 13 1 30	Jalapin Lin. Saponis Liq. Ammon "Arsenic "Bismuth "Donovan "Opii Sed Morph, Sul. "Mur Ol. Crotonis. "Jecoris Asselli Pil. Aloes "et Ferri "Assafettid.	oz. bot.	\$ c. 1 75 0 24 0 17 0 20 0 40 0 28 1 20 4 25 4 25 0 25 5 25 0 30 0 30	Rad. Rhei. pulv lb. Santonine oz. Sodæ Bicarb lb. "Potas. Tart " "Potas. Tart " Spir. Ammon. Co \$0z. bo Syr. Aurant " "Codeia " "Forri Iod " "Strych. Phos. Co " "Hypophos " "Phosph. © " "Stille " Tinct. Aconit " "Arnica "	2 00 0 80 0 14 0 38 t 0 24 0 20 0 90 0 54 0 80 0 35 0 35 0 22 0 24
Ergot, pulv	0 15 0 15 0 10	" Hydrarg, Mass " " Subchlor. Co. " Rhei. Co. " Podophyllin, Co. Plumbi Acet. Potass. Acet. " Bicarb " Bicarb " Iodid. Pulv. Opii. Pulv. Creta Co. " C Opio. " Ipecac. " Co. " Jalapa.	lb. gross, "" lb. "" OZ. lb. "" It.	1 00 0 30 0 35 0 40 0 25 0 60 0 35 0 60 0 75 1 00 2 60 2 25 1 00	" Cardam. Co " " Catechu " " Cinchon Co " " Colch. Sem " " Digital " " Ergot " " Ferri Perchlor " " Hyosciam " " Iodine " " Vierat " " Verat Vir oz. Ung Hyd. Nit " " Zinci " " Vin peace 8 oz. bot.	
C Cret, ' "	0 07	Quiniæ Sulph, Unbleached	oz.	4 00	" Antim	0 20

4 full assortment of Trusses, Shoulder Braces, Supporters, &c., &c., at the lowest rates. Arrangements have been made for a constant supply of reliable Vaccine—Scabs, \$2: Half-Scabs, \$1. Enemas from 75c.

First Prize Provincial Exhibition, London, 1881. Bronze Medal Toronto Industrial Exhibition, 1881.



COMPANY.

Manufacturers of

manufacturers of

W. H. Swinburn's

Patent Legs & Arms,

Instruments for

Spinal Disease, Lateral and Angular Curvature, Hip Disease, Partial Paralysis of the Lower Extremities, Anchylosis of the Knee Joint, Chronic Inflammation of the Knee, Fractured Patella, Ununited Fractures Knock Knees, Bow Legs, Weak Ankles, Club Foot Shoes, Trusses, Crutches, &c., &c.

All work guaranteed. Repairing a speciality.

Surgical Instruments Sharpened, Repaired and made to order.

151 Bay Street,

Toronto.

(Between Richmond & Queen Sts.)

Reference:

J. FULTON, M.D., M.R.C.S.



Blancard's Pills are specially recommended by the medical celebrities of the world for screenia, Tumours, king's Evil, etc.), the early stage of consumption, Constitutional Weakness, Poorness of Blood, and for provoking and regulating its periodic course. The genuine have a reactive silver seal stached to the lower part of the cork, and a creen label on

the wraper, earing the facsimile of the signature of Manary 3

Pharmacien, rue Benaparte, 40, Paris, whithout which none are gennine

BEWARE OF IMITATIONS.

A. M. ROSEBRUGH M.D.,

(Surgeon to the Toronto Eye and Ear!Dispensary.)

May be consulted at the residence of Dr. J. W. Rosebrugh, Upper James St. Hamilton.

THE

Last Saturday of every Month.



DR WHEELER'S

ELIXIR FERRI ET CALCIS PHOSPH. CO.

LACTO-PHOSPHATES prepared from the formula of DR. DUSART, of Paris,

Compound Elixir of Phosphates and Calisaya—A Chemical Food and Nutritive Tonic-

THIS elegant preparation combines with a sound Sherry Wine percolated through Wild Cherry Bark and Aromatics

in the form of an agreeable Cordial, 2 grs. Lacto-Phosphate of Iron, 1 gr. of of Alkaloids of Calisaya Bark, Quinis Quinidia, Cinchonia, and fifteen drops of pree Phosphoric Acid to each half ounce.

In the various forms of Dyspepsia, resulting in impoverished blood and depraved nutrition, in convalescing from the Zymotic Fevers, Typhus, Typhoid, Diptheria, Small-pox, Scarlatina, Measles, in nervous prostration from mental and physical exertion, dissipation and vicious habits, in chlorotic anæmic women, in the strumous diathesis in adults and orgasm, it is a combination of great efficacy and reliability, and being very acceptable to the most fastidious, it may be taken for an indefinite period without becoming repugnant to the patient. When Strychnine is indicated the Liquor Strychnine of the U. S. Dispensatory may be added, each fluid drachm of the solution, to a pound bottle, making the 64th of a grain to a half fluid ounce of the Elixir, a combination of a wide range of usefulness.

The chemical working of the formula is peculiar to the originator, and the various imitations and substitutes offered

by druggists will not fill its place.

Dose.—For an adult, one tablespoonful three times a day, after eating; from seven to twelve years of age one dessertspoonful from two to seven, one teaspoonful.

Prepared by T. B. WHEELER, M.D., MONTREAL, D.C.



AUTHORS & COX.

91 Church Street, TORONTO.

Have had over twenty years' experience in the manufacture of

TRUSSES AND

Orthopædic Instruments,

Spinal Supports, Instruments for Hip Disease, Disease of the Knee, and ankle, Bow Legs, Knock Knees, Club Foot Shoes, Crutches, etc.

REFERENCES: - Dr. Fulton, or any of the leading Surgeons in Toronto.

The Diseases of Females.

J. W. ROSEBRUGH, M.D.,

Of Hamilton, May be consulted

IN REGARD TO THE DISEASES OF FEMALES,

At the Office of

Dr. A. M. Rosebrugh, 121 Church Street, TORONTO,

On Thursday, January 26th, and subsequently. on the last Thursday of every month.



try Complete, Compact and Section on Trial tremch Battery, is sent out on Trial E.E.JONES & BRO., Cincinnati., O. for circular and mention this paper.

APIOL

OF DRS, JORET AND HOMOLLE

PPOL is a specific for Menstrual disorders: it relieves Suppression, regulates the Periods, and prevents or removes the pain which accompanies them. It is without danger, even in cases of pregnancy. But the trade issues, under the name of Ariot products more or less adulterated; among others, agreenish preparation which physicians should reject. In a state of purify Apiol is an olesginous liquid, of an amber color and denser than water. This is the character of that supplied by Drs. Joret and Homolle, the discoverers of this valuable emmenagogus, the great efficacy of which has been established in the Hospitals of Paris.

It is prepared only at the PHARMAGE BRIANT, 180 Rue de Rivoli, Paris.

Does.—One capsule morning and evening, during 6 days at se presumed period of the monthly courses.

Naso-Oral Respirator,

As devised by Dr. G. Hunter McKenzie, Edinburgh, For the Antiseptic Treatment of

Phthisis, Bronchitis, etc.,

See articles in January number of "Canada Lancet, 1882, by Dr. Philip, of Brantford, on "Antiseptic Treatment of Phthisis, etc.," also, "Braithwaite's Retros-ect," January, 1882, by Dr. Cognil, Physician to the National Hospital for Consumption; by Dr. Williams, Physician to the Royal Southern Hospital, Liverpool, and others.

Manufactured by Gardner, Edinburgh. And For Sale by

J. S. MILLS, Chemist, BRANTFORD, ONTARIO,

Sole Agent for the Dominion

The Canada Lancet.

VOL. XV.

TORONTO. FEBRUARY, 1883.

No. 6.

The Inebriates' Home, Fort Hamilton, N.Y.

INCORPORATED 1866.

A Hospital for the treatment of Alcoholism and the Opium Habit.

Wisiting Physician, LEWIS D. MASON, M.D.; Consulting Physician, T. L MASON, M.D.

The building is situated in a park of twenty-six acres, overlooking and commanding fine views of the Narrows, and the upper and lower bay of New York Harbor. The accommodations, table, attendance and nursing are of the best character and suited to first-class patients.

For manner and terms of admission, apply to J. A. BLANCHARD & E. Superintendent at the Institution,

Fort Hamilton (L.I.), New York.

SHADY LAWN.

Gothic Street, Northampton, Mass.

ENLARGED, 1876.

A PRIVATE MEDICAL HOME FOR INVALIDS.

Chartered by Commonwealth of Massachusetts.

Lnnacy and Nervous Diseases, Ailments of Women. This veteran establishment—located in a beautiful town of twelve from mountain streams, free public library, opera house, paved walks, charming scenery, a protected inland location and climate, choice society, and at a distance from New York permitting a visit and return, either way, the same day—has been of late further equipped and improved. Steam heat has been introduced. The proprietor and founder is confident that it is now better suited than ever before to satisfy the eminent physicians who have honored it with their recommendations, as well as the class of invalids to whom comfort or luxury are indispensable. Progressive, selected studies, in certain mental cases a specialty. Original methods in managing and treating alcohol and narcotic habitués. Reference, by kind permission, to Charles O'Reilly, Esq., M.D., Toronto.

A. W. THOMSON, A.M., M.D., (Harv.) Formerly of Northampton Lunatic Hospital. Ex-President Hampshire Medical Society.

George Tiemann & Co.

F. A. STOHLMAN

ESTABLISHED 1826

ED. PFARRE.

67 CHATHAM STREET, NEW YORK.

MANUFACTURERS AND IMPORTERS OF

Surgical Instruments,

- 2 Awards at Centennial Exhibition, 1876.
- 2 First Medals and 1 Honorable Mention at International Exhibition, Santiago, Chili, 1875.
- 2 Silver Medals and I Bronze Medal at International Exhibition, Paris, 1876.

WANTED

TO COMPLETE SETS-

Upper Canada Medical Journal-Vol. II., Aug., Sept., and Oct., 1852; Vol. III., Nov., 1853.

Dominion Medical Journal-Vol. II., No. 9.

Canada Lancet-Vol. III., Nos. 2 and 4.

Annual Announcement of College of Physicians and Surgeons of Onlario—1st ('69-'70), 4th ('72-'73), 5th ('73-'74), 7th ('76-'77).

Annual Announcements, prior to 1870, of Toronto School of Medicine and Victoria College (Rolph's School).

Medical Faculty, Trinity College—'52, '56.

Medical Faculty, Toronto University (King's College), '48'51.

The undersigned will be glad to pay published prices for any of above Journals, or to receive copies of the announcements mentioned.

> DR. OSLER, 1351 St. Catherine St., Montreal.

BRIGHAM Hall,

A Hospital for the Insane of the Private Class,

CANANDAIGUA, NEW YORK.

Organized in 1855.

Legally authorized to receive for medical treatment and care, cases of mental and nervous disease. Inquiries may be addressed to

DR. D. R. BURRELL

CODMAN & SHURTLEFF'S ATOMIZIN ARATUS!

PRICES REDUCED.



ted March 24, 1868.) a Complete Steem Atomizer.

All its joints are hard soldered.

Every one is tested by hydrostatic pressure, to more than one hundred pounds to the square inch.

It cannot be injured by exhaustion of water, or any attainable pressure, and will last for many years.

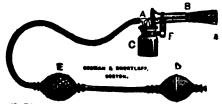
It does not throw spirts of hot water; is convenient, durable, portable, compact, and cheap, in the best sense of the word. Price \$5.00; postage 5c.
Brass parts nickel-plated, additional, \$2.00.

Neatly made, strong Black Walnut Box, with convenient

Handle, additional, \$2.50. Postage 4c.



The Boston Atomizer. (Patented.)



Shurtleff's Atomixing Apparatus. Pat. March 24,1868.

The most desirable Hand Apparatus Rubber warranted of the very best quality. Valves imperishable, every one carefully fitted, and will work perfectly in all positions. Price \$3.50.

The Bulbs are adapted to all the Atomizing tubes made by us.

Each of the above Apparatus is supplied with two carefully-made annealed glass Atomizing Tubes, and accompanied with directions for use. Each Apparatus is carefully packed for transportation, and warranted perfect.

The Antiseptic Atomizer, \$15, \$25, \$45 and Atomizer by Compressed Air, with regulating	550
self-acting cut-off. Dr Oliver's Atomizer	45
Dr. Clarke's Atomizer Postage 20c.	3

The Constant Atomizer	Postage	20c.	\$3.00
Dr. Knight's Atomizer	. "	12c.	2.50
The Boston Atomizer (see Cut.)		róc.	2.50
Atomising Tubes in great variety		c. to	75.00

For full description see New PAMPHLET on Atomization of Liquids with Formulæ of many articles of the Materia Medica successfully employed in the practice of a well known American practitioner, together with descriptions of the best orms of apparatus, which will be sent, post-paid, on application.

Plaster Bandages and Bandage Machines, Articles for Antiseptic Surgery, Aspirators, Clinical Thermometers, Crutches, Air Cushions, Wheel Chairs and Articles for Invalids, Mechanical Appliances for all deformities and deficiencies, Trusses, Elastic Hose, &c. Electrical Instruments for all Medical and Surgical uses, Hypodermic Syringes, Ice and Hot Water Bags, Manikins, Models, Skeletons, Skulls, &c., &c, Naturalists' Instruments, Sphygmographs, Splints and Fracture Apparatus, Stethoscopes, Syringes of all kinds, Teeth Forceps, Test Cases, Transfusion Instruments, French Rubber grinals, Urinometers, Vaccine Virus, Veterinary Instruments, Waldenburg's Pneumatic Apparatus, &c., &c.

Surgical Instruments and Medical Appliances of every description promptly repaired.

Having our Factory, with steam power, ample machinery, and experienced workmen, connected with our store, we can promptly make to order, in the best manner, and from almost any material, new instruments and apparatus, and supply new inventions on favourable terms. Instruments bearing our name are fully warranted. With hardly an exception they are the product of our own factory, and made under our personal supervision, by skilled workmen, who, being paid for their time, are not likely to slight their work through haste.

New Illustrated Catalogue, Post-paid, on Application.

CODMAN & SHURTLEFF.

Makers and Importers of Superior Surgical Instruments, &c., 13 and 15 TREMONT ST. BOSTON

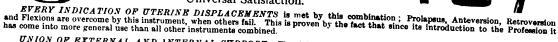


DR. McINTOSH'S

NATURAL UTERINE SUPPORTER.

No Instrument has ever been placed before the Medical Profession which has given such

Universal Satisfaction.



UNION OF EXTERNAL AND INTERNAL SUPPORT.—The abdomen is held up by the broad morocco leather belt, with concave front, and elastic straps to buckle around the hips. The Uterine Support is a cup and stem made of highly polished hard rubber, very light and durable, shaped to fit the neck of the womb, with openings for the secretions to pass out, as shown by the cuts. Cups are made

ADAPTABILITY TO VARYING POSITIONS OF THE BODY.—The cup and stem are suspended from the belt by two soft elastic Rubber Tubes, which are fastened to the front of the belt by simple loops, pass down and through the stem of the cup and up to the back of the belt. These soft rubber tubes, being elastic, adapt themselves to all the varying positions of the body and perform the service of the ligaments of the womb.

SELF ADJUSTING.—One of the many reasons which recommend this Supporter to the Physician is that it is self adjusting. The physician after applying it need have no fear that he will be called in haste to remove or readjust it, (as is often the case with rings and various pessaries held in position by pressure against the vaginal wall) as the patient can remove it at will, and replace it without sesistance. It can be worn at all times, will not interfere with nature's necessities, will not corrode, and is lighter than metal. It will answer for all most difficult cases

Our Reduced Prices are, to Physicians, \$7.00, to Patients, \$10.00.

Our Reduced Prices are, to Physicians, \$7.00, to Patients, \$10.00.

Instruments sent by main at our risk, on receipt of price, with 35 cents added for Canadian Postage; or we can send by Extress, C. O. D. Physicians in the Dominion can obtain the Instrument at above prices from ELLIOTT & CO., No. 3 Pront Street, that unscrupnious parties are manufacturing a worthless imitation of this Supporter, and some dishonest dealers, for the sake of gain, are genuine, the directions pasted in the cover of the box, with the head-line "DR. L. D. McINTOSH'S NATURAL UTERINE SUPPORTER"; a cut on the right, showing the Supporter, and on the left its application; also the Fac Simile Signature of DR. L. D. McINTOSH'S NATURAL UTERINE McINTOSH. Each pad of the abdominal belt is stamped in gitt letters, DR. McINTOSH'S NATURAL UTERINE SUPPORTER CO., CHICAGO, ILL. Each box also contains our pamphlet on "DISPLACEMENTS OF THE WOME," and an extra pair of RUBER TUBES.

McINTOSH NATURAL UTERINE SUPPORTER

192 and 194 JACKSON STREET, CHICAGO, ILL.

Our valuable pamphlet, "Some Practical Facts about Displacements of the Womb," will be sent you free on application.

A#Specify on all orders



The Best of American Manufacture. Known as Reliable nearly 50 years for

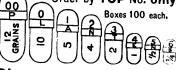
"General Excellence in Manufacture." H. PLANTEN & SON.

No. 224 WILLIAM STREET, NEW YORK.

* See Profs. VAN BUREN & KEYES on Urinary Organs, note p. 64,

Soft and Hard Capsules all kinds Filled. EMPTY. Order by TOP No. only.

Fer taking Powders or Solids, free of taste, smell, injury to the teeth, mouth or throat.
Send for a trial box.
100 by mail 50 cents.



RECTAL, 3 Sizes.

3. 6, and 12 grain.

VACINAL, 4 Sizes:

1-8, 1-4, 1-16, and 1-32 ounce.

HORSE, 5 Sizes.

1, 2, 3, 4 and 8 drams. For giving liquids or solids to Horses and Cattle.

DOG WORM.

5 Minims Oil of Male Fern

CAPSULES FOR MECHANICAL PURPOSES.

N.B.—We make all kinds of Capsules to order. New Articles, in Capsuling and Private Formulas a speciality.

Sold by all Druggats. Samples Free.

Capsules, OR. MARTIN'S VACCINE VIRUS

PRICE REDUCED!

True Animal Vaccine Virus (Beaugency Stock)

15 Large Ivory "Lancet" Points...... \$2 00

ALL VIRUS FULLY WARRANTED.

It is hoped that the Profession will appreciate the importance of fully supporting Physicians devoted to this laborious and expensive specialty, and responsible for the quality of all Virus issued.

If the patronage of Physicians is distributed amongst all, who, often without any fitness, offer to supply true animal virus; the simple result will be that no one will receive enough to maintain a proper establishment.

Our Senior Partner has been for over twenty years devoted to the specialty of Vaccine supply. He introduced true Animal Vaccination into America in 1876; and our establishment in the world. ment is by far the most perfect and extensive in the world.

DR. HENRY A. MARTIN & SON.

Roxbury District, Boston, Mass.



SAMPLES furnished on application. THE

POST OFFICE LAWS

FORBID anything of an oleaginous nature being sent through the mail.

In chemical composition, Cosmoline [Unguentum Petrolei] is an oleaginous hydrocarbon, corresponding to the heavy petroleum oils, and containing a large amount of the paraffines and olefines of formulae C16 H34 & C16H32. It contains but a small percentage of the paraffines and olefines, corresponding to the formula C7 H16 and C7 H14, respectively, and the offensive and irritating properties of the crude oil have any kind are made to the natural product. The result is a semi-solid, translucent substance, with a faint odor, an unctuous feel and a Cosmoline [Unguentum Petrolei] melts at about 100° Fah. (28° Cent.); and boils at about 625° Fah. (329° Cent.); its specific gravity is about 0.875 at 60° Fah.

As it contains no oxydizable or organic matter capable of change by putrefaction or fermentation, and is absolutely without affinity for moisture, it offers to the profession an admirable unguent, which can never decompose, ferment, or become rancid in any climate or

291 MADESON AVENUE, NEW YORK, February 26th, 1878.

218 SOUTH SIXTREMTH STREET, PHILADELPHIA, July 7th 1880.

I have examined the preparations of Cosmoline as manufactured by E. F. Houghton & Co., Philadelphia, and believe them well adapted to the purposes for which they are designed. As lubricants, and as the bases of simple or medicated cintments, they have a decided advantage ever the fixed oils and fatty substances in ordinary use, in that they do not become rancid, and do not acquire irritating qualities from atmospheric exposure.

ALFRED C. POST, M.D., LL,D.

Emeritus Professor of Clinical Surgery in the Unicercity of New York, Visiting Surgeon to Presbyterian Hospital, etc.

Musers. E. F. Houseron & Co. :

Musers. E. F. Houerron & Co.:

Gentlemen—The petroleum product prepared by you and supplied to physicians under the name of Cosmoline [Unguentum Petroleum], was first brought to my notice while I was a Resident Physician in the Pennsylvania Hospital, and it at once commended itself to me as a bland emollient, as an elegant substitute for Carron oil in burns and scalds, as a protective in exocristions and certain diseases of the skin, and as an excipient in the place of lard for applications to the eye and ear. For the last five years I have used the plain Cosmoline, both in hospital and private practice, in Gynecological Obstetrical cases, with perfect satisfaction, and consider it much superior to Olive Oil, which is so generally used. Carbolated Cosmoline is a full combination, but the rose-acented Cosmoline is beyond all question, a work of art, which cannot be too highly commended. I have the honor to be,

Yeary respectfully, yours,

FRANK WOODBURY, M.D.,

Physician to German Hospital.

FRANK WOODBURY, M.D., Physician to German Hospital PEILADELPEIA, July 10th, 1880.

MESSES. E. F. HOUGHTON & Co. :

I have for a number of years made extensive use of Cosmeline [Unguentum Petroisi] and consider it a most valuable article for surgical purposes. Either as a dressing by itself, or as a vehicle for the application of medicaments, it is greatly superior to lard or other fatty matters, especially by reason of its non-liability to change by time or temperature.

Yours truly,

JOHN H. PACKARD, M.D.

MESSES. E. F. HOUGHTON & CO.

MESSRS. E. F. HOUGHTON & Co.:

I have used extensively Cosmoline [Unguestum Petroici] both in Dispensary and private practice, with very great satisfaction. As a vehicle for making ointments it is invaluable, and far superior to lard, for the reason that it will not become rancid or undergo chemics change like the latter, when exposed to the atmosphere.

I cannot too highly commend it as an application in various skin diseases.

Yours truly, JOHN V. SHOEMAKER, A.M., M.D.,
Physician to the Pennsylvania Free Dispensary for Skin Diseases.

Mesers. E F. HOUSETON & Co.,

208 West 34th Street, New York.

1081 WALBUT STREET, PHILADELPHIA.

GENTS:—I fully appreciate the value of your Cosmoline or Ungt. Petrolei and prescribe it frequently in cintments. Fluid Cosmoline is have used constantly for several years, as a lubricant of urethral sounds. It is the closurest oil I know of for this purpose.

Yours truly,

GEO. HENRY FOX.

PREPARED BY

E. F. HOUGHTON & CO.,

211 S FRONT STREET, PHILADELPHIA

NESTLE'S



FOOD.

ITS PREPARATION AND VALUE FOR INFANTS.

Preparation.—For an infant under three months mix one teaspoonful of the Food with ten of hot or cold water, hold over the gas, lamp, or stove with constant stirring, until it has boiled two or three minutes. Cool to about blood heat, and give in feeding bottle. For a child three to ten months old, mix in proportion of eight of water to one

of Food. For a pap in proportion of five of water to one of Food.

Value.—Containing only Milk, Wheaten Bread Crust, and Cane Sugar (as stated in No. 1), this Food supplies all the elements necessary for complete alimentation in the most easily assimilable form; the milk furnishing casein, albumen, hydrates of carbon and sugar of milk, while the wheaten bread crust supplies nitrogen, and is especially rich sugar. It makes pure blood, firm flesh, hard muscle, and tough bone. It is a sure preventive of summer complaint, and by its use the bowels can be kept in just the state desired. The simplicity of its preparation, and the uniformity obtained are two points the value of which cannot be overestimated.

Particular Attention.—We do not claim that this Food will agree with all children; we do not think that

any artificial food will ever be made which will do this, as nature sometimes fails, a mother's milk not agreeing with her We only claim what has been proved by its use for fifteen years past, that it will agree with a larger propor-

tion of children that any other artificial food.

We shall shortly address you with reference to this Food as a substitute for woman's milk and cow's milk.

A pamphlet by Prof. H. Lebert, of Berlin, giving full particulars of the Food, sent to any address on application to

THOMAS LEEMING & CO., Sole Agents, MONTREAL, P.Q.

For a perfectly pure condensed milk, free from starch of any kind, try Nestle's.

Fig. No. is in a comfortable sub-port to the abdomen, but is not so effective as No. 8 in support-ing the bowels, spine or chest.

THE IMPROVED BODY BRACE. Frg. 3.



SHOULDER AND LUNG BRACE. Fig. 8,

ABDOMINAL AND SPINAL



THE BANNING

Truss and Brace Company's

SYSTEM

Mechanical Support

Has the unqualified endorsement of over five thousand of the leading medical men of this country and Europe, and has been adopted by them in their practice

PRACTITIONERS

report to the Medical Journals and to us that cases of

Hernia, Spinal Deformities and Uterine Displacement.

which have gone through the whole catalogue of other Spinal Props, Corsets, Abdominal Supporters, Pessaries and Trusses,

Yield Readily to our System of Support.

AN EXPERIENCED PHYSICIAN IN ATTEND-ANCE FOR CONSULTATION.

BanningTruss&BraceCo.

704 BROADWAY,

New York City.

NO OTHER OFFICE OF ADDRESS. Send for our Descriptive Pamphlet.

APPLIANCES TO MEASURE FOR ANY OF THESE APPLIAN(
Around the body, two inches below the tips of hip bones,
2nd. Around the chest, close under the arms. 1st.



From each armpit to corresponding tip of hip bone. Height of person. All measures to be in inches.

•ver the linen, drawing the measure moderately tight

Fra. 19.

No. 19. - THE IMPROVED REVOLVING SPINAL PROP, for sharp angular curva-ture, or "Pott's Disease" of the spine. Recent and important improvements in this have led to its adoption by the most eminent physicians.

THE CANADA LANCET,

A MONTHLY JOURNAL OF

MEDICAL AND SURGICAL SCIENCE, CRITICISM AND NEWS.

VOL. XV.

TORONTO, FEB., 1883.

No. 6.

Original Communications.

A CLINIC ON INTERCOSTAL NEURAL-GIA; ACUTE PLEURISY WITH EFFU-SION; MITRAL INSUFFICIENCY CROUPOUS BRONCHITIS.

BY S. S. BURT, M.D., NEW YORK.

Instructor in Physical Diagnosis, N. Y. Post-Graduate School.

Thus far we have occupied ourselves in formulating the methods employed for physical examination and mapping out the chest-wall into regions, which, though artificial, are none the less convenient. We have also defined the various tissues and organs that lie either wholly or in part in these regions. The various aids to examination have been enumerated; percussion notes and the various auscultatory signs described both those that are normally found in the chest and those that are adventitious. We have also defined their positions when normal, and their significance when found out of place, and have furnished interpretations for the various adventitious signs. We shall now make a practical application of the facts that I have described. Our first patient is a man who complains of pain in the left side of his chest. Now, what causes this pain? Remember to consider the subjective, as well as the objective symp-The history discloses that he had a sharp pain in the left side of the chest, and that no chill accompanied it; it was also paroxysmal and of several days duration; he has had no cough and no dyspnœa. We find him anæmic and poorly nourished; pulse and temperature normal. Inspection shows that the left side of the chest does not fully expand. Palpation reveals a point of tenderness in the sixth intercostal space. There is no dulness on percussion.

some restriction of respiration more marked on the left side, and no friction sound. The absence of fever and pleuritic friction are objective signs that enable us to exclude the first stage of pleurisy. From pleurodynia or intercostal rheumatism we may distinguish this condition by the presence of a localized spot of tenderness, while an extensive area of tenderness exists in the former, and increased pain on the slightest muscular movement. Pain is augmented by pressure in rheumatism, and often relieved in intercostal neuralgia.

Angina pectoris presents a very different and characteristic history; the pain extends from the chest to the left shoulder and down the arm, and is usually of short duration. Also upon examination a cardiac lesion is frequently found accompanying this condition. For this case of intercostal neuralgia we will apply counter-irritation, and administer opiates. A combination of morphia and atropia given hypodermically is usually most efficacious. Five to ten minims of the following solution:—

Sig. To be used hypodermically, as directed. Such cases of neuralgia are also benefited by cod-liver oil and quinine.

Our next patient is a man who also complains of pain in his chest. When seen by me about a week ago the pain was much more severe than The temperature and pulse were slightly elevated, and upon auscultation a pleuritic friction sound was heard in the right side of the chest, a diagnostic sign that might have been overlooked from the fact that there was a disinclination to take deep inspirations, had I not required him to These two cases are instructive, the chief subjective symptoms being pain, while the objective symptoms are quite different. In the last instance, which is one of pleuritis, the pain has declined, dyspnæa and a slight cough remain. Let us make further examination. Inspection shows that the respiratory movement of the chest wall is nearly absent on the right side, but is increased on the left; there is no marked prominence of the intercostal spaces. Mensuration gives negative results. Palpation shows an absence of fremitus Auscultation reveals on the right side. Percussion discloses flatness in

the right infra-scapular region and right infra-axillary region, and the percussion note perceptibly higher in pitch in the right infra-clavicular region. Auscultation reveals an absence of respiration and of vocal fremitus in the region of flatness, with respiration of somewhat increased intensity on the There is fluid in the right pleural cavity; the history and the symptoms help us to decide its nature. The duration has been short and without rigors or sweats, and with no increase in the temperature. By the introduction of a hypodermic needle we may obtain some of the fluid, should doubt still exist. Consolidation of the lung, which would give a decided increase of fremitus with bronchial breathing, we exclude. diagnosis is acute pleurisy with effusion. All cases are not so clear. We will note the variations from The indications for time to time as they appear. treatment are to favor the absorption of the fluid, and to nourish the patient. An occasional saline laxative, as magnesium sulphate, a combination of potassium acetate with infusion of digitalis (grs. x — 3ss.), three times a day. A dry diet as far as possible, and later, when the absorption takes place less readily, counter irritation will meet the former indication. Good food, iron and quinine and stimulants when necessary, will fulfil the later indications. Thoracentesis will not be required When the effusion is very great the in this case. operation becomes necessary. The needle of the aspirator is usually introduced in the intercostal space just below the inferior angle of the scapula. It is safer to withdraw only a small amount of the fluid at a time, yet I have drawn very large amounts from the chest without mishap; it saves the patient the annoyance of repeated operations. There is one precaution that should always be taken, and that is to strap or bind in some manner the chest wall, and administer an anodyne before the introduction of the needle, for in two instances, one in my own experience, I have known the needle to have been broken off by a violent fit of coughing, and lost in the pleural cavity. It did no injury in my case, which was one of empyema. The needle was subsequently found at the bottom of the pleural cavity, imbedded in a mass of fibrin and pus, having excited no additional inflammation.

Our third patient is this young lad who says that he has "taken cold," and that he has been coughing for several days. He has no pain anywhere,

but there is dyspnœa on exertion, and particularly severe at the present time. Examination of his chest gives no dulness on percussion, but on auscultation there is a moderate amount of sonorous breathing on both sides. The bronchitis is not extensive enough to account for the dyspnœa, and besides, it is of a longer duration than the cough. We find upon inspection that the apex beat of the heart is most distinct in the left mammillary line, beyond and below its normal position. Upon auscultation I hear a blowing murmur most distinct at the apex and in systole, an indication of mitral insufficiency. That this murmur must be always heard at the back is not true; it, however, is frequently heard there. This cardiac lesion accounts for the dyspnæa which the bronchitis has temporarily augmented. As the hypertrophy of the heart is compensatory to the mitral insufficiency we will simply caution him against over exertion and undue excitement, and direct our treatment to the bronchitis. Confinement to the house for a few days, counter-irritation of the chest with turpentine or mustard, and the administration of the following mixture will be sufficient:-

Sig. A teaspoonful (diluted) every four hours. We recognize two forms of these bronchial affections, a catarrhal and a croupous. The specimen I hold in my hand is a cast from a case of croupous bronchitis, the second and rarer variety. It is made up of coagulated fibrin and lymphoid cells. It is not uncommon for a croupous laryngitis to extend into the trachea and bronchi, but a croupous bronchitis occurring primarily in the bronchi is less common. Little seems to be known in regard to its predisposing or exciting cause I will give you the history of this particular case.

J. B., a school-girl, twelve years of age, of American parentage, lived in good circumstances, the surroundings sanitary, and the family history was good; no laryngeal or bronchial affections being traceable. The height of the patient was four feet eight inches, the weight one hundred pounds; complexion good, tongue clean, pulse and temperature normal. The date of my examination was nearly two years from the beginning

of the attack, and just previous to the expulsion of the lungs to atelectasis may occur, shows that in one of the casts.

In August, 1876, the patient suddenly, without any premonitory symptoms except a slight sense of suffocation, coughed up a whitish mass slightly tinged with blood. When placed in water it assumed the present shape. Little disturbance followed the expulsion, the child going about as usual. At irregular intervals varying from once a day, to once in five days and two weeks, she coughed up these casts with slight effort and no pain. There was no intervening cough; the exudation was thrown off usually in the early morning, sometimes at night, seldom in the daytime. This continued for nearly three years. The treatment was mainly expectant. Her general condition remained good otherwise, and now for several years she has been free from cough. Physical examination of the chest: Inspection-normal. Percussion-no abnormal dulness. Auscultation-respiratory murmur of somewhat diminished intensity at the upper part of the left lung, with what I should describe as a rustling or indistinct sonorous breathing over the left bronchus behind. No abnormal respiration elsewhere.

ON THE POSSIBILITY OF THE LUNGS RETURNING TO THE STATE OF ATE-LECTASIS.

BY JOSEPH WORKMAN, M.D., TORONTO.

(Translated from Rivista Sperimentale).

Tamassia, on this subject, having related his own experiments, sums up his views in the following conclusions :--

- 1. The doctrine of English Jurisprudence, which recognizes no necessary relation between life and respiration, proves nothing either for, or against, the hypothesis that the lungs when once distended by respiration, may spontaneousty return to the atelectic state.
- 2. The cases cited by English writers against the diagnostic value of the pulmonic hydrostatic test, relate, in the majority, not to the phenomena of true respiration, but to organic reaction of the tissues.
- 3. Minute examination of the cases given by Thomas, Lieman, Schröder, Hecker and Herman,

some of them there had been no true respiration, but merely a sonorous vibration of air in the fauces, and in others, that the test had not been executed with all the necessary precautions.

- 4. The confusion which has arisen between the idea of atelectasis in the medico-forensic sense and the clinical, (the former being that of utter absence of air), has had no small part in giving support to the theory of Schröder, i. e., spontaneous return to atelectasis.
- 5. In all the cases adduced by Schröder and others, the subjects were either infants immature or very feeble, which had perished by slow death quite different from that of infanticide.
- 6. Direct experiment on the lungs of rabbits, dogs, etc., which had just begun to breathe, showed that in no case, when the lungs were left to themselves, did they spontaneously lose so much air as to sink to the bottom when immersed in
- 7. Direct experiment on the lungs of rabbits, dogs or men, who had breathed for some minutes, hours, or years, and had been suffocated, showed that in order to deprive the lungs of floating capacity, an enormous pressure is needed.
- 8. Lungs but a little distended by respiration or congested, or insufflated, require less pressure to deprive them of floating power 'than normal lungs
- 9. Decrepid age being excluded, it may be held that the more advanced is the age of the individual, the stronger will be the resistance of the lungs against sinking under pressure, and losing the air contained in them.
- 10. Slowness in dying lessens the resisting power of the lungs.
- 11. This resistance is notably diminished by the inception of putrefaction.
- 12. The theory of Schröder has therefore no positive basis, and whenever the hydrostatic test and the other examinations completing it, show that there has been no air at all in the lungs, we may, with perfect security, infer that the infant had never breathed.

VENESECTION RESUSCITATED. - Dr. Fordyce Barker says he is gradually getting to bleed more frequently. He thinks it has been too much neglected in practice, and would now adopt it in some cases of abortion, and puerperal convulsions. in which it might seem that spontaneous return of renal congestions, with coma, convulsions, etc.

ON THE DIAGNOSIS AND TREATMENT OF NASAL POLYPI.

BY G. S. RYERSON, M.D., L.R.C.P.S., ED.*

Lecturer on the Eye, Ear and Throat, in Trinity Medical College, and Surgeon for Eye, Ear and Throat Diseases, to the General Hospital and Hospital for Sick Children, Toronto.

MR. PRESIDENT AND GENTLEMEN,—I do not propose to occupy your valuable time with a long dissertation on the pathology and clinical history of nasal polypi, but would wish to draw your attention to one or two points in the diagnosis and treatment of these growths which are of considerable practical interest.

First—As to diagnosis—the disease with which polypus is most frequently confounded is hypertrophy of the mucous membrane over the turbinated bones and septum. It can be easily differentiated from this by examining the nose carefully with a probe, laryngoscope, and nasal speculum. I may remark here that the practitioner should be provided with two kinds of nasal speculi; Bosworth's, for noses which are more or less retroussé answers admirably, but will be found of little use in long or overhanging noses; for such, a simple hard rubber conical speculum is best suited.

When the nasal cavity has been well illuminated you will notice in hypertrophy of the mucous membrane that the color is whiter, that there is no translucency, and that there are no folds and depressions as in the case of polypi. There is frequently also thickening of the septum, on one or both sides, a condition, but rarely associated with polypus. It is also very unusual to find a polypus springing from the septum. The subjective sensations are not very reliable for diagnostic purposes, as in both cases they are those of obstruction to nasal breathing. With the probe, in the case of polypus, one can lift them and determine their points of attachment. One should never attempt to remove these growths without carefully determining this point, and without thorough illumination, otherwise it is a mere groping in the dark, unsatisfactory alike to physician and patient.

With regard to treatment, I look upon removal with the snare as the only satisfactory mode of dealing with polypus. It is comparatively painless and almost bloodless. Several polypi can be

removed at a sitting, with very little loss of blood, and moreover, the view is not obscured by blood and clots. It is not always an easy matter to slip the noose over the growths, and valuable assistance may be had from the two little instruments I show-the first, which is simply a director with a bifurcating point, will be found of assistance in passing the wire around large growths. The little hook, the shaft of which is bent at nearly a rightangle, is useful in pulling them through the loops when it is placed in position over the tumor. Nasal polypi are exceedingly liable to recur. This recurrence I believe to be best combatted by touching the stumps with glacial aceitic acid on a cotton holder—the pain it causes can be instantly stopped by spraying with this solution :-

R Acid Carbolici gr. i., sod. bibor. sod. bicarb, aa. grs. ii., glycerine 3i., aq 3j. Patients also experience much benefit from the use for some time after of this powder:—

Sig.—Put a teaspoonful in a teacupful of water, and either draw in through the nose every morning, or use with the syringe or post-nasal douche.

Correspondence.

SEMPER PARATUS.

To the Editor of the CANADA LANCET.

SIR,—I am thoroughly convinced that the majority of country physicians will agree with me, when I affirm that in many instances we have not at our command, in emergencies, medicines and appliances upon which we can place reliance for the amelioration of the condition of our patients. In some cases the friends are compelled to travel many miles to get an instrument or medicine, where if a little forethought were exercised, not only this unnecessary travel could be obviated, but the suffering of the patient lessened—a great consideration. Not long since I was called to an arm and shoulder presentation, and finding it impossible to turn, I decided to use the blunt hook; but such I had not with me, consequently had to despatch a messenger to a medical friend, to come and bring his instruments. He came-minus the hook, so sent again; the hook came and the woman was

^{*}Read before the Canada Medical Association, Sept., 1882.

soon delivered. it had spina bifida, club feet and a monstrous head. Four hours of pain and mental anguish might have been spared the woman and I and the attendants relieved from anxiety—all the result of not having with me an instrument that would not cost over This was my first experience with the hook, although in practice nearly fifteen years. nearly ten years I carried with me the instrument; but never having a case in which to use it, it was placed aside and lost, and of late years I never thought of its necessity. I had seen its use and was delighted with it, and within two hours after my arrival home I had one made by a blacksmith in the village. I mention this fact to show the high opinion I had formed of the utility of the instrument and to state that any intelligent blacksmith can make one. Do not be startled at my revelations when I tell you that, two days afterwards, I received a telegram from a person living sixteen miles north of this place, but did not go until messengers came for me. It was also a shoulder presentation. The attending physician was exhausted with his task and the woman could not have survived long. The doctor's message was, "For God's sake, come." I went cheerfully, thank heaven,-although I have, so to speak, been spat in the face for many years through man's ingratitude. I am "always ready" to assist a woman in her misery; however poor she is, the greater claim has she on my services. I did not regret my going; the trembling grasp of the attendant's hand repaid me at my approach to the miserable cabin. Before I had warmed myself, I handed the doctor the hook, and luckily for the woman, she was delivered in a few minutes afterwards. In this case, as in the former, the perineum was lacerated to the sphincter ani, and was attended to at once. In the former, the accident was not noticed at the time.

Considering the number of years I have been in practice and having a first-class midwifery business, wherein I have often flattered myself at my success, I must confess that my eyes were opened to the necessity of being-to use the language of my text -semper paratus, when two such cases had broken so suddenly on me. Now for my third case, which

The child was fortunately dead; sufferer—had to send only two miles for the long ones; and for the third time, consecutively, another lacerated perineum. The question arises, on whom, when, and where, is the next stitching to be done? I hope, quoth the raven, nevermore!

> I am now thoroughly equipped with a fine set of obstetrical instruments, purchased from a Toronto firm, Stevens & Son, and in addition I carry a syringe, lancet, chloroform, ergot, liq. ferri perchlor., the alum egg, etc., in this obstetrical bag, so that they may not be used in other cases than those for which they are intended and save trouble in collecting them together when hurried. To make a resume of my observations, I will divide them under the following headings:-

1st. Do not trust your abilities without the aid of every medicine, appliance and instrument, when called to a case of labor.

2nd. When thus equipped, your anxiety is relieved to a great extent, and your reputation not liable to be endangered.

3rd. Of still greater consideration, is the timely alleviation of the sufferings of one who has placed the most trying agony of her life in your hands. To you, alone, her every thought is directed; so, be ever prepared for an emergency.

This article was written, not because of any cacoethes scribendi the writer has, but for the good of the fraternity at large; for it cannot be denied that, among the 1700 doctors of medicine in Ontario, there are many who might profit by the above experience. "It is human to err," is admitted, but to knowingly walk in the ditch the second time is inexcusable; so this article is intended to thwart the first unlucky step you may make.

SYNTAX.

Jan. 11th, 1883.

NASO ORAL RESPIRATORS.

To the Editor of the CANADA LANCET.

SIR,-I notice in your last issue of the LANCET the communication of Mr. J. L. Mills, of Brantford, in defence of the high price of the above little instrument. He says I probably forget that he has I attended a few days after the last mentioned. It to pay 25% upon goods of this description coming is useless to enter into the ordinary particulars; from Great Britain. I do not forget this fact, but suffice it to say, that I found the short forceps im remember in connection with it, that we have other possible to adjust, and as a result—luckily for the articles from the same place, far more difficult to manufacture and much more expensive in their finish, at less cost. However, I did not accuse Mr. Mills of the extortion. Permit me, however, to defend my Kingston druggist from any attempt at overcharge—he gave it to me for what it cost him, but says Mr. Mills told him the retail price was \$4, or \$3 per doz.

Yours truly,

MEDICUS.

Reports of Societies.

TORONTO MEDICAL SOCIETY.

October 5th, 1882.

The President, Dr. George Wright, in the chair. Dr. Spencer showed a woman with an eruption, probably syphilitic, chiefly on the face, neck, and forearms. Treatment had not been followed by much benefit. Dr. Cameron advised giving iodide of potassium in much larger doses than had been given.

Dr. A. H. Wright showed fractured os innominatum and spine.

The specimens were from a young girl, who had fallen from a window to the ground a distance of 15 feet. She probably fell on her feet and then backwards to the ground. On admission to the General Hospital shortly after the accident, she was paralyzed in the lower extremities and movement caused great pain. Examination discovered fracture of the ramus of the pubes, and it was thought of the crest of the ilium. There was a sanious discharge from the vagina; later it became purulent and offensive. Her bowels were not moved during 16 days subsequent to admission, though purgatives were fully given, but when once their action was re-established the evacuations became very frequent. She died 28 days after admission.

A post mortem examination was made a few hours after death. The left os innominatum was broken into seven pieces, a small piece was broken out of the bottom of the cotyloid cavity and fractures extended from that cavity across the iliac and ischiatic portions of the bone. The arches of the eleventh and twelfth dorsal vertebræ were broken off from the bodies. The spinal cord was much disintegrated.

Dr. Nevitt showed an exostosis removed from the ungual-phalanx of the great toe of a young girl.

Dr. Macdonald reported a case of epithelioma of the uterus and vagina in a woman, a farmer's wife, aged 60. Symptoms first showed themselves last April in a bloody vaginal discharge, lasting for a day or two, and recurring from time to time.

No pain or hydrorrhœa. He removed as much as possible from the growths, to mitigate symptoms and prolong life.

Dr. Nevitt said he had a sım lar case at present under his care. He was applying the fuming nitric a id, much to the relief of the patient. Both pain and hydrorrhœa were marked.

October 19th, 1882.

The President, Dr. George Wright in the chair. Dr. Holmes was elected a member of the Society.

Dr. Reeve exhibited a patient illustrating the the treatment of Ectropion by transplantation of flap without pedicle, and gave an elaborate description of the various steps of the operation. The case was a marked example of cicatricial keloid resulting from a burn. The upper lid had been treated by transplantation two years ago with a satisfactory result. The operation on the present occasion was for the restoration of the lower lid. The extent of raw surface made was 25 x 15 mm., and flap $65 \times 40 \, mm$. was transplanted from the inner side of the arm. The operation was performed three weeks ago, and the flap had united perfectly. This was the fifth case operated on by Dr. Reeve, of which four were completely successful. In answer to Dr. Cameron, Dr. Reeve, said he had not tried treatment of keloid by friction with sand; that the mode of operating by transplantation without pedicle was that developed by Wolfe, of Glasgow; and that no keloid had formed on the arm as a result of the removal of

Dr. Zimmerman reported a case of malignant disease in a compositor. He had had pain, nausea, and vomiting, for the last six years; the pain was located chiefly in the umbilical region. He had contracted the opium habit from taking medicine freely for the pain and required very large quantities to give him relief. In April last he had symptoms of lead colic. In August he had intestinal hemorrhage which recurred on several occasions subsequently. There was the cachectic appearance but no bronzing of the skin. The stools gave no indication of stricture.

On post mortem examination a cancerous mass was found occupying the hollow of the sacrum involving the rectum and sigmoid flexure but not lessening their calibre to any considerable degree. The left supra-renal capsule was wholly involved in scirrhous growth; the right one was healthy.

Dr. Zimmerman said the disease was rare in the supra-renal capsules, especially in one alone, and it would be interesting to know if the capsule had been primarily diseased in this case. In reply to Dr. Cameron, he said the frequency of malignant disease of the pelvic tissues in young people might be due to great activity of the sympathetic.

Dr. Graham reported a case of abscess of the tongue. It was the first case he had seen. Drs. Workman and Machell had seen cases.

Dr. Graham reported a case of a child, aged three years, with symptoms resembling those of leucocythemia. Splenic dulness was increased; the red corpuscles about § normal number; and white corpuscles in proportion of 1 to 20 red ones. No history of ague. The case might be anæmia, with splenic and glandular enlargements. Dr. Cameron said he saw one exactly similar two months ago.

Dr. Graham reported a case exhibiting symptoms of bulbar anæmia in a man aged 48. The man had for years devoted himself closely to business, and suffered from debility in consequence. went to Europe last spring, and on the voyage was seized with an attack of dyspnœa; another in London. On Oct. 5th Dr. Graham was called hurriedly at night to see him. He had awakened with another attack. In this there were a number of superficial respirations, followed by a deep one. No chest symptoms. Next day, while receiving application to the throat, was again seized. spasm of vocal cords during this seizure. Memory is failing; he has become very emotional; is very temperate; no venereal history; urine normal; no optic neuritis.

Dr. Cameron inclined to the view that tumour of the brain was the cause. Such symptoms might arise from a form of epilepsy.

Dr. Reeve said the absence of optic neuritis did not exclude tumour of the brain, as tumour may exist for years and neuritis only develope a short time before death.

Dr. Graham exhibited pulse tracings from a case of aortic regurgitant disease in a fish pedlar. No symptoms till two weeks ago. He was passed a short time ago for life insurance. He believed the case to be idiopathic endocarditis.

Dr. McPhedran reported a case of hemiplegia in a man aged 28, due apparently to embolism. The heart is normal; no history of inflammatory rheumatism or syphilis.

Dr. Graham then read a paper on Lupus, giving the history of six cases, illustrating the different varieties. He believed L. Erythematosus and L. Vulgaris to be similar in pathological character, the difference being due to the seat of deposit. Prognosis always bad.

Dr. Cameron adopted the view of Friedlander that the two forms of Lupus are distinct patholgically. He advised treatment by oblique linear scarification or erasion, to cut off the blood supply, followed by application of iodoform and pressure.

Dr. Workman brought to the notice of the Society the desirability of establishing a registry of nurses of Toronto. ONTARIO BOARD OF HEALTH.

The third quarterly meeting of the Provincial Board of Health was held during the early part of December. Present:—Dr. Oldright (in the chair), Covernton, Cassidy, Rae, Yeomans, Bryce, (Secretary) Prof. Galbraith.

The Board went into committee of the whole to consider the Legislative Committee's report, which made the following recommendations: - That such legislation be applied for as will compel the local Board of Health in any city, town, incorporated village or township in Ontario, to appoint one or more health officers, instead of municipalities, who shall perform such duties as may from time to time be assigned to him by such local Board of Health: the Board of Health shall appoint a health officer who shall be executive officer of the Board: such health officer shall wherever practicable be a medical man, he shall report to the Provincial Board diseases prevalent and work performed generally. It shall be lawful for two or more adjoining municipalities to appoint the same person as health officer. For the prevention of persons having infectious diseases from using public conveyances: scarlet fever, smallpox, diphtheria, measles, and whooping-cough be considered as infectious diseases; that no person shall sell or dispose of bedding, clothing, or other articles likely to convey any of the above diseases or typhoid fever, that an owner or person having charge of a conveyance must not after the entering of any person infected with any of the above-named diseases into his conveyance, allow any other person to enter it without having first sufficiently disinfected it; that no person shall rent, let, or hire a house or room which has been recently occupied by any person having any of the above-mentioned diseases, before the house shall have been sufficiently disinfected under the direction of the local health authorities: that the following addition be made to the Public Health Act of 1882:—" Every municipality may provide a portable or other furnace for the disinfection of clothing and other articles, as well as such disinfecting appliances as may be admitted necessary, and may charge persons who are subject to pay such fees as may be tound necessary to defray the expenses thereof. That the Act entitled "An Act respecting vaccination" be extended to towns, incorporated villages, and townships, instead of being only applicable to cities, as it is at

The further consideration of the subject of legislative amendments was taken up on the second day, which were as follows:—

That the Chairman of the Provincial Board of Health shall be appointed by the Lieutenant-Governor in Council, and the services of the other members of the Board, except the Secretary, shall be

honorary except when engaged in attendance upon the meetings of the Board or any of its Committees, when they shall be allowed such per diem as shall from time to time be determined and their travelling and other necessary expenses when so occupied; that the Act of 1882 be amended as follows: -The Lieutenant-Governor in Council may appoint a competent and suitable person as Secretary of the Board, who shall hold office during pleasure and who shall be the chief health officer of the Province; that such legislation be adopted as shall give the local Boards of Health the power of ordering an examination to be made of the water or waters used by any of the inhabitants for their respective municipalities and of regulating the construction and cleansing of wells, and for closing wells or other sources of water supply the water of which shall be found unfit for use; that the Resistration Act be amended by the addition of the following clause :-- "The public carrier or other persons shall not remove the dead bodies out of any municipality without first having obtained a certificate from the Divisional Registrar that the particulars relating to the death of such persons have been duly registered with him under the provisions of said Act, and said certificate shall be known as a transient burial permit." The above clauses of the report was adopted.

It was moved that a committee consisting of Dr. Oldright and Prof. Galbraith be authorized to issue a circular to Municipal Councils and local Boards of Health setting forth the evils of the privy-pit and cess-pool systems, and endeavouring to induce them to adopt such systems of disposal of sewage as shall be best adapted to the preservation of health and the circumstances of their respective municipalities, and explaining these various methods.

It was stated that a number of cases of remittent and intermittent fever at Madoc and Wingham were attributed to the unsanitary conditions which prevailed in the vicinity of these places caused by the overflow of certain dams. It was decided that the Board of Health represent the matter to the Provincial Secretary, that it might be remedied according to the Public Works Act.

Dr. Covernton read an interesting report of his visit to England, and his inspection of the system of the Health Boards there. The report stated that during the five years preceding the introduction of an Act in England regarding infectious diseases, which provided for disinfection and isolation, the annual average of deaths from contagious diseases was as follows: -- Scarlet fever, 92; smallpox, 55; measles, 50; typhus, 29; enteric or typhoid fever, 36. During the five years following the introduction of the Act the number of deaths from these diseases was reduced to the following annual average: -- Scarlet fever, 64; Smallpox, 28; measles, 22; typhus, 12; and typhoid to 19. The hard and inelastic. effect of the introduction of the Act was a reduction of eleven deaths per thousand inhabitants.

The Secretary, Dr. Bryce, read the report of the Special Committee appointed to visit the Boards of Health of Boston, New York, and Albany to inquire into the details of the modes of working of Boards of Health at those places.

Dr. Cassidy read the concluding part of the report of his recent investigation into the outbreak of typhoid fever at Stratford in the form of a letter which he had forwarded to the Chairman of the Board of Health at that place. After explaining that the fever had been contracted by impure water, which contained sewage matter he made the following suggestions:—"That pure water be obtained for drinking purposes: that until it can be obtained the water used for drinking purposes be boiled and filtered; that privy pits and cesspools be discarded for the earth closet or some similar inexpensive plan; that house drains be properly trapped and ventilated." The report was adopted.

In the evening session the report of the Convention at St. Thomas was read and adopted; also Dr. Covernton's report of the International Congress at Geneva was received.

A report of the outbreak of Enteric Fever at Lambton Mills was read. The probabilities with regard to the spread of the epidemic are that it was caused by infected linen thrown from the houses, and that the presence of a slaughter-house in rear of the houses where the disease broke out, contributed to give to the fever a malignant and fatal character.

It was moved by Dr. Cassidy, seconded by Dr. Covernton, that "Whereas typhoid fever and scarlet fever have been clearly traced, both in Europe and America, to the adulteration of the milk with water contaminated with sewage, and in other instances to the washing of the milk cans with water similarly contaminated, and the direct absorption of germs by the milk, and where other diseases such as milk sickness and ulcerative stomatitis have been traced to the use of milk from cows infected either with milk sickness or foot and mouth disease, this Board would recommend the local boards of health that a proper inspection of dairies should be made in order to prevent the occurrence or continuation of such evils."—Carried.

Selected Articles.

CHRONIC ALCOHOLISM.

Its Pathological Aspects.—Excerpts from an article by G. K. Sabine, M. D., in Boston Medical and Surgical Journal:

Changes in the Skin: In the early stages of this affection the skin is remarkably smooth and soft, owing to an increase in the fatty tissue. Later on the skin becomes dry and on the extremeties hard and inelastic.

The Blood: The most striking change in the

forms no or only very small coagula, and is of a | predisposes to disease of the lungs. very dark color. Another peculiarity presented by the blood is the increase of fat.

Fatty Tissue: There is a marked increase in the subcutaneous fat, in the fat between the muscles about the different organs, especially heart, kidneys, intestine, in the greater and lesser omenta, In the latter stages of in the mesentery, etc. alcoholism, when the digestion becomes impaired and the blood deteriorated, this accumulation of fat disappears. According to Rokitansky there is an increase of fat in the marrow of the bones, the bony tissue at the same time being atrophied.

The Stomach and Intestine: A Chronic Catarrhal condition of the stomach is quite constant, and appears early in the disease. This is indicated by abundant soft gray mucus, projections of the mucous membrane, and by the slaty color that occurs, especially near the pylorus. Owing to the disturbance of circulation which takes place later in other organs the return of the blood from the stomach is interfered with so that a varicose condition of some of the veins is produced. hypertrophy is very apt to be accompanied by dilatation of the glands, due to compression at their outlet, so that small cysts which are filled with a clear fluid and project from the surface The continued irritation of the diseased mucous membrane is productive of a variety of ulcerations from the small hemorrhagic erosion, characterized by a superficial loss of substance, to the so-called round or perforating ulcer.

The Liver: The liver is the first and most severely affected by the abuse of alcohol of any organ in the body. The alcohol being taken up by the portal system is carried directly to this organ and there, by its irritating effect, produces various disorders according to the individual's condition, and more especially the character of the alcohol. The more concentrated the alcohol the sooner and the more severely is the liver affected. the causes of fatty liver the abuse of alcohol is one of the most prominent. It is probable the alcohol acts by retarding the metamorphosis of tissue, and the blood being overcharged with fat deposits it rests in this organ.

Interstitial Hepatitis—Cirrhosis of the Liver: The most common cause of this form of interstitial hepatitis, which extends uniformly over the whole organ, is usually considered to be the intemperate use of alcohol—still this is not necessary; most drunkards do not have a cirrhotic, but a fatty liver, and many persons with cirrhosis are not in the habit of dram-drinking.

Organs of Respiration: Drunkards are very subject to catarrh of the larynx, which is often accompanied by a similar condition of the pharynx. This catarrhal inflammation of the larynx not unfre- increased and hyperemia results.

blood is an increase in the watery elements, and quently extends into the bronchi. A very impordiminution of the fibrine. It contains much serum, tant question is whether the habitual use of alcohol

The Heart: In habitual drunkards the heart is almost always found hypertrophied. This hypertrophy may be brought about in many ways. is well known, the effect and force of alcohol is to increase the frequency and force of the pulse. When a muscle is called upon to do an extra amount of work the effect is to increase the size of that muscle.

The Vessels: The change in the capillaries consists in an increase in their lumen, that of the smaller and larger arteries in the so-called atheromatous degeneration. The dilatation of the small vessels and hyperemia of all the organs have been explained on the ground that alcohol has a paralyzing effect upon the vaso-motor system; also, that the alcohol by its irritating effect upon the walls of the vessels, causes a fatty degeneration of the same, and as a consequence a loss of tonicity.

Affections of the Urinary Organs: After each ingestion of alcohol the secretion of urine is increased as a large quantity of water is excreted with it. The diseases of the kidneys which most frequently occur in drunkards, and especially in the latter stages of alcoholism, are the parenchymatous and interstitial or granular nephritis. This latter is divided into two stages, that of infiltration of cellular elements, and the other of connective tissue formation. At fir t the inflammatory process produces an active hyperemia, with an exudation of fluid and white blood corpuscles into the interstitial connective tissue. This in turn is productive of anemia, impaired nutrition of the renal epithelium, and granular degeneration of the same.

The Nervous System: The affections of the nervous system in drunkards are both numerous and important. No organ, with exception, perhaps, of the liver, suffers so constantly and from such a variety of lesions as the central nervous system. Many alterations in the functions are recognizable after death by a change in the tissues, but there are various affections on the other hand, which point to a marked change in the cerebro-spinal system

that cannot be detected.

The Brain: The calvarium is altered. It is increased in weight by hyperostosis and sclerosis, both the outer and inner table being thickened. The cancellated structure is more dense, owing to a concentric formation of bone about the Haversian Upon the inner surface the channels of canals. the vessels are deeper than normal as well as the depressions for the Pacchionian bodies. There is an increase in the amount of blood in the brain owing to the abnormal action of the heart and fatty or an atheromatous degeneration of the walls of the small vessels, or diminished nutrition of the same. which paralyzes them so that their lumen becomes

Cerebral Apoplexy: An effusion of blood into the brain substance frequently occurs in drunkards. All conditions brought about by the intemperate use of alcohol which tend to produce cerebral hyperemia favor, in a marked degree, the occurrence of either large or capillary effusions.

Serous Apoplexy: An acute or chronic serous effusion into the cavity of the skull, into the brain substance, or into the membranes of the brain, and into the cavity of the arachnoid, may result from the abuse of alcohol In alcoholism the blood is poor in plastic material, and as a consequence the transudation is favored. Either an acute or chronic collection of fluid in the ventricles of the brain is not an infrequent result of drunkenness.

Pachymeningitis Interna Chronica: This inflammation of the inner surface of the dura mater consists at first of a very slight layer of fibrine on the surface of the dura, from which a thin layer of connective tissue is afterward developed, which adheres to the surface of the membrane. A second and third layer of inflammatory exudation is then formed, and so on until there are many layers. The dura mater thus becomes materially thickened. Each one of these layers is vascular, and occasionally one of these vessels ruptures, resulting in a hemorrhage between two of the layers.—Louisville Med. News.

CANCER OF THE STOMACH.

(Clinic by Dr. PEPPER OF Philadelphia.)

I had until recently under my care a lady of about middle age, suffering from tinnitus in the left ear, evidently depending upon some subacute inflammatory change in the middle ear. times, it seemed to threaten development into Meniére's disease, i. e., attacks of vertigo associated with tinnitus, but I cannot say that it ever fully assumed this character. She appeared to be benefited by a course of treatment which consisted in careful attention to hygiene and diet, the prolonged use of quinia with iodide of potassium and counter irritation over the mastoid process and the nape of the neck.

Last spring, while feeling unusually well, she began to complain of a great deal of gastric distress. This was most marked after eating. It appeared to be relieved by a prescription containing pepsin, and the omission of all other remedies, but it soon returned. There was never any vomiting. Examination of the abdomen showed tenderness, but no thickening or hardening could be detected. She came of a healthy family, her mother living to the age of 82, and as far as could be discovered, no member of the family had suffered from malignant disease. There has been no sufficient cause to explain the development of gastric pain; and I

prove to be a case of gastralgia, which her anæmic condition rendered not improbable. I had, however, observed that it differed from a gastralgia in two particulars. In the first place the taking of food, instead of affording relief, increased the dis-In simple neuralgia of the stomach, we generally find that the ingestion of food relieves the pain, which again appears as the stomach becomes empty. In the second place, the pain was constant, instead of being paroxysmal, as is usual in gastralgia. I therefore suspected the existence of a gastric ulcer. There was, however, no vomiting, the amount of tenderness was not extreme and the occurrence of simple gastric ulcer in a woman whose surroundings were favorable, who had good food, and who was free from all care, is unusual.

As the spring went on, finding my attemps to relieve this pain were unsuccessful, I put the patient to bed and gave her an exclusive diet of milk, in small quantities at short intervals. I also gave her alteratives, such as bismuth, nitrate of silver, minute doses of carbolic acid, with soda, valerianate of zinc and various other preparations, hoping to relieve the gastric distress; but nothing afforded relief, and she became thinner and thinner. About the middle of June I went away, leaving her under the care of Dr. James Tyson and Dr. Judson Daland. When I returned I found that she had died, and that an autopsy had been held, and that the specimen now before you had been removed.

I propose to examine this with you to-day. The case, as you will have inferred, proved to be one of malignant disease of the stomach. On examining the stomach, I find a number of ovoid masses. wet one of these and it presents the appearance of a round-cell sarcoma, but a naked eye is not sufficient to decide this point. It is, however, some form of neoplasm. I may as well say here that you will often be struck, no doubt, with the laxity with which I use the terms sarcoma and carcinoma in my clinical lectures. The truth is, the difference between these growths and their minute sub-divisions, as they affect internal organs, is a matter of far greater consequence to you as microscopists and pathologists, than it is to you as physician. You have a patient in whom the symptoms and the progress of the case show conclusively that some neoplasm has developed in the stomach. The growth is going to kill the patient. The question whether it is an epithelioma, a cylindroma, a carcinoma, or a sarcoma, while of interest in the subsequent microscopical examination, does not alter the prognosis or influence the treatment. I do not use these terms in this manner because I disregard the importance of the study of these minute distinctions between the different forms of tumors; for these distinctions are of extreme importance when we come to consider tumors involvhave therefore, for a time, hoped that it might ing the superficial parts where they are open to

digital examination and operative interference. There we have a different history as regards recurrence after operation, as regards the tendency to extend to adjacent parts, and as regards the formation of seconday multiple growths. A consideration of the minute anatomy is of great importance in external tumors, but in the case of neoplasms affecting internal organs, as the liver and stomach, the same importance does not attach to these minute differences, nor are we able to make them. As I have said, there is hypertrophy of the glands lying in the curvature of the stomach. This enlargement of the glands extends downward, involving the glands around the aorta and along the spinal column. On section they all present the same general characteristics. They are grayish yellow, sometimes of a pinkish tinge, fleshy, without much juice on scraping, and evidently the seat of some neoplasm. The stomach itself has undergone remarkable changes. It is exceedingly small, and looks like a contracted, old, diseased, urinary bladder. If filled to its utmost capacity, it would not contain four fluid ounces. The inner surface is discolored and presents a worm-eaten, trabeculated appearance. The walls are thick and rigid. On section they are found to be extensively diseased and the seat of malignant infiltration. There is fusion of the coats of the organ, particularly of the peritoneal, sub-peritoneal and muscular tunics, the mucous coat being less affected than the others. The external and middle tunics are fused into a hard, gristly mass, not less than one-third of an inch in thickness. There is not as much hypertrophy of the muscular layer as we often find, especially in cases where there has been pyloric obstruction. In the present instance the pyloric orifice is not at all obstructed. It is sufficiently large to admit the thumb. As I have said, the mucous membrane is much less involved than the external coats. There is no ulceration of the stomach, and no fungous mass projecting into the organ. This is a remarkable case, and the appearances presented are very

You see how they account for the symptoms described. There was no pyloric obstruction, and there was, therefore, no vomiting. Vomiting, in cancer of the stomach, occurs most commonly as the result of the attempt of the organ to propel its contents through an obstructed pylorus. This is the reason why the vomiting presents the peculiarities of coming on a certain interval after the ingestion of food, of occurring when the food has reached a certain stage of digestion, and of being followed by complete relief. In other cases of gastric cancer, there is an ulcerated, irritable surface, and the contact of the food against this surface excites vomiting. In such case, the vomiting resembles that which ordinarily occurs in simple gastric ulcer. There was here neither pyloric obstruction nor ulceration of the mucous membrane. Again, I never | be felt at times in the groin.

was able to feel any lumps or hardening in the epigastrium, on the most careful palpation. stomach was so contracted that it must have been far back and above the margin of the ribs. Towards the very close of the case, Dr. Tyson thought that he could detect a tumor. This is often the While during the earlier periods, and on towards the close, no tumor can be felt, yet, when the patient emaciates to the last degree, and you are able to press your fingers against the spinal column, you may then find a tumor; but in some cases where the glands were not much enlarged, I have felt until the day of death, and have been unable to discover any tumor in the epigastrium.

When you come to study closely the diagnosis between cancer of the stomach, simple ulcer of the stomach, and chronic catarrhal inflammation of the stomach, you will find that there may be in all of these, pain, progressive wasting and anæmia, and you turn to the question whether there is vomiting of such character as to indicate mechanical obstruction or ulceration, and whether a careful examination reveals hardening, thickening or a definite tumor, in order to establish the diagnosis. If in the present instance you had depended on these points, the diagnosis would have been simple ulcer, or chronic catarrh. You can easily see, from this specimen, that in a certain proportion of cases you will have to base the diagnosis upon the age of the patient and the steadily progressive, downward course, despite hygiene, dietetic regimen and judicious therapeutics. You do those things which, if it were a case of simple ulcer or of chronic catarrh, would be beneficial, yet you obtain no improvement, or, at the most, but a slight effect. The therapeutic test in connection with the steady march of the case and the age of the patient, will in some cases constitute the sole basis of the diagnosis between malignant disease and simple ulcer and chronic catarrh.—Med. and Surg. Reporter.

UNUSUAL AND COMPLICATED CASE OF INGUINAL HERNIA.

BY JOSEPH BELL, F. R. C. S. ED.

A. B. æt. 26, admitted Oct. 5th, a powerful, active, and very muscular policeman, amused himself by leaping over a bar, on coming down discovered that he had strained himself, and found a painful, very tense tumour, as large as a large orange, but ovoid and flattened, in his left groin. This was at once followed by urgent vomiting, intense pain at umbilicus, and great prostration. I arrived within four hours of the occurrence of the hernia. Dr. Blaikie noticed that there was only one testicle present in the scrotum, and on inquiry was told that the other had never been down but could Having given

chloroform and shaved the parts, I made a free incision along the long axis of the tumour, and found an exceedingly thin, transparent sac, tensely filled, and containing a teaspoonful of transparent serum. On opening the sac at its upper surface, about 18 inches of bowel were seen, of a very dark colour, and full of serum, but retaining lustre, polish and tension. In addition to this, a large piece of omentum was also in the sac, swollen, engorged, but non-adherent, lying like an apron over the upper half of the coil; and behind the bowel was the testicle not larger than a small walnut. The cord was also exceedingly thick and full of serum. The external inguinal ring was fairly open and easily dilatable, not requiring division; and at first it seemed as if the bowel was to be easily emptied and returned to the abdomen, as with gentle pressure nearly the whole coil at once retired from view. It was obvious, however, that it was not relieved, and that it only was returned into a largely dilated and broad inguinal canal; so I again pulled the coil fairly out, making traction on its neck which was very tightly held. I then raised the piece of omentum, which unfolded to quite the size of the palm of the hand, and, gently pulling upon it, found that it was also tightly held, and at the constriction was already black in colour, and apparently dead. Pulling the testicle also down, we found the cord also held as in a vice. The constricting! This is an error. In many cases it exercises no point was the internal ring; and the canal being of its full normal length, this could barely be reached by the tip of my forefinger, and the tip could not be got through it.

With care, however, I guided a long, curved, probe-pointed bistoury on the point of my finger, and with great caution nicked the ring upwards till the finger could be got through it, and then, feeling no pulsation, and guiding the knife, divided it freely. This being safely accomplished, it was then easy enough to empty the bowel of flatus and gradually reduce the coils into the abdomen. question then arose what to do with the omentum. It was difficult to believe that such a large piece could have been driven at once through such a small aperture; but there it was, and the restriction was so tight that it was almost certain to die, or at catgut in four positions, and divided each separately, leaving the catgut ends long, to act as a drain. I then pulled the testicle and cord as far down as possible into the scrotum, and, leaving the catgut hanging out, stitched up the deep parts first, and then the edges, with strong catgut, and dressed the wound with carbolized wool. Patient was kept under opium for first few days, and on Neither pulse nor temp. ever rose. milk diet. Bowels were opened with enemata on sixth and eighth days, and cure has been most complete. this case has to practical surgeons are:

1. The large size of hernial contents when compared with the unusually small opening in internal ring. 2. The dilated canal and external ring by 3. The rapid injury to presence of testicle. omentum, and risk to life of bowel, and after only three and a half hours' strangulation.—Edin. Med. Jour., Dec.

INDICATIONS FOR THE USE DIGITALIS.

BY J. MILNER FOTHERGILL, M. D. EDIN.

The correct use of this potent remedy—invaluable in certain cases of lack of power in the heart -is scarcely as yet general. Old established views take a great deal of uprooting; and yet they must be uprooted before new views can be built up in their place on the same ground. Digitalis was long regarded as a cardiac sedative-"the opium of the heart;" because it rendered the heart's action slower, or less tumultuous. Slower, certainly, in those cases where the rapidity is due to the action of an irritable muscle; irritable, because becoming exhausted. But when the rapidity of the heart's action is due to nervous disturbances digitalis is useless, or very nearly so. Digitalis, then, is not useful "because it slows the action of the heart." action worth estimating upon the rapidity of the heart's contractions. While in others it is of the greatest service when the action of the heart is not accelerated before its administration, nor slowed while the good effects are being felt. tumultuous," most certainly in many cases. Where a heart is labouring hard, yet accomplishing very little; when the muscle is doing its best to the utmost of its power, but is heavily handicapped; then digitalis will usually calm its action, not, however, by any sedative effect, but by increasing the vigor of the cardiac contractions. In other words, it may be said that the digitalis achieves the more complete emptying of the ventricle at each systole; and that is what is wanted in these cases.

Now, sometimes digitalis will both slow the heart's action and do away with palpitation, at one least to suppurate. So I ligatured it with thick and the same time. This is most commonly seen in simple dilatation of the left ventricle, without necessarily any valvular lesion; the mitral valve may leak, but not as the result of any distortion of the valve curtains, but rather the ostium has stretched with the yielding of the heart muscle, and the valve curtains become insufficient to close the ostium completely on the contraction of the ventricle. Such a condition is common where the dilatation has taken place too swiftly for the valve curtains to stretch pari passu with the yielding of the muscle. Here digitalis is usually of the most Not a drop of pus formed. The points of interest priceless value. But its utility will be greatly enhanced here by putting the patient at complete rest; which means, strictly confined to bed—just as much as if the case were one of broken thigh.

"Digitalis is to be given in mitral disease, but withheld in a ortic disease," is a rule of thumb driven into the student's mind like a nail into a plank, by Well, as a broad rule it is well some teachers. enough; digitalis is usually of service in mitial disease; but how about aortic disease 2. When a fairly hypertrophied left ventricle is struggling against a contracted aortic orifice, but not quite successfully; how about digitalis? The system is suffering from want of arterial blood because the ventricle is unequal to driving a sufficiency of blood through the narrow dostium in the normal time to keep the arteries full. Here digitalis often acts most potently, indeed furnishes the most brilliant illustrations of its properties. By increasing the vigour of the driving power—the ventricular contractions—the normal amount of blood is pumped into the arteries in the normal time, and tissue nutrition is improved everywhere; including the structures of the heart itself.

Or aortic regurgitation is dilating the left ventricle too swiftly for hypertrophy to be built up to arrest the dilating process; what is the value of digitalis here? Simply inestimable. It arrests the dilating process; the ventricle recovers its size, and, with that, much of its vigour; the muscle is better nourished, and then that compensatory hypertrophy is built up which often enables the

patient to pursue an active life for years.

Certainly, on the other hand, both in aortic stenosis and aortic regurgitation, while the muscular compensation is complete and sufficient, and the patient is fairly well, there is no good end to be attained by giving digitalis. We do not give digitalis because there is valvular disease present; but when the system is suffering in consequence of the said valvular lesion. The digitalis has no influence on the injured valve. But it is of mighty service when the muscular hyperplasia, which compensates the valvular defect to a great extent, is not provided by the powers of nature. By the aid of digitalis the natural powers will often be enabled to surmount the difficulty and secure a muscular growth, or hypertrophy, which is practically com pensatory. Such compensation by muscular hypertrophy is most perfectly seen in aortic stenosis. And on this hangs the good prognosis of aortic stenosis.

It is quite clear that under these circumstances the action of digitalis is powerfully aided (1) by rest, reducing the demand upon the heart; (2) good food to aid in nutrition of the tissues; and (3) iron as a hæmatic. In mitral disease the effect of digitalis upon the right ventricle often leads to most satisfactory results.

Now, when we come to discuss the effects of digitalis upon the right ventricle, there is something more to be considered than the heart merely.

There is the respiration! Ordinarily we breathe 18 times per minute or thereabouts. There are about 250 inches of "residual" air in the thorax, and the act of respiration takes place normally about 18 times per minute. By such "tidal" air the "residual" air is kept fairly pure. the thoratic space is encroached upon either by (a) air in emphysema; (b) connective tissue in cirrhosis; (c) diminution of the calibre of the air tubes from thickening of the bronchial lining membrane; (d) by engorgement of the bloodvessels in mitral disease; then the respiration must be more frequent in order to keep the residual air fairly pure. The stimulus to respiration is the effect of venous blood, laden with carbonic acid, upon the respiratory centre in the medulla.

When there is an excess of carbonic acid in the blood circulating in this centre, then the respiratory efforts are increased in vigour until the excess of carbonic acid is got rid of. Now, when the right ventricle is embarrassed, it is not usually enough to give digitalis to increase the energy of the contractions of the right ventricle. Though, of course, all medical men of much experience have met with striking illustrations of the almost magical effects of digitalis in the pulmonary engorgement of mitral disease; many can also tell where digitalis failed to afford relief under these circumstances, or even increased the respiratory embarrassment. Now, my rule for sometime past has been under these circumstances of mitral lesion, no matter what form with embarrassed respiration, to give strychnia, a well recognized "respiratory stimulant." Here, the effect of digitalis upon the right ventricle, and that of the strychnia upon the respiratory centre, work together for good with the most satisfactory results. The good effects of this combination are conclusively demonstrated in those cases where digitalis given alone, fails to do good; but where the addition of strychnia at once makes a striking alteration. Such a case occurred to me A medical man had a mitral in Nov. 1881. stenosis, with pulmonary engorgement, and, from cold, some congestion of the lung basis. Breathing was hurried; there was orthopnoa; digitalis had made him worse. Taking in the position on the line laid down above, I added strychnia to the digitalis with the most gratifying results. The breathing quickly fell in rapidity, and the patient could sleep without being awakened by violent dyspnœa, from the respiratory centre being roused by excess of carbonic acid in the blood circulating in it. (After the blood has been cleared of carbonic acid by violent respiratory efforts, the patient drops off to sleep again. Such nocturnal dyspnæa must be distinguished from the more serious matter of dyspnæa from distension of the right ventricle—a distinction not always made.) Now, under these circumstances, the addition of strychnia, or drug of allied character as ammonia to digitalis, is

of great service. Inversely, when there exists any condition of lung, or bronchiæ by which the respiration is embarrassed, or the thoracic space diminished, then digitalis may be added to the cough mixtures with decided advantage. Whenever the breathing is embarrassed and the radial pulse feeble, while the contractions of the heart are vigorous upon auscultation—a condition which tells that the right side of the heart is labouring then digitalis may be given with a respiratory stimulant, as ammonia, or nux vomica, or both, to the great relief of patient. Usually that is; of course, if there be anatomical changes which forbid real relief, then the effects are less palpable. The proper relations of digitalis to stimulants of the respiratory centre is a matter far from being understood generally.

The indication, then, for digitalis is not a murmer in the heart; nor a certain form of valvular lesion; nor tumultuous action; nor yet rapidity of action; but, as Rosenstein has put it, whenever it is desirable "to fill the arteries and empty the veins." That is the impression which each student of medicine should form in his mind as to the action of digitalis. If he would do so, the doubts which otherwise may beset his mind in the exigencies of practice will not often embarrass him. Say it is a case of regurgitation; if the arterial system is well filled then digitalis is contra-indicated. But if the wall of the heart be yielding in the latter stages, then surely it ought to be given. In almost all stages of mitral lesion digitalis is indicated. But there is another condition in which digitalis is sometimes given with injurious effects which contrasts with these conditions. The hypertrophied gouty heart often palpitates when there is arteriole spasm, and the larger arteries are tense and full of blood. The resistance offered by this full arterial system to the onward flow of the blood at the cardiac systole is such that the ventricle palpitates in its efforts to contract effectually—such a condition is commonly seen in the "chronic Bright's disease without albuminuria," so well described by Dr. Mahomed. Here digitalis does no good but harm; for the arteries are already full to the risk Indeed, this last accident has of apoplexy. followed the administration of digitalis under these circumstances. The full artery, then, is contraindication. Just as much as an empty artery is an indication for the administration of digitalis, whether the heart be diseased or not.

Digitalis is a diuretic, says another. "Whenever the bulk of urine rises then I know that digitalis is doing good." The bulk of urine, as Traube taught, is the index of arterial fulness. When the arteries are filled the bulk of urine is increased. The rise in the bulk of urine tells in the most unmistakable manner that the action of the drug is filling the arteries. In dropsy, when the bulk of urine is low, and the specific gravity the showing distinctly the presence of fluid. Now, what conditions will cause the presence of fluid in the abdominal cavity? First, we have obstructive disease of the heart, which, by overloading the venous system, causes the watery elements of the blood to exude through the walls of the vessels. An examination of this man's heart fails to reveal any lesion; so we can exclude this. In the bulk of urine is low, and the specific gravity

is high, then digitalis is pre-eminently useful. When albuminuria is present from venous engorgement in heart failure, digitalis will often be followed by its disappearance. As the arteries are filled, the veins are depleted; the albumen which tells of venous congestion, disappears as this state of the veins is relieved; as the arteries are filled the bulk of urine rises.

The great matter for the practitioner to remember about digitalis is, that it increases the energies of the ventricular contractions; and that the clinical indication for its administration is an empty artery. Remember Rosenstein's maxim, "digitalis fills the arteries and empties the veins." With such views before his mental vision the practitioner will rarely experience any difficulty in deciding when to give, or when to withhold the potent digitalis—potent for good or harm according to the circumstances under which it is prescribed. In cases of cerebral anæmia digitalis may often be prescribed with advantage when it is desirable to raise the blood pressure within the arteries.—

Glas. Med. Four., Dec.

CIRRHOSIS OF THE LIVER.

CLINIC, BY JAMES TYSON, M.D., PHILADELPHIA.

I have recently been showing you some cases of disease of the liver, and to-day I bring before you another of the same class. Our patient is 38 years old, is a tin-roofer by trade, and was admitted to the house September 27. He had always been healthy, but for the last four or five years has been what might be called a hard drinker, frequently going on sprees. For six weeks previous to his admission he had been drinking steadily. On the morning of the day on which he was admitted, he had a very profuse hemorrhage from the nose, and that night he had a second hemorrhage, which was checked only by packing the nostrils with tannic acid. He also had some nausea and loss of appetite. The second day after his admission (September 29), he noticed his limbs were swelling, but an examination of his urine revealed nothing abnormal. About the same time his abdomen began to enlarge. You can all see to what extent this enlargement has taken place, and by placing my hand on one side of the abdomen, and gently tapping the other side, I get distinct fluctuation, showing distinctly the presence of fluid. Now, what conditions will cause the presence of fluid in the abdominal cavity? First, we have obstructive disease of the heart, which, by overloading the venous system, causes the watery elements of the blood to exude through the walls of the vessels. An examination of this man's heart fails to reveal any lesion; so we can exclude this. In

ease. But if there be any disorder of the kidney of sufficient gravity to produce the amount of ascites present in this man, it would undoubtedly produce albuminuria; and we have failed to find any albumen in this man's urine. Excluding these two, then, narrows it down to the third—i. e., some interference with the portal circulation. Let us examine the liver and see if we can detect any alteration in it.

Having the patient on his back, percussing in the mammillary line, we find that dulness begins at the fifth rib and extends to the edge of the ribs. In the line of the ensiform cartilage there is tympany all the way from it to the umbilicus. In the mid-axillary line, dulness begins at the seventh interspace, and passes without interruption into the dulness occasioned by the ascites. In percussing the liver you will find it to be more easily mapped out by having the patient lie on the left side and draw up his thighs towards his abdomen; and I will now percuss him in that position. Going back to the mammillary line, we find dulness begins at the sixth rib and is replaced by tympany at the eighth rib. In the mid-axillary line dulness begins at the seventh rib and is replaced by tympany at the tenth rib. Posteriorly, dulness begins with the tenth rib and merges into that of the lumbar muscles. By this examination you perceive the liver is smaller than normal.

Now, what diseases are there in which the liver is smaller than in health? I can recall but one,cirrhosis, or interstitial hepatitis. Let us now take up this man's symptoms, and see wherein they accord with the phenomena of this affection. first thing that he noticed was the hemorrhage from the nose, and I called your attention to this symptom. What was the cause of it? It was entirely mechanical. The blocking up of the portal system causes engorgement of the veins all over the body, and the hemorrhage from the nose was simply an effort of nature to relieve the engorgement. Hemorrhage iuto the stomach and intestines is a more frequent symptom, and is even more directly accounted for. Next there is the We have seen that the liver is smaller than normal, and this contraction must necessarily compress the vessels which pass through its substance. As a result of this, the current of the blood is retarded, and the serum exudes through the vessel-walls, producing the ascites.

Let us for a few moments consider the etiology of the disease. It is an error to regard the use of alcohol as the only cause of cirrhosis. In the vast majority of cases it doubtless is the cause; but I have seen cirrhosis in childreen two or three years of age and in young men of twenty; and Dr. Harley, in his recent work on the liver, refers to such cases (p. 307). The use of liquor, syphilis, and a prolonged exposure to malarial influences will produce it. When seen in very young subjects, it

may generally, with very good reason, be attributed to congenital syphilis.

Let us pause to consider briefly the morbid anatomy of the affection. In this case the cirrhosis is evidently due to alcohol. In the excessive use of this substance the liver is the first organ to suffer organically, because the alcohol reaches it immediately after its absorption, in a comparatively unaltered state, and diluted only by the secretions of the stomach. Acting as an irritant, if long continued it soon excites an overgrowth of the cornective tissue along the ramifications of the portal The first product is a round-celled embryonic tissue, by the presence of which the bulk of the liver is actually increased; but, organizing into fibrillated connective tissue, it has the property of all such new-formed tissue, it contracts, and compresses the proper parenchyma of the organ,—that is, the cells,—and destroys them. When the circlets formed by the smaller branches of the portal vein are involved, the areas included in them are compressed and forced to rise upward, forming grain-like elevations, whence the term "granular liver." When branches of medium size are involved, larger areas of liver-substance are compressed, and elevations, of which many correspond in size to the hob-nail, are produced, and there results the so-called "hob nail" liver; and when still larger branches of the portal vein are involved, we have even larger bulging areas, and a "lobulated" appearance results.

As to the treatment, I am confident that small degrees of interstitial hepatitis may be removed by appropriate measures; and even where the overgrowth of interstitial tissue is decided, the process may be so modified that the liver will be able to perform its offices. Most important, however, is the removal of the cause; and where this is the excessive use of alcohol it must be discontinued if any results are to be expected.

The remedy for the removal of the hyperplastic connective tissue is pre-eminently iodide of potas-It is best given in moderate doses while fasting, and in a large quantity of water. Two and a half grains in a tumblerful of water and on an empty stomach will do more good than five grains in a small quantity of water after meals. Along with this, the bowels must be kept active with salines. If there be any specific taint, one-thirty-second to one-twenty-fourth of a grain of bichloride of mercury may be given along with the iodide, three In malarial cases iron and arsenic times a day. are indicated. Counter-irritation over the region of the liver may be produced by an ointment made of equal parts of mercurial and belladonna oint-In this patient the treatment has been five grains iodide of potassium, largely diluted, three times a day, fasting, and his bowels have been kept freely open by the administration of ment, and says that he is very much better. There 'I' do not claim that we can perfectly cure aneurism is still, however, some fluid in the peritoneal sac, which had much better be removed by tapping; and I had intended to tap him in your presence, but he objects to the operation, and I will not insist upon it. He will improve much more slowly than if this water were taken away.—Medical Times.

DISEASES OF THE HEART.—BALFOUR—In lecture ix, on the variation and vanishing of cardiac murmers, Dr. Balfour offers a good deal of sound advice to practitioners, many of whom, he very perfect developement of regurgitation through either, or even through both valves. The curious phenomenon of variation in the same murmur, which may completely disappear one day to be present again the next, and the failure to appreciate its significance, have sometimes led to erroneous and embarrassing statements of opinion of the most contradictory nature. Ferceiving the great desirability, therefore, of avoiding this confusion, Dr. Balfour gives directions for conducting a thorough examination of the heart in such a manner as shall prevent all possibility of deception being caused by such murmurs, and during which the generally understood and applied to the heartnature of any given cardiac lesion by the discovery and discrimination of murmurs, assigning to each its appropriate physical cause in accordance with its position on the cardiac area at which it is best heard, as well as with its rhythm or relation in time to the several acts which constitute a cardiac pulsation, without being actually misled we shall yet often fail in attaining an accuracy of diagnosis which is perfectly possible and frequently importhe intrinsic ganglia is pointed out, and a strong defence of arsenic as a neurotic is presented. Dr. Balfour, moreover, insists that no drug can replace digitalis in the treatment of cardiac disease, this connection, The iodide-of-potassium treatever, warns against expecting absolute cure, or remove.

by iodide-of-potassium, or by anything else, yet I am quite certain that at the present day we possess no other remedial agent or mode of treatment which so surely gives relief, and so frequently prolongs life, as the iodide-of-potassium."—Louisville Med. News.

Hystero-Trachelorrhaphy.—Dr. Herrick, of Grand Rapids, Mich., gives the following in the Obstetric Gazette:—In 1880 I reported for the Philadelphia Medical and Surgical Reporter, vol. XLII, No. 3, a "modification of Emmet's operajustly remarks, are not at all aware how frequently tion" which had for its object the doing away of complete restoration to health may follow after sutures through the uterine mucous membrane, claiming that they were unnecessary, as good union could be had without them, thus saving the patient much pain, and the operator no little trouble; and making professional assistance not absolutely necessary, as the patient could be operated upon without being etherized. As the introduction of sutures is the most tedious step of the operation, it is also the most painful to the patient, and is the only part requiring special skill. The modification in brief is as follows: The lacerated edges of the cervix are denuded as usual, care being taken that they are properly coaptated; then, instead of introducing sutures, a wide elastic rubber band stethoscope need not be employed at all. "If we shaped like the cervix, and large enough to cover trust," he urges, "to ascultation alone, as it is the whole os and neck with the exception of a hole in the end for the secretions to pass through, is that is, if we attempt to diagnosticate the exact slipped over the os while the lacerated edges are held together by a pair of tenaculum forceps, over which the band is first passed. The band being wide and covering the whole neck, it keeps up equal pressure on the blood vessels, thus preventing blood enough getting into the parts at any one time to produce inflammation or swelling, and, as a natural sequence, union takes place much sooner than it otherwise would. The introduction of sutures is quite often followed by inflammation, tant." The value of strychnia as a stimulant of and when suppuration follows there is non union, which is prevented by the use of the elastic band. The advantages of this method are: 1st. As about all the pain experienced during the operation is from the introduction of sutures, if they are not and places little trust in ergot and belladonna in introduced there is little pain, and hence an anæsthetic may be dispensed with. 2nd. If the ment of aneurism Dr. Balfour considers perfectly patient is not etherized it is not necessary to have safe and free from risk, while being equally certain professional assistance, and one can operate upon as any more dangerous plan to afford relief. He patients that would not listen to such a proposition has "not yet seen any case where relief was not if strange physicians were to be present. 3rd. The attained, though naturally enough that relief is not parts are kept in just as close contact, and union always to be got instantaneously, but requires the takes place just as soon. 4th. There is less danger treatment to be continued some time." He, how of inflammation. 5th. There are no stitches to 6th. In slight cases, patients can be indeed anything more substantial than relief, operated on without their being obliged to keep except in favorable cases which come early under their beds for a single day, or their knowing that treatment, and in which adjuvant treatment, such as they are undergoing any important operation. rest, etc., can be carried out. Dr. Balfour says: Since the publication of this method of operating

BEEF PEPTONOIDS.

A Concentrated Powdered Extract of Beef, Partially Digested and Combined with an equal portion of Gluten.

We have pleasure in presenting, for the consideration of the Medical Profession, "Beef Peptonoids." We consider this product the most valuable that ever emanated from our Laboratory, and we feel confident it will be welcomed by the Profession in all parts of the world.

Beef Peptonoids contains only the nutritious portions of the beef. It contains no water, and no inert matter of any kind. We combine the dry Extract of Beef with an equal portion of Gluten to prevent a tendency to deliquescence, and in order to present the preparation in a powdered and portable form. It is well known that Gluten is the most nutritious substance found in the Vegetable Kingdom, and in nutritive elements is closely allied to Beef.

Four ounces of Beef Peptonoids represents as much nutraive and stimulating properties as forty-eight ounces of the best lean Beef.

Four ounces of Beef Peptonoids contains more nutritive elements than ten pounds of any extract made by Liebig's formula, and from four to six times more Albuminoids and Fibrinoids than any Beef Extract ever offered to the Medical Profession.

Our machinery and process for the production of Beef Peptonoids are perfectly adapted to the elimination of all inert portions of the Beef, and the retention of all the nutritive constituents.

Boof Peptonoids is much less expensive than any other preparation in the market, as it contains neither water nor inert matter.

The favor that **Beef Peptonoids** received at the hands of DRS. AGNEW, HAMILTON, BLISS, REYBURN, WOODWARD, BARNES, etc., the corps of eminent physicians, who employed the preparation with so much advantage in the treatment of the late PRESIDENT GARFIELD, proves conclusively its great value, not only as a food to be taken by the mouth, but also how important an agent it has been found in feeding by the Rectum.

Please refer to the very able article of Dr. D. W. BLISS, in New York *Medical Record*, July, 15th, 1882, in which he so frequently refers to BEEF PEPTONOIDS, having been used to so great an advantage not only in the case of the late PRESIDENT GARFIELD, but many others as well.

Great care is exercised in selecting the Beeves, and none except the most healthy and suitable are employed in making our Beef Peptonoids.

The use of Beef Peptonoids is indicated as follows:

Convalescence from all diseases, Fevers, Pneumonia, Weak Digestion, Diarrhœa, Dysentery, Phthisis, Cholera Infantum, Marasmus Sea Sickness, Excessive use of Alcoholic Sumulants, and in debility resulting from any cause, also per Rectum in all cases where the stomach cannot retain food, and the administration of food per orem is impracticable. Also a valuable adjunct in voyages and camp life.

We will be pleased to have the Profession everywhere test our assertions regarding this preparation, and for that purpose we will be happy to mail a sample to any regular practitioner desiring it; also circulars fully explanatory.


REED & CARNRICK,

Canada Branch:

182 Fulton St., NEW YORK.

H. P. CISBORNE,

10 Colborne St., TORONTO.



FORMULA.

EACH FLUID DRACHM CONTAINS

5½ grains free Phosphoric Acid (PO₅). 3 grains Phosphate of Lime (3CaO PO₅) ½ grain Phosphate of Magnes. (3MgO PO₅) 1-6 grain Phosphate of Iron (Fe₂ O₃ PO₅) ½ grain Phosphate of Potash (3KO, PO₅)

Total amount of Phosphoric Acid in one fluid drachm, tree and combined, 7 grains.

It contains no pyrophosphate, or metaphosphate of any base whatever.

IN MORNING SICKNESS

AND OTHER DISEASES

INCIDENT to PREGNANUY.

The action of the Acid Phosphate upon the system during pregnancy is very effective, the morning sickness being treated with good results; and where indigestion is a sympathetic trouble, it has been found a valuable and pleasant remedy.

In cases of exhaustion and nervous prostration from lactation, it has been used with excellent results.

During pregnancy the consumption of chosphate of lime is very great; so that at this period of woman's life, fractures heal, if at all, with great difficulty. The Acid Phosphate supplies the phosphates needed at such times.

Dr. D. T. NELSON, of Chicago, says:—"I find Horsford's Acid Phosphate a pleasant and valuable remedy in indigestion, particularly in pregnant women."

Dr. W. L. ATLEE, of Philadelphia, says: "Having used Horsford's Acid Phosphate very extensively in my practice, which consists mostly of uterine diseases and disorders incident thereto, it is with pleasure I attest my appreciation of its usefulness."

Let the patient put eight or ten drops of Acid Phosphate into half a glass of cold water, and take a sip of it, say a few minutes before rising, or whenever the sickness or nausea is coming on.

It is equally effective in hot water, or tea without milk or sugar, and to some may thus be more palatable. In such cases use the same dilution as above. Some constitutions may need a stronger dilution, which fact experience alone can decide.

PRICES REASONABLE.

Pamphlet giving further particulars mailed free on application to Manufacturers

Physicians desiring to test it will be furnished a bottle free of expense, except express charges, if they mention THE CANADA LANCET.

-Manufactured by the-

Rumford Chemical Works, Providence, R.I.

SEND FOR DESCRIPTIVE CIRCULARS.



SELECT MEDICAL OPINIONS

Physician in Ordinary to the Queen in Ireland.

"I have frequently prescribed Dr. Dr. Jongh's Light-Brown Cod Liver Oil. I consider it to be a very pure Oil, not likely to create disgust, and a therapeutic agent of great

Dr. JONATHAN PEREIRA, F.R.S.,

Author of "The Elements of Materia Medica and Therapeu ics."

"It was fitting that the author of the best analysis and investigations into the properties of Cod Liver Oil should himself be the purveyor of this important medicine. know that no one can be better, and few so well, acquainted with the physical and chemical properties of this medicine as yourself, whom I regard as the highest authority on the subject. The Oil is of the very finest qual ty, whether considered with reference to its colour, flavour, or chemical properties; and I am satisfied that for medicinal purposes no finer Oil can be procured."

DR. EDWARD SMITH, F.R.S.,

Medical Officer to the Poor-Law Board of Great Britain.

"We think it a great advantage that there is one kind of Cod Liver Oil which is universally ad nitted to be genuinethe Light-Brown Oil supplied by Dr. DE JONGH. It has long been our practice, when prescribing the Oil, to recom-mend this kind, since, amilst so much variety and uncertainty, we have confidence in its genuineness.'

DR. BARLOW,

Senior Physician to Guy's Hospital.

"I have frequently recommended persons consulting me to make use of Dr. DE JONGH'S Cod Liver Oil. I have been well satisfied with its effects, and believe it to be a very pure Oil, well fitted for those cases in which the use of that substance is indicated."

DR. PROSSER JAMES,

Lecturer on Materia Medica and Therapeutics at the London Hospital.

"I have always recognized your treatise on Cod Liver Oil as the best on the subject, and adopted its conclusion as to the superiority of the Light-Brown over the Pale Oil. I have the less hesitation in expressing myself in this sense, since I am only endorsing the opinion sent to you more than twenty years ago by Dr. Pereira, my illustrious predecessor in the chair of Materia Medica at the London well borne and assimilated by stomachs which reject the Hospital.

Sir HENRY MARSH, Bart., M.D., T.C.D., Sir. G. DUNCAN GIBB, Bart., M.D., LL.D.,

Physician and Lecturer on Forensic Medicine, Westminster Hospital.

"The experience of many years has abundantly proved the truth of every word said in favor of Dr. Dr. JONGH'S Light-Brown Cod Liver Oil by many of our first Physicians and Chemists, thus stamping him as a high authority and an able Chemist whose investigations have remained unquestioned."

Dr. LETHEBY.

Medical Officer of Health and Chief Analyst to the City of London.

"In all cases I have found Dr. DE JONGH's Light-Brown Cod Liver Oil possessing the same set of properties, among which the presence of cholaic compounds, and of iodine in a state of organic combination, are the most remarkable. It is, I believe, universally acknowledged that this Oil has great therapeutic power; and, from my investigations, I have no doubt of its being a pure and unadulterated article."

Dr. Lankester, F.R.S.,

Late Lecturer on Medicine at S'. George's Medical School. "I consider that the purity and genuineness of this Oil are secured in its preparation by the personal attention of so good a Chemist and intelligent a Physician as Dr. DE JONGH. He has also written the best Medical Treatise on the Oil, with which I am acquainted. Hence I deem the Cod Liver Oil sold under his guarantee to be preferable to any other kind as regards genuineness and medicinal efficacy."

Dr. BANKS,

King's Professor of the Practice of Physic at the University of Dublin.

"I have in the course of my practice extensively employed Dr. DE JONGH'S Light-Brown Cod Liver Oil, and I have no hesitation in stating that I consider it the best of all the specimens of Oil which have ever come under my notice. The fact that so able and accurate an observer as Dr. Dz JONGII subjecting the Oil to careful analysis previous to its exposure for sale, is a sufficient guarantee of its purity and excellence.

Dr. EDGAR SHEPPARD,

Professor of Psychological Medicine, King's College, London. "Dr. Sheppard has made extensive use of Dr. DE JONGH'S Light-Brown Cod Liver Oil, and has great pleasure in testiordinary Oils."

DR. DE JONGH'S LIGHT-BROWN COD LIVER OIL is supplied ONLY in bottles sealed with Bett's Patent Capsule impressed on the top with DR. DE JONGH'S Stamp, and on the side with his Signature. and the Signature of ANSAR HARFORD & CO.; and bearing under the wrapper a Label with the same Stamp and Signatures.

WITHOUT THESE MARKS NONE CAN POSSIBLY BE GENUINE.

Sold in Imperial Half-Pints, by the Principal Druggists in Canada and the United States. SOLE CONSIGNEES,

NSAR, HA RFORD & CO.

77STRAND, LONDON.

SHUTTLEWORTH'S FLUID EXTRACTS.

STANDARD STRENGTH-OUNCE FOR OUNCE

FL EXT. CASCARA SAGRADA.

The high price of this useful remedy for Constipation has, heretofore, stood in the way of the general employment of the drug. The true Bark is, however, now much lower, and the extract has been REDUCED IN PRICE to \$1.50 per lb.

FL. EXT. BERBERIS AQUIFOLIUM

The price of this Extract has also been reduced to \$1.50 per 1b.

FL. EXT. ERGOT.

Every care is taken to keep up the reputation that this Extract has acquired, and it is guaranteed to produce the specific effects of the drug whenever such results are possible.

NEW REMEDIES.

All New Remedies are kept in stock and will be procured as soon as obtainable after their introduction.

SPECIALTIES.

LIQUOR CARBONIS DETERGENS.

An eligible solution of Tar for external use, as employed by English dermatologists.

SAPO VIRIDIS

A medicinal green soap, prepared from pure olive oil, without coloring. Has been employed in the Toronto General Hospital, and by many city physicians. By solution in an equal weight of alcohol, Tinct Sapo Viride may be produced.

ELIXIR CALISAYA.

A very agreeable tonic containing all the remedial power of the best Cinchona Bark. An excellent quinine vehicle.

Full supplies of my Extracts are kept by druggists generally, but physicians desiring to have them dispensed will much oblige me, and also ensure their orders being carried out, by affixing the initials E. B. S. after the name of the preparation, thus:—

Ext. Beltadonnæ Fl., E.B.S.

E. B. SHUTTLEWORTH, MANUFACTURING CHEMIST,

TORONTO.

in the Medical and Surgical Reporter the operation has been frequently performed, as modified not only by myself but by many other surger ns, some of whom have published their results, which have been uniformly successful. Some have objected that it is somewhat difficult to throw the band around the cervix, and to always get a band that will fit every case. Considerable care is sometimes necessary in its accomplishment, and I have found that there are other ways of retaining the lacerated edges in apposition, and the following is the plan I most frequently adopt, as it does away with that objection, and holds the parts as firmly together as though sutures were introduced through the cervix.

I take a piece of block tin about one sixteenth of an inch thick, and long enough to reach around the cervix, then cut a strip wide enough to cover the cervix from the vaginal juncture to the end of the os. I then punch from three to six holes through each end of the strip, through which I pass silver wires, which are twisted with a pair of forceps until the cervix is grasped sufficiently tight to hold the lacerated edges firmly together. This proceedure is easily accomplished, and answers every purpose of sutures.

RULES FOR EXAMINATION OF URINE.—During a private lecture on the pathology of renal diseases, Dr. Formad gave the following practical points as "rules for examination of the urine:"—

1. Sediment in the urine has no significance unless deposited within twenty-four hours.

2. Albumen in the urine does not indicate kidney disease unless accompanied by tube casts. The most fatal form of Bright's disease—contracted kidney— has little or no albumen.

3. Every white crystal in urine, regardless of shape, is a phosphate, except the oxalate of lime, which has its own peculiar form, urine alkaline.

4. Every yellow crystal is uric acid if the urine is acid, or a urate if the urine is alkaline.

5. Mucus, casts, pus, and epithelium signify disease of the bladder (cystitis) or of other parts of the urinary tract, as determined by variety of eipthelium.

6. The urine from females can often be differentiated from the urine of the male, by finding in it the tesselated epithelium of the vagina.

7. Hyaline casts (narrow), blood, and epithelial casts signify acute catarrhal nephritis. Much albumen.

8. Broad hyaline casts and epithelial dark granular and oil casts signify chronic catarrhal nephritis. At first, albumen; later, less.

9. Hyaline and pale granular casts and little or no albumen signify interstitial nephritis.

10. Broader casts are worse than narrow casts, as far as diagnosis is concerned, for the former signify a chronic disease.

11. The urine should be fresh for microscopical examination, as the micrococci will change hyaline casts into granular casts or devour them entirely in a short time.

test for sugar form a protoxide of copper, thus often deceiving the examiner in the belief that he has discovered sugar. Thus when urine shows only a trace of sugar, other methods of examination, besides the Trommer's, must be used—preferably the lead test.

13. The microscope gives us better ideas of the exact condition of affairs in the examination of urine than the various chemical tests. Therefore the time has come when every true physician should know how to handle a microscope.—Louis-

ville Medical News.

THE SEQUEL OF A MEMORABLE OPERATION.—A few days since Prof. W. H. Pancoast, at a clinic in the Philadelphia Hospital, introduced a young man who was once the subject of a remarkable surgical operation, being the separation of an infant from a monstrosity which was virtually another chaotic fœtus developed from his cheek. The person referred to was G. W. Lytle, a young man of twenty four, residing at Cornellsville, Pa. His only peculiarity was a deep scar on the left cheek. Dr. Pancost then gave the class an account of the operation, of which there had been but three performed, one each in London, Paris and Philadelphia, and which consisted in cutting apart two children who were congenitally attached. The operation was performed twenty-four years ago, by Prof. Joseph Pancoast, when the young man at the clinic was an infant of seven months. The child was born with an appendage growing from the left cheek, which was nothing else than an imperfectly developed infant, with hands, feet and trunk, but no head. The operation was performed at a clinic in Jefferson Medical College, and was witnessed by many of the prominent physicians of the city. The operation was fully described in the Medical and Surgical Reporter by Dr. R. J. Dunglison. It was considered bold surgery, but Dr. Pancoast was confident of its propriety, and accordingly per formed it, with what success was shown by the presence of the patient himself, nearly a quarter of a century later. An interesting feature of the operation is its having been performed with the 6craseur, then a new instrument, and the first of the kind ever used in America, and brought from Europe by the elder Pancoast. Upon dissection the monstrosity was found provided with heart and gastro-alimentry tract, as well as the organs already referred to. The case attracted considerable attention abroad, and at the request of the eminent English surgeon, Sir James Paget, a cast of the detached mass and a photograph of the child before the operation were furnished to the museum of St. Bartholomew's Hospital, London. Dr. Pancoast of the integument? I should incline to reply that exhibited a copy of the daguerreotype sent to Sir James Paget, and said he would have a photograph of the young man taken after the interval which has now elapsed, and which testifies to the wisdom and success of the operation. - College and Clinical Record.

ECZEMA.—Jonathan Hutchinson, F.R.C.S., Med. Press and Circular, gives the following:-

The symptoms are in a large majority of instances so far local that it is curable by local measures, and scarcely, if at all, by constitutional ones, whether drugs or restrictions as to food. Yet it is probable that there is always a minor degree of constitutional proclivity, and this is sometimes proved to be hereditary. In a few cases dietetic restrictions do appear to have important influences, as, for insta ce, the forbidding of milk and sugar. I have already alluded to the remarkable way in which e zema appears to aggravate itself, and when once it has begun is its own source of extension. Probably a great many cases which become severe and general might have been stopped in the beginning by appropriate local treatment. In most forms of eczema arsenic is useless, and this fact serves to detach it definitely from the psoriasis group. There are, however, certain forms of nummular eczema in which well-margined patches are scattered symmetrically over the limbs and trunk, in which the disease approaches very closely to a form of psoriasis group. There are, however, certain forms of nummular eczema in which well-margined patches are scattered symmetrically over the limbs and trunk, in which the disease approaches very closely to a form of psoriasis, and is more or less under the control of the specific for the disease.

Putting aside a large number of mild or local cases which are clearly due to local causes, we encounter severe eczema in the following forms:-First, as a disease of the dentition period of infancy. or what is often equivalent, the lactation or milkfed period; second, as a most persisting and troublesome eruption affecting only special regions in children and adults, as, for instance, the hands, the lips, and the anus; thirdly, as a general and severe eruption in advanced adult or senile periods of life. It is a noteworthy fact that when infants who have suffered very severely get well, they usually get quite well, and remain well through life. General attacks affecting the whole body occur for the most part near the extremes of life. Applications containing tar, if weak enough, will almost always both prevent and cure eczema. Sea air is often definitely advantageous, and the disuse of milk and sugar is often important.

it is certainly not catarrhal in any correct use of the word. It is not produced by the common causes of catarrh, nor does it display the clinical course of all catarrhs in the tendency to spontaneous recovery and frequent repetition. Next, in many cases, it does imply a minor degree of malassimilation alleged to gout, and is benefited by abstinence from beer and wine. Recent experience has led me to believe that the offending article is often milk, and to think it of importance to restrict it as much as possible. In very many, a large majority of cases, there is no true gout, either in the patients or relatives.

MYXŒDEMA.—Dr. Allan McLane Hamilton has recently published a case of this disease. It is generally believed to be rare, not more than fifty cases having been reported since Sir Wm. Gull reported the first cases to the London Clinical Society in 1873. It is possible, however, that its rarity is due to the fact that Sir William's descriptions of it are not generally known to the profession and that it is often confounded with other diseases. It has been called a "cretinoid state supervening in adult life in women." There is more or less swelling diffused over the whole body, the skin has a peculiar harsh doughy feel but does not pit on pressure like ordinary œdema. Eruptions are sometimes noticed, which are not inflammatory, but transude a clear liquid and disappear speedily. The understanding appears to be obtuse, the hearing dull, speech slow and locomotion feeble, as though fatigued by carrying a great load. The thyroid gland has been found atrophied, the hair thickened and the nails flattened. The mental obtuseness has caused the disease to be looked upon as a kind of cretinism, resembling the endemic disease of that name found in the south of Europe. Some of the cases have exhibited temperature below the normal—96° to 97°, have experienced severe hemicrania and a peculiar difficulty in expressing linguals in speech. The complexion has the peculiar waxy hue so often seen in diseases of the kidneys, but albumen is rarely seen in the urine. The pulse is small, the sphygmograph tracings indicate increased arterial tension, but no cardiac disease has been observed. ness and formication of hands and feet have been a cause of complaint. Anamia, deficiency of red corpuscles, and greatly increased frequency of pulse after slight exertion have been commented upon. The French have named the disease cachexie pachydermique, because of the constitutional symptoms and the peculiar thickness of the skin. Hearing, smell and taste are often lost or greatly interfered With such facts before us can we find answers with. The ophthalmoscope has revealed nothing to the questions: Is eczema usually a sign of gout, positive. The disease is very rare in males, has or any allied condition of defective digestion? Is not been seen earlier than the fortieth year and it catarrhal? Is it due to structural idiosyncrasy seems to be almost confined to women who have passed the *menopause*. All of the women attacked have been very fertile—families ranging from five to ten children with some miscarriages. Great fecundity of patients has been brought forward as evidence that exhaustion of the sympathetic nervous system is at the bottom of the disease. The pathology of the disease is as yet unsettled, one school of observers endeavoring to confine it to the cerebro-spinal nervous system, another to the sympathetic system and a third think the trouble is of peripheral origin, that there is primarily obstructed lymph channels with infiltration of serum into the connective tissue and end organs of nerves. The prognosis is bad, one case only known to have recovered. Autopsies have been few. It must be readily recognized by the characteristic hardening and thickening of skin, mental obtuseness, lowered temperature, atrophy of thyroid gland and diminished general cutaneous sensibility. Treatment has been nitro-glycerine, amyl nitrite, baths and iodide of potassium.—Mich. Med. News.

THE BACILLUS.—Some one has said that "history repeats itself." This aphorism, in some respects, is just as applicable in the history of science as in the history of society. Medicine has its "new departures" and fashions as surely as any other factor in human events. This, of course, is more commonly so in "æsthetic" medicine-homœopathy—but occasionally it reaches the scientist. It was the fashion in the primitive days of medicine to represent disease as an indwelling foe, a mighty homunculus, who sized upon the vital forces within the body, controlled their action, traversed the great avenues of circulation and besieged the very citadel of the soul itself, and if not defeated in time the patient must die. Succeeding this came the age of humors. Then special influences, where each organ was governed by its particular Deity. Then inflammation was the sole cause of all human infirmities. And now we return again to the original idea, that of the personification of disease. Hence it is the fashion to hunt out this microscopic enemy, define his shape, size and habits of life. Give him a name, and then, if this style is not after our ideas of propriety, educate and civilize him, that he may become a potent soldier to war against his barbarous ancestors. Jenner "builded wiser than he knew" when he tamed the vicious spirit of small pox virus and made it a protecting agent against that dreaded disease. Commencing with his experiments, the idea of the bacillus has gradually engrafted itself upon the minds of medical investigators, until today we have it claimed that the great catalogue of the most serious diseases known to men are produced by the presence of bacilli in the body. Salisbury years ago gave us the bacillus of malaria, and Crudelli, from Italy, adds his testimony to confirm the theory. From Germany we have bacillus the patient could not sleep, and there were no signs

typhosus-Klebs; from France bacillus anthracis -Pasteur; from Berlin bacillus tuberculosis-Koch; from Philadelphia bacillus of diphtheria-Wood and Formad; and from Chicago bacillus of swine-plague-Detmers, with several others to hear from. The experimental researches by these experienced and careful investigators have been so conducted as to inspire the confidence of the profession, and have no doubt established the fact that the presence of certain parasites is really the cause of certain forms of disease. Yet it is well for us to remember that there are other forces acting to undermine the health of our people. Sir Charles Lamb once remarked, that "we often laugh at the folly exhibited in a large flock of sheep, by their great haste to jump a fence, just because the principal sheep in the flock led the way, but we forget that we sometimes are governed by the same influences." So in medical science. We are too apt to rush off after some new theory, just because one of the leading workers has declared his faith in that direction. The great Vienna "Simon" (Billroth) says, "thumbs up," and np goes the great surgical thumbs all over the world; and alas! for the poor stomach that must be resected. And Lister declares for spray and gauze, and he who fails to use them is not in fashion. Now, we do not wish to be understood as underestimating any of these advances, but let us remember that the saving quality of the true physician is caution. "Prove all things and hold fast to that which is good." So with the bacillus. We should be sure of our enemy before we forsake the precepts of our fathers and their weapons of fighting disease, and when we have carefully determined between those diseases which are parasitic and those which are not, then the practical question to be investigated is, what shall we do with this microscopic enemy? But don't forget that he may be present, and still not be the cause of the trouble, or you may direct your batteries against an innocent party. Lister fences him out with spray, and oiled silk, and gauze. Declat fights him with phenic acid, while Pasteur captures the little demon, civilizes and domesticates him, and makes him a useful member of society. Each method, no doubt, has its proper place, and we have every reason to believe that progressive investigators will separate the truth from error in all this work, and when the pathology is clearly established the mode of action will soon be well defined.—West. Med. Reporter.

A Spoon in the Stomach.—On the 10th of September of the present year a youth, whilst play. ing with a spoon, swallowed it. He was taken at once to the Hospital Lariboisiere, Paris, where he complained of pain in the epigastrium and tightness of breathing. During the day vomiting set in,

of the offending article changing its position. The size of the spoon, too, made its passage either way very problematical. It was $9\frac{1}{4}$ inches in length (24). M. Felicet, in whose charge the patient was, determined upon gastrotomy. Before the operation was commenced the stomach was washed out with Vichy water. After the peritoneum was reached and the bleeding had been checked—the stomach had been distended with ether vapor, which was forced in by means of a pump-the peritoneum was now divided on a director, whereupon the now distended stomach wall bulged through the opening. Before being opened, the stomach was stitched to the abdominal wall, and the firmness of the stitches was tested by further distension of the stomach with ether vapor. The stomach was then opened, and the spoon removed. Lister's dressing was employed. The further course was favorable, and the patient was discharged after three weeks, with only a small fistula remaining.-Medical Press.

TREATMENT OF ENLARGED TONSILS. — The Medical News, quoting from the Lancet, relates the following expedient when the tonsils are enlarged and when excision cannot be performed. Dr. Gordon Holmes advises a method of applying the common caustic to the tonsils, which appears to have remained hitherto unnoticed. The tonsil, as the anatomist knows, is permeated by several rather large channels around which the follicles are collected, opening on the pharyngeal side of the gland, whence its characteristic cribriform aspect. Their orifices, about seven to fifteen in number, are sufficiently evident to be counted on the healthy tonsil in situ, whilst in the hypertrophied condition these openings increase greatly in calibre and depth, and can be ascertained by a probe to vary from one-eight of an inch to half an inch in length, with a diameter capable of admitting a style of ordinary size. These observations, then, afford a valuable indication for treatment; for through these natural canals a way lies open to attack the heart of the gland in a most efficacious manner with caustics. Thin pointed sticks of nitrate of silver or chloride of zinc can easily be pressed into the lacunæ and worked around for a few seconds. Small sloughs are thus formed, which are soon discharged, and in the process of this treatment the tonsils are hollowed out in one direction whilst being contracted into much smaller bulk by the subsequent cicatrization in another. Two or three channels in each tonsil can be cauterized daily or on alternate days, and we can thus act on a comparatively large surface whilst causing but slight external soreness and little or no suffering to the patient. In practising this method, although the

more effectually on the tender, internal structures of the tonsil than when applied to the comparatively callous pharyngeal surface.—Chicago Med. Review.

THE "SALISBURY" TREATMENT OF PHTHISIS. -In the opinion of the author, consumption comes from continued unhealthy alimentation, and "This must be cured by removing the cause. cause," he says, "is fermenting food and the products of this fermentation;" and if the simple directions contained in the book "are faithfully followed out and persisted in, consumption in all its stages becomes a curable disease." Beginning at the first direction, half a pint of hot water is to be drunk an hour before each meal and on retiring. to wash out the stomach. Tea, coffee, or beef tea may be drunk at meals, and hot water or beef tea in the intervals, if desired. For food, broiled beefsteak, without fat or bone, broiled chicken or game, oysters, and fish, free from fat are prescribed, with bread, toast, rice, cracked wheat or oatmeal, in the proportion of one part by bulk to from four to six parts of meat. Soups, vegetables, fruits, pies, cakes and sweets, pickles and preserves, fried edibles generally, and vinegar are prohibited. Meals are to be taken at regular intervals, and the patient should eat either alone or with others using the same diet; and after the appetite increases, as it soon does, lunches of broiled beefsteak and tea. coffee, beef tea, or hot water are permitted between the regular breakfast, dinner and supper. In the way of general regimen, two thorough baths with hot water and soap are to be taken every week, oiling the skin all over afterwards, and every night and morning the body is to be sponged with hot water, containing for the evening bath a few teaspoonfuls of ammonia. Flannel is to be worn next the skin, and the clothing frequently changed and aired. This, with as much open-air exercise as can be borne without fatigue, or thorough rubbing and pounding of the body morning and evening for those too weak to take exercise, constitute the substance of the treatment; but simple tonics of oil of peppermint, orange peel, ginger, witch-hazel, and other mild ingredients are to be administered before each meal, with small doses of pepsine afterwards, and a hemorrhage is to be checked by inhaling the spray of a weak solution of persulphate of iron.—Boston Four. of Chem.

subsequent cicatrization in another. Two or three channels in each tonsil can be cauterized daily or on alternate days, and we can thus act on a comparatively large surface whilst causing but slight external soreness and little or no suffering to the patient. In practising this method, although the stronger caustics may be used, he does not think it will be necessary to have recourse to anything more potent than nitrate of silver, which acts much light external soreness and little or no suffering to the patient. In practising this method, although the stronger caustics may be used, he does not think it latter is provided with a boss, which serves for a handle during its introduction. It is conveniently furnished with a joint, so that the same needle

may be adjusted on several measuring balls. prefix "safety" is employed to indicate the important fact that its simple construction affords a valuable safeguard against accident, and that it renders an overdose practically impossible. The measuring balls are made in different sizes, and each ball is capable of holding only a definite amount of fluid, the quantity varying from one to twenty minims. The number placed on the exterior of each ball expresses its capacity, so that by selecting an injector the exact dose can be at once administered.



The instrument can be instantly charged by compressing the elastic ball and inserting the point of the needle or the open end of the joint into the fluid to be injected, and it is generally advisable to repeat this little operation two or three times to ensure the complete expulsion of air. It can be discharged slowly or rapidly under the skin, and this is of course regulated by the pressure of the thumb and finger. It can be washed out and cleaned in a moment, and it is no trouble to keep in order for any emergency. It cannot be broken by an accidental fall, which is too often the fate of the hypodermic syringe, and when it is worn out, it may be very easily replaced. The injector can be used if necessary under the bedclothes, and as a mistake in the dose is impossible, the performance of the operation does not require the guidance of the eye. It has still another important quality, which cannot fail to increase its utilitythe cost is so moderate that a separate instrument can be used for every remedy as well as for every patient.

In conclusion, the safety hypodermic injector will serve many important surgical purposes, and is a perfect substitute for the syringe in the treatment by injection of nævi and other tumours. is made by Messrs. Mayer and Meltzer, 71, Great Portland-street, and can be obtained from that firm in the form of a single instrument, or in a little case containing several injectors of various sizes. The surgical needle is furnished with three openings at the point to facilitate the escape of fluid into the tissues. - Dr. Cousins in Lancet, Dec. 9th, 1882.

Acute Miliary Tuberculosis.—[The following is an extract from the Lou. Med. News of a clinical lecture by Dr. Whittaker, Cincinnati, I-ED. This man came into the house with the symptoms of typhoid fever: he had nose-bleeding, bronchitis, tenderness to pressure over the abdomen, diarrhea and a roseola. It was a clear ease of typhoid fever; but we kept a record of the temperature. It did nosis in this case. We have arrived at it in the

nor the continuous fever of the second and third weeks. It was higher in the morning than in the evening, a most suspicious circumstance. Instead of falling on the twenty-first day or thereabout, it continued, and it still continues now, at the end of the sixth week, long after the subsidence of all typhoid symptoms. Six weeks have now passed and our patient is no better. On the contrary, he is worse; he has night-sweats, he is reduced in flesh and strength, he has no appetite, and he not only continues to cough, but he has an expectoration, scant, it is true, but of peculiar character, glutinous, flocculent, and so heavy that it sinks to the bottom of a vessel containing water. His temperature varies now between 101° and 102'; his breathing is shallow, superficial, and hurried on the least effort. There are fine dry rales all over the chest, but there is, as you observe, no dulness; on the contrary, there is an increased resonance every where, at the apices where there is almost

tympanites.

A practitioner of the "experience" school would declare this case to be a relapse of typhoid fever, or at most a complication with caseous pneumonia or phthisis florida. But there is no proof that this patient ever had typhoid fever; for in the first place there never was any "smoke" about the brain, his mental faculties have always been perfectly clear: and in the second place, a point upon which we lay especial stress, he has never shown the range of temperature which distinguishes this disease. Now a man may have typhoid fever absolu ely without fever, as without any other one symptom of the disease; but such cases are very rare, and we are only justified in accepting them when they occur in connection with other cases distinctly pronounced. Besides, in this case, the abdominal symptoms peculiar to this disease all subsided in the course of the first week, whereas they should have become more marked. There are cases wherein a differential diagnosis of typhoid fever and tuberculosis is impossible, if we depend upon either the subjective or objective signs. I have seen some of the most glaring mistakes of this kind made by the best clinicians in the world. I have seen a dia posis of typhoid fever tied to the big toe of a patient in the post mortem room when there was not a sign of disease in the abdomen, and where the smiles that arose on the faces of the pathologists were at the expense of the clinician. Every text-book will teach you that a diagnosis is sometimes impossible. There is not a symptom of either disease that may not be present in either. But how important it is to make a diagnosis, especially in these diseases. because a patient revives from one and dies from the other, in the rule.

In our day we have a means of making an absolute diagnosis, and we have made an absolute diagnot show the "step-ladder rise in the first week, simplest possible way. We have examined the

sputa under the microscope, and found in it the bacillus tuberculosis which most emphatically and unmistakably stamps the disease. We have not been content to interrogate, the outside of the body for the condition within. We have inquired of the messenger which comes from the seat of the disease, and we have received a definite response. You may examine and infer as much as you please. but you will never know definitely what kind of fluid is in the pleural sac until you put in the needle with the aspirator, and this you can do with a hypodermic syringe and determine the matter while your reflecting neighbor is rummaging the records of his experience, or is ruminating upon the uncertainties of our art. And you may study up all the books in an obstinate case of rheumatism for something to give the patient for a change, when it may occur to your successor at once to find some trichinæ as its cause. So have I seen a case of Bright's disease diagnosticated in the twinkling of an eye almost, by the introduction of a catheter into the bladder of a comatose patient who was regarded as an apoplectic; and many a case where a hypertrophied prostate was detected as the cause of dribbling of urine, and not a paralysis of the bladder, by the quickest and easiest kind of an examination. These things do not belong to this case, but they do belong to every-day practice, and they teach us when they happen to us that diagnoses are not made in the rule by long reflection, but they come for the most part like a flash. They come because we take the trouble to act. It is a reflection to our discredit that we did not diagnosticate this case by at least the end of the first week, when the typhoid symptoms proper disappeared; but it was looked upon as anomalous, and it was absolutely believed that it would prove abortive.

ATROPIA FOR EARACHE.—The most effectual treatment, and the one which has stood the test for years, says Dr. A. D. Williams in the Chemist's and Druggist's Bulletin, is the local application of a solution of the sulphate of atropia. Not a single case but has yielded at once. The solution is to be simply dropped into the painful ear and allowed to remain there from ten to fifteen minutes Then it is made to run out by turning the head over, then being wiped with a dry rag. The solution may be warmed to prevent shock. From three to five drops should be used at a time. The strength of the solution must be varied according to age of the child. Under three years one grain to the ounce, and over 10 years, four grains to the ounce of water. In grown persons almost any strength may be used. All ages will bear a stronger the posterior wall of the rectum. The man's consolution in the ear than in the eye. The application dition improved at once, and his life was prolonged should be repeated as often as may be necessary. Usually a few applications will stop the pain.

and acute inflammation of the external meatus, atropia will only slightly palliate the suffering, but in the recurring nocturnal ear-aches of children it is practically a specific.—Medical Record.

PUERPERAL FEVER.—In the Edinburgh Medical Fournal for October is contained an interesting and short paper by Mr. John Lowe, on "Puerreral Fever; its Treatment and Prevention," in which occurs the following judicious expression of views in regard to treatment:

"I am strongly of opinion that by early and repeated aseptic intra-uterine injections, a rapidlyacting cholagogue, washing out the bladder, if necessary, with some aseptic solution, and the timely and liberal use of stimulants, will avert death in many instances. It is no use giving the nurse instructions to wash out the uterus; we must do so ourselves by means of a long tube in the uterine cavity itself. Ammonia and brandy I regard as the medicines for the disease; indeed, when food is refused, brandy is not only most grateful to the patient, but is peculiarly well adapted to supply the place of ordinary food, and no amount of fever or other symptom contra-indicates stimulation when changes so destructive to the vital fluids and tissues of the body are in terribly rapid progress. To give aconite or veratrum viride in such cases is, in my opinion, as unscientific as it is useless; and yet these remedies have been vaunted and are actually used by men of undoubted ability and emi-To get rid of a fermentative poison from the blood, we must adopt some such practice as I have indicated, and not stop to theorize about the physics of the circulation. We must, in other words, support vitality and eradicate the poison. That salicylates and sulpho-carbolates taken internally do not rectify the turbid urine in puerperal fever I am convinced from experience; and I would strongly urge that all depressant remedies are both hurtful and dangerous.'

The use of carbolic spray, and irrigation of the uterus and vagina with carbolic solution, immediately after labor, are considered important means for the prevention of puerperal septic poisoning.— Am. Med. Digest.

LINEAR INCISION IN CANCER OF THE RECTUM. -At a recent meeting of the Société de Chirugie de Paris, Dr. Trélat reported a case of extensive rectal cancer in a man fitty-six years of age, in which marked relief followed linear incision of the The patient was too weak to permit of rectum. an operation for artificial anus, so a longitudinal incision was made with the thermo-cautery through for eight months after the operation. In the dis-In cussion which followed this communication, Dr. acute suppurative inflammation of the middle ear, Verneuil stated that he had practised this operation

many times with benefit. Le Dentu related five cases in which he had performed linear incision of the rectum in cancer with immediate relief of the pain and tenesmus. Desprès was opposed to the practice and preferred gradual dilatation.—Bull. Soc. de Chirurg, Paris.

An Easy Method of Extirpating Small Tu-MORS AND ULCERS.—Dr. C. Johnston spoke of such a method, very simple, but affording extreme ly good results. Warts sometimes lead to malignant growths. These and other local affections, as ulcers and skin cancers, may require removal on account of their nature or because of the disfigurement they occasion. Here swiftness and cer-The knife is objectionable, tainty are needed. because it makes a ragged edge and sometimes penetrates too deeply. Dr. J. employs a circular gun wad-cutter, of which there are various sizes. This acts as a trephine and makes a smooth, and clean circular incision. The margins can be approximated by silver-wire suture, or can be simply treated with carbolized oil and prepared cotton: the latter was most frequently employed by Dr. J. In performing the operation the cutting edge of the instrument is applied over the morbid growth and a half-turn of it is made, followed by another half-turn. A tenaculum is now applied to the still attached button of tissue, which being lifted, is removed by one horizontal sweep of a knife. When upon the cheek a finger should be inserted into the mouth for the support of the tissues while the trephine is being used. The operation requires an anæsthetic, as chloroform, or bromide of ethyl as used by Dr. Chisholm, or local anæsthesia by ether or ice.—Maryland Med. Fournal.

GELSEMINUM IN TETANUS.—Referring to Dr. J. B. Read's paper as to the use of the liquid extract of Gelseminum sempervirens in the treatment of tetanus I would make the following remarks: During the session of 1873-74 I communicated to the Liverpool Medical Institution a paper on the physiological action of that drug, and as the result of many observations and experiments, came to the conclusion "that the principal effects produced by large doses are extreme muscular relaxation without either stupor or delirium. In these respects," continues the paper, which was published in April 1875, "its action seems somewhat akin to that of Conium maculatum, and these effects would seem to point to its probable utility in tetanus and other disorders attended with severe muscular spasms."

During the following session, Dr. Spratly of Rock Ferry, honorary surgeon to the Birkenhead Borough Hospital, communicated to the Liverpool Medical Institution a report of several (I think three) cases of traumatic tetanus, which he successfully treated by means of gelseminum in the man-

ner indicated by Dr. Read, the doses of the drug, being very large, and the effect in each case eminently satisfactory. One of these cases, which, by Dr. Spratly's courtesy, I had an opportunity of seeing was very severe.—Dr. W. Carter, *Brit. Med. Fournal*.

BANTING OUTDONE.—A somewhat novel plan of reducing corpulency to graceful dimensions has been devised by a German medical writer. The author, in a small pamphlet (Corpulency and its Cure according to Physiological Principles, by Dr. W. Ebstein, Wiesbaden, second edition, 1882), points out defects in the various treatments in vogue -Banting's and the mineral-water system. The curious thing, however, is his own method, which, he says, has the venerable authority of Hippocrates. In the author's opinion, corpulency is caused by too great a quantity of albuminoids and of sweets: and the cure is, to diminish these and to increase the quantity of fat in the food. He gives an example of the success of his dietetics. A healthy man, fourty-four years of age, who, from his twentyfifth year, had begun to grow very stout, owing to a sedentary life and to the dietetic use of an excess of alcohol, of albuminoids, and of sweets, lost twenty pounds in six months of following the prescribed It may be added that, though the proportion of fatty matters was large, the diet altogether was little better than starvation fare.—Brit. Med. Fournal.

SULPHO-CARBOLATE OF SODIUM IN VOMITING. -The use of the sulpho-carbolate of sodium, in flatulent dyspepsia is well known. It is not, perhaps, so generally known as a remedy for the vomiting of pregnancy. I have used it in this affection for years, and find it rarely fails to give some relief. I give it in doses of seven grains in half an ounce of water. Though sometimes decidedly useful in the vomiting of displaced or abnormal conditions of the uterus, it is less uniformly so than in pregnancy, probably because flatulence is a less constant factor in the former cases. Where deep nerve disturbance exists, we must trust to more powerful remedies, hypodermic morphia or atropine, or surgical procedures. The drug will, perhaps, be useful against sea-sickness, taken every two hours from the time of sailing. In one case—the only one tried-it appeared to have a good effect.-Philip Miall, in Brit. Med. Fournal.

A NOVEL USE FOR PEPSIN.—Dr. Hollmann (Nederland Weekblatt, 18, p. 272), has used an aqueous solution of sixteen grains of pepsin as an injection into the bladder of a patient who had hæmaturia, and in whom a catheter failed to empty the bladder. A few hours later, a dark, viscid, fetid fluid readily escaped through the catheter.—Medical Record.

HYDROBROMATE OF IRON IN CHOREA.-A A patient, an anæmic badly nourished girl, aged fourteen, was frightened by a dog, and almost immediately afterwards developed choreiform movements. At the time of my visit, two days after the onset the child's contortions were painful to witness; her sleep was disturbed and it was with difficulty she could convey her food to added. The solution is to be placed in an atoher mouth. The heart sounds were normal, and mizer. The spray is to be inhaled seven or eight there was no history of previous cardiac or rheu-1 times in succession, and repeated if necessary. matic affections. After attending to her digestive organs, I prescribed syrup of hydrobromate of iron in twenty minim doses. The effect was very marked. The sedative action was speedily apparent, as the convulsive movements became gradually less severe, and the control of the muscles more readily recovered; whilst at the same time the anæmia was yielding to the accompanying iron. The continued use of the drug for about twenty days completely removed the affection.-Med. and Surg. Reporter.

THE TREATMENT OF ERYSIPELAS. - In the Wiener Med. Presse, Dr. Hastreiter recommends the treatment of erysipelas by painting with oil of turpentine, on the following grounds: 1. It can be used on the most sensitive patients, does not require any skill, and can be applied by the patient as often as may be necessary, and the irritation produced by excessive friction is avoided. During its application the eyes should be protected by a pad. 2. When employed frequently enough this method is perfectly safe and tends to produce a a rapid cure. 3. Oil of turpentine can be procured everywhere. 4. All other dressings are unnecessary. 5. Internal antipyretic treatment is only rarely necessary; usually all that is necessary is to bathe the body with cold water, and make use of cold applications to the head. 6. The inhalation of the vapor of turpentine, can, perhaps, act as a prevenuve of the disease to the air-passages. When employed at the outset of the disease it may abort the morbid process. 8. The oil of turpentine may also be employed in phlegmonous inflammation other than evysipelas.—Med Record.

THE ETHER SPRAY AN IMMEDIATE CURE FOR NEURALGIA.—Dr. McColganan extols the value of the ether or rhigolene spray for the instantaneous relief principally of facial neuralgia. He first had occasion to observe its good effects upon his own person, he having suffered greatly from facial neuralgia. Since curing himself, he has had occasion to test its efficacy in about twenty cases. The result was invariably a most gratifying success. In many instances a permanent cure was established. He attempts to explain its action by supposing a -complete change to take place in the nutrition of cold acting as a revulsive.—Boston Journal of his fathers."—2 Chronicles, 16, 12. Chemistry.

Cough of Phthisis-Dr. Alonzo Clark, in a correspondent of the Lancet gives the following recent clinical lecture, published in the Medical and Surgical Reporter, gives a very useful point in controlling the cough of phthisis, or at least bringing it within bounds. He directs that two grains of the extract of opium, which has been dissolved before, be dissolved in three ounces of water, and if desirable, a small quantity of glycerine may be Chicago Med. Review.

> Anti-asthmatic Mixture.—The Four. de Med. et de Chirurg. Prat. says that M. Huchard, of the Hospital Tenon, employs the following, especially when the symptoms of bronchial catarrh are added to the attack of asthma:-

Iodide of potassium..... Tincture of lobelia,..... Tinct. polygala, of each.... 10 parts Extract thebaie,..... 1-10 parts Distilled water..... 300 parts M.

A tablespoonful to be taken night and morning.

RESTORATION OF FROZEN PERSONS.—Some recent researches have very important bearing on the question of resuscitation of persons nearly moribund from freezing. Laptchinski (Knowledge) has made a series of very careful experiments upon dogs with the following results: "Of twenty animals treated by the method of gradual resuscitation in a cold room fourteen perished; of twenty placed at once in a warm apartment eight died; while of twenty immediately put into a hot bath all recovered."

How to Remove Freckles.—D. J. V. Shoemaker, of Philadelphia, Pa., states that a careful application of a small piece of the ointment of the oleate of copper at night upon retiring will usually remove freckles. The oleate of copper ointment should be prepared by dissolving one drachm of the salt of oleate of copper in sufficient oleo-palmitic acid to make a soft ointment.

IN NERVOUS DEBILITY:-

R—Zinci Phosph.,.... grs. 20-40 Acid Phosphor. dil.,..... 3 ss Tr. Cinchon flav.,.... 3 vj Aquæ Menth pip ad.,..... 3 viij

M. Sig. One sixth part three times a day. -Med. Digest.

"And Asa, in the thirty-ninth year of his reign, was diseased in his feet until the disease was exceedingly great; yet in his disease he sought not the affected nerve, in consequence of the intense the Lord, but the physicians. And Asa slept with

THE CANADA LANCET.

A Monthly Journal of Medical and Surgical Science Criticism and News.

Communications solicited on all Medical and Scientific subjects, and also Reports of Cases occurring in practice. Advertisements inserted on the most liberal terms. All Letters and Communications to be addressed to the "Editor Canada Lancet," Toronto.

AGENTS.—Dawson Bros., Montreal; J. & A. McMillan, St. John, N.B.; Geo. Strret & Co., 30 Cornhill, London, Eng.; M. H. Mah-ler, 16 Rue de la Grange Bateliere, Paris.

TORONTO, FEBRUARY, 1883.

The LANCET has the largest circulation of any Medical Journal in Canada.

OVERWORK AND UNDERWORK.

A few months ago Mr. Herbert Spencer, the philosopher and scientist, visited the United States, partly, at least, in quest of health and recreation. A living witness himself to the evils consequent upon overwork, he was probably in a frame of mind overly sensitive to impressions indicative of overwork on the part of the people amongst whom he sojourned. Be this as it may, certain it is that he deemed it right to sound a note of warning to the American people on this question before he took his departure. In a speech at Delmonico's, where he was dined by his admirers, he told Americans that they were overworked, and that in consequence, physical deterioration was clearly observable amongst them. An assertion more galling than this to the pride of a nation it would be difficult to conceive. Americans could stand to be told that they were an overworked people, but to be charged with physical degeneracy while believing themselves able to "whip all creation" is something past endurance. As might be expected, the English solon was told in a chorus reaching from the Atlantic to the Pacific that he was an ass, and did not know what he was talking about.

Fast on the heels of Mr. Spencer follows Mr. Seymour Haden, an English surgeon of some note. and the most famons etcher of his own times. too has been feasted at Delmonico's. In his afterdinner speech he referred to Mr. Spencer's remarks. He flatly dissented from that gentleman's conclufound so much fault with was to him a source of much attraction, and could wish that they had a great deal more of it, on the other side of the Moreover, he declared that he "never Atlantic. had seen in all his professional career the least injury to life or health result from what Mr. Spencer calls overwork." To establish his position more firmly Mr. Haden adds, "I asked Sir William Gull if he had ever met with a case of mischief or injury from this cause, and he said he had not." For these generous words, Mr. Haden was praised as much as poor Mr. Spencer was abused. American manhood being thus vindicated, the sky is once more clear, and American "energies" move with unabated force in their wonted grooves.

Perhaps the most striking thing in this discussion is the wide divergence of opinion between these two observers. Mr. Spencer is convinced the American people are overworked—that they apply themselves too assiduously to business and the pursuit of wealth, and that in consequence of such intense application and continued strain, they are gradually undergoing a process of physical deterioration. On the other hand Mr. Haden has failed to discover any evidence of overwork. True, he has noticed remarkable "energy" in commercial and other pursuits, but of a kind so healthful in all respects, that he desires it to be transplanted to his own country. More remarkable still; he has never seen any ill effect consequent on overwork.

Mr. Spencer no doubt overshot the mark. found himself amongst a people having distinctive physical qualities. He discovered that they had bodies cast in a somewhat different mould from that of a typical Englishman. It is evident he does not regard the new type an improvement on the old, since he speaks of it as a "deterioration." Seeking for the cause of this deterioration he fancied he had found it in overwork, it appearing to him that the whole people were intense toilers. A more absurd conclusion could hardly be imagined. In no country except our own, is food so abundant and labor so well rewarded. Living under circumstances so favorable to ease of both body and mind. the physical degeneracy of a people to any appreciable extent from overwork is simply an impossibility. In regard to the question of physical deterioration itself, there is perhaps more ground for Mr. sions, and declared that the "energy" which he | Spencer to stand upon; at least the question may have two sides. Deterioration, however, is a relative term, and to judge aright we require to have Mr. Spencer's standard of physical excellence. That standard no doubt is the English. But it should have occurred to him, that but few Americans are purely English or Anglo-Saxon stock. The Anglo-Saxon blood has been intermixed with Teutonic and other blood to an extent sufficient to produce distinctive mental and physical characteristics. To call contrasts deterioration is manifestly illogical and unjust. It may be that the article compared is better than the standard of comparison. In the present instance much that would be interesting might be said on both sides did space permit.

Equally unfortunate is Mr. Haden. That physian must be wanting in critical observation who has never met a case of ill health as the result of overwork. True, it has been said, that it is worry, and not work that kills. In a certain sense this is true, but what of the numerous instances in which worry, that is anxiety, is inseparable from the work? The truth is, every responsible position calling for the consistent exercise of mental rulings is a position of worry as well as work. In all the professions and in all callings imposing mental strain, are to be found individuals suffering from the effects of overwork, not in the United States only, but in all countries.

But what of the great army of underworked persons? In all rich countries are to be found two classes of men and women living in idleness. first is the great horde of common vagabond idlers; the second, those who are cursed by lack of stimulous to labor, having enough and to spare. Are these free from bodily ailments, and are they physically the superiors of the overworked? Certainly not. As "the devil finds work for idle hands to do," so many of them fall into evil habits, contract disease and live out but half their days. The evils of overwork are but as a drop in the bucket compared with those following in the wake of underwork. In seeking for causes of physical deterioration, Mr. Spencer might have for found in underwork a much more potent factor than overwork, not only in America but in all civilized countries.

Dr. Geo. Fox, the author of Fox's apparatus for fractured clavicle, died in Philadelphia on the 27th of December at the age of 77 years. He retired from practice 30 years ago.

HEALTH AND MORTUARY STATISTICS.

In pursuance of the resolutions adopted at Ottawa by the delegates from the various Boards of Health and municipalities in different parts of the Dominion, the Government has issued rules, regulations, and forms, for the collection of statistics of deaths and their causes. The rules are to apply to the following cities or towns, being the capitals of Canada and of the Provinces, and others having a population of 25,000 inhabitants or upwards, according to the census of 1880-81, Montreal, Toronto, Quebec, Halifax, Hamilton, Ottawa, St. John, N. B, Charlottetown, Winnipeg, Fredericton, and Victoria, B. C., to which neighboring localities may be added from time to time, or to such other cities, towns or localities or joint cities, towns, and localities whenever by experience it will appear that the system is satisfactorily worked and when sufficient means are granted by Parliament for that purpose. The rules are to be put into operation in each city whenever the Minister is satisfied of the existence of a local Board of Health to which is attached a permanent salaried medical officer, whether such "Board of Health" and "sanitary medical officer" are appointed and paid by the Corporation or by the Provincial Government; and on condition that the application of the system can be withdrawn for inability or negligence to carry it to such degree of accuracy as is necessary for the purpose intended. The Minister of Agriculture may make out of the Parliamentary grant an allotment equal to one cent for every individual unit of the population in favour of each of the cities to defray the expense of collecting mortuary statistics, to be paid by monthly instalments, or otherwise, and such allotment may be withdrawn in case of unsatisfactory working of the system. The Minister of Agriculture may, if he deems it necessary, add to such allotment for every one of the said citizens, a lump sum not to exceed four hundred dollars in any case, to assist the local authorities in procuring the necessary information of mortuary statistics. Pursuant to section 30th of "The Census and Statistics Act of 1879." the Governor-General in Council will, whenever one or more of the said cities have complied with the requirements hereinbefore stated, appoint the sanitary medical officer of the local Board of Health, a statistical officer for the collection of mortuary statistics, from the local records, which appointment may be made to terminate for reason of unsatisfactory working of the system. The salary of the the statistical officer shall consist of 25 per cent. of all the sums allotted to the city for which he is appointed. In case of epidemics or endemics, or in the case of contagious or infectious diseases threatening or breaking out, the Minister of Agriculture may cause special investigations to be made in any locality by any or several of the statistical officers, and regulate and defray out of the Parliamentary grant the cost of such investigations. The Minister of Agriculture may request the statistical officer to supplement the numerical returns by such statements and information as relate to the various medical and other questions relevant to the subject of accidents, crimes, diseases, and public health as causes of deaths reported by the mortuary statistics. Forms are also given, under which the information is to be collected, embracing under proper headings the class, order and name of the disease, age, sex, nativity, and religion of the deceased, also forms of death certificate to be filled up by physicians.

PROFESSIONAL RESPONSIBILITIES.

At the recent sitting of the Civil Assizes in this city an action was brought by a man named Isaac Lumb, against a medical practitioner of this city for having, as he alleged, been criminally intimate The doctor had attended Mrs. with his wife. Lumb in a miscarriage which took place on the 26th of last June, and the plaintiff alleged that the act was committed on the 19th of July following while the doctor was treating his wife in his professional capacity, and that she had confessed her guilt to him the same day of the occurrence. The plaintiff estimated the damages at \$2000 for the loss of his wife's society and companionship through the trouble, although she still lived with him and took care of her four children. plaintiff based his case on the evidence of his wife who swore that the doctor took improper liberties with her, and the evidence of one of the children, a lad of ten years of age, who swore that he looked through the opening between the folding doors and saw the doctor leaning over his mother, and heard his mother say, "what will my husband say."

On the part of the defendant evidence was produced to show that the folding doors could not have been open at the time, in fact had not been open for months. The wife's evidence was also shown to be contradictory in many important particulars. Medical evidence was also produced to show the improbability that the defendant had connection with her at the time mentioned, twentythree days after the miscarriage. Witnesses also testified that the character of the plaintiff and his wife was such that they would not believe them on their oath. The judge charged strongly, in favor of the defendant and pointed out that owing to a recent change in the law the evidence of a woman could now be taken in such cases as these, which opened the floodgates to unlimited blackmailing. The jury after an absence of less than ten minutes, returned into court with a verdict for the defendant.

The universal impression left upon the minds of all who were cognizant of the particulars is, that it is a clear case of attempted blackmailing, and we are very much pleased to observe the prompt and emphatic verdict given by the jury in the case. No member of the profession, however careful he may be, can successfully guard himself against such trumped up charges, and it is therefore gratifying to find public opinion so pronounced against such disreputable tactics. The medical practitioner in this case deserves the thanks of the entire profession for the firm stand he took in defending the case, and he and they are to be congratulated upon the result. Many a medical man from fear of publicity, and possible damage to his reputation, even though the charge could be easily disproved, would shrink from the task, and would willingly pay a considerable sum as hush money. It is a very great hardship that respectable practitioners in the ordinary discharge of their duties should be at the mercy of designing scoundrels, and it is also a most iniquitous thing that they should be compelled to pay all the expenses of the court while their false accusers go scot free.

The medical practitioner in question has received by letter and telegram the hearty congratulations of friends both within and without the profession upon the determination with which he confronted his false accusers, and also upon the successful issue of the case.

NATURE OF PUERPERAL SEPTICÆMIA. -- Prof. than can be done by any other line of therapeuthat the infective agent is a vesicular body, pyri- malaria or the struma, as the case may be. form and punctiform, constantly found in the blood of patients suffering from the disease, and is jected into the peritoneum, peritonitis is always population than any city we know of. The people present with much effusion, and death usually oc- support in a fairly liberal manner about 150 physicurs in five or six days after inoculation. effusion contains large numbers of the special mi-the many causes of disease which prevail in the crococcus. A most curious fact was observed in the city, and pay probably \$300,000 per annum to the case of three rabbits which had recovered from the doctors alone, to say nothing of nurses and other effects of inoculation. They acquired a perfect expenses, but not a dollar for the prevention of protection from the disease, had undergone as it were, a septicæmic vaccination and could not be successfully re-inoculated. Chauveau is now endeavoring to obtain a benign virus by Toussaint's method of attenuation by the action of heat, which might confer immunity without causing a dangerous illness.

MALARIA IN SKIN DISEASES.—In a paragraph in our Nov'r issue, copied from the Michigan Med. News, Dr. L. P. Yandell, of Louisville, is made to say that all skin eruptions are due to malaria. The Dr. sends us the following correction: - "From the criticisms which have been made on my views, I find that I have not succeeded in making myself perfectly understod. What I have contended for, and what I have reiterated, is simply this: Malaria is the chief source of acute skin disease. Scrofula is the chief source of chronic skin disease. The more inveterate cases of skin disease are often due to the co-existence of these two things. I do not claim that malaria and struma are the sole causes of the dermatoses. Indeed, many of the dermatoses may exist independently of malaria or struma, and most frequently some exciting cause is necessary to develope the cutaneous eruption. The proofs of the truth of my views are, in the first place, that the diseases of the skin are cured more certainly and more quickly by the anti-malarial remedies on the and Kingston has a right to feel grateful, but that

Chauveau, of Lyons, has been making experimental tics; and in the second place, that careful and enquiry recently, into the nature of puerperal sep- painstaking investigation will, in the majority of He believes with Masini and Ferrari dermatoses, make apparent the existence of the

CITY BOARD OF HEALTH.—It is a universal capable of reproduction in animals by inocula- practice in cities of any pretentions whatever, to tion, also that these organisms are common to all have on the health board a medical health officer. forms of septicæmia. Rabbits have been employ- At one time Toronto had two such, one for the ed by Chauveau in his experiments, and he has east and one for the west; now it has none, nor succeeded by inoculation of the virus in produc- has it had any for many years past. Toronto has ing every degree of puerperal septicæmia. If in-more medical practitioners in proportion to its The cians to look after them when they get sick, from sickness. We fail to see the wisdom of the management of the health department in our city governmental affairs. It is not that we, or the doctors, should complain of this anomalous state of things; but we feel it to be our duty to endeavor to draw public attention to the facts. Much serious sickness and affliction could doubtless be prevented by an experienced, efficient, and well-paid medical health officer.

THE KINGSTON EMBROGLIO.—The Canada Medical Record, the Journal conducted by professors of Bishop's Medical College, has the following anent the recent trouble in the Kingston school. "The male students insisted that females should not be taught with them. The Faculty resisted the demand. The male students were equally determined and decided to leave the school in a body if their request was not granted. telegraphed their situation to all the other Medical schools in Canada, some of which offered favorable terms. This brought the Faculty to a full realization of their position, and the flank movement of the students was successful. * * * Capital is being made of the fact that one school insisted upon the students at Kingston having their three months attendance certified before acccepting This of course was simply refusing them, them. one hand, and by the anti-strumous on the other, does not prove that the other schools did wrong.

We believe each school knows best how to conduct its own business, and acted accordingly. It was this action which brought the Kingston Faculty to terms, and perhaps in the long rnn it may turn out that after all they caused the Royal College of Physicians and Surgeons to act in a way that will redound to their best advantage."

TRINITY MEDICAL COLLEGE.—The increasing attendance of students in Trinity Medical College has rendered imperative the building of another wing to the new lecture hall and dissecting room. The work will commence immediately after the close of the present winter session. 201 students have registered their names in the Faculty of medicine during the present session, and it is confidently expected that this number will be greatly increased next session. This is the largest attendance in the history of the college and the largest of any medical school in Canada either past or present.

Shortly before the Christmas holidays Professor Kirkland, delivered a lecture to the students on "The Story of the World." The lecture was highly appreciated, and at its close the students presented the lecturer with a handsome and costly gold-headed cane. The address was read by Mr. Fere, and the presentation made by Mr. H. S. Bingham in behalf of the students. Mr. Kirkland made a suitable reply, and the proceedings closed by the students singing "Old Trinity is a Jolly Home."

APPOINTMENTS.—The following gentlemen have been appointed Examiners in Medicine, Toronto University—Physiology and Pathology — George Wilkins, M.D. Medicine and Therapeutics—F. R. Eccles, M.D. Midwifery and Forsenic Medicine—D. B. Fraser, M.B. Anatomy—M. H. Aikins, B.A., M.D. Surgery and Surgical Anatomy—F. L. Grasett, M.B. Clinical Medicine and Clinical Surgery—C. O'Reilly, M.D. Hygiene and Medical Psychology—C. W. Covernton, M. D. Chemistry—W. H. Ellis, M.A., M.B. Biology—H. Montgomery, M.A.

The following have been appointed examiners in Medicine in the University of Trinity College:
Geo. T. McKeough, M.D., Chatham—Surgery and Botany. Wm. T. Harris, M.D., Brantford—Midwifery and Medical Jurisprudence. W. T. Stuart, M.D.—Chemistry. C. Sheard, M.D.—Anatomy

Saddler, Professor of Chemistry, in Pharmacy of Philadelphia. The recupied about three years, and has spects most thorough and complete, most recent di coveries in Materia macy, Chemistry and Therapeutics.

and Physiology. C. W. Covernton, M.D.—Medicine and Materia Medica.

Dr. W. H. Howey, of Delhi, has been appointed assistant surgeon on the eastern division of the Canada Pacific Railway.

Dr. R. Whiteford has been appointed Prof. of Physical Diagnosis and Diseases of the chest in the Toledo Medical College.

Prof. Burdon Sanderson, of University College, London, has been elected to the Waynflette chair of Physiology at Oxford.

BATHURST AND RIDEAU MEDICAL ASSOCIATION. A meeting of the Bathurst and Rideau Medical Association was held in Ottawa, on the 18th ult. The attendance of members was large, and after a lengthy discussion a resolution thanking the Ontario Government for important measures recently adopted by them in relation to public health was unanimously adopted. The President, Dr. Cranston, Arnprior, delivered the opening address, and papers were read by Dr. Cranston, on " Fractures," Dr. Grant on " Effusions in Pleura." Dr. Horsey on " Counter Irritation," and Dr. Baird on " Hematuria. Lengthy discussions followed each paper. In the evening the city physicians entertained their visiting brethren at dinner in the Royal Exchange. The following are the officers of the association: President—Dr. Cranston, Arnprior. Vice-Presidents—Drs. Horsey, Ottawa, and Burns, Almonte; Treasurer—Dr. Hill, Ottawa; Secretary—Dr. Small, Ottawa; Council—Drs. Baird, Pakenham; Groves, Carp; Dickson, Pembroke; Preston, Carleton Place; Lynch, Almonte; McCallum, Smith's Falls; Sweetland, Grant and H. P. Wright, Ottawa.

THE UNITED STATES DISPENSATORY.—We are pleased to announce that the fifteenth edition of this famous American medical work will be ready this month. The editors are Dr. H. C. Wood, Professor of Materia Medica and Therapeutics in the University of Pennsylvania, Joseph P. Remington, Professor of Pharmacy, and Samuel P. Saddler, Professor of Chemistry, in the College of Pharmacy of Philadelphia. The revision has occupied about three years, and has been in all respects most thorough and complete, embracing the most recent di coveries in Materia Medica, Pharmacy, Chemistry and Therapeutics.

The relation of the work to the United States Pharmacopœia will be fully maintained, whilst the encyclopædic character of the Dispensatory will be developed to the greatest extent. The new Pharmacopœia will be in all its parts fully expounded and discussed, and the most recent non-officinal medicines, as well as those long out of date, will be carefully considered in the second part of the work.

PREVENTION OF BLINDNESS.—The fifth International Congress of Hygiene, which will meet in Hague, Holland, in 1884, will award the prize of two thousand francs (£80 sterling), offered by the London Society for the prevention of blindness, to the author of the best essay on "the causes of blindness and the practical means of preventing Besides this prize, the International Society for the improvement of the condition of the blind, reserves to itself the right to award a second prize of one thousand francs, or two prizes of five hundred francs each, and a medal with a diploma, to such of the essays as shall be deserving of it. The essays are to be sent to Dr. Haltenhoff, Geneva, not later than the 31st of March, 1884, each bearlng a motto, and the name and address of the author to be enclosed in a sealed envelope.

JOURNALISTIC CHANGES .- The Michigan Medical 1 ews and the Detroit Clinic have been consolidated, and the new journal is called " The Medical Age." The Canadian Journal of Medical Science has dropped its high sounding title and has been re-christened the Canadian Practitioner. The American Medical Bi-Weekly has become a weekly. The N. Y. Medical Journal has also become a weekly, and both the latter, and the Medical Record of New York have greatly enlarged the size of We cannot say that we fully appretheir pages. ciate this change. If it is well to lengthen the pages to a foot or more, why not make them two feet, so that when bound up the volumes may stand on the floor, for no ordinary book-shelf will accommodate them.

CANADIAN VOLUNTEER SURGEONS .- During the engagement of the British forces in Egypt, Dr. J. Wishart, of London, Ont., and Dr. D. B. Fraser, lege,) offered their services to the British Govern- an uninterrupted recovery.

ment, as army surgeons. The following reply was received through the Acting Governor-General.

To the Deputy Governor-General of Canada:

SIR,-I have received a letter from Drs. Wis art & Fraser, of Canada, offering their services with the medical staff doing duty in Egypt. The Secretary of State for War, to whom the letter was referred, desires that these gentlemen may be thanked for their offer, and informed that there will be no opportunity of utilizing their services.

I have, etc.,

(Signed), KIMBERLEY.

DEFECTIVE VITAL STATISTICS.—At the recent meeting of the public health delegates at Ottawa, Dr. Playter drew attention to the fact, that the interments in the cemeteries in and around Toronto. showed that there were, during the months of September, October and November, of this year, 39 more deaths in Toronto than were recorded with the City Registrar. There is evidently something faulty either in the system or in the manner in which it is worked. It has now been in operation over thirteen years, long enough to have had a fair trial.

Removals.—Dr. Jas. Cassels has removed from Three Rivers to Upper Bedford, Que. Dr. H. E. Poole has removed to Ormstown, Que. A. J. McKenzie has removed to Portland, Oregon. Dr. H. V. Ogden has removed to Milwaukee, Wis. Dr. J. C. Shanks has removed to Howick, Que. Dr. H. E. Heyd, formerly of Brantford, has removed to Buffalo. Dr. F. H. Mitchell has commenced practice in Winnipeg. Dr. J. C. Moody, of Richibucto has removed to Windsor, N. S. Dr. F. Hoyl (Kingston) is practicing in Ada, Minne-Dr. M. Forster has removed from Acton to Palmerston, Ont.

REMOVAL OF THE GALL-BLADDER.—Prof. Langenbeck of Berlin, (Klin Wochen) has recently re removed the gall-bladder for the relief of a chronic case of gall stones. An incision was made along the outer border of the right rectus muscle and another at right angles to it, corresponding with the inferior border of the liver. The abdomen was opened, a ligature put on the cystic duct and of Stratford, (Graduates of Trinity Medical Col. the gall bladder dissected out. The patient made

NEW TREATMENT OF FIBROIDS OF THE UTERUS. -Mr. Knowsley Thornton, of the Samaritan Hospital, London, Eng., has successfully ligated the uterine and ovarian arteries in cases of fibroids of the uterus. The results are reported to have been excellent, and promise completely to supplant hysterectomy. We are reminded that Dr. Cattermole of London, Ont. suggested this operation in certain forms of utero-ovarian tumors in the CAN-ADA LANCET for Nov. 1880. It is somewhat gratifying to learn that a suggestion emanating from one of our distinguished Canadian confrères has been successfully carried into effect.

Presentation.—Dr. Coventry was the recipient a few evenings ago of a very flattering address, a beautiful silver tea service, and a purse of \$450 in gold, from the good people of Windsor Ont., as a token of their appreciation of his public services as Mayor during the past three years. The Dr. acknowledged the compliment in appropriate terms. We congratulate him upon the event, and the kind and appreciative regard in which he is held by his fellow-townsmen.

BISHOP'S MEDICAL COLLEGE ANNUAL DINNER. —The students of Bishop's Medical College held their second annual dinner at the Windsor Hotel, Montreal, on the 13th of December. Both this dinner and the one held on the 18th of the same month by McGill College, like those in Toronto, were conducted on strictly temperance principles. The dinner was in every sense an unqualified suc-Besides students, graduates, professors, and representatives of other colleges, the Consul-General of the United States, and many prominent citizens were present.

ONTARIO BOARD OF HEALTH.—We are pleased to notice that the Provincial Government has placed the sum of \$4,400 in the estimates for the salaries and expenses of the Board of Health. This will enable the Government not only to increase the salary of the Secretary so as to permit him to devote his whole time to sanitary work; but also to give a per diem allowance to the members of the Board.

PETERBORO' WATER WORKS.—The system of Waterworks just completed by the Waterworks Co. in the enterprising town of Peterboro' has pleuro-pneumonia aged 44 years is announced.

been tested and promises complete success. R. A. Boucher has taken an active interest in securing an abundant supply of good water for the people of this town, and he is to be congratulated. and also the inhabitants of Peterboro' on the success of their undertaking.

HORSFORD'S ACID PHOSPHATE IN NIGHT SWEATS -Dr. J. J. Douglass, of Hampton, Nebr., says: He has used Horsford's acid phosphate extensively in his practice and it gives almost universal satisfaction. He recommends it in the first stages of consumption, night sweats, prostration from over work, wakefulness, nervous exhaustion, alcoholism, sick headache, loss of appetite, and constipation.

The following medical gentlemen have been appointed commissioners under the license act of Jas. S. Sprague, M.D., and John S. Loomis, M.D., Hastings, (N. R.); A. Rockwell, M.D., Hastings, (W. R.); L. Harvey, M.D., Lambton, (E.R.); A. McLean, M.D., Lambton, (W.R.); J. Gunn, M.D., Middlesex, (N.R.); C. M. Gould, M.D., Northumberland, (E.R.); W. McGill, M.D., Ontario, (S.R.); and W. H. Blackstock, M.D., Simcoe, (E.R.); R. Douglass, M.D., Bruce (N.R.); A. Robillard, M.D., Ottawa.

British Diplomas.—Dr. M. L. Cameron, of Chatham, has recently returned from Edinburgh where he has been pursuing his medical studies for some time past. He has received the L. R. C. P. and S. Edin. W. C. Cousins, M. D., of Montreal, has received the double qualification, L. R. C. P. and S. Edin.

PARLIAMENTARY.—We are pleased to observe that the following medical gentlemen have been re nominated as candidates for the Ontario Legislature viz: Drs. Widdifield, Robertson and Cascaden. It is also rumoured that Dr. McMillan, of Alexandria, Ont., and Dr. Louis Robitaille, of New Carlisle, Oue., have been called to the Senate of the Dominion of Canada.

CORONER.—P. A. McDonald M. D. has been appointed Coroner for the Co. of Inverness, N. S., and also Health Officer for Port Hawkesbury. Nova Scotia.

The death of Dr. Geo. M. Beard, of New York, of

Books and Lamphlets.

"THE POPULAR SCIENCE MONTHLY" for January, 1883. New York; D. Appleton & Co. Fifty cents per number, \$5 per year.

This popular monthly offers a goodly number of articles which merit attention for their interesting practical character. The opening article is on "The Great Comet of 1882," by Professor Young, of Princeton, cusses the subject from a scientific point of view. "Scientific Philanthropy," by M. Fouillèe, is discussed in the light of the views of the Darwinian school of philosophy. Dr. C. C. Abbott's "Traces of a Pre-Indian People" is another interesting subject. Dr. Robert's "Bodily Deformities in Girlhood" commends itself by its very title to parents and teachers. Dr. Felix I Oswald writes on the "Curiosities of Superstition." Herbert Spencer's speech, at the farewell banquet given him on the 9th November is published under the title of "The Gospel of Recreation." This number also contains the portrait and sketch of the late Dr. Henry Draper.

A PRACTICAL TREATISE ON THE APPLICATIONS OF ELECTRICITY TO MEDICINE AND SURGERY; By Roberts Bartholow, A.M., M.D., LL.D. Second edition, enlarged and improved, with 109 illustrations. Philadelphia: H. C. Lea's, Son & Co. Toronto: Ure & Co. Price, \$2.50.

It is only a short time since we reviewed the first edition of this work. The fact that another edition is already demanded shows that the work was appreciated by those for whom it was intended. The author states in the first edition that the work was an exposition of electricity for remedial purposes made by a medical practitioner, for the use of other medical practitioners-in other words to prepare a work from the practitioner's, rather than the merely scientific, stand point. The same conception is paramount in the present edition, but the author has developed more fully the modern methods of ascertaining and expressing current strength, tension, resistance, etc. He has made many additions and improvements in the work, which has enlarged it by the addition of about 30 pages. The author is too well known to require any recommendation at our hands.

MEDICAL CHARTS.—Complete epitome of skin diseases, and chart of poisons. By J. E. Sanborn, M.D., Rockford, Mass.

The author has compiled for the use of physicians, two very useful publications, in the form of medical charts; one, a complete epitome of skin diseases, based upon the most approved classification. It is neatly printed on a single sheet, (22 by 28 inches) and gives at one view the symptoms, varieties, causes, diagnosis, prognosis and treatment of every skin disease, carefully compiled from the best authors, and brought up to the latest times; adapted both for speedy reference and permanent use. It is, in fact, a condensed treatise on skin diseases. Price 35 cents. The chart of poisons, gives in tabular form the symptoms of all poisons, with antidotes, and full treatment. Price 25 cents, or both charts 50 cents.

The "Canadian Illustrated News," published by G. B. Burland, Montreal.

The number for January appears with a new heading and much improved in form. The paper and letter press are good, and the illustrations very interesting and well executed. It contains an interesting variety of well written articles and stories, and deserves the hearty support of the reading public of Canada. We earnestly commend it to the attention of our readers.

Births, Marriages and Deaths.

On the 6th of December 1882, by the Rev. C Watson. G. L. Milne, M. D., C. M., to Ellen Kinsman, daughter of John Kinsman Esq., all of Victoria, B. C.

At Shakespeare on the 27th of Dec. 1882, W. T. Parke M. D. of Milverton Ont., to Miss Kate Fraser, daughter of the late Alex. Fraser of North East Hope.

At Picton, N. S., on the 20th of December, Thomas R. Fraser, M. D., late of Halifax, in his 74th year.

On the 31st of December, Dr. Robt. Thomson, of St. Stephen, N. B.

In Winnipeg Man, on the 30th of December, 1882, Dr. Duncan McGregor formerly of Chatsworth, Ont.

** The charge for Notices of Births, Deaths, and Marriages is Fifty Cents, which should be forwarded in postage stamps with the communication.

Hydroleine and Maltopepsyn.

Having demonstrated conclusively during the past three years the superiority of Maltopepsyn formula over all other digestive remedies, as attested by the signatures of nearly all our leading physicians, I desire to keep it up to its present high standard, and I cannot do so and give one and one-half ounces for fifty cents, as I find upon figuring up my expenses of introduction to the profession and of doing business, and the high cost of the ingredients of Maltopepsyn, that I am at present, after three years of hard work, actually out money. Naturally desiring some profit, I am obliged to raise the price to 75 cents per 1½ ounce bottle, as I will not lower the standard of the article under any consideration.

I therefore ask your continued support in this my endeavor to give the profession a perfect and reliable digestive of home manufacture at as low a price as it can be produced and afford a living profit.

I desire to call your attention to the fact that Maltopepsyn given in from 1 to 5 grain doses, (according to the age and strength of the child), is a specific for most of infants' troubles, such as cholera infantum, etc.

One word in reference to Hydroleine and I am through. This remarkable remedy being Cod Liver Oil of the best quality artificially digested by the use of pancreatine, is of a necessity much more palatable when fresh and when made during the winter.

Notwithstanding the fact that I put four labels on each bottle, and large label on each ½ dozen package to call druggists' attention to the necessity of keeping the preparation in a 'cool place and to avoid freezing, and that I have further mailed each one a circular letter to the effect and asking them to purchase not over a four weeks' supply, so as to have it as fresh as possible, I find over one half pay no attention, but buy even a six months' stock, and keep it often in their show windows, subject to excessive heat.

I would call your attention to the fact that Hydroleine when fresh is a beautiful and perfectly digested oil, of the consistency and appearance of Devonshire Cream, palatable and highly nutritious. I intend in future to put the word "Winter" in red ink across the face of the inside bottle label on all Hydroleine made during the cool months (October to March, inclusive).

If you will at first see that the Hydroleine is fresh and right, the druggist will soon pay proper attention to the keeping of it, and you will have a remedy unequalled for the treatment of Consumption, Winter Cough, Affections of the Chest and Wasting Diseases, the Debility of Adults and for delicate children, invariably producing immediate increase in flesh and weight.

I might remark here that all Cod Liver Oil should be obtained fresh and should be kept in a cool place.

I shall be happy to mail printed matter on both remedies giving full particulars upon application.

Yours very truly,

HAZEN MORSE,

57 Front St. East, Toronto.

P. S-Present prices are as follows:

Hydroleine, \$1.00 per Bottle, \$1.00 per Doz.

Maltopepsyn, 75c. per 1½ oz. Bottle, \$7.50 per Doz.

"8 oz. Bottles, \$6.50 per lb.

FOR CONSUMPTION AND WASTING DISEASES,

HYDROLEINE (HYDRATED OIL)

FOR DYSPEPSIA, INDICESTION, ETC.,

MALTOPEPSYN.

Having for the past three years published the names of most of the leading physicians of Canada endorsing both these remedies, I will therefore now only give the names of a few of the profession, and will add the opinions of some of the leading Druggists throughout the Dominion.

JAS. H. RICHARDSON, M. D., To	PRONTO.	JOHN REDFIELD, M.D., M.	ONTRÉAL
I. ALGERNON TEMPLE, M.D.,	44	D. C. MACCALLUM, M.D.,	61
J. H. McCollum, M.D.,	**	F. G. RODDICK, M.D.,	61
JOHN E. KENNEDY, M.D.,	**	Geo. Ross, M.D.,	"
O. S. WINSTANLEY, M.D.,	11	John T. Finnie, M.D.,	66
I. E. GRAHAM, M.D.,	44	GASPARD ARCHAMBAULT, M.D.	., "
J. H. BURNS, M.D.,	16	W. B. Burland, M.D.,	**
CHAS. WM. COVERNTON, M.D.,	44	CASEY A. WOOD, M.D.,	**
		A. Lapthorn Smith, M.D.,	64

FROM LEADING CHEMISTS AND DRUCGISTS.

144 St. Lawrence Main St., Montreal, Nov. 18, 1880.

I beg to say that Hydroleine is increasing in favor with the medical profession. It digests easily and in most cases rapidly, and brings up the weight of the patient. To prove which, several physicians have weighed their patients before beginning the remedy. My sales this month are larger than ever.

HENRY R. GRAY, Chemist.

TORONTO, AUG. 15, 1881.

With reference to your Maltopepsyn, I would say I have never sold any preparation of the kind which seemed to give such universal satisfaction both to physicians and patients.

The increasing sales with the testimony of numbers who have obtained marked benefit from its use, show that Hydroleine is a great success.

H. J. ROSE, Pharmacist.

TORONTO, JULY 20, 1881.

We have much pleasure in informing you that the sale for Hydroleine and Maltopepsyn is increasing greatly, both over the counter and in dispensing. Many people who cannot take Cod Liver Oil take the Hydroleine with great benefit.

E. HOOPER & CO., Chemists and Druggists.

MONTREAL, AUG. 15, 1881.

We have very favorable news in reference to Hydroleine and Maltopepsyn. Their sale is increasing, and we have heard through medical men who have prescribed them that they both give entire satisfaction.

LAVIOLETTE & NELSON, Pharmacists.

MONTREAL, AUG. 15, 1881.

I have much pleasure in saying that numbers of my customers express themselves highly satisfied with the action of both Hydroleine and Maltopepsyn, and in consequence I find the sales increasing.

J. A. HARTE, Chemist and Druggist,

444 QUEEN ST. WEST, TORONTO, MARCH 4, 1882.

I have much pleasure in informing you that the sale of Hydroleine and Maltopepsyn is rapidly increasing, and the very best of results invariably follow their use. Leading medical men are ordering them freely, which fact is sufficient guarantee of their being reliable preparations.

HARRY SHERRIS.

171 KING ST. EAST, TORONTO, FEBRUARY 3, 1882. I feel it a duty to the public and yourself to communicate to you the very satisfactory results effected by your Maltopepsyn. JOSEPH DAVIDS & Co. 382 & 630 QUEEN ST., 324 SPADINA AVE., TORONTO, FEB., 1882. I have been selling your Hydroleine and Maltopepsyn for some time past, and find it gives universal satisfaction. JOSIAH GREEN. 243 YONGE STREET, TORONTO, 1882. I have sold Hydroleine and Maltopepsyn since their introduction, and must say they have given entire satisfaction. CHAS. W. HOWARTH. BELLEVILLE, FEBRUARY, 1882. We have sold both remedies and find them spoken of very favorably by both the Medical Profession and the We can safely recommend them to parties needing such remedies. L. W. YEOMANS & CO. BELLEVILLE, ONT., FEBRUARY, 1882. In recommending Hydroleine and Maltopepsyn, we endorse the opinions of many of our customers who have used both. JAS. CLARK & CO. BELLEVILLE, FEBRUARY, 1882. I believe Hydroleine gives general satisfaction. I have also received very good reports from the use of Maltopepsyn in cases where other preparations have failed. A. L. GEEN. BELLEVILLE, ONT., FEBRUARY 7, 1882. I have much pleasure in recommending your preparations of Maltopepsyn and Hydroleine, as they have given entire satisfaction wherever they have been used. R. TEMPLETON. BELLEVILLE, FEBRUARY 8, 1882. I have much pleasure in assuring you of the general usefulness of your Hydroleine and the confidence bestowed upon it by those who have used it. One customer says respecting his child troubled with Chronic Bronchitis, "Nothing answers him so well; he thrives upon it." W. R CARMICHAEL. BROCKVILLE, ONT., FEB. 13, 1882. We have much pleasure in stating that for the past two years we have sold Hydroleine. It has given satisfaction, as the sales of it have been considerable, and we have had no complaints. ALLAN, TURNER & CO. LONDON, ONT., Nov. 24, 1881. I have much pleasure in informing you that the sale for Hydroleine and Maltopepsyn is increasing greatly both over the counter and in dispensing. Many people who cannot take the Cod Liver Oil take Hydroleine with great benefit. W. T. STRONG. OWEN SOUND, JAN. 6, 1882. The sale of your preparations, Hydroleine and Maltopepsyn, has been very large, giving satisfaction whereever used. ROBERT WIGHTMAN. WINGHAM, ONT., JAN. 11, 1882. I have used Hydroleine and Maltopepsyn for over a year, and have the satisfaction of knowing that I can safely and confidently recommend them to my customers.

W. T. BRAY.

New Remedy for Teething Infants.

-Morse's---

GLYCEROLE CELERY COMPOUND

EACH FLUID DRACHM CONTAINS

Celery Seed,	-		-		-		-		-	4 grains.
Catnip Herb,		-	,	-		-		-		5 grains.
Chamomile,	-		-		-		-		-	2 grains.

Dose for teething infants 10 to 60 drops, according to age.

This remedy has been found to be a good and harmless substitute for the more powerful drugs so often used to quiet children. It is not necessary to speak of the advantages obtained by such a substitution, as they will be at once apparent to every physician.

Price	for	4 oz. 1	bottle,	-	-	-		-	50 cents.
"	"	ı lb.	"	-		-	-		\$1.20.

MORSE'S

Fluid Extract of Celery Seed

(APIUM CRAVOLENS.)

This remedy has of late been considerably used in the United States in Dropsy, Incontinence of Urine, and Liver Complaints.

Price per lb., - - - \$2.50.

I lb. of the Extract represents I lb. of Celery Seed.

A four ounce bottle of each of the above new remedies will be sent free to any physician who is willing to pay express charges on same upon application to sole proprietor.

HAZEN MORSE,

57 Front Street East, Toronto-

MULSION

PURE COD LIVER OIL,

With HYPOPHOSPHITES of LIME and SODA, PERMANENT, PERFECT, PALATABLE.

The high character, and wide reputation Scott's Emulsion has attained through the agency of the Medical Profession, and the hearty support they have given it since its first introduction, is a sufficient guarantee of its superior virtues. The claims we have made as to its permanency—perfection and palatableness—we believe have been fully sustained, and we can positively assure the profession that its high standard of excellence will be fully maintained. We believe the profession will bear us out in the statement that no combination has produced as good results in the wasting disorders, incident to childhood; in the latter as well as the incipient stages of Phthisis, and in Scrofula, Anæmia and General Debility. We would respectfully sak the profession for a continuance of their patronage, and those who have not prescribed it to give it a trial. Samples will be furnished free upon application.

FORMULA.—50 per cent, of pure Cod Liver Oil, 6 grs. of the Hypophosphite of Lime, and 3 grs. of the Hypophosphite of Soda to a fluid ounce.

Messra Scott & Bowns:

I have prescribed your emulsion of Cod Liver Oil with Hypophosphites for the past two years, and found it more agreeable to the stomach, and have better results from its use than from any other preparation of the kind I have tried.

W. M. CAMERON, M.D. SEE TESTIMONIALS OF PHYSICIANS.

Mesers. Scott & Bowns:

Gentlemen—After three years experience, I consider your Emulsion one of the very best in the market.

W. S. MUIR, M.D., L.R.C.P. & S., Ed.

MESSRS. SCOTT & BOWNE:

I have much pleasure in stating that for the last three years I have used your Emulsion of Cod Liver Oil and Hypophosphites in my practice, in cases of Phthisis, Nervous Prostration and Anamia, and always derived marked benefit from its use. That it does not decompose, is very palatable, and remains in the most fastidious stomach, are some of its greatest merits.

I have the honor to be, yours truly,

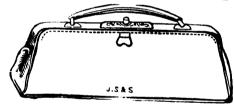
T. J. O. EARLE, M.D.

MESSES. SCOTT & BOWNE;

I have used for some time, and prescribed Scott's Emulsion of Cod Liver Oil, and find it an excellent fixed prepara-tion, agreeing well with the stomach, easily taken, and its continued use adding greatly to the strength and comfort of the patient. Petiteodiac, N.B., Nov. 5, 1880.

A. H. PECK, M.D., Penn. Med. Co lege.

SCOTT & BOWNE, Manufacturing Chemists, New York.



ls 15 nches long, 8 inches high, containing 1 Barnes Craniotomy Forceps, 1 Barnes Long Midwifery Forceps, 1 Pair of Perforators, 1 Blunt Hook and Crotchet, 1 Franum Scissors, 1 Catheter, 4 Stoppered Bottles, 1 Chloroform Drop Bottle, in case.

The whole in Bag of Superior Morocco Leather, or of Black Hide, with Lock and Fittings, engraved and gilt, price, complete.

\$26, 00 Bag, empty.....\$4. 50 \$5, 50 IMPROVED CLINICAL THERMOMETER WITH INDESTRUC-TIBLE INDICES.

LOSS OF INDEX IMPOSSIBLE.



These Thermometers combine all the improvements which have recently been made in the manufacture of Clinical Thermometers. The indices are bold and easily seen, and cannot be shaken into the Bulb, the engraving is plain and cannot be rubbed off.

A certificate is supplied with each Thermometer above the value of \$2.00, showing the deviations, if any.

PRICE—In Wood Case \$2.25
In Plated Case 2.50
Ordinary Registering Thermometers 1.50
Patent Magnifying or Lens Pront 3.00 & 3.25 Manufactured by

STEVENS

Surgical Instrument Makers.

GOWER STREET, 40 Wellington St. E. London, Eng. Toronto, Ont.

The Practitioners' Obstetric Bag. John Reynders & Co.,

(Late of Otto & Reynders,)

No. 309 Fourth Avenue, New York.

Under the College of Physicians and Surgeons,

Manufacturers and Importers of

SURGICAL

AND

Orthopædical Instruments.

SKELETONS.

AND

ANATOMICAL. PREPARATIONS.

The Manufacture and Importation of every article used by Physicians and Surgeons our Specialties.

Our Illustrated Catalogue and Price List mailed on application, enclosing twelve cents for Postage.

Dr. J. Collis Browne's

ORIGINAL AND ONLY GENUINE

CHLORODYNE

Coughs,
Asthma,
RRONCHITIS.

DR. J. COLLIS CHLORODYNE. COLLIS **BROWNE'S** This wonderful remedy was discovered by Dr.

J. Collis Browne, and the word
Chlorodyne coined by him expressly
to designate it. There never has been a remedy so vastly beneficial to suffering humanity, and it is a subject of deep concern to the public that they should not be imposed upon by having imitations pressed upon them on account of cheapness, and as being the same thing. Dr. J. Collis Browne's Chlorodyne is a totally distinct thing from the spurious Compounds called Chloro dyne, the use of which only ends in disappointment and failure.

PR. J. COLLIS BROWNE'S CHLORODYNE. —Vice Chancellor Sir W. Page Wood Stated Publicly in Court that Dr. J. Collis Browne was Undoubtedly the Inventor of Chlorodyne, that the whole story of the defendant was deliberately untrue, and he regretted to say it had been sworn to.—See The Times, July 13th, 1864.

DR. J. COLLIS BROWNE'S CHLORODYNE is a Liquid Medicine, which Assuages Pain of Every Kind, affords a calm, refreshing sleep Without Headache, and Invigorates the Nervous System when exhausted.

DR. J. COLLIS BROWNE'S
CHLORODYNE is the
GREAT SPECIFIC for
CHOLERA, DYSENTERY

DIARRHŒA

The General Bard of Health, London, Report that it Acts as a Charm, one dose generally sufficient.

Dr. Gibbon, Army Medical Staff, Calcutta, states:—"Two Doses Completely Cured Me of Diarrheea."

DR. J. COLLIS BROWNE'S CHLORODYNE rapidly cuts short all attacks of

FPILEPSY, SPASMS, COLIC,

PALPITATION, HYSTERIA

From Symes & Co., Pharmaceutical Chemists, Medical Hall, Simla.— January 5, 1880.

To J. T. Davenport, Esq., 33 Great Russell Street, Bloomsbury, London.

"DEAR SIR,-Have the goodness to furnish us with your best quotations for Dr. J. Collis Browne's Chlorodyne, as, being large buyers, we would much prefer doing busi-ness with you direct than through the wholesale houses. We embrace this opportunity of congratulating you upon the wide-spread reputation this justly-esteemed medicine has earned for itself, not only in Hindostan, but all over the East. As a remedy of general utility, we much question whether a better is imported into the country, and we shall be glad to hear of its finding a place in every Anglo-Indian home. The other brands, we are happy to say, are now relegated to the native bazaars, and, judging from their sale, we fancy their so-journ there will be but evanescent. We could multiply instances ad infinitum of the extraordinary efficacy of Dr. Collis Browne's Chlorodyne in Diarrhoea and Dysentery, Spasms, Cramps, Neuralgia, the Vomiting of Pregnancy, and as a general se-dative, that have occurred under our personal observation during In Choleraic Diarmany years. rhoea, and even in the more terrible forms of Cholera itself, we have witnessed its surprisingly controlling power. We have never used any other form of this medicine than Collis Browne's, from a firm conviction that it is decidedly the best, and also from a sense of duty we owe to the profession and the public, as we are of the opinion that

the substitution of any other than Collis Browne's is a deliberate breach of faith on the part of the chemist to prescriber and patient alike.

We are, sir, faithfully yours,
SYMES & CO.,
Members of the Pharm. Society of
Great Britain, His Excellency the
Viceroy's Chemists.

DR. J. COLLIS BROWNE'S CHLORODYNE is the Pure Palliative in

> NEURALGIA, GOUT, CANCER,

> > TOOTHACHE,
> >
> > RHEUMATISM

From Dr. B. J. Boulton & Co., Horncastle.

"We have made pretty extensive use of Chlorodyne in our practice lately, and look upon it as an excellent direct Sedative and Anti-Spasmodic. It seems to allay pain and irritation in whatever organ, and from whatever cause. It induces a feeling of comfort and quietude not obtainable by any other remedy, and it seems to possess this great advantage over all other Sedatives, that it leaves no unpleasant after effects."

MPORTANT CAUTION.

The IMMENSE SALE of this REMEDY has given rise to many UNSCRUPULOUS IMITATIONS.

N. B.—EVERY BOTTLE OF GENUINE CHLORODYNE BEARS on the GOVERNMENT STAMP the NAME of the IN-VENTOR,

DR. J. COLLIS BROWNE.

SOLD IN BOTTLES, 1s., 1/1 d., 2/9. 4/6, by all Chemists.

SOLE MANUFACTURER:

J. T. DAVENPORT, 33. GREAT RUSSELL STREET, W.C.

BELLEVUE HOSPITAL MEDICAL COLLEGE.

CITY OF NEW YORK

SESSIONS OF 1882-83

THE COLLEGIATE YEAR in this Institution embraces the Regular Winter Session and a Spring Session.

THE REGULAR SESSION will begin on Wednesday, September 20, 1882, and end about the middle of March, 1883. During this Session, in addition to four didactic lectures on every weekday except Saturday, two or three hours are daily allotted to clinical instruction. Attendance upon two regular courses of lectures is required for graduation.

THE SPRING SESSION consists chiefly of recitations from Text-Books. This Session begins about the middle of March and continues until the middle of June.

Corps of Examiners appointed by the Faculty.

Short courses of lectures are given on special subjects, and regular clinics are held in the Hospital and in the College building.

Faculty.

ISAAC E. TAYLOR, M.D., Emeritus Professor of Obstetrics and diseases of Women and Children, and President of the Faculty. FORDYCE BARKER, M.D., LL.D., Professor of Clinical Midwifery and Diseases of Women. BENJAMIN W. McCREADY, M.D., Emeritus Professor of Materia Medica and Therapeutics, and Prof. of Clinical Medicine. AUSTIN FLINT, M.D., Professor of the Principles and Practice of Medicine, and Clinical Medicine. W. H. VAN BUREN, M.D., L.D., Prof. of Principles and Practice of Surgery, and Clinical Surgery. LEWIS A. SAYRE, M.D., Professor of Orthoppedic Surgery and Clinical Surgery. LEWIS A. SAYRE, M.D., Professor of Clinical and Operative Surgery.

WILLIAM T. LUSK, M.D., Professor of Obstetrics and Diseases of Women and Children, and Clinical Midwifery.

A. A. SMITH, M.D., Professor of Materia Medica and Therapeutics, and Clinical Medicine.

AUSTIN FLINT, Jr., M.D., Professor of Physiology and Physiology and Physiology and Physiology and Physiology and Physiology and Physiology. LLD, Professor of Clinical Medicine.

ROGEDEN DOREMUS, M.D., LLD., Professor of Chemistry and Toxicology.

EDWARD G. JANEWAY, M.D., Prof. of Diseases of the Nervous System, and Clin. Medicine. and Associate Professor of Principles and Practice of Medicine.

PROPESSORS OF SPECIAL DEPARTMENTS, ETC.

PROFESSORS OF SPECIAL DEPARTMENTS, ETC.

J. LEWIS SMITH, M.D., Professor of Ophthalmology and Otology.

J. LEWIS SMITH, M.D., Clinical Professor of Diseases of Children.

EDWARD L. KEYES, M.D., Professor of Cutaneou and Genito-Urinary Diseases.

JOHN P. GRAY, M.D., LL.D., Professor of Psychological Medicine and Medical Jurisprudence.

FREDERIC S. DENNIS. M.D., M.R.C.S., Professor Adjunct to the Chair of Principles and Practice of WILLIAM H. WELCH, M.D., Professor of Pathological Anatomy and General Pathology.

JOSEPH W. HOWE, M.D., Clinical Professor of Surgery.

LEROY MILTON YALE, M.D., Lecturer Adjunct on Orthopodic Surgery.

BEVERLY ROBINSON, M.D., Lecturer on Diseases of the Throat.

CHARLES A. DOREMUS, M.D., Ph. D., Professor Adjunct to the Chair of Chemistry and Toxicology.

WILLIAM H. WELCH, M.D.,

WILLIAM H. WELCH, M.D.,

Demonstrators of Anatomy. and Practice of Surgery.

FACULTY FOR THE SPRING SESSION.

FREDERICK A. CASTLE, M.D., Lecturer on Pharmacology.
WILLIAM H. WELCH, M.D., Lecturer on Pathological Histology.
CHARLES A. DOREMUS, M.D., Ph.D., Lecturer on Animal Chemistry.
T. HERRING BURCHARD, M.D., Lecturer on Surgical Emergencies.
CHARLES S. BULL, M.D., Lecturer on Ophthalmology and Otology.

FEES FOR THE REGULAR SESSION. for Tickets to all the Lectures. Clinical and Distant

Total for Titudes to an the Escapital, Children and Didactic	_
Fees for Students who have attended two full courses at other Medical Colleges)	0
Fees for Students who have attended two full courses at other Medical Colleges, and for Graduates of less than three years' standing of other Medical Colleges, 70	0
Matriculation Fee	~
Dissection Fre (including material for dissection)	Ų
Dissection Fee (including material for dissection). 5 Graduation Fee	0
No fees for Lectures are required of Graduates of three many standing on of third	0
at the Bellevue Hospital Medical College.	
FEES FOR THE SPRING SESSION.	
Matriculation (Ticket valid for the following Winter)	
Matriculation (Ticket valid for the following Winter)	00

Recitations, Clinics, and Lectures 40 00
Dissection (Ticket valid for the following Winter) 10 00

For the Annual Circular and Catalogue, giving regulations for graduation and other information, address

Prof. Austin Flint, Jr., SECRETARY BELLEVUE HOSPITAL MEDICAL COLLEGE

This article is intended to take the place of the ordinary Emp. Adhesive, on account of its superior quality and cheapness. It is pliable, water-proof, non-irritating, very strong, and extra adhesive. It is not affected by heat or cold, is spread on honest cotton cloth and never cracks or peels off; salicylic acid is incorporated with it, which makes it antiseptic. It is indispensable where strength and firm adhesion are required, as in counter-extension, or in the treatment of a broken clavicle. It has been adopted by the New York, Bellevue, and other large hospitals, and by many of our leading surgeons.

Furnished in rolls 5 yards long, by 14 inches wide

Price by mail, per yard roll, 50 cts., 5 yards 40 cts per yard.

Prof. R. O. Doremus, of Bellevue Hospital Med. College, and J. P. Battershall, Ph. D., analytical tests conducted by York, to determine the comparative quantities of atropine in Belladonna Plaster, prepared by the different American manufacturers, disclosed in each case that our article contains a greater proportion of the active principle of Belladonna than any other manufactured. Samples of the various manufactures, including our own, for this test, were procured in open market by the above named chemists themselves. In the preparation of this article, we incorporate the best alcoholic extract of Belladonna only, with the rubber base. It is packed in elegant tin cases, (one yard in each case), while the contraction of the country.

Price, by mail post-paid, \$1.00,

RUBBER COMBINATION. We incorporate, by a fly (best selected Russian), with the rubber base, which constitutes, we believe, the most reliable cantharidal plaster known. It is superior to the cerate, and other cantharidal preparations, the value of which is frequently greatly impaire by the excessive heat used in preparing them, which volatilizes or drives off an active principle of the fly.

Price, by mail, per yard, \$1.00.

IN COTTON be removed without soiling the skin. CLO Always reliable.

Superior to the best French makes; does not crack or peel off, or tear when wet.

ALL THE ABOVE ARTICLES TO BE OBTAINED OF CANADIAN DRUGGISTS AT PRICES MENTIONED.

York.

sent

no

application

ALWAYS SPECIFY SEABURY & JOHNSON'S

BUY THE BEST

Highly recommended by the Medical Faculty of both America and Europe, BLOWNER and adopted by the United States Government. More of them Sold than any other Battery in the World.

McINTOSH COMBINED Galvanic and Faradic Battery.

The first and only Portable Battery ever invented which gives both the Galvanie and Faradic Current; thus combining two distinct batteries in one case.

#™No Ph⊮sician can afford to be without one. 🖼

This Celebrated Battery is constructed on an improved plan. The zincs and carbons are fastened to hard rubber plates in sections of six each, this manner of connecting brings the plates nearer together than in any other battery, thus giving less internal resistance. The rubber plate or cover will not warp or break, and is not affected by the fluid.

The fluid cannot spill or run between the sells, and there is no danger of breaking as with glass cells. The drip-cup is to receive the sines and carbons are attached is securely fastened over the cells when not in use, making it impossible for fluid to be spilled in carrying.

An extra large cell (with a zine and carbon element) is added to the combined batteries for the purpose of producing the Faradic current. This cell gives as much power as is ever needed, and avoids exhausting the current from the galvania cells.

Our Batteries weigh less, occupy less space, give a current of greater intensity and quantity than any other Battery manufactured. For simplicity of construction they cannot be surpassed, and any person reading our directions will have no trouble in operating them.

A the metal work is finely nickel plated and highly polished, and every part so put together as to be easily replaced by the operator. We have the most complete line of electrodes yet offered to the profession. We also manufacture various styles of Table and Office Batteries, Bath Apparatus, etc., etc. Our manufacturing facilities are the largest of the kind in America, and we employ none but skilled mechanics, and men of scientific experience.

Our Illustrated Catalogue, giving full description of all our goods, and other valuable information, sent free on application.

McIntosh Galvanic and Faradic Battery Company,

192 & 194 JACKSON STREET, CHICAGO, ILL.

Or, F. GROSS, Chemist, 682 to 690 Craig St., Montreal, And, ELLIOTT & CO., Chemists, 3 Front St., Toronto.

WILLIAM SNOWDEN.

Manufacturer and Importer of

SURGICAL INSTRUMENTS, TRUSSES, OBSTETRICAL FORCEPS, ETC.



SNOWDEN'S PERFECTED BINAURAL STETHOSCOPE.-PRICE \$3.00.

All genuine ones have "WM. SNOWDEN, PHILADELPHIA," stamped on the Soit RubberCup of Bell (F). The Rubber Tubes are free from all woollen or silk coverings, thus avoiding all friction sounds arising from this source.

Established 1821.

MEINTOSH

COMBINED GALVANIC & FARADIC BATTERY

No. 7 South Eleventh St., PHILADELPHIA.

MEDICAL ELECTRICITY!



Flemming's Electro-Medical **BATTERIES**

Are considered

The BEST in the Market.

Faradic Batteries.
Galvanic " of 10, 20, 30 or 40 cells.
Far and Galv, Batteries combined.
Cautery Batteries.

Stationery Batteries, and all forms of Elec-trodes on hand. Send for Illustrated Catalogue

OTTO FLEMMING, 729 Arch Street, Philageiphia, Pa. W, F COLEMAN, M. D., M.R.C.S., Eng.

Formerly Surgeon to Toronto Eye and Ear Infirmary

OCULIST and AURIST

to St. John General Public Hospital. Practice limited to

EYE AND EAR.

Office 40 Cobourg Street, St. John, N.B.

Syr. Hypophos. Co., Fellows.

---CONTAINS-

The Essential Elements to the Animal Organization—Potash and Lime;

The Oxidizing Agents—Iron and Manganese;

The Tonics—Quinine and Strychnine;

AND

The Vitalizing Constituent—Phosphorus,

Combined in the form of Syrup, with SLIGHT ALKALINE REACTION.

LETTER FROM ROBERT W. PARKER, M.R.C.S., Eng., Med. Chir. and Obs. S.: Assist.-Surg. E. Lond. Children's Hospital; Author of "Tracheotomy in Laryngeal Diphtheria."

8 OLD CAVENDISH STREET,

DEAR SIR-

CAVENDISH SQUARE, LONDON, W.

I have used your Syrup of Hypophosphites in the Children's Hospital. I find that it is well taken, and consider it an important addition to our Pharmacopæial remedies. Combined either with Glycerine or Cod Liver Oil, it has proved itself an efficacious remedy in Scrofulous Diseases affecting bones or joints.

In the debility which often follows on the exanthemata, and especially in that which follows diphtheria, I have found it a very useful tonic.

I must thank you for the present of the Syrup to the Hospital.

Yours faithfully,

Mr. Fellows.

ROBERT WM. PARKER.

Each Bottle of FELLOW'S HYPOPHOSPHITES contains over 100 doses.

Prepared by JAMES I. FELLOWS, Chemist.

PRINCIPAL OFFICES:

ST. ANTOINE STREET,

48 VESEY STREET,

MONTREAL, CANADA.

NEW YORK, U.S.

8 SNOW HILL, HOLBORN VIADUCT, LONDON.

Pamphlet sent to Physicians on application.

In corresponding with advertisers, please mention the CANADA LANCET.

QUINQUINIA.

Manufactured by the Charles T. White Co., New York.

The Alkaloids of Cinchona Bark before Isolation — Fifteen per cent. of Quinia; fifteen per cent. Quinidia; fifteen per cent. Cinchonidia; twenty-five per cent. Cinchonia; and thirty per cent. of Chinoidine (purified Alkaloid).

ELIXIR QUINQUINIA,

(One Grain in each Fluid Drachm.)

COMPRESSED TABLETS OF QUINQUINIA,

(In two and Five Grain Tablets.)

ELIXIR QUINQUINIA, IRON AND STRYCHNIA,

(One Grain Quinquinia, Two Grains Iron, One-sixtieth Grain Strychnia in each Drachm.)

Manufactured by JOHN WYETH & BROTHER. Philadelphia.

We ask the attention of physicians to this natural combination of the alkaloids of Cinchona Bark, having satisfied ourselves, that it actually possesses the properties and advantages claimed by CHARLES T. WHITE & Co., the chemists who manufacture it, and brought it to the notice of medical men. It has been long used in hospital, dispensary, and private practice, with uniformly good results, the pamphlet they issue giving many testimonials to that effect, from leading physicians, in the United States. The experience of these physicians, whose published statements, in regard to its antiperiodic and tonic effects are so satisfactory, is daily confirmed by letters received from others, who have tested it more recently. In addition to the data given by them, we have received from our representatives, who come into personal contact with so many doctors all over the United States, most convincing proofs of the admirable therapeutic results, arising from its administration, the claim being urged positively, that, grain for grain, it is as efficient as Sulphate of Quinine, with the advantages of not being nearly so apt to induce cerebral excitement, and, of proving more lasting in its antiperiodic influence, a superiority always claimed for the mixed alkaloids and the bark over the single salt, and, we believe, deservedly. So confident are we of the great value of Quinquinia as manufactured by this firm, that we have secured their entire product, believing that as soon as its merits are generally known, it will be preferred in a large majority of cases to Sulphate of Quinine or Cinchonidia, being, at least, their equal in therapeutic value, with the important advantage, that we shall be able to supply it at a much less cost. Implicit reliance can be placed on its always being fur ished of exact strength and uniform quality by the chemists who prepare it, the entire line of chemicals they manufacture being unexcelled-rarely, indeed, equalled-by the products of any laboratory in the world. We shall be glad to send their pamphlet, giving full details of clinical reports, etc., etc., and sufficient of the compressed Tablets of Quinquinia, to test their merits by actual use, to any physician who may desire them. As we are unable to send the Elixir by mail, we will take pleasure in sending by express a sample of either, with printed matter, etc., to physicians who will pay charges.

JOHN WYETH & BRO., PHILADELPHIA.

Perry Davis & Son & Lawrence, Montreal,

General Agents for the Dominion of Canada.

Puttner's Emulsion of Cod Liver Oil,

WITH HYPOPHOSPHITES OF LIME AND SODA, PANCREATINE, &c.,

PREPARED AFTER THE FORMULA OF

C. E. PUTTNER, Ph. M., Instructor of Pharmacy, Halifax College

PUTTNER'S EMULSION was awar led First Diploma at the Provincial Exhibition held at Halifax, in 1881.

Over 13,000 bottles were sold in Canada alone during September and October, 1882, chiefly prescribed through Physicians; and over gallons were used in the General Hospitals and Dispensary at Halifax during the year 1882.

The leading Physicians throughout the Dominion are prescribing PUTTNER'S EMULSION, and speak very highly of its merits as a pharmaceutical preparation. No further proof of this is needed than a perusal of the following testimonials:

Amarmaceutical preparation. No further proof of this is needed that Mr. C. E. Puttners has shown me the composition of the preparation sold under the name of "Puttner's Emulsion of Cod Liver Oil and Hypophosphites." I believe the combination to be good and well suited for persons suffering from some of the diseases of the lungs and digestive organs. I think it will also be found very useful in cases where the nervous system is impaired in tone and debilitated. DEAR SIRS,—I prescribe your "Emulsion of Cod-Liver Oil with Hypophosphites" largely in my practice with most gratifying results. You may use my opinion in any way you desire. I cannot speak too highly of your preparation.

HALIFAX, N.S.

D. McN. PARKER, M.D., Consulting Physician P. & C. Hospital.

MEDICAL STAFF HALIFAX DISPENSARY.

We, the undersigned physicians, attached to the Halifax Dispensary whose names are appended to this certificate, having had frequent occasion to prescribe "Puttner's Emulsion of Cod-Liver Oil, Hypophosphites, &c,," have much pleasure in stating that we have every reason to be satisfied with the results from its use, having found it not only an efficient and reliable remedy, but also one which could be taken without any of the disagreeable effects which so frequently follow the use of Cod Liver Oil.

THOS. TRENAMAN, M.D., Visiting Surgeon.
CHAS. D. RIGBY, M.D., Surgeon.
ARCHD. LAWSON, M.D., &c., Surgeon.
D. A. CAMPBELL, M.D., Diseases of Women and Children.
J. VENABLES, M.D., Visiting Physician.
H. P. CLAY, M.D., Visiting Surgeon.

DEAR SIRS,—I have used your Emulsion extensively during the past four years, and have much pleasure in adding my testimony as to its e. cacy. We had here last summer numerous cases of Whooping Cough and Scarlet Fever. I found the Emulsion answer admirably when the acute symptoms had subsided, in very many instances. In most wasting disorders, especially those peculiar to children, your Emulsion has rendered me good service, being pleasant to the taste, and no feeling of nausea following its administration. It seldom falls to give good results, and I prefer it to any other preparation of the kind.

DEAR SIRS, -I have used your Emulsion extensively during the

preparation of the kind.

Yours truly,

I am, yours respectfully, J. F. BRINE, M.D.

J. F. T. JENKINS, M.D., C.M.

PORT HILL, P.E.I., April 7th, 1882.

Messrs. The Puttner Emulsion Co. :

MONTREAL, April 25th, 1882.

Messrs. The Puttner Emulsion Co. :

AST The Physicians of Ontario informed your agent, who has lately interviewed them, that one great advantage Puttner's Emulsion holds over all others is that it is easily digested, and their delicate patients after rejecting all other Emulsions can retain Puttner's with ease.

SOLD EVERYWHERE, PRICE 50 CENTS.

PUTTNER EMULSION CO.'Y, 86 and 88 Upper Water St., HALIFAX, N. S.

PRIVATE TREATMENT OF OPIUM HABITUES

Dr. J. B. MATTISON.

Continues to receive cases of Opium Habituation at his residence, 185 Livingston Street, Brooklyn N.Y., to whom he devotes his special professional attention. Number limited-four-and select. None but opium habitués admitted. Advantages: handsomely furnished apartments, desirable privacy, a liberal cuisine, cheerful social surroundings, and personal professional attention based upon several years' experience in the management of this disease. Details on application.

DR. R. A. REEVE

TECUMSEH HOUSE.LONDON

On the First Saturday of every month.

Residence and Office, 22 Shuter, St., Toronto.

A RARE OPENING.

A PHYSICIAN'S PROPERTY FOR SALE, situated in the Eastern Townships, P. Q., in a prosperous, English-speaking, farming community. Practice worth at least \$2,000 a year; good roads; sure pay; no opposition. Price, \$1,500, which is only the value of the property; \$1,000 down. For particulars, address, Da. L. H. ANNABLE, Sawyerville, P. Q., or Dr. G. W. POWERS, Eaton, P. Q.

D. W. KOLBE & SON,

Manufacturers of SURGICAL and ORTHOPÆDICAL INSTRU-MENTS, ARTIFICIAL LIMBS, TRUSSES, ABDOMINAL SUPPORTERS, ELASTIC STOCKINGS, &c.

1207 ARCH STREET, PHILADELPHIA

Late of 15 S. Ninth St.

CATALOGUE LIST FREE ON APPLICATION.

MEDICAL DEPARTMENT

OF THE

WESTERN University.

LONDON, ONT.

Lectures will commence on October 3rd, 1882. For full information or copies of the Announcement of the Faculty of Medicine, apply to

Dr. JNO. A. STEVENSON.

York St. London, Ont.

Grimault & Co.'s Pharmaceutical Products,

Prepared with scrupulous care under the immediate supervision of a practical chemist, at their model laboratory at Neuilly, near Paris.

Offices and salesrooms, No. 8 Rue Vivienne, Paris.

The attention of the medical profession is directed to a few leading products:

Dusart's Syrup and Wine of Lacto-Phosphate of Lime

In these preparations phosphate of lime is presented in the combination in which it exists in the stomach, after it has been acted upon by the gastric fluid. They are especially adapted, and have been used with great success in Rachitic and Scrofulous Affections in children; the Languor caused by too rapid growth and development in youth; the Debulity attendant upon old age; Weakness in Females, caused by the nursing of children; Slow Concatescence; certain forms of Dyspepsia, caused by the low vitality of the system. In cases of Fractures their use has been found to cause a more rapid formation of the Callus, and in cases of wounds, the cicatrization has been prompt, while its administration to children facilitates the general development, and especially the process of Ossification and Dentition.

Bussart's work on the "Physiological and Therapeutic Action of Phosphate of Lime," will be sent free on application to Messrs. Sugden

CHAPOTEAUT'S PEPSICAL PEPTONES.

These Peptones, prepared with great care, contain only Beef digested and rendered assimilable by a pepcin always titrated and regular, extracted from the stomach of the sheep, digesting 700 to 800 times its weight of fibrine, and which cannot be found in commerce. They possess a great alimentary power and give to the digestive organs an intense nutritive action. They must not be confounded with other Peptones prepared either with rennet of sheep or with pancreas of Pork, and containing a product coming more from the digestion of the mucous glands than from the meat.

These Preparations are sold in three forms:

1st. CHAPOTEAUT'S PEPSICAL PEPTONE POWDER,

This has only the taste of Meat and offers the advantage of being able to be taken with the first spoon of soup. It is soluble in water, bouillion, or wine. Each teaspoonful represents about 4 grammes of Peptone, or 21 to 22 grammes of Beef, entirely digested and assimilable. Each bottle contains 30 grammes of Peptone, representing 160 to 165 grammes of Beef, and sufficient for the nourishment of an adult.

2nd. CHAPOTEAUT'S PEPSICAL PEPTONE CONSERVE,

This article is a neutral, aromatic liquid, and keeps well. Each teaspoonful represents double of its weight of Beef, and is taken either pure or in soup, wine, jellies, or syrup, and also under the form of alimentary injections.

3rd. CHAPOTEAUT'S PEPSICAL PEPTONE WINE.

Each small wine-glass contains the Pepsical Peptone of 10 grammes of Beef. It has a very agreeable taste, and constitutes an excellent aliment, which the patient and children accept with pleasure. It is taken at the beginning of meals, in doses of one or two small wine-glasses.

IODIZED SYRUP OF HORSE RADISH'

Being an intimate combination of Iodine with the juice of the antiscorbutic plants Lepidium Communis, Cochleria Armorica and Cochleria Officinalis, so well combined according to Claude Bernard's process that it is insensible to the reaction of starch.

Our Syrup has replaced in the practice of a great many leading physicians Cod-Liver Oil, and most of the iodized preparations. It has been employed mostly in diseases of the *Lymphatus*, Scrofula, Obstruction of the Glands, Rickets, eruptions, diseases of the skin, and in fact all ailments caused by a defect or acridness of the blood. It is depurative, and at the same time a strengthener and a tonic.

Drs. Bazin, Cazenave, Devergie, of the Hospital St. Louis, prescribe it in all diseases of the skin, with or without syphilitic origin. Drs. Favrot, Ricord, and other syphilographists, consider it the most powerful depurative, as well as the surest, in old syphilitic affections, and never impairing the constitution already weakened by disease or by the effects of mercury.

GUARANA POWDER.

This substance is the resinous powder of the fruit of the "Paulinia Sorbilis," gathered by Guarana Indians in Uruguay. Taken to the dose of thirty grains (dose of each of our packages) in a glass of water with sugar, it is a sovereign remedy for Hemicrania (megrim), Headaches and Neuralgia.

The balsamic and astringent properties of this plant have caused it to be extensively used in general practice, and with great success, as a remedy for diarrhoea and dysentery—the dose then being two or three powders a day, that is to say, from sixty to ninety grains daily.

MIDY'S ESSENCE OF SANTAL,—(Prepared by a first-class Chemist.)

The essence of **Santal** is employed with success in the place of copaiba and cubebs. It is inoffensive even in the largest dose. At the end of 48 hours its use causes complete relief, and the discharge is reduced to a serous oozing whatever may be the color or abundance of the secretion. Its use occasions neither indigestion, eructations, nor diarrhoea, and the urine does not exhibit any odor.

Midy's Santal is chemically pure. It is put up in the form of small round capsules, and taken in the dose of 10 to 12 capsules per day, and gradually diminished according as the discharge is lessened.

Agents for Canada: Messrs. H. Sugden Evans & Co., Montreal.

Toronto Agency, J. H. PEARCE & Co., 23 Front St., West.



DEMONSTRATED SUPERIORITY OF

LACTOPEPTINE

AS A DIGESTIVE AGENT.

Oertificate of Composition and Properties of Lactopeptine by Professor ATTFIELD, Ph.D., F.R.S., F.I.C., F.C.S., Professor of Practical Chemistry to the Pharmaceutical Society of Great Britain.

Lactopeptine having been prescribed for some of my friends during the past five years—apparently wit very satisfactory results—its formula, which is stated on the bottles, and its general character, have become well known to me. But recently the manufacturer of this article has asked me to witness its preparation on the large scale, to take samples of its ingredients from large bulks, and examine them and also mix them myself, and to prepare Lactopeptine from ingredients made under my own direction, doing all this with the object of certifying that Lactopeptine is what its maker professes it to be, and that its ingredients are in quality the best that can be obtained. This I have done, and I now report that the almost inodorous and tasteless pulverulent substance termed Lactopeptine is a mixture of the three chief agents which enable ourselves and all animals to digest food. That is to say, Lactopeptine is a skilfully prepared combination of meat-converting, fat-converting, and starch-converting materials, acidified with those small proportions of acids that are always present in the healthy stomach; all being dissemined in an appropriate vehicle, namely, powdered sugar of milk. The acids used at the factory—lactic and hydrochloric—are the best to be met with and are perfectly combined to form a permanent preparation; the milk sugar is absolutely pure; the powder known as "diastase" or staron-dispeting (bread, potato, and pastry-digesting) material, as well as the pancreatin," or fact digesting ingredient, are as good as any I can prepare; while the pepsin is much superior to that ordinarily used in medicine. Indeed, as regards this chief ingredient, are as good as any I can prepare; while the pepsin is much superior to that ordinarily used in medicine. Indeed, as regards this chief ingredient, are as good as any I can prepare; while the pepsin is much superior to that used by the manufacturer of Lactopeptine. A perfectly parallel series of experiments showed that any given weight of acidified pepsin, alone, at

LACTOPEPTINE contains all the agents of digestion that act upon food, from mastication to its conversion into chyle, thus combining all the principles required to promote a Healthy Digestion.

One of its chief features (and the one which has gained it a preference over all digestive preparations) is, that it precisely represents in composition the natural digestive juices of the stomach, pancreas and salivary glands, and will therefore readily dissolve all foods necessary to the recuperation of the human organism.

	LACTOPEPTINE:
Sugar of Milk	Veg. Ptyalin or Diastase4 drachms.
Pancreatine 6 ounces.	Lactic Ácid
LACTOPEPTINE is sold entirely by Phy	sicians' Prescriptions and its almost uninemal adver-

by physicians is the strongest guarantee we can give that its therapeutic value has been most thoroughly established.

The undersigned having tested LACTOPEPTINE recommend it to the profession.

ALFRED F. A. KING, M.D., Washington, D. C. Prof. of Obstetrics, University of Vermont.

D. W. YANDELL, M.D., Prof. of the Science and Art of Surg. and Clinical Surg., University of Louisville, Ky.

L. P. YANDELL, M.D., Prof. of Clin. Med., Diseases of Children, and Dermatology, University of Louisville, Ky.

ROBT. BATTEY, M.D., Rome, Ga., Emeritus Prof. of Obstetrics, Atlanta Med. College, Ex-Pres. Med. Association of Ga.

CLAUDE H. MASTIN, M.D., LL.D., Mobile, Ala. Prof. H. C. BARTLETT, Ph.D., F.C.S., London, England. ALFRED L. LOOMIS, M.D., Prof. of Pathology and Practice of Med., University of the city of New York.

SAMUEL R. PERCY, M.D., Prof. Materia Medica, New York Medical College.

F. LE ROY SATTERLEE, M.D., Ph.D., Professor Chem., Mat. Med. and Therap. in N. Y. Col. of Dent.; Prof. Chem. and Hyg. in Am. Vet. Col., etc.

JAS. AITKIN MEIGS, M. D., Philadelphia, Pa., Prof. of the Institutes of Med. and Med. Juris. Jeff. Med. College; Phy. to Penn. Hospital.

W. W. DAWSON, M.D., Cincinnati, Ohio, Prof. Prin. and Prac. Surg., Med. Col. of Ohio; Surg. to Good Samaritan Hospital.

PROF. JOHN ATTFIELD, Ph.D., F.R.S., F.C.S., London, Eng.

For further particulars concerning Lactopeptine, the attention of the Profession is respectfully directed to our 32-page Pamphlet, which will be sent on application.

MANUFACTURED BY THE N. Y. PHARMACAL ASSOCIATION, NEW YORK.

CANADA BRANCH:-H. P. GISBORNE, 10 COLBO INE St. TORONTO.

VASELINE GELATUM **PETROLEI**

GRAND MEDAL at the Philadelphia Exposition, 1876. SILVER MEDAL at the Paris Exposition, 1878.

MEDAL OF PROGRESS by the American Institute, 1880.

The attention of physicians, druggists and hospitals, is called to this article, and to the fact that it is favourably regarded and extensively used in the United States, on the continent and in England, by the profession and pharmacists as a base for

OINTMENTS. CERATES.

As a dressing for WOUNDS, CUTS, BRUISES, BURNS, PILES, SKIN DISEASES, RHEUMATISM, CATARRH, SORES or ERUPTIVE DISEASES, and all contused and inflamed surfaces, it is not equalled by any known substance.

In the treatment of COUGHS, COLDS, CROUP, DIPHTHERIA, and of THROAT and CHEST complaints. the best results are obtained.

One Pound Cans, 60cts. Five Pound Cans. \$1.50.

Extract from Report of Dr. Galezowski, the distinguished French Oculist.

"Vaseline is the best pharmaceutical preparation in the making of Ointments, as it is completely neutral and unchangeable. I saw it used for the first time in London by Dr. Lanson. I then procured the 'Vaseline' myself, and have experimented with it for four months on over one thousand patients, and I must declare that the knowledge acquired by practice has surpassed my expectations by far. * * * I have also prepared large quantities of eye ointments with 'Vaseline,' and have employed them on numerous maladies with very great success, and I can affirm that 'Vaseline' is very precious in ocular therapeutics, and must replace all the ointments in use at the present time. * *

"In conclusion, on account of its unalterability and its great affinity for perfumes, I believe that 'Vaseline' merits the attention of the scientific and industrial world."

DR. REUSCHE, of Hamburg (translation) says:

"In six cases of small-pox I have used Vaseline with eminent success—one a severe case of variola vera—a boy sixteen years old, not vaccinated.

"It developed the disease rapidly, and shortened considerably the juration of it—the time varying from seven to twenty days, the latter period for the most serous case only.

"While the application of Vaseline was regularly renewed, all inflammation and fever were kept off, and none of the patients, at any time, suffered any pain or great inconvenience, whereas, if neglected, the patient would become irritable and feverish.

"Applied internally, it removed the small-pos in the mouth and throat in a few days.

"A few scars remained in only one case, but the patient will outgrow these, as they are very slight."

From the LONDON LANCET, Jan'y 5th, 1878:

"We have before noticed this preparation of petroleum in terms of warm praise. It is of the consistency of butter, is perfectly free from odor, and does not become rancid. We have now before us several new preparations made from it, which are so useful as to call for remark. They are a pomade, a cold cream, and a camphor ice, all of excellent quality. We have tried all of them with most satisfactory results, having found them greatly superior to the preparations in common use."

superior to ."This article þ present = ዴ STORE. ğ al a base ĝ Cerates, Ž ĝ

F patronage 2 ş profession, and 8hows maintained and

F. W. HUNT; M.D.

We manufacture the following Standard Ointments, according to the United States Pharmacoposia, using Vaseline as a base instead of lard :

We recommend them as vastly superior to anything in ase. PRICE 75 CTS. PER POUND. NO CHARGE FOR JARS. Send for Pamphlet.

Chesebrough Manufacturing Company, New York,

No. 249 NOTRE DAME STREET, MONTREAL

Pomade Vaseline, Vaseline Cold Cream, Vaseline Camphor Ice, and Vaseline Tollet Somp, are all exquisite toilet articles made from pure Vaseline, and excel all similar ones.

Bronze Medal many animal Medal and Diploma Awarded by the American Institute for 1874, the above purposes. over advantage great a for ب mention gives rancid special 7 3 ö

7

its

whilst

bodies. stisfaction,

.2

" Vaseline

by { P. W. BEDFORD, } Chemista

Signed

FINE PHARMACEUTICAL PRODUCTS

PARKE, DAVIS & CO.,

DETROIT., MICH, U. S. A.

NEW YORK: 60 Maiden Lane and 21 Liberty St.

CANADIAN DEPOT: T. Milburn & Co., Toronto, Ont.

Standard pharmaceutical preparations of the United States and foreign Pharmacopæias, and non-officinal preparations of large variety. Of the latter class we make a specialty of Fluid Extracts, prepared frem new and rare drugs from various parts of the world.

FLUID AND SOLID EXTRACTS. SUGAR AND GELATINE COATED PILLS. ELIXIRS, WINES, SYRUPS.

RESINOIDS AND CONCENTRATIONS. EMPTY GELATINE CAPSULES. SOFT FILLED CAPSULES.

DRUGS. NEW

FLUID EXTRACTS.

Aceitillo Bark. Adrue. Ailanthus Glandulosa. Alligator Pear Seeds. Alstonia Constricta, True. Anagallis Arvensis. Areca Nuts. Bamboo Briar Root. Baycuru Root. Bearsfoot. Berberis Aquifolium. Black Haw. Blood Flower. Poldo Leaves. California Fever Bush. California Laurel. Carnauba Root. Caroba Leaves. Cascara Amarga. Cascara Sagrada. Cedron Seed. Cereus Bonplandii. Cereus Grandiflorus.

Cereus McDonaldii. Cheken. Chewstick. Coca Leaves. Cockle Burr. Cocolmecan. Corn Silk. Coto Bark. Damiana. Dita Bark. Dubosia Leaves. Elephant's Foot. Ephedra Antisyphilitica. Eucalyptus Globulus. Evening Primrose. Ginger, Mexican. Grindelia Robusta. Grindelia Squarrosa. Guaco Leaves. Guarana. Helianthella. Honduras Bark. Horsemint.

Ironwood. Iaborandi. Jamaica Dogwood. Jamaica Pimento Leaves. Judas Tree. luriballi. Kamala. Kava Kava. Kooso Flowers. Lily of the Valley Flowers. Lily of the Valley Root. Manaca. Mango Bark. Mango Fruit. Manzanita Leaves. Mercury Weed. Mistletoe. Musk Root. Paraguay Tea. Pulsatilla. Ouebracho Bark. Ouinine Flower. Khus Aromatica.

Sabbatia Campestris. Sandal Wood. Sarracenia Flava. Sassy Bark. Saw Palmetto. Shepherd's Purse. Sierra Salvia. Stylosanthes. Sundew. Thapsia Garganica. Tomato. Tonga. Urechites Suberecta. Ustilago Maidis. Vaccinum Crassifolium. Vervain, White. Wild Bergamot. Yerba Buena. Yerba Del Manza. Yerba Del Polo. Yerba Reuma. Yerba Santa. Zoapatle.

SUGAR COATED PILLS.

Our list of Sugar Coated Pills of the United States and British Pharmacopolas, comprises most of the officinal and popular formulæ known to the profession, to which we have added seve at new and valuable combinations. Our pills are made entirely by hand, from the purest materials, and are sugar and gelatine coated by the latest and most approved processes. For solubility, regularity of shape, and beauty of finish, they are excelled by none.

IMPORTANT.—Onr pills being coated while the mass is yet soft, will remain so for years. To be convinced of their extraordinary solubility, it is only necessary to open a few of them—for instance, quinine, chinchonidia, or blue pills, all of which are usually found in the market hard and insoluble. Note also the rapidity with which the coating is dissolved in the saliva.

GELATINE PHARMACEUTICALS.

One of the greatest improvements of modern pharmacy is the use of Gelatine in various forms to render medicines more sightly, and to disguise their nauseous taste. This has given origin to the Gelatine Coated Pill—a full line of which, of similar formulæ to our sug r-coated pills, will be found on our list—and also to the Hard, and the Soft Gelatine Copsules. We are dispensing Hard Capsules, empty and filled. The Soft Elastic Capsules, however, are, from the nature of their formation, always filled before leaving our laboratory. These Capsules are so soft and elastic that their walls may be brought into juxcaposition, and yet they will regain their original shape and size when the pressure is removed. This property renders them very easy of deglutition, and they will slip down like an oyster or the yolk of an egg, though the largest of them have a capsaity of half a fluid ounce.

SPECIALTIES.

Warburg's Tincture. Solution of Sclerotic Acid. Nitrite of Amyl Pearls. Sanguis Bovinus Exsiccatus. Liquor Acidi Phosphorici. Liquor Acidi Phosphorici Comp. Soluble Elastic Capsules.

Liquor Ergotæ Purificatus. Chlor-Anodyne. Tonga. Hoang-Nan. Menthol. Chaulmoogra Oil. Gurjun Balsam.

Goa Powder. Crude Petroleum Mass. Chian Turpentine. Concentrated Ext. Witch Hazel. M rure or Mercurio Vegetal. Sugar Test Flasks. Empty Gelatine Capsules.