
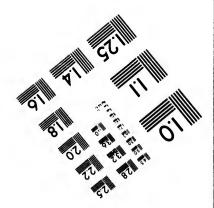


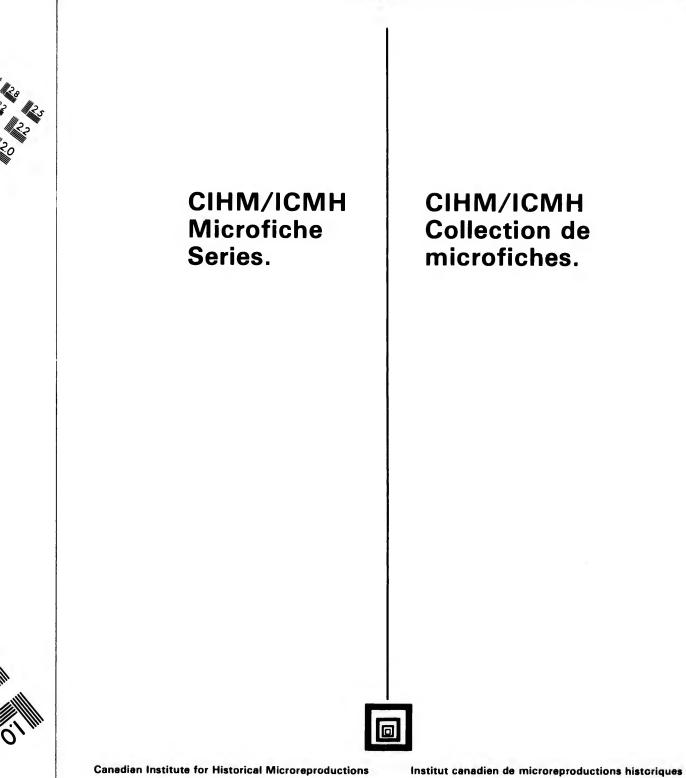
IMAGE EVALUATION TEST TARGET (MT-3)







Ca





Technical and Bibliographic Notes/Notes techniques et bibliographiques

The Institute has attempted to obtain the best original copy available for filming. Features of this copy which may be bibliographically unique, which may alter any of the images in the reproduction, or which may significantly change the usual method of filming, are checked below. L'Institut a microfilmé le meilleur exemplaire qu'il lui a été possible de se procurer. Les détails de cet exemplaire qui sont peut-être uniques du point de vue bibliographique, qui peuvent modifier une image reproduite, ou qui peuvent exiger une modification dans la méthode normale de filmage sont indiqués ci-dessous.

> b ri re m

\checkmark	Coloured covers/ Couverture de couleur		Coloured pages/ Pages de couleur
	Covers damaged/ Couverture endommagée		Pages damaged/ Pages endommagées
	Covers restored and/or laminated/ Couverture restaurée et/ou pelliculée		Pages restored and/or laminated/ Pages restaurées et/ou pelliculées
	Cover title missing/ Le titre de couverture manque		Pages discoloured, stained or foxed/ Pages décolorées, tachetées ou piquées
	Coloured maps/ Cartes géographiques en couleur		Pages detached/ Pages détachées
	Coloured ink (i.e. other than blue or black)/ Encre de couleur (i.e. autre que bleue ou noire)	\square	Showthrough/ Transparence
	Coloured plates and/or illustrations/ Planches et/ou illustrations en couleur		Quality of print varies/ Qualité inégale de l'impression
	Bound with other material/ Relié avec d'autres documents		Includes supplementary material/ Comprend du matériel supplémentaire
	Tight binding may cause shadows or distortion along interior margin/ · La reliure serrée peut causer de l'ombre ou de la		Only edition available/ Seule édition disponible
	distortion le long de la marge intérieure		Pages wholly or partially obscured by errata slips, tissues, etc., have been refilmed to
	Blank leaves added during restoration may appear within the text. Whenever possible, these have been omitted from filming/ Il se peut que certaines pages blanches ajoutées lors d'une restauration apparaissent dans le texte, mais, lorsque cela était possible, ces pages n'ont pas été filmées.		ensure the best possible image/ Les pages totalement ou partiellement obscurcies par un feuillet d'errata, une pelure etc., ont été filmées à nouveau de façon à obtenir la meilleure image possible.
	Additional comments:/ Commentaires supplémentaires:		

\checkmark	This item is filmed at the reduction ratio checked below/ Ce document est filmé au taux de réduction indiqué ci-dessous.										
10X		14X		18X		22X		26X		30X	
L	12X		16X		20×		24X		28X		32X

ails du odifier une nage

The copy filmed here has been reproduced thanks to the generosity of:

> Harold Campbell Vaughan Memorial Library Acadia University

The images appearing here are the best quality possible considering the condition and legibility of the original copy and in keeping with the filming contract specifications.

Original copies in printed paper covers are filmed beginning with the front cover and ending on the last page with a printed or illustrated impression, or the back cover when appropriate. All other original copies are filmed beginning on the first page with a printed or illustrated impression, and ending on the last page with a printed or illustrated impression.

The last recorded frame on each microfiche shall contain the symbol ---- (meaning "CON-TINUED"), or the symbol ▼ (meaning "END"), whichever applies.

Maps, plates, charts, etc., may be filmed at different reduction ratios. Those too large to be entirely included in one exposure are filmed beginning in the upper left hand corner, left to right and top to bottom, as many frames as required. The following diagrams illustrate the method:

rata

elure, à

C

1 2 3 L'exemplaire filmé fut reproduit grâce à la générosité de:


> Harold Campbell Vaughan Memorial Library Acadia University

Les images suivantes ont été reproduites avec le plus grand soin, compte tenu de la condition et de la netteté de l'exemplaire filmé, et en conformité avec les conditions du contrat de filmago.

Les exemplaires originaux dont la couverture en papier est imprimée sont filmés en commençant par le premier plat et en terminant soit par la dernière page qui comporte une empreinte d'impression ou d'illustration, soit par le second plat, selon le cas. Tous les autres exemplaires originaux sont filmés en commençant par la première page qui comporte une empreinte d'impression ou d'illustration et en terminant par la dernière page qui comporte une telle empreinte.

Un des symboles suivants apparaître sur la dernière image de chaque microfiche, selon le cas: le symbole ---- signifie "A SUIVRE", le symbole ▼ signifie "FIN".

Le: cartes, planches, tableaux, etc., peuvent être filmés à des taux de réduction différents. Lorsque le document est trop grand pour être reproduit en un seul clir hé, il est filmé à partir de l'angle supérieur gauche, de gauche à droite, et de haut en bas, en prenant le nombre d'images nécessaire. Les diagrammes suivants illustrent la méthode.



1	2	3
4	5	6

PRICE 50 CENTS.


TABLES

FOR

SIMPLE QUALITATIVE ANALYSIS,

H. H. CROFT.

TORONTO. COPP, CLARK & CO., 47 FRONT STREET EAST.



TABLES

544 C87

FOR


SIMPLE QUALITATIVE ANALYSIS

FOR

LABORATORY USE.

The following tables are intended for practice in elementary chemical analysis, and to apply only to simple salts, consisting of one base and one acid, mostly soluble in water, or of the acids and bases uncombined. Many bases (oxides) are insoluble in water, but can be readily dissolved in nitric or hydrochloric acid; some few acids are insoluble in water, but can be dissolved in potassium hydrate. Some salts are decomposed by water, but solutions can be obtained by adding a little nitric acid, and heating; as little acid should be used as possible. Many salts which are insoluble in water, such as many carbonates, phosphates, &c., may be dissolved in the same way, using either nitric or hydrochloric acid, and the solutions can in most cases be examined in the ordinary manner.

In examining a salt, about one-third should be dissolved in a small quantity of water, and the test tube containing the solution placed always in one particular part of the stand, say the left hand upper hole. A small part of this can be diluted with two or three parts of water in another test tube, and the experiments proceeded with. The same solution can be used for the first three groups of Table I. Thus if hydrochloric acid produces no change, pass to Group II., adding three times the bulk of hydrosulphuric acid; if this produces no change, pass to Group III., adding first twice the bulk (of the original solution) of ammonium chloride, then ammonia until it smells strongly after shaking, and, lastly, a *small* quantity of ammonium sulphide, whether any change has been produced by the ammonia or not.



The same solution may be used for Group IV. if the salt does not belong to either of the first three, but it is preferable now to employ some of the original solution. It may happen that no base whatever is found, as would be the case in the examination of acids, and vice versu, no acid if the substance is a base. In the case of no metal being found, the base is in all probability hydrogen, which takes the place of true metals in salts, producing acids. When in the investigation for acids none have been found, the compound under examination is probably a hydrate, *i.e.* a combination of an oxide with water. Arsenic is conveniently ranked under both heads.

It is best to commence with the detection of the base, as this knowledge obviates the necessity of scarching for many acids, if the substance examined has been found to be soluble in water. Thus lead in an easily soluble salt would exclude hydrochloric, hydriodic, hydrobromic, carbonic, phosphoric, sulphuric acids, &c., &c.

Barium would exclude sulphuric, carbonic, phosphoric acids, &c., &c., but not hydrochloric, hydriodic, or hydrobromic acids, &c.

A knowledge of the solubilities of salts will greatly aid the investigation.





TABLE 1.—BASES.


GROUP I.	GROUP II.	GROUP III.	GROUP IV	GROUP V.
Hydrochlorie acid produces a White precipitate, insoluble in excess of the acid. The solution 'employed should not be very concentrated.	Ilydrosulphurie acid produces a precipitate. A white mikiness or opal- escence may be caused by ferric oxide, chronic acid and some other bodies, such as ellorine, éc.	After addition of ammonium chloride and excess of am- motia, a precipitate is pro- duced by ammonium sul- phule.	Original solution gives white precipitate with solium car- honate.	Not precipitated by pre- ceding re-agents.
Silver Lead Mercury, in mercurous salts. As lead chloride is somewhat solubie m water, this metal may escape detection in dilute any escape detection in dilute solutions, but will be found in Tartar emetie will be found in the precipitate soluble in the precipitate soluble in the precipitate will hydroellorie frugstates will hydroellorie acid. Pass to Group.	DIVISION I. Soluble in annonium sulphide. Platinum—black Gold—black Tin in stannic salts—pale Arsenic—yellow Arsenic—yellow Artimony—orange DIVISION II. Soluble in the sulphide when bolied with sulphide. DIVISION III. DIVISION III. Insoluble in the sulphide. Lead—black Copper—black	DIVISION I. Iron Cobalt black Cobalt black Nickel black DIVISION II. Mangranese-buff Zino-white Aluminum-white Chromium-greenish If the saft of manganese is not pure, the colour of the predigter may be not buff zine and aluminum. The aluminum precipitate (oxide) is often scarely visible in dilute solutions until after	Barium Strontium Caloium Magnesium	Potassium Sodium Ammonium
tailie zine, yellow by boiling with nitrie acid, and soluble in annomia after washing.	Bismuth-brown-black Cadmium-yellow	stautatug some tune. The chromium precipitate (oride) is often greyish.		



GROUP I.

The white precipitate is allowed to settle, the liquid poured off, washed with water by decantation, and ammonia added.

Precipitate dissolves.	Turns black or grey.	Remains almost unchanged.
Silver.	Mercury.	Lead.
Original solution gives a crimson precipitate with potassium chro- mate. Solution of ferrous sul- phate produces a grey- ish precipitate of metal- lie silver.	Solutions produce a grey stain on copper or gold, which volatilises on heating. The salts are volatile. The white precipitate formed by hydrochloric acid, when boiled with excess of the same, turns greyish.	pitate formed by hydro- chloric acid is soluble in a large quantity of boiling water. To try this, most of the precipitate should be poured off, and the residue boiled with much water.



GROUP II.


To determine the solubility or insolubility of the precipitated sulphide in annonium sulphide, it should be allowed to settle, the liquid poured off, and this operation repeated with pure water. The sulphide can then be added. If time allows, it is better to throw the precipitate on to a filter, wash with water, and treat with ammonium sulphide while on filter.

	Yellow.	The precipitate is The precipitate is uble in ammonia. Insoluble in ammonia if previously freed from excess of solu- es no precipitate tion of hydrosulphuric ab potassium hydrate, acid. The original solu- tion gives a white precipitate with po- tassium hydrate, solu-	The in excess. The in stannic salts.	
-	Yell	The precipitate is The precipitate is soluble in ammonia. insoluble in ammonia if previously freed The original solution from excess of solu- grees no precipitate tion of hydrosulphuric with potassium hydrate. acid. The original solu- tion grees a white precipitate with po- tassium hydrate, solu- tion grees a solu-	Arsenic.	
DIVISION I. Precipitated sulphide is soluble and	Orange.	The original solution, mixed with excess of hydrochloric acid and a piece of metallic zine, gives a black flocenlent deposit, partly on the zine. Some of the acid solution placed on plati- num in contact with zine, gives a black stain.	Antimony.	TI NOISINI
Precip	Black.	Original solution gives, with ferrous sulphate, a brown precipitate, or a hlue colour in <i>very</i> dilute solutions.	(રંગતે.	
	Blac	Original solution gives, with hydrochloric acid and potassium chloride, a yellow precipitate. With potassium iodide, a dark colour.	Platinum.	The president of a line line

and the aid of heat, dissolves.

Original solution gives grey precipitate with mercuric chloride, if added in excess and warmed.


Tin in stannous salts.



		Brown-black.	Original solution gives with ammonia a white precipitate, insoluble in excess. No precipitate with dilute sulpure acid. The salts, unless containing an organic acid, are decomposed by water, becoming opaque and falling to powder. Original solution gives with potassium chromate a yellow precipitate, in- soluble in excess of po- tassium hydrate. Bisnuth.	rided by heat. Some salts of antinony, tin and mercury act in the same way
(um sulphide, and is	Black.	Original solution gives with ammonia a white precipitate, insoluble in excess; with potassium hydrate, a yellow pre- cipitate. No precipitate with dilute sulphuric acid. Other tests as for mer- eurous salts,	Mercury in mercuric salts.
GROUP II(Continued.)	نارينان المالية المالية The precipitated sulphies in ammonium sulphide, and is	Black.	Original solution gives with armonia a blue precipitate, soluble in excess to a fine blue solution. No precipi- tate with dilute sul- phuric acid. Iron introduced into an acid solution becomes coated with a red metal. Original solution gives with potassium ferro- cyanide, a brown red precipitate.	('opper.
	The precipitated su	Black.	Original solution gives with ammonia a white precipitate, insoluble in excess. With dilute suphuric acid, a white precipitate. Original solution gives with potassium hydrate a white precipitate, so- luble in large excess. This test is preferable to that with ammonia, which produces no pre- eipitate in the acetate unless used in great ex- cess. Original solution gives a yellow precipitate with a yellow precipitate with potassium hydrate.	Lead.
		Yellow. 4	Original solution gives with ammonia a white precipitate, soluble in excess. No precipitate with dilute sulphurie acid.	(Jadmium.

6

war




GROUP III.

The black sulphide should be allowed to settle and washed several times with water, especially if nitric or

				7			
To other an france I and france in	Leaves it undissolved.	Original solution gives with potassum hydrate a blue pre- cipitete, soluble in ammonia with a brown colour.	Cobalt.		White. Original solution gives with ammonia a white transparent precipitate, insoluble in ex- cess.	Aluminum.	
a sold to the meeted subhide	The addition of hydroehloric acid to the washed sulphide Leaves it i	Original solution gives with potassium hydrate a green precipitate, soluble in am- monia with a blue colour.	Nickel. DIVISION 11. e in hydrochlorie acid, and their colours are	rie acid, an	wnte. Original solution gives with anmouia a white precipitate, soluble in excess.	Zine.	
	The addition of hydrochlori Dissolves it.	Original solution gives with potassium hydrate or am- monia a brown precipitate. Organicacids interfere with these reactions.	Iron in ferric salts.	DIVIS) The precipitates are all soluble in hy	ureensu, or trey. Original solution gives with potassium hydrate a green or grey precipitate, soluble in excess to a fine green solution.	Chromium.	
chloric acid be present.	Dis	Original solution gives with potassium hydrate or annonia a dirty green precipitate, turn- ing black and then brown.	Iron in ferrous salts.		Original solution gives with potassium hydrate a white precipitate, turning brown on exposure to the air.	Manganese.	This colour is often not pure buff, but streysish, if the sail to and pure. The same is the case with the pre- cipitute formed from zine and alumi- num solutions. The tasts with po- tassium bydrate or anumonia will decide the point.

From actel solutions white precipitates may be formed, consisting of earthy phosphates, oxalates, &c



GROUP IV.

If the solution employed in the previous group tests is employed, that is, if salts of ammonia are present, it may be better to warm gently. With original solution this is not necessary.

The original solution, mixed with a large quantity of ammonium chloride and a moderate quantity of ammonium carbonate, gives

	A white precipitate.							
Original so	lution gives, with calciu	m sulphate,	The addition of					
A precipitate at once.	A precipitate after some time.	No precipitate.	sodium phosphate produces a precipi- tate, crystalline when from dilute					
The salt colours the flame of alco- hol—green.	The salt colours the flame of alco- hol—crimson.	The salt colours the flame of alco- hol—orange red.	solutions.					
Barium.	Strontium.	Calcium.	Magnesium.					

GROUP V.

Original solution, rather concentrated, and acidulated with hydrochloric acid, gives, with platinum tetrachloride,

A yellow p	No precipitate.		
Dry salt, heated with potassium hydrate, evolves no ammonia.	Dry salt, heated with potassium hydrate, evolves ammonia.	Salts colour the flame of alcohol—yellow.	
Dry salt colours the flame of alcohol— violet.	Salts are volatile, and do not colour the flame of alcohol.		

Potassium.

Ammonium.

Sodium.

If no metal is found, the substance is probably an acid, and the base hydrogen.



NOTES ON THE TABLES FOR ACIDS.

Free poids may be neutralised with potassium hydrate, the solution evaporated to dryness, and a salt thus obtained. This is not always necessary, but is required if the test of blackening by heat is to be tried. To avoid this trouble, a second arrangement for acids is appended in Table 111.

Acid salts may be rendered neutral by adding a little ammonia till solution is alkaline; and by heating, any excess of ammonia may be removed.

Silicie acid, being insoluble in water, and all acids except hydrofluoric, must be dissolved by boiling in sodium hydrate or carbonate. The sodium compounds are preferable to those of potassium, as the latter generally contain silicie acid.

In testing for tartaric and eitric acids by means of line water, a very large quantity of the latter must be used, especially if it is the free acid under examination. The line water must be added till an alkaline reaction is produced.

Before testing a salt, it should be tried as to its neutrality or acidity by means of litmus paper.

Some acid salts can be neutralised by ammonia without any precipitate being formed; but some metallic oxides cannot form salts neutral to test paper, and in these the smallest quantity of ammonia may produce a precipitate.

In some cases, barium nitrate must be used instead of the chloride; as lead, eilver, and mercurous salts would give precipitates of chlorides.

In all cases of testing for bases or acids, after the application of the tests contained in the group tables, the student should make a number of confirmatory experiments with other re-agents.





TABLE II.-FOR ACIDS OR ACID RADICLES.

In testing for acids, the solutions employed should be neutral; or if not so, when the salt or acid is dissolved, should be rendered neutral or slightly alkaline by the careful addition of ammonia.

GROUP IV.	vi- Not blackening or deflagrating. Ori- tite graal solution gives a precipitate un with silver nitrate, but none with barium chloride.	Hydrocehloric Hydrobromic Hydrobromic Hydrosulphuric Hydroferrocyanic) in dilute solutions Hydroferricyanic Sulphocyanic Sulphocyanic (Acetic) in rather concen- trated solutions	23	
GROUP III.	Not blackening or deflagrating. Ori- ginal solution gives a precipitate with harium chloride or calcium chloride.	Sulphurous Sulphuric Phosphoric Boracic Boracic Carbonic Hydrofluoric Carbonic Hydrofluoric (Oxalic) 1st Group Arsenious Arsen	Oxalic is included in this group, as its salts blacken very slightly.	Barium borate is somewhat soluble, and the silicate and fluoride are often gelatinous and not very visible
GROUP II.	Not blackening when heated in a tube, but deflagrating on char- coal.	Nitric Chloric Iodic Bromie acid is not likely to occur.		
GROUP I.	The dry salt when heated rapidly in a closed tube.	DIVISION 1, Blackeus strongly. Tartaric Citric Citric Gallic Acetic Beuzoic Beuzoic Beuzoic Beuzoic Brzoin Brown. Oxalic	Hydroferricyanic Sulphocyanic Several inorganic salts become darker	on heating. Not applicable to salts of ammonia.



GROUP 1.

DIVISION I.

-

Dry salt, when heated, evolves smell of hurnt sugar; heated with strong sulphurie acid, blackens rapidly. The original solution, with excess of lime water, gives a white precipitate, soluble in large excess of potassium hydrate; boiled with silver nitrate, becomes turbid and black.

Tartaric.

Dry salt, when heated, evolves an acid smell; heated with sulphuric acid, blackens slowly. Solutions give a white precipitate, with excess of line water; insoluble in annonia.

Citrie.

Salt or acid blackens rapidly when heated with suphuric acid; gives black colour with ferric chloride; precipitates gelatine.

Tannic.

Salt or acid blackens rapidly when heated with sulphuric acid; gives black colour with ferric chloride; does not precipitate gelatine.

Gallic.

Dry salt, heated with subhmie acid, evolves smell of vinegar. Original solution gives, with ferric chloride, a red colour, and red brown precipitate on boiling.

Acetic.

Dry salt, heated with sulphurie acid, evolves pungent vapours of an aromatic odour. Original solution gives bulf precipitate with forcie chloride.

Benzuie.

Dry salt or acid, heated in a porceelain capsule with a few drops of nitric acid and the solution evaporated to dryness, gives a red residue, which dissolves in potassium hydrate with a purple colour.

Urie.

DIVISION II.

Nalts blacken very slightly on heating; the residue dissolves in acids with cliervescence. Dry salt or acid, heated with strong sulphuric acid, evolves a gas which burns at the mouth of the tube with a blue flame.

Salt or acid, mixed with manganese dioxide and sulphuric acid, produces violent effervescence.

Oxalic.

Safts turn brown on heating: heated with sulphuric acid, turn blue, and evolve hydroxyanic acid. The solutions give a pade blue precipitate with ferrous safts; a dark blue with ferric safts.

Hydroferroeyanic.


Salts turn brown on heating. Solutions give a dark blue precipitate with ferrous salts; a brown colour with ferric salts.

Hydrofemicyanic.


Salis turn somewhat dark on heating. Solutions give a red colour with ferrie chloride; not altered by boiling, but destroyed by mercuric chloride.

Sulphocyanic.

The acids of this division, as well as a cetic acid, will appear in other groups.



			12
GROUP II.	Salts deflagrate on charcoal, evolving violet-coievred frames. Solutions mixed vith starch-paste and sulphurous acid produce a bluc colour. Solutions give a white precipitate with barium chloride. fodic.		
	Salts heated with sulphuric acid give off an explosive gas; act on inligo in the same way as nitrates. Their solu- tions give no precipitate with silver nitrate; but after being strongly heated, the residue, when dissolved, gives a white precipitate with silver nitrate.	Chloric.	
	Salts heated with sulphuric acid and metallic copper give off red funcs; heated with sulphuric acid and solution of indigo, turn the blue colour to brown. Nitric.		



GROUP III.

DIVISION

Salts, or solutions, mixed with tolerably strong sulphuric acid, evolve a gas

Without smell.

Insoluble in nitric

and shaken, gives a white The gas decanted into a tube containing lime water precipitate.

Carbonic.

With smell of burning sulphur.

The gas acts upon iodicc3 starch paper, producing blue colour.

Sulphurous.

- "Jells of rotten eggs. Hydrosulphuric, or Salphur. W dr ń

DIVISION II.

Salts or solutions mixed with tolerably strong sulphurie acid do not evolve a gas: Solutions of salts give a precipitate with hurinm chloride.

Soluble in nitric acid.

Solutions of salts give with calcium chloride a precipitate. Salts heated with sulphurie acid evolve a gas which cor-Insoluble in actic acid. Hydrofluorie. rodes glass. The salt fused on churcoal with ate, produces a red mass, which when placed on water, produces sodium carhoua silver coin and moistened with

For oxalic and hydroferrocyanic acids, see Group I.

> a brown stain. Sulphuric.

NoTE. - In anomoniacal solutions of tartrates, calcium chloride forms a flocendent precipitate which soon be-comes crystalline and insoluble in It might be mistaken for exalate, but this salt is soluble in hydrochloric acid, and reprecipitated by annunia, while tartrate of culcium is not so precipitated. The blackening by heat is also characteristic. aretic acid.

Salts give yellow precipitate with silver Soluble in acetic acid.

nitrate, a yellow precipitate on heating with ammonium molyhelate.

Phosphoric.

Salts treated with excess of sulphuric acid give a green colour to flame of alcohol. Copper and harium must not be present.

Boracie.


Salts give a gelatinous precipitate with hydrochlorie acid, seen better hy evaporating to dryness, and washing with water when it remains undissolved.

Nilioic.

Salts are yellow, red or brown, give a crimson precipitate with silver mitrate, boiled with alcohol and sulphuric acid, give a green solution with or without an insoluble residue.


Chromic.

For arsenious, arsenic and antimonic For indic, see Group II. acida, see Bases.



A
UP
RO
75

Precipitate with silver nitrate is insoluble in dilute nitric acid and	White. Salts heated with manganese dioxide and sulphuric acid evolve chlorine, recognisable by its odour and its blaching properties. Salts heated with sulphuric acid alone, evolve the pungent fumes of hydrochloric acid, which form dense clouds with ammonia. Hydrochloric acid evolve vapours of hydrocyanic acid recognisable by odour, and by being absorbed by a few drops of ammonium sulplude held over them on a watch glass; on evaporating to dryness the residue gives a blood red colour with ferric chloride. Solutions mixed with fier of and first then potassium hydrate and then hydrochloric acid, give a blue colour. Hydrocyanic	Salts give a precipitate only in rather concentrated solutions. Heated with alcohol and sulphuric acid evolve sweet melling vapours of acetic ether. Solutions give with farric chloride a red colour, destroyed by boiling but not by mercuric chloride. Acetic. Meconic acid gives a similar red colour with ferric chloride not destroyed either by boiling or mercuric sulphocyanic acid, see (froup I. Hydrofluoric acid, see Group III.
er nitrate is insoluble	Brownish Yellow. Hydroferricyanic. See Group I.	
Precipitate with silve	Yellowish. Insoluble in ammonia. Salts heated with sul- phuric acid give off violet fumes. Solutions treated with chlorine water become yellow; the solution turns starch paste bluc; shaken with carbon disulphide with carbon disalphide communicates to it a pink or dark colour. Hydriodic or iodine.	soluble in warm ammonia. Salts heated with sul- phuric acid give off yel- low, bad-smelling fumes. Solutions treated with Solutions treated with adhorine water and shaken with ether, communicate to it a yellow colour. Hydrobromic or bromine.
	Black. Soluble salts give purple colour with sodium nitro- prusside, black precipitate with lead, evolve bad smelling gas when treated with acids; the gas black- ens lead paper. Compounds insoluble in water, when heated with initric acid, evolve red funces, and the solution obtained contains sul- phuric acid.	ryusourpant, and of




_	

H	
Ξ	
Y	

This table may he used when solutions are to be examined, in order to avoid the trouble of evaporating. Also when aumonium has been found in the examination for bases, the presence of which would prevent the test of blackening by heat, saits of aumonium being volatile. A fresh solution must be used for each column, and the acid thus reduced to a small group.

tions by barium chloride	Precipitated from neutral solu- tions by calcium chloride.	Precipitated from neutral solu- tions by barium chloride tions by calcium chloride thous by silver nitrate.	Neutral solutions with ferrie chloride give	Salts definitate on charcoil.
Precipitate insoluble in nitric	Precipitated at once,	Insoluble in dilute nitrie acid. Black	Whit precipitate.	Chiorie
or hydrochloric acid.	Insoluble in acetic acid.	Hydrosulphuric ^{White.}	Phosphoric	Nitrie Lodie
Sulphuric	Ifydrofluoric Ovalio	Hydrochloric Hydrocyanic	Blue precipitate.	
chloric acid	Hydroferrocyanic	Hydroferrocyanic Subboseanie	Hydroferrocyanic	
With effervescence.	Soluble in actic acid.	Yellowish.	Reality colours	
Carbonic Sulphurous	Carbonic Phosphoric	Hydrobromic Vellow-browic	Hydroferricyanic	
orini: duration of the second se	Boraĉie Turtarie	11 ythroferricyanic Soluble in nitrie reid.	Red enlour.	
Without effervescence.	Arsenious	Controvia	Actic	
Phosphorie D	Arsenic	Boracic	Sulphocyanic	
Oxalic	Precipitat d after boiling.	Oxalic Tentento		
Hydrotluoric Tartanic	Citrie	Citrie		
Citric		Phosphoric Phosphoric		
Arsenious		Arsenions		
Arsenic		Chromic	-	



SUBSTANCES INSOLUBLE IN WATER, BUT SOLUBLE IN HYDROCHLORIC ACID OR AQUA REGIA.

Many metals are soluble in hydrochlorie acid, others in nitric acid. Tin and antimony are converted into insoluble oxides by nitric acid, but can be dissolved by hydrochloric with a little nitric. Many insoluble metallic compounds may be decomposed by digestion with ammonium sulphide; the solution will contain the acid radical, and the residue the metallic sulphide: this can be dissolved in nitric acid, and the two solutions examined for acid and baso.

Mercuric sulphide must be dissolved in aqua regia.

Many sulphates, all phosphates, borates, oxalates, silicates, and some flucrides, iodides, and bromides, may be dissolved in hydrochloric or nitric acid, and examined for acid and base by appropriate tests; —insoluble cyanides, by acting on them with sulphuric acid and absorbing the vapours by a watch glass moistened with ammonium sulphide, and proceeding as described for hydrocyanic acid.


Salts of organic acids are best decomposed by boiling with sodium carbonate, filtering and washing; the residue of carbonate may be dissolved in acid and tested for base; the filtrate must be neutralised with nitric and tested for acid or acid radicle. Many salts of inorganic salts may be examined in the same way.

All nitrates and acetates are soluble in water, except a few basic salts.

All the salts of potassium, sodium and ammonium are soluble more or less—the platino-chlorides of the first and third nearly in- / soluble. Silico-fluoride of potassium is insoluble.

Carbonates and sulphites will dissolve in acids with effervescence; the gases evolved can be distinguished by tests already described. Phosphates, borates, &c., will dissolve without effervescence.

Oxalates, when heated, turn grey if previously white; they dissolve in acids without effervescence before heating, but with effervescence after: the same may be said of the salts of all organic acids. In many cases, however, where the base has no great tendency to retain carbonic acid, no effervescence will be caused by the action of acid on the heated residue, as only oxide remains behind; *e. g.*, oxalates of chromium, iron, manganese, &c. In these oxalates, tartrates and citrates,




the chromium, iron, &c., cannot be detected by the ordinary tests, such as ammonia or potassa; the salt must be heated to redness, the residue dissolved by long digestion in hydrochloric or sulphuric acid, and the solution tested for the metal. The oxalic acid also, cannot be detected by calcium chloride, as the chromo-calcium oxalate is soluble in water; the test with sulphuric acid, or the same acid with manganese dioxide, must be resorted to. The same applies to the double tartrates and citrates; these must be decomposed by treating with hydrosulphuric acid. All the tartrates can be recognised by the peculiar smell evolved on heating.

Chromates insoluble in water may be recognised by the action of hydrochloric acid and alcohol, which give a green solution containing oxide of chromium; the metal may remain partly undissolved as with lead, or may be held in solution, precipitable in some cases by hydrosulphuric acid. In the case of zinc and similar metals not so precipitable, the chromate must be decomposed by boiling or fusing with sodium carbonate.

Arsenites and arsenates may be decomposed by boiling or fusing with sodium carbonate, when the acid combined with sodium may be washed out, the oxide or carbonate remaining behind; or the salt may be dissolved in acid, treated with hydrosulphuric acid, when the sulphide of arsenic will be precipitated, free from metals of Groups III. and IV., but mixed with sulphides of metals of Groups I. and II. These sulphides can of course be separated by ammonium sulphide, but the process with sodium carbonate is preferable. Phosphates, borates, oxalates, &c., of metals of Groups I., II. and III. may be dissolved in acid, treated with hydrosulphuric acid or ammonium sulphide; the solution, after digestion, will contain the acid, the residue the metal as sulphide.

The phosphates, &c., of metals of Group IV. are best examined by boiling or fusion with sodium carbonate. Many may be examined directly. See apatite, among tests for minerals.

Calcium sulphate, when in fine powder, will dissolve in boiling water, and the base and acid can be detected in the solution; strontium sulphate dissolves very slightly in water; the sulphuric acid can be detected in the solution by barium chloride. Barium sulphate is quite insoluble. These sulphates are best examined by boiling or fusing with sodium carbonate, separating the earthy carbonate by washing, dissolving in acid, and applying proper tests; the filtrate can be examined for sulphuric acid after neutralisation.



Lead sulphate may be examined in the same way, and distinguished at once from the above by turning black with ummonium sulphide. The insoluble chloride, iodides, and bromide of mercury may be examined by treating with ammonium sulphide, or by boiling with sodium hydrate or earbonate. Calomel will dissolve when heated with nitrie acid or aqua regia. The iodine, chlorine and bromine in the silver compounds can be separated by fusing with sodium carbonate.

Tin tetroxide must be fused with potassium cyanide, the resulting metal dissolved in dilute hydrochloric acid, and the metal detected by appropriate tests.

TESTS FOR SOME OF THE MORE COMMONLY OCCURRING MINERALS.

SHELL MARL.—By washing with water and pouring off the lighter particles, fragments of shells may readily be detected. The mineral dissolves readily in dilute nitric acid, gives a precipitate with $oxol^{2}$ acid and ammonia; the precipitate, separated after warming,


filtration, and the filtrate tested for magnesia by means of sodium phosphate. The nitric solution heated with ammonium molybdate may give (rarchy) a faint yellow precipitate or colour, owing to presence of phosphate.

LIMESTONES may be examined in the same manner; many contain magnesia (Rockwood). They sometimes contain bituminous matter, which causes them to evolve a disagreeable smell when pounded or heated.

CALCSPAR is generally met with in the rhombic or the scalenohedral form; effervesces even with weak acids; can be scratched with a knife.

FLUORSPAR is usually crystallised in cubes; treated with sulphuricacid evolves a gas which corrodes glass; cannot be scratched with a knife.

APATITE—Calcium phosphate—is usually of a greenish or reddish colour; occurs generally in six-sided prisms; when in powder dissolves readily in nitric acid. The phosphoric acid can be detected by heating the solution with ammonium molybdate, when a yellow precipitate is formed; or by adding silver nitrate to a solution obtained by boiling an excess of the mineral with a very little nitric acid, a yellow pre-



cipitate will be formed. The addition of ammonia dissolves the silver phosphate, but of course precipitates the original salt. The lime can be detected by adding oxalic acid and excess of sodium acetate to the acid solution. A light coloured pyroxene is often mistaken for apatite, readily-distinguished by being much harder, and quite insoluble in nitric or hydrochloric acid.

HEMATITE—Ferric oxide—is not magnetic; when in fine powder dissolves in hydrochloric acid. The addition of nitric acid to the hot solution does not change its odour. The iron can be detected by usual tests; the ore gives a brown red streak on rough porcelain.


MAGNETIC IRON ORE.—Attracted by the magnet, the hydrochloric solution turns first black on the addition of nitric acid, and then brownish yellow. Ore gives a black streak.

TITANC IRON ORE.—Scarcely attracted by the magnet; dissolves in hydrochloric acid only when very finely pounded. The titanic acid is best detected by fusing with an excess of potassium bisulphate; dissolving in a large quantity of cold water and boiling for a long time, a white or yellow precipitate is formed.

SULPHIDES, with the exception of cinnabar (mercuric sulphide, not occurring in Canada), are acted on by nitric acid, red fumes are evolved, and the solution contains sulphuric acid. In the case of galena (lead sulphide), the sulphuric acid remains combined with the lead oxide, as insoluble lead sulphate. (See Galena.) The sulphur can generally be detected by heating a portion of the ore in a tube, open at both ends, held slanting, and testing the gas evolved by iodic starch paper. Some sulphides, such as those of zinc, antimony and bismuth, may be dissolved in hydrochloric, with evolution of hydrosulphuric acid, and the solutions examined by the proper tests.

IRON PURITES, or iron bisulphide, when heated strongly before the blow-pipes, loses sulphur and forms a globule of iron sulphide, which is attracted by the magnet. The powdered ore is readily dissolved by nitric acid, which is not the case with gold, for which this ore is often mistaken. Gold will dissolve in aqua regia; while so-called golden mica, often mistaken for the metal, will not.

COPPER PYRITES, when gently roasted, moistened with hydrochloric acid, and exposed to the outer flame of the blow-pipe, will impart to it a bluish green colour. The ore may be dissolved in nitric acid, the solution treated with excess of ammon^{*}. A brown precipitate of ferric oxide will be formed, and a blue solution obtained.



GALENA-Lead sulphide—when heated strongly on charcoal, will give a soft malleable bead of metallic lead, which may be dissolved in hot dilute nitric acid. The proper tests can then be applied to this solution.

CHROMIC IRON ORE, when fused with sodium carbonate and nitrate, or nitre, gives a yellow mass in which chromic acid may be detected.

GRAPHITE, when roasted, slowly burns away, leaving generally an earthy residue, insoluble in ammonia.

MOLYBDENITE, when roasted, gradually loses its dark colour, leaving a yellowish residue, which dissolves partly in ammonia. The molybdic acid can be detected by sodium phosphate (see page 13), or by blue colour produced by zinc and hydrochloric acid.

COPPER NICKEL.—Arsenide of nickel, of a red or copper colour, when heated in a tube open at both ends, and held in a slanting position, produces a white crystalline sublimate of arsenious acid. The residue, or the mineral itself, dissolved in nitric acid by the aid of heat, diluted, filtered and treated with hydrosulphuric acid, yields a yellow precipitate of arsenic sulphide; the filtrate is green, and gives the usual reactions of nickel. In some samples from mines on Lake Superior, the ore is mixed with metallic silver, sometimes in large quantities; the nitric solution will then give a precipitate with hydrochlorie acid.

MISPICKEL, ARSENIDE AND SULPHIDE OF IRON.—The ore is of a whitish colour. When treated in a close tube gives a dark brown, or metallic ring if arsenic; if heated in an open tube gives a sublimate of arsenious acid, as above. Dissolves in nitric acid; the solution may be freed from arsenic by means of hydrosulphuric acid, and the filtrate tested for iron in the usual manner.

SILICIC ACID—Quartz—can be dissolved in fusing sodium carbonate with effervescence; the fused mass dissolved in water, the addition of hydrochloric acid will cause a gelatinous precipitate, or the acid solution may be evaporated to dryness, and washed with water; the silicic acid remains undissolved.

The above examples may serve as practice for the beginner. For plans for discriminating all the ordinarily occurring minerals, consult Chapman's "Minerals of Canada."

COPP, CLARK & CO., PRINTERS, COLBORNE STREET, TORONTO.

