CIHM Microfiche Series (Monographs)

ICMH Collection de microfiches (monographies)



Canadian Institute for Historical Microreproductions / Institut canadien de microreproductions historiques



Technical and Bibliographic Notes / Notes techniques et bibliographiques

ø

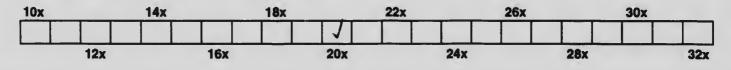
The Institute has attempted to obtain the best original copy available for filming. Features of this copy which may be bibliographically unique, which may alter any of the images in the reproduction, or which may significantly change the usual method of filming are checked below.

L'Institut a microfilmé le meilleur exemplaire qu'il lui a
été possible de se procurer. Les détails de cet exem-
plaire qui sont peut-être uniques du point de vue bibli-
ographique, qui peuvent modifier une image reproduite,
ou qui peuvent exiger une modification dans la métho-
de normale de filmage sont indiqués ci-dessous.

	Coloured covers /		Coloured pages / Pages de couleur
	Couverture de couleur		
			Pages damaged / Pages endommagées
	Covers damaged /	<u> </u>	
	Couverture endommagée		Pages restored and/or laminated /
			Pages restaurées et/ou pelliculées
	Covers restored and/or laminated /		ages restances crea pomorioco
	Couverture restaurée et/ou pelliculée		Pages discoloured, stained or foxed /
	Converture restaurce evon peniculee		Pages décolorées, tachetées ou piquées
	Cover title missing / Le titre de couverture manque	ليست	rages decolorees, lachelees ou piquees
	Cover title missing / Le title de couverture manque		Dense detected (Dense difficult (
			Pages detached / Pages détachées
	Coloured maps / Cartes géographiques en couleur		
			Showthrough / Transparence
	Coloured ink (i.e. other than blue or black) /		
	Encre de couleur (i.e. autre que bleue ou noire)		Quality of print varies /
			Qualité inégale de l'impression
	Coloured plates and/or illustrations /		
	Planches et/ou illustrations en couleur		Includes supplementary material /
			Comprend du matériel supplémentaire
	Bound with other material /		
	Relié avec d'autres documents		Pages wholly or partially obscured by errata slips,
			tissues, etc., have been refilmed to ensure the best
_	Only edition available /		possible image / Les pages totalement ou
	Seule édition disponible		partiellement obscurcies par un feuillet d'errata, une
	Sedie edition disponible		
			pelure, etc., ont été filmées à nouveau de façon à
	Tight binding may cause shadows or distortion along		obtenir la meilleure image possible.
	interior margin / La reliure serrée peut causer de		
	l'ombre ou de la distorsion le long de la marge		Opposing pages with varying colouration or
	intérieure.		discolourations are filmed twice to ensure the best
			possible image / Les pages s'opposant ayant des
	Blank leaves added during restorations may appear		colorations variables ou des décolorations sont
	within the text. Whenever possible, these have been		filmées deux fois afin d'obtenir la meilleure image
	omitted from filming / II se peut que certaines pages		possible.
	blanches ajoutées lors d'une restauration		
	apparaissent dans le texte, mais, lorsque cela était		
	possible, ces pages n'ont pas été filmées.		

Additional comments / Commentaires supplémentaires:

This item is filmed at the reduction ratio checked below / Ce document est filmé au taux de réduction indiqué ci-dessous.



The copy filmed here has been reproduced thanks to the generosity of:

National Library of Canada

The images appearing here are the best quality possible considering the condition and legibility of the original copy and in keeping with the filming contract apecifications.

Original copies in printed pepar covers are filmed beginning with the front covar and anding on the last page with a printed or illustrated impression, or the back cover when appropriate. All other original copies are filmed beginning on the first page with a printed or illustrated impression, and anding on the last page with a printed or illustrated impression.

The lest recorded freme on each microfiche shell contain the symbol \longrightarrow (meening "CON-TINUED"), or the symbol ∇ (meening "END"), whichever epplies.

Meps, pletes, cherts, etc., mey be filmed et different reduction ratios. Those too lerge to be entirely included in one exposure ere filmed beginning in the upper left hend corner, left to right end top to bottom, as meny fremes as required. The following diegrems illustrete the mathod: L'sxempleire filmé fut reproduit grâce à le générosité de:

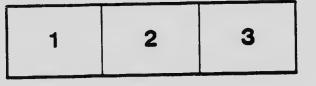
Bibliothèque nationale du Canada


Les images suiventes ont été reproduites evec le plus grand soin, compte tenu de la condition et de le netteté de l'exempleire filmé, et sn conformité avec les conditions du contret de filmege.

Les exempleires originaux dont le couvarturs en pepier ast Imprimée sont filmés an commançent par le premier plet at en terminant soit par la dernière page qui comporte une emprsinte d'impression ou d'illustration, soit per le second plet, selon le ces. Tous les autras exemplaires originaux sont filmés an commençant par la pramière page qui comporte une amprainte d'impression ou d'illustration et en terminant par le dernière page qui comporte une telle empreinte.

Un des symboles suivents appereitre sur la dernière image de cheque microfiche, selon le ces: le symbole — signifie "A SUIVRE", le symbole V signifie "FIN".

Les certes, plenches, tebleeux, etc., peuvent être filmés à des taux de réduction différents. Lorsque le document est trop grand pour être reproduit en un seul cliché, il est filmé à partir de l'angle supérieur gauche, de yauche à droite, et de haut en bes, en prenant le nombre d'imeges nécesseire. Les diegremmes suivants illustrant le méthoda.






1	2	3
4	5	6

MICROCOPY RESOLUTION TEST CHART

(ANSI and ISO TEST CHART No. 2)





e,

APPLIED IMAGE Inc

.

(A) and

1653 Eost Main Street Rochester, New York 14609 USA (716) 482 - 0300 - Phone (716) 288 - 5989 - Fox Reprinted from the New York Medical Journal for September 14, 1907.

Grant James a.

ELECTROLYSIS AND THE NERVOUS SYSTEM.

BY SIR JAMES A. GRANT, K. C. M. G., F. R. C. P., Lond., Ottawa, Canada.

Consulting Physician, General Hospital and St. Luke's Hospital.

In 1854, when a student at McGill University, my attention was directed to the marvelous operations of the nervous system, since which time I devoted spare hours to the problems of this intricate structure. Tear and wear are the result of both mental and physical strain, at no time more marked than in the present century. For many years I applied electricity in the ordinary way, frequently with beneficial results, without knowing exactly the why or the wherefore.

The power of the galvanic current to decompose water was discovered and first described by Nicholson and Carlisle in 1800. In 1806 Sir Humphry Davy presented to the Royal Society a lecture on some chemical agencies of electricity and the following year announced the discovery of the decomposition of the fixed alkalies. The phenomena of electrolysis are due to a modification, by the current. of the chemical affinity of the particles through which the current passes, causing them to undergo decomposition and recomposition. In the electrolysis of inorganic substances, it cannot be expected to solve the mysteries of life and disease. As the body is largely composed of water, holding in solution salts of potash and soda, it thus becomes an excellent electrolyte. The current of a dry battery, transmitted by an ordinary neurotone, is the simplest and most efficient method of electrical application. The

Copyright, 1907, by A. R. Elliott Publishing Company.



1. IN

1511

du Canada

Grant: Electrolysis and Nervous System.

umbilicus may be considered the storm centre, as far as collateral influence on the sympathetic system is concerned, as here the solar plexus approaches nearest the surface through its many filaments, which in turn accompany all the branches given off by the abdominal aorta. It also interlaces with the nerve fibres of the phrenic plexuses; gastric, hepatic, and splenic plexuses : suprarenal and renal plexuses; superior mesenteric plexus; spermatic plexuses; and inferior mesenteric plexuses. Although according to Bastion a wide basis of positive knowledge does not exist, it is accepted that the sympathetic system of nerves, with its double gangleonated cord and great ganglionic plexuses, is, to a certain extent, an independent nervous system, penetrating deeply by its roots into the cerebrospinal axis. Its fibres are conducted to and from the viscera along the course of the bloodvessels. The peripheral ganglia are dominated by a still higher regulating centre, situated in the medulla oblongata, in relation with all the vasomotor nerves throughout the system. Although the nature of its relations with the medullary centre is still uncertain, the fact that the fibres of the sympathetic are mixed up on the vessels with those having a vasomotor function and have to do with the calibre of the bloodvessels generally, take part in the activity of all the glandular organs, in the movements of all the hollow viscera, and in the nutrition of the tissues generally, places the sympathetic system in the front as a central motive power. These are the circumstances which count in the operations of the sys-*2m. When the tear and wear can be so changed by electrolytic action as to afford the freer transmission of normal nerve force, the constitutional changes for the better become most marked.

CASE L-R. C. McC., aged seventy-one years, an officer in the Civil Service, Ottawa, was attacked, fully seven years ago, with a cough, shortness of breath, with a general sense of muscular weakness, and lessened ability to walk with usual strength of limbs, the gait being reduced to a short and rather feeble step. There was no evidence of marked museular atrophy, but rather of defective muscular power in locomotion, and of lessened normal vigor as to contractility. This condition continued more or less for a period of fully five years. In regard to sensory functions, there were no important subjective phenomena. In the entire body all kinds of skin impressions were perceived readily and with normal acuteness. Eyes were perfect as to vision, and there was no strainess whatever: sight was acute, both as to torm and color, pupils were equal and reacted perfectly to light. Motor condition was equal on both sides of the body. Knee jerks were normal, and not in any way exaggerated, also ankle elonus was normal. Voluntary movements in face, arms, and hands were tolerably well performed. The patient stood steadily, with no marked change in closing eyes. If faulty condition in the spinal cord or higher sensory tracts accounted for the short steps in his gait, the fact of there being no altered sensibility of other kinds preeluded such a possibility. The general symptoms, being functional in character, favored disappearance under treatment. Anæsthesia of the mucous membrane of the conjunctiva or cornea was not at any time present. The pupils were natural in size and normal as to action, and the various media indicated no disea 2 what-ever. The gait was quite simple in character, perfectly regular, very short steps, with no signs of unsteadiness and no zizagging in leg movement. After careful consideration it was thought that the chief source of difficulty pointed towards faulty action in the nerve centres, resulting from the accumulation of tear and wear in past years, obstructing in a degree the normal transmission of nerve power. Electrolytic treatment, through the solar plexus, given every second day for three weeks, brought about an entire ehange for the better in every particular. The patient now walks with ease and comfort, enjoying the gait of years past. His face regained its former red color, owing to increased power of the vasa vase im. The improvement in his general condition was most marked, appetite was good, cough and breathing much relieved, constipated bowels had become more regular. Sleep was composed and

natural. His life history showed a temperate and regular man, free from any syphilitic complication.

CASE II.-Mrs. A. K., aged eighty years, well formed and of moderate stature, generally enjoyed good health, and was the mother of one fills. Five years ago, for the first time, the patient found the power of her limbs not as vigorous as usual, but this fact was not attended by pain or evidence of muscular atrophy. She was mable to walk any distance without inconvenience and rapidly developed iatigue. The symptoms were attended by considerable shortness of breath and apparent inability to expand the chest, with accustomed vigor, in the respiratory process. Cough, expectoration, or any evidence of organic pulmonary or cardiac disease were not present. At times, during the past two years, she experienced a sense of dizziness, chiefly during the night, on movement of the head, which circumstance interfered with her usual quiet rest. The other functions of the body were normal, appetite was good, bowels moved regular, and urine was voided in normal quantity. Pulse was full, easy, and regular, and not changed by altered position. Memory was still retentive, and eyesight was normal. On January 4, 1907, she was placed under treatment, which was given every second day for a period of three weeks, each application of the neurotone to the moistened umbilicus, not occupying more than ten minutes, and the power graduated according to circumstances. The change for the better in the entire system was most marked, dizziness disappeared entirely, breathing became normal, and the power of the limbs was so restored that she walked freely to church and otherwise, without any difficulty. Facial expression was quite changed for the better, and the cheeks presented a shade of color, owing to undoubted incrensed activity in the capillary circulation.

CASE III.—Judge F., aged seventy-nine years, father of a large and healthy family. The patient was of ordinary stature, regular conformation, and usually enjoyed vigorous health, owing to entire absence of organic disease. During the past two years there had been a general feeling of malaise, with disinclination to engage in the active efforts of business, associated with a degree of mental depression, chiefly owing to the changed habits of life. The patient was unable to walk any distance with his usual activity. Pain in body a 1 rheumatic complications were absent. Sensory organs were perfect as to functions. For many years he was a leader in a church choir, but the

vocal cords for the past year did not respond with their usual vigor. After ten days' treatment the entire strength of the system was restored, and locomotion became as perfect as for years past, the voice also regained its power and tone, and he returned to his usual duties and responsibilities with ease and comfort.

Case IV-11. G., aged seconty-eight years, was a tall, spare man, had been a presont solicitor for a period of forty years, during the greater part of which time he en-joyed excellent health. Family history was unimportant; his parents enjoyed a good old age. Social surroundingwere favorable. Alcohol and tobacco had been only used m moderation. Digestive power was moderately active, also the alimentary canal. Other functions of the system were undisturbed. The patient was of seurosanguine tem-perament, with alert manner. Latterly his expression had been one of anxiety and depression. As to the circulatory system, he experienced for several months a feeling at times of faintness, with feebleness of cardiac action, but unattended by cardiac murmur. Pulse became weak, with low tension between beats, but an thickening of vessel walls. Respiratory system presented no abnormality, except at times defective power as to thoracic expansion. Integumentary system was natural. Disturbance of equilibrium as to gait, except slow and weak for some months, such condition being gradually developed, was absent. Cerebra' and mental functions were normal. Sleep was usually composed, and no indication of lesion in sensory centres could be of erved. Pupils were of normal size and acted nati ally 5 ne years ago he experienced weakness acted naturally solve years ago ne experienced weakness in sight, which der eurotone treatment greatly im-proved. On Sc₁ mber $!_3$, 1006, he was placed under treatment, which w s given every third day for four weeks. At the expirate this time marked change for the better was under and six weeks he increased in the new wells. 15. He now walks vigorously, d spirits, and conducts his busi-physical activity. feels in excellen ness with isual i

The daily, in 14. the hourly, changes in the component parts of the human body are mysterious and difficult to define a 'nowhere more so than in the nervous system, the entre of thought, intellectual power, and locomot My object in producing

this paper is to sift a portion of the wheat from the chaff, and define a few of the limitations, and possibilities of electricity. One poi, is certain; where damage to neurones or their nuclei have cut musele fibres off from the normal source of stimulating energy, electricity is of little account, as far as maintaining muscular contractility is concerned. The reaction of degeneration is characterized by loss of excitability in the nerves and of the excitability to rapidly interrupted currents in the muscles. The reaction degeneration is of great moment, and when present, a lesion in some part of the nervous tract is readily diagnosticated. In such coaditions, electrolysis is useless. In nerve degeneration, when the induced current fails to meet with any response, it is called the reaction of degeneration. Weakened muscle cannot be strengthened by too strong a current, and such action must be avoided. So also with weakened nerve tissue. The power of the current must be graduated in proportion to the strength of either muscle or nerve.

"There is a great probability that a nervous pulse may be a change propagated by electr ! agency, and even in its essential nature, an electrical phenomenon, a traveling and temporary dislocation of preexisting discrete particles, and not a traveling process producing new and differently gifted particles from the old." It is as solutions of electrolytes confined to minute cylinders that nerve fibres have a most important interest, and yet the characters of these solutions are beyond the reach of methods of ordinary chemical investigation. In the transmission of the electric current, it is well to be aware of the remarkable discovery of du Bois-Reymond, that the whole longitudinal surface of the individual nerve fibre is probably equally posi-

tive and the whole transverse surface uniformly negative. In order to intensify the conduction of the electric current, moisture is not only necessary externally, but is well provided for internally, as the nerve fibre is, throughout, a moist conductor. Nerve fibres are in fact only finely drawn processes of cells, containing aorganic salts within them, and the electrical conductivity is provided by the electrotonic currents and by their distribution. The axis cylinder of the nerve fibre is a better conductor than the tissues which ensheath the fibre, and more electricity, in fact, is carried or conveyed along the axis cylinders than is at the same time carried by the other tissues of the nerve. The electrical phenomena of nerve depend entirely on the inorganic salts which it contains, and from recent investigations it has been proved that the nerve trunk has three kinds of conducting material, an external medium of poor conductivity, a dividing membrane, and an internal solution of conductivity of a higher order than that of the external solution.

Recent investigations as to the physical conditions present within the nerve fibre, in the axis cylinder. have pointed out the existence of a remarkable condition of proteid material in a state of colloid solution, in some way a possible store of potential In this direction, demonstration of the energy. potassium ring of McCallum, surrounding granules within the nerve fibre, is most interesting and important, in relationship with solid colloid masses in aqueous solutions of salts. Such electrolytes, even by a limited degree of motion, tend to diminish the usefulness of an electrical current, transmitted through the colloid solution. A single fact, which dominates all, is that nerve is a material adapted for the transmission of energy, from point

J.

to point, throughout the entire system, resting upon the undoubted presence of inorganic salts, as permanent constituents of the axis cylinder.

In no part of the human system are the irregularities of life more marked than in the alimentary canal, where the defenses of the organism permit the ingress of bacterial toxines. In this tract the blood making process becomes interrupted through the nonelimination of normal nerve power. Under such circumstances the perfectly stable nervous system is a rarity. Here particularly electrolysis becomes an important factor, giving new life and activity by establishing beyond doubt an average neuropsychic equilibrium. An important fact demonstrated clearly is that blood can actually be made by electricity, by stimulating through the abdominal walls the ganglia that take part in the process of blood formation.

A most important factor in the production of intestinal trouble is rapid eating of food. Man's efficiency in the duties of life is due in a great measure to the precautions in the use of suitable food, guarding rigidly the varied processes of digestion. Clearness of brain and strength of muscle are gained by living close to Nature. How frequently food leaves the stomach for the alimentary canal unconverted into normal chyme! This semidigested material gradually produces results far reaching in character. Dilatation of the colon, partial or general, frequently follows. The gas generated in the dilated colon, the outcome of imperfect assimilation, reflects a poisonous influence on the alimentary ganglia of the nervous system. About this attractive region takes place the mysterious conversion of vegetable and other food products into blood. The nervous system plays an important part in this remarkable

14

chemical transformation, histogenetic in character. This entire process is subject to defeat by surrounding abnormal conditions. A gradually debilitated state of the system frequently follows, marked by moderate ædema of the extremities entirely outside of cardiac, hepatic, or renal complications. Under such circumstances, the local application of electricity to the abdominal walls brings about gradually a decided change for the better, the result of restored energy to the ganglionic centres, marked by subsidence of the dilated colon and the gradual and complete disappearance of serosity in the legs, owing to increased activity of the absorbents. I have frequently observed in regions of the limbs a lessened degree of sensation to the electric current of short duration. This defective electric response is interesting in the light of the clefts, or indentations in the medulla of the axis cylinder, defined as small irregular masses, separated by fluid (Foster, Physiology, page 122). Such conditions may account for an imperfect nervous impulse, the importance of which cannot be overestimated, provided the sudden return of complete sensation is the result of electrolytic action, restoring the continuity of the medulla of the axis cylinder.

References.

Dawse. Lectures on Massage and Electricity. Dawson Turner. Practical Medical Electricity. Lewis Jones. Medical Electricity. Beard and Rockwell. Medical and Surgical Electricity. Mott. The Degeneration of the Neurones. Beever. Croonian Lectures on Muscular Movements. Pepper. Electricity. David Ferrier. Tabes Dorsalis, 1906. Foster. Textbook of Physiology. Balance and Purvis Stewart. The Healing of Nerves,

Balance and Purvis Stewart. The Healing of Nerves, 1901.

Quain. Dictionary of Medicine. British Medical Journal, February, 1907. J. S. Macdonald. Structure and Function of Nerve Fibres. J. S. Macdonald. Injury Current of Nerve.

ł,

150 ELGIN STREET.



