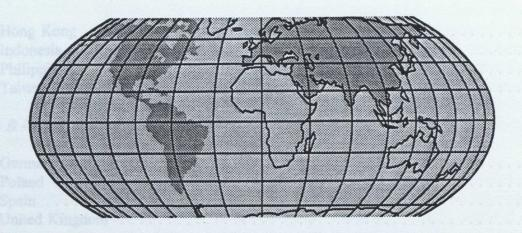
, 62556571(E)

Docs Iobal Market Opportunities Review

Oilseeds

GLOBAL MARKET OPPORTUNITIES REVIEW

FOR OILSEEDS



Published by:

AGRICULTURE AND AGRI-FOOD CANADA GRAINS AND OILSEEDS DIVISION INTERNATIONAL MARKETS BUREAU

SECTORAL LIAISON SECRETARIAT (TOSA) INTERNATIONAL BUSINESS DEVELOPMENT BRANCH FOREIGN AFFAIRS AND INTERNATIONAL TRADE

March 1994

-267-843

3




TABLE OF CONTENTS

Forward	 	 										 								 			 	1

Executive Summary		•		•	 	• •		• •	 	•	•	 		•		•	• •				 		1	2

Section A - ASIA PACIFIC REGION

Hong Kong	ŧ
Indonesia	1
Philippines	2
Taiwan)

Section B - EUROPE REGION

Germany																					
Poland	 					•											 			 	46
Spain	 			•													 			 	51
United Kingdom	 	 •		• •	 •	•				 •	• •				•	• •		•		 	61

Section C - CENTRAL AND SOUTH AMERICA

Argentina																																
Brazil										•								 					 									80
Mexico .										• •		•						 					 									88
Peru	 •	 •	•	•	• •	 •	•	•	•	• •	• •	•	•	•	•	•	•	 •	•	•	•	•	 •	•	•	•					1	04

Section D - AFRICA, MIDDLE EAST AND ASIA

Algeria	112
ndia	
ran	127
Aorocco	
Saudi Arabia	143
Turkey	150

Appendix A - Country Statistical Tables		• •			 	 	A1-A23
Appendix B - List of Federal Government	t a	nd	Industrt	Contacts	 	 	. B1-B9

TABLE OF CONTENTS

Section A - ASIA PACIFIC REGION

Section B - EUROPE REGION

Section C - CENTRAL AND SOUTH AMERICA

IN D - AFRICA, MUDDLE EAST AND ASIA

Appendix A - Country Statistical Falias Appendix B - List of Faderal Countrates and Industri Contents

FORWARD

This survey of the oilseed industry for selected countries began in 1991 as a replacement for the annual oilseed report and the oilseed portion of the "Grains and Oilseeds Survey". Information from the oilseed survey is used by government and industry to develop export market strategies and country priorities for the oilseed sector in Canada.

The Global Market Opportunity Review provides a detailed report of the oilseed sector in each of the outlined countries. The focus of the survey has been changed to emphasize less statistics and more information on sector trends, import policies and industry structure. The countries featured in the oilseed survey were selected through market plans devised by the Canola Council of Canada, Flax Council of Canada and the Ontario Soybean Growers' Marketing Board. The information in this review was provided by the Foreign Affairs and International Trade Commissioners abroad. The names and addresses of the Canadian Trade Offices are listed at the end of each country profile.

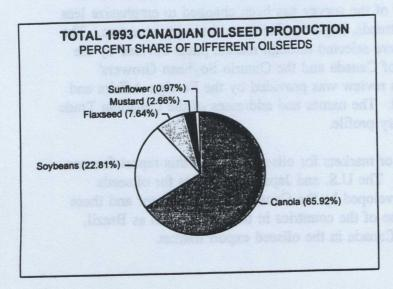
Although Japan and United States are major markets for oilseed exports, this report focuses on export opportunities in other countries. The U.S. and Japanese markets for oilseeds products have already been extensively developed by the Canadian oilseed sector and these markets are already well understood. Some of the countries in this report such as Brazil, Argentina and India are competitors with Canada in the oilseed export market.

1

EXECUTIVE SUMMARY

Domestic Production

In 1993, Canada produced a total of 8.1 million tonnes of oilseeds. Canola and soybeans accounted for almost 90% of this production. Other oilseed crops such as flaxseed, mustardseed and sunflowerseed account for the remaining 10% of production.

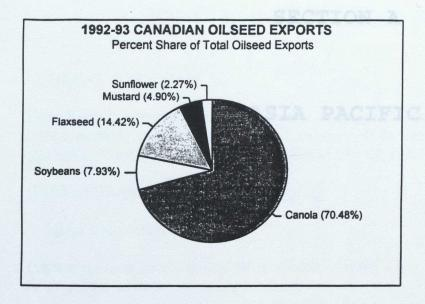


Canadian Exports - Oilseeds

Roughly one-half of the total Canadian production of canola seed is exported. Exports of canola seed averaged 1.8 million tonnes over the last three crop years and are forecasted to reach 3.0 million tonnes in 1993-94. Japan has accounted for around 90% of Canada's total export sales of canola seed. In 1993-94, however, export shipments of canola seed to the E.C., United States and Mexico are forecasted to increase dramatically.

A smaller share of Canada's production of soybean seed is exported. In 1993-94, however, soybean exports are forecasted to jump to 475,000 tonnes from 189,000 tonnes in 1992-93. Over the last five years, around 17% of Canada's total production of soybean seed has been exported. United States is the major export market for soybeans used for processing soy oil and meal. Canada also exports special food-type soybeans, to countries primarily in the Pacific Rim, that use the soybeans to produce soy foods and drinks.

Almost all of Canada's production of flaxseed and mustard seed is exported to primarily Europe and United States. Most of Canada's production of sunflower seed is processed domestically. The surplus production is exported mainly to the United States and Europe.



Canadian Exports - Vegetable Oil and Meal


Canola oil and meal comprise over 90% of Canada's total exports of vegetable oil and meal. Most of the soy oil and meal processed in Canada is consumed domestically.


United States is the primary export market for Canadian canola oil. In 1992, 272,000 tonnes of canola oil was exported to United States (84% of the total canola oil exports). The U.S. market for canola oil is forecasted to continue growing in 1993 and 1994. Other exports markets for canola oil are primarily CIDA food aid countries in Asia, South America and Africa.

The United States is also the main export customer for canola meal. In 1992, United States imported around 522,000 tonnes of canola meal (73% of Canada's total canola meal exports). Another increasingly important export market for canola meal is in the Pacific Rim region.

- 1. Fats and Oils in Canada Annual Review 1992
- 2. Oilseeds Sector Profile

For more detailed information on Canadian oilseed statistics and industry structure there are two other publications available from the International Markets Bureau - Grains and Oilseeds Division, Agriculture and Agri-Food Canada.





(1200,7) interesting

Canadian Exports - Vegenable Cal and Mes

Onlied States is the primary expost market for Canadian canola oil. In 1992, 272,000 tonact of canola oil was exported to United States (\$4% of the total canola oil exports). The U.S. market for canola oil is forecasted to continue growing in 1993 and 1994. Other exports markets for canola oil are primarily CIDA food aid countries in Asta, Semianteneries and restors Africa.

The United States teeder (Breaking expense of the another for carols are plan 1992, Usited Nores and the set of the set o

For months state of Constants of the state o

Fats and Oilts and Guadda Anapotel Extraction 1982 on here benerall by methodown distance 2 to its method.
 Ollescole Sentembrethic uses resentance to mitration of abread its methodown distance in an equilibrium of the sentembre in a sentembre in a sentembre in a sentembre in the sentembre in a sentembre in a

SECTION A

GENERAL OVERVIEW

ASIA PACIFIC

most commonly used oils are peanut oil and com oil for Chipese cooking. Sunflower oil is a also used. Canola oil was recently inproduced into the Hong Kong market to 1993.

CHARACTERISTICS OF THE MARKE

A. Local Production


There is no local production of all or oilseed in Hong Kong. Hong Kong companies importoil or oilseed in bulk and package it locally.

Hong Kong government has a reco-intervention policy on the industry. It has no price a supports, production incentives, substances and no such environmental controls over the packaging or the refining of the cill in Hong Kong.



Protein Maale

Canola of flax meal is not too well know



HONG KONG OILSEED INDUSTRY

GENERAL OVERVIEW

Hong Kong is a market of 6 million people and there is demand for food and oilseed. The most commonly used oils are peanut oil and corn oil for Chinese cooking. Sunflower oil is also used. Canola oil was recently introduced into the Hong Kong market in 1993.

CHARACTERISTICS OF THE MARKET

A. Local Production

There is no local production of oil or oilseed in Hong Kong. Hong Kong companies import oil or oilseed in bulk and package it locally.

Hong Kong government has a non-intervention policy on the industry. It has no price supports, production incentives, subsidies and no strict environmental controls over the packaging or the refining of the oil in Hong Kong.

Hong Kong government will continue the non-intervention policy. However, more concerns will be placed on the environmental control aspect of the production process. In addition, quality of the oil or oilseed used in Hong Kong will be of more and more concern in the future.

B. Domestic Market

Vegetable Oils & Fats

Hong Kong consumers generally prefer peanut oil and corn oil because these two are so commonly used. In addition, they are not too expensive in Hong Kong. A quality-conscious customer can easily obtain good product from retailers and a price-conscious customer can easily buy oil from a mainland Chinese supplier.

Hong Kong customers are becoming more health conscious. The trend will be: they will tend to consume low-calorie, low-fat and low-cholesterol food. Any product which can help achieve the above objectives will be welcome.

Protein Meals

Canola or flax meal is not too well known.

MARKET OPPORTUNITIES FOR CANADIAN PRODUCT

In the short term, due to the adjustment of the Canadian dollar, products like soybean and corn oil have potential. In the long run, canola oil will have a potential once they gain more awareness in the local market regarding their difference.

Canadian product has enjoyed the reputation of being clean and high quality. However, they are perceived to be expensive as well. Products from the U.S. and Australia are perceived to be the closest competitors. All the products from these countries are perceived to be high quality and high price (when compared with the supplies from China and some parts of Asia).

Organization of trips for some food buyers, which may well include some oil/oilseed buyers, can enhance (indirectly) the appreciation of the quality and variety of the oilseed products that Canada can offer.

ACCESS

Hong Kong is practising free trade and there are no tariff, custom or duties on oilseed products. And there has been no recent change of this policy and probably the free trade policy will continue in the future.

Hong Kong importers can import directly. The importers are private companies and import in bulk. If government requires supply of oil, it will request the private companies to supply its needs. There will not normally be an international tender unless the government buys an extremely large quantity and this has never happened before.

Guidelines on the import policy of Hong Kong are as follows: (there have been no recent changes and changes in the near future are not expected)

General Guidelines: There are no import tariffs/duties, except for alcoholic beverages, nor are there government health regulations governing the importation of foodstuffs into Hong Kong. However, for fresh or frozen meat and poultry/poultry parts, a health certificate issued by the appropriate authority of the exporting country is required to accompany shipments. This also applies to live marine products if shipments are by air. Canada's phytosanitary and other quality standards satisfy Hong Kong authorities.

Labelling Regulations: The following is to be clearly printed on the labels: (i) name of the product; (ii) name and address of manufacturer/packer; (iii) ingredients; (iv) count, weight and volume; (v) date of expiry. If products require special storage, it must be indicated on the label. Either English or Chinese or both could be used. In general, Canadian labelling meets local rules.

Methods of Payment: Payment is usually made by confirmed irrevocable letter of credit, although other terms such as sight draft and documents against presentation are

also commonly used. Documents covering a shipment should include a bill of lading, or an airway bill. In the case of airfreight shipment, a commercial invoice and an insurance certificate should be sent to the importer as soon as shipment is effected.

TRANSPORTATION

Hong Kong itself is a deep water port and has the largest container terminal in the world. There is sufficient facility for loading and unloading for bulk seed and bulk oil shipments and storage.

Internal distribution network from port of entry to plant is mostly by truck transportation. Hong Kong is a small city and there are no major constraints on transportation or distribution. Occassional traffic jams on roads may affect in-town transportation in a minor way. However, careful logistical planning by local distributors can solve the problem.

INDUSTRY STRUCTURE

OILSEED CRUSHING & REFINING

Vitasoy International Holdings Ltd. 1 Kin Wong Street Tuen Muen New Territories Hong Kong Tel: (852)-466-0333 Fax: (852)-456-3441 Contact: Mr. Frank Lo, Director

HONG KONG TOP PRODUCTS OIL & FOODSTUFFS CO. LTD.
Room 1103, Lap Fai Bldg.
6-8 Pottinger Street
Hong Kong
Fax: 522-4612
Contact: Mr. P.M. Hong, Managing Director

LAM SOON MARKETING SERVICES LTD 1/F., Lee Hang Industrial Building 10 Cheung Yue Street Cheung Sha Wan Kowloon Hong Kong Tel: 785-6060 Fax: 785-6908 Marketing Manager: Mr. Lam King Wah

HOP HING OIL FACTORY LTD. G/F., Lower Block Hop Hing Industrial Building 704 Castle Peak Road Kowloon, Hong Kong Tel: 741-6041/741-2743 Fax: 785-4237 Contact: Mr. Chan Sai On, Marketing Manager

The above are all private companies and enjoy a good reputation in Hong Kong.

Oil or oilseeds are normally imported by the importers (contacts furnished earlier) in bulk, and the importers re-distribute to different outlets (e.g. supermarkets and retail stores) after packaging or refining, before the products reach the end users. Therefore, the structure is normally: Overseas Manufacturer - Hong Kong importer (which normally can also act as the wholesaler and distributor) - retailers - end users.

List of Other Industry Contacts

Agriculture and Fisheries Department 13/F., Canton Road Government Offices 393 Canton Road, Kowloon, Hong Kong Tel: (852)-733-2178 Fax: (852)-311-3731

7

OTHER OILSEED PRODUCTS

Names and addresses of margarine/ghee, vegetable shortening, soyfood products and other domestics companies involved in further processing of oilseeds products, including industrial products.

Dah Chong Hong Ltd. 12/F., Hang Seng Building 77 Des Voeux Road Central Hong Kong Tel: (852)-846-8111 Fax: (852)-845-0222 Contact: Mr. H.F. Chu, Director

Vitasoy International Holdings Ltd. 1 Kin Wong Street Tuen Muen New Territories Hong Kong Tel: (852)-466-0333 Fax: (852)-456-3441 Contact: Mr. Frank Lo, Director

> Law Man Tung Trading Co. Ltd. 9 Bonham Strand West Ground Floor Central Hong Kong Tel: (852)-542-3011 Fax: (852)-541-0214 Contact: Ms. Winnie Law, General Manager

SUN SING IMPORT EXPORT CO. 22/F., Flat "D", Wing Cheong Commercial Bldg. 19-25 Jervois Street Hong Kong Fax: (852)-541-4149

CHARMFIELD LTD. Room 601, Lee Kar Bldg. 4 Carnarvon Road Tsimshatsui, Kowloon Hong Kong Fax: (852)-721-5529 Contact: Ms. Teresa Lai POROCKS CO. LTD. Room 601, Wing On Plaza Mody Road Tsimshatsui East, Kowloon Hong Kong Fax: (852)-724-1342

SINO-AMERICAN TRADE ADVANCEMENT CO. Suite 1506, Eastern Centre 1065 King's Road Quarry Bay Hong Kong Fax: 565-0425 Contact: Mr. Albert Ng

HONG KONG TOP PRODUCTS OIL & FOODSTUFFS CO. LTD.
Room 1103, Lap Fai Bldg.
6-8 Pottinger Street
Hong Kong
Fax: 522-4612
Contact: Mr. P.M. Hong, Managing Director

LAM SOON MARKETING SERVICES LTD

1/F., Lee Hang Industrial Building
10 Cheung Yue Street
Cheung Sha Wan
Kowloon
Hong Kong
Tel: 785-6060
Fax: 785-6908
Marketing Manager: Mr. Lam King Wah

HOP HING OIL FACTORY LTD. G/F., Lower Block Hop Hing Industrial Building 704 Castle Peak Road Kowloon, Hong Kong Tel: 741-6041/741-2743 Fax: 785-4237 Contact: Mr. Chan Sai On, Marketing Manager Oil or oilseeds are normally imported by the importers (contacts furnished earlier) in bulk, and the importers re-distribute to different outlets (e.g. supermarkets and retail stores) after packaging or refining, before the products reach the end users. Therefore, the structure is normally: Overseas Manufacturer - Hong Kong Importer (which normally can also act as the wholesaler and distributor) - Retailers - End Users.

FINANCING

Methods of Payment: Payment is usually made by confirmed irrevocable letter of credit, although other terms such as sight draft and documents against presentation are also commonly used. Documents covering a shipment should include a bill of lading, or an airway bill. In the case of airfreight shipment, a commercial invoice and an insurance certificate should be sent to the importer as soon as shipment is effected.

Use of aid and subsidy programs by competitors for oilseed exports into country (US PL-480, EC export aid, US EEP program).

Canadian or International banking institutions represented in the country.

Royal Bank of Canada Canadian Imperial Bank of Commerce Bank of Montreal Bank of Nova Scotia

For Further Information Contact:

Office of the Commission for Canada GPO Box 11142 Hong Kong Tel: (011-852) 810-4321 Fax: (011-852) 810-6736 Out or onserves are normally imported by the importent (contacts furnished cartier) in half and the importers re-distribute to different outlets (e.g. experimented) and read store) which packaging or refining, balore the products reach the end users. Therefore, the suboffly normally: Overseas Menufactures - Hong Kong Importer (which original) that use are as in wholesaler and distributor) - Retailties - End Users.

FINANCING

Methods of Payment: Payment is unually made by confirmed inevenible fetter of crainalthough other terms such as sight dust and documents against presentation are bise commonly used. Hocuments covering a shipment should include a bill of failing of a arvay bill. In the case of airfieldin shipment a contracted include a bill of failing of a confiftence should be sent to the importer as courses a shipment is effected.

Use of aid and subsidy programs by competitors for obseed exports into country (US PL-430) EC export aid, US EEP reograms

Cauadian or International banking instructions protocorrected in the comment

Royal Bank of Canada Canadian Imperial Bank of Com Bank of Montreal Bank of Nova Scena

for Further Information Connect

Office of the Commission for GPO for 11142 Hong Kong Tele (011-852) 810-4321 -Fax: (01)-852) 910-4321

INDONESIA OILSEED INDUSTRY

GENERAL OVERVIEW

Indonesia's economy is growing consistently at around 6-7 percent per annum and has a population of nearly 200 million. Indonesia's population is growing 1.9 percent per annum faster than the growth of its domestic production of vegetable oils and protein meals for human and animal consumption. Indonesia is a very important market for increased oilseed product imports now and in the future.

CHARACTERISTICS OF THE MARKET

A. Local Production

Indonesia's oilseed products are mainly palm oil, palm kernel, coconut, soybean and corn. Palm oil/palm kernel corporations are primarily owned by the government estate companies and large private enterprises. Coconut, soybean and corn farms are owned by small agricultural farmers. Occasionally, the price of palm oil is intervened by the government depending on the local supply situation. Essentially, the objective of the government policy is to encourage the local oil crushing industries but at the same time attempt to keep the local price of the end products stable and competitive. There is no production incentive, but there is an annual contest among small farmers to win the President Trophy or Cup. The winner, the highest productive group of farmers, is invited to the Palace to meet with the President.

In an effort to help the small farmers, the government has also provided subsidized fertilizer. The value of subsidy content, however, has declined substantially as farmer income has improved steadily over the past 15 years.

Due to significant growth of the country's economy, particularly during the past 15 years, the government has eliminated much of the subsidy production incentives and protection. This has been implemented by the series of government policies for deregulation, debureaucratization and liberation in various fields of industrial sectors, beginning from 1986 until July this year.

B. Domestic Market

Vegetable Oils & Fats

Indonesia's per capita fat consumption in 1991 was 58.75 grams per day of which 92.73 percent was derived from vegetable food and only 7.27 percent from animal origin (compared with 1990's 59.06 grams per day). Indonesia's per capita fat consumption in 1991 decreased by 0.5 percent but is forecasted to increase by 5 and 6% in 1992 and 1993.

Vegetable oil (palm oil, copra oil, and palm kernel oil, etc.) contributed 25.71 grams of the Indonesia's per capita fat consumption in 1991. This represented 43.76 percent of the total Indonesia's per capita consumption. Other major sources of Indonesia's fat consumption are pulses, and nuts/oilseeds (coconuts, soybeans, groundnut, maize etc.) contributing 37.22 percent of the total fat consumption in 1991. Other products such as cereals, starchy food, fruits, vegetables, meat, eggs, milk and fish altogether contribute only 18.2 percent of the total Indonesia's per capita fat consumption. Margarine and butter contribution is insignificant. These products are mainly consumed in the urban areas by a small group of middle and high income earners. However, margarine and butter consumption in the urban areas has been growing rapidly due to increased income. Indonesian consumers prefer oils in clear liquid form. Oil and fat issues are not a major concern among most Indonesians.

As the country's economy is improving steadily, the country's per capita consumption of fats and oil will likely continue to increase but it is believed that the current preferences and attitude toward vegetable oils will not change in the near future. Indonesia has a relatively low income per capita (US \$600). Most vegetable oil purchases are based on price and not on health and quality issues.

Indonesia has only one soybean crushing plant, namely P.T. Sarpindo Soybean Industry, producing soybean oil amounting to approximately 50 thousand MT per annum. The local soybean oil production is not sufficient to meet the requirement of domestic consumption, thus imports are occasionally made amounting to approximately 100 MT per annum. Soybean oil is used only for human consumption.

Other Oilseed Products for Direct Human Consumption

Total Indonesian oilseed production (palm oil/CPO, palm kernel/PKO, soybean, groundnut, copra and maize) in 1992 was 15.547 million MT, an increase of nearly 11 percent from 14.009 million tons in 1991. Part of this production is used as direct food consumption (tahu, tempe and soybean milk). The greatest part is used by crushing industries to make vegetable oil and protein meal.

Although the local oilseed production is increasing, imports are still growing, particularly soybean imports for direct human consumption. This is due to increasing local consumption of tahu and tempe, the typical Indonesian food used to supplement rice.

Protein Meals

According to the government regulations, the size of livestock industry is as follows:

TYPE OF FARM

MAXIMUM NUMBER OF LIVESTOCK

Layers Broilers Ducks Goat Swine Beef Cattle Dairy Cattle 10,000 hens 15,000 head prod/cycle 15,000 head mix 300 head mix 125 head mix 100 head mix 20 head mix

Protein meal consumption for each sector is insignificant. According to the Director General of Animal Husbandry, the total quantity of ingredient used as source of protein for 1991 was only approximately 886 thousand MT of unhusked rice, 390 thousand MT of maize, 40 thousand MT of sweet potatoes, 316 thousand MT of cassava, five thousand MT of green peas and 36 thousand MT of cow's milk. No breakdown of figures for each sector.

Protein utilized in the domestic market are mainly cereals (76.5%), starchy food (21.3%) and cow's milk (0.2%).

Canola meal was first introduced to Indonesia in 1978. Compared with soymeal, canola is relatively new. Consumers are receptive to canola meal and at least three local feedmills are presently using canola meal regularly. However, soymeal has been recognized in Indonesia as a residue of soybean for many years and is still generally preferred over canola meal in Indonesia.

Indonesia's livestock industry is growing steadily, particularly poultry and dairy cattle industries. The population of broilers, layers, dairy cattle and pigs have increased substantially by 20%, 7%, 6.21% and 5.91%, respectively. Livestock in Indonesia is almost entirely kept under traditional agricultural smallholders. Many of these farms are operated at a subsistance level. As farming is the main activity, the smallholder's life is solely dependent, directly or indirectly upon the piece of the land they possess and fertility of the soil.

Livestock sector development in Indonesia is an integral part of the framework of the Five Year Development Plan for agriculture. Meat consumption of all kinds is growing constantly. The Canadian Embassy believes the livestock industry is growing and protein meal consumption is increasing in line with the growth of the livestock industry.

Industrial Usage of Vegetable Oils and Oilseed Products

Linseed oil is not well recognized in Indonesia. Imports of linseed oil to Indonesia are small (i.e. 400 kg/US \$ 171 in 1992). Rapeseed oil is imported to Indonesia but the volume is very small and is used only in the steel mills as lubricant.

Other major vegetable oils such palm oil (CPO), palm kernel oil(PKO), corn oil and copra are mainly for industrial usage to make cooking oil, margarine, soap, glycerine, bakery fats, tooth pastes, soapstocks, creams, spreads, shampoo and conditioners, hair creams, lotions, deodorants, face care products, etc.

C. Country Imports - Oilseeds, Vegetable Oils & Protein Meals

With the exception of soybean and soybean meal, imports of other oilseeds, vegetable oils and protein meals remain unrestricted. Imports of soybean are solely handled by BULOG, the National Logistic Agency, which is responsible for importation of essential food products, including rice, wheat, sugar and soybean. Imports of other oilseeds, including vegetable oils and protein meals are normally handled by licensed private importers or state owned trading firms.

BULOG buys soybean from overseas suppliers without going to international tenders. They normally contact listed suppliers and negotiate with them directly.

Government regulations controlling soybean meal imports were partially eliminated on June 10, 1993. However, imports of soybeans are still controlled by the Government(BULOG). In an effort to protect the local production of soybean meals, the quantity of imported soybean meals and the locally produced soybean meal is limited to a ratio of 6 to 4. In other words, 40% of the domestic soybean meal requirement should be sourced from local production while the remaining quantity is allowed to be imported.

The Canadian Embassy does not foresee any significant changes to the import policy in the near future. In the long term, imports of soybean and soybean meal will likely be entirely unrestricted as a result of international pressures on Indonesia for international free trade.

Of the total Indonesian oilseed imports, imports from Canada are mainly canola meal. For the past ten years, Canada was the largest canola meal supplier to Indonesia, followed by India and China. This market position changed in 1991. The Canadian canola meal exports to Indonesia have dropped from 30,461 tons (37%) in 1990 to 20,047 tons (23%) in 1992. Indian exports of similar products to Indonesia increased from 21,418 tons (26%) in 1990 to 61,147 tons (70%) in 1992.

The main reason for this change in market position is primarily price. Indian and Chinese rapeseed meal is much cheaper than Canadian canola meal.

List of Major Importers

- 1. P.T. CHAROEN POKPHAND INDONESIA, Jl. Ancol VIII No 1, Ancol Barat, Jakarta, Fax:(62-21) 690-7324, Attn: Mr.T.Hadi Gunawan, Procurement General Manager
- 2. P.T. SELAT INTAN, Jl.Bandengan Selatan I/D, Jakarta, Fax:(62-21) 639-8278, Attn: Mr. Jaya Sakti, Director
- 3. P.T. KARTIKA KRESNO SAKTI, Jl.Sadar I No. 1 5, Jakarta, Fax:(62-21) 380-7198, Attn: Mr. Jacob Widjaya, Sales Manager.
- 4. BULOG (NATIONAL LOGISTIC AGENCY), Jl. Gatot Subroto 49, Jakarta, Fax:(62-21) 830-2536, Attn: Mr. Sumardi Usman, Chief Foreign Procurement Bureau.

During the 1980's, companies which imported from Canada were P.T.Charoen Pokphand Indonesia for canola meal and Bulog for soybean.

Canadian competitors are not doing any significant promotional activities that may jeopardize Canada's market position in Indonesia. On the contrary, Canada has undertaken a number of promotional activities that have introduced Canadian canola meal in Indonesia. These include trade missions and seminars in Indonesia. Potential customers and Indonesian government related agencies have been contacted through these missions and technical seminars. A number of participants from various related companies have also been invited to participate in various courses organized by Canadian International Grain Institute (CIGI).

Indonesia's imports of soybean will likely continue to increase due to increasing demand of soybean for human consumption. Imports of other oilseed products for animal feed will also increase as local oilseed production will not likely meet the requirements of local feedmills which are growing steadily in line with the domestic livestock industry.

Country Exports

There are no support systems aimed at encouraging exports of oilseed products. Indonesia's local production is not sufficient and exports are occasionally discouraged. This is done because of the short supply of crude oil for the local edible oil industries.

In general, Indonesia's oilseed exports will decline gradually. In order to meet occasional short supply of raw material for the local cooking oil industries, crude palm oil is imported occasionally.

MARKET OPPORTUNITIES FOR CANADIAN PRODUCT

Canada is presently still one of the major suppliers of canola meal to Indonesia and this will unlikely change over the next five years. Keen competitors in this market are India and China.

For more than 10 years, Canadian soybeans have not been imported to Indonesia due to the high price in comparison to soybeans from China, Vietnam and Thailand. This situation might change in the near future as a few of Indonesia's soybean processors are currently beginning to require high quality soybean. P.T. Nestle Indonesia, one of the Indonesia's major soybean milk processors, has recently approached Canada for high quality soybean. It is believed that Canada can supply high quality soybeans at a competitive price.

As far as quality is concerned, the Canadian oilseed products (canola meal and soybean) are preferred in Indonesia. However, Canada is not very price competitive. As a result, Canadian products are not sold much, particularly because of the presence of lower-priced products from the Asian neighboring countries, such as China, Vietnam and Thailand. These countries also have a freight advantage over Canada.

Many efforts related to the promotion of Canadian oilseed products in the Indonesian market have already been carried out in the past 15 years. These include visits of potential Canadian exporters, the Canola Council of Canada and Agriculture and Agri-Food Canada to all relevant Indonesian government agencies, local feedmills and local poultry farms. A seminar on canola meal was also undertaken in Jakarta in March 1991. This seminar was attended by all relevant Indonesian parties. Apart from these actions, some 20 senior officers from local feedmills and BULOG have been to Canada to participate in CIGI courses over the past 12 years. Last but not least, annual report writing and publication of the oilseed products marketing in Indonesia have been undertaken for the past 15 years.

In order to maintain and strengthen the Canadian marketing position in Indonesia, continuation of these efforts are strongly recommended. The Canadian Embassy will continue to contact the local potential customers and will report to Agriculture and Agri-Food Canada, Canola Council of Canada, Ontario Soybean Growers' Marketing Board and other relevant Canadian agencies should there be any new developments in this market that might have a significant impact on Canadian exports of oilseed products in general and canola meal and soybean in particular to Indonesia.

ACCESS

inclusion and that wery p	Oilseeds	Crude Oil	Oilseed Meal	Refined Oil
Rape/Canola	10	20 + 10	10 + 10	20 + 10
Soya	10	20 + 10	10 + 10	20 + 10
Sunflower	10	20 + 10	5 + 10	20 + 10
Flaxseed	10	10 + 10	10 + 10	10 + 10
Sesame	10	20 + 10	10 + 10	10 + 10
Groundnut	10	10 + 10	5 + 10	10 + 10
Cottonseed	10	20 + 10	10 + 10	10 + 10
Palm Oil	10	10 + 10	10 + 10	10 + 10
Coconut	10	10 + 10	10 + 10	10 + 10
Olive	10	20 + 10	10 + 10	20 + 10
Other	10	20 + 10	10 + 10	20 + 10

A) TARIFFS / CUSTOMS & DUTIES

Deregulation and debureaucratization has resulted in elimination of non tariff barriers, particularly licensing requirements. With the exception of soybean, imports of oilseed and oilseed products to Indonesia are no longer restricted. Although imports of soybean meal are no longer fully controlled by BULOG, the quantity of soybean meal imports should not exceed 60% of the total domestic requirement. This new policy is intended to protect local production. At the same time the local market price will also be controlled by BULOG.

There are no differential exchange rates but preferential treatment has been undertaken beginning this year resulting in a reduction of tariff among ASEAN countries. Import tariffs are being reduced in stages until they reach 0 - 5 percent in 2003 as agreed in the AFTA (ASEAN Free Trade Agreement). This preferential treatment will likely influence oilseed product imports from Thailand which is a member of ASEAN and a competitor with Canada.

TRANSPORTATION

Imports of oilseed products (maize, soybean, soybean meal, groundnut meal and canola meal etc.) are handled through major ports of entry which include Tanjung Priok in Jakarta, Semarang in Central Java, Tanjung Perak in Surabaya/East Java, Belawan in North Sumatra

and Ujung Pandang in South Sulawesi. Canola meal imports are directly removed from vessels to feedmill storage facilities located along the coast near the feedmills, such as Charoen Pokphand in Jakarta and Comfeed in Surabaya. Soybean imports are removed directly from vessels or ports of entry to BULOG flat godown/oilseed storage, mainly located in Jakarta and Surabaya.

The method of transportation from port of entry to plant is mainly using transportation of trucks and trains. There are no potential transportation/distribution constraints affecting the Canadian capacity to serve this market.

INDUSTRY STRUCTURE

OILSEED CRUSHING & REFINING

Indonesia has at least 200 companies involved in oilseed crushing with a total production amounting to 1.8 million tons in 1992, up from 1.6 million tons in 1991 (an increase of 13%). The production of Indonesia's oilseed crushing industries are mainly cooking oil based on palm oil (71%), cooking oil based on coconut (27%) and cooking oil based on soybean (3%).

Large crushing industries are mainly operated by the state owned enterprises and large private corporations. Indonesia has been involved in the oilseed crushing industry for a long period of time, even predating the Second World War. Currently, it has one of the most advanced technologies in the world.

OTHER OILSEED PRODUCTS

Indonesia's produces only a small volume of margarine and vegetable shortening, i.e. less than 50 thousand tons per annum. More than 80 percent is produced by:

P.T.UNILEVER INDONESIA MENARA DUTA, 5th and 6th Floor Jl.H.R.Rasuna Said Kav.B-9 Kuningan, Jakarta Fax:(62-21) 516-341 Attn: Mr.A. Burgmans, President.

P.T. Unilever is a Dutch owned company and has been active in Indonesia since 1933. Unilever shares nearly 90 percent of the local market for margarine and vegetable shortening. Unilever's technical expertise is very advanced and it is believed to be one of the best in the world due to its long experience in this sector of industry. This company also produces refined oils and refined glycerine, cooking oils and fats and other products based on palm oil and coconut. Oilseed products are mainly imported by large importers/ corporations, both government owned trading companies and private corporations. These companies are also acting as agents and stocking distributors, particularly in those markets near the rural areas, as they also have branches or distributors in small cities. Brokers and commissioned agents in this particular sector are not very popular.

List of Other Industry Contacts

Association of Food and Beverage Traders, Jl.Pahlawan Revolusi 17-A, Jakarta.

- Association of All Indonesian National Importers, Jl. Kesejahteraan 98, Jakarta, Tel:(62-21) 360-643.
- BULOG (National Logistic Agency), Jl.Gatot Subroto 49, Jakarta, Fax:(62-21) 830-2536, Attn: Dr.Ir. Beddu Amang, Vice Chairman.
- Association of Indonesian Tahu Tempe Producers, Jl.Tebet Timur Dalam II/12, Jakarta, Tel:(62-21) 829-5628.

COMPOUND FEED INDUSTRY

Indonesia has two kinds of animal feed manufacturers: 1) feed operation producing for local market, 2) feedmill producing for exports. In general, pelletizing firms sell their production to the export market. Presently, there are about 200 companies registered in the Department of Industry involved in the manufacture of animal feed with a total production close to 7 million MT per annum in 1992. Of the 200 companies, one third is engaged exclusively in the pelletizing operation, producing some 3 million tons per year. Two thirds or about 130 companies are involved in complete processed feed(compound and concentrate) with a total production amounting to approximately four million tons per annum.

More than 90 percent of the complete feeds are for poultry, while the remaining products which are classified as other feeds are used in local dairy farms and piggeries.

Some major end users, such as major feedmills (Charoen Pokphand and Cargill) are directly importing for their own requirement. Others may use feed importers, general importers or agents. Brokers and stocking distributors are not very active in this particular sector.

Major feedmills producing complete feed are:

(1) P.T.CHAROEN POKPHAND INDONESIA, Jl.Ancol VIII/No. 2, Ancol Barat, Jakarta, Fax:(62-21) 690-7324, Attn: Mr. Peter Pravat Paricharttanakul, Senior Vice President

(2) P.T.COMFEED OMETRACO, Jl.Raya Buduran

Km 3,5, Buduran, Sidoarjo, East Java, Fax:(62-31) 41795, Attn: Mr. Ferry Santosa, Pres.

- (3) P.T. BUANA SUPERIOR FEEDMILL, Jl.Raya Narogong Km 14, Bekasi, West Java, Fax:(62-21) 380-9287, Attn: Mr. M.Fardan Noor, GM
- (4) P.T. GOLD COIN INDONESIA, Jl. Raya Bekasi Km 28, Desa Medan Satria, Bekasi, West Java, Fax:(62-99) 72085, Attn: Mr. Tang Pak Nang, Director
- (5) P.T. CARGILL INDONESIA, PANIN CENTER, 5th Floor, Jl. Jendral Sudirman, Senayan Jakarta, Fax:(62-21) 710-434, Attn: Mr. Gary Applegate, President
- (6) P.T. METRO INTI SEJAHTERA, Jl. Raya Bekasi Km 28, Bekasi, West Java, Fax:(62-21) 880-2895, Attn: Mr. Rudy I. Hutagalung, Director
- (7).P.T. BAMA INTI FEEDMILL, Jl. Raya Gedangan, Sidoarjo, East Java, Fax:(03-19) 21676,
- (8) P.T. SINTA PRIMA FEEDMILL, Jl.Sulaiman 25, Slipi, Jakarta, Fax:(62-21) 548-139, Attn: Dra. Liliyanti Soewanto, President.

The combined production capacity of these feedmills is approximately 3 to 5 million tons per annum or about 70 - 80 percent of the country's total production capacity (compound and concentrate).

These companies are all owned by the private sector and include both local and foreign investors in joint venture with local partners, such as Charoen Pokphand and Cargill Indonesia.

Standard distribution channels of product from point of entry to final buyer is handled through stocking distributors. However, large buyers, such large poultry farms are directly buying from feed mills as they normally have storage facilities.

List of other industry contacts are:

Association of Indonesian Cattle Breeding Producers & Exporters, Wisma Bank Tiara, Jl. M.T.Haryono Kav .16, Jakarta, Fax:(62-21) 831-0330, Attn: Mr.F.T. Santosa, Chairman.

FINANCING

Indonesia's importation and exportation of goods are normally undertaken by using Letter of Credit(L/C). Apart from L/C term? business transactions can also be settled through other terms such as advance payment, collection draft under condition on document against payment(D/P) and document against acceptance(D/A), open trade account, consignment and other methods of payment based on the agreement between buyers and sellers such as barter

or counter trade agreements/purchase. The latter one has been undertaken between Indonesia and Iran.

Recently, the U.S. government has offered financing for soybean exports to Indonesia (BULOG) using their Commodity Credit Corporation's(CCC) Export Credit Guarantee Program(GSM- 102). The terms were offered at commercial lending rates of 5.6 %(LIBOR basis) for 98 % of the FOB price. This will be payable in three to six installments over a three year period.

Subsidy programs are not implemented for oilseed exports into Indonesia but the Export Enhancement Program (EEP) for cattle exports and US PL-480 for grain exports have been used in the past by United States.

Canadian banking institutions are no longer active in Indonesia. The three major Canadian banks (Bank of Montreal, Toronto Dominion Bank and Bank of Nova Scotia) discontinued their operations in Jakarta in the 1980's. Banks from other countries have been growing very rapidly in Indonesia. These banks are City Bank, Chase Manhattan Bank and American Express of USA, ABN Bank from Holland, Deutsche Bank of Germany, Banque Nationale de Paris and Credit Commerciale de France of France, Mitsubitshi Bank, Fuji Bank and Bank of Tokyo of Japan etc. IBRD is also represented in Indonesia.

OTHER COMMENTS AND TIPS FOR CANADIAN OILSEED EXPORTERS.

Indonesia is a very price oriented country and attractive financing is also an important factor in penetrating this market.

It is suggested that Canadian exporters of oilseed products to Indonesia be more aggressive in promotion by visiting this market regularly. In addition, Canadian prices need to be competitive and if possible Canada should be able to offer equal financing facilities as offered by keen competitors to Canada.

For Further Information Contact:

Canadian Embassy P.O. Box 1052 Jakarta 10010 Indonesia Tel: (011-62-21) 525-0709 Fax: (011-62-21) 571-2251 or counter trade agreements and the latter one has been undertaken beingen Indonesia and Iran. Asik finds and any grogories are a Red H. J. Red HEL, J. Raya Service and the rest of the rest and the

Recently, the U.S. government has offered financing for soybean exposes to indenesis (BULOG) Temp their Connecting Create Options and (GC) Hander Mindis Cases and a con-Program(C3M-102). The terms were based as forgendenic leading reter of 56 % (LHO) is new basis) for 98 % of the POE price. This will be payable in three to six installments over a three year period create introd. R. and 1 at: METVED MINO, A ISHOOM LIDAAD T. 9 (b) hasheer a superiod create and the METVED MINO, A ISHOOM LIDAAD T. 9 (b)

Subsidy programs are not implemented for oilseed exports into indonesia but the Experimental (SEP) for high (F.4.60) for another (SEP) for high (SE

Canadian banking institutions in banking banking is bornering. Institute mean Gaussian, T. 1, 00 banks (Bank of Monereal, Tonasto Dominion Bank and Bank of Nova Social discorrupyed, T. 1, 00 their operations in Jakarts in the 1920's, Banks from other countries have been growing very rapidly in Bidesheke. These binderane Considers, Gauss Maniereak Amarican Amarikan (20) Express of USA, ABM Bank from Holland, Deutsche Basis effectment, Bank real, Amarikan (20) Paris and Credit Commerciale de France of France, Minubitan Bank, Fuji Bank and Bank of Tolyo'81 Jajide webrikan bind the size approximated in Indone mass is principal (20) these basis of USA ABM Bank from Holland, Deutsche Basis effectments Bank, Fuji Bank and Bank of Order Condit Commerciale de France of France, Minubitan Bank, Fuji Bank and Bank of tolyo'81 Jajide webrikan binder and manted in Indone mass is principal (20) and the formation of these basis contractions to the size approximated in Indone mass is in morage (8 - 16, 100).

Indonesia is through price origination and an an an an an an an is also an iso internation from the second in persons in persons in persons in persons in persons in persons in the second second in the second seco

It is suggested that Canadian experience of chicord products to Indonesia be more appressive in promotion by whiting this reflect regularity in editions. Exaction, promitient is inflational brackane competitive and these white the main should be also as a competitive production for the following brackane by keen competitors to Canada.

the of other industry contacts are

Association of Indonesian Catlle Breeding Pro M T. Haryone Kay . 16, Astarta, Fact(62-31) 831-0330, Ann: Mr.F.T. Samuer,

FINANCING

Industrials imponision and experiment of Oredit(1/C) Apart from L/C tend basis with such as advance payment, collection payment(D/P) and occurrent spained sea other methods of payment based on the s for Further Information Company

PHILIPPINES OILSEED INDUSTRY

GENERAL OVERVIEW

The Philippine oilseed industry has remained stagnant for the past few years. There is no significant growth in terms of local production and neither has there been any significant policies affecting the said industry.

CHARACTERISTICS OF THE MARKET

A. Local Production

Current world market prices for copra are at their lowest. The Government of the Philippines (GOP) is currently supporting coconut farmers in terms of agricultural loans and introduction to other forms of livelihood. However, incentives are given to farmers to plant new coconut trees of which 90 pct. are currently 30 yrs old and have already reached full maturity.

Consumers of oilseed meals are becoming more open minded in terms of substitution in their livestock feed formulations.

B. Domestic Market

Vegetable Oils & Fats

Coconut oil is the most commonly available vegetable oil. Consumers are still very price oriented and in general, do not differentiate due to qualities associated with health. Higher income and more educated consumers prefer corn oil or soya oil, but still mostly consume coconut oil for their day to day use.

Industrial users are still price oriented. Most food manufacturers mix the oils they are using with cheaply priced coconut and other oils.

Other Oilseed Products for Direct Human Consumption

The increase of Japanese restaurants and the popularity of Japanese food has brought about an increase in the consumption of products such as tofu, miso and soy sauce.

Flaxseed is commonly used among bakers. There would probably be a niche market for other seeds but most are not currently available in the market.

There has been an increasing demand for white hilum soybeans which is mostly used in soya milk and tofu production. There is now greater acceptance for soya milk products and likewise an increase in Japanese restaurant chains and fast foods. Nestle and Wyeth Suaco are

the most dominant manufacturers of soya milk and their market share is steadily increasing and eating into the market share of dairy milk.

Protein Meals

The feed mill industry which serves the livestock industry consumes about 200,000 MT of protein meals yearly. The major protein meals used in the Philippines are: soya meal, rapeseed meal, fish meal, meat and bone meal and copra meal. There is no data as far as the breakdown of consumption.

Canola meal is much better known than flax meal. In 1987, Canola Council of Canada conducted a canola meal trial with one of the major swine farms in the Philippines. In 1989, several large feed millers imported canola meal to try it in their feed formulations. Due to the lower protein content of canola meal, local feed millers feel that canola meal prices must be 35% cheaper than soya meal for it to be attractive. Furthermore, most local nutritionists are U.S. trained; therefore, the standard feed formulation they know is based on a corn and soymeal diet.

The livestock industry has grown by as much as 30% in the last 4 years. The consumption of protein meals has likewise increased proportionably. The livestock industry is expecting to grow by as much 60% till the Year 2000 as the disposable income of the people increases.

Industrial Usage of Vegetable Oils and Oilseed Products

Linseed oil is the more popular oil for industrial usage, particularly in the paint industry.

C. Country Imports - Oilseeds, Vegetable Oils & Protein Meals

Importation is handled privately. It is mostly done by industry associations (ie Hog Raiser Association, Feed Miller Association) on a lot tender basis. Importation of protein meal has long been liberalized.

Currently, Canada is not selling any oilseeds to the Philippines as prices can not compete with that of India, China and even that of USA.

There are no companies at the moment that are importing oilseeds from Canada. However, most of the local consumers are aware of the Canadian oilseed industry. The U.S. has been steadily providing support in terms of training and seminars in the usage of soya bean meal.

D. Country Exports

The only major oilseed that Philippine is producing is copra or coconut oil/meal. There is no incentives in terms of exporting said product.

MARKET OPPORTUNITIES FOR CANADIAN PRODUCT

Canada has a chance of selling canola meal into this market if there is enough support in terms of promotional activities (ie. training, information campaign) and better pricing. Local consumers have the notion that canola meal should be at a 35% discount to soya meal prices. Furthermore, Canada should have a program to counter the U.S. PL480 and EEP.

ACCESS

			and the second	
Samonto Bine	Oilseeds	Crude Oil	Oilseed Meal	Refined Oil
Rape/Canola	20	20	10	20
Soya	30	20	10	20
Sunflower	30	50	10 10 10 10 10	50
Flaxseed	20	50	10 210000	50
Sesame	30	20	10	20
Groundnut		50	10	50 000 000 000
Cottonseed	30	50	10	50
Palm Oil	50	50	50	50
Coconut	50	50	50	50
Olive	(cereals made	Elle and ceresoy	e sees to says a	of soya beams for
Other	30	50	10	50

A) TARIFFS / CUSTOMS & DUTIES

TRANSPORTATION

Most major ports in the Philippines are capable of handling 25 to 35,000 tonnes bulk shipment. However, there are no decent handling facilities. Therefore, the unloading is done via clam shell with a discharge rate of 1500 MT per day.

Internal distribution is as follows; for bulk shipment, it is unloaded into barges then transported through the inland river and unloaded in a bagging or warehouse facilities. As for containerized, it is mostly through land transport.

Other than the slow discharge rate, there are no potential problems.

INDUSTRY STRUCTURE

OILSEED CRUSHING & REFINING

Domestic oilseed processing companies

General Milling Corporation (PRIVATE) 5/F Corinthian Plaza Bldg. Paseo de Roxas, Makati Metro Manila Attention. Col. Roman Yap Tel. No. (632) 819-54-51 Fax. No. (632) 819-15-76

It is important to have a local agent in the market to act as a broker agent. Said agent is the one that gets notified of a forthcoming tender or requirement by large association. Other smaller consumers would then buy from these large companies or institutions.

OTHER OILSEED PRODUCTS

Nestle Philippines ground Floor, 335 Sen Gil Puyat Ave. Makati, Metro Manila Attention : Mr. Jose Ceballos/ Purchasing Manager Tel. No. (632) 818-87-06 Fax. No. (632) 818-87-06 local 511

Importer of soya beans for processing to soya milk and ceresoy (cereals made of soya).

Carlomar 7762 Facundo St. Makati, Metro Manila Attention; Mr. Carlos Martin/ President Tel. No. (632) 85-54-20 Processor and supplier of tofu and miso to most local japanese restaurants and fastfood and hotels.

California Food Manufacturing Km 18 East Service Rd. South Superhighway, Paranaque Metro Manila Attention: Mr. Heribert Gruenert/President Tel. No. (632) 822-1011 Fax No. (632) 826-86-76

COMPOUND FEED INDUSTRY

Mr. Ramon Llano Plant Manager SAN MIGUEL CORPORATION 4/F, San Miguel Bldg. 6766 Ayala Avenue Makati, Metro Manila

Mr. Leonardo L. Sarmiento President VITARICH CORPORATION Sarmiento Bldg. II, Pasong Tamo Ext. Makati, Metro Manila

Mr. Henry Go Sr. Vice President UNIVERSAL ROBINA CORPORATION CFC Bldg., E. Rodriguez Ave. Barrio Ugong, Pasig Metro Manila

Atty. Ramon M. Lachica Manager, Makati Office GENERAL MILLING CORPORATION 6/F, Corinthian Plaza Bldg. Paseo de Roxas, Makati Metro Manila

Mr. Joey Concepcion President **REPUBLIC FLOUR MILLS** 8/F, RFM Building Pioneer St., Mandaluyong Metro Manila

Mr. Caw Bun President FAR EAST AGRICULTURAL SUPPLY INC. ACA Compound, Valenzuela Metro Manila

Mr. Manuel T. Sandiko General Manager CHAMPION FEED MILLS 74 M.H. del Pilar St. San Francisco del Monte Quezon City

Mr. Lorenzo Sy Vice-President PHILIPPINE FEEDS MILLING CO., INC. 915 Tetuan Street Sta. Cruz, Manila

Mr. Enrico Obias Vice President for Agribusiness LIBERTY FLOUR MILLS, INC. Liberty Building Pasay Road, Makati Metro Manila

Mrs. Blanquita S. Gonzales President VIRGINIA INC. Roman Santos Building Plaza Lacson, Sta. Cruz Manila

Mr. Chito Vinas General Manager ENZED MEAT TRADE 4Rm. 306 Jacinto Building Escolta, Manila

Mr. Antonio Kian Luy Go ALEXANDER COMMERCIAL, INC. P.O. Box 920 MCPO Makati, Metro Manila Mr. Ramon Liano Piant Manager SAN MEGUEL CORPORATI 4/R. San Miguel Bidg: 6766 Ayais Avenue Maiati, Metto Manila

Mr. Loonardo L. Sarmiento President VITARICH CORPORATION Sarniento Blég, II. Pasong Tamo E Makati, Meno Mania Sarniento Blég, II. Pasong Tamo E Makati, Meno Mania Makati, Meno Mania Sarniento Blég, II. Pasong Tamo E Makati, Meno Mania Sarniento Blég, II. Pasong Tamo E Makati, Meno Mania Sarniento Blég, II. Pasong Tamo E Makati, Meno Mania Sarniento Blég, II. Pasong Tamo E Makati, Meno Mania Sarniento Blég, II. Pasong Tamo E Makati, Meno Mania Sarniento Blég, II. Pasong Tamo E Makati, Meno Mania Makati, Meno Mania Makati, Meno Mania Makati, Meno Mania Mania Mania Mania Makati, Meno Mania Mania Mania Makati, Meno Mania Mania Makati, Meno Mania Mania Makati, Meno Mania Mania Makati, Meno Mania Mania Makati, Meno Mania Ma

> Barrio Ugong, Pasig Metro Mutita

Any Mainton M. Lacanca Manager, Makali Office GENERAL, MELLENG CONFOR 6F. Contribian Place Bilds Paseo de Ronas, Makan Metro Manilacija

> Mr. Joey Canception President REPUBLIC FI OUR MILI S/F, RFM Building Promet: St., Mandeluycon Metto Masilgorical

> > Metro Manile

27

List of other industry contacts (industry associations, government agencies).

Feed Millers Association of the Philippines 302 maligaya III Bldg. 430 E. Rodriguez Ave. Quezon City Attention: Congressman Rogelio Sarmiento /President Tel. No. (632)721-0906 Fax. No. (632)721-0906

National Hog Raisers Association 2/F Reliance House 205 EDSA cor Rochester St. Greenhills, Mandaluyong, Metro Manila Attention: Mr. Nemesio G. Co/Chairman Tel. No. (632) 78-04-53 Fax. No. (632) 722-44-73

United Swine Produces Association 29 Nevada St. Greenhills Subdivision San Juan, Metro Manila Attention : Ms Linda Typoco Chai/Vice-President Tel. No. (632) 70-75-36 Fax No. (632) 79-62-10

FINANCING

U.S. has the PL480 program for the Philippines. All other negotiations are privately financed and payment is through letters of Credit

The Bank Of Nova Scotia is the only Canadian banking institution represented in the country.

For Further Information Contact:

Canadian Embassy P.O. Box 2168 1261 Makati Metro Manila Republic of Philippines 1200 Tel: (011-63-2) 810-8861 Fax: (011-63-2) 810-8839

TAIWAN OILSEED INDUSTRY

GENERAL OVERVIEW

A report on the canola mission to Taiwan, which took place from February 25, to 28, 1992, concluded that "indications were very strong that keen interest had been generated and that excellent opportunities exist for sales of canola meal to Taiwan in the near future".

The Canadian Trade Office in Taipei (CTOT) and the Canola Council of Canada jointly sponsored a canola seminar in Taiwan July 26-29 1993, which was successful in establishing one major distributor and keen interest from several other Taiwanese importers.

There is an excellent potential to market canola oil and meal into the Taiwan market. The impediments are a 12.5% tariff (which is higher than the dominant soya oil tariff) and lack of knowledge by consumers regarding the attributes of canola. CTOT is prepared to work with Canadian suppliers and public agencies to improve the market share.

CHARACTERISTICS OF THE MARKET

A. Local Production

The principal governmental organization overseeing agricultural development in Taiwan is the Council of Agriculture (COA) under the Executive Yuan. Almost all the agricultural products in the Republic of China (ROC) are subsidized and protected by the COA. These commodity programs, however, have proven to be a heavy financial burden on taxpayers, as well as perpetuate long-standing problems, including artificially high prices, oversupply of products above market demand, and storage problems. The government is therefore encouraging farmers to shift production to more profitable and competitive crops like sorghum, soybeans, and corn.

The most compelling trade issue today hinges on trade liberalization measures. The agriculture sector in Taiwan has traditionally relied on government protectionist policies through a combination of price supports, tariffs, trade bans, etc. There is also international pressure for the government to replace present measures with more market-oriented policies. Taiwan is currently adjusting its trade policy to meet GATT requirements and for its application for GATT membership.

The Taiwan market is under pressure by the GATT to liberalize the market in order to become a member of GATT. This means that many of the existing tariffs and non tariff barriers in Taiwan will be lifted. We have seen evidence of this in recent times and expect more movement as Taiwan's GATT application is reviewed. It is likely that a reduction in trade barriers will take place over a period of time and in a gradual phase. In the meantime, CTOT will continue to raise the issue specifically regarding canola in order that this process is addressed appropriately.

B. Domestic Market

Vegetable Oils & Fats

The following is according to the Statistics Office, Council of Agriculture, Taiwan:

	Available Supply*	Availability per capita/year(kg)	
Soybean oil	320.1 tons	15.51	
Peanut	5.4	0.26	
Rape	0.6	0.03	
Sesame	9.4	0.46	
Lard	109.2	5.26	
Butter	12.8	0.62	

*Unit: 1,000 metric tons

The Taiwanese consumer traditionally uses a large amount of oil in Chinese cooking. Typical Chinese cooking requires extensive food preparation by cutting and slicing foods into bite size pieces to be eaten using chopsticks, therefore knives and forks are not required. Cooking is mainly by stir fry or deep frying, therefore cooking oils are used much more than in Western style cuisine. Over the past few years, the Taiwan economy has grown steadily and in 1992 the per capita GNP exceeded \$10,000 US and continues to grow at about 6% per year. This affluence has provided the Taiwanese with more disposable income and they are becoming more concerned with lifestyle and health. Five years ago, sunflower oil was introduced to the Taiwanese consumer as a healthy alternative to traditional oils such as palm, soya and lard. Sunflower oil now has about 5% market share although it is priced higher than the traditional oils. There is a growing consumer acceptance to pay a little more for quality imported products.

The 21 million Taiwanese consumers are used to traditional Chinese cooking which requires an oil with flavour in stir frying and deep frying. A great deal of oil is used and the type of oil is considered to be an important part of the flavour composition. Traditional oils are: peanut, soya, palm and lard.

The production volume of the peanut oil industry accounted for one third of the peanut harvest in Taiwan. With the promotion of an improved strain, peanut production has been increasing. However, there is a growing segment of the population that is becoming more concerned with their quality of life and looking for more healthy foods and understand the dangers of a diet of high cholesterol. It is this target that will accept canola oil.

Regarding the margarine industry, since the 1989 implementation of the policy of further liberalization of oil product imports, the industry's capacity utilization rate for refining equipment has been on the rise. As a result, the production volume of refined oil amounted to about 120,000 metric tons, including about 20,000 metric tons of refined pork oil, 15,000 metric tons of margarine, and 16,000 metric tons of baking oil.

Other Oilseed Products for Direct Human Consumption

The following is according to the Statistics Office, Council of Agriculture, Taiwan:

Available Supply*	Availability per capita/year(kg)
110.3	5.34
1,027.5	49.79

*Unit: 1,000 metric tons

Due to competition from imports of cheap palm oil and cheap soybean meal, the soybean oil industry showed lacklustre performance in 1991 with some companies withdrawing from the market. (Economic Yearbook of the ROC, published by Economic Daily News)

Protein Meals

Type'of protein meals utilized in domestic market are soybean meal and fish meal. Canola and flax are not well known amongst consumers. Only businessmen - importers/distributors of canola or flax have product knowledge.

Soymeal is mainly used for animal feed, not for human consumption.

With respect to the livestock industry, dairy is increasing at a rate of 14% per year. Presently, there are 80,000 head of dairy cows in Taiwan. It is estimated that 100,000 tonnes of alfalfa products will be imported in 1994.

C. Country Imports - Oilseeds, Vegetable Oils & Protein Meals

At present, imports are handled primarily by private firms. The current tariff is at a high level. However, as Taiwan attempts to join GATT, the government is considering decreasing the tariff rate on vegetable oils and protein meals. The outcome, at this stage, is uncertain. As a result of gradual reduction of import tariffs on oil seeds and oil products, the import volumes of these products has been increasing. According to Agriculture Trade Statistics of Republic of China 1992 compiled by the Statistics Office Council of Agriculture, April 1993, Canada had a .009% share of the total oilseed market in 1992; .002% of the soybean market, 3.2% of the sunflower seed market, and .7% if 'other' seed markets. As well, Canada had .1% of the total flours & meals of oilseed markets.

CTOT recently visited Shaang Chyun in Tain, southern Taiwan. This company introduced sunflower oil to Taiwan about five years ago and have gained about 5% of the market share. They use the theme that Sunflower oil is a healthy oil and a premium oil. The president of Shaang Chyun is familiar with canola and feels that their company could introduce a line of canola oil using the same theme if priced slightly below sunflower oil.

Other distributors of sunflower oils also advertise the healthy aspect but go as far as to say using their oils will actually "reduce" cholesterol. However, it is believed that advertising laws are becoming more stringent and such claims will not be allowed.

Artistic packaging now figures greatly into marketing agriculture products. As with manufactured products, establishing brand names and effective advertising have generated huge profits.

Canadian exporters have sold decent quantities of canola meal, and are poised to sell more. This has been made possible by the higher SMB values in the U.S., the current low container freight, the bumper canola crop in 1993, the weakened dollar, and perhaps more importantly, the innovative approach the Taiwanese feed industry has taken in trying out a different protein feed in earnest at a scale unseen before.

MARKET OPPORTUNITIES FOR CANADIAN PRODUCT

According to the *Economic Yearbook of the Republic of China*, the Taiwanese industry expects that "in the future, other oilseed producing countries such as Canada will step up promotion of their oilseeds and related products, which would force the small-scale companies to withdraw and the larger scale ones to expand further in order to reduce production costs, enhance competitive strength, and pursue further diversification".

The Taiwan consumer is not aware of canola oil, they are familiar with other oils: sunflower, corn, soya, palm, peanut etc. The local distributors are more familiar with canola but know it as rapeseed and have some doubts regarding its safety. There is also concern regarding canola's lack of flavour. Other oils have a distinctive flavour that becomes part of the cooked dish and is regarded as an enhancement to the cooking.

CTOT would suggest that incoming missions to Canada by Taiwanese importers and distributors would be important to familiarize the buyers with Canada's capabilities and

product awareness. Likewise outgoing missions to Taiwan to familiarize exporters and processors with Taiwan market needs.

CTOT completed one seminar with a major Taiwanese distributor in July 1993 that resulted in trial shipments. The CTOT hopes to support similar future events for oil and meal. Once distributors have confirmed orders there is a need to provide promotional support in the form of point of sale material and especially in Chinese describing the benefits of using canola.

CTOT has provided candidates for the CIGI courses, this is very beneficial and it is hoped that this will continue.

ACCESS

	Oilseeds	Crude Oil	Oilseed Meal	Refined Oil
Rape/Canola	12.5%	12.5%	0	12.5%
Soya	1.5%	6%	0	6%
Sunflower	30%	30%	0	30%
Flaxseed	N/A	N/A	N/A	N/A
Sesame	20%	20%	N/A	N/A
Groundnut	30%	35%	0	35%
Cottonseed	1.5%	N/A	0	N/A
Palm Oil	10%	2.5%	0	1.25%
Coconut	N/A	4%	0	4%
Olive	N/A	5%	N/A	5%
Other	visT m-wum	alugua baal in	oal place as the lock	o regain its midit o

A) TARIFFS / CUSTOMS & DUTIES

The figures in the previous table are taken from Customs Import Tariff and Classification of Import & Export Commodities of the Republic of China. January 1992 Revised Edition:

There are existing duties that are higher than soya and packing must be in Chinese with identification of processor and shelf life.

TRANSPORTATION

Keelung, Taichung, and Kaohsiung are the main ports of entry. The main internal distribution network from port of entry to plant is truck transportation.

Internal distribution is poor although an extensive infrastructure program is underway in Taiwan's 6 year plan. The distribution is sometimes similar to the Japanese network of small retailers and requiring delivery of very small orders by North American standards due to limited inventory and storage space at the retail level. As well, presently the only method of distribution from port of entry to plant is by truck.

INDUSTRY STRUCTURE

OILSEED CRUSHING & REFINING

Soybeans imported from the United States are crushed in Taiwan, by 'crushing plants'. The refined oil is sold to distributors who then sell it to supermarkets. The soybean meal is sold to feed mills who put it in their feed formula and then sell it to farmers.

List of other industry contacts (industry associations, government agencies).

Hsin Chu Food Development Research Institute 331, Shi-ping Rd. Taipei, Taiwan Tel: (02) 702-8070 Fax: (03) 521-4016 Herbert Huang Assistant General Secretary Taiwan Feed Industry Ass'n 9/F,368 Fu Hsing S.Rd. Sec1 Taipei, Taiwan Tel: (02) 702-8070 Fax: (02) 702-8073

OTHER OILSEED PRODUCTS

Great Wall Group

- poised to regain its traditional place as the largest feed manufacturer in Taiwan; their feed production capacity is potentially 60,000 tonnes/ month.

- short term interest in canola oil, limited by the discriminatory tariff against this product (12.5% vs 6% for soy oil) and by the present surplus of vegetable oils in Taiwan which has forced several domestic oil crushers to operate significantly below capacity.

- appears to have good technical knowledge and analyses facilities with extensive experience in the Taiwan feed market.

Shaang Chyun Enterprise Co., Ltd.

- interested in developing and advancing the industry through expansion of R & D.

- uses advanced physical refinery, dewaxing equipments and hi-temperature steam to deodorize

- realizes that a product such as sunflower oil is increasingly popular for use by the Taiwanese consumer

- emphasizes quality control, health standards

List of other industry contacts (industry associations, government agencies).

Benjamin Shiu Economic Specialist Board of Foreign Trade Ministry of Economic Affairs 1,Hu-Kou Street Taipei, Taiwan 10741 Tel:(02) 351-0271 Fax:(02) 351-3603

Daniel Yang Secretary General Taiwan Vegetable Oil Manuf Ass'n 6/F No.27 Chang An East Rd. Sec 1 Taipei, Taiwan Tel:(02)561-6351 Fax:(02)562-1745

Jenny J.F. Chen Section Chief Department of Customs Ministry of Finance 2 Ai Kuo W. Rd. Taipei, Taiwan Tel:(02) 322-8224 Fax:(02) 394-1479

> Arthur Yang Senior Officer, Appraiser Keelung Customs Bureau No.6 Kung Shi Street Keelung, Taiwan Tel:(02)420-2951 Fax:(02)428-4073

FINANCING

All major Canadian banks have operations in Taiwan but some are only representative offices. The Toronto Dominion and Royal Banks have complete operations but the situation is rapidly changing and Canadian exporters should check with the International Divisions of their bank or contact the CTOT.

Canadian Imperial Bank of Commerce 10F,117 Minsheng E.Rd. Sec 3 Taipei, Taiwan Tel: (02) 719-2338 Fax: (02) 719-5996

Bank of Montreal Suite 903 131 Minsheng E.Rd. Sec 3 Taipei, Taiwan Tel: (02) 719-2652 Fax: (02) 713-5803 Toronto-Dominion Bank 2F, 337 Fuhsing N.Rd. Taipei, Taiwan Tel: (02) 716-2160 Fax: (02) 713-4816 Royal Bank of Canada 12F Union Enterprise Plaza 109 Min Sheng East Rd Sec 3 Taipei, Taiwan Tel: (02) 514-0911 Fax: (02) 713-2884

OTHER COMMENTS AND TIPS FOR CANADIAN OILSEED EXPORTERS

As the standard of living of the average Taiwanese increases, there is a general trend towards selection of quality products. Thus, it is undoubtedly beneficial to emphasize quality control, by highlighting a certain level of product excellence. To illustrate, in the sesame oil industry, only the larger, more profitable companies have superior sanitary standards.

As Taiwan pushes harder for entry into GATT, there will be increased pressure to lower existing tariffs. We are seeing increasing interest in canola oil and meal. There is a need to provide timely and translated material that will be used to educate end users. When companies are producing promotional material, consider possible translation into Chinese (Mandarin).

As mainland China develops its economy, there may be opportunity for canola from Canada into that market of 1.2 billion. Taiwan would be a logical entry as present trade between Taiwan and China is increasing and Taiwanese companies are establishing closer economic ties. Two companies mentioned earlier, Great Wall and Shaang Chyun have investments and operations in China.

The Canada Trade Office in Taipei (CTOT) is expanding operations rapidly and is gaining recognition for its efforts. Canadian companies should be using CTOT and made aware of its capabilities to assist Canadian efforts in the Taiwan market. CTOT has recently added a new position devoted to the agri-food sector under the TOS Trade Opportunity Strategy program. The program is a three year term and canola and canola products have been identified as one of the priorities.

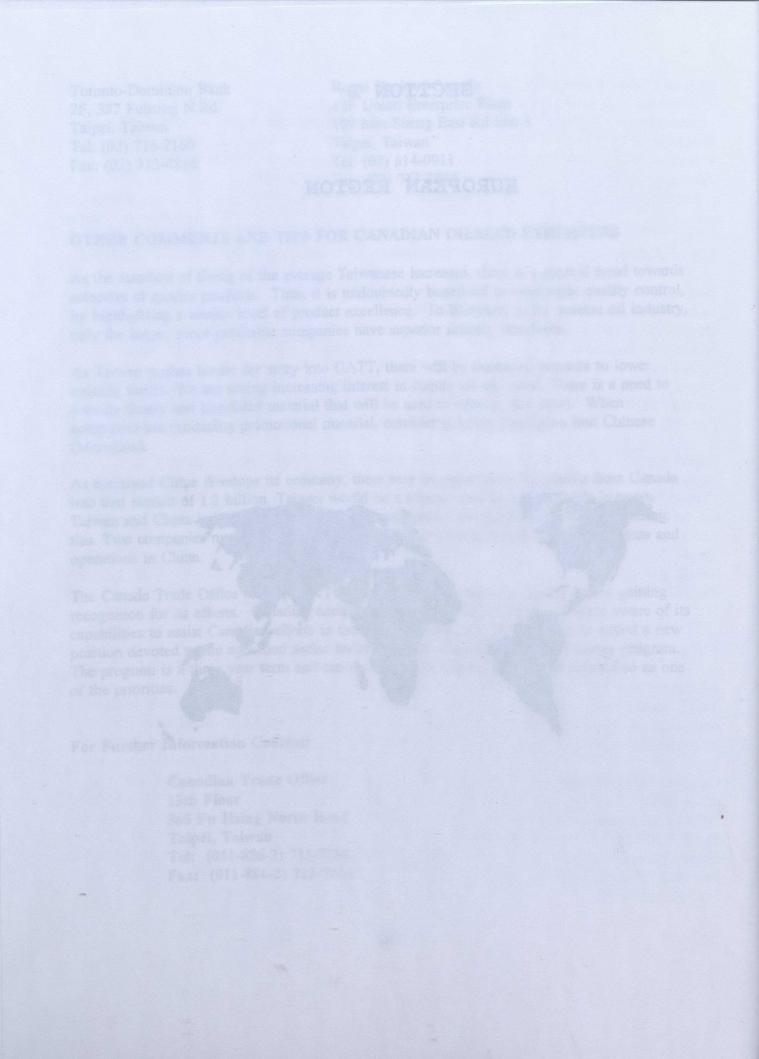
For Further Information Contact:

Canadian Trade Office 13th Floor 365 Fu Hsing North Road Taipei, Taiwan Tel: (011-886-2) 713-7268 Fax: (011-886-2) 712-7244

SECTION B

EUROPEAN REGION





GERMANY OILSEED INDUSTRY

GENERAL OVERVIEW

Germany is a permanent importer of oilseeds: Total oilseeds imports in 1992 rose against the previous year by 10% to 4.4 million MT. The largest part of this increase was due to soybeans: With 3.2 million MT their share of German imports amounted to 73%. Main suppliers were USA (2.1 million MT), Brazil (578,000 MT) and Argentina (481,000 MT).

Imports of rapeseed decreased by 100,000 MT: While imports from EC countries remained constant, the decrease affected particularly non-EC countries (Poland, Sweden). Imports of sunflowerseed increased by 90,000 MT to 320,000 MT. The reasons for these shifts of imports, particularly in favour of soybeans, are to be found in the low German rapeseed harvest due to drought, and in the large soybean harvest in the USA and South America, combined with a favorable \$;DM exchange rate.

In 1992, large quantities of rapeseed were exported from Germany (770,000 MT), not only to the traditional trading partners in the EC (Belgium, Netherlands), but for the first time in larger quantities also to non-EC countries. The main reason for this development was the poor harvest in Canada, but also the changing of EC market regulations. This change for the first time made a totally free trade in EC oilseeds possible. In Germany it has brought about a decrease of the total area on which oilseeds are grown (1993: -3.3%) and a stabilization of total production. (source: German Oilmillers Association (GOMA); cf. attachments 1 and 2).

Due to curbed EC harvests, while demand will remain high, in the long run there will be good prospects for overseas exports.

CHARACTERISTICS OF THE MARKET

A. Local Production

No price supports, no production incentives: The EC has converted the oilseeds market regulations from product incentives to area-related subsidies to offset higher production costs (similar to the USA). But contrary to the USA the EC does not grant any export subsidies for vegetable oils.

Environmental controls: In Germany there are no special environmental. controls related to the oil crushing industry; a European harmonization of this area is still outstanding.

European oilseeds production and prices may decrease or stabilize as an effect of limiting the total European cultivation area to 5.128 million hectares. In the long term German imports may rise (especially: rapeseed, soft seeds; not soybeans).

Cross relations between the prices of different kinds of oilseeds are very close: changes in supply of palm kernels or soybeans influence the price of rapeseed in Germany; they must therefore be taken into into consideration when looking at possible trends.

B. Domestic Market

Vegetable Oils & Fats

average per capita consumption in 1992 in kg:

(source: German Fed. Min. of Agriculture (BML); cf. attachment 3)

In Germany consumption patterns are changing due to

a) high figures of immigrants from Southern Europe living in Germany;

b) large numbers of Germans travelling to S.Europe (Greece, Italy, Spain) and becoming acquainted with the cooking habits of these countries;

c) the present health wave in Germany with a trend towards low-cholesterol food.

All in all there is a trend towards the use of vegetable oils:

- large quantities of soybean, rapeseed and sunflower oil;

- oils containing multiple saturated fatty acids (thistle oil, corn germ oil) are a specialty for small groups of consumers
 - presently efforts are being made to create a demand for rapeseed oil in Germany, but so far this campaign had little success. In this context it should be noted that Germany does not have preferences for certain kinds of oil, but rather for brands that are developed. Therefore, the industry is free to offer oils with varying percentage shares of inputs.

Other Oilseed Products for Direct Human Consumption

German production of soybeans is low, the processing is therefore done almost entirely out of imports (1992: 3.2 million MT, of which 2.1 million MT from USA, 0.578 million MT from Brazil, 0.481 million MT from Argentina, 0.042 million MT from Paraguay). The oilmeal and also the larger part of the oil is being used for animal feeds, only a small fraction of the oil goes into human consumption, another fraction into industrial purposes.

The cultivation of linseed for oil has enormously expanded in the European Community in recent years. The 1992 crop grew on about 265,000 ha compared with just over 120,000 ha the year before and only 43,000 ha in 1990. The expansion was mainly in Germany, in particular in East Germany, and in the UK. The German 1992 crop was on 90,000 ha compared with only 8,000 ha the year before. In East Germany, the cultivation was mainly on areas previously used to grow fodder.

The EC market regulation was changed at the start of the 1993/94 marketing year in order to prevent another increase in the production and the resulting costs. The linseed oil market regulation relating to the 1994 crop is to be changed again. It is planned to introduce a basic area and to make the area subsidies dependent on the cyclical area reduction.

Protein Meals

Size of Livestock Industry (million units)

laying hen	34.000	(1992)
geese	0.782	(1990)
ducks	2.014	(1990)
turkeys	5.029	(1990)
Hog	26.800	(1993)
Beef	16.200	(1993)
	geese ducks turkeys Hog	geese 0.782 ducks 2.014 turkeys 5.029 Hog 26.800

(source: BML; German Statistical Yearbook 1992; cf. attachment 4).

Total German oilmeal consumption for animal feeds: about 6 million MT, thereof about 1.5 million MT rapeseed meal (with a growing tendency).

Type of protein meals utilized in domestic market - cakes and meals were used as follows: (figures for 1992; in 1,000 metric tons):

Soybeans 3,515
Rapeseed 1,474
Corngl. feed 1,434
Palm Kernels 617
Sunflowerseed 483
Corn germs 306
Copra 192
Linseed 117
Peanuts 6
Cottonseed 3
Other oilseeds 1
Total 8,148

(Total for 1991: 7,992) (Total for 1990: 7,742)

(source: American Soybean Association, Hamburg; cf. attachment 5, table 8)

Canola is well known in Germany. In fact, considerations have been made to take over the term canola for all kinds of rapeseed oil, but have meanwhile been abandoned.

The German meat market is under strong competitive pressure from Denmark and the Netherlands; the import shares are growing, also due to the rising sensitivity of German consumers to manure problems. It is uncertain, whether the total meat consumption will grow and how the shares (imports vs. internal production) will shift; there may even be growing meat imports from Argentina and the USA. The European market regulations for grains have the effect that more internal grains are being used for animal feeds (particularly for poultry and hogs). As the protein content of these grains is low, a growing amount of oilmeal must be added (or HP meal from soybeans).

Industrial Usage of Vegetable Oils and Oilseed Products

About 160,000 ha were cultivated in the European Community to grow on areas set aside 1993-crop rapeseed and sunflower seed for non-food purposes, primarily rapeseed (on approx. 140,000 ha including 65,000 ha in Germany) to be converted into rapeseed methylester or into lubricants. The 1993-crop non-food rapeseed grown on areas set aside is being converted mainly into rapeseed methylester (RME), in Germany as well as in France. Whereas France has adequate facilities for that purpose, most of the German unrefined rapeseed oil has to be transported to Italy to be processed there. RME is then being sold as a substitute for heating oil. This will not be possible in future after vehement protests launched by the mineral-oil industry so that it is uncertain whether Germany can continue to grow similar quantities of non-food rapeseed on areas set aside. Many contracts covering the 1994 German crop contain a protective clause for that reason so that they may be cancelled in case of marketing problems. The seed may, in such a case, be sold for industrial purposes. The additional areas set aside to larger than permitted dimensions (of the basic area minus area set aside) and thus to corresponding cuts in the area subsidies.

Linseed oil is particularly used for industrial purposes, with only small quantities used for human consumption. In Germany, linoleum as floor-covering has a certain renaissance. In colours and varnishes linseed oil is used with a decreasing tendency (replaced by dispersion varnishes). Linseed oil is also used as a stabilizer in pvc products; it is in general popular with the chemical industry, as it blends well into chemical products. Nevertheless the German internal consumption of about 30,000 t/year remains relatively stable, and there are hardly any considerable fluctuations in either direction. Research is being done to find new applications, but the market appears limited.

In Germany there is an ongoing discussion about renewable resources. Producers of products which underlie European market regulations (grains, oilseeds, beans, etc.) are obliged to lay idle 15% of the cultivation area. Exempt from this rule are renewable resources (though as of 1995 they will be limited as well to a cultivation area, which corresponds to about 1 million MT production). Farmers may grow on the areas set aside, raw materials which are "not primarily" processed for consumption as food or animal feed. The list of raw materials, which may be grown on the fallow land, is very long cf. app.I, EC-reg. 334/93). It includes fast-growing trees, potatoes, and all kinds of grain or oilseeds. The criterium is the actual usage of them after being processed. In principle, anything may be produced which is exclusively used in the non-food sector. This applies in particular to vegetable oil and fat for chemicals or for technical purposes, hydraulic oils, lubricants, detergents, printing colours, for bio-ethanol, and also plants providing energy such as fast-growing trees, China grass etc. Not permitted is the production of grain or potatoes for conversion into starch. The Commission is working on a recommendation to permit on the areas set aside, the production of sugar beets for industrial or commercial use (without compensation payments), which may limit the production of oilseeds on these areas.

There is a small market for castor oil (beans mainly imported from South America).

C. Country Imports - Oilseeds, Vegetable Oils & Protein Meals

Imports are handled entirely by private firms; international tenders are considered as an additional market access, though German companies prefer longstanding, calculable business relations - which the tender cannot offer.

There is no explicit import policy for oilseeds and also no national import protection (other than EC import regulations) by customs duties in Germany. On vegetable oils from non-EC countries the customs duties amount to 5-15%, depending upon the degree of refinement. To ACP countries special customs duties apply.

Changes are possible as a result of the present GATT negotiations (e.g., codex of subsidies; or customs duties, as moderate as they may be, could be lowered/ waived in exchange against US textile concessions, etc.).

Canadian exports to Germany,

July '92 - June '93:		
canola	28.000 MT	5.0%
rapeseed oil	2.484 MT	4.5%
rapeseed meal	viscie siteration de	whod-soles

Jan.'92 - Dec.'93:

flaxseed	118.905 MT	67.5%
sunflowerseed	1.020 MT	1.5%
mustardseed	7.609 MT	26.0%

(source: ZMP Bonn; cf. attachment 6.)

Changes in the European oilseed market regulations may result in a higher supply of the German market from Canada.

USA is doing relatively strong public relations for soybean products (financed by contributions of US farmers to American Soybean Association/ ASA); ASA has an office in Hamburg.

Association of German Oilcrushers believes in research of new applications for oilseeds in the non-food sector.

Germany has set up a special agency, the CMA in Bonn, to promote German agricultural products at home and abroad; oilseeds are included in their seed promotion program.

D. Country Exports

Besides remaining EC subsidies no national German export incentives.

MARKET OPPORTUNITIES FOR CANADIAN PRODUCT

Following the reform of the EC market regulations, export chances for Canada will tend to grow.

Imported oilseed products do not have a specific product image: For the greater part they go into further processing where only the price decides which kind of oilseed will be used.

Although among experts the general quality of Canadian products is known, export sales depend upon the varying yield and quality of a particular crop year, not upon image.

Recommended Canadian Actions and Market Development Activities

Incoming mission to discuss potential new applications of oilseeds in non-food areas. High research expenditures (EC-wide and also on national level) can be observed, particularly in the non-food sector. The German oilseeds growers and crushers commonly finance the research for new applications, e.g. in industrial uses and in animal feeds.

ACCESS

All packaging/ labelling/ phyto etc. regulations have been coordinated with the EC. Quotas do not exist for oilseeds.

TRANSPORTATION

Main ports of entry: for Germany the Northsea ports. Unloading capacity: sufficient, no shortages.

Railways, trucks, but mainly barges (bulk goods).

INDUSTRY STRUCTURE

OILSEED CRUSHING & REFINING

No government ownership, all are private (national and international) companies.

Approximate market shares: a few small companies, all other are multinationals; the trend goes to the large companies.

Degree of technical expertise: normal equipment for extraction and refinement.

A few (i.e. 3 to 4) companies are specialized manufacturers, offering further refinement and hardening (raising the melting point) upon the clients' demand.

Total German crushing capacity: approx. 7 million t/year. Total German refining capacity: approx. 2 to 2.5 million t/year.

Standard importation and distribution channel(s) of product from point of entry to final buyer,

- agents
- brokers
- wholesalers/stocking distributors
- commissioned agents

A commodities futures exchange for oilseeds does not yet exist in Germany. Soybeans are traded worldwide, also out of Germany, via the Chicago Commodities Futures Exchange. A trading system as complex as that of the USA (elevators, agents etc.) does not exist in Germany, as for a long time the market had been regulated.

Rapeseed: there are a few brokers and wholesalers through which is channeled a large part of the German oilseeds imports, and a few international trading houses, which orient themselves at the Winnipeg stock exchange; for a long time Winnipeg had no particular importance for the European trade, but with rising oilseeds imports from Canada its importance may increase. List of other industry contacts (industry associations, government agencies).

Verband Deutscher Ölmühlen e.V., Bonn (German Oilmillers Association (GOMA))

Bundesverband Deutscher Samenkaufleute u. Pflanzenzüchter e.V. (BDSP) (Federal Association of German seed and plant merchants), Bonn

Zentrale Markt- u. Preisberichtstelle (ZMP), Bonn (Central market and price monitoring office of the Federal Government), Bonn

Bundesministerium für Landwirtschaft (BML) (Federal Ministry for Agriculture), Bonn divisions 428, 623 and others

Centrale Marketinggesellschaft der deutschen Agrarwirtschaft mbH (CMA), (Central marketing society of German Agriculture), Bonn

Bundesvereinigung der Deutschen Ernährungsindustrie e.V. (BVE) (Federal Association of the German Food Industry), Bonn

COMPOUND FEED INDUSTRY

The German feed industry consists of about 1,000 companies, of which about 660 companies produce more than 250 MT of compound feed per year.

List of other industry contacts (industry associations, government agencies).

Fachverband der Futtermittelindustrie e.V. (Association of the Feed Industry), Bonn

Bremer Getreide- und Futtermittelbörse, Bremen

Warenverein der Hamburger Börse, e.V.

Zentralverband des Deutschen Getreide-, Futter- u. Düngemittelhandels e.V., Bonn

FINANCING

Normal instruments of foreign trade financing, no peculiarities.

No EC export aids (by new EC market regulation). To a limited extent food aid is given to developing countries and Eastern Europe. The aid is an EC instrument, not a unilateral German one.

OTHER COMMENTS AND TIPS FOR CANADIAN OILSEED EXPORTERS.

Chances for Canadian rapeseed in Europe are positive; if Canada can offer new uses or new products, much the better. But it should be taken into consideration, that Europe is a typical sellers' market. There may also be chances in Eastern Europe.

For Further Information Contact:

Canadian Embassy Friedrich-Wilhelm-Strasse 18, 53113 Bonn, Germany Tel: (011-49-228) 968-0 Fax: (011-49-228) 968-3904

POLAND OILSEED INDUSTRY

GENERAL OVERVIEW

The Polish vegetable oil industry is predominantly based on canola, which has traditionally been a main crop for this sector. For the last few years, the production (both in acreage and yield) has been steadily decreasing. In 1992, total acreage for oilseed plants amounted to 437,000 ha, out of which 417,000 ha were planted with rape and turnip, giving respectively a crop of 769,000 and 758,000 tons. In 1993, only 350,000 ha were planted with rapeseed, yielding a crop of 600,000 tons, which is about half of the average production in 1986-90 (a record crop totalled 1,500,000 tons).

2. CHARACTERISTICS OF THE MARKET

A. Local Production

There are no subsidies, price supports, special incentives. No changes expected.

B. Domestic Market

Vegetable Oils & Fats

Fats & Oils consumption per capita (data for 1992):

animal fats :	butter	5.2 kg
	others	9.0 kg
vegetable fats:	margarine	6.7 kg
	oils	3.7 kg

In 1992, for the first time, consumption of margarine exceeded that of butter, which shows that the very slow tendency (over the last two years) to abandon unhealthy (high cholesterol), traditional preferences is getting stronger. This is also partly due to economic factors (financial limitations gear people towards less expensive products) as well as resulting from excess supply: almost 2 dozen various margarines are available (comparing to 2-4 kinds only 2 - 3 years ago), both imported and local production, which constantly improves in quality.

Consumption of oils remains stable, with preferred types being: mainly sunflower and soya, and to a lesser extent corn, canola, and olive.

Other Oilseed Products for Direct Human Consumption

Soyfood products such as tofu, miso soy sauce, natto, tempeh are available only in "ecological" restaurants and "health food" stores, with negligible overall consumption. Flaxseed (beyond pharmaceutical application) is used (no estimates available) for bakery products (bread, rolls, etc.), while flaxseed oils are restricted for human consumption.

Protein Meals - data for 1992

Livestock production:

cattle	8,221,000 head
swine	22,086,000 head
sheep	1,870,000 head
horses	900,000 head

The consumption of protein meals was 4,094,000 tons, out of which 1,691,000 tons constituted feed grain (including grain oil-meal and bran) and 2,403,000 tons were starch/protein/mineral feed compounds (out of which 284,000 tons high-protein concentrates) including oil-seed meal. Compared with 1991 data, the figures are much higher, as the scope of statistics has been extended by new types of entities, such as cooperatives and individuals operating on larger scale.

According to the recent estimates, production of livestock in 1993 was lower by 7.5 percent for swine and 19 percent for cattle. It is also expected that this decreasing trend will continue into 1994 with a further 10 percent and 6 percent decline respectively.

C. Country Imports - Oilseeds, Vegetable Oils & Protein Meals

Imports are handled by both private companies and state organizations. There are no special policies adopted and imports are geared to the market, unless special conditions occur (i.e. drought, etc).

According to trade statistics for 1992 and the first half of 1993, there are no Canadian exports (negligible figure) to Poland.

A list of major importers is available from the Canadian Embassy in Poland on specific request by Canadian producer/exporter.

D. Country Exports

There are no incentives/subsidies/credit programmes for exporting oilseeds and oilseed products. Quite the opposite: current oilseed processing capacity (about 800,000 tons per year) is much bigger than the total Polish crop.

MARKET OPPORTUNITIES FOR CANADIAN PRODUCT

Canadian oilseed products, because of very high import duties on canola, are not competitive, although their quality is recognized by specialists (the main source for oilseeds and crude oil - soya, sunflower, palm - imports into Poland is still Europe). Canadian products are neither present, nor known on the Polish market.

Polish oilseeds industry would welcome, however, Canadian technology, expertise and investment.

ACCESS

A)	TARIFFS	1	CUSTOMS	&	DUTIES
----	---------	---	----------------	---	--------

engeledenie e le s i hone, that	Oilseeds	Crude Oil	Oilseed Meal	Refined Oil
Rape/Canola	15%	35%	15%	45%
Soya	5%	10%	15%	40%
Sunflower	15%	10%	15%	40%
Flaxseed	15%	20%	15%	20%
Sesame	15%	20%	15%	20%
Groundnut	15%	10%	15%	30%
Cottonseed	15%	10%	15%	20%
Palm Oil	15%	10%	15%	30%
Coconut	15%	10%	15%	30%
Olive	15%	20%	15%	20%
Other	15%	20%	15%	20%

There are no non-tariff barriers (such as: import licences, quotas) besides phytosanitary certificates required for majority of products for human consumption. Labelling and packaging regulations are in line with EC ones (the Canadian Embassy in Poland can supply the particulars needed). A variable import levy may be introduced in the coming months.

TRANSPORTATION

The main ports of entry are Gdansk, Gdynia and Szczecin (Baltic seashore), with storage facilities estimated at about 40,000 tons. The internal distribution network is based on trains and trucks.

INDUSTRY STRUCTURE

OILSEED CRUSHING & REFINING

Almost the entire production of the Polish oilseed industry is concentrated in eight plants, out of which one has already been privatized (foreign capital) and two or three others have such plans. All of them, except one, have full technological lines (including crushing and refining divisions) and produce a full assortment (oils, margarines, shortening for confectionary industry, etc). Their total current capacity is about 800,000 tons. New investments, as well as modernization and extension works under way in almost all Polish plants, are targeted at achieving within the next few years a total capacity of 1,500,000 tons (specialists hope, that due to improving profitability, farmers will again seed more canola, finally reaching the historic Polish record crop).

There has been no marketing policy adopted nor special distribution channels created, as the entire local production is easily absorbed by the market.

A list of key-players and manufacturers in the sector is available from the Canadian Embassy in Poland on specific request from Canadian manufacturer/exporters.

COMPOUND FEED INDUSTRY

The Polish fodder industry consists of about 30 enterprises (both state owned and private), which produced in 1992 over 4 million tons of fodder mix (mainly medium-protein mix, only about 10% of which high-protein mix). The above figure constitutes only half of what was produced in the late 1980's and the decline comes from lower demand from the market (lower farmer income, a rise in production costs).

In 1992, Poland imported (mainly from Holland, Germany, and Belgium) about \$60 million of fodder mix, while exports (almost entirely to Denmark) reached about \$30 million.

A list of industry contacts can be obtained from the Canadian Embassy in Poland upon specific request by any interested Canadian party.

FINANCING

All internationally used financial tools and methods of payment are functioning in Poland, however due to a very inefficient banking sector, cash transactions are common.

There is no EDC line of credit available yet for Poland (a projected one of \$40 million for capital and investment goods is still under negotiations). For the oilseed sector, it is believed that the majority of EC countries and the U.S.A. have extended governmental and/or commercial credits.

The World Bank, International Finance Corporation and European Bank for Reconstruction and Development have been very active in Poland for the last 2-4 years.

For Further Information Contact:

Canadian Embassy Ulica Matejki 1/5 Warsaw 00-481 Republic of Poland Tel: (011-48-22) 29 80 51 Fax: (011-48-22) 29 64 57

FINANCING

TRANSPORTATION

All internationally dised drankeds released and medality of preparing and the distringting indicated and all however all however all and the set of the se

There is no EDC has of credit available yet for Poland (a projected one of 540 million for capital and investment goods is still under negotiations). For the oilsted scotor, it is believed that the majority of EC countries and the U.S.A. have extended governments and the view area commercial credits:

CHARTER CRESSING & REPAINING

The World Bank, international Fournee Corporation and European Bank for Recommendation and Developmenticate Montanes and we interctant for internation 2. Algorithmetication and the second hour aveid eaching such and the state interctant for internation and the second state of the second Developmenticate and the state interctant for the second state of the second Developmenticate and the state intercess of the second state of the second Developmenticate and the state intercess of the second state of the second Developmenticate and the state intercess of the second state of the variable states and the state and the state intercess of the second states of the second Developmenticate and the states in the states and the second states of the line as states and the states of the states in the states intercess internation of the line states intercess and states and 000,000 the states along intercess of the states into states the states and the states are states and the states into a state and bath states intercess and the states are states and the states into a state and the states intercess and the states are states and the states into a state and the states intercess and the states are states and the states and the states and the states intercess and the states are states and the states and the states and the states intercess and the states are states and the states and the states and the states intercess and the states are states are states and the states and the states intercess are states and the states are states and the states and the states intercess are states and the states are states and the states are states and the states intercess are states are states are states and the states are states and the states intercess are states are states are states are states and the states intercess are states are sta

Rigablioter Persediate Sciences is into a version volver generation of orest and interaction of the second and interaction of the second secon

A Be of hop-partyers and monutectures in the sector is present to Period on spectrum require from Canadian monufactures and

COMPOSING FEED INDUSTRY

The Postuce inducery constants of amout 30 enveryments (history on several and personal), which predented in 1952 poer 4 addition tons of Swider cats carding messions ended and, budy shour 10% of which high-protein size). The shows from constantion role and of which was preduced in the lase 1980's and the doubter commit frim hower consider some her agents flower former incomet, a rate in production comet.

n 1992, Poland imported (antisity from Holland, Generary if fodder must while exports fainlost as irely to Demand

A list of industry contacts can be obtained from the Corolline Erman as a subsy-

SPAIN OILSEED INDUSTRY

GENERAL OVERVIEW

The EC oilseed regime provides more support for sunflower production than for soybeans and rapeseed. This will ensure that sunflower continues to be Spain's principal oilseed crop. Nevertheless, soybean and rapeseed production is expected to continue at the same levels of recent years.

CHARACTERISTICS OF THE MARKET

A. Local Production

The EC oilseed regime has resulted in a large increase in the sunflower growing area, from 1.07 million hectares in 1991 to 1.99 million in 1993. Many farmers having been influenced by drought conditions in 1991-92 and switched from growing corn to sunflower. The increase in sunflower production also had a negative impact on the domestic soybean crop. Latest Spanish Ministry of Agriculture statistics provide the following figures for the sown areas and production of sunflower, soybeans and rapeseed:

Sown Areas ('000 hectares) Sunflower Soybeans Rapeseed	<u>1991</u> 1,069.7 4.5 11.8	<u>1992</u> 1,454.5 15.3 8.1	<u>1993</u> 1,993.3 7.9 9.7	
Production ('000 tonnes)				
Sunflower	1,025.5	1,359.7	1,429.4	
Soybeans	11.8	33.3	8.0	
Rapeseed	17.1	11.8	12.1	
Olive Production - 1993 ('00	0 tonnes)			
Table olives	217.4			
Olives for crushing	2,829.7			
Olive oil	581.7			

Under the new EC oilseed regime for 1992-93, farmers will receive compensatory payments per hectare, the Maximum Guarantee Areas for oilseed growing being:

EC 12 States	Hectares
Soybeans	509,000
Rapeseed	2,377,000

<u>Spain</u> Sunflower

Should the above growing areas be exceeded, EC subsidies will be reduced accordingly. Subsidies vary between approx. \$160 and \$165 per hectare but are due to be phased out by 1995 when the market is expected to become more stabilized.

As the controls on imports of oilseeds were removed in 1991 and the duty rate reduced, Spanish crushers are expected to become increasingly involved in importing and exporting oilseeds. Following the lifting of restrictions on soybean oils, domestic consumption of this product rose by approx. 65% to 154,000 MT.

B. Domestic Market

Vegetable Oils & Fats

Annual per capita cor	nsumption (1990):
seed oils	9.3 litres;
olive oil	8.9 litres;
margarine	1.3 kgs.
butter	0.5 kgs
lard	almost nil

Sunflower oil and olive oil are now equally popular with Spanish consumers.

A market could be developed in future for bottled soybean oil but so far no attempt has been made in this direction. As from 1992 soybean oil may be added to "seed oils" and some 30,000 tonnes are expected to be destined to this use. At the moment nearly all the soyabean oil produced in Spain goes to industry or else is exported.

Protein Meals

Consumption of feed by sectors (MT) - (Total for all sectors: 14,538,886):

Bovine (MT)	
Beef cattle	1,481,621
Dairy cattle	1,202,699
Concentrates	290,795
Milk replacers	75,976
Other	117,109
 Total	3,168,200

	51.	.,	
Total	57	 9,023	
Other domestic animals	anna, Alla	6,518	
Other fish		2,060	
Trout (aquaculture)		1,940	
Birds		7,186	
Dogs & cats		6,599	
Rabbits		6,075	
ther Domestic Animals Horses	2	8,645	
ther Demont A to 1			
Total	4,56	4,485	
Pourty			
Other poultry		6,150	
Turkeys)1,734	
Layers		52,942	
Chicks		80,679 12,980	
Broilers	2.10	0 670	
oultry			
Total	5,58	81,661	
Other		33,419	
Concentrates		99,089	
Breeding pigs & boars		47,394	
Fattening pigs & feeders	3,99	95,371	
Piglets	6	06,388	
logs (MT)			
Total	645,517		
Other	39,282		
Milking sheep & goats	152,888		
Lamb & kids	453,347		

Latest breakdown of raw materials used in Spanish compound feeds in one given year corresponds to 1990 (tonnes):

corresponds to 1990 (tornes).		
Wheat bran	545,791	
De-hulled rice	3,280	
Rice bi-products	65,835	
Other milling products	256,434	
Molasses	153,732	
Sugarbeet pulp	99,699	
Sugar	4,220	
Soybean	2,111,518	
Sunflower	389,403	
Other	271,319	
Starch	151,056	
Wine bi-products	34,026	
Brewers bi-products	15,539	
Fruit & Vegetable bi-products	10,249	
Olive residues	6,257	
Urea & similar	29,966	
and all a	312.980	
Feed correctors		
Antibiotics & various additives	135,459	
Vitamins/minerals	29,316	
Simple mineral mixtures	2,099	
Other	43,298	

Except for some insignificant imports of canola oil for the retail trade in the Canary Islands, canola is not known in Spain.

Apart from small quantities destined for the paint industry, flax is not used in this territory either.

Spanish livestock sector (millio	n head)		
	<u>1990</u>	<u>1991</u>	<u>1992</u>
success address at stored hay sections	E 1	5.2	-14 837 2361
Cattle	5.1	5.3	5.1
- Dairy	1.5	1.6	1.7
Hogs	16.0	16.1	17.2
Sheep	24.0	24.5	24.6
Chickens:			
- broilers (slaughtered)	494.0	521.0	513.0
- layers (commercial/bre	eder) 43.0	42.0	36.0

Lives	tock production ('000	tonnes)			
	Beef & veal	513	509	539	
	Pork	1,788	1,947	1,982	
	Lamb & mutton	236	259	279	
	Poultry meat	836	873	867	
	Other	62	80	92	
	Total meat	3,435	3,668	3,759	
	Eggs (billion)	10.6	10.7	8.6	
	Cow milk (MT)	6,000	6,780	6,520	
Annu	al per capita consump	tion			
	Beef & veal (kgs.)	13.0	12.9	13.5	
	Pork (kgs.)	45.5	49.4	49.7	
	Lamb & mutton (kg	s.) 6.0	6.5	7.0	
	Poultry meat (kgs.)	21.3	22.1	21.7	
	Other (kgs.)	1.6	2.0	2.3	
	Total meat (kgs.)	87.4	88.0	94.2	2
	Eggs (number)	269.0	269.0	216.0	
	Cow milk (litres)	152.7	157.3	163.8	
	()			and the second se	

Industrial Usage of Vegetable Oils and Oilseed Products

1)	Linseed	oil -	Paints

..

- ii) Rapeseed oil Steel tempering
- iii) Soybean oil Direct domestic use; food canning industry

C. Country Imports - Oilseeds, Vegetable Oils & Protein Meals

Imports handled through private firms. All EC import policies apply in Spain. Canadian % share of market at present almost nil.

D. Country Exports

No subsidies are available from the Spanish Government for exporting oilseeds and oilseed products.

MARKET OPPORTUNITIES FOR CANADIAN PRODUCT

It is believed that Canadian oilseeds (soybeans) have not been exported to Spain since this country entered the EC in January 1986. Prior to January 1986, Canadian soybeans were exported to Spain at a premium as they were considered to be of higher quality than the U.S. product.

It is believed that no Canadian suppliers of oilseeds or oilseed products are exporting to Spain. Should this attitude change, all the above initiatives could be effective in gaining access to the market.

ACCESS

A) TARIFFS / CUSTOMS & DUTIES (on imports from Third Countries) Percent on CIF values:

	Oilseeds	Crude Oil	Oilseed Meal	Refined Oil
Rape/Canola	0	10	0	10
Soya	0	15	7	15
Sunflower	0	15	0	15
Flaxseed	0	15	0	15
Sesame	0	10	0	10
Groundnut	0	15	0	15
Cottonseed	0	15	0	15
Palm Oil	0	17	0	17
Coconut	0	17	0	17
Olive	0	EC var.	0	EC var.
Other	a ta a ta a taa a taa	5.1	5.3 5.1	

Main non tariff barriers are EC import quotas.

TRANSPORTATION

The ports of Bilbao, Barcelona and Valencia handle bulk shipments of most commodities and have adequate storage facilities. Internal distribution network from port of entry to plant is mainly normal road haulage.

aboutond.

INDUSTRY STRUCTURE

OILSEED CRUSHING & REFINING (*ownership)

ACEPROSA, (*Arlesa/Bunge Group) Paseo de la Castellana, 143, 28046 Madrid Tel.: (91) 579-6300 Fax.: (91) 579-9405

ALGYSOL, (*Migasa) José Lázaro Galdiano, 4, 28036 Madrid Tel.: (91) 457-5817 Fax.: (91) 458.7734

CARBONELL, (*Elosua/Ferruzzi) Ctra. Madrid-Cádiz, km.388, Alcolea (Córdoba) Tel.: (957) 32-0200 Fax.: (957) 32-0444

Avda. Blas Infante, 8, 41011 Sevilla Tel.: (95) 428-9200 Fax.: (95) 445-3991

CEREOL IBERICA, S.A., (*Ferruzzi) Ctra. de Arjona, 7, 23740 Andujar (Jaen) Tel.: (953) 50-6909 Fax.: (953) 51-0168

INDUSTRIAS PONT, (*independent Spanish) Avda. Juan Trepat, s/n., 25300 Tarrega (Lerida) Tel.: (97) 350-1212 Fax.: (97) 350-0060

CARGILL, S.A. (*Cargill USA)

OLCESA (*State owned) Ctra.Madrid-Valencia, km.80,200 16400 Tarancon (Cuenca) Tel.: (966) 11-1811 Fax.: (966) 11-1812

SIMSA, (*independent Spanish) Plaza de Chamberí, 8, 28010 Madrid Tel.: (91) 447-3013 Fax.: (91) 445-5334

AGRA, S.A., (*Unilever USA) Avda de la Autonomia, 4, 48940 Lejona (Vizcaya) Tel.: (94) 463-4400 Fax.: (94) 464-3322

MIGASA, (*independent Spanish) Ctra. Madrid-Cádiz, km.556, 41700 Dos Hermanas (Sevilla) Tel.: (95) 472-0550 Fax.: (95) 472-9552

EXTRACTORA DEL GENIL, (*independent Spanish) Aptdo. 1, 14500 Puente Genil (Córdoba) Tel.: (957) 60-0492 Fax.: (957) 60-5981

IDOSA (*independent Spanish) Santa Filomena, s/n, 41430 La Luisiana (Sevilla) Tel.: (95) 483-6125 Fax.: (95) 427-7572

Imports may be transacted through agents/brokers to crushers but usually they will be negotiated directly by the crushers themselves.

*ax: (97) 350-0060

Other Contacts

Spanish oilseed crushers association (major companies):

AFOEX - Asociación Nacional de Empresas para el Fomento de las Oleaginosas y su Extracción, Diego de Leon, 34 - 3°A, 28006 Madrid Tel.: (91) 563-1033 Fax.: (91) 562-1424

Spanish oilseed crushers association (independent Spanish companies):

ANEISO - Asociación Española de Extractores Independientes de Semillas Oleaginosas, Paseo Reina Cristina, 6 - 1°2, 28014 Madrid Tel.: (91) 501-8969 Fax.: (91) 551-5013

OTHER OILSEED PRODUCTS

Major Spanish producers of margarine are as follows, details on their capacity and market share are not available: (*ownership)

AGRA, S.A., (*Unilever USA) Avda. de la Autonomia, 4, 48940 Lejona (Vizcaya) Tel.: (94) 463-4400 Fax.: (94) 464-3322

KOIPE, S.A., (*Ferruzzi) Victor Hugo, 5, Aptdo. 153, 28004 Madrid Tel.: (91) 532-7715 Fax.: (91) 522-4416

INDUSTRIAS GRASAS DE NAVARRA, S.A., Paseo de los Enamorados, 16, 31014 Pamplona (Navarra) Tel.: (948) 11-2611

COMPOUND FEED INDUSTRY

The Spanish feed association state that the milling capacity and market share of each company are not available.

AGROPECUARIO DE GUISSONA, S.L. Avda. Virgen del Claustro, 32, 25210 Guissona, (Lleida) Tel.: (973) 55-0000 Fax.: (973) 55-0882

PIENSOS COMPUESTOS F.M., S.A., Ctra. Empalme-Bisbal, s/n., 43717 Bisbal del Penedés (Tarragona) Tel.: (977) 68-8400 Fax.: (977) 68-8186

PIENSOS HENS, S.A., Aptdo. 51, 30080 Torre Pacheco (Murcia) Tel.: (968) 57-7825 Fax.: (968) 57-9053

PRODUCCIONES AGROPECUARIAS FABRA, S.A., Ctra. Estación s/n, Aptdo. 51, 43500 Tortosa (Tarragona) Tel.: (977) 50-0444 Fax.: (977) 50-4852

Marketing channels: Agents/brokers to wholesalers/retailers or else direct imports by the latter group.

FINANCING

Credit terms for country available from EDC

For Further Information Contact:

Canadian Embassy Apartado 587 28080 Madrid, Spain Tel: (011-34-1) 431-4300 Fax: (011-34-1) 431-2367 NUMBER ORASAS DE NAVARRA, SA

UNITED KINGDOM OILSEED INDUSTRY

GENERAL OVERVIEW

The UK offers for the first time in years a market for canola this year (1993) and there may also be opportunities for flax. While next year there may something of a resurgence in UK rapeseed production, in the longer term there are likely to continue to be opportunities for canola here because of changes that have taken place to the Common Agricultural Policy (CAP). Longer term flax prospects are harder to predict because the EC linseed regime is still in process of reform.

CHARACTERISTICS OF THE MARKET

A. Local Production

As the UK is a member of European Community (EC), policy governing oilseeds production in the UK is set by the EC. The crop year 1992/93 was the second year of the new oilseeds regime but the first year of the major reform of the Common Agricultural Policy (CAP) known as the MacSharry reforms. This extended to most other crops in the arable regime the measure introduced for oilseeds last season of paying subsidy to farmers depending on the area of crop they grow rather than subsidising them purely through ensuring high EC prices. The regime for linseed has been separate from other arable crops but this year it was partly incorporated into the arable regime and will be entirely within it for the 93/94 season.

Under the reformed CAP the move has been towards paying farmers direct aid for each hectare of crop grown. However, to be eligible to receive these payments there is an obligation for all but the smallest farms to set aside 15 pct of their arable area. They receive compensation for this. Setaside land may not be used for food crops, forage or farm livestock. It may, however, be used for industrial crops not used for food production, such as linseed (as flax grown for oilseed is called in the UK, to distinguish it from fibre flax) and high erucic acid oilseed rape (HEAR). Crops grown for industrial purposes on setaside land are not eligible for arable area aid payments but setaside compensation is still payable at the standard rate (currently about \$240 per hectare).

Oilseed rape

For the 1992/93 crop year arable aid of about \$890/ha was payable for England. (The UK has been divided for reasons of yield calculation into England, Wales, Scotland -Less Favoured Area (LFA), Scotland -non LFA, Wales and Northern Ireland. The need for regionalisation is because EC aid is set on a per tonne basis but is paid according to area planted. Thus the level of area aid is slightly different for each region because yields differ. For the forthcoming crop season Wales will be subdivided into two areas also.) For comparison, the area aid paid on wheat in England is \$280 per ha rising to \$532 in two years. This gradation

of aid payments in the cereals sector takes account of a lowering of border protections and export restitutions over three years as part of the MacSharry reforms, thereby allowing internal market prices to fall.

For oilseed rape, the level of aid for 1993/94 should be of a similar level to 1992/93, adjusted in accordance with the governing EC Commission document to take account of significant (greater than 8 pct) movement in world price. However, it will be reduced in line with the Blair House Agreement (see 2.A.ii) below) if total EC oilseeds area is too high.

Linseed

Subsidy for linseed production within the EC has always been paid direct to growers on an area basis. However, there has been a recognition that production was increasing too rapidly and so the regime was partly reformed for the 1992/93 crop year, with area aid being reduced to about \$800 per ha compared with \$1168 last season. There has been no requirement to include linseed area in calculations of arable area for setaside up until now but this will change next season.

Overall Trends

Because the Blair House Agreement stipulates there be a separate base area for oilseeds in the EC and this must not exceed 5.128 mill ha before setaside requirements are taken into account (from 1995 on, there still being some transitional arrangements relating to accession to the EC for Spain and Portugal in 1994), there is little scope for expansion of the total area of oilseeds listed under this agreement - soya, sunflower and oilseed rape.

At the current setaside level of 15 pct this gives a Maximum Guaranteed Area (MGA) of about 4.4 million ha while the actual area grown this year was 4.928 mill MT. It is expected by many that the area of sunflower in Spain will decline by about 0.5 mill MT after the transitional arrangements have lapsed, putting EC oilseeds area within the MGA. Clearly there is no great scope for oilseeds expansion within the EC as a whole now.

However, it has not yet been decided how controls will be applied to individual Member States (M/S). Currently discussions are taking place between the EC Commission and M/S about how penalties for exceeding the MGA would be distributed between M/S. Those countries whose oilseeds area during the base period of assessment were greater than they now are favour the penalisation of only those countries that have exceeded their base area while others say any cuts in area aid should be distributed Community wide. The EC Commission has proposed a scheme which is somewhere between these two positions and a decision is expected by December 1993.

However, UK oilseed rape plantings declined markedly in 1992/93, with fall plantings 30 pct down. This was in part due to uncertainties surrounding the CAP reforms at the time planting decisions had to be made (winter oilseed rape is usually seeded from August on) and also in

part to a very wet fall. Preliminary information for 1993/94 suggests that fall plantings are bouncing back - perhaps 20 pct up on last year. Due to the constraints of the Blair House Agreement, however, this should only be a short-term effect rather than a long-term trend.

With regard to linseed, the trade appears to believe there will be something of a decline in the crop in the UK now that it has to be included in the arable regime for setaside purposes and also that there will be a further decline in area aid next season. However, it is quite possible that the level of aid will not be known till after the crop has been sown, as was the case in 1993. If the crop is grown as an industrial crop on setaside it does not get linseed area aid which makes this a relatively unattractive proposition, given that the reason the crop has expanded so much in the UK was the high level of area aid payable. There is, however, a basic ideological objection by many farmers to the concept of setaside and some will seek to crop their setaside area even though it does not make economic sense.

Even on non-setaside land, if cost and returns for the major grains and oilseeds crops grown in the UK are compared linseed shows a fairly low return.

B. Domestic Market

Vegetable Oils & Fats

The apparent consumption of edible type vegetable and marine oils in the UK was 1.512 mill t in 1992, 1.5 pct down on the previous year. (Source: SCOPA) However, it is possible that some of this apparent decline is due to a run down in pipeline and invisible stocks in stores and homes during a period of recession. This apparent consumption figure includes manufacture of margarine and all other food processing uses. The National Food Survey shows a slight decline in household consumption of fats from 8.76 ounces per week in 1991 to 8.66 oz in 1992. Of this, 1.44 oz is butter, 2.79 oz margarine and 1.80 oz of low and reduced fat spreads.

The healthy eating trend has had a significant effect on the consumption of edible oils in the UK. UK Government guidelines (White Paper 'The Health of the Nation', published July 1992) sets a target that not more than 35 pct of calorific consumption should be in the form of fat and not more than 11 pct as saturated fatty acids by the year 2005. There has been continued publicity about alternative cooking methods which use less fat. A number of prepared food products such as french fries and breaded fish products are now available in forms suitable for oven cooking instead of frying. Public awareness of the benefits of using products high in polyunsaturated and monounsaturated fatty acids has continued to increase also. Butter consumption is now only a quarter of its 1975 level according to the Department of Health.

A recent study of the retail market for edible oils (Edible Oils Market Intelligence May 1992, Mintel) shows a 12 pct decline in volume in the 5 years to 1991. However, sales of liquid cooking oils have grown 26 pct by volume in this period, at the expense of solid edible cooking oils - lard, solid cooking oils and compound cooking fats - sales of which declined by 25 pct in both volume and value over the period. Sales of lard have shown the greatest decline - 45 pct over the 5 years surveyed - but compound cooking fats have fallen off 40 pct in volume and 19 pct in value too.

In liquid oils, blends still account for about half of the market. Sunflower oil has made progress though, because of its high level of polyunsaturates. Speciality oils have done well recently, especially olive oil, which has seen sales expand by 72 pct in the period. Virgin and extra virgin oil in particular have grown in popularity. Sesame, hazelnut, walnut, groundnut and grapeseed oils too, although a small proportion of the total market, have shown good growth in recent years.

Other Oilseed Products for Direct Human Consumption

Consumption of soyfood is quite limited in the UK, products mainly being sold through health food shops for the vegetarian and dietetic market. There is also a fairly limited market for oriental cuisine.

The market for flaxseed is limited too, although in the past year flaxseed is starting to be seen in up-market multigrain breads.

Protein Meals

Poultry

The UK poultry flock numbered nearly 128 mill birds, a 3 pct increase on the previous year. The laying flock continues to decline due to the steady fall in demand for eggs but numbers of both table birds and the breeding flock were up about 6 pct. (Table 1). Poultry compound feed production declined by 2 pct over the same period but these figures do not include feed produced on large integrated poultry units rather than purchased through feed manufacturers. This sector of the industry is expanding.

Hogs

Total hog numbers for 1993 also grew, by nearly 4 pct, to nearly 8 million, with breeding pig numbers up by 5.6 pct. Output of pig compound feed increased by 5 pct in the period.

Aquaculture

Salmon farming is the major UK aquaculture industry and output in 1993 is projected to rise from 36,000 MT last year to 45,000 MT. However, a price collapse engendered by a massive expansion in Norwegian production means that producers are currently loosing money so there may be a big down-turn again next year. The UK also produces about 15,000 MT of rainbow trout per annum.

Cattle

Total cattle numbers were broadly unchanged in 1993 at just under 12 mill. There was a 3.6 pct increase in beef cattle numbers but the dairy herd continued its gradual decline since the introduction of milk quotas in 1984. However, there was a 6 pct rise in cattle compound feed production last season.

Sheep

The UK sheep flock edged up slightly in 1993 to just over 44 mill. The use of compound feed for sheep is relatively small.

Type of protein meals utilized in domestic market

The availability of the major vegetable proteins used for livestock feeding in the UK for 1992 and the previous four years are given in Table 2. Total supplies were 4 pct higher in 1992 than the previous year with supplies from the domestic crush representing about 30 pct. Soymeal is still the main protein meal source used, especially in pig and poultry rations, where it accounts for 20 pct of ingredients in pig rearing and fattening compounds and 15-20 pct of raw materials used in broiler feed. Its relative importance is declining long-term due to increased availability of domestically produced double-low rapeseed and of linseed.

UK supplies of rapemeal rose slightly in 1992 to 848,000 MT, despite a rape crop which was down 80,000 MT on the previous year. This is because imports of rapeseed rose by 76,000 MT to 213,000MT and exports fell by 25,000 MT to 121,000 MT, increasing overall rapeseed supplies. UK crushers produced an additional 40,000 MT of rapemeal as a result and rapemeal imports fell by 25,000 MT.

Sunflower seed cake, the third most important supplier of vegetable protein in the UK showed a 5 year high in 1992, partly due to cheapness of seed, causing some UK crushers to swing to using it.

The burgeoning UK linseed crop has led to a great increase in availability of linseed meal with supplies doubling from 1990 to 1991 and increasing a further 130 pct to 52,000 MT in 1992.

With the exception of the salmon farming industry livestock numbers are fairly stable within the UK. Cattle and sheep numbers are now broadly controlled by the policies of the reformed CAP, while pig and poultry numbers follow the market. While there may be a few percentage point shifts from year to year no radical changes are foreseen in the near future.

Changes of the balance of type of vegetable proteins used is of more potential interest. In the short term the shortage of soya is leading to higher inclusion rates of cereals in rations currently and there is likely to be a strong demand for rapemeal.

The fish feed industry is currently heavily dependent on using fish protein but work is taking place on the inclusion of concentrated rape protein in these diets. Long term, the inclusion levels of vegetable protein in fish feed is likely to rise.

Industrial Usage of Vegetable Oils and Oilseed Products

Raw linseed oil is used for linoleum manufacture in the UK by one plant - Forbo-Nairn in Scotland, sister plant to Forbo-Krommennie in the Netherlands. UK linoleum output has been fairly static although growth of 8-10 pct is being seen in the market in mainland Europe with consequent benefit to the linoleum plants there. Refined linseed oil is used in surface coatings, inks, paints, putties and masticks. It is in competition with soya oil, toll fatty acids and synthetic products.

High erucic acid rapeseed (HEAR) oil is used by one UK processor only - Croda Universal. Last year some of the production was exported to mainland Europe. This year 15,000 ha of HEAR have been grown on setaside land in the UK.

There has been no government support for biodiesel production in the UK. Without a tax break it is not economic and the UK Government has not so far seen fit to give a tax break to encourage a competitor to the traditional North Sea oil business. The Reading Bus Company did conduct a trial using biodiesel imported from Italy but found that although there were no technical problems, it could not afford to pay 48 cents/litre for rape menthyl ester compared with 20 cents per litre for diesel.

Soybean oil is widely used in the paints and pigments industry.

C. Country Imports - Oilseeds, Vegetable Oils & Protein Meals

All oilseeds related industries in the UK are private sector and imports are handled accordingly.

The changes to the oilseeds regime and the CAP mean that there is again access to the market for Canadian canola and significant quantities are expected to be sold into Europe this year.

Canadian % share of market has been minimal in recent years, because of domestic oilseeds production.

Cargill UK are currently buying canola and looking to buy flax. BEOCO and ADM may also purchase canola later in the year and Unitrition may buy flax.

D. Country Exports

The reform of the CAP should mean that exportable quantities of rapeseed should no longer be produced. However, it looks as though the UK will continue to be an exporter of linseed for the immediate future.

Market Opportunities for Canadian Products

As already discussed, there are good opportunities for canola sales this season. Next season there may be something of a resurgence of UK rape production but the longer term prospects for canola to the UK are better than they have been for many years.

Flax sales are a little harder to predict. There could be some opportunities later this season especially if Canadian oil content is high. Longer term prospects will be affected by how the level of support for the domestic crop is reduced next year.

Canadian canola and flax have a good quality image in the market generally. However, there has been some concern about chlorophyll levels in recent canola shipments and also about oil levels.

As canola is coming back into the market after a long absence it might be worth the Canola Council visiting potential users to talk about quality. It is also probably time to start including UK representatives on the CIGI International Oilseeds course again.

Access

There is no duty on oilseed meals and cakes. The duties for crude and refined oils for human consumption and for technical and industrial purposes are given in Annex B.

There are no non tariff barriers as such, merely subsidisation of domestic oilseeds production as described earilier in report.

Transportation

The main ports of entry for oilseeds are Liverpool, Immingham, Hull, Tilbury and Erith. Some shipments come in direct from North America while some would come in to Rotterdam for transhipment. Unloading capacity and bulk storage are not limiting factors in the potential trade in Canadian oilseeds. Internal distribution from port of entry is predominantly by road.

Industry Structure

Oilseed Crushing and Refining

The oils crushing and processing industry is well developed and generally technically sophisticated although there are some old plants around too. There is no State ownership involved in any of the companies but some are part of multinational groups. Capacity is not publicly available information.

Crushers

Archer Daniel Midland (ADM) Church Manorway Erith, Kent DA8 1DL tel 03224 36966 fax 03224 443080

This is the biggest crusher in the UK, handling rapeseed and sunflower seed. It has about half the UK capacity for crushing these seeds. Its ownership is ADM of the USA.

Cargill plc Oilseeds Processing Division 2 Gladstone Dock Bootle Merseyside L20 1BG tel 051 933 6561 fax 051 933 0624

Cargill is the second largest crusher, handling rapeseed and linseed at Hull and soyabeans at Liverpool. It also refines palm, rapeseed, sunflower and soya oils as well as tallow. The company is owned by Cargill of the USA. Cargill also has an Agricultural Division in the UK which trades with farmers.

BEOCO PO Box 26 Regent Road Bootle, Merseyside tel 051 922 7272 fax 051 993 4165

Formerly Bibby's Edible Oil Co, BEOCO are owned by Bunge. They are close to Cargill in capacity. They handle crush and refine the oil from corn, rapeseed and sunflowerseed on

Merseyside and refine coconut, corn, palm, palm kernel, rapeseed, soya, sunflower seed and tallow at their Bunge plant in London.

Anglia rafine coconut, gain, kernel, gain, often, naim, paim stearine, ra-

Unitrition International BOCM Silcock Ltd Barlby Rd, Selby N Yorks tel 0757 210390 fax 0757 705133

Harrisons and Crosfields, the plantations conglomerate, acquired BOCM-Silcock last year. The plant crushes coconut, linseed, palm kernel, rapeseed and sunflower seed. Linseed, rapeseed and soya oils are refined there also.

Refining industry infrastructure

In addition to the companies listed above there are a number of companies that only refine. The largest of these are Unilever (Van Den Berghs) and Acatos and Hutcheson.

Van Den Bergh Oils Ltd Head Office Sussex House Burgess Hill West Sussex tel 04442 46300 fax 04442 49615

This Unilever company refines oils for its own margarine manufacture. Its plant is at Purfleet in Essex. Oils refined are coconut, corn, palm, rapeseed, safflower, soya and sunflower.

Acatos and Hutcheson plc/Pura Foods Head Office Orchard Place London E14 OJH tel 071 987 2066 fax 071 538 1796

In the past few weeks it has been announced that A and H are closing their operation at Central Edible Oils on Merseyside. It is believed capacity will be redistributed to their other plants, Pura Foods, London and Trafford Edible Oil Refiners, Manchester. The group refines a wide range of edible oils: coconut, corn, cottonseed, fish, lard, palm kernel, palm olien, palm oil, palm stearine, rapeseed, soya, tallow and sunflower. Anglia Oils Ltd King Georges Dock Hull N Humberside HU9 5PX tel 0482 701271 fax 0482 709447

Anglia refine coconut, palm kernel, palm olien, palm, palm stearine, rapeseed, soya and sunflower oils.

Karlshamns UK 189/197 Wincolmlee Hull HU2 0QA tel 0482 586747 fax 0482 587004

Karlshamns refine cotton, linseed, groundnut, palm kernel, rapeseed and soya oil.

Loders Croklaan Ltd Cairn Mills Factory Rd London ABBE 2EL tel 071 476 5611 fax 071 474 1629

This company refines coconut, illipe, palm and sheanut oil.

John L Seaton and Co Ltd Bankside Hull HU5 1RR tel 0482 41345 fax 0482 447157

Seatons are refiners of technical oils, handling castor, fish, linseed, safflower, sunflower, soya, rapeseed and other minor oils.

It is usual for crushers to import direct, or through their associated companies although they may sometimes use brokers on mainland Europe also. Refiners, if not buying from crushers, might import direct or use brokers but the role of the broker is generally a declining one. There are a few companies, however, that import refined oils. C) List of other industry contacts (industry associations, government agencies).

Seed Crushers and Oil Processors Association (SCOPA) 6 Catherine Street London WC2B 5JJ tel 071 836 2460 fax 071 836 0580

Other Oilseed Products

Margarine and Shortening Manufacturers

BEOCO Ltd Address as per crushing entry

British Bagels Ltd 238 Bath Rd Slough Bucks SL1 4DU tel 0753 26261 fax 0753 825455

Cardowan Creameries 49-51 Holywell St Glascow G31 4BT tel 041 554 1137 fax 041 551 0691

Co-operative Wholesale Society Ltd (CWS) Edible Oils and Fats Factory Liverpool Rd, Higher Irlam Manchester M30 6EL tel 061 775 3061 fax 061 777 9108

Graigmillar Craigmillar House Stadium Rd Bromborough, Wirrall L62 3NU tel 051 346 1600 fax 051 346 1334

Kraft General Foods L St George's House Bayehill Rd Chetrenham, Glos GL50 3AE tal 0242 236101 few 0742 512086

Peerless Refining Co P O Box 15 Dunnings Bridge Rd Boods Liverpool L30 671 tel 051 525 5151 fix 051 523 4110

Pura Foods Ltd address as per refluing sectio

> Rowallen Creamery Ltd Glascow Rd Kilmarnock Ayrabire KA3 6AA tel 0563 26442 fax 2563 42283

71

Croda Bakery Services Ltd Falcon St Oldham, Lancs OL8 1JU tel 061 652 6311 fax 061 627 2346

Kraft General Foods Ltd St George's House Bayshill Rd Cheltenham, Glos GL50 3AE tel 0242 236101 fax 0242 512084

Peerless Refining Co P O Box 15 Dunnings Bridge Rd Bootle Liverpool L30 6TJ tel 051 525 5151 fax 051 523 4110

Pura Foods Ltd address as per refining section

Rowallen Creamery Ltd Glascow Rd Kilmarnock Ayrshire KA3 6AA tel 0563 26442 fax 0563 42283

This company is owned by Associated British Foods.

Matthews Foods Plc Healey Complex Healey Rd, Ossett Yorkshire WF5 8NE tel 0924 272534 fax 0924 277071

Van Den Berghs and Jurgens Ltd Address as per refining section. Market share is not publicly available information. However, Van Den Berghs are by far the biggest in this sector with probably 50 pct of the market. Five other companies have the major share of the rest of the market between them. They are Kraft, Rowallen, Pura, CWS and Matthews. The remaining companies listed above are relatively small.

C) List of other industry contacts (industry associations, government agencies).

Margarine and Shortening Manufacturers Association 6 Catherine St London WC2B 5JJ tel 071 836 2460 fax 071 836 0580

Industrial Uses

There is only one linoleum producer:

Forbo-Naim Ltd P O Box 1 Kirkaldy Fife KY1 2SB tel 0592 643111 fax 0592 64399

Only one company uses high erucic acid rapeseed:

Croda Universal Cowick Hall Snaithe Goole DN14 9AA tel 0405 860551 fax 0405 860205

Compound Feed Industry

There are two feed compounders with truly national distribution, BOCM-Pauls and Dalgety. Together them they have about half of the UK market and this share is fairly evenly divided between them.

compounders but times are stoadily being bought up by the majors. Total compound

BOCM-Pauls P O Box 39 47 Key Street Ipswich IP4 1BX tel 0473 232222 fax 0473 230509

This company is part of Harrison and Crosfield, the plantations group. BOCM was acquired by Pauls in June 1992 and since then the combined operation has closed 10 mills as part of rationalisation. Industry sources think the group still has overcapacity.

Dalgety Agriculture 180 Aztec West Almondsbury Bristol BS12 4TH tel 0452 201511 fax 0452 201440

Dalgety is a multinational company whose home base is in New Zealand. Oldacres, a regional compounder was acquired from Unigate and incorporated into Dalgety but still operates under the Oldacre name.

The next largest after these two, with 6-8 pct of the market according to industry sources is J Bibby Agriculture, owned by Barlow Rand of South Africa.

J Bibby Agriculture Adderbury Banbury Oxon OX17 3HL tel 0295810281 fax 0295 810934

The remaining approximately 45 pct of the market is with a number of smaller regional compounders but these are steadily being bought up by the majors. Total compound feed production in the UK stabilised in 1992 at 11.205 mill MT (source: SCOPA). Industry sources suggest there may still be 1 mill MT excess capacity.

The percentage of protein meal incorporation declined slightly from 23 pct in 1991 to 22.5 pct for 1992. This year there is likely to be less vegetable protein meals used because the hike in the soya price following the Mississippi floods will lead to a greater use of cereals. There is an overabundance of feed wheat also.

The other trend of interest in use of vegetable proteins has been use of whole oilseed rape and linseed. In the case of rape the product has become affordable for inclusion now that subsidy is paid direct to farmers rather than being added to the price of seed. It is being used particularly by integrated poultry operations, with probably 120,000 MT consumed in the 1992/93 crop year, according to trade sources. This could rise to 200,000 MT in 1993/94. Linseed is used more in cattle compounds. Trade sources estimate 50,000 MT of whole linseed was used in this market last year and perhaps 80,000 MT will be used in the 1993/94 crop year.

The fish feed market is relatively small compared with that for other forms of livestock, at 92-95,000 MT. There are three companies involved:

BOCM-Pauls Fish Feed Group Renfrew Mills Wright St Renfrew PA4 8AH tel 041 889 3960 fax 041 887 3831

This is owned by Harrison and Crosfields.

BP Nutrition (UK) Ltd Wincham Northwich Cheshire CW9 6DF tel 0606 41133 fax 0606 41963

This is a BP subsidiary.

Ewos Westfield Bathgate West Lothian EH48 3BP tel 0506 633966 fax 506 632730

This is a subsidiary of Ewos AB of Sweden.

Traditionally, imported vegetable protein is brought into Ghent or Rotterdam on mainland Europe and then transhipped to the UK, although there has been an increase in sales cif UK in the past year. The trade is conducted by the major international shipper/ importers. From there it goes to seller/buyers who put it into store. There are over 100 registered stores for animal feed around the country. Feed compounders buy from here, as do merchants, in small lots, sometimes on forward contract, sometimes spot.

C) List of other industry contacts (industry associations, government agencies).

Grain and Feed Trade Association (GAFTA) 6 Chapel Court Chapel Place Rivington St London EC2A 3DQ tel 071 814 9666 fax 071 814 8383

United Kingdom Supply Trade Association (UKASTA) 3 Whitehall Court London SW1A 2EQ tel 071 930 3611 fax 071 930 3952

Financing

All imports are financed commercially and are usually traded on FOSFA contracts, cash against documents.

All the major Canadian banks are represented in the UK as well as many international banking institutions.

Other comments and tips for Canadian Oilseed Exporters.

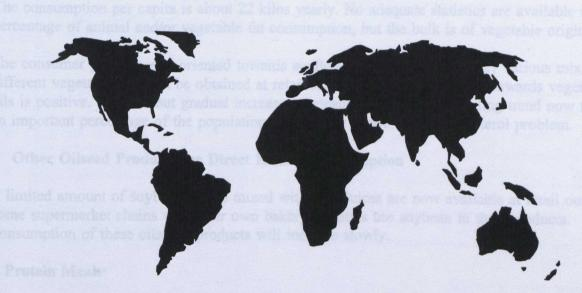
Potential Canadian exporters are advised to approach UK crushers directly with offers of product.

For Further Information Contact:

Canadian High Commission MacDonald House One Grosvenor Square London W1X 0AB England Tel: (011-44-71) 258-6600 Fax: (011-44-71) 258-6384

SECTION C

CENTRAL AND SOUTH AMERICA REGION



for Arguatine liverspeck industry in general ones hide of no successmenting with the excess thog and poultry production. Canois meet to not well disagneese of the market. The set a protein meal consumption is stable and little ground is expected.

the main use is first oil for the south industry

animal feed around the country Feed coard a MOTPLOTE here, as on merchanis, in small lots, sometimes on forward contract, sometimes spot

C) List of other industry contacts (industry associations, government egenuics).

Greis and Feel Trade Annocanten (GAFTA) 6 Chapel Court MOIDER ADIREMA HTUOR GMA LARTMED Chapel Place Revington St London ECZA 3DQ tel 071 814 9666 fox 071 814 8383

Unsted Kingdom Supply Trase Association (UKASTA) 3 Whitehall Court London SWIA 2EQ ad 071 930 3611 (see 021 930 3852

Financing

All imports are financed commercially and are usually traded on FOSFA contracts, cash

All the major Canadian banking institutions.

Other comments and ti

Potential Canadian ex

For Forther In

ARGENTINA OILSEED INDUSTRY

GENERAL OVERVIEW

Argentina is a major oilseed producer and exporter. Soybean and sunflower seed make up the bulk of the domestic oilseed production. Minor crops are flax, peanut and cotton.

CHARACTERISTICS OF THE MARKET

A. Local Production

There are no government policies affecting the production of oilseeds which is close to 15 million tonnes per annum. Production trends are relatively stable and are only influenced by economic factors.

B. Domestic Market

Vegetable Oils & Fats

The consumption per capita is about 22 kilos yearly. No adequate statistics are available of percentage of animal and/or vegetable fat consumption, but the bulk is of vegetable origin.

The consumer preference is oriented towards sunflower seed oil, but recently various mixes of different vegetable oils can be obtained at retail level. The general attitude towards vegetable oils is positive. A slow but gradual increase in consumption is the prevailing trend now that an important percentage of the population has become aware of the cholesterol problem.

Other Oilseed Products for Direct Human Consumption

A limited amount of soybean drinks mixed with fruit juices are now available at retail outlets. Some supermarket chains with their own bakery facilities use soybean in their products. Consumption of these oilseeds products will increase slowly.

Protein Meals

The Argentine livestock industry in general does little or no supplementing with the exception of hog and poultry production. Canola meal is not well recognized in the market. The trend in protein meal consumption is stable and little growth is expected.

Industrial Usage of Vegetable Oils and Oilseed Products

The main use is flax oil for the paint industry.

C. Country Imports - Oilseeds, Vegetable Oils & Protein Meals

Argentina virtually imports no vegetable oils. They only import some special oils on a very limited scale (olive, walnut). Imports are primarily handled by private firms.

MARKET OPPORTUNITIES FOR CANADIAN PRODUCT

Canada's short and long-term potential in this market is basically nil.

ACCESS

A) TARIFFS / CUSTOMS & DUTIES ALL DUTIES ARE CALCULATED ON CIF BAIRES VALUES. IN ADDITION THEY ALL CARRY A 10% STATISTICAL TAX AND 18% V.A.T. ON MENTIONED VALUES.

	Oilseeds	Crude Oil	Oilseed Meal	Refined Oil
D (Garala	2.5%	2.5%	2.5%	2.5%
Rape/Canola		2.5%	2.5%	2.5%
Soya	2.5%		2.5%	2.5%
Sunflower	2.5%	2.5%	2.5%	2.5%
Flaxseed	2.5%	2.5%	2.370	2.070
Sesame	N.A.	In same low of	IN IS SUMMON DOLLARS	surves busiesends a o
Groundnut	N.A.	red Still Jay	inter to beeletide	t veentable offer one be
Cottonseed	N.A.	n a anigament	A DI SERVICI I ALIDIT	S 100 WORLD A CONTRACT
Palm Oil	2.5%	2.5%	2.5%	2.5%
Coconut	2.5%	2.5%	2.5%	2.5%
Olive	2.5%	N.A.	N.A.	7.5%
Other	N.A.	· · · · · · · · · · · · · · · · · · ·	an ai line anabara	the tip smile to and

INDUSTRY STRUCTURE

OILSEED CRUSHING & REFINING

Total capacity should now exceed the 10 million tonnes. Ownership private and mainly national capital. Expertise of industry is considered good.

List of other industry contacts (industry associations, government agencies):

CAMARA DE LA INDUSTRIA ACEITERA DE LA REPUBLICA ARGENTINA.

CAMARA ARBITRAL DE ACEITES VEGETALES Y SUBPRODUCTOS OLEAGINOSOS.

COMPOUND FEED INDUSTRY

The Argentine animal feed industry is not fully developed due to the marginal use of this type of feeding. There are a few minor processors and the total national capacity is estimated at 250/300,000 tonnes. The processors are mainly domestically owned and all are private.

List of other industry contacts (industry associations, government agencies):

CAMARA ARGENTINA DE FRABRICANTES DE ALIMENTOS BALANCIADOS.

FINANCING

Canadian or International banking institutions represented in the country. CITIBANK BANK OF BOSTON BANCO DE LAVORE MIDLAND BANK

OTHER COMMENTS AND TIPS FOR CANADIAN OILSEED EXPORTERS.

The Canadian Embassy in Argentina can see no possibility for any Canadian exports of vegetable oils and or by-products. Argentina should be considered as totally self sufficient in this sector. Argentina is a direct competitor with Canada in world oilseed markets.

For Further Information Contact:

Canadian Embassy Casilla de Correo 1598 Buenos Aires Argentina Tel: (011-54-1) 805-3032 Fax: (011-54-1) 806-1209 C. Country Imports (Differents in antibiog and in its sector president) closing viewbai rollo to teld

Argentida VERGER Shipath INUMERIA OF ATTENEDA APPENDER PROPERTY OF ANALAS

CAMARA ARBITRAL DE ACEITES VEGETALES Y SUBPRODUCTOS DLEAGENOSOS. IDUGORS MAIGAMAD RON SHITIMUTROTIO TAXRAM

Canada's short and long-term potential in this market is basing BERISOMI GELIN ONUORMOOD

The Argentine animal feed industry is not fully developed due to the marginal use of this Approx of feeding. There are a few mixer processors and the total national capacity is estimated at 250/300,000 tonnes. The processors are mainly dedestically camerana at any Year root tonnes. The processors are mainly dedestically camerana at any ate Year root of a second at a Year root of the analysis at a second at a se

ALL CARRY & 10% Theorem and the statistic best (the bill and the statistic) of the statistic to the

		2.5%
id pilsedê dan	New Politicario 1001	

NDUSTRY STRUCTURE

AA ARTY CREDITING & REPRING

in the course Exception of testanty forces along good

Tel: (811-54-1) 805-3832 Fex: (811-54-1) 805-3832

BRAZIL OILSEED INDUSTRY

CHARACTERISTICS OF THE MARKET

A. Local Production

There are no production subsidy programs. Brazil, as part of the government's economic liberalization program, has gradually reduced import taxes and removed all subsidies, including those in the agricultural sector.

Brazil is a member of the International Association of Seed Crushers (IASC). It supported a GATT proposal to liberalize international trade in oilseeds and oilseed products which, if approved, would have brought down to zero all import taxes (International Level Playing Field) in Brazil.

B. Domestic Market

Vegetable Oils & Fats

Consumption per capita has remained much the same since 1991. The Brazilian Vegetable Oil Industry Association (ABIOVE) has estimated that total Brazilian per capita consumption of fats and oils in 1993 was between 18 and 20 kg. This per capita total is composed of:

16-17 kg. of soya oil .65 kg. of cotton seed oil .65 kg. of corn oil 1.0 kg. of palm oil .48 kg. of butter 1.0 kg. of lard

Soya oil is the oil of preference and accounts for 80% of all fats and oils for human consumption, followed by cotton seed oil. Canola oil has been introduced to the Brazilian market by Olvebra from Rio Grande do Sul. Consumption of canola oil is very low, due to its, relatively speaking, significant high price.

Preference for soya oil will continue. The consumption of margarine is increasing and should eventually substitute for lard.

1 - A. A.			46	HIG	
	1993	1	13,12		
L	-		19,613,146	100	
LA			-		
TOTAL			~		
T	1992	1	6,448		
	-		18,226,448	100	
oim	m	19.10	=	Ξ	
	251	izd	a fie	emoved	
	1993		\$57		
ttle res)	15	15.1	862,857	4.40	
Dairy Cattle (billion litres)		-	~	4	
Dairy	pitt	13.1	labox	beezli	
15	1992	ley.	845.714	phemor	
		14.8	845	4.64	
		_	~		
	1993	1,300,000	6,227,192	2	
		1,30	6,22	31.75	
Swine (tons)					
50	39 A	CLE1	ST AZE	adT	
riquiti	1992	000	.177	q assis	Oil Industry Association (ABIOVE) has estimated that total Bra
no l	034	1,200,000	5,748,177	31.54	of face and oils in 1993 was between 18 and 20 kg. This par of
		-	4,	1-1	
		0			
s en)	1993	0,00	,636		
Egg	-	40,970,000	3,220,636	16.42	
for x 30		4	m	-	
Poultry for Eggs illions x 30 doze					brai lo igi 0.f
Poultry for Eggs (millions x 30 dozen)	992	2,000	,162	1	and to the set
-	-	39,41	3,098,162	17.00	Soya oil is the oil of preference and accounts for 80% of all far
		3	e	1	construction, followed by count seed oil. Casela oil has being
esth	diret			e slou	market by Olvebra from Rio Grande do Sul. Consumption of a
-	1993	000	2,461		its, relatively speaking, significant high mice.
Mca	-	3,130,000	9,302,461	47.43	
Poultry for Meat (tons)			Real La	1. 21 24 City	Preference for soya all will continue. The consumption of man
ultry (t		0			eventually substitute for jard.
Poi	1992	2,871,570	1,395	2	
	-	2,87	8,534,395	46.82	
			-		
		-			
-		ction	Feed	of Tota Feed imption	
		Production	Est. Feed Consumption	% of Total Feed Consumption	
	**	P	Con	Con	

Protein Meals

Macroelements in Domestic Feed Consumption (1993)

	Poultry	Poultry for Meat	Poultry	Poultry for Eggs	Sw	Swine	Dairy	Dairy Cattle	
Projected Production	o São cilipio	ton 3,130,000	40	40,97 million x 30 dozen		ton 1,300,000	15,1 b	15,1 billion litres	accora
Equivalent in live weight	entry Franci	ton 4,012,821	n, out r-IIIP ad take	w not		ton 1,625,000	lio ala	Danie	
Feed Consumption	in Cap	ton 9,302,461	s no s	ton 3,220,636	2%) 2%	ton 6,227,192	2% 1% 1%	ton 862,857	10.26
Macroelements Consumption	%	Total (t)	%	Total (t)	%	Total (t)	%	Total (t)	
Com	63.5	5,907,063	59.5	1,916,27 8	65.5	4,078,81 1	23.0	198,457	
Soya	25.0	2,325,615	17.0	547,508	17.0	1,058,62 3	60 50 1 1 1 1 1 1 1 1 1	8 PT 1 1	and a
Meat Flour	4.4	409,308	4.7	151,370	3.5	217,952	:	1	
Wheat Meal	1.2	111,630	6.3	202,900	8.8	547,993	23.0	198,457	
Nut Meal			1	1	1		5.0	43,143	101
Rice Meal	:		1	1		+ 122	10.0	86,286	
Cotton 40 Meal	1	1	1	1	-		20.0	172,571	0.120
Sorghum	3.5	325,586	3.5	112,722	3.5	217,952	7.0	60,400	e qui
Limestone	0.7	65,117	7.5	241,548	0.7	43,590	1.5	12,943	0.02.0
Salt	0.3	27,907	0.3	9,662	0.5	31,136	0.5	4,314	AAU ,
Bone Meal	0.2	18,605			0.3	18,682	1.0	8,629	1/ -
									٦

82

anola meal is not a known product as the consumption of canola is very small

Canola meal is not a known product as the consumption of canola is very small.

Industrial Usage of Vegetable Oils and Oilseed Products

Linseed oil - Production is exclusively for industrial use. Soybean oil - 70,000 tonnes are used for industrial products.

C. Country Imports - Oilseeds, Vegetable Oils & Protein Meals

Imports of oilseed products are exclusively handled by the private sector. Brazil, as a major producer and exporter of soya, is not a significant importer of oilseeds or its oils. There are no import quotas. Import tariffs are 10% across the border.

Canadian market share of approximately 0.16% (4,000 to 5,000 MT of canola oil).

Olvebra imports canola oil to be refined in Brazil.

Olvebra S.A. BR 116 km. 286 Eldorado do Sul - RS 92990-000 Tel: (051) 481-3099

D. Country Exports

The export of oilseeds and products is entirely carried out by the private sector. There are no subsidy programs.

MARKET OPPORTUNITIES FOR CANADIAN PRODUCT

Canola oil, imported from Canada and refined by Olvebra, has a final price much higher than soya oil and does not compete in consumption terms.

ACCESS

	Oilseeds	Crude Oil	Oilseed Meal	Refined Oil
Rape/Canola	10%	10%	10%	10%
Soya	10%	10%	10%	10%
Sunflower	10%	10%	10%	10%
Flaxseed	10%	10%	10%	10%
Sesame	10%	10%	10%	10%
Groundnut	10%	10%	10%	10%
Cottonseed	10%	10%	10%	10%
Palm Oil	10%	10%	10%	10%
Coconut	10%	10%	10%	10%
Olive	10%	10%	10%	10%
Other	10%	10%	10%	10%

A) TARIFFS / CUSTOMS & DUTIES

There are very few non-tariff barriers. There are no import quotas and phytosanitary requirements exist, but are no more restrictive than most other markets. With the implementation of the Siscomex (Import/Export licensing system), the licensing process is uncomplicated and takes no more than five working days.

Preferential treatment (0% import tariff) is given to countries belonging to Mercosul.

TRANSPORTATION

The main port of entry is Santos (São Paulo state), followed by the port of Paranaguá, Rio Grande and São Francisco do Sul. Santos has sufficient unloading and storage capacity/facilities.

Internal distribution is predominantly by highway transportation. Internal transportation costs are high and shipping costs from the Central-West region are estimated to be about US\$ 40 per metric ton.

INDUSTRY STRUCTURE

OILSEED CRUSHING & REFINING

Number of crushing plants by feedstock are listed below. Some of these plants have capability to crush more than one type of feedstock.

Soya: 107; Cotton: 20; Castor: 11; Corn: 7; Peanut: 6; Linseed/flaxseed: 5; Babassu: 5; Coconut: 2; Sunflower: 2; Rice husk: 2; Rapeseed: 2; Palm: 1

SVIIC.

STATE:	CAPACITY	%
Paraná	33,420	30.6
Rio Grande do Sul	26,238	24.0
São Paulo	19,403	17.7
Santa Catarina	6,020	at 5.5
Goiás	4,500	4.1
Mato Grosso do Sul	6,780	6.2
Minas Gerais	3,700	3.4
Mato Grosso	4,400	4.0
Pernambuco	700	0.6
Bahia	2,500	2.3
Others	1.695	1.5
TOTAL	109,359	100

Installed crushing capacity, by state follows (TPD).

Number of refineries, by feedstock, are listed below. Some of these refineries have the capacity to refine more than one feedstock.

Soya: 69; Cotton: 10; Castor: 3; Corn: 6; Peanut: 2; Linseed/flaxseed: 1; Babassu: 5; Coconut: 1; Sunflower: 1; Rice husk: 2; Rapeseed: 2;

STATE:	CAPACITY	%	CANNING	%
Sao Paulo	6,476	49.4	4,313	38.0
Paraná	2,290	17.5	2,110	18.6
Rio Grande do Sul	1,503	11.5	1,268	11.2
Goiás	415	3.2	905	8.0
Mato Grosso do Sul	350	2.7	695	6.1
Santa Catarina	445	3.4	645	5.7
Minas Gerais	600	4.6	600	5.3
Others	(1.043	7.9	817	7.2
TOTAL	13.122	100	11.353	100

List of other industry contacts (industry associations, government agencies).

Associação Brasileira das Indústrias de Óleos Vegetais ABIOVE SCS - Ed. Baracat, conj. 804 Brasília - DF 70309 Tel: (061) 321-0800 Fax: (061) 321-0171 Contact: Sávio Rafael Pereira - Economy and Statistics Coordinator

COMPOUND FEED INDUSTRY

C) List of other industry contacts (industry associations, government agencies).

Associação Nacional dos Fabricantes de Rações - ANFAR (feed producers association) rua Cláudio Soares, 160 - Pinheiros São Paulo - SP 05422-030 Tel: (011) 211-8514

FINANCING

There are no credit lines available for the financing of oilseed exports. The Canadian Embassy in Brazil is unaware of the use by competitors of concessional/subsidized credits in this area. They are also unaware of the use of aid programs such as US PL-480.

The Royal Bank and the Bank of Montreal have offices in Brazil.

For Further Information Contact:

Canadian Embassy Caixa Postal 00961 70359-900 Brasilia D.F. Brazil Tel: (011-55-61) 321-2171 Fax: (011-55-61) 321-4529

MEXICO OILSEED INDUSTRY

GENERAL OVERVIEW

The degree of technical expertise and competence within the edible oil industry is deemed to be marginally adequate. There are no serious processing, handling and storage facility constraints. The marketing infrastructure is a mixture of totally vertically integrated private firms, encompassing the operations of crushing, refining, packing, bottling and distribution to industrial and retail outlets, and a few companies performing a combination of crushing/refining or only one of the foregoing functions. The trend is toward full integration, with the gradual disappearance of firms that only perform a crushing operation. There is also a tendency toward the importation of crude oils for further processing and refining in Mexico. Vegetable oil for human consumption is marketed in Mexico through various types of retail outlets ranging from North American style super and mega markets and convenience stores, to small shops and government Conasupo stores supplying basic foodstuffs in the poorer urban and rural areas. Industrial users and food processors also account for a large proportion of consumption.

CHARACTERISTICS OF THE MARKET

A. Local Production

The primary government program instituted in 1953 to stimulate the production of basic crops was a policy of guaranteed prices. Oilseeds, including soybeans, safflower, sesame, cottonseed and copra were included in the program in 1971.

All guaranteed prices were eliminated in 1989, except for maize and beans. Commencing with the 1991/92 crop, the guaranteed price for soybeans was replaced by a "bargaining price" (which the processor must pay for his domestic supplies) negotiated between the growers, processors and the government, based on the growers' production cost. For the spring-summer crop cycle in 1993, the bargaining price for soybeans has been set at \$940.00 new pesos per tonne. The processor is reimbursed by the Secretaría de Agricultura y Recursos Hidráulicos (ASERCA - Apoyos y Servicios a la Comercialización Agropecuaria), the difference between his purchase cost (growers' cost of production) and the theoretical landed cost in Mexico of imported soybean (basis the Chicago Board of Trade cash price and freight, insurance and applicable duties and taxes).

In protection of domestic soybean and safflower producers, an ad valorem duty of 15% for soybeans and 10% for safflower seed has been established for imports of these products which take place during the domestic harvesting and marketing period (August 1st to January 31st for soybeans and October 1st to December 31st for safflower). All other oilseeds are exempt from ad valorem duty payment.

In January 1992, retail price controls were eliminated on corn oil and all vegetable oils. These products were allowed to freely fluctuate on the basis of supply and demand, and in competition with each other. The average retail prices (New Peso) of vegetable oils in Mexico City supermarkets in October, 1993 were as follows:

Olive oil	Italian 12.20/500 ml; 15.90 to 18.00/750 ml. 22.80/870 ml.; Spanish 13.90/750 ml; 20.30/900 ml.
Corn (maíz) oil	3.40 to 5.19/1 lt.
Safflower (cartamo) oil	not available
Sunflower (girasol) oil	2.75 to 3.10/1 lt.
Blended vegetable oil	2.20 to 3.14/1 lt.
(including canola)	

B. Domestic Market

Vegetable Oils & Fats

The per capita consumption of vegetable oils and fats in 1992 was similar to the previous year, estimated at 19.3 Kg. Total oils and fats consumed in 1992 was estimated at 1.7 million tonnes, broken down as follows:

25% animal fats, 75% vegetable fats of which 40% were consumed in solid form.

Consumer preference, even in the middle and upper income class, is based on price and habit. The most commonly consumed oil is a blend of soya, palm and canola oils. This blend is variously described as vegetable oil, cartamo (safflower) or sunflower (girasol) oil. The consumption level of domestically produced sesame seed oil, because of its prices, is very low.

Health concerns are becoming more evident in Mexico; however, the market continues to be very price sensitive and price, rather than health, remains the principal factor in purchasing decisions, both at the processor and retail levels.

Other oilseed products for Direct Human Consumption

Soybean oil, soya paste, soya milk substitute and soya drinks, soya flour and texturized soya protein are the only soybean products known to be produced in Mexico.

There is no human consumption of flaxseed or flaxseed products in Mexico.

Protein Meals

		Size a		wn of livesto	•	n bas gairia	
			(Millio	ons of Head)	d processing		
	Cattle	Hogs	Sheep	Goats	Chicken		Turkeys
					(Eggs)	(Meat)	
1988	33.8	15.9	10.1	5.8	115.4	118.6	8.8
1989	33.0	16.2	10.2	5.9	119.1	119.2	7.1
1990	32.0	15.2	10.4	5.8	115.2	118.8	7.0
1991(p)	31.8	15.9	10.7	6.0	122.2	124.8	6.8
1992(e)	32.4	13.8	10.6	5.9	142.2	166.2	6.7

(p) Preliminary; (e) Estimated

The consumption of protein meals has increased from an estimated 1.8 million tonnes in 1984 to about 2.7 million tonnes in 1991.

Proportion of Protein Meal Consumption

Poultry	Swine	Dairy	Beef	Aquaculture
35%	30%	24%	10%	1%

Soybean meal dominates the market (approximately 66%), although to some extent it has been displaced by lower cost meals extracted from canola and cottonseed. The protein meal market is very price sensitive, and although soybean meal is the preferred feed ingredient, rapeseed meal is very acceptable to the feed manufacturing and livestock industries, especially when it is competitive in price. Rapeseed is imported primarily for oil extraction, and in order to ensure its disposal in the feed manufacturing and livestock industries, Mexican crushers/refiners price rapeseed meal attractively and competitively with soybean meal.

Industrial Usage of Vegetable Oils and Oilseed Products

Domestic flaxseed production is estimated at under 3,000 tonnes per annum. Annual imports of oil and seed fluctuate significantly. In 1991 only 300,000 tonnes of flaxseed and 1.8 million tonnes of linseed oil were imported, with utilization of the crushed seed and imported oil being used in the production of oil based paints, fatty acids for plasticizers and linoleum. Both soybean and rapeseed oil have to some degree displaced the use of linseed oil in printing inks. Rapeseed oil is not used in plastics, fuels or lubricants. The bulk of vegetable oil production is used as edible oil, with a small proportion used in the production of detergents, soap and cosmetics. Severe crop damage was caused by flooding during the spring-summer cycle in 1992, resulting in a significant reduction in the volumes harvested.

C. Country Imports - Oilseeds, Vegetable Oils and Protein Meals

Oilseeds for crushing and refining, and crude and refined oil are imported directly by the user, for example, the oilseed processing firm or the vegetable oil refiner/packer.

Importers are required to apply for a phytosanitary "authorization" from the Secretaría de Agricultura y Recursos Hidráulicos which will specify the sanitary and certification requirements and conditions under which product may enter the country (for example, bulk grains and rolling stock must be fumigated at origin).

To facilitate the marketing of the Mexican soybean and safflower crop, and ensure a more remunerative price return for domestic producers, the government has placed a 15% ad valorem duty on imported soybean and 10% on imported safflower which is applied during the period August 1st to January 31st. The North American Free Trade Agreement when implemented will presumably phase out this informal seasonal tariff mechanism over a period of years.

Major Importers of Oilseeds, Vegetable Oils & Protein Meals

Sr. José Huidobro Financial Director Aceites y Proteínas El Calvario, S.A. de C.V. Km. 8.5 Carretera a Tehuacán Teotitlán 75859 San Pablo Tepetzingo, Puebla Tel: (238)30200,30341,30440 Fax: (238)30398

Lic. Alejandro Jiménez Robert Purchasing Director Aceites, Grasas y Derivados, S.A. de C.V. Vallarta 5106 Sector Juárez 45120 Guadalajara, Jal. Tel: (3)647-9000 Ext. 156 Fax: (3)621-7461

Srita. Guadalupe Arriaga Manager Agencia Mexicana de Productos, S.A. Durango 245-203 Col. Roma 06700 México, D.F., Tel: (5)514-4452, 514-4993 C.P. Ramiro Elizondo Elizondo Purchasing Manager Anderson Clayton & Co., S.A. de C.V. Div. Alimentos Balanceados Calle Nueva San Rafael x Vía a Tampico Col. San Rafael 67110 Guadalupe, N.L. Tel: (83)774-411, 774-412, 774-413 Fax: (83)774-410

Ing. Raúl Castro Cervantes Manager, Corporate Import Purchasing Arancia, S.A. de C.V. López Cotilla 2030 Col. Arcos Vallarta 44100 Guadalajara, Jal. Tel: (3)615-1212 Fax: (3)630-3479

Ing. Arturo Villaseñor Imports Manager Arancia Aceites La Gloria, S.A. de C.V.

López Cotilla 2030, Piso 1 Col. Arcos de Vallarta 44100 Guadalajara, Jal. Tel/Fax: (3)615-1212

Srita. Maricarmen Alvarez Chief, Import Purchases Chicle Adams, S.A. de C.V. División del Norte 3443 Col. San Pablo Tepetlapa 04620 México, D.F. Tel: (5)326-8300, 326-8350 Fax: (5)549-3126 Sr. Europue Samos Agunar
Purchasing Manager
Compailia Mexicana de Especialidale
Industriales, S.A. de C.V
Av. Principal 23
Col. Independencia
54900 Tabilan, Edo, de México
Tal. (5)872-7533, 872-7391
Pax: (5)872-3116

Ing Ricardo Conziliez Furchasing Manager Fabrica y Laboratorios de Alimentos Para Genaderia y Aviezitura, S.A. Poniente 146 #900 Col. Industrial Vallejo 02300 México, D.F Tel: (5)567-3811 Ext. 24, Fax. (5)56

Lie. Sergio Roanguez Macedo Director General Ganaderos Asociados de Quercium, S.A. Carretera Panamericana Ken. 6.5 76900 Quercitare, Qro. Tel: (42)160-054 Ext. 7, 160-478, 160-6: Fax: (42)163-933

> Lie, José Raui Sustayd Purchasing Manager Indusrial Meider, S.A. de C.V. Colina Aurea 2364 Col. Colinas de Atemajac 45170 Zepopin, Isl. Tel. (3)624-4286; Fax: (3)624-21

Sr. Enrique Sainos Aguilar Purchasing Manager Compañía Mexicana de Especialidales Industriales, S.A. de C.V. Av. Principal 28 Col. Independencia 54900 Tultitlán, Edo. de México Tel: (5)872-7533, 872-7391 Fax: (5)872-3116

Ing. Ricardo González Purchasing Manager Fábrica y Laboratorios de Alimentos Para Ganadería y Avicultura, S.A. Poniente 146 #900 Col. Industrial Vallejo 02300 México, D.F. Tel: (5)567-3811 Ext. 24; Fax: (5)567-0805

Lic. Sergio Rodríguez Macedo Director General Ganaderos Asociados de Querétaro, S.A. de C.V. Carretera Panamericana Km. 6.5 76900 Querétaro, Qro. Tel: (42)160-054 Ext. 7, 160-478, 160-033 Fax: (42)163-933

Lic. José Raúl Sustayd Purchasing Manager Industrial Melder, S.A. de C.V. Colina Aurea 2364 Col. Colinas de Atemajac 45170 Zapopan, Jal. Tel: (3)624-4286; Fax: (3)624-2809

Sr. Fabían Díaz Díaz Purchasing Manager La Polar Fábrica de Aceite Hidrogenado y Manteca Vegetal, S.A. de C.V. Manuel González 165 Col. Atlampa 06450 México, D.F. Tel: (5)583-3845, 583-4022 Fax: (5)597-9327 Ing, Arturo Villasefior imports Manager Armeia Acettes La Gion S A. da C V

Lopez Colilia 2030, Pao I Col. Arcos de Vallarta 44100, Guedatajana, Jal Tel/Fax: (3)615-1212 Srita, Manicument Alvanez Chief, Import Facotases Chief, Adama, S.A. de C.V

04620 México, IXF. Tel: (5)326-8300, 326-8350 Fax: (5)549-3126 Sr. Manuel García Rojas Purchasing Manager Pinturas Atlas Marlux, S.A. 146 Poniente #700 Col. Industrial Vallejo 02300 México, D.F. Tel: (5)567-1922 Ext. 26; 567-0678 Fax: (5)368-4349

Sr. Orlando Espinoza Purchasing Manager Universal de Valores, S.A. de C.V. Av. Principal por José Ma. Castro Tejedo s?n 97288 Merida, Yuc. Tel: (99)232-320 Ext. 156; 232-520, 248-935 Fax: (5)632-322, 632-309

Lic. Roberto Madrigal Juárez International Commercial Manager Formex Ybarra, S.A. 146 Poniente #658 Col. Industrial Vallejo 02300 México, D.F. Tel: (5)587-1077 Fax: (5)368-1751

Sr. Joaquín Ponce Azpiroz Commercial Manager Impulsora y Exportadora Nacional, S.A. de C.V. Av. Río Mixcoac 34, Piso 4 Col. Insurgentes Mixcoac 03900 México, D.F. Tel: (5)598-3598 Fax: (5)598-3690

Ing. Octavio Ribera López General Manager Comercializadora Indo-Quim, S.A. de C.V. Calle 13 No. 27-2 Col. San Pedro de los Pinos 03800 México, D.F. Tel: (5)516-6173 Fax: (5)598-2057

Promotional Activities of Competitors

The American Soybean Association maintains an office in Mexico City. Its executive officers participate in technical seminars organized in conjunction with livestock conventions and trade shows. They are also in contact with major importers, livestock associations and industrial companies that are potential customers for their products.

Competitive pricing is the main factor for suppliers of oilseeds and products in this market, although product quality is also an important element. In addition to low prices, the ability of Poland to completely capture the Mexican low erucic acid rapeseed market in 1990 and 1991 is due to the fact that Mexican crushers/refiners consider the Polish product to be equal in quality to canola, as well as having a more desirable light green color.

D. Country Exports

There are no government incentives, subsidies or credit programs to encourage the exports of oilseeds or products. Mexico's principal oilseed exports consist of sesame seed which is destined mainly to the United States, Holland, Australia, Canada and Israel. Occasional exports of soybeans, rapeseed and sunflower seeds occur, but these are small tonnages.

MARKET OPPORTUNITIES FOR CANADIAN PRODUCT

As long as Canadian oilseeds remain competitive in price and quality, there will be ready opportunities to sell to the Mexican market. The Mexican oilseed crushing/refining industry is perfectly aware that Canada represents a reliable source of supply for these products.

The principal marketing strategy weakness is that Canadian canola seed is not price competitive with Polish rapeseed. At the beginning of 1992 the price difference between canola and Polish rapeseed was US\$12 per MT. However, there has been no offer of Polish rapeseed since June of last year, due to a decline in rapeseed production in that country resulting from a severe drought. In the face of Polish intent to maintain its dominance in the Mexican market in the future with low priced rapeseed, some mechanism must be found to narrow the price differential and provide a supply service that Poland cannot match.

The establishment of a Canada/Mexico joint venture supply capability on the Mexican Pacific Coast which would receive and hold at a reasonable cost canola seed and canola oil shipments (which could also accommodate Canadian shipments of wheat, barley and other grain crops), would enable Canadian exporters to take advantage of the lower cost transportation route from the Prairies/Vancouver to the Mexican West Coast. From this storage facility grains and oilseeds could be supplied to the smaller Mexican crushers/refiners (as well as millers/food processors/maltsters/feed manufacturers/integrated livestock producer organizations) and those plants with limited storage capacity.

Under the present market conditions, and in view of the infrastructure established by certain grain traders on the Gulf coast where bulk grain from the U.S. is received by barge and stored for delivery to consumers inland, our potential for canola or canola oil are somewhat constrained. It is considered that a storage facility to service smaller users and those having limited storage capacity through the Pacific coast would give Canadian suppliers more latitude to compete more favourably with U.S. supply sources and recapture up to one-half of the total oilseed crushing market, provided that Canadian oilseed prices are also competitive. The prospects for exports of canola meal to Mexico are limited, in view of the supply of lower cost meal from Mexican crushers and the competition from US soybean meal. It is anticipated that under a free trade environment with the US and Canada over the long term, the production of oilseeds (soybean and safflower) in Mexico will decline significantly, signalling increased imports from foreign origins. Thus it is estimated that, depending on favourable price relationships, the import volume of canola seed and products could increase substantially. Should Canadian canola seed become competitive in price and regain some market share, an effort should be made to position it as a premium oil similar to olive oil. Olive oil retails for about \$20 new pesos per litre vis a vis the price of blended vegetable oils containing canola of about \$3.05 new pesos per litre. Even a small portion of this higher pricing margin would provide sufficient incentive and resources for the Mexican distributors and retailers to promote canola as a distinct health oil. However, this would not preclude the continued blending of canola oil with other vegetable oils in least cost formulations.

To market canola oil labelled as pure "Canadian Canola Oil" would entail investing in a promotional campaign via radio, television and specialized media to establish its superior health qualities in the minds of consumers, and restricting the use of the term exclusively to canola seed of Canadian origin. This would involve employing Mexican legal counsel and the consequent legal and promotional expenses.

ACCESS

lost of the intern	Oilseeds	Crude Oil	Oilseed Meal	Refined Oil
Rape/Canola	ex.	10%	15%	20%
Soya *	15%	10%	15%	20%
Sunflower	ex.	10%	15%	20%
Flaxseed	ex.	10%	15%	20%
Sesame	ex.	10%	15%	the oil hundred he int
Groundnut	and the second second	10%	es Codurupo) or s	20%
Cottonseed	ex.	10%	15%	20%
Palm Oil	i) bit ci trioina	10%	soverement is al	20%

A) TARIFFS / CUSTOMS & DUTIES

Coconut	I have any of	10%	sondictons, and in	20%
Olive	la londoque trava	10%	and the shift of shift	20%
Safflower *	10%	10%	15%	20%
Samower	10/0	and the second se		dia non out

ex. = exempt; asterisk (*) = applicable during time periods indicated in this report. Source: Ley del Impuesto General de Importación

The Secretaría de Agricultura y Recursos Hidráulicos Plant Health Directorate is putting forward a new regulation in which all grain crops and rolling stock must be fumigated at origin, to ensure that there is no entry and/or propagation of undesired plant diseases or pests through the agency of imported agricultural crops.

Other than the above, we are not aware of any other non-tariff barriers to trade in grain crops, including oilseeds.

Mexico does not extend any preferential treatment to other suppliers. All nations are given equal treatment under the Ley del Impuesto General de Importación.

TRANSPORTATION

Main ports of entry into Mexico are located on both the Pacific and Gulf coasts. The following table shows the grains/oilseeds storage and throughput capacity currently existing in Mexican ports:

Port of Entry	Grains/Oilseeds Storage Capacity '000 tonnes	Annual Throughput Capacity	
Tampico (Gulf of Mexico)	27	1680	
Veracruz (Gulf of Mexico)	25	1620	
Veracruz (Gulf of Mexico)	14	840	
Tuxpan (Gulf of Mexico)	10	720	
Coatzacoalcos (Gulf of Mexico)		384	
Progreso/Mérida (Gulf of Mexico) Mazatlán (Pacific Coast)	20	960	
Guaymas (Gulf of California)	204	8604	

Bulk edible oil handling facilities are installed at the ports of Veracruz and Tampico. Storage facilities both at ports and inland are either government-owned (Almacenes Nacionales de Depósito and Bodegas Rurales Conasupo) or private. Oilseed crushers/refiners, compound feed manufacturers and large integrated livestock operations generally have some storage capacity as part of their infrastructure. The trend is to the privatization of all government-owned storage facilities. The government is also providing concessions to private sector

companies for the construction and operation of additional bulk storage and handling facilities in all the major ports in the country. Some of this new capacity will also handle imports/exports of grain products.

The internal distribution network from port of entry to processing plant is done by truck and rail. Oilseed and grain products in bulk, vegetable oil and meal are moved by both truck and rail, inland from ports and border crossings to crushers/refiners and feed manufacturers.

There are no apparent transportation/distribution constraints that would affect Canadian capacity to serve the Mexican market for imported oilseed and other grain products.

INDUSTRY STRUCTURE

Oilseed Crushing and Refining

The current oilseed crushing capacity is estimated at 5.95 million tonnes (with less than 50% utilization), while refining capacity is estimated at 1.3 million tonnes. Forty-five (45) independent firms and subsidiaries of holding companies or "grupos" own 78 crushing plants (20 of these plants are not operational) and 35 refining plants. The largest of these holding companies is Grupo AGYDSA, including Patrona, Hidrogenadora Nacional, Anderson Clayton & Co. (AC&C is refining imported crude oil); Grupo El Zapote-La Junta; RAGASA; Grupo Industrial Aceitera; Oleaginosas del Sureste, S.A. de C.V.; Productos de Maíz, S.A. and Arancia.

The oil processing industry is privately owned. Crushing plants previously owned and operated by Conasupo, have all been sold to the private sector. With few exceptions such as Anderson Clayton and Productos de Maíz, S.A. which are subsidiaries of American firms, most of the industry is owned by Mexican interests.

Most of the international companies which trade in oilseeds and grain products have offices in this market, or offer their products via a local agent or representative.

The most important industry contacts in this market are the following:

Lic. Miguel Machuca Director General Consejo de la Industria Aceitera Mexicana, S.C. Lord Byron No. 706 Col. Bosque de Chapultepec 11580 México, D.F. Tel: (5)281-2797 Fax: (5)281-1462 Lic. Enrique García Gámez President Asociación Nacional de Industriales de Aceites y Mantecas Comestibles, A.C. Praga No. 39, 3er. Piso Col. Juárez 06600 México, D.F. Tel: (5)533-2847/533-2859 Fax: (5)525-5124

Sr. Antonio González Ortíz President Cámara Nacional de la Industria de Aceites, Grasas y Jabones Melchor Ocampo No. 193, Torre A, 801 Col. Verónica Anzures 11590 México, D.F. Tel: (5)260-6589 Fax: (5)260-6925

Cámara Nacional de la Industria de Aceites, Grasas y Jabones Rosario No. 836 Col. Jardines del Bosque 44520 Guadalajara, Jalisco Tel: (3)622-8076/622-5655 Fax: (3)622-3163

Cámara Regional de la Industria de Aceites, Grasas y Similares de Occidente Francisco Rojas González No. 9, 3er Piso 44600 Guadalajara, Jalisco Tel: (3)616-3080/616-4033 Fax: (3)616-4033

OTHER OILSEED PRODUCTS

There are an estimated seven (7) producers of vegetable shortening and five (5) margarine producers in Mexico. The principal producing companies are:

Anderson Clayton & Co., S.A. de C.V. Jaime Balmes No. 11 Torre C - Plaza Polanco Col. Polanco 11510 México, D.F. Tel: (5)580-5858 Fax: (5)395-7179

Marga de México, S.A. de C.V. (Div. of Anderson Clayton & Co.) Escape No. 23 Fracc. Industrial Alce Blanco Naucalpan de Juárez, Edo. de México Tel: (5)576-4933/358-9433

Carrancedo Alimentos, S.A. Av. Ceylán No. 493 Col. Industrial Vallejo 02300 Azcapotzalco, México, D.F. Tel: (5)567-6222/567-6229/567-6942 Fax: (5)368-1533

Cremería Americana, S.A. de C.V. Mártires de la Conquista No. 92 Col. Tacubaya 11870 México, D.F. Tel: (5)516-3035/271-5388 Fax: (5)271-5820

Hidrogenadora Nacional, S.A. de C.V. Río Lerma No. 150 Fracc. Industrial San Nicolás 54030 Tlalnepantla, Edo. de México Tel: (5)565-0133 Fax: (5)390-5216

There is no information available on the market share, plant capacity, production, etc. of these companies. The oilseeds products sector is privately owned.

As in the case of oilseed crushers/refiners, the by-products industry is served by agents or representatives of international suppliers and/or traders.

Compound milling capacity is estiis estimated at around £500 tonno

INDUSTRY STRUCTURE

COMPOUND FEED INDUSTRY

The compound feed industry is comprised of approximately 53 privately owned companies which operate 89 plants that manufacture "balanced animal feeds", including a few cooperatives. There are also 18 manufacturers/suppliers of feed supplements and ingredients serving this industry.

Compound milling capacity is estimated at 7,250 tonnes per month, while the current output is estimated at around 6,500 tonnes per month.

Purina, S.A. de C.V., Av. Reforma No. 295-25, 06500 México, D.F., a subsidiary of the U.S. Ralston Purina firm, is estimated to have about one-third of the commercial compound feed market. Malta, S.A., Av. Universidad No. 2069 Norte, Monterrey, N.L. has approximately one-quarter of the market. La Hacienda, S.A. de C.V., Homero No. 1804, Col. Morales, 11510 México, D.F. has 15%; and Anderson Clayton & Co. about 10%. The latter company is a subsidiary of the British firm, Lever Bros. The integrated livestock sector also produces about 2 million tonnes of animal feed per year of its own use in feed mills operated by large livestock and poultry producers, as well as some regional and state livestock producers associations. An example is Bachoco, El Trasgo and El Calvario which are the largest broiler and egg producers in Mexico, with a feed milling capacity of close to 100,000 tonnes per month each, and regional swine producers associations which co-operatively own and operate feed mills to supply their members.

The trend is strongly towards the production of feed by the livestock and poultry producers, with a corresponding decline each year in the market share of the feed milling firms such as Purina, La Hacienda, etc.

The compound feed industry is served by domestic manufacturers of feed supplements and ingredients, as well as producers or wholesalers of oilseed meals, feed grain products (wheat, corn, sorghum, etc.). For imported ingredients, the industry purchases from the agents or representatives of foreign suppliers domiciled in Mexico.

The principal industry contacts of the compound feed industry are:

Asociación Nacional de Fabricantes de Alimentos Pecuarios Balanceados, A.C. Paseo de la Reforma No. 107, 7o. Piso Col. Tabacalera 06030 México, D.F. Tel: (5)535-0553/566-3465 Fax: (5)535-7102 Cámara Nacional de la Industria de Transformación (CANACINTRA) Sección de Alimentos Balanceados para Animales Av. San Antonio No. 256, 7o. Piso Col. Ampliación Nápoles 03840 México, D.F. Tel: (5)563-3400/611-3047 Fax: (5)598-9467

Cámara Regional de la Industria de Transformación de Jalisco Sección de Alimentos Balanceados para Animales Washington No. 1920 Col. Moderna 44190 Guadalajara, Jal., México Tel: (3)612-0381/610-3393 Fax: (3)611-1207

FINANCING

The common method of payment/financing for imported oilseeds and oil is payment basis an irrevocable and confirmed letter of credit in favour of the seller. Oil or seed is generally not sold on the basis of credit terms extended by the seller. Price, rather than financing, is the crucial factor in this market at the present time.

The availability of Commodity Credit Corporation financing under the GSM 102/103 enhances the competitive advantage of U.S. soybeans exports to this market. U.S. soybean oil shipments to Mexico are eligible for assistance under the Export Enhancement Program. As well, subsidized European rapeseed oil purchases and the apparent willingness of Poland to market its rapeseed in Mexico at prices substantially lower than international oilseed prices, are all overwhelmingly important factors in this very price sensitive market.

Although Canadian banks (Royal Bank of Canada; Bank of Montreal; Bank of Nova Scotia and Canadian Imperial Bank of Commerce) have representatives in Mexico, only Mexican banks are currently permitted by law to provide and perform the usual banking services. With the advent of the North American Free Trade Agreement, U.S. and Canadian banks may be allowed to do commercial banking operations in this country. Export Development Corporation financing is available to Mexican buyers through certain Mexican commercial banks.

OTHER COMMENTS AND TIPS FOR CANADIAN OILSEED EXPORTERS

It is essential to have an agent or representative in the marketplace, capable of closely monitoring the situation and advising on potential sales opportunities. Without such a contact in Mexico, Canadian oilseed exporters will find it difficult, if not impossible, to penetrate the market. Canadian oilseed exporters who have had a degree of success in selling product to Mexico have invariably worked through a local agent or representative.

It is also expedient to maintain contact with industry associations and chambers, particularly to notify such organizations regarding supply capabilities, product quality, prices, etc. Such information generally reaches the membership through bulletins and other media services provided by industry associations.

For Further Information Contact:

Canadian Embassy Apartado Postal 105-05 11580 Mexico, D.F. Mexico Tel: (011-525) 724-7900 Fax: (011-525) 724-7982

PERU OILSEED INDUSTRY

GENERAL OVERVIEW

Peru is a growing market for vegetable oils and related products, which are supplemented by an important local production of fish oil.

CHARACTERISTICS OF THE MARKET

A. Local Production

Government policies: There are no subsidies for any sector of the industry.

Prices are fixed by offer/demand. There is a free market, raw materials and finished products can be imported by any private or government owned company. The policies depicted will remain unchanged for the foreseeable future.

B. Domestic Market

Consumption per capita in Peru is about 8.5 Kg. of vegetable oils and fats. Present consumption is broken down in approx. 45% animal fats/oils; 25% vegetable fats/oils and 30% solid.

Consumption of margarine is increasing slowly. In the lower and middle lower classes there are preferences for the consumption of lard and blended (compounded) vegetable and fish oils. In the upper middle and upper classes there is preference for the consumption of vegetable oils, specially those with reduced or no-cholesterol content. Due to a growing consciousness about the health-related benefits of vegetable oils, its demand tends to increase, and is limited only by the reduced purchasing power of the population. There is a growing trend toward the use of soya oils.

Other Oilseed Products for Direct Human Consumption

Only fats and oils prepared from soya beans are locally consumed. A very small quantity of tofu and soya sauce is offered at Chinese and Japanese restaurants and almost none at the retailer's level. Flaxseed is not consumed in Perú.

Protein Meals

Size and breakdown	of livestock indus	stry (number of h	nead):
Beef Cattle	4,250,000	Poultry	65,500,000
Dairy Cows	618,000	Goats	1,823,000
Sheeps	12,610,000		
Hogs	2,516,000		

The pattern of consumption for protein meals is approximately: 80% poultry, 15% cattle and hogs, 5% other.

Mainly cotton seed (paste) meals and soya bean cake are used in Perú. Peruvian oil producers are beginning to use canola oil; however, crude soybean oil and soymeal are still the most popular. Canola or flax meal are not consumed locally.

A substantial reduction of the terrorist activities in Peru's country areas is creating favorable conditions for the expansion of the livestock industry and hence the consumption of protein meals.

Industrial Usage of Vegetable Oils and Oilseed Products

Linseed oil: Pharmaceutical products, soaps,

Rapeseed oil: Canned fish, meat processing

Soybean oil: Dairy products, chocolates, processing of fruits and vegetables, plastic industry.

Other vegetable oils and oilseed products: None

Country Imports - Oilseeds, Vegetable Oils & Protein Meals

Imports are handled by private firms. Most purchasing is done by direct invitation to different suppliers. In some cases they call international tenders. There are no restrictions related to the importation. No import licenses are required. The trend to reduce custom duties continues.

Most oilseed products exported from Canada to Peru have been donations from CIDA. These donations have reached the sum of C\$18.0 million for the 91/92, 92/93 and 93/94 fiscal years. The Peruvian Government sells the oil donated to the oil refining plants and the funds are used for social security relief programs. Since the habit of using canola oil has already been created, it is anticipated that the market will continue using it once the CIDA program is over.

List of Major Importers

Industrias Pacocha S.A Paseo de la República 3705 Lima 27 - Perú Phone: 402944 - Fax: 408346 Cia. Oleoginosa del Perú S.A (COPSA) Av. Argentina 5027 Callao 1 - Perú Phone: 525570 - Fax: 519170

> Cia. Industrial Perú Pacífico S.A Jr. Antonio Miroquesada 260 Piso 3 Lima 1 - Perú Phone: 287840 - Fax: 314037

None of these companies are importing from Canada, however Industrial Peru Pacifico is looking at the possibility of launching a new product line using canola oil.

Promotional activities of competitors.

Use of sales agents/representatives with good contacts with owners of oil plants.

Letters of Credit Payable at 180 days are accepted from good clients.

Good communications and close relationship between the U.S Soya Producers Association and the Oilseeds Committee of the National Society of Industries (Perú).

Country Exports

Peru exports only fish oil and fishmeal. These exports, as all other, benefit from certain draw-backs related to production. Neither subsidies nor export taxes are applicable to Peruvian exports. Raw materials may be imported temporarily tax exempted- if the final product is to be exported.

MARKET OPPORTUNITIES FOR CANADIAN PRODUCT

Canada's short-term potential in this market would be around 10,000 MT/year, while the long-term potential might exceed the 25,000 MT/year.

Weaknesses of Canadian oilseed products:

- Lack of serious promotional efforts
- Lack of local sales agents
- Lack of incoming missions from government officials or producers
- Lack of advertising campaign regarding great benefits of canola oils.

Strengths of Canadian oilseed products:

Good awareness by local edible oil producers regarding excellent quality of canola oil as a result of donations from CIDA.

Recommended Canadian actions and market development activities are: 1) Implement a true promotional campaign of canola oil to correct the weak points mentioned, and 2) Continue with the CIDA program.

ACCESS

-

	Oilseeds	Crude Oil	Oilseed Meal	Refined Oil
Rape/Canola	15	35.70	35.70	35.70
Soya	15	35.70	35.70	35.70
Sunflower	15	35.70	35.70	35.70
Flaxseed	15	35.70	35.70	35.70
Sesame	15	35.70	35.70	35.70
Groundnut	15	35.70	35.70	35.70
Cottonseed	15	35.70	35.70	35.70
Palm Oil	15	35.70	35.70	35.70
Coconut	15	35.70	35.70	35.70
Olive	15	35.70	35.70	35.70
Other	15	35.70	35.70	35.70

A) TARIFFS / CUSTOMS & DUTIES

There are no non-tariff barriers and other import barriers.

TRANSPORTATION

Main ports of entry are Callao, Paita, Matarani and Ilo. However, 80% of all imports are landed at the Port of Callao.

The Port of Callao has a population of 1,000,000 inhabitants and it is only 6 miles from Lima. Both cities have so expanded that it might well be thought of as a suburb of Greater

Lima. Callao is a separate constitutional province. Bulk cargoes: unloaded at Pier 9 where there are 2 portable conveyor belts that deliver less than 100 MT/hour. Suction tubes on mobile hoppers and pneumatic towers are used sometimes. Products can be piled on the quay for 22 hours. A good point to mention is that the Callao Port Authority, from airmail copies of the stowage plan, hatch list and manifest, can organize in advance the discharge and the allocation of the goods to the correspondent storage places, sheds, yards, etc.

For storage of goods the port has 10 sheds, capacity 14,848 sq meters and 73,708 sq meters of open yards. There are 6 portable belts for ores and 2 for fishmeals. There are 3 pneumatic towers for discharging grain and 6 weight-bridges. There are a number of mobile cranes. Vegetable oils are discharged to tank trucks.

Port of Paita: This port's chief exports are from the fishing industry. The imports are general cargo (including containers), cereals, fertilizers and vegetable oil in bulk. The port is located in the northern coast of Peru and its coordinates are Lat. 4 degrees 40' Long. 81 degrees 15' W.

Bulk grain is discharged by 2 suction tubes on a mobile hopper to trucks at a rate of about 80 MT/hours. The storage silo capacity is 9,000 tons.

Port of Ilo: This port has a good harbour and is of easy access. There is no heavy weather and very little swell, except from June to September. A one knot current sets northwards up the coast. The port is located in the southern coast of Peru and its coordinates are Lat. 17 degrees 38' 23" S. Long. 71 degrees 25'W.

Fish oil and vegetable oil in bulk is unloaded at the Petro Perú oil terminal over a 6" line at 90 MT/hour. The tank capacity ashore is 2,400 tons.

The Port of Matarani: This port is for the hinterland around Arequipa and for the in transit cargo to and from Bolivia. A railway connects the port with the interior. The coordinates of this port Lat. 17 degrees 00" Long. 72 degrees 06'W. Bulk grain is dicharged at berth A or B by a mobile pneumatic tower with 2 tubes each delivering an average of 100 tons/hour to an endless belt running at eaves level along the roofs of sheds 2 and 3 to shed 4 where there are 27 storage bins for bulk grain with total capacity of 20,000 tons.

Internal distribution network: 95% of all imports are distributed by road (trucks). 60% of all imports are sold in Lima.

INDUSTRY STRUCTURE

OILSEED CRUSHING & REFINING

The following companies supply approximately 80% of the market. All three are private, the first two are partly owned by foreign investors:

Industrias Pacocha S.A Paseo de la República 3705 Lima 27 - Perú Phone: 402944 - Fax: 408346

Cia. Oleoginosa del Perú S.A (COPSA) Av. Argentina 5027 Callao 1 - Perú Phone: 525570 - Fax: 519170

Cia. Industrial Perú Pacífico S.A Jr. Antonio Miroquesada 260 Piso 3 Lima 1 - Perú Phone: 287840 - Fax: 314037

Peru's total crushing capacity is 1,200 MT while its refining capacity is around 650,000 MT. Aside from the 3 main producers, there are 10 other smaller producers that make up for the 20% of the total production.

The distribution of edible oils is done through a large number of wholesalers, stocking distributors, commissioned agents and retailers (supermarkets, food stores, etc.).

List of other industry contacts (industry associations, government agencies).

Sociedad Nacional de Industrias Comité de Aceites Address: Los Laureles 365 Lima 27 - Perú Phone: 422460 - Fax: 403395

OTHER OILSEED PRODUCTS

The same companies indicated in previous paragraph process margarine and vegetable shortenings. Total capacity is 80,000 MT. No local companies are involved in further processing of soyfood products, linseed oil or other oilseeds.

COMPOUND FEED INDUSTRY

The following companies supply approximately 75% of the market's needs. They are all private and some are owned by foreign investors:

Molinera San Martin de Porres S.A Jr. Bartolomé Ferreyros 230 Lima 31 - Perú Phone: 817530 - Fax: 822990

Molinos Mayo S.A Av. Primavera Este 120 Of. 310 Lima 33 - Perú Phone: 356498 - Fax: 365670

Molinos Takagaki S.A Av. Alfredo Mendiola 1201 Lima 31 - Perú Phone: 329540 - Fax: 715057

Avícola El Rocio S.A Av. Paseo de la República 3074, piso 10 Lima 27 - Perú Phone: 401842 - Fax: 408279

Nutrinal S.A Manuel Irribarren 1325 Lima 34 - Perú Phone: 413121 - Fax: 408795

Molinos Excelsior - Eugenio Cogorno Av. Venezuela 120 Callao 1 - Perú Phone: 650778 - Fax: 657017

Purina Perú Panamericana Norte Km. 17.5, Los Olivos - Perú Phone: 853575 - Fax: 852410

Molinos La Nacional Av. Almte. Grau 328 Callao 1 - Perú Phone: 290536 - Fax: 690044 The total production capacity is around 1,200 MT. Aside from the 8 majors producers indicated there are 10 other smaller producers.

List of other industry contacts (industry associations, government agencies).

Sociedad Nacional de Industrias Comité de Alimentos Balanceados Los Laureles 365 Lima 27 - Perú Phone: 422460 - Fax: 403395

FINANCING

Method of payment: Normal method of payment is irrevocable and confirmed Letter of Credit. Credit terms for country available from EDC: EDC has line of financing for Perú through Corporación Andina de Fomento (CAF) only.

Use of aid and subsidy programs

- US PL 480
 - CIDA/CARE PERU: Donations of canola oil for
 - 91/93 period: C\$18.0 million

Canadian or International banking institutions represented in the country.

- Citybank (USA)
- Credit Lyonnais (France)

OTHER COMMENTS AND TIPS FOR CANADIAN OILSEED EXPORTERS.

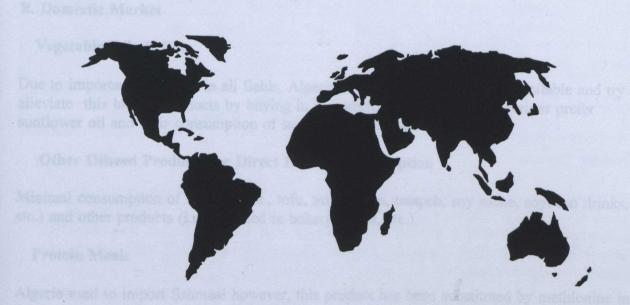
The donations of canola oil from CIDA, have created a good awareness among local producers of edible oils about its excellent characteristics. This should be capitalized on by starting a strong promotional effort that includes seminars, incoming and outgoing missions and appointing of local agents.

For Further Information Contact:

Canadian Embassy Casilla 18-1126 Correo Miraflores Lima, Peru Tel: (011-51-14) 44 40 15 Fax: (011-51-14) 44 43 47

SECTION D

AFRICA, MIDDLE EAST AND ASIA REGION



The total production capacity is around 1,200 MOLASIde from the s majors produced indicated there are 10 other smaller producers

List of other industry contacts (industry associations, government agenues).

Sociedad Nacional de Industrias Comité de Alimentos Balanceados MOIDERes AZEA CIVA TEAZ ELICITE , ADIRTA Lina 27 - Pará Phone: 422460 - Fax: 403395

FINANCING

Method of payment: Normal method of payment is increacible and continues Letter of Credit. Credit terms for econtry available from EBC: EDC has live of financing for Peol through Corporación Andina de Pomento (CAF) only.

ALGERIA OILSEED INDUSTRY

GENERAL OVERVIEW

Algeria does not produce oil domestically, it imports crude oil for its national needs. While there is no oilseed production, there are some trial areas of approximately 3000 acres. During 1993, Entreprise Nationale des Corps Gras (ENCG) undertook an experiment and planted some 3,000 acres in oilseeds such as sunflower, canola and carthame. This experiment was not a success because of the drought. Each kind of seed requires a specific rate of rain fall. The experiment will be renewed during the year 1993-94.

CHARACTERISTICS OF THE MARKET

A. Local Production

The Ministry of Agriculture and ENCG are encouraging farmers to grow oilseeds. There are no price supports and subsidies for the moment. This sector, however, is considered to be one of the government's development priorities in the future.

B. Domestic Market

Vegetable Oils & Fats

Due to important shortages in all fields, Algerians buy whatever they find available and try to alleviate this lack of products by buying in big quantities for storage. Algerians prefer sunflower oil and their consumption of sunflower oil is increasing.

Other Oilseed Products for Direct Human Consumption

Minimal consumption of soyfood (i.e., tofu, miso, natto, tempeh, soy sauce, soybean drinks, etc.) and other products (i.e., flaxseed in bakery goods, etc.).

Protein Meals

Algeria used to import fishmeal however, this product has been substituted by methionine in the case of poultry production, and in the case of the dairy and beef industries they use barley concentrates, vitamins, oligo-elements and green forage.

Vitamins are mixed in animal feeds. The industry also intends to import high protein alfalfa in 1994. In the past Algeria imported canola but has stopped due to budgetary reasons. Soymeal is very well known and used.

Industrial Usage of Vegetable Oils and Oilseed Products

Algeria purchases crude linseed oil from the Rotterdam market for use in paint manufacture.

C. Country Imports - Oilseeds, Vegetable Oils & Protein Meals

Imports are generally undertaken by government agencies. The ENCG imports oils through restricted consultation and sometimes international tenders.

Priority is given to exporting countries that have lines of credit. The former government set up a special committee named "Comité Ad Hoc" and all imports had to go through this committee which was the only one entitled to decide. This committee created long delays and was not welcomed by businessmen. We expect that this committee will be disbanded.

Canadian % share of market has been nil in past four years. ENCG used to import from Canada when there was a line of credit with BADR. ENCG is ready to import from Canada whenever an aid program or subsidies are proposed by its financial institutions.

List of Major Importers in Algeria

(ENCG)	Entreprise Nationale des Corps Gras, 13 avenue Mustapha Sayed El-Ouali Alger
(EDIPAL)	41, chemin Fernane Hanafi Hussein-Dey, Alger
(ENAPAL)	Entreprise Natationale d'approvisionnement en produits alimentaires, Palais des Expositions, Pins maritimes, Alger

D. Country Exports

The government encouraged ENCG in exporting some of their oilseeds products such as glycerine, fatty acids, and flakes of soap. Some tariffs, customs and duty barriers are not applicable to ENCG in order to enhance and encourage it in their exportation program which generates hard currency. ENCG exports mainly to Tunisia, Morocco, Italy and Germany. It is expected that these exports will increase in the future.

MARKET OPPORTUNITIES FOR CANADIAN PRODUCT

Algerians have already purchased vegetable oils from Canada; they know about the quality of the Canadian product which was highly appreciated. Algeria is a substantial market for oils and Canadians have been able to win important contracts when there is a line of credit that covers edible products and goods.

The Canadian Embassy in Algeria is planning to organize a mission on agriculture in Algiers. The oilseed sector will be included and interested Canadian companies will be invited to participate.

ACCESS

tors such as	Oilseeds	Crude Oil	Oilseed Meal	Refined Oil
Rape/Canola	3% + 7%	3% + 7%	NA	25%
Soya	3% + 7%	3% + 7%	NA	25%
Sunflower	3% + 7%	3% + 7%	NA	25%
Flaxseed	3% + 7%	3% + 7%	NA	25%
Sesame	3% + 7%	3% + 7%	NA	25%
Groundnut	3% + 7%	3% + 7%	NA	25%
Cottonseed	3% + 7%	3% + 7%	NA	25%
Palm Oil	3% + 7%	3% + 7%	NA	25%
Coconut	3% + 7%	3% + 7%	NA	25%
Olive	3% + 7%	3% + 7%	NA	25%
Other	3% + 7%	3% + 7%	NA	25%

A) TARIFFS / CUSTOMS & DUTIES

* THEY USE THE SAME TARIFFS FOR ALL OILSEEDS

There are some standards and specifications to be respected. Since the Chernobyl disaster, a certificate is required to ensure that products are not irradiated.

The exchange rate is a problem because of the devaluation of the dinar.

TRANSPORTATION

Main ports of entry are Ghazaouet, Oran, Algiers, Bejaia, and Annaba. Trucks are the main transportation used for internal distribution.

INDUSTRY STRUCTURE

OILSEED CRUSHING & REFINING

There is no oilseed crushing domestically, but Algeria has oil refineries with a daily capacity of 1500 tonnes. Algeria also has five soap factories, one factory for margarine and four vegetable oil factories. The manufacturing facilities all belong to ENCG. Transfer of technology is needed.

When the product is imported, it goes directly to ENCG and then to distributors such as EDIPAL (there are 36 EDIPAL all over the country) and two big stores named EDG (Entreprise de Distribution des Galeries, 12 in total).

Industry Associations and Government Agencies

Fond de Participation Agro-Alimentaire ENAPAL

Margarine/ghee, vegetable shortening, soyfood products and other domestics companies involved in further processing of oilseeds products, including industrial products.

Huilerie Raffinerie Savonnerie d'Alger 2 rue de Grasse Nouveau Port d'Alger Tel : 65 18 62/65 Tlx : 65 050, 60 056

1, rue de Gao Arrière Port Tel : 65 08 52/65 63 77 Tlx : 65 096

Raffinerie Margarinerie de Sig 7 Boulevard Frantz Fanon, SIG Tel : 06 86 91 70 to 73 Tlx : 22 933

Raffinerie Savonnerie de Maghnia CCG de Maghnia BP 71, Route de Tlemcen Tlemcen Tel : (07) 30 44 44/30 78 26 Tlx : 18 018 Raffinerie Savonnerie de Béjaia BP 98 Quatre chemin, Béjaia Tel : 05- 92 02 13 Tlx : 83 032

Complexe Corps gras de Béjaia Route des Aurès BP 406, Béjaia Tel : 05- 22 33 11 to 14 Tlx : 83 914

COMPOUND FEED INDUSTRY

Office National des Aliments de Bétail (ONAB) 4 chemin s de Kouba Gué de Constantine Tel : 58 91 15 Tlx : 62 368 Fax : 58 62 19 --Government company with national capital

UNICOFAB 4 lot des Orangers Villa No.4 BP 187 Vieux Kouba Tel/Fax : 58 02 86 --Private Association of all private manufacturers of animal feed.

Products are imported by ONAB which distribute them to direct users. There are many private companies which manufacture animal feed products. These companies can be contacted through UNICOFAB (address listed above).

FINANCING

Lines of credit, US GSM, subsidized credit.

US PL-480, EC export aid, US EEP program and lines of credit

Canadian or International banking institutions represented in the country.

Banque Nationale de Paris (BNP) Crédit Lyonnais BAMIC - Banque Arabe du Maghreb pour l'Investissement et le Commerce BARAKA Bank

OTHER COMMENTS AND TIPS FOR CANADIAN OILSEED EXPORTERS.

Canadian oilseed exporters should answer all Algerian inquiries in this sector. In the past, although Canadian manufacturers are notified regularly on all tenders, there were few responses. It is therefore not surprising that Canadian industry is no longer consulted by importers. Algeria may offer many opportunities for oilseed product exports and technology transfer. The Algerian Government has recently announced its code d'investissement. This document is very liberal and there will be a major change towards foreign investment in Algiers. It is recommended that Canadian exporters take an aggressive lead, in order to develop a niche market in this country.

For Further Information Contact:

Canadian Embassy P.O. Box 225 Gare Alger, Algiers Algeria Tel: (011-213-2) 60 66 11 Fax: (011-213-2) 60 59 20

INDIA OILSEED INDUSTRY

GENERAL OVERVIEW

India's total 1992/93 oilseed production reached a record level of 20.63 million tonnes, due to generally favourable weather conditions. According to trade circles, oilseed production was in the level of 23.0 million tonnes. Most of the increase was in peanut (ground nut), soybean, and sesameseed, while rapeseed production declined marginally due to fall in planted areas. The total vegetable oil production was recorded at around 5.8 million tonnes, 12 percent higher than last year. Except small commercial imports of about 30,000 tonnes of palm oil in the beginning of the year, plus 80,000 tonnes of donated oils, India was able to meet its needs from domestic sources, in 1992/93. Imports in 1993/94 are forecast to remain at low levels. Vegetable oil consumption in 1992/93 increased by about 8 percent, due to larger availability and lower prices. Per capita consumption in 1992/93 is estimated at 7.3 kg/year.

CHARACTERISTICS OF THE MARKET

A. Local Production

The government's oilseed production policy has been to achieve self-sufficiency in vegetable oils in order to curb the out-flow of foreign exchange for oil imports. While there are no incentives and subsidies for oilseed production, the government announces support prices for oilseeds to ensure that the farmer gets a reasonable price for their product.

Efforts are being made to promote domestic palm production as it is very high yielder of oil. Planted area is also being increased for sunflower production. Thrust has been given to postharvest technology on oilseeds. The target is to become fully self-sufficient in edible oils by the end of the century.

B. Domestic Market

Vegetable Oils & Fats

i) Fats & Oils consumption per capita = 7.3 kgs per year, broken down as follows:

Vegetable oils - 6.5 kg Ghee/butter - 0.8 kg Animal fats - Not used

Consumer preferences are fast changing from vanaspati ghee to refined vegetable oils. Preferences change from state to state, for example, groundnut oil, cottonseed oil and sesame seed oil is used more in southern states; groundnut oil is preferred more in western states (Gujarat, Maharashtra, Rajasthan); while mustard oil is liked more in eastern and northern (Gujarat, Maharashtra, Rajasthan); while mustard oil is liked more in eastern and northern states. People are becoming more and more health conscious and consumption of refined safflower and sunflower oils is fast increasing.

Other Oilseed Products for Direct Human Consumption

While actual consumption figures are not available, there is a small consumption of soyamilk, tofu, soya flour, and soya nuggets. Flaxseed is not used for human consumption. Further scope for increase in oilseed products for direct human consumption seems to be limited.

Protein Meals

As per 1982 livestock census India's livestock population was as follows:

192 million
70 Million
95 Million
49 Million
10 Million
3 Million

Fish (annual production -tonnes) 4.2 million. (Marine - 2.5 mmt) (Inland - 1.7 mmt)

Meal consumption for each sector is not available. India consumes the residual supply of lower quality or less exportable meals like rapeseed meal. Oilseed meal use in the dairy industry is limited. However, poultry sector has registered about 20% growth in the past decade leading to steady increase in the production of compound poultry feed.

Canola and flax meal are not used. Soyabean meal, peanut meal and cottonseed meal are more common meals. Although rapeseed meal production is increasing rapidly because of high erucic acid contents, its utility as feed ingredient is rather limited, both in the domestic market and abroad.

Some special livestock breeding programmes are in progress in many states in India, as a result of which the population of cattle is growing leading to increased utilization of quality oilmeals. India's total oilmeal production in 1992/93 was about 11.5 million tonnes.

Industrial Usage of Vegetable Oils and Oilseed Products

Linseed oil - Used in paint and linoleum industry.

Other vegetable oils and oilseed products - Some castor oil is also used in paint industry. Soap industry is a large consumer of vegetable oils in India.

C. Country Imports - Oilseeds, Vegetable Oils & Protein Meals

Import of edible oils into India is canalized through a government agency, State Trading Corporation of India Ltd (STC). STC imports on behalf of the Ministry of Food & Civil Supplies for supply through the Public Distribution System, and on behalf of the National Dairy Development Board for the market intervention programme.

Although import of oilseeds is allowed by the STC and another government undertaking, Hindustan Vegetable Oils Corporation Ltd (HVOC), they have never imported oilseeds for crushing, due to lack of handling facilities at the Indian ports and to protect the interests of the farmers.

Under the recent liberalization policy of the government, large actual users of vegetable oils are allowed to import their requirement directly. Complete de-canalization of edible oils is in the cards.

In the last three years, India has imported only palm oil from Malaysia, although some quantities of soyabean oil and canola oil have come under aid programmes.

List of Major Importers

- Godrej Soaps Ltd., Pirojsha Nagar, Eastern Express Highway, Vikhroli, Bombay 400 079. Phone: 022-517 1861 Fax: 022-517 1525.
- Hindustan Lever Ltd., 165/166 Backbay Reclamation, Bombay 400 020. Phone: 022-287 0622 Fax: 022-287 1968.
- The Tata Oil Mills Co. Ltd., Bombay House, Homi Mody St., Bombay 400 001. Phone: 022-204 9131 Tlx: 011-4880.
- Ganpati Exports Ltd.,225 D Lower Circular Road, Calcutta 700 020. Phone: 033-47 5296 Fax: 033-47 0702.

At present there is no import of vegetable oils on commercial terms from Canada. Most of the international trading companies have their offices in India to keep close contacts with the buyers.

Government has launched various programmes to become self-sufficient in vegetable oils, and by the Year 2000 India hopes to be self-sufficient. There is a continuous downward trend in imports of vegetable oils after 1988-89. This trend is likely to continue.

D. Country Exports

There are no subsidies or incentives for export of oilseeds. Any incentives/subsidies look unlikely in the near future.

MARKET OPPORTUNITIES FOR CANADIAN PRODUCT

There is no short and long-term potential for Canadian exports of oilseeds/veg. oils.

ACCESS

A) TARIFFS / CUSTOMS & DUTIES

Fish (ann astropolitika Marine - 2.5 mink)	Oilseeds	Crude Oil	Oilseed Meal	Refined Oil
Rape/Canola				
Soya	All oil	seeds the	duty is 85%	ad valorem
Sunflower	All veg	oils by	STC duty is	45% a.v.
Flaxseed	All veg.	oil by	end users	duty is 85%
Sesame		-filestration from	General Parts	Manabadamatalite .
Groundnut	a Specific a	and an and a second s	1274 535 (1222 - 253 (1.464	1033893809 400 420
Cottonseed	visoi	House, Housi)	s Co. Liff. Bornbay	in lio stat off
Palm Oil	0832-	4 9131 The OI	001. Phone: 022-2	St., Dombay 40
Coconut	production of a	Telebro Sembar	Chebyo (1 C. 222, br	
Olive			a series and the series of the	
Other		1		3

Note: Import duty on end user imports is likely to be reduced to 55% ad valorem in the near future.

TRANSPORTATION

Mostly Bombay and Kandla ports are used for edible oil imports. Bombay (Nava Sheva) is the largest port in India having all modern handling/storing facilities.

Generally by road truck transport. In case of bulk oil, road tankers are used.

INDUSTRY STRUCTURE

OILSEED CRUSHING & REFINING

There are 1057 oilseed processing units registered with the Solvent Extractors' Association of India. Following are some of the leading companies:

- Allana Oil Mills, 4 Allana Road, Colaba, Bombay 400 039
 Phone: 022-287 4455 Fax: 022-204 4821 (Capacity: Oilcake
 150 MT/day, Rice Bran oil 120 MT/day).
- Nav Maharashtra Chakan Oil Mills, 74 Mittal Chambers, Nariman Point, Bombay 400 021. Phone: 022-202 1068
 Fax: 022-22 8549 (Oilcake 500 MT/day, Rice Bran oil 180 MT/day).
- Alpine Solvex Ltd., 10-11 Yashwant Niwas Road, Indore 452 003. Phone: 0731-37365 Fax: 0731-430370 (Oilcake 700 TPD).
- Hanuman Minor Oils Pvt Ltd., Urla Industrial Area, Raipur 439 221. Phone: 0771-323554 Fax: 0771-323754 (Oilcake 300 TPD, Rice Bran 250 TPD, Expander 250 TPD).
- M.P. Oil Extraction Ltd., P.O. Box 1, Malaviya Path, Raipur 492 001. Phone: 0771-533429 (Oilcake 250 TPD, Rice Bran 150 TPD, Expander 350 TPD, Refinery 50 TPD).

- Shriram Agro Tech Industries Ltd., Chhota Malsapura, Post Siya, Dewas (M.P.). Phone: 07272-83272 Fax: 0731-443558 (Indore). (Oilcake 600 TPD, Expander 550 TPD).
- Tristar Soya Products Ltd., 1111-A Raheja Chambers, 213
 Nariman Point, Bombay 400 021. Phone: 022-204 7515,
 Fax: 022-287 4648 (Oilcake 1000 TPD, Rice Bran 500 TPD,
 Expander 500 TPD, Refinery 100 TPD).
- Rajasthan State Cooperative Oilseed Growers Federation Ltd. (Tilam Sangh), Nehru Sahakar Bhawan, Bhawani Singh Road, Jaipur 302 001. Phone: 0141-515665 Fax:0141-515137.

There are 50 associations of vegetable oil industry. Major processors' association are:

- The Solvent Extractors' Association of India, 142 Jolly Maker Chamber No.2, 225 Nariman Point, Bombay 400 021. Phone: 022-283 0089 Fax: 022-283 0123.
- The Soyabean Processors Association of India, Scheme 53, A.B. Road, Indore 452 008. Phone: 0731-440765 Fax: 0731-443 254.
- The Gujarat Oilseeds & Extraction Industries Association, 4/5 Bhaktinagar Society, Rajkot 360 002. Gujarat. Phone: 0281-31941.
- The Rajasthan Oil Industries Association, 208 Navjeevan Complex, Station Road, Jaipur 302 006. Phone:0141-75865.
- The Minor Oilseeds Processors Association of India, 25 Ganesh Chandra Avenue, Calcutta 700 013. Phone: 033-262510.

OTHER OILSEED PRODUCTS

There are about 150 units manufacturing vegetable ghee. Some of the major units are:

Ballarpur Industries Ltd., Yamuna Nagar 135 001. (Capacity 30,000 TPA) - Private.

- United Vanaspati Works (P) Ltd., Manjholi, Nalagarh, (Himachal Pradesh). 30,000 TPA. Private.
- Kashmir Vanaspati Ltd., 13 Industrial Complex, Bari Brahmana, Jammu 181 133. 15,000 TPA. Private.
- Hindustan Vegetable Oil Corporation, G.T. Road, Chheharta, Amritsar 143 104. 60,000 TPA. Govt.
- Amrit Banaspati Co. Ltd., Chandigarh Road, Rajpura. 141 003. 30,000 TPA. Private.
- Rajasthan Vanaspati Products Ltd., Mansingh House Bhilwara 311 061. 30,000 TPA. Private.
- Modi Vanaspati Manufacturing Co., Modinagar 201204. 30,000 TPA. Private.
- Shriram Foods & Fertilizer Industries, Shivaji Marg, New Delhi 110 015. 54,000 TPA. Private.
- Rasoi Limited, 12 Govt. Place, Calcutta 700 069. 30,000 TPA. Private.
- Hindustan Lever Ltd., 165/166 Backbay Reclamation, Bombay 400 020. 56,700 TPA. Private.
- Wipro Ltd. Amalner 425 401. 30,000 TPA. Private.

List of Other Industry Contacts

- The Indian Vanaspati Producers" Association, 908-909, Padma Tower I, 5 Rajendra Place, New Delhi 110 008. Phone: 011-572 4310.
- The Vanaspati Manufacturers' Association of India, 903, Akashdeep Bldg. 26-A Barakhamba Road, New Delhi 110 001. Phone: 011-331 2640.
- The Indian Soap & Toiletries Makers' Association, Raheja Centre, Free Press General Marg, Bombay 400 021. Phone: 022-224115.

- The Rajasthan Vanaspati Producers' Association, A-26(E), Kantichandra Road, Bani Park, Jaipur 302 006. Phone: 0141-67486.
- The Oil Technologists' Association of India, Nawabganj, Kanpur 208 002. Phone: 0512-241067.

COMPOUND FEED INDUSTRY

There are 166 member feed producers of the Solvent Extractors Association. Some of the large companies are:

- Allana Chemicals & Oils (India) Pvt Ltd., 4 J.A. Allana Road, Colaba, Bombay 400 039. Phone: 022-287 4455.
- Godrej Agrovet Limited, Eastern Express Highway, Vikhroli, Bombay 400 079. Phone: 022-517 0597 Fax: 022-509189.
- Prestige Feed Mills, 30 Jaora Compound, M.Y.H. Road, Indore 452 001. Phone: 0731-464201 Fax: 0731-466716.
- Glaxo India Ltd. Agrivet Farm Care Division, Dr A.B. Road, Worli, Bombay 400 025. Phone: 022-493 3871.
- I.T.C. Limited, Agri Business Division, 31 Sarojini Devi Road, Secunderabad 500 003. Phone: 0842-83 4675. Fax: 0842-82 4476.
- Venkateshwara Hatcheries Pvt Ltd., Pune-Panshet Road, P.O. Girinagar, Pune 411 025. Phone: 0212-442244.

List of other industry contacts (industry associations, government agencies).

- The Compound Livestock Feeds Manufacturers' Association of India, 111 Mittal Chamber, 228 Nariman Point, Bombay 400 021. Phone: 022-202 6103.

FINANCING

All imports are made against letter of credit. Oilseeds are not imported into India. Under US PL-480 Title 2 and 3 some quantities of soyabean oil were received. Some quantities of canola are also imported under CIDA aid programme.

Bank of Nova Scotia, Canada; Citibank, USA; Grindlays Bank; Standard Chartered Bank, UK; Hongkong & Shanghai Bank; Bank of America; Banque National de Paris, France.

OTHER COMMENTS AND TIPS FOR CANADIAN OILSEED EXPORTERS.

India is no longer an attractive market for Canadian exporters of oilseeds and edible oils.

For Further Information Contact:

Canadian High Commission P.O. Box 5207 New Delhi India Tel: (011-91-11) 687-6500 Fax: (011-91-11) 687-6579

PHNANCING

Manufacture Dand Rani Park Intring 302 006

All imports are made against letter of credit. Oilseeds are not importediated hades alight US PL-480 Title 2 and 3 same quantities of soyabean oil were received. Some quantities of canola are also imported under Cliphy dishprogramming notaiges? A attigolouther 100 add 700162-2120 aready for any other of the second too and the second too and the second too and the second the second to and the second to an any second to an any second to an and the second to an any sec

Bank of Nova Scotia, Camda; Citibank, USA; Grindlays Bank; Standard Chartered Bank, UK; Hongtong & Shanghai Bank; Bank of America; Banquoribitionalists Balanfinneropymoo

There are 16628333909333 gallang wand and Deron rest as a summer and the of the

India is no longer an attractive market for Canadian experients of ojisceds and edible oils. Allana Chemicals & Oils (abril 194 (abril 194 and analis)

Road Colaba Bombey 400 039. Phone: 022-267 4455.

For Further Information Contact:

Codrej Agrovet Limbel, Feetern Express trighters, vinnen, reaction and the Canadian High Centraliston Phone: 0:2-517 0997 Far: 622-509189.

Prestige Feed Mills, 30 Jacra Compound, M.Y.H. Rosd, Indone 452 001 Phone: 0731-464201 Fax: 0731-466716923-783 (11-19-119) :isT

Glazo India Ltd. Agrivet Fann Care Division, Dr A.B. Road, World, Bombay 400 025, Phone: 012-493 3371.

IT.C. Limited, Agri Business Division, 31 Sarolini Devi Road, Scenarizationad 500 (103, Phone: 0842-53 4675) Fas: 0842-53 4676

Vesteren vers Hatcheries Portied, Puer-Paraba Rand, a

Las of order have a subjects (industrie appointions, so your appoint).

The Groupsend Liverstein Ponds Martingents' Association of bound 111 Minut Chamber, 228 Numman Pond, Investory 400 221, Physical 012-202 6103.

•

12081

IRAN OILSEED INDUSTRY

GENERAL OVERVIEW

Iran, with a population of about 60 million (1992 census), is a market with high potential for oilseed products. Over 25 years ago, an aggregate industry was formed to produce oilseeds in Iran with the aim of providing the country with its needs for cooking oil. In spite of this, after so many years, 90% of raw material needed to supply the existing refining factories is being imported.

CHARACTERISTICS OF THE MARKET

A. Local Production of oilseeds

Total production of 400,000 MT has been estimated till end of following Iranian year (mid March 1994), including:

Sunflower	80,000 MT
Soybean	155,000 MT
Cottonseed	150,000 MT
Sesame	25,000 MT
Safflower les	s than 1,000 MT

ORDC (OILSEED RESEARCH & DEVELOPMENT COMPANY) is the executive authority for most of the policies, supports and assistance in regard to oilseeds set by the government. ORDC is a company owned by the Iranian vegetable oil producers, in private and semi-private sectors in close relation with the ministries of Industries and Agriculture.

Every year the government announces a guaranteed price to the farmers to purchase sunflower, soybean and cottonseed from them. If the farmers are not able to sell their production at the market rates, the ORDC will buy the total unsold quantities at the price set by the government. Therefore, in this situation, the ORDC, although a private entity, is acting to a certain extent as governments would in other countries. However, all the plannings for oilseeds development is under supervision of the Ministry of Agriculture.

Seeds, fertilizers and insecticides are distributed to the farmers by the ORDC at subsidized rates (provided by the government). Technical assistance and provision of the required agricultural machinery are also offered by the ORDC.

There are no strict environmental controls over the farmers.

B. Domestic Market

Vegetable Oils & Fats

Animal fats make up less than 5% of total fats and oils consumption. Annual consumption of vegetable oil is 11.3 kgs per capita and is estimated to increase to 12.3 kgs by 1994. Total annual consumption of butter is about 80,000 MT, lard is zero and margarine is very little.

Iranians prefer hydrogenated shortenings at present but consumption of liquid vegetable oils is encouraged by the government and ORDC through awareness campaigns on TV and printed media. The response from the public is relatively slow because the prices of liquid vegetable oils are higher than those of hydrogenated products. In general, sunflower and corn oils are the favourite nation wide.

Other Oilseed Products for Direct Human Consumption

Granulated and powdered soyfood are being used in the salami, sausages and hamburger industries. Packed soyfood is also sold in supermarkets to be mixed with meat. Soy sauce and soybean drinks do not exist in this market.

Sunflower, sesame and ground nuts are sold commonly as dried edible seeds in confectioneries. Olive oil is used in salad dressing and fresh olives are widely consumed by Iranians.

Protein Meals

Size and breakdown of livestock industry is not available at this time. Soy meal is used in poultry industries, cotton seed meal for cattle and sunflowerseed meal for aquaculture. Hog production does not exist in Iran.

Canola is not known by the public at all. Production of rapeseed is very limited and is less than 400 MT per year, but recently is under research and development.

Industrial Usage of Vegetable Oils and Oilseed Products

Linseed oil is only used in paint industries.

C. Country Imports - Oilseeds, Vegetable Oils & Protein Meals

Total imports of crude oilseeds are about 600,000 MT per year. Major imports of crude oilseeds are handled by Governmental Trading Company (GTC), affiliated to the Ministry of Commerce. Private firms such as vegetable oil producers import non refined oil in smaller quantities for their own production. The Central Bank of Iran (CBI) imports vegetable oils in

case of emergency and shortages in the country. GTC has occasionally announced international tenders.

According to the article no. 16 of the law governing the import of food, beverages and cosmetics, release of these commodities out of customs requires the following certificates:

- Suppliers health certificate
- Suppliers consumption expiry date
- Disinfectant certificate by supplier (soyfood for poultry)
- Import certificate by The Ministry of Health which requires the analysis formula and the name of preservatives
 - ISIRI (Institute of Standards and Industrial Investigation of Iran) certificate

Crude oilseeds are exempted from customs duties because their import is widely done by GTC (about 90% of the imported volume) and also due to the fact that the import licenses are granted on the basis of the official exchange rate (Rls. 70 per US\$ while the current floating rate is above Rls 1,600). Changes in the import regulations can always be expected.

List of major importers

 Governmental Trading Company (GTC)

 Add: No. 185 Gharani Ave., Tehran

 Tel:
 009821 882 7121-8

 Fax:
 83 53 33

 Tlx:
 212369/213842/213720

 222830/222831/214163 GTC IR

Vegetable oil and shortening producers list

NO.	NAME & ADDRESS	CONTACT	PRODUCTION 1992 / MT		OWNERSHIP
NU.	oil is 11.3 kgs per capita and is estimated assumption of butter is about \$0,000 MT.	to increase to 12.3 and is zero anothing	HYDROGE NATED	OIL	
1	Etka Organization. Bastion St., Imam Khomeini Ave. Tehran Tel: 640 1102 / 681491 Fax: 640 1102 Tlx: 22400 ETKA IR	Mr. Bourbour, Managing Director	24492	386	Government The Ministry of Defence
2	Behshahre Vegetable Oil Co. Km. 12 Old Karadj Rd. Tehran Tel: 6490595-8 Tlx: 212559 PAN IR Fax: 6409053	Mr. Mirmortazavi, Managing Director	115510	42729	Public Joint Stock
3	Pars Vegetable Oil Co. # 483, Hafez St. Tehran Tel: 671012 -17 Fax: 678584	Mr. M. Dadash, Managing Director	77406	28629	Government Shahid Foundation
4 miliowa miliowa	Jahan Vegetable Oil Co. # 14 Sahand St., Dr. Beheshti Ave., Tehran Tel: 864069/863617 Fax: 868845	Mr. Rajab zadeh, Managing Director	55228	ma <u>lor</u> in	Government Shahid Foundation
5	Shokoofeh Vegetable Oil Co. Third floor, Bank Tejarat bldg, Southern side of Park Shahr, Tehran	Mr. Darzi, Managing Director	2011	009821 83 53 1	Bank Tejarat, (Commercia Bank)
6	Fazle Nayshabour Mfg Co. # 14, 6th, Sepahboud Gharanie Ave. Tehran Tel: 825729 / 837635 Fax: 831497	Mr. Ghasemiieh, Managing Director	17352	NoBalesco NoBalesco Marie No	Private
7 2004 10 200	Keshto Sanat Shomal 4th floor, #151/1 Shahid Asgari Alley, Felestin Ave., Tehran Tel: 646 5835/646 6088 Fax: 641 7827 Tlx: 21 57 66	Mr. Nezami, Managing Director	23191	and is it	Private
8	Golnaz Vegetable Oil Co. # 77 Ghaem-Magham Farahni St. Tehran Tel: 837490-1 / 8829719 / 835898 Fax: 837488	Mr. Karimi, Managing Director	25768	-	Private
9	Margarin Vegetable Oil Co. # 1/57, Koushk St., Ferdowsi Sq. Tehran Tel: 835015-17 Fax: 8826183	Mr. Kahinpour, Managing Director	40783	8952	Public Joint Stor
10	Naab Vegetable Oil Co. P.O. BOX 16765 - 1885 Tehran	Mr. Mehrvarzan, Managing Director	12581	524	Public Joint Stor

NO.	NAME & ADDRESS	CONTACT	PRODUCTION 1992 / MT		OWNERSHIP	
Varkel	g Channels		HYDROGE NATED	CIL OIL	ACC	
11	Nargess Shiraz Vegetable Oil Co. P.O.Box: 71455-645 Tehran Tel: 837487-91 / 835898 Tlx: 212522 SAHA IR Fax: 837488	Mr. Sadrnejad, Managing Director	101338	4222	Private	
12	Naz Esfahan Mfg Co. 6th floor, Bldg # 14, Sepahbod Gharani Ave., Tehran Tel: 837635/882 5729 Fax: 831497	Mr. Movahedian, Managing Director	22984	1998	Private	
Total:			518644	87433		

D. Country Exports

No exports of oilseeds exist due to the shortage of the local production. Cooking oils and shortenings are exported as this is highly encouraged by the government.

MARKET OPPORTUNITIES FOR CANADIAN PRODUCT

There is a fruitful future for Canadian oilseed products in Iran; subject to continuous presence in the market and competitive prices. It is difficult to penetrate the market in the short-term, but through persistent effort Canada may have its own share.

There are no weaknesses and strengths of Canadian oilseed products known by the market. A group of people in the vegetable oil industry who participated in the Oilseed Congress in Saskatchewan (Summer 1993) are trying to provide facilities for Canadian oilseed products to sell in the market. They believe that in addition to obtaining import licences for Canadian products, price wise it would be difficult for Canada to compete with other countries.

Other than all the above actions which are highly recommended, providing more information for the clients would be useful. A direct contact with the authorities in the country such as the following organizations will be useful:

- The Ministry of Health, Treatment & Medical Educations
- Iran Standards & Industrial Research Institute (ISIRI)
- GTC (Government Trading Company)
- The Ministry of Commerce, Department of Internal Commerce
- The Ministry of Industries, Department of Food, Medicine & Health Products

- The Ministry of Agriculture
- Food Industries Experts Society
- OPDC (Oilseeds Production Development Co., Inc.)

ACCESS

	Oilseeds	Crude Oil	Oilseed Meal	Refined Oil
Rape/Canola	0	0	0	25
Soya	0	0	0	20
Sunflower	0 .	0	0	20
Flaxseed	0	0	0	35
Sesame	0	0	0	75
Groundnut	10	20	20	30
Cottonseed	0	0	20	25
Palm Oil	0	0	-	30
Coconut	100	150	100	150
Olive		100	Canadian of level 1	100
Other	50	25	20	25

A) TARIFFS / CUSTOMS & DUTIES, All in percentages

Above figures are based on CIF prices.

TRANSPORTATION

Main ports of entry

- Southern Iranian Ports such as, Bandar Abbas, Bandar Imam Khomeini, Bandar Bushehr.
- Unloading capacity is sufficient for the imports and there are enough storage facilities for the goods.

Railways and road transportation networks exist to deliver imported goods to the refining factories. There are no particular constraints.

INDUSTRY STRUCTURE

OILSEED CRUSHING & REFINING

Marketing Channels

Products distributed among buyers are in two categories:

- subsidized, raw material imported by the government at official rate and subsidized, sold by governmental coupons.
- free prices, distribution provided by the manufacturers own means and usually through wholesalers.

List of Other Industry Contacts (industry associations, government agencies).

ORDC (Oilseed Research and Development Company) 146 Ghaem Magham Farahani Ave., Tehran - Iran Tel: 882 5259/83 87 84 Fax: 832696 Tlx: 215665 Contacts: Mr. Saffarpour, Managing Director Mr. Parhami, Technical Manager Mr. Shahidi, Research Manager

FINANCING

Method of payment is usually irrevocable letter of credit (unconfirmed) or cash on delivery (seldom).

Canadian or International banking institutions represented in the country.

Standard Chartered BankLloyds Bank

For Further Information Contact:

Canadian Embassy P.O. Box 11365-4647 Tehran, Iran Tel: (011-98-21) 62 26 23 Fax: (011-98-21) 62 32 02

INDUSTRY STRUCTURE

- The Ministry of Agriculture
- Food industries toperts bociety
- OFDC (Oilseeds Production Development Co., Marin'i 114 of Original Autority and Autority

Marketing Chennels

ACCESS

- A) TARIFFS / CUSTOMS & Dangescate in the suggest of another boundhist stoubord
- entitienten, new monored by une government er officiel mit and subsidized, sold by government of characteristic lie and characteristic li

Method of payment is usually inevocable letter of credit (uncerfittingd) or cash on delivery mode. (soldom).

For Further Information Contact:

TRANSPORTATION

madian or international banking institutions represented in the count

MOROCCO OILSEED INDUSTRY

GENERAL OVERVIEW

Moroccan vegetable oil production consists principally of sunflowers, cottonseed, and to a lesser extent soybeans and rapeseed. Morocco continues its policy to become self-sufficient in vegetable oil in order to save hard-earned foreign exchange. High support prices to farmers have been the principal vehicle to encourage more oilseeds production. This policy has resulted in significant production gains over the last few years, however weather patterns remain the limiting factor toward attaining pre-set goals. Therefore, imports of vegetable oil will remain strong for several years. Last year imports were around US\$100 million, accounting for nearly 8% of total Moroccan agricultural imports.

CHARACTERISTICS OF THE MARKET

A. Local Production

Government support in the oilseeds sector is centred primarily on increasing planted area and production of sunflowers. The government agency, Compagnie Marocaine de Commercialisation des produits Agricoles (COMAPRA) is responsible for purchasing all oilseed crops produced in Morocco, at a fixed rate. The Government pays COMAPRA on average 412 dhs/MT eq to CDN\$58 of seed it purchases. It is estimated that every litre of vegetable oil (excluding olive oil) produced from locally-produced oilseeds benefits from a subsidy of 6.75 dhs eq CDN\$0.95. The subsidy per litre for domestically produced oil is inordinately higher than the per litre subsidy on imported oil because of the high support prices paid to local farmers. The government of Morocco estimates that subsidies attributed to vegetable oil output totalled US\$61 million in 1992.

Some sources indicate that Moroccan oilseed production could average around 300,000 MT by the end of the 1990's. This figure was calculated by projecting an increase in area planted to 250,000 hectares coupled with an increase in yields owing to better growing techniques and better seed, and continuing high support prices to farmers to encourage more oilseed production.

B. Domestic Market

Vegetable Oils & Fats

Consumer preference is more toward sunflower, rapeseed and soybean oil because they are subsidised by the government.

Other Oilseed Products for Direct Human Consumption

Consumption of products other than sunflower, rapeseed and soybean oil is very limited in Morocco.

Protein Meals

The potential for meal consumption in Morocco is very high. Morocco has a livestock population of over 13.5 million sheep, 3.3 million cattle, and 5.3 million goats. Around 90% of mixed feed production is geared to the poultry sector.

Locally produced meals are dominated by sunflower meal. Canola and flax meal are not well known. Soymeal has the better market image.

Total capacity of all industrial feed mills in Morocco is placed at 900,000 MT annually. Even though imports of protein meals no longer require a licence, meals are subjects to a restrictive reference pricing system. This coupled with the imposition of a custom duty of 12.5% and an import tax of 12.5% brings the actual imported price of meals to a prohibitively high level. Quantities imported in the future will depend on the government ability to liberalize its imports structure.

C. Country Imports - Oilseeds, Vegetable Oils & Protein Meals

Crude vegetable oil is contained in list "A" (the unrestricted import list). However, in practice, imports are tightly controlled and are purchased based on tenders issued by the Ministry of Commerce and Industry (MCI). A commission made up of ministry officials and industry representatives is charged with selecting offers made by licensed brokers and their local agents. Tenders issued by MCI are optional type and origin. Morocco buys either soybean or rapeseed oil and countries of origin are principally the United States and France. Import duties are 12.5% ad valorem, with an additional 12.5% import tax.

The Government of Morocco continues to indicate its desire to liberalize some of the internal structures governing the oilseed market, and fulfil commitments to the world bank. The policy and program consists of 3 parts; liberalizing the marketing and processing of vegetable oil, liberating imports, and eliminating the subsidy to the consumer.

List of Major Importers

The Burapro (Bureau d'Approvisionnement), a subsidiary of ONA manages the actual importing of crude oil and is responsible for distributing the oil to refineries based on pre-set quotas. Import duties are 12.5% ad valorem, with an additional 12.5% import tax.

Burapro
2, rue Mohamed Smiha 4 ème étage
Casablanca
Tél (2) 31.75.90
Fax (2) 31.77.49
M. Mohamed Rahmaoui Responsable du Bureau

D. Country Exports

The only edible oils exported by Morocco are olive oil and fish oil. To our knowledge no subsidies or support systems are available to encourage export as prices in the international market are firm.

MARKET OPPORTUNITIES FOR CANADIAN PRODUCT

Potential for Canadian exports of vegetable oil to Morocco is considerable. Major obstacle, however, is lack of adequate financing programs which are necessary to compete in this market. Another obstacle is that Canadian products are known to be of high quality, and this market is more a price buyer than a quality buyer.

ACCESS

A) TARIFFS / CUSTOMS & DUTIES

	In Contraction			
29 min Pie	Oilseeds	Crude Oil	Oilseed Meal	Refined Oil
Rape/Canola	7.5	12.5	12.5	32.5
Soya	7.5	12.5	12.5	32.5
Sunflower	7.5	12.5	12.5	32.5
Flaxseed	7.5	12.5	12.5	32.5
Sesame	7.5	12.5	12.5	32.5
Groundnut	7.5	12.5	12.5	32.5
Cottonseed	7.5	12.5	12.5	32.5
Palm Oil	7.5	12.5	12.5	32.5
Coconut	7.5	12.5	12.5	32.5
Olive	7.5	12.5	12.5	32.5
Other	7.5	12.5	12.5	32.5

Currently, there are no quotas and phytosanitary certificates required. Imports of oilseeds are subject to licensing from the Ministry of Commerce and Industry (MCI). The MCI settles quantities to be imported, calls for tenders, supervises imports, processing, and distribution of oilseeds.

TRANSPORTATION

The main port of entry is the port of Casablanca which can accommodate vessels of up to 12,000 MT. Unloading capacity as well as storage facilities are considered to be adequate. Internal distribution network from port of entry to plant is done either by railways or truck. Transportation / distribution is not a limiting factor affecting Canadian capacity to serve this market.

INDUSTRY STRUCTURE

OILSEED CRUSHING & REFINING

Current crushing capacity in Morocco is 300,000 MT per year. The huge private consortium ONA owns the 2 oilseed crushers in Morocco. The largest crusher, SEPO (Société d'Exploitation des Produits Oléagineux), has a crushing capacity of 240,000 MT/year and it is located in Casablanca. The only other crusher is SIGO (Société Industrielle des Graines Oléagineuses) located in Kenitra. This plant has an actual annual capacity of 60,000 MT with a plan to expand capacity to 120,000 MT if demand remains high.

Crushers

Société d'Exploitation des Produits Oléagineux (SEPO)
2, rue Caporal Corbi
BP 3094 - 20320 Casablanca
Tel.: (2) 35.43.30 / 35.43.31 / 35.43.29 / 35.43.27
Fax.: (2) 35.40.97
Tlx.: 250.76
Attn: Mohamed Hamdouch, Directeur Général

 Société Industrielle des Graines Oléagineuses du Gharb (SIGOGHARB)
 Quartier Industriel, BP 168, Kénitra
 Tel.: (7) 36.58.03
 Attn: Said Oulhana Idrissi, Président Directeur Général

Refineries

Lesieur Afrique-Unigral Cristal

1, rue Caporal Corbi BP 3095 - 20320 Casablanca Tel.: (2) 35.46.36 Fax.: (2) 35.43.31 Attn: Mohamed Hamdouch, Directeur Général

Oléagineux du Gharb (Oléor)

Rue 13 quartier industriel Tel.: (7) 36.24.66 / 36.42.93 Fax.: (7) 36.36.83 Tlx.: 919.23 (OLERKEN) Attn: Mohamed Elhaddad, Directeur Général

Huileries de Meknes Quartier Sidi Said, BP 2021, Meknes Tel.: (5) 53.00.91 / 53.00.92 Fax.: (5) 53.27.13 Tlx.: 410.34 (HUILMEK) Attn: Hassan Eddaoudi, Directeur Général

Société Industrielle Oléicole de Fès (SIOF) 29, rue Pictet-Dokkarat, Fes Tel.: (5) 62.59.52 / 62.59.53 Fax.: (5) 62.58.51 Tlx.: 519.11 (SIOFFES)

Attn: Abderrahmane Lahbabi, Directeur Général

Société Marocaine pour l'Industrie Oléicole (SOMIO) 8, rue Miara, BP 2256, Fes

Tel.: (5) 62.22.51 / 62.20.26 Fax.: (5) 62.20.26 Tlx.: 519.15 Attn: Taib Lazrak, Directeur Général

Société Maroc Abbas Tazi et Cie (SOMATAZI) Rue Ibn El Kayim-Dokkarat, Fes Tel.: (5) 62.35.12 / 62.04.61 Attn: Abbes Tazi, Président

Société pour l'Exportation des Produits du Sud Marocain (SUDEXPORT) Rue Salah Eddine Ayoubi, BP 680, Marrakech Tel.: (4) 34.44.10 / 34.14.04 Fax.: (4) 34.19.17 Tlx.: 720.57 (SUDEX) Attn: Abderrazal Regragui, Directeur Général

Huileries du Souss Quartier Anza, BP 135, Agadir Tel.: (8) 82.31.30 / 82.18.54 Fax.: (8) 82.36.25 Tlx.: 816.87 Attn: Ahmed Oubari, Directeur Général

Tenders issued by MCI are optional type and origin. Morocco usually buys either soybean or rapeseed oil. Imported crude oil is distributed among refineries in accordance with predetermined quotas. These quotas do not change often and are based on percentages of total crude oil to be refined. Distribution of the product is done by wholesalers and stocking distributors. Provided below is a list of principal refiners and their respective quotas:

Company	Capacity	Quota (%)	City
O.N.A. Group - L.A.U.C. - SEPO - CMH	135,000 55,000 12,000	46.0 9.1 sold	Casablanca Casablanca Casablanca
CICOM	9,000	7.3	Casablanca
OLEOR	18,000	11.1	Kenitra
SIOF	12,000	5.7	Fes
SOMIO	12,000	5.9	Fes
SOMATAZI	12,000	3.0	Fes
HUILERIE D'OUJDA	21,000	sold	Oujda
HUILERIE DE MEKNES	33,000	4.8	Meknes
SUDEXPORT	6,000	2.6	Marrakech
SIKAF	6,000	sold	Beni-Mellal
HUILERIE DE SOUSS	20,000	4.4	Agadir
TOTAL	351,000	100.0	

Source: Ministry of Agriculture, Ministry of Commerce and Industry.

List of Other Industry Contacts

- L'association des fabricants d'huiles au Maroc 33, rue Ibn Batouta Casablanca Tél (2) 27.67.00
- Féderation des Industries des corps gras au Maroc 33, rue Ibn Batouta Casablanca Tél (2) 27.67.00

Direction de la Production Végétale Ministère de l'Agriculture et de la Réforme Agraire Quartier Administratif Rabat Tél (7) 76.18.35 Fax (7) 76.15.57 Directeur: M. Abdellatif Guedira

Comapra
 58 Avenue Allal Ben Abdellah
 B.P 563 Rabat
 Tél (7) 76.11.19
 Fax (7) 76.64.57
 M. Abdellatif Rami Yahyaoui, Directeur

OTHER OILSEED PRODUCTS

Names and addresses of margarine/ghee, vegetable shortening, soyfood products and other domestics companies involved in further processing of oilseeds products, including industrial products.

Les Industries Alimentaires Réunies (Indusalim S.A.)
 6, rue Al Mourtada
 21100 Casablanca
 Tel.: (2) 25.11.35
 Fax.: (2) 25.63.45
 Tlx.: 246.39 (IDUSA)
 Attn: Enrique Fossi Ariza, Directeur Général

Société Africaine de Fabrication de Margarine et de Graisse Alimentaire (Margafrique)

Rue El Haouza, BP 3026 20320 - Casablanca Tel.: (2) 35.43.76 / 35.46.74 Fax.: (2) 35.40.14 Tlx.: 260.07 (MARGAFRI) Attn: Abdeslam El Eulj, Administrateur Directeur Général

Margarinerie Nouvelle

11, rue du Colonel Simon
21700 - Casablanca
Tel.: (2) 30.13.41 / 30.08.76
Fax.: (2) 30.49.82
Attn: Jacques Capelutu, Directeur Général

Marketing channels are usually through wholesalers/stocking distributors.

COMPOUND FEED INDUSTRY

SINC.

Inaam Provimi Maroc 149, route des Oulad Ziane Casablanca Tél (2) 40.10.20 Fax (2) 24.81.88 M. Louis Defoort, Directeur Private Company Milling Capacity: 200 000 Tons/year

Cicalim Route de Rabat, Km 9 21 600 Ain Sebaa Tél (2) 35.02.74/75 Fax (2) 35.07.72 M. Mohamed Mejjati Alami, Directeur Private Company Milling Capacity: 100 000 Tons/year List of Other Industry Contacts (industry associations, government agencies).

Association Marocaine des Fabricants d'aliments Composés Route de Rabat, Km 9 21 600 Ain Sebaa Tél (2) 40.10.20 Fax (2) 24.81.88 M. Louis Defoort, Secrétaire Général

Direction de l'Elevage Ministère de l'Agriculture Quartier Administratif Rabat Tél (7) 76.50.77 Fax (7) 76.44.04 Dr Tber Directeur

FINANCING

The huge private company ONA which owns the only two crushers in Morocco and represents the largest refineries apparently has the financial ability to buy cash.

Credit terms for country available from EDC. Although, available for Morocco, EDC financing is very difficult to obtain since it requires the government guaranty. Furthermore, The Moroccan Ministry of Finance which delivers such guaranty is most reluctant to allow it to private sector companies.

Aid subsidy programs offered by the US: - PER 420, USPL-480, EEP, IIP

Aid subsidy programs offered by European Economic Community: - EC export aid

For Further Information Contact:

Canadian Embassy C.P. 709, Rabat-Agdal Morocco Tel: (011-212-7) 67 28 80 Fax: (011-212-7) 67 21 87 . Line Capacity I is that the servery

SAUDI ARABIA OILSEED INDUSTRY

GENERAL OVERVIEW

As per the Saudi Foreign Trade Statistical Book, the total import of oilseeds for the year 1991 (latest figures available) was approximately 160,000 MT for an amount of approximately CDN\$56.9 million. Given the Saudi Government policy to increase and develop the livestock and food industry, there will still be demand for oilseed meal to cover the needs the growing livestock industry, mainly sheep, poultry and dairy.

CHARACTERISTICS OF THE MARKET

A. Local Production

There is no local production of oilseeds in Saudi Arabia and the country still depends on the import of oilseeds.

B. Domestic Market

Vegetable Oils & Fats

Fats & Oils consumption per capita is 10.5 kgs.

- Of which: 1% animal fats; 84% vegetable fats; 15% solid (ghee, margarine, lard, butter).

Health education programs internationally and in Saudi Arabia encourage the population to watch their diet customs. Consumer preferences are nowadays focused towards the use of vegetable fats.

The outlook for the years ahead is for a levelling of the market fluctuations with perhaps a moderate increase in volume.

Other Oilseed Products for Direct Human Consumption

The consumption of soyfood is very minimal. Soy sauce is widely available in all supermarkets but its consumption is restricted to a certain clientele and to a small number of non-oriental dishes. The import of flax seed is minimal.

The Saudi market preferences are favourable for palm, corn, olive oil and vegetable fats.

Protein Meals

As per the Saudi Ministry of Agriculture, the following are the current estimated breakdown of livestock as of the year 1991:

- Poultry 227 million including (broilers, layers and parent)
- Goats 370,000 head
- Sheep 6 million head
- Dairy and beef 160,000 head
- Camels 410,000 head

Protein consumption is believed to be at the following rates: 40% for beef and dairy; 40% for poultry; and the other 20% are spread over sheep, goats and camels. Fish meal, meat and bone meal and soya meal are the types of protein utilized in domestic market. Canola or flax meal are not well-known yet in Saudi Arabia.

As earlier mentioned, the livestock industry in Saudi Arabia should increase, hence, a larger demand for protein meal.

C. Country Imports - Oilseeds, Vegetable Oils & Protein Meals

Imports are handled by private companies. Importers should get a license from the Ministry of Agriculture and at present no changes are envisaged. Canada has no presence so far in the Saudi oilseeds market.

Below is the list of the major Saudi importers. None are importing from Canada.

Arabian Agricultural Systems Co. Ltd. P.O. Box 6543, Riyadh 11452 Saudi Arabia Tel: (1) 4761153 Fax: (1) 4781268

Saudi Agricultural Development Co. P.O. Box 5147, Riyadh 11422 Saudi Arabia Tel: (1) 4781610 Fax: (1) 4785787

Saudi Livestock Transportation & Trading Co. P.O. Box 17363, Riyadh 11484 Saudi Arabia Tel: (1) 4773474 Fax: (1) 4788211 Arabia Agri & Livestock Investment Co. P.O. Box 5490, Riyadh 11422 Saudi Arabia Tel: (1) 4765118 Fax: (1) 4775977

NAFA Agriculture P.O. Box 57976, Riyadh 11584 Saudi Arabia Tel: (1) 4882828 Fax: (1) 4882542

Akhawain Co. Ltd. P.O. Box 1639, Riyadh 11441 Saudi Arabia Tel: (1) 4023528 Fax: (1) 4052326

Arab Co. for Livestock Development P.O. Box 18389, Riyadh 11415 Saudi Arabia Tel: (1) 4625701 Fax: (1) 4649255

Azizia Agricultural Products Co. Ltd. P.O. Box 54246, Riyadh 11514 Saudi Arabia Tel: (1) 4630531 Fax: (1) 464-3368

International Agriculture Co. Ltd. P.O. Box 3886, Riyadh 11481 Saudi Arabia Tel: (1) 4630550 Fax: (1) 4650943

Osama Khairi Hafez Trading Est. P.O. Box 20494, Riyadh 11455 Saudi Arabia Tel: (1) 4055678 Fax: (1) 4042429

Main countries that export feed meal to Saudi Arabia are U.S.A., Brazil and India and these suppliers have been well established and are dominating the market.

The outlook for the coming years is for at least a levelling of the market needs, with modest yearly import increase due to the fact that the livestock industry in Saudi Arabia is on its evolution stage.

With regard to oilseeds, imports will be mainly for animal feed stocks additives and not for oil extraction. Vegetable oil import is an increasing market.

D. Country Exports

Saudi Arabia does not export oilseeds.

MARKET OPPORTUNITIES FOR CANADIAN PRODUCT

Canadian products should compete with the existing commodities originating from U.S.A. and India for soya bean meal which is currently imported at a price of US\$260-270 per tonne C&F Saudi port. Fish meal and meat and bone meal are mainly imported from South America, Italy and Germany. Prospects are now present for Canadian canola. The Embassy in Riyadh has been receiving requests from private and government sources to provide them with more information on canola seed. Outgoing missions in this regard would be very advisable.

ACCESS

	Oilseeds	Crude Oil	Oilseed Meal	Refined Oil
Rape/Canola	12%	12%	12%	12%
Soya	12%	12%	Exempt	12%
Sunflower	12%	12%	12%	12%
Flaxseed	12%	12%	12%	12%
Sesame	12%	12%	12%	12%
Groundnut	12%	12%	12%	12%
Cottonseed	12%	12%	12%	12%
Palm Oil	12%	12%	12%	12%
Coconut	12%	12%	12%	12%
Olive	12%	12%	12%	12%
Other	12%	12%	12%	12%

A) TARIFFS/CUSTOMS & DUTIES

Seeds should have a phytosanitary certificate issued by a government laboratory and attested by the Saudi Embassy to accompany each shipment. Also, seeds should comply with the "Orange International Seed Lot Certificate of International Seed Trade Association"

* Each consignment has to mention in Arabic the purity percentage, germination ratio and last date of inspection.

* A certificate that the seeds have been fumigated.

* The importer has to fill up an import request for each consignment. The seeds should not reach any Saudi port of entry before 10 days from the request's approval.

* Usual shipment documents: certificate of origin, invoice, bill of lading all to be attested by the Saudi Embassy.

TRANSPORTATION

The main ports of entry in Saudi Arabia are: Jeddah and Yanbu (Western Province), Damman and Jubail (Eastern Province). Each port is able to unload 6,000 tonnes of seeds and 2,000 tonnes of meals per day. There are storage facilities at ports for commodities destined for local importers. Only the government's Grain Silos & Flour Mills Organization has its own storage facilities.

Commodities are transported by trucks to the importer's storage facilities. Railways are also used between the Eastern Province ports and Riyadh (the capital city) dry port storage facilities.

INDUSTRY STRUCTURE

OILSEED CRUSHING & REFINING

There are no oilseeds processing companies in Saudi Arabia. Oil is imported in bulk and then refined and packed locally. The government is only subsidizing meals and yellow corn as animal feedstuff. Seeds are not subsidized and therefore the import of oilseeds and crushing procedures for oil extraction are not feasible.

COMPOUND FEED INDUSTRY

A) The main domestic feed companies are:

Arabian Agricultures Services Company (ARASCO) P.O. Box 53845, Riyadh 11593 Saudi Arabia Tel: (1) 465-2550 Fax: (1) 464-5375 (Controlling 40% of the market) Grain Silos & Flour Mills Organization (GSFMO) P.O. Box 3402, Riyadh 11471 Saudi Arabia Tel: (1) 464-3500 Fax: (1) 463-1943 (Controlling 25% of the market)

Al Ghadeer Farm P.O. Box 80, Hofuf 31982 Saudi Arabia Tel: (03) 533-0876 Fax: (03) 586-3837 (Controlling 15% of the market)

Al Fakieh Poultry Farm P.O. Box 2622, Makkah Saudi Arabia Tel: (02) 557-2225 Fax: (02) 556-2068

Al Rajhi Poultry Farm (Al Watania) P.O. Box 1181, Buraidah, Al Qassim Saudi Arabia Tel: (06) 391-1730 Fax: (06) 391-1403

The last two contacts occupy at least 15% of the market but they utilize the products for their own use to feed their poultry.

The total milling capacity in Saudi Arabia is around 1.5 million tonnes per year. Thirty to forty percent of the total is of protein meals. All feed compound industries are privately owned except the Grain Silos & Flour Mills Organization which is under the control of the Saudi Ministry of Agriculture.

Marketing channels are as follows:

Exporter to mills (sometimes to end users) to end users.

There are no industry associations. The only government agency is the GSFMO which is mentioned above as a compound feed processor.

FINANCING

The commodities are dealt by irrevocable and confirmed letters of credit (LC). These LC's could either be at sight or 60 to 90 days payment credit depending on the relation between the Saudi importer and the exporter.

OTHER COMMENTS AND TIPS FOR CANADIAN OILSEED EXPORTERS.

Canadian oilseeds exporters should have the opportunity to visit Saudi Arabia in order to evaluate their products vis-a-vis the existing commodities. It is also advisable to set up a mission to Saudi Arabia led by Agriculture and Agri-Food Canada. Special attention should be focused on Canadian canola.

For Further Information Contact:

Canadian Embassy P.O. Box 94321 Riyadh 11693 Saudi Arabia Tel: (011-966-1) 488-2288 Fax: (011-966-1) 488-1997

FINANCING

Grain Silos & Flour Mills Organization (GSFMO) P.O. Box 3402, Rivada (147)

The continuoutites are dealt by interocable and confirmed letters of credit (LC). ThereforeOurse could either be at sight or 60 to 90 days payment credit depending on the relative behaves 15T the Saudi importer and the exporter.

OTHER COMMENTS AND THE FOR CANADIAN OILSEED EXPORTERS.

Canadian offseeds exporters should have the opportunity to visit Saudi Articla of offsetted .O.P. evaluate their products vis-a-vis the existing commodities. It is also advisable to solving advise mission to Saudi Arabia led by Agriculture and Agri-Food Canada. Special efficienci Associate be focused on Canadian canola.

(Centrelling 15% of the market)

For Further Information Contact:

Al Fakieb Poulity Fain P.O. Box 2622, Makkab Saudi Arabia Tel: (62) 557-2225 Fax: (62) 556-2068

Al Rajhi Poultry Farm (Al Watania) P.O. Box 1181, Euraidah, Al Quasim Saudi Atabia Tel: (06) 391-1730 Fax: (06) 391-1403 Canadian Embassy P.O. Box 94321 Riyadh 11633 Saudi Arabia Tek: (011-966-1) 488-22 Fax: (011-966-1) 488-19

The last two contacts encopy at least 15% of the market but they minize the products for then

The total milling capacity is Saudi Arabis is around 1.5 million tomors per year. Thirty to forty percent of the total is of protein means. All ford compound industries see privately owned except the Grain Silos & Flour Mills Organization which is under the control of the Saudi Ministry of Agriculture.

Constant to shi it formationes to shirt using) to and using

Merceding characters are as follows:

TURKEY OILSEED INDUSTRY

GENERAL OVERVIEW

1993 has been a normal year for the oilseed industry in Turkey. Trading and processing of seeds still continue and final figures for production are not yet available. Support purchase prices were increased by about 60-63% in 1993. Annual inflation is around 65-68% in Turkey. All inputs used in agricultural production seem to be readily available and there were no shortages in 1993. However, prices of chemicals (fertilizers) and diesel and kerosene (the latter two are essential for mechanized farming) in particular, which were very much affected by the depreciation of Turkish Lira against foreign currencies, increased by about 80-85%.

CHARACTERISTICS OF THE MARKET

A. Local Production

In 1993, increase in support prices has been 5-8% behind annual inflation. This is mainly due to the Government giving first priority to controlling inflation and allowing agricultural cooperatives to purchase on their own accounts. The cooperatives, not furnished with adequate credits, still have outstanding debts to the farmers. Free market prices for some crops, such as cotton, sunflower seeds are lower than the support prices and encourage farmers to deliver their crops to the cooperatives. There is no major change in Government policies related to production incentives and environmental controls.

Deliveries of oilseeds to the cooperatives seem to be increasing significantly in 1993.

B. Domestic Market

Vegetable Oils & Fats

Fats & oils consumption per capita: approximately 25 kgs. Of which: 12% animal fats; 40% vegetable fats; 48% solid.

Margarine, olive oil, sunflowerseed oil, and cotton oil constitute about 90% of local consumption. Share of soybean oil is minimal. Canola oil is not produced.

Consumption trends of Turkish people are not expected to change in the short and long term. Most of the recipes in Turkish cooking are based on margarine, olive and sunflowerseed oils.

Other Oilseed Products for Direct Human Consumption

Almost none, except soy sauce, which is only bought by high income groups, but in very small quantities.

In Turkey, sesame and poppy seeds are used in bakery goods. Flaxseed is used in bakery goods in tiny quantities at certain locations.

Protein Meals

Cattle: 12,500,000 head; water buffalos: 400,000; sheep: 45,000,000; goats: 12,000,000; hogs: 13,000. Protein meal consumption by livestock type is not available. Olive oil meal, sunflowerseed meal, cotton meal, soya meal, and molasses is used by the livestock industry for feed supplements.

Neither canola nor flax meals are known in Turkish market. Soymeal is also not popular, and is only known by a very small segment of the population.

Growth in the livestock industry has been steady within the last decade, and is not expected to expand in coming years. Therefore protein meal consumption is expected to stay around current levels.

C. Country Imports - Oilseeds, Vegetable Oils & Protein Meals

The importer, whether private firm or state-owned, can import freely. Private firms can deal directly with suppliers, however, state-owned firms (cooperatives), such as producers of margarine, usually open domestic and/or international tenders.

All oilseeds, vegetable oils, and protein meals can be imported without any restriction. A change in import policy concerning these products is not expected.

Canadian % share of market is approximately 6-7 % (mostly sunflower seed, and little quantity of sesame seed).

List of Major Importers

Following firms are producers of oilseed products, such as sunflower oil, cotton oil, corn oil, soybean oil, and olive oil as well. Given that the price is the determinant factor, they meet their oilseed and/or oilseed oil requirements from both domestic production and non-Turkish sources.

a.Doysan Yag Sanayii A.S. Palanga Yokusu, Saribal Sokak, No.27, Ortaköy, Istanbul (sunflower seed, soybeans)

b.Garanti Beziryagi San. ve Tic. A.S. Mumhane Cad. No.33, Karaköy, Istanbul (flaxseed)

c.Trakyabirlik, Trakya Yagli Tohumlar Tarim Sat. Koop. Birligi
1. Murat Mah. Zübeyde Hanim Cad., No.2, Edirne 22001
(Sunflower seed, soybean oil)

d.Oruçoglu Yag San. Tic. A.S. Istasyon Civari, Afyon (sunflower seed)

e.Marsa Margarine San. A.S. Döseme Mah. No.4, Adana 01130 (sunflower seed, soybean, soybean oil)

f. Tekfen Dis Tic. A.S. Ulus Mah. Tekfen Sitesi, D Blok, Etiler 80600 Istanbul (sunflower seed)

g.Cidersan Cider Yag ve Yem San. ve Tic. A.S. 861. Sok., No.72, Jüt Han, Kat:3, Izmir (sunflower seed)

h.Afyon Gida San. ve Tic. A.S. Ankara Yolu, 7. Km., Afyon (sunflower seed, cotton seed)

i.Alemdar Kimya Endüstrisi A.S. Turistik Çamlica Cad., No.19, B. Çamlica, Istanbul (sunflower seed, soybeans)

j.Ari Rafine Yag San. A.S. Izmir Yolu Üzeri, 4.km., Balikesir 10050 (sunflower seeds)

k.Etsun A.S. Mithatpasa Cad. No.62/1, Kizilay 06420 Ankara (soybean oil, sunflower seed)

- l.Özçiçek Afyon Gida San. ve Tic. A.S.Ordu Bulvari, No.12, Afyon (sunflower seed)
- m.Paksoy Tic. ve San. A.S. Karatas Yolu Üzeri, No.184, Adana (sunflower seeds, soybean oil)
- n.Ünilever-Is Tic. ve San. T.A.S. Yildiz Posta Cad., Yener Sokak, No.3, Esentepe 80700 Istanbul (soybeans, soybean oil, sunflower seed)
- o.Baser Kimya San. ve Tic. A.S. Kozyatagi, Degirmenyolu Sokak, Sasmaz Sitesi, No.7, Baser Han, Erenköy 81090 Istanbul (sunflower seed)
- p.MINA Yag San. ve Tic. A.S. Gemlik, Bursa (sunflower seed)
- q.Komili Yag Sabun Gliserin San. ve Tic. A.S. Setüstü Haktan Han, No.45, Kat:2, Kabatas, Istanbul (sunflower seed)
- r.Kirlangiç Gida Maddeleri Paz. A.S. Yeniçarsi Cad., Vakif Han, No.20/1, Galatasaray, Istanbul (sunflower seed, soybean oil)

Competitors usually work with local agents or have marketing offices in Turkey to maintain continuous liaison with buyers.

Price of locally produced sunflower seed keeps rising as a result of price supports, which pushes local prices above world averages. This causes local producers of sunflower seed oil to consider importing sunflowerseeds in growing quantities should the prices of imported seeds continue to be attractive compared to local supply. Since local production of soybean is also not yet sufficient to meet local demand, imports will continue. Imports of other oilseeds and oilseed products are not expected to change, and will continue at current levels.

D. Country Exports

There is no support system particularly designed to encourage export of oilseed products. However, all exporters of foodstuffs, and many other products as well, can use subsidized pre-financing credits from Turkish banks. For some foodstuffs, such as olive oil, exporters are charged a certain percentage of tax to preclude olive oil exporters from damping their export price.

MARKET OPPORTUNITIES FOR CANADIAN PRODUCT

Sales potential for sunflower, sesame seeds, and soybean oil always exist.

Turkey imports oilseeds for crushing purposes, and other oilseed products to be used as inputs in production of margarines and other edible oils. End products, i.e. ready for consumption, are not imported. There is no negative attitude or reaction to the image and/or quality of Canadian products. The product is enhanced by attractiveness/competitiveness of price, regardless of the country of origin. Therefore higher freight cost from Canada to Turkey is the only negative factor which may affect adversely the sales potential of Canadian oilseed products Turkish market.

Individual visits by Canadian exporters, or outgoing missions, whose members are determined to follow up on inquiries would be required to succeed in the Turkish market.

ACCESS

A) TARIFFS / CUSTOMS & DUTIES

{First figure is custom duty (%) and second figure is surtax, which is (%) of CIF value. Surtax for some products is charged in US\$ per tonne}

	Oilseeds	Crude Oil	Oilseed Meal	Refined Oil
Rape/Canola	10%-15%	3%-U\$60/T	10% - 25%	3%-U\$60/T
Soya	3% Surtax: a.Nil for sowing b.U\$ 4/T for others	3%-U\$60/T	10% - 25%	3%-U\$60/T
Sunflower	DITTO	3%-U\$60/T	10% - 25%	3%-U\$60/T
Flaxseed	10%-15%	3%-U\$60/T	10% - 25%	3%-U\$60/T
Sesame	Same as soya	3%-U\$60/T	10% - 25%	3%-U\$60/T
Groundnut	5%-25%	3%-U\$60/T	10% - 25%	3%-U\$60/T
Cottonseed	Same as soya	3%-U\$60/T	10% - 25%	3%-U\$60/T
Palm Oil	3%-U\$4/T	3%-U\$60/T	10% - 25%	3%-U\$60/T
Coconut	3%-U\$4/T	3%-U\$60/T	10% - 25%	3%-U\$60/T
Olive	5% - 13%	5% - 32%	10% - 25%	5% - 32%
Other	3% - U\$80/T	5% - 30%	10% - 25%	5% - 30%

Import permission for all oilseed products should be obtained from Ministry of Agriculture and/or Ministry of Health depending upon type of product. Phytosanitary certificates are required for customs clearance. There is no quota allocation for imports of oilseed products. Labelling (sticker type) in Turkish language is mandatory on packages of end products providing information about producer, importer, date of production and expiry, and contents.

Custom duty is lower for some oilseed products originating from European Community countries. This is due to an agreement Turkey has previously signed with the EC.

TRANSPORTATION

Turkey's main port, which can handle unloading of bulk seed and bulk oil are as follows: Haydarpasa (Istanbul), Mersin, Iskenderun, Izmir, Giresun, Antalya. All these ports have minimum 300,000 tonnes/year unloading capacity for bulk seed and bulk oils, and high speed conveyor systems, and all other pier equipment used for loading and unloading.

Each port listed in above paragraph has either railway or highway (or both) connection to the plants located in inner parts of the country.

There are no transportation/distribution constraints in Turkey.

INDUSTRY STRUCTURE

OILSEED CRUSHING & REFINING

Major Turkish oilseed processing companies are provided above. Only Trakyabirlik is a farmers' cooperative; the rest are privately owned. In addition to these major processing plants, there are about 10,000 medium or small size processing plants throughout the country. It is very difficult to provide information on crushing/refining capacities and approximate market shares of each plant in Turkey. A survey on such information has not yet been conducted.

Almost 95% of local processing plants in Turkey are privately owned. The Turkish Government's Standards Institute (TSE) long ago determined standards for all oilseed products, and all producers must comply with TSE standards.

Turkey does not import oilseed end products, i.e. ready for retail sale. Local producers import only inputs they use in their production (seeds for crushing, soybean oil). For imported inputs agents and commission agents serve as intermediary between non-Turkish suppliers and local users (production plants). Local producers of oilseed products have their own distribution systems, and geographically they can reach almost 50-60% of the country. In other areas they work with authorized wholesaler/stocking distributors, the numbers of which are in the thousands.

In Turkey there are 74 provinces, and each province has its own chamber of industry. Oilseed processing plants are members of the chambers of their province. There is no association of oilseed products industrialists in Turkey.

OTHER OILSEED PRODUCTS

The following firms of those listed above produce margarine, other vegetable shortening, and soyfood products for both human and industrial uses:

a.Doysan, c.Trakyabirlik, e.Marsa, h.Afyon, i.Alemdar, k.Etsun, m.Paksoy, n.Unilever, o.Baser, q.Komili.

In addition to these firms, the following also produce such products:

- 1.Antbirlik (farmers' cooperative) Fevzi Çakmak Caddesi, No.22, Antalya
- 2. Aymar Yag San. A.S. Tekirdag Yolu Üzeri, 2.km., Çorlu, Tekirdag
- 3.Çukobirlik Merkez Yag Fabrikasi (farmers' cooperative) Adana-Mersin Karayolu, 19.km., P.K.550, Adana
- 4.Dogu Yag San. A.S. Ilica Mevkii, Ilica, Erzurum
- 5.Ekiz Yag ve Sabun San. A.S. 1508 Sokak, 4 Sehitler Cad., Izmir
- 6.Güneydogu Tarim Sat. Koop. Birligi (farmers' coop.) Gaziler Cad. 69, Gaziantep
- 7.Olin Edirne Yag San. ve Tic. A.S. Istanbul Yolu, Edirne
- 8. Taris Tarim Satis Kooperatifleri Birligi (farmers' coop) 1492 Sokak, 14 Alsancak, Izmir
- 9. Turyag A.S. Sair Esref Bulvari, No.48, Tuzcuoglu Is Hani, 35230 Izmir
- 10.Yilmaz Yag San. A.S. Kuyucuk Çiftligi, Tekirdag

Above firms are major producers in their field. There are about 3-4,000 medium or small size margarine/vegetable shortening plants throughout the country. It is very difficult to provide information on crushing/refining capacities and approximate market shares of each plant in Turkey. Annual margarine production of Turkey is around 550,000 tonnes. Local demand is approximately 450,000 tonnes. Turkey exports mainly to its neighbouring countries.

In Turkey there are 74 provinces, and each province has its own chamber of industry. Other oilseed processing plants are members of the chambers of their province. There is no association of margarine/vegetable shortening products industrialists in Turkey.

COMPOUND FEED INDUSTRY

Major animal feed production plants of Turkey are as follows. Information on their milling capacities, quantity of protein meals used by each of them, market shares are not available. Except the first firm on the list (Yem Sanayii T.A.S.), the rest are privately owned. In Turkey there are about 500-600 livestock and poultry feed (compound) production plants, and annual production capacity is around 4,500,000 tonnes.

- 1. Yem Sanayii T.A.S. Eskisehir Yolu, 8.km., Beytepe Girisi, Ankara
- 2. Yemas Yem Gida San. ve Tic. A.S. Veli Alemdar Han, No.324/3, Karaköy, Istanbul
- 3.Edirne Yag Sa. ve Tic. A.S. Fabrika Merkez: Istanbul Yolu Üzeri, Edirne
- 4. Özkasikçi Bulkon Gida San. Samyeli Sokak, No.10, Iskitler, Ankara
- 5.Has Yem Köprübasi Yem ve Tavukçuluk San. Tic. Ltd. Sti. Sulugöz Sokak, No.1, Iskitler, Ankara
- 6.Charoen Pokphand Entegre Gida San. A.S. Eski Osmanli Sokak, Dilan Apt., No.8/7, Mecidiyeköy, Istanbul
- 7.Silkar Gida Paz. A.S. Gümüssuyu Cad., Hastane Yolu No.1, Topkapi 34020 Maltepe,

Istanbul

8.Cidersan A.S. 861. Sok., No.72, Jüt Han, K.3, Izmir

9. Trakya Birlik

1. Murat Mah., Zübeyde Hanim Cad., No.2, 22100 Edirne

Turkey does not import end products, but only production inputs. Each producer has its own distribution system. They work with other independent wholesaler/stocking distributors in regions where they are unable to reach.

Animal feed producers are registered with the Chambers of Industry of the province in which they are based.

FINANCING

Importers use commercial loans from Turkish banks, and usually pay by opening letters of credit. Some importers pay on cash against goods or on a document basis as well. Exporters of oilseed products can use subsidized pre-financing credits from Turkish banks. EDC terms for oilseed products exports to Turkey are not known.

US Government has provided funding to Turkey for a period of over 10 years from its Commodity Credit Corporation. EDC has indicated interest in providing to the Turkish Government a similar package at matching rates for Canadian grain exports to Turkey. The offer is not yet evaluated, and it is not known whether it may be used for imports of Canadian oilseed products to Turkey.

In some years Turkey has received aid from the U.S.A. for importation of soybean and its oil, and grains.

All major Canadian banks have a correspondent bank in Turkey. No Canadian bank has a branch or representative office in Turkey.

OTHER COMMENTS AND TIPS FOR CANADIAN OILSEED EXPORTERS.

Close and continuous liaison with Turkish importers is required should an exporter wish to be successful. There is stiff competition especially from U.S. and European suppliers.

For Further Information Contact:

Canadian Embassy Nenehatun Caddesi No. 75 Gaziosmanpasa 06700, TURKEY Tel: (011-90-312) 436-1275 Fax: (011-90-312) 446-4437

there are where they are weather to make

APPENDIX A - COUNTRY STATISTICAL TABLES

.

Boybran bil	Hong	Kong	Indo	nesia	Philip	ppines	Ta	iwan
C. COMMENT	1001	1000	1001	1000				tron
CRUSUNCS	1991	1992	1991	1992	1991	1992	1991	1992
CRUSHINGS		1 37.0 1	255.0					66
Soybeans	-	-	355.3	387.0	62.5	46.1	1958.0	2234.0
Groundnuts	-	-	79.8	65.5	0.1.00-	-	17.0	16.3
Palmkernels	-	-	556.2	594.0	14.3	14.4	-	- 10
Copra	-	-	1389.3	1243.3	1862.5	1795.0	2.0	2.0
TOTAL	-	-	2380.6	2289.8	1939.3	1855.5	2247.5	2483.9
IMPORTS			Net	Net	111000	T SITE T	TENE .	
Soybeans	33.2	34.6	484.1	595.4	63.2	61.4	2295.6	2638.6
Cottonseed	- 1.1	-	(5.3)	(6.1)	- 26	-	3.4	3.7
Groundnuts	42.1	30.5	66.8	58.1	26.5	28.0	0.1	0.0
Sunflowerseed	0.6	0.2	8.5	6.0	-	1.98-	1.6	2.2
Rapeseed		-	-	- 0.2	1.0 -	-	0.1	0.1
Sesameseed	14.6	12.3	2.1	0.6	- 15	110-	27.6	29.7
Palmkernels	-	-	(1.0)	(5.1)	-10-	- 4.D	0.0	0.0
Copra	0.6	- 1.4	(0.3)	(16.0)	146-	- 101	2.0	1.9
Linseed	148.4	I are-	(1.3)	(0.2)	Leco-	1.00.5	1.0	0.2
Castorseed	0.1	0.0		-0.072	- 286-	- 245	0.1	0.1
TOTAL	90.6	77.6	553.6	632.7	89.7	89.4	2331.5	2676.5
EXPORTS	1.5.4.		1 1 1 1	1989	1 8,6,5 1	125	t tota 1	Sec. 18
Soybeans	11.2	12.1	Lang_	Lee <u>l</u>	LAR.	alt -	1. B.B. al	
Groundnuts	38.5	25.2	- w	-	-	2.10 -	1.2.3	-
Sunflowerseed	0.5	0.3	0.1 -	- 2.7	5.9 -	6.1 -	1.0 -	-
Rapeseed	9.1 -	1.2.2	- 19	E.I .	1.0.3	2.0	. 0.2	-
Sesameseed	13.9	11.3		-		2.0 -	1.0 -	-
Cottonseed	a.85		8.3	2.2	15.1	16.9	8.5	t second
almkernels	201.2	- 78.5	1.5%-	259.0	0.3	0.0	235.6	
Copra		-	-	-	84.5	43.5	-	
Castorseed	0.1	0.0	-	-	1.0	1.1	-	
TOTAL	64.2	48.9			100.9	61.5	-	-

minal recording	Hong H	Kong	Indor	nesia	Philip	pines	Taiw	an
ey are based.	1001	1992	1991	1992	1991	1992	1991	1992
The state of the	1991	16.0	572.0	436.0	79.0	94.0	51.5	55.0
OPENING STOCKS	14.5	10.0	572.0	15010	COUNTY OF T		T SHORE	Contraction of the second
PRODUCTION	ortens p	e	- appins	and	and de	ter need to		454.2
Soybean oil	1991 - 1	- 1992	60.4	65.8	10.3	7.6	411.0	454.2
Groundnut oil	na exp <u>o</u> r	1 10 1 11	27.1	22.3	-	-	7.3	7.0
Coconut oil	1958.0	1,84 -	847.5	758.4	1182.7	1139.8	1.3	1.3
Palm oil	0.53	-	2657.6	2870.0	54.0	54.0	10 10 1-1	-
Palmkernel oil	der per	ngan Di- r	255.9	273.2	6.3	6.3	-	-
Lard	31.3	31.2	10200-	PE-10-		-	64.8	67.8
Fish oil	is a f	2.222-	3.2	3.3	3.081-	-		-
TOTAL	31.3	31.2	3851.7	3993.0	1253.3	1207.7	484.4	530.3
IMPORTS	2295.6	61.4	63.2	395.4	484.1	34.6	1030	
Soybean oil	2.3	4.1	3.1	1.9	19.9	12.3	10.1	0.7
Cotton oil	0.1	0.2	- 26.5	1.82 -	1 2 23 -	12.05 -	1.0-	-
Groundnutoil	30.6	34.3	-	0.3 -	0.0	0.0	80-	1 to-
Sunfloweroil	ENGS.	ND TI	0.1	0.2	18 02	\$520.	6.1	11.6
Rapeseed oil	128.0	107.1	0.3	0.4	15 -	12.51 -	0.4	0.6
Sesame oil	4.5	4.6	0.3	0.2	100-	-	-	-
Corn oil	15.3	10.7	1.0	1.0	0.2	0.4	0.9	2.1
Olive oil	0.2	0.3		-10:01-	1 (E.D-			-
Palm oil	39.4	24.5	38.8	310.0	1.3	32.2	77.1	59.0
Palmkernal oil	0.4	0.3	17.1	18.1	0.4	0.4	6.1	2.6
Coconut oil	1.5	3.5	6.8	8.0	-	-	4.7	7.4
Butter, as fat	5.8	7.5	8.4	8.0	10.4	8.7	8.8	8.6
Lard	4.3	4.3	-	-	-	-252-	1.8-	
Fish oil	0.1	1.3	9.2	7.7	1.0	3.0	4.4	4.0
Linseed oil	0.2	0.5	0.3	1.3	1.9	3.1	1.9	1.9
Castor oil	0.1	0.3	-	-	-	C 11-	2.1	1.
Tallow&Grease	2.8	2.1	1.0	2.2	7.6	18.4	78.6	97.
TOTAL	235.6	205.6	86.4	359.0	42.7	78.5	201.2	197.

	Hong	Kong	Ind	onesia	Phili	ppines	Tai	wan
	1991	1992	1991	1992	1991	1922	1991	1992
EXPORTS	The second	1.103	A GHT	0.03	aco			
Soybean oil	1.2	1.7	21.4	21.9	1 2042	1992	7.7	3.2
Groundnutoil	6.5	5.9	10.12-	1 8,002	Case.	-	-	-
Sunfloweroil	1.0	-	0.9	-25.2	Lede-	1. 132	- I.	ins-
Rapeseed oil	41.7	37.0	10.8 -	13,812	1 210/2	1.1992	1.002	li inni-
Sesame oil	2.5	2.4	12.072	1.85	0.192	-	1.1102.	1
Corn oil	1.1	0.8	11.000	1.9214	1 8 08-1	-	-	-
Palm oil	34.8	25.2	1627.9	1380.0	5.9	6.0	-	
Palmkernal oil	0.3	0.1	136.3	215.0	6.2	5.1	d anc 21	1.
Coconut oil	2.3	2.0	197.6	343.0	887.1	885.0	1. 61	1
Butter, as fat	2.2	2.6	108 -	1 0.06:	1 2382	1.82	las 21	1
Lard	17.3	19.9	1.00-	1.621	1.000.2	3255	1.3642	1.000
Fish oil	0.2	0.1	1.3	1.0	1.000-	1004	11124	1
Linseed oil	0.1	0.1	12	1.5.55-	1.0451	1-2562.	1.000	64.
Castor oil	0.1	0.3	-	1200-	1.19.28-1	1 8 892 1	1.2252	1 mart
Tallow&Grease	2.2	3.3	1 2	0.1	1 1 24	0.092	2.6	2.5
TOTAL	112.5	101.4	1985.4	1961.0	899.2	896.1	10.3	5.7
DOMESTIC DISAPPEAR.	152.8	146.2	2088.7	2239.0	381.9	400.2	671.7	722.9
ENDING STOCKS	16.0	5.0	436.0	588.0	94.0	84.0	55.0	54.0
POPULATION Millions)	5.8	5.8	187.7	191.2	63.8	65.2	20.5	20.7
PER CAPITA kilos)	26.6	25.2	11.1	11.7	6.0	6.1	32.8	35.0

	Hong H	Kong	Indon	esia	Philipp	ines	Taiw	an
	1991	1992	1991	1992	1991	1992	1991	1992
OPENING STOCKS	-	16.0	83.0	105.0	148.2	101.1	44.0	43.0
PRODUCTION	1.1.1			121.91	TAR	5.3	151	
Soybean meal	-		284.3	309.6	51.6	38.0	1787.3	1976.1
Groundnutmeal	-	-	30.7	25.2	0.0 -	-	9.4	9.0
Palmkernal meal	-	-	294.8	314.8	8.0	8.1	- 4171	-
Copra meal	-	-	521.0	466.3	670.5	646.2	0.7	0.7
TOTAL		-	1130.8	1115.9	730.1	692.3	1797.4	1985.8
IMPORTS	TETT	1 0.0	1481	0.0811	1627.5	1.25.25	18.58	1
Soybean meal	20.6	10.9	141.3	178.3	593.2	674.9	81.3	221.4
Cotton meal	-	1 0.28	TIME-	100.		- 201	1.1	0.5
Groundnut meal	4.9	5.4	131.7	140.0	5.0	0.1	14.0	22.1
Sunflowermeal	-1.2		0.9	1.1	1.1	-16.9	1881-	-
	1.1	0.0	99.9	77.6	34.4	24.1	67.2	60.7
Rapeseed meal	1.1	-	21.0	23.7	-	- 67 -	110-	-
Sesame meal	23.3	8.6	26.9	40.5	-	1.1.0 -	54.1	46.1
Corngluten feed	0.0	0.0	20.5	-		122-	4.2	4.0
Copra meal	A STREET	24.0	58.0	57.0	39.1	70.0	430.5	397.4
Fish meal	43.6		479.7	518.2	671.7	769.1	652.4	752.2
TOTAL	93.5	48.9	4/9./	510.2	0/1./		e spaterarage	apainth
EXPORTS				52	. L. O. OLE.	- Ander	0.81	
Soybean meal	1.1	0.0	7.2	5.3	-		and the second second	
Cotton meal	12.08-	5.20-	1 2 23-	1 5 10-			1 201	
Groundnutmeal	2.5	0.8	-	-	-		-	1
Rapeseed meal	-	-	7.7	9.2	-	-	-	and gentlight a
Palmkernel meal	-	-	294.2	322.2	4.2	3.0	-	
Copra meal	-	-	451.1	360.0	613.8	467.0	-	
Fish meal	37.4	14.8	-	-	-	-	6.5	6.:
TOTAL	41.0	15.6	760.2	696.7	618.0	470.0	6.5	6.
DOMESTIC DISAPPEAR.	201		828.3	927.4	831.0	990.0	2443.3	2731.
ENDING STOCKS	1156	70.6.	105.0	115.0	101.1	102.5	-	1973

1

	Ger	many	Po	land	S	pain	U	.к.
200	1991	1992	1991	1992	1991	1992	1991	1992
CRUSHINGS	t - ter	- Herene	troit	1000		1772	1771	
Soybeans	2702.5	3026.0	15.4	11.7	2045.6	1997.0	438.4	406.3
Groundnuts	0.0	0.0	-		-	_	0.0	3.7
Cotton seed	A BAR	Back.			141.7	133.0	A COLOR	
Sunflowerseed	353.9	393.2	-	-	1118.5	1104.0	32.5	89.1
Rapeseed	2644.7	2664.8	666.0	611.4	28.0	31.6	1107.1	1178.1
Sesameseed	-	1.2462	0.7	0.9	-	1	1.8241	1.02.00
Palmkernels		-	1.899.9	1.00 PAG	499046	-	3.7	3.1
Copra	53.8	46.2	-	1.80	1 2.0	-	0.0	0.0
Linseed	161.2	162.2	10.8	8.9	1.0	1.2	61.3	69.9
Castorseed	36.5	30.5	-		-	-	0.0	0.0
TOTAL	5952.6	6322.9	692.9	632.9	3334.8	3266.8	1643.0	1750.2
IMPORTS			A SANG		Net	Net	Net	Net
Soybeans	2878.6	3208.0	15.7	11.9	2408.1	2562.0	620.2	644.8
Cottonseed	0.0	0.2	- <u></u>	1.04	(1.6)	33.0	1.7	2.3
Groundnuts	131.7	104.7	7.9	8.7	24.7	23.5	105.2	111.0
Sunflowerseed	306.3	322.3	0.2	2.3	26.2	8.3	45.0	102.3
Rapeseed	695.7	589.7	25.0	71.0	8.2	24.9	(9.9)	92.0
Sesameseed	14.0	14.0	1.2	2.2	0.5	0.5	4.8	4.7
Palmkernels	0.0	0.0	-	1-3-CBC1	0.0	0.0	32.6	40.9
Copra	53.5	48.0	-	-	-	-	0.0	0.0
Linseed	182.4	176.1	5.0	3.3	1.0	1.3	(56.4)	(64.3)
Castorseed	34.3	33.2	-		-	-	0.0	0.0
TOTAL	4296.5	4496.2	55.0	99.4	2467.1	2653.5	743.2	933.7
EXPORTS	1088.		1.1.8 -	1. 0	- China -	A State of the second	CURRENT	0.40
Soybeans	4.2	20.1	LANS .	-		1	1. 2.43	
Groundnuts	44.5	37.6	-	-	-	141920	1.000-1-	
Sunflowerseed	33.1	23.3	-	-	-	-	-	-
Rapeseed	444.9	770.6	602.0	253.3	-	-	-	-
Sesameseed	1.5	1.2	N.8.8	1. 6. 61. 1	-	-	5.200	
almkernels	0.0	0.0		2. 200		-		
inseed	1.4	4.0	0.8	0.1	- 10			-
OTAL	529.6	856.8	602.8	253.4	-	-	-	

•

L

	BALA	NCE O	F OILS A	ND FA'		and the second second second	19832043	
	Germ	any	Polar	id bi	Spai	in	U.K	
	1991	1992	1991	1992	1991	1992	1991	1992
OPENING STOCKS	374.0	283.5	70.0	30.0	380.7	393.9	191.5	157.4
PRODUCTION	1 CO	and the second second				0.000		
Soybean oil	481.8	554.2	2.7	2.1	362.2	352.0	77.0	72.1
Groundnut oil	1	-	-	-	-	-	0.0	1.7
Cotton oil	-		-	-	24.1	22.6	-	
Sunfloweroil	143.8	166.3	-	-	447.4	441.6	13.3	37.8
Rapeseed oil	1052.9	1063.0	266.4	244.5	10.7	12.1	452.3	475.7
Sesame oil	-	-	0.3	0.4	-	-	-	-
Corn oil	21.6	21.8	and the second	-	14.0	14.1	9.6	11.6
Coconut oil	34.6	29.2		-	-	-	-	0.0
Palmkernel oil	-	-	-	-	-	-	1.7	1.4
Olive oil		-	-	-	672.9	618.9	-	-
Butter, as fat	462.4	394.9	148.7	120.3	31.5	32.8	96.5	81.1
Lard	440.2	411.7	144.3	146.3	170.8	171.3	18.0	17.8
Fish oil	7.6	7.9	0.5	0.6	8.4	8.9	6.6	6.6
Linseed oil	56.9	57.7	3.7	3.0	0.3	0.4	21.0	24.3
Castor oil	15.7	13.6	-	-	-	-	0.0	0.0
Tallow&Grease	182.5	159.0	49.7	46.0	65.5	67.4	204.0	193.3
TOTAL	2899.6	2879.3	616.3	563.2	1807.8	1742.1	900.0	923.4
IMPORTS	- Andrews		and the second s	The second	-			
Soybean oil	143.6	139.4	31.1	68.7	6.7	2.4	141.3	147.7
Cotton oil	1.2	1.9	-	-	0.2	3.5	1.7	1.7
Groundnutoil	23.5	25.4	0.8	0.0	0.4	0.6	11.2	11.8
Sunfloweroil	156.5	133.4	22.7	22.0	8.2	11.5	158.1	170.4
Rapeseed oil	71.1	72.3	6.2	9.5	27.8	20.5	51.4	42.0
Sesame oil	0.9	0.9	-	-	0.0	0.1	the second second	- and -
A REAL PROPERTY AND A REAL PROPERTY AND A	1.8	2.6	-	-	1.6	1.7	6.8	6.4
Corn oil Olive oil	10.4	12.0	0.7	3.0	64.5	85.3	8.1	11.
Sector States and a sector sector sector sector	403.8	408.7	15.9	14.8	83.7	88.6	372.7	366.
Palm oil Palmkernal oil	177.4	132.2	0.2	0.0	20.3	18.2	79.5	54.

	Ge	rmany	Po	land		Spain	a caso T	J.K.
1992	19939	1 2001	TOPTO	Loope	1 1 2 6 5 1	1 2000	10075	
Coconut oil	192.6	188.4	4.0	3.8	27.5	5 25.3	43.0	41.
Butter, as fat	95.4	110.3	8.6	17.1	4.8	4.8		108.
Lard	14.5	13.1	3.1	2.2	65.5	40.0		75.
Fish oil	111.4	68.2	4.6	2.3	7.4	4.5	140.2	121.4
Linseed oil	9.3	7.7	0.9	9.5	3.7	4.1	5.0	1.1
Castor oil	12.9	15.5	1.9	1.9	3.1	2.6	7.3	7.5
Tallow&Grease	59.3	72.0	0.2	3.1	161.4	150.0	63.2	63.1
TOTAL	1485.6	1404.0	100.9	157.9	486.8	463.7	1258.2	1231.2
EXPORTS		1-16:17-		A	A. L.W	- farmer -	-	
Soybean oil	178.8	198.7		-	178.9	176.2	10.7	9.1
Cotton oil	0.1	0.2	-	-	0.1	0.0	0.4	0.5
Groundnutoil	0.5	0.6	-	-	-	-	0.5	0.5
Sunfloweroil	40.6	49.1	-	-	26.2	42.0	4.7	6.2
Rapeseed oil	715.2	645.0	30.9	5.4	2.4	6.4	54.3	34.4
Sesame oil	0.5	0.3	-	-		1. 2.00		
Corn oil	9.1	7.7	-	-	0.3	0.1	3.9	4.1
Olive oil	1.1	1.1	-	-	361.0	154.0	1.0	1.2
Palm oil	22.8	21.6	-	- 0.019	-		4.4	6.3
Palmkernal oil	3.8	4.7	-		0.2	0.1	2.5	3.1
Coconut oil	19.9	17.8	-	-	0.0	0.1	3.9	2.8
Butter, as fat	161.7	54.4	2.4	0.8	8.7	24.0	33.3	42.8
Lard	90.3	67.4	12.0	6.5	1.4	1.1	1.8	0.7
Fish oil	7.5	8.7	-	-	3.5	5.6	3.0	11.8
Linseed oil	34.2	31.7	-	-	-	1 -	9.1	14.1
Castor oil	6.3	5.7	-	-	0.0	0.0	0.3	0.3
Tallow&Grease	216.5	161.2	23.7	17.0	1.0	2.8	22.8	20.5
TOTAL	1508.9	1275.9	69.0	29.7	583.7	412.4	156.6	158.4
OMESTIC DISAPPEAR.	2966.7	2987.4	688.2	691.6	1698.0	1707.5	2035.9	1991.4
NDING TOCKS	283.5	303.4	30.0	30.0	393.9	479.8	157.4	162.2
OPULATION Millions)	80.0	80.4	38.3	38.4	39.0	39.1	57.6	57.7
ER CAPITA	37.1	37.1	18.0	18.0	43.5	43.7	35.4	34.5

	Germa	ANCE O	Polan	d	Spai	States and the second second second	U.K.	
	1991	1992	1991	1992	1991	1992	1991	1992
OPENING STOCKS	71.3	36.0		15-	4.8		22.0	19.0
PRODUCTION	10	0.4						299.3
Soybean meal	2177.8	2432.4	12.2	9.2	1632.4	1593.6	325.5	299.3
Groundnutmeal		-	-	-		-	0.0	2.0
Cotton meal		- 1	-	-	104.9	98.4	-	
Sunflowermeal	207.5	226.0	-	-	520.1	513.4	18.4	47.2
Rapeseed meal	1575.0	1592.4	373.0	342.4	16.5	18.7	647.2	687.0
Sesame meal	-	-	0.3	0.5	-	-	-	-
Corngerm meal	28.4	28.6	-	-	16.1	16.2	15.5	19.9
Corngluten Feed	144.5	166.9		-	117.2	118.1	95.2	139.2
Palmkernal meal	-	-		-	-	-	1.9	1.7
Copra meal	18.7	16.3	-	-	-	-	0.0	0.0
Linseed meal	104.4	105.1	6.8	5.6	0.6	0.8	39.7	45.3
Fish meal	27.1	26.2	51.0	48.8	75.0	77.7	50.2	48.0
TOTAL	4283.4	4593.9	443.3	406.5	2482.8	2436.9	1193.6	1289.6
IMPORTS	- All Composition	120	1.9.8. A.		-	a haran a sa		
Soybean meal	2157.8	2230.0	457.4	475.0	1694.5	1609.8	1284.9	1298.0
Cotton meal	6.0	3.5	2.3	0.0	5.6	11.6	48.6	119.0
Groundnut meal	6.7	6.3	19.1	4.9	13.0	5.3	7.8	2.8
Sunflowermeal	400.9	352.1	0.3	0.2	24.6	109.6	379.9	359.0
A STATE OF A	386.2	509.9	-	1.84	93.8	77.0	200.6	173.3
Rapeseed meal	0.2	1.1	5.1	0.0	No. of Land	-	0.0	0.0
Sesame meal	334.6	293.2	and Salarian	-	181.3	230.8	7.2	0.0
Corngerm meal	1084.1	1304.6			658.8	724.2	602.5	798.2
Comgluten feed	681.9	627.6	11.4	0.0	2.0	12.0	140.2	122.4
Palmkernel meal	369.9	203.7	0.0	0.0	14.4	15.3	52.9	38.5
Copra meal	58.6	81.1	0.0	0.0	7.5	7.6	0.0	7.0
Linseed meal	230.6	256.9	3.0	0.8	1.5.000	A REAL PROPERTY.	259.2	238.2
Fish meal			498.6	480.9			2983.8	3156.4
TOTAL	5717.5	3870.0	470.0	10015			- Marine las	A Starting
EXPORTS	1001.0	1148.2	76.9	2.9	3.8	19.1	21.0	14.
Soybean meal Cotton meal	1001.0			2.7	-		0.9	2.

7

	BALAN	CE OF	OILMEA	LS (100	0MT) C	ontinue	d	2
Pere	Ger	many	Pol	and	Spa	in	U	.K.
	1991	1992	1991	1992	1991	1992	1991	1992
Groundnutmeal	0.1	0.1		1 1991	-	-	0.4	4.2
Sunflowermeal	96.9	95.6	-		4.6	6.3	4.3	7.8
Rapeseed meal	515.3	632.2	190.0	102.5	- 1917	- Sec.	65.6	98.4
Sesame meal	0.0	0.0	-	1999	-	-	0.0	0.0
Corngerm meal	16.3	15.8	-	-	4.5	3.5	0.3	0.1
Corngluten Feed	50.1	37.9	- 111	-	13.5	13.4	54.6	51.6
Palmkernel meal	2.7	10.2	-	1		-	3.0	4.8
Copra meal	32.2	28.0	-	-	-	-	9.8	6.9
Linseed meal	52.8	69.1	-	-			5.7	1.8
Fish meal	115.6	123.1	2.5	4.2	32.3	27.0	4.2	8.6
TOTAL	1883.0	2160.3	269.4	109.6	58.7	69.3	169.8	201.1
DOMESTIC DISAPPEAR.	8153.3	8310.4	-	and the	-	-	4010.9	4253.8
ENDING STOCKS	36.0	29.1	-	-	-	-	19.0	10.0

•

	Argei	ntina	Bra	zil	Mex	tico	Pe	ru
3881	1991	1992	1992	1993	1991	1992	1991	1992
CRUSHINGS	<u></u>	1. 10.9						
Soybeans	7261.2	8137.4	14779.0	16400.0	2110.0	2395.0	-	-
Groundnuts	195.2	253.2	45.0	8.0	11.4	14.7	- 1	-
Cotton seed	501.9	366.7	1087.3	900.0	346.0	331.5	125.0	92.3
Sunflowerseed	3751.3	3585.6	29.7	0.0	221.0	211.0	-	-
Rapeseed	6.1	3.2	9.0	0.0	285.0	278.0	- 11	-
Sesameseed	(575	1502.2	375 0 1-	177 - F	12.6	9.5		-
Palmkernels	-	-	19.0	20.0			-	10000
Copra	-	128.6	2.8	2.8	173.0	173.5	-	-
Linseed	433.0	337.4	18.8	na	0.6	1.8	-	
Castorseed	1.2	1.5	148.0	60.0		10131	- 11-12	171
TOTAL	12149.9	12685.0	17390.8	17390.8	3159.6	3415.0	125.0	92.3
IMPORTS	Logal x	1051	2 68	36 1-	Net	Net	in the	(5.3 h)
Soybeans		and the second second	406.0	90.0	1541.9	1997.8	and the second	Sec. Int
Cottonseed		4593.9		dent s 1 - 1	100.0	178.2		19.6
Groundnuts	-	weiling .	7.0	na	14.5	17.8	-	
Sunflowerseed		226.04-	- 2012	risn -	227.1	210.0	-	84 1
Rapeseed		1.35	0.2	na	310.0	273.0	-	19.0
Sesameseed	-	63 -	- 1 pr	- 100	(36.7)	(25.2)	961 -	23
Linseed	weng-	3521 -	0.1	na	.2	1.8	ng -3	990
Castorseed		504.0	35.6	na	- 100	56 -7	100 h - 1	13.
TOTAL	6	111	448.9	90.0	2157.0	2653.4	66 -	aat
EXPORTS	Net	Net				R.E.	-	0.0
Soybeans	4405.6	3085.4	3819.6	4600.0	18.8 1 -	-	A	12.
Groundnuts	106.3	91.1	3.9	0.0	201 -	- 100	-	2.4.8
Cottonseed	0.0	(5.2)			14.4 -	- 123	- 10	35.5 1
Sunflowerseed	367.8	295.6		- 6.6	252 -	7.6 -	- 60	7.0
Rapeseed	0.1	29.4		No.5 -	- 10.0	- 101		18.2 4
Castorseed	(0.6)	(0.6)	0.0	0.0	13.5 -	- 112	- 15	
Linseed	0.3	0.0	0.2	0.0	-	-	-	
	-	The sector	0.1	0.0	38	10.j]		167 1
Copra TOTAL	4879.5	3495.7	3823.8	4600.0		-	- 10	1.1

				AND FA			A MARE	148
	Arg	entina	BI	razil	Me	xico	Pe	ru
1992	1991	1992	1992	1993	1991	1992	1991	1992
OPENING STOCKS	305.9	266.9	268.4	230.0	109.0	203.0	35.2	55.0
PRODUCTION		1		1,000	1-1-1	118	- AR	- Andrew Barris
Soybean oil	1260.8	1401.9	2784.0	3098.0	362.0	412.6	-	
Groundnut oil	78.0	96.1	18.9	11.0	4.9	6.3	-	-
Cotton oil	75.9	64.2	174.0	123.0	50.2	48.1	19.4	14.3
Sunfloweroil	1540.5	1454.5	11.6	0.0	88.6	84.6	-	
Rapeseed oil	2.2	1.3	3.4	6.0	105.5	102.9	-	
Sesame oil	-	1	-	-	6.2	4.7	- A.A.	
Corn oil	26.3	27.6	100.3	100.3	14.9	14.2	-	
Coconut oil	- 10	- 1	1.7	1.7	109.0	109.3	- COPL	-
Palm oil	-	-	61.8	70.0	-	-	23.1	25.0
Palmkernel oil	-	-	8.6	8.6	-	-	-	
Olive oil	11.0	10.5	-	-	-	-	1 1 1 1	-
Butter, as fat	31.2	28.6	63.0	63.0	25.4	26.0		-
Lard	35.8	37.1	167.9	167.9	59.0	60.8	-	
Fish oil	4.0	4.1	2.9	2.9	14.3	13.0	244.0	131.5
Linseed oil	135.6	105.6	6.5	6.5	0.2	0.6	-	-
Castor oil	0.5	0.6	65.1	30.0	-	-	-	-
Tallow&Grease	159.6	156.7	162.9	162.9	86.4	89.9	-	- 10
TOTAL	3361.4	3388.8	3632.6	3851.8	926.6	973.0	286.5	170.8
IMPORTS	1							11.
Soybean oil	-	-	37.8	70.0	61.3	84.2	63.6	93.0
Cotton oil	-	-	-	-	7.1	6.6	-	-
Groundnutoil		-	-	-	0.4	0.2	- 1	1.52
Sunfloweroil	.\$5.0	10.532	0.0	246.0	174.4	148.2	0.3	7.8
Rapeseed oil	-	-	3.1	5.0	198.0	136.7	1.3	15.7
Corn oil	- ····	-	-	-	17.0	14.0	-	-
Olive oil	1 cc-	-2005-	8.5	8.5	1.3	2.1	2.05-	1 17
Palm oil		ale and a second	51.4	30.0	56.4	87.1		-
Palmkernal oil	2.4	3.0	16.0	3.0	1.9	0.6	-	

	Argen		Braz	and the second	000 MT) Mexi		Peru	Peru
coo1	1991	1992	1992	1993	1991	1992	1991	1992
Coconut oil	5.6	5.4	3.4	na	27.0	28.0	1 205	-1
Butter, as fat	4.4	8.7	6.0	na	28.5	43.0	5.0	2.8
Lard				-	35.8	27.2	-	ROLL
Fish oil	-301-2	1.0.110	0.2	na	41.2	31.0	0.6	0.1
Linseed oil	5777	1-3-1	0.8	na	2.5	1.6	9.8	1 10 1
Cotta (1 and a		3.0	na	174.9.4	1 2 13 - 7	- 75.9	-
Castor oil	8.7	13.0	46.0	na	210.3	187.6	3.6	16.0
Tallow&Grease	21.1	30.1	176.2	116.5	863.1	798.1	74.4	135.4
TOTAL	21.1	50.1	1		1-1-17	1.1. mar.		
EXPORTS	1246.1	1340.0	739.8	800.0	1 6.001	27.6	26.3	-
Soybean oil	56.8	47.3	54.7	30.0	fre .	1	14	1
Cotton oil	52.4	88.0	11.2	4.0	J. B. LO.	fit and	La ser	-
Groundnutoil	1223.6	1122.3	0.5	0.0	1231		-	10
Sunfloweroil	7.2	5.9	22.0	15.0	Jul 1954	41.01-01	10.01	-
Corn oil	7.9	5.3	22.0	1.0.49	1.0.10.01	1.2.82	4.5.15	1
Olive oil		5.5	12.0	5.0	1.9.101	1.1.12.1	5.0	1.3
Palm oil	-	2.0	0.0	0.0	Like o	Liken	1.9.4	
Butter, as fat	3.0		0.0	0.0	1. S. Car	1.8.201	1. 9. 22	ļ.
Lard	0.5	1.0	-	10.00	1 20	1.0.0	44.0	23.0
Fish oil	-	-	2.0	0.0	1 6.531	1.1.22	1.0.81	1.23522
Linseed oil	117.0	112.0		10.0	1632.9 1	1.8.8521	1 MINES	El.
Castor oil	-	-	29.0	10.0	al and	al lunger	11.	11
Tallow&Grease	26.0	24.0	-	TE DAY	1.2.72	4.5	49.0	24.3
TOTAL	2740.5	2747.8	871.2	864.0	5.0	1806.6	292.1	292.8
DOMESTIC DISAPPEAR.	681.1	691.1	3002.9	3100.0	1690.4			
ENDING STOCKS	266.9	247.0	203.0	240.0	203.0	163.0	55.0	44.(
POPULATION (Millions)	32.7	33.1	154.1	156.0	86.3	88.2	22.0	22.:
PER CAPITA (kilos)	20.8	20.9	19.5	20.0	19.6	20.5	13.3	13.

1

	and the later	BALANC	CE OF OI	LMEALS	(1000M	IT)	ATAR	
		entina		azil		exico	Р	eru
	1991	1992	1992	1993	1991	1992	1991	1992
OPENING STOCKS	579.2	593.5	590.0	450.0	1000-000	1200	160.2	171.9
PRODUCTION	-		mail 0.	a system	2	that we	Poeticla	a daman
Soybean meal	5895.3	6660.3	11599.0	12923.0	1690.1	1918.4	60 -	-
Groundnutmeal	112.7	136.1	25.4	12.0	6.4	8.2	loonin-	-
Cotton meal	226.3	162.9	628.5	520.0	159.2	152.5	57.5	42.5
Sunflowermeal	1611.4	1538.3	17.2	0.0	131.3	125.4	-	
Rapeseed meal	3.7	1.9	4.6	6.0	171.0	166.8	10 -	Sector of -
Sesame meal	-	•	-	1 -	5.7	4.3	An L	-
Corngerm meal	56.2	58.3	376.3	380.0	16.8	16.1	-	Serve Low-
Corngluten Feed	142.3	150.6	83.5	90.0	116.2	111.1	-	lon-
Palmkernal meal	-	-	10.1	10.0		1 223	lee. L	them-
Copra meal	1 1206		1.1	na	62.3	62.5	A solution	
Linseed meal	284.3	223.2	11.0	na	0.4	1.2	1202 -	-
Fish meal	17.1	17.6	27.1	na	90.2	87.2	1332.9	1367.0
TOTAL	8349.3	8949.2	12783.8	13941.0	2449.6	2653.7	1390.4	1409.5
IMPORTS				10	40	1925	146	24
Soybean meal	-	-	-	-	310.0	442.2	130.0	135.0
Cotton meal	-	-			21.7	54.9	9.9	6.0
Groundnut meal	-		- n		-	4.6	-	-
Sunflowermeal	-	-	-	-	-	17.4	-	
Corngerm meal	-	-		0 -	32.5	42.8	-	-
Corngluten feed		12-	-	7 -	123.4	125.2	-	
Fish meal	-	-	-	-	20.0	28.0	-	-
TOTAL	4	-		-	507.6	715.1	139.9	141.0

Central & South America -- A13

Peru	Arger		OILMEA Braz	And the second	Mexi	and the second	Per	u
	1991	1992	1992	1993	1991	1992	1991	1992
EXPORTS							200	UN C
Soybean meal	5795.4	6653.3	8371.4	9070.0	-	-	-	-
Cotton meal	205.2	145.0	54.0	50.0	-	-	-	00.0-
Groundnutmeal	59.0	139.0	2.0	0.0	- 115	0000 -	-13895	100111-
Sunflowermeal	1605.7	1455.0	5.2	0.0	-	CEL 1-	-	lesects.
Rapeseed meal	1.2	1.3	2.1	0.0		191 -	-1 226	100-
Sesame meal			181-1-1	-	-	10211-1	- 1617	Training
Corngerm meal	37.0	41.0	307.0	307.0	-	-	-	Teom t-
Corngluten Feed	100.1	95.0	33.0	33.0	-	-	-	1896-
Palmkernel meal		.01	0.7	na	- 37	30 -	-	Tion in
Copra meal	1/200	111 -	311 -	-	-	- 1 1.50	365 1-	1
Linseed meal	274.2	222.5	4.0	na	1 -	-	-	norn Tear
Fish meal	4.7	5.9	1.5	na	-	-	1206.2	1032.6
TOTAL	8082.5	8758.0	8780.9	9460.0	-	- 1. Sta	1206.2	1032.6
DOMESTIC DISAPPEAR.	252.4	260.7	4073.0	4200.0	-	-	312.4	259.0
ENDING STOCKS	593.5	524.1	520.0	450.0	-	-	171.9	430.8

1

and the

	Alg	eria		India		Ir	an
	1991/2 Oct-Sep	1992/3 Oct-Sep	1991	1992	1992/3 Nov-Oct	1991	1992
CRUSHINGS	0.11.5.1	0.542.0	(n 5, 1-1)	0.0002.6		13 Ha	
Soybeans	-		2043.1	2125.8	2850.0	97.1	110.1
Groundnuts	-		3900.0	3628.0	5600.0		
Cotton seed	-	2.97	2927.5	2896.6	4350.0	219.2	210.2
Sunflowerseed		-	888.4	1134.6	1400.0		·····
Rapeseed			4750.3	5297.2	5600.0		
Sesameseed		_	568.0	497.6	750.0		-22.2.
Palmkernels		-	0.2	1.7	2.0	August 10	and.
Copra		-	419.0	403.5	460.0		
Linseed	-	-	287.0	250.0	320.0		-
Castorseed	-	-	586.5	564.7	690.0	-	-
TOTAL	-	-	16370.0	16799.7	22022.0	316.3	320.3
IMPORTS				- market		š	
Soybeans	-	-	0.0	0.5	na	-	
Groundnuts	8.1	10.9	-	-		<u> </u>	-
Rapeseed		-	0.0	0.0	na	100-0-1-1-	Hans L
Sesameseed	1.1	1.8		-	-	-	-
Palmkernels	-	-	0.0	0.1	na	-	-
Copra		-253-	0.0	4.6	na		1010
Linseed	reserves reading of the	-	1.2	2.3	na	-	
Castorseed	-	-	0.0	0.0	na	1148 11-	14.4
TOTAL	9.2	12.7	1.2	7.5	-	-	-
EXPORTS							2
Soybeans	10.1 	-	0.5	0	-	-	
Groundnuts	-		22.1	14.0	5.3	-	
unflowerseed		-	0.0	1.5	1.1	-	1
apeseed				Same and a	48.5		
esameseed	-	-	49.2	50.5	-	-	-
almkernels	-	-	1.5	0.1	-	-	-
ligerseed	-	-	0.0	0.0	22.47	-	-
inseed	-	-	0.1	0.1	-	-	-
OTAL	-		73.4	66.2	54.9	-	-

]		States and the second	JILS ANL		(1000 MT)	Inc	
	Alg	eria	Bri	India	- Ma	Irai	n
EXPORTS	1991	1992	1991	1992	1992/3 Nov-Oct	1991	1992
OPENING STOCKS	52.6	43.7	627.1	462.0	na	47.0	71.0
PRODUCTION							
Soybean oil	-	-	336.0	355.5	500.0	16.5	18.7
Groundnut oil	-	-	1612.6	1499.4	1985.0	-	-
Cotton oil	-	-	337.3	333.7	455.0	34.0	32.6
Sunfloweroil	-	-	293.2	374.4	430.0	-	-
Rapeseed oil	10.6	11.4	1730.7	1933.5	1700.0	-	-
Sesame oil	-	-	227.2	199.0	260.0	-	-
Coconut oil	-	-	251.4	242.1	280.0	-	-
Palm	-	-	8.0	8.0	-	-	-
Palmkernel oil	-	-	0.1	0.7	-	-	-
Olive oil	16.2	33.5	-	-	-	-	-
Butter, as fat	-	-	935.0	957.0	(110)	66.3	68.7
Linseed oil	-	-	94.7	82.5	-	-	-
Castor oil	- 393 -	- 12	234.6	225.9	-	-	-
Tallow&Grease	-		32.4	33.2	-	-	-
TOTAL	26.8	44.9	6093.2	6244.9	5720.0	116.8	120.0
IMPORTS				P	2.2		
Soybean oil	42.1	77.0	25.5	98.3	45.0	366.1	528.6
Groundnutoil	-	-	0.5	0.8	-		-
Sunfloweroil	183.2	212.6	0.0	0.0	-	190.0	39.7
Rapeseed oil	80.3	0.0	4.9	30.1	11.0	-	
Corn oil	-	6.3	12.8	1.1	-	1.3	1.6
Olive oil	-	-	-	-	-	0.7	0.8
Palm oil	15.0	50.7	212.7	207.6	30.0	20.7	26.2
Palmkernal oil	0.1	5.8	5.1	2.2	-	1.1	

BAL	ANCE O	FOILS	AND FA	TS (1000	MT) Co	ntinued	
	Alg	eria	A MARINE	India	MIIO A	Ir	an
	1991	1992	1991	1992	1992/3 Nov-Oct	1991	1992
Coconut oil	5.1	2.0	4.1	12.6	5.065 -	-	-
Butter, as fat	45.0	33.0	0.1	5.0	-	22.5	9.0
Lard	-			-	-		-
Fish oil	-	-		19401	-	-	-
Linseed oil	1.6	0.1	1.1	1.1	-		-
Castor oil	1991 - 1995 - 1905 - 1995 - 19		and the second of	1945-		_	
Tallow&Grease	62.0	38.0	0.4	0.4	-	13.7	15.7
TOTAL	434.4	472.1	267.2	359.2	86.0	616.1	621.6
EXPORTS				8215		and a second second	
Palm oil		and and a second	0.4	0.1		-	-
Coconut oil	-		0.1	0.0		_	
Linseed oil	1		0.0	0.1	1.681		
Castor oil	-	-	103.9	93.0	53.98	· · · · ·	
Tallow&Grease	-	all and a least	and and a second	0.0	6.49	-	ear.
TOTAL		-	104.4	93.2	60.47		
DOMESTIC DISAPPEAR.	470.1	483.9	6420.9	6530.0	6170.0	708.9	744.5
ENDING STOCKS	43.7	77.0	462.0	443.0	na	71.0	68.0
POPULATION (Millions)	25.6	26.3	862.2	879.5	882.2	59.9	61.6
PER CAPITA (kilos)	18.3	18.4	7.4	7.4	7.3	11.8	12.1

	BAL	ANCE U	r UILIVII	EALS (10		- HARRIS	
	Alg	eria		India		Ira	
	1991	1992	1991	1992	1992/3 Nov-Oct	1991	1992
OPENING STOCKS	- 32.6	63.7	300.0	220.0	b na -0	×7.0 -1	81.0-1-
PRODUCTION							
Soybean meal	-	-	1692.4	1744.0	2063.0	76.7	87.0
Groundnutmeal	_		2209.4	2056.0	2264.0	-	-
Cotton meal	-	-	2391.9	2365.7	2475.0	105.2	100.9
Sunflowermeal			453.1	578.7	650.0	-	-
Rapeseed meal	14.2	15.2	2899.3	3231.3	3221.0	-	-
Sesame meal		-	329.4	288.6	284.0	-	-
Palmkernal meal	-	-	0.1	0.9	- 200	-	-
Copra meal		-	150.8	145.3	160.0	-	-
Linseed meal	-	-	183.7	160.0	170.0	- 12	-
Fish meal	162 -	-	50.7	51.9	na	-	-
TOTAL	14.2	15.2	10360.8	10622.4	11287.0	181.9	187.9
IMPORTS			941	82.7 1			
Soybean meal	349.0	277.2	1.8	0.4	na	342.0	520.0
Cotton meal	-	1	0.1	0.1	na	-	
Rapeseed meal	7.1	7.5	0.0	0.0	na	10.8	Mar I.
Fish meal	4.0	2.4	0.6	1.0	na	58.9	84.4
TOTAL	360.1	287.1	2.5	1.5	Bell.	400.9	604.4

	T			UI	LIVILALS		') Continu	ea	
		Alg	eria	and -	olders).	India	02000	Ira	n
	1	991	19	992	1991	1992	1992/3 Nov-Oct	1991	1992
EXPORTS	re l				. n	14	and sound	1. 275 -	
Soybean meal	101	-	105	-	1502.7	1430.4	1807.2	- 21/1	-
Cotton meal	897	-	809	-	16.7	1.3	22.3	- 1	-
Groundnutmeal	206	-	028	-	184.2	202.2	293.0	10100-0	-
Sunflowermeal		-		-	174.6	206.0	242.4	ieren -	-
Rapeseed meal	36	-	52.1	-	602.3	743.6	704.7	-	_
Sesame meal	Easter		1746.	-	11.2	31.0	34.8	iteres	-
Copra meal		-	-	-	6.9	2.4	-		-
Linseed meal	200	-	S	-	0.0	0.0	-	ast area	-
Fish meal	38	-	130	-	0.2	0.2	-		-
TOTAL	Ea j	-	064	-	2498.8	2617.1	3588.2	-	-
DOMESTIC DISAPPEAR.		-		-	7943.4	8041.6	na	212-1	-
ENDING STOCKS	105	-	and and	-	220.0	185.0	na	-	-

Faim of .

-

	More	occo	Saudi A	rabia	Turl	key
	1991	1992	1991	1992	1991	1992
CRUSHINGS				1 1401-140		
Soybeans	21.0	12.5	1439	1 1502	105.1	101.1
Cottonseed	-	- 22.3	-	ht i	908.9	897.4
Sunflowerseed	161.2	151.2	LEOS states	Mar need	690.0	708.0
Rapeseed	15.7	13.8	bos and a	they 174.	-	-
Sesameseed	-	- hor and	to the seal of	boa-god	42.6	36.6
TOTAL	197.9	177.5	alt of	the st	1746.6	1743.1
IMPORTS	1 1		ak mais	tore as		
Soybeans	14.7		1.	.2	2.3	68.5
Cottonseed	-	-	12.9	15.0	30.0	38.0
Sunflowerseed	0.4	44.2	+ sezeral	harsten	49.0	63.6
Rapeseed	14.1	16.5	A 2908	her parts	-	-
Sesameseed		-	13.0	15.0	23.4	26.0
TOTAL	29.2	60.7	55.7	Trank.	104.7	196.1
EXPORTS						
Groundnuts	- 100	-			2.1	2.0
Sunflowerseed	-	1 -	-		1.0	1.6
Sesameseed	-	-			2.0	1.7
TOTAL	-	-	-		5.1	5.3

*

		OILS A	Saudi A			·key
	MIO		Saudi	Arabia	Iu	кеу
	1991	1992	1991	1992	1991	1992
OPENING STOCKS	21.0	35.0	11.0	23.0	235.4	223.2
PRODUCTION	13, 329, 3	0.08.9.91				
Soybean oil	3.6	2.1			18.3	17.6
Cotton oil	0.005.1	1.000.21	-		140.9	139.1
Sunfloweroil	64.5	60.5	01-12	12	296.7	304.4
Rapeseed oil	6.1	5.4			-	25
Sesame oil	-	1.0	-		18.7	16.1
Corn oil	- 9.8-	0.0	-		24.0	20.0
Olive oil	45.1	53.7	58 23	10	88.0	87.6
Butter, as fat	1412	0.3061-1	1995	1. and the second second	96.0	94.0
Fish oil	6.7	7.3	-		1.0	1.2
Tallow & Grease	-	-	-	and the second	23.9	24.2
TOTAL	126.0	129.0	-	Charles Street	707.5	704.2
IMPORTS	1200	2.85 76	121 - 12		8.23	3.01
Soybean oil	82.8	182.0	5.5	5.5	121.3	220.0
Cotton oil	-	-	.6	.6	6.6	10.0
Sunfloweroil	6.0	6.3	1.8	5.3	302.7	250.0
Rapeseed oil	108.7	46.0	-		38.1	25.5
Corn oil	-	0.1	67.8	50.0	53.7	42.0
Olive oil	-	-	7.0	5.5	-	2.7
Palm oil	9.6	5.4	141.5	159.5	208.2	155.0
Palmkernal oil	2.0	2.6	2.0	2.2	17.2	19.0
Coconut oil	-	-	-		8.7	4.5
Butter, as fat	20.7	18.0	26.0	26.0	4.8	4.0
Fish oil	-	-	-		0.1	0.1
Linseed oil	-	-	2.4	2.0	3.5	7.6
Castor oil	-	-	-		0.6	0.5
Tallow & Grease	16.6	17.8	3.9	1.8	56.7	56.7
TOTAL	246.4	278.2	258.5	258.3	822.2	797.6

BALANCE	More		Saudi Ar		Turkey		
	1991	1992	1991	1992	1991	1992	
EXPORTS	0.000	1255	ate la		0.22	aire	
Soybean oil	21-	-	-	-	30.0	29.3	
Cotton oil	- 17.6	1 81 -	-		10 -	4.0	
Sunfloweroil	1 0:551	dosr12	-		100.1	60.0	
Corn oil	5 NOR 4	1 296 2	11.0	10.5	45.9	31.0	
Olive oil	4.5	4.3			16.4	13.0	
Fish oil	3.7	3.3	-		0.1	0.5	
Tallow & Grease	- 20.0	d 34 -	-		4.6	5.0	
TOTAL	8.2	7.6	11.0	10.5	197.1	142.8	
DOMESTIC DISAPPEAR.	350.0	363.5	235.5	244.8	1344.6	1412. 3	
ENDING STOCKS	35.0	71.0	23.0	26.0	223.2	170.0	
POPULATION (Millions)	25.7	26.3	15.4	15.9	57.2	58.4	
PER CAPITA (kilos)	13.6	13.8	15.3	15.4	23.5	24.2	

Africa/Middle East/Asia -- A22

*

B	ALANCE	OF OIL	MEALS ((1000MT	')	
AL.3	Mor		Saudi A	Arabia	Tu	rkey
	1991	1992	1991	1992	1991	1992
PRODUCTION			1			
Soybean meal	16.6	9.9	-		83.0	79.9
Cotton meal	-	-	-		445.3	439.7
Sunflower meal	95.1	89.2		R.COM	331.2	339.8
Sesame meal	messe-	177977 - 1		112	22.6	19.4
Corngerm meal	-	-	-	and the	40.2	33.5
Corngluten Feed	-	-	-		31.1	31.1
Rapeseed meal	8.9	7.8		anter provide	-	
Fish meal	31.6	34.1	A. 1942 A.		-	-
TOTAL	152.2	141.0	-		953.4	943.4
IMPORTS						
Soybean meal	3.2	3.0	262.6	328.7	174.3	327.7
Cotton meal	2.7	8.9	4.2	10.7	15.1	25.6
Sunflower meal	-	-	-		43.1	27.0
Rapeseed meal	-	Creation -	-0.50	and the	21.5	15.2
Fish meal	-	nier -	-	Part of	23.9	26.0
TOTAL	5.9	11.9	266.8	339.4	277.9	421.5
EXPORTS		Strak	a cast	1. A.	Olives 1	
Soybean meal	-	-	CONTRACT.		1.5	0.9
Cotton meal	-	-	Sharek 1		10.3	7.4
Sunflower meal	-	-	-		-	0.5
Fish meal	7.3	7.5	-	a de la	-	-
TOTAL	7.3	7.5		and the state of the	11.8	8.8

Most of the figures in the tables are taken from the Oil World Annual - 1993. Some of the statistics have been updated by the foreign posts.

Most of the figures in the tables are taken from the Oil World Annual - 1993 Some of the

APPENDIX B - LIST OF GOVERNMENT AND INDUSTRY CONTACTS

FEDERAL GOVERNMENT CONTACT FOR THE OILSEED INDUSTRY

AGRICULTURE AND AGRI-FOOD CANADA

Harold Hedley - Associate Director Oilseeds Bernard Badani - Senior Commodity Officer Gerry Umbach - Commodity Officer Michael Wood - Commodity Officer

> Grains and Oilseeds Division International Markets Bureau 930 Carling Avenue Sir John Carling Building Ottawa, Ontario K1A OC5 Tel: (613) 995-9554 Fax: (613) 943-1905

OILSEED INDUSTRY ASSOCIATIONS

Alberta Canola Producers Commission

170 - 14315 118th Avenue Edmonton, Alberta Canada T5L 4S6 Tel: (403) 454-0844 Fax: (403) 451-6933

Canadian Feed Industry Association

625 - 325 Dalhousie Street Ottawa, Ontario Canada K1N 7G2 Tel: (613) 238-6421 Fax: (613) 238-6620

Canadian Canola Growers Council Box 186 Eckville, Alberta

Canada TOM 0X0 Tel: (204) 745-2256 Fax: (204) 745-6134

Canadian Oilseeds Processors Association 1030 - 360 Main Street Winnipeg, Manitoba Canada R3C 3Z3 Tel: (204) 942-3408 Fax: (204) 956-4498

Canola Council of Canada 400 - 167 Lombard Avenue Winnipeg, Manitoba Canada R3B 0T6 Tel: (204) 982-2115 Fax: (204) 942-1841

Flax Council of Canada

165 - 167 Lombard Avenue Winnipeg, Manitoba Canada R3B 0T6 Tel: (204) 982-2115 Fax: (204) 942-1841 Prairie Pools Inc. 724 - 90 Sparks Street Ottawa, Ontario Canada K1P 5B4 Tel: (613) 594-4976 Fax: (613) 232-7043

Saskatchewan Canola Growers Association 210 - 111 Research Drive

Saskatoon, Saskatchewan Canada S7N 3R2 Tel: (306) 668-3280 Fax: (306) 975-1126

Flax Growers of Western Canada P.O. Box 832 Regina, Saskatchewan Canada S4P 3B1 Tel: (306) 781-7475 Fax:: (306) 525-4173

Manitoba Canola Growers Association P.O. Box 20067 Brandon, South P.O. Brandon, Manitoba Canada R7A 6Y8 Tel: (204) 729-8776 Fax: (204) 729-8776

Ontario Canola Growers Association 137 Inkeman Street W. Listowel, Ontario Canada N4W 1B8

Tel:(519) 291-4811Fax:(519) 291-5111

Ontario Grain and Feed Association 106 - 1400 Bishop Street Cambridge, Ontario Canada N1R 6W8 Tel: (519) 622-3800 Fax: (519) 622-3590

Ontario Soybean Growers' Marketing Board P.O. Box 1199 Chatham, Ontario Canada N7M 5L8 Tel: (519) 352-7730 Fax: (519) 352-8983

The Shippers & Exporters Association

500 - 360 Main Street Winnipeg, Manitoba Canada R3C 3Z4 Tel: (204) 949-0495 Fax: (204) 943-5448

Saskatchewan Canola Development Commission 102A - 111 Research Drive Saskatoon, Saskatchewan Canada S7N 3R2 Tel: (306) 975-0262 Fax: (306) 975-0136

Senter Trein Countin

B3

NAME RECEIPTING OFFICER OFFICE

ALCON AND ADDRESS AND ACCOUNTS

LIST OF OTHER FEDERAL GOVERNMENT CONTACTS FOR ASSISTANCE IN EXPORT DEVELOPMENT

FOREIGN AFFAIRS AND INTERNATIONAL TRADE

125 Sussex Drive Ottawa, Ontario K1A 0G2

INTERNATIONAL BUSINESS DEVELOPMENT

Sectoral Liaison Secretariat (TOSA) Trade Planning & Operations International Business Development Branch Mr. Stuart McDowall Senior Advisor & Associate Director Tel: (613) 996-3537 Fax: (613) 943-1103 -sectoral trade development issues and liaison with other government departments

TRADE & ECONOMIC POLICY

Agriculture & Resource Trade (EAA) Trade Access Trade & Economic Policy Branch Mr. Earl. Weybrecht Director Mr. Geoff Adams Deputy Director Tel: (613) 992-3586 Fax: (613) 944-0756 - trade agreements and trade access issues

GEOGRAPHIC DIVISIONS

AFRICA AND MIDDLE EAST Africa and Middle East Trade Development Division (GBTE) Fax: (613) 990-7431 Mr Daniel Marchand Director Tel: (613) 6591

ASIA AND PACIFIC

Asia Pacific South Trade Development Division (PST) Fax: (631) 996-4309 Mrs. Louise Fortin Director Tel: (613) 996-0910

East Asia Trade Development Division (PNC) Mr. Colin Russel Director Tel: (613) 995-7575 Japan Trade Development Division (PNJ) Mr Peter Campbell Director Tel: (613) 995-8985

EUROPE

Central and Eastern Europe Trade Development Division (RBT) Mr. Melvyn L. MacDonald Director Tel: (613) 996-6835

Western Europe Trade, Investment and Technology Division (RWT) Mr. Robert Dery Director Tel: (613) 995-9402

LATIN AMERICA AND CARIBBEAN

Latin America and Caribbean Trade Division (LCT) Fax: (613) 943-8806 Mr. Denis Thibault Director Tel: (613) 996-4198

UNITED STATES

United States Trade Investment and Development Division (UTI) Ms Cynthia Hartman Director Tel:(613) 993-5912

United States Trade and Tourism Development Division (UTO) Mr. Bernard Giroux Director Tel: (613) 991-9477

A complete list of all Canadian Embassies and High Commissions is available from infoex, tel: 1-800-267-8376

INTERNATIONAL TRADE CENTRES

Foreign Affairs and International Trade and Industry, Science and Technology Canada established International Trade Centres (ITCs) across Canada to assist first-time and experienced exporters by providing export publications, recruiting participants for trade fairs and missions, providing a wide range of services to companies seeking export counselling, technology transfer or joint ventures with foreign investors. For further information exporters are encouraged to contact the ITC nearest you. Export counselling is also available through Foreign Affairs and International Trade's Info Export Office in Ottawa which can be reached toll free at 1-800-267-8376; local callers; 944-6435.

BRITISH COLUMBIA

International Trade Centre P.O. Box 11610, 900-650 West Georgia Street Vancouver, British Columbia V6B 5H8 Tel: (604) 666-0434 Telex: 045-1191 Fax: (604) 666-8330 Contact: Mr. Paul Lau Senior Trade Commissioner (604) 666-1438

ALBERTA

Edmonton International Trade Centre Room 540, Canada Place 9700 Jasper Avenue Edmonton, Alberta T5J 4C3 Tel: (403) 495-2944 Telex: 037-2762 Fax: (403) 495-4507 Contact: Mr. William Roberts Senior Trade Commissioner (403) 495-4415

Calgary

International Trade Centre 11th Floor, 510 - 5th Street S.W., Calgary, Alberta T2P 3S2 Tel: (403) 292-6660 Fax: (403) 292-4578 Contact: Mr. Paul Hubbard Trade Commissioner (403) 292-6409

SASKATCHEWAN

International Trade Centre The S.H. Cohen Building #119-4th Avenue South, Suite 401 Saskatoon, Saskatchewan S7K 5X2 Tel: (306) 975-5315 Telex: 074-2742 Fax: (306) 975-5334 Mr. John Grantham Senior Trade Commissioner (306) 975-4343

MANITOBA

International Trade Centre P.O. Box 981, Newport Centre 330 Portage Avenue, 8th Floor, Winnipeg, Manitoba R3C 2V2 Tel: (204) 983-8036 Telex: 07-57624 Fax: (204) 983-2187 Mr. Carl A. Rockburne Senior Trade Commissioner (204) 983-4099

ONTARIO

International Trade Centre Dominion Public Building, 4th Floor, One Front Street West Toronto, Ontario M5J 1A4 **Tel: (416) 973-5053** Fax: (416) 973-8161 Mr. Dennis Baker Senior Trade Commissioner (416) 973-5049

QUEBEC

International Trade Centre P.O. Box 247, Stock Exchange Tower 800 Place Victoria, Suite 3800, Montreal, Quebec H4Z 1E8 **Tel: (514) 283-8185** Telex: 055-60768 Fax: (514) 283-8794 Mr. Bruno Goulet Senior Trade Commissioner (514) 283-6796

NEW BRUNSWICK

International Trade Canada P.O. Box 1210, Assumption Place 770 Main Street Moncton, New Brunswick E1C 8P9 Tel: (506) 851-6452 Telex: 014-2200 Fax: (506) 851-6429 Mr. Guy-André Gélinas Senior Trade Commissioner (506) 851-6440

P.E.I.

International Trade Centre P.O. Box 1115, Confederation Court Mall, 134 Kent Street, Suite 400, Charlottetown, P.E.I. C1A 7M8 Tel: (902) 566-7400 Fax: (902) 566-7450 Mr. Fraser Dickson Senior Trade Commissioner (902) 566-7443 NOVA SCOTIA International Trade Centre P.O. Box 940, Station "M", 1801 Hollis Street Halifax, Nova Scotia B3J 2V9 Tel: (902) 426-7540 Fax: (902) 426-2624 Mr. Dennis R. Panter Senior Trade Commissioner (902) 426-6125 NEWFOUNDLAND International Trade Centre 215 Water Street, Suite 504, P.O. Box 8950, Atlantic Place St. John's, Newfoundland A1B 3R9 Tel: (709) 772-5511 Telex: 016-4749 Fax: (709) 772-2373 Mr. Graham Weber Senior Trade Commissioner (709) 772-5511

AGRICULTURE INDUSTRY MARKETING STRATEGY (AIMS) INITIATIVE

The Agri-Food Industry Market Strategies (AIMS) Initiative is a process by which Canadian agri-food associations seeking assistance for export development can access federal government funding. In conjunction with a working group of representitives form the funding departments, industry associations develop long term strategic market plans consistent with current requirements.

Based on the recommendation of the sector working group the AIMS Steering Committee reviews the business plan and approves funding through appropriate federal government departments. The committe is composed of officials from Agriculture Canada, Industry, Science and Technology, External Affairs and International Trade Canada, and Western Economic Diversification.

AIMS SECRETARIAT Elwood Hodgins Secretary International Market Services Division, International Markets Bureau Agriculture and Agri-Food Canada, Ottawa Tel: (613) 995-9554

AIMS WORKING GROUP TEAM LEADER FOR CANOLA, FLAX AND SOYBEANS Bernard Badani Senior Commodity Officer - Oilseeds Grains and Oilseeds Division, International Markets Bureau Agriculture and Agri-Food Canada, Ottawa Tel:(613) 995-9554

LIST OF OTHER FEDERAL GOVERNMENT CONTACTS FOR ASSISTANCE IN EXPORT DEVELOPMENT

AGRICULTURE AND AGRI-FOOD CANADA 930 Carling Avenue, Sir John Carling Building Ottawa, Ontario K1A 0G2

International Market Services Division, International Markets Bureau Tel: (613) 995-9554 Fax: (613) 995-0949

Gordon Richardson Director

Asia/Pacific Sally Jorgensen Randy Nelson May Chow

Japan, India, Pakistan, Bangladesh China, Taiwan, Hong Kong, Australia, New Zealand ASEAN, Korea, Indochina

Europe / FSU / Middle East / Africa Stella Marcus Kobra Mehrmanesh John Smiley

Latin America / Caribbean Daniel Vezina Juan Miranda

Kim O'Neil

Western Europe CIS and the Baltics Middle East, Africa, Turkey and Eastern Europe

Mexico, Brazil, Central America, Cuba, USA Venezuela, Colombia, Argentina, Uruguay, Bolivia, Peru Euriname, Guvanas Chile, Central America, Cuba, Caribbean

MARKET AND INDUSTRY SERVICES BRANCH REGIONAL OFFICES

Newfoundland Derek Banfield St. John's, Nfld. A1C 5R4 Tel: (709) 772-4063 Fax: (709) 772-4803

Price Edward Island Joy Bell-McKenzie P.O. Box 2949 Charlottetown, P.E.I. C1A 8C5 Tel: (902) 566-7300 Fax: (902) 566-7316

Nova Scotia Allan Sorflaten P.O. Box 698 Truro, N.S. B2N 5E5 Tel: (902) 893-0068 Fax: (902) 893-6777

New Brunswick Mike McCormick Room 209 633 Queen Street Fredericton, N.B. E3B 1C3 Tel: ((506) 452-3706 Fax: (506) 452-3509 <u>Quebec - Montreal</u> Marc Chenier Guy Favreau Complex 200 Rene Levesque Blvd. West Montreal, Quebec H2Z 1Y3

Ontario Frank Webster 174 Stone Road West Guelph, Ontario N1G 4S9 Tel: (519) 837-9400 Fax: (519) 837-9782

Manitoba Dave Wasylyshen Room 402 303 Main Street Winnipeg, Manitoba R3C 3G7

Saskatchewan Jim Hannah P.O. Box 8035 Regina, Saskatchewan S4P 4C7 Tel: (306) 780-5545 Fax: (306) 780-7360 Alberta

Rodney Dlugos Room 810 9700 Jasper Avenue Canada Place Edmonton, Alberta T5J 4G5 Tel: (403) 495-4141 Fax: (403) 495-3324

British Columbia Gretchen Bozak P.O. Box 2522 New Westmister, B.C. V3L 5A4 Tel: (604) 666-6344 Fax: (604) 666-7235

FOR FURTHER INFORMATION OR ADDIIONAL COPIES OF THIS REPORT, PLEASE WRITE TO:

GRAINS AND OILSEEDS DIVISION INTERNATIONAL MARKETS BUREAU AGRICULTURE AND AGRI-FOOD CANADA 930 CARLING AVE. SIR JOHN CARLING BUILDING, 10TH FLOOR OTTAWA,, CANADA K1A OC5

> Tel: (613) 995-9554 Fax: (613) 943-1905

> > OR

AGRI-FOOD, FISHERIES, AND RESOURCES SECTORAL LIAISON SECRETARIAT (TOSA) INTERNATIONAL BUSINESS DEVELOPMENT BRANCH EXTERNAL AFFAIRS AND INTERNATIONAL TRADE CANADA 125 Sussex Drive Ottawa, Canada K1A 0G2 Tel: (613) 995-1712 Fax: (613) 943-1103

Other Global Market Opportunies Reviews Available:

Pork Beef Value-Added Food Products Primary Agricultural Products Lobster Salmon Non-Traditional Seafood Species Fish and Seafood

REGIONAL OFFICES	
TON OR ADDITIONAL COPIES OF	
847.407	
Fox (36) salidized awaive	

Beef Value-Added Food Froducts Primary Agricultural Products Lobster Salmon Salmon Fish and Scafood Fish and Scafood







