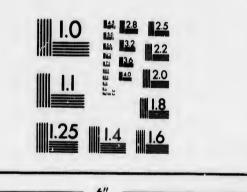


IMAGE EVALUATION TEST TARGET (MT-3)



Photographic Sciences Corporation

23 WEST MAIN STREET WEBSTER, N.Y. 14580 (716) 872-4503

GIM STATE OF THE S

CIHM/ICMH Microfiche Series. CIHM/ICMH Collection de microfiches.



Canadian institute for Historical Microreproductions / Institut canadian de microreproductions historiques



(C) 1986

Technical and Bibliographic Notes/Notes techniques et bibliographiques

The

The post of film

Ori beg the sio oth firs sio or

The she TiN whi

Mej diff enti beg righ requ met

	12X	16X		20X		24X		28X		32X
			1							
This i Ce do	item is filmed at the ocument est filmé a 14X	e reduction ra	itio check	ed below/ diqué ci-de	, 9880 US. 22 X		26X		30X	
	Additional commer Commentaires sup									
	Blenk leeves added appear within the theve been omitted ill se peut que certe lors d'une restaurar mais, lorsque cela pas été filmées.	text. Wheney from filming sines peges b tion appereis	er possible / elenches aj sent dans	outées le texte,		slips, tis ensure t Les pege obscurci etc., ont	sues, etc. he best po s totelam es par un été filmé	ertielly ob , have be- passible im ent ou pa feuillet d es à nouv re image p	en refilme age/ irtielleme 'errata, ui eeu de fa	ed to nt ne pelure
	Tight binding may elong interior merg Lare llure serrée pe distorsion le long d	in/ out ceuser de	l'ombre o			Seule éc	Ition available	onible		
	Bound with other r Relié evec d'eutres					Includes Compre	supplem nd du ma	entary ma térici supp	iteriel/ olémentai	ire
	Coloured plates an Plenches et/ou illu-					Quality Qualité	of print ve inégale de	eries/ e l'impres:	sion	
	Coloured ink (i.e. o Encre de couleur (i	other then bli i.e. autre que	ue or blaci bleue ou	k)/ noire)		Showth Trenspa			i	
	Coloured meps/ Cartes géographique	ues en coule	ur				eteched/ étachées			
	Cover title missing Le titre de couvert					Peges d	iscoloure: écolorées	d, stained , techetée	or foxed s ou piqu	/ uées
	Covers restored an Couverture restaur							id/or lam et/ou pel		
	Covers damaged/ Couverture endom	megée					lameged./ indommag			
V	Coloured covers/ Couverture de cou	leur					d pages/ le couleur			
origi copy which repre	Institute has attempinal copy available for which may be bible to may alter any of oduction, or which usual method of film	qu'i de c poir une mod	I lui a été set exemp it de vue image re dification	possible plaire qui bibliograp produite,	le meille de se pro sont peut phique, qu ou qui pe néthode n us.	curer. Le: -être unic ui peuven uvent ex	s dátails ques du it modifie iger une			

The copy filmed here has been reproduced thanks to the generosity of:

Seminary of Quebec Library

ils

ifier

ne age

ta

ure

The images appearing here are the best quality possible considering the condition and legibility of the original copy and in keeping with the filming contract specifications.

Original copies in printed paper covers are filmed baginning with the front cover and anding on the last page with a printed or illustrated impression, or the back cover when appropriate. All other original copies are filmed beginning on the first page with a printed or illustrated impression, and anding on the last page with a printed or illustrated impression.

The last recorded frame on each microfiche shall contain the symbol → (meaning "COfi-TINUED"), or the symbol ▼ (meaning "END"), whichever applies.

Msps, plates, charts, atc., may be filmed at different reduction ratios. Those too large to be entirely included in one exposure are filmed beginning in the upper left hand corner, left to right and top to bottom, as many frames as required. The following diagrams illustrate the mathod:

L'exemplaire filmé fut reproduit grâce à la générosité de:

Séminaire de Québec Bibliothèque

Les images suivantes ont été reproduites avec le plus grand soin, compte tenu de le condition at de la netteté de l'exemplaire filmé, at en conformité avec les conditions du contrat de filmage.

Les exemplaires originaux dont la couverture en papier ast imprimée sont filmés en commençant par le premier plat et en terminant soit par le darnière page qui comporte une ampreinte d'impression ou d'illustration, soit par le second plet, selon le cas. Tous les autras exemplaires originaux sont filmés an commençant par la première page qui comporta une ampreinte d'impression ou d'illustration at en tarminant par la dernière page qui comporta une telle ampreinte.


Un des symboles suivants apparaîtra sur la dernière image de chaque microfiche, seion le cas: le symbole — signifie "A SUIVRE", le symbole ▼ signifie "FiN".

Les cartes, planches, tableaux, atc., peuvent être filmés à des taux de réduction différants. Lorsque le document ast trop grand pour être reproduit an un seul cliché, il est filmé à partir de l'angle supérieur gauche, da gauche à droite, et de haut an bas, en pranant le nombre d'images nécesseire. Les diagrammes suivants lilustrent la méthode.

1	2	3

1	
2	
3	

1	2	3
4	5	6



ECO



ods bottime troth, No. 3.

With front his reflector to pen.
Sine, 16 in, high 10 in, wide; 11 in, deep, with burner for building.

Will tous a favil grill shops, starte, heros ato; toust bread, buil water stew and fry. Movethe copper realistor for radiating the lieuvinto the room.

FROM A

ECONOMY OF GAS AS A FUEL

FOR

COOKING PURPOSES.

AS SHOWN BY ACTUAL TESTS

MADE BY

WM. W. GOODWIN.

FROM A PAPER READ BEFORE THE A. G. L. ASSOCIATION, AT PHILADELPHIA.
OCTOBER 16TH, 1879.

NEW YORK:

Published by the American Gas Light Journal, No. 42 Pine Street.

1879.

Entered according to Act of Congress, in the year 1879, by Wm. W. Goodwin, in the office of the Librarian at Washington. All rights reserved.

1

Cook Gas 1879 Wm rang that

Will
I ha
men
pres
tabu
over

to i stan 10 f degree of co

burn burn put be h

of w

three I and In

twe No.

ECONOMY OF GAS AS A FUEL

FOR

COOKING PURPOSES.

The following facts and figures were brought out in the discussion upon cooking by means of gas stoves at the recent meeting of the American Gas Light Association, held in Philadelphia, Oct. 15th, 16th and 17th, 1879, and are the results obtained by actual comparative tests made by Wm. W. Goodwin, Esq., of Philadelphia, between the ordinary kitchen range and a No. 7 Sun Dial Gas Stove. We believe it is the first time that reliable data of this kind have been published in this country, and that all gas consumers will find that a study of the figures here set forth will well repay their attention.

Mr. Goodwin, -Mr. President and Gentlemen of the Association: I have not prepared a regular paper to be read, but I have a statement of facts, the result of some experiments in cooking, which I will present to the Association without comment. I have also prepared a tabulated record of tests made by boiling a given quantity of water over a flame composed of different portions of gas and air under varying conditions, in order to determine which was the best quantity of air to introduce with the gas to secure the most favorable results. My standard was 8 pounds of water. The gas was consumed at the rate of 10 feet per hour; the time required to raise 8 pounds of water from 73 degrees to the boiling point was 28½ minutes, consuming 4466 feet of coal gas. I would say here that I designed an apparatus for furnishing air in a measured quantity, and mixing it with the gas before burning. That apparatus is so arranged that the gas and the air can be put into the burner in their normal condition, or the gas and the air can be heated both together or separately. In the first test, the gas was cold and the temperature of the water was 771 degrees F.

After determining the quantity of coal gas required to boil 8 pounds of water, I mixed various quantities of air with the gas, and obtained the following results, each test named being an average obtained from

three trials, viz.:

In the second test, 8 pounds of water were used and one volume of air and one volume of gas. The quantity of gas consumed was 3.6 feet. In that case the boiling point was reached in $22\frac{83}{100}$ minutes, being twenty per cent. less time required and 19 per cent. less gas than in test No. 1.

The *third* test was $1\frac{1}{2}$ volumes of air, 1 volume of gas and the same quantity of water. Time 22.08 minutes; gas consumed 3.46 feet, or $22\frac{1}{2}$ per cent. less time, and 22 per cent. less gas than in the first test.

The fourth test was two volumes of air and one of gas; time 21.3 minutes, gas consumed $3\frac{3.2}{10.0}$ feet, or 25 per cent. less time, and $25\frac{1}{2}$

per cent. less gas required than in test No. 1.

The fifth test was $2\frac{1}{6}$ volumes of air and 1 of gas. I will state that I found the best results were obtained with this mixture. It has been found, in Europe, that $2\frac{1}{6}$ volumes produce the most favorable results; the candle power of the gas has something to do with it, I presume. This is certainly a very close comparison. In this test, the quantity of gas consumed was 3.3 ft., the time occupied was 21.4 minutes, or 26 per cent. less time, and 26.1 per cent. less gas required than test No. 1.

In the *sixth* test, the gas was *heated*, and the time went up to 27 minutes; gas consumed, 3.92 feet, reducing the time to $5\frac{2}{10}$ and the

gas to 11 per cent.

The seventh test was heated gas and heated air; the time required was 26\frac{3}{4} minutes; quantity of gas consumed, 3.93 feet, or 6 per cent. less time and 11 per cent. less gas.

The eighth test was heated air and cold gas; time 26½ minutes; consumption of gas, 3.83 ft., or 7.08 per cent. less time, and 12 per cent.

less gas.

In tests Nos. 6, 7, and 8, the air and gas were heated separately in coils of copper pipe over separate flames, arranged so that the air or the gas could pass through the coils or not, as was desired. Each of these coils had a heating surface of 472 square inches, and in the tests the tubes were heated to redness. The conclusion is that the best condition for burning gas, according to these tests—is $2\frac{1}{6}$ volumes of air and 1 volume of gas, and both of them in their normal condition or cold.

COOKING TEST

MADE BETWEEN A No. 8 PEERLESS RANGE AND A No. 7 SUN DIAL GAS STOVE.

I have also copies of tests that were very carefully made a few days ago—made as carefully as I knew how to make them, of the difference in cooking between a regular range and a No. 7 gas stove. The articles cooked were twelve in number, and were cooked so that they were all ready to place upon the table at once. The range used was a No. 8 Peerless Range." The articles were weighed before cooking, and also after cooking, and the percentage of loss in weight, and the time re-

qui weig of 3 weig tool rang requ 4 m The stov oun I ho min som 33 I the and A 3 and hou: cool weig time stove cent befo of th I O of 3: laml 15 P swee 12 (were 2 OU

3 pc

min

on th

note

flow

e

or

I

n

;

e.

of

26

ı.

27

ne

as

SS

n-

ıt.

in

he

se

he

on

I

ΑL

ys

ce

les

all

8

SO

re-

quired, were carefully ascertained. For instance, a 3 pound blue fish weighed 2 pounds and 1 ounce after cooking in the range, being a loss of 32 per cent.; time, 31 minutes. In the case of the gas stove, it weighed, after cooking, 2 pounds 6 ounces. To be more explicit. I took 2 blue fish, each weighing 3 pounds, and cooked one in the range and one in the gas stove, with the results I state. The time required for the cooking of the fish in the gas stove was 35 minutes, 4 minutes longer than the time required for cooking it in the range. The loss was 20 per cent., or a saving of 12 per cent. in favor of the gas stove. A rib of beef weighing 9 pounds 7 ounces, weighed 6 pounds 8 ounces when cooked in the range; a loss of 32 per cent.; the time was I hour 37 minutes. In the gas stove the time was I hour and 25 minutes; loss, 17 per cent. To show how close these tests are with some made in England, I will state that the average was found to be 33 per cent. loss in cooking in the ordinary way, and 15 per cent. on the gas stove. My tests show a loss of 32 per cent. on the range and 17 per cent. on the gas stove, another very close comparison. A 3 pound 1 ounce chicken, cooked in the range, weighed 2 pounds and 2 ounces when cooked; loss 30 per cent.: the time was 1 hour and 6 minutes. In the gas stove, time 1 hour; weight when cooked, 2 lbs. 10 oz.; loss 14 per cent. A 1 pound 2 ounce beefsteak weighed, when cooked in the range, 131 ounces; loss 25 per cent.; time 11 minutes. An equal weight of beefsteak cooked in the gas stove weighed when cooked 15 ounces; time, 8 minutes; loss, 163 per cent. Each of these articles, as I have said, was weighed carefully before cooking, and was weighed immediately after being brought out of the stove and out of the range. Lamb chops weighing I pound and 1 ounce, weighed 11 ounces after being cooked in the range; a loss of 35 per cent.; time 12 minutes. In gas stove, an equal weight of lamb chops, after cooking, weighed 131 ounces; time, 10 minutes; loss 15 per cent. There was also in each case 3 pounds and 5 ounces of sweet potatoes, 3 pounds and 8 ounces of white potatoes, 3 pounds and 12 ounces of cauliflower, and 4 pounds of tomatoes. These articles were all cooked in a steamer. Bread baked in the range, 5 pounds and 2 ounces, in 46 minutes; in the gas stove 37 minutes. Sago pudding, 3 pounds 5 ounces, 27 minutes in the range; in the gas stove, 28 minutes. Lemon pie, 2 pounds 14 ounces, 30 minutes in the range; on the gas stove, 22 minutes. In these articles no change of weight was noted. There were also prepared, sauces for the fish, the beef and cauliflower. The total time from the lighting of the fire in the range until

everything was ready to serve was 2 hours and 40 minutes. Of this time, 30 minutes were required to heat the oven, leaving 2 hours and 10 minutes as the actual cooking time. The weight of the coal, including the lighting of the fire, was 44 pounds. At the end of that time the fire was ready or more coal. The 44 pounds of coal, at \$5.50 per ton, cost $10\frac{95}{100}$ cts., the kindling wood one cent, making a total of $11\frac{95}{100}$ cts.

GAS STOVE.

Gas Stove. - The total time from lighting the gas until everything was ready to serve on the table was one hour and fifty minutes; the consumption of gas, by a test meter, was 38 feet. At the price of \$2.15 the gas cost 8.17 cents, against 11.95 cts. in the case of the range. The gas was lighted in the roasting chamber at 11 o'clock; 4 minutes after lighting, the beef and chicken were put in the roasting chamber; at 7 minutes past 11, the bread was put in the oven on the lower shelf; at 10 minutes past 11, the pie was put in on the upper shelf; at 16 minutes past 11, the water was put in the steamer cold, for cooking the vegetables; at 25 minutes past 11, the vegetables were put in, the cauliflower being in the bottom of the steamer, and the potatoes on the shelves; this steamer was over one of the burners of the hot plate, the other being used to stew the tomatoes and make the sauces. After the pie was baked, the pudding was put in on the lower shelf, the bread was removed to the upper shelf to brown on top; after the bread was baked the fish was put in the oven. After the meat and chicken were roasted the steak and chops were broiled. You will observe that so far as the actual cost or expenditure for fuel is concerned—and that it seems to me is one of the points that we are considering—the comparison is as 8.17 cents is to 11.95 cents. But there is another very important question connected with these tests, and that is the comparison in the percentage of loss in the food that was cooked in the range as against that cooked The cost of the fish was 35 cents. It showed on the on the gas stove. range a loss of 101 cents; on the gas stove it showed a loss of 61 cents; consequently, there was a saving in the weight of the fish as between $6\frac{1}{2}$ cents and $10\frac{1}{4}$ cents—a saving of $3\frac{3}{4}$ cents on the weight The beef cost \$1.69. After it was cooked on the range, it was worth \$1.17, showing a loss of $42\frac{7}{8}$ cents. On the gas stove the loss was 28\frac{1}{8} cents, or a saving in the favor of the gas stove over the range of $14\frac{3}{4}$ cents. The loss in the weight of the chicken was $17\frac{1}{4}$ cents; in the gas stove it was $8\frac{3}{4}$; showing a saving over the range of $8\frac{3}{4}$ cts. The steak lost $6\frac{3}{15}$ cents in the range, and $4\frac{1}{9}$ cents in the gas stove—a saving of 216 cents. The loss on the chops was 72

cen tota The

con

Blu Rib

Bee

Lan

Chi

Swe

Whi Cau

Ton Brea

Sago Len

S

2 ho the of of co

10.9

is

nd

d-

ne

n,

s.

as n-15 ne er 7 at nne line ne ne as ıę. ne Cis 7 n ge $^{\mathrm{ed}}$ 1e $\frac{1}{2}$ as ht e, ve

ne

1 2

of

18

cents in the range, and $3\frac{1}{8}$ on the gas stove—a saving of $4\frac{3}{3}$ cents. The total saving of the gas stove over the range, in food lost was 3314 cents. These are the facts. (Applause.)

The following are the foregoing facts, in tabular form, arranged for comparison:

*RECORD OF PEERLESS RANGE No. 8.

	,	We	ight.	Loss		
Article.	How Cooked.	Before Cooking.	After Cooking.	per cent.	Time.	
Blue Fish	Baked.	3 lbs.	2 lbs. 1 oz.	32	31 m.	
Rib of Beef ,	Roasted.	9 lbs. 7 oz.	6 lbs. 8 oz.	32	ı h. 37 m.	
Chicken	Roasted.	3 lbs.	2 lbs. 2 oz.	30	1 h. 6 m.	
Beef Steak	Broiled.	ı lb. 2 oz.	13½ oz.	25	II m.	
Lamb Chops	Broiled.	ı lb. ı oz.	II oz.	35	12 m.	
Sweet Potatoes	Steamed.	3 lbs. 5 oz.				
White Potatoes	Steamed.	3 lbs. 8 oz.				
Cauliflower	Boiled.	3lbs.12oz.				
Tomatoes	Stewed.	4 lbs.				
Bread	Baked.		5 lbs. 2 oz.		46 m.	
Sago Pudding	Baked.		3 lbs. 5 oz.		27 m.	
Lemon Pic	Baked.		2lbs.12oz.		30 m.	
Sauces for fish, beef	and caulif	lower.				

Total time from lighting of fire until everything was ready to serve 2 hours and 40 minutes. Of this time 30 minutes was required to heat the oven, leaving 2 hours and 10 minutes actual cooking time. Weight of coal including lighting of fire 44 lbs. At the end of the time the fire was ready for more coal. Cost of coal, 44 lbs., @ \$5.50 per ton, 10.93 cents. Kindling I cent. Total, II 100 cents.

RECORD OF No. 7 GAS STOVE.

T

Fish

Beef

Chic

Steal

Chop

	17	We	ight	·		
ARTICLE.	How Cooked.	Before Cooking.			Time.	
Blue Fish	Baked.	3 lbs.	2 lbs. 6 oz.	20	35 m.	
Rib of Beef	Roasted.	9 lbs. 4 oz.	7 lbs. 11 oz.	17	1 h 25 m.	
Chicken	Roasted.	3 lbs. 1 oz.	2 lbs. 10 oz.	14	1 h.	
Beef Steak	Broiled.	1 lb. 2 oz.	15 oz.	163	8 m.	
Lamb Chops	Broiled.	ı lb.	13½ oz.	15	10 m.	
Sweet Potatoes	Steamed.	3 lbs. 5 oz.				
White Potatoes	Steamed.	3 lbs. 8 oz.				
Tomatoes	Stewed.	4 lbs.				
Cauliflower	Boiled.	3 lbs. 1 2 oz.				
Bread	Baked.		5 lbs. 7 oz.		37 m.	
Sago Pudding	Baked.		3 lbs. 3 oz.		28 m.	
Lemon Pie	Baked.		2 lbs. 14 oz.		22 m.	

Sauces for fish, beef and cauliflower.

Total time from lighting of gas until everything was ready to serve, 1 hour 50 minutes. Consumption of gas by test meter, 38 feet. At \$2.15 per thousand feet, cost, 8_{100}^{13} cents.

TABLE OF COMPARISON OF PERCENTAGES IN LOSS AFTER COOKING.

GAS STOVE.

RANGE.

Fish,

$$\begin{cases}
\text{Cost,} & 35 \text{ c.} \\
\text{Product,} & 28\frac{1}{2} \text{ c.} \\
\text{Loss,} & 6\frac{1}{2} \text{ c.}
\end{cases}$$

Cost, 35 c. Product, 24\frac{3}{4} C. 10½ c. Loss,

Saving of gas stove over range, $3\frac{3}{4}$ cents.

Beef,

$$\begin{cases}
 \text{Cost,} & 166 \frac{1}{2}\text{c.} \\
 \text{Product,} & 138 \frac{8}{3}\text{c.} \\
 \text{Loss,} & 28\frac{1}{3}\text{c.}
\end{cases}$$

Cost, 1697 c. Product, Loss,

Saving of gas stove over range, 143 cents.

Chicken,

$$\begin{cases}
\text{Cost,} & 61\frac{1}{4} \text{ c.} \\
\text{Product,} & 52\frac{1}{2} \text{ c.} \\
\text{Loss,} & 8\frac{3}{4} \text{ c.}
\end{cases}$$

Cost, Product, Loss,

60 c. 42½ C. 171 C.

Saving of gas stove over range, 83 cents.

Steak,

$$\begin{cases}
\text{Cost,} & 24\frac{3}{4} \text{ c.} \\
\text{Product,} & 20\frac{5}{8} \text{ c.} \\
\text{Loss,} & 4\frac{1}{8} \text{ c.}
\end{cases}$$

Cost, Product, Loss,

244 C. 1810 c.

Saving of gas stove over range, 2116 cents.

Chops,

Cost, 21 1 C. Product, 13# c. Loss, 74 C.

Saving of gas stove over range, 43 cents.

Total saying, 331 c.

Mr. Harbison,—I have listened with the greatest interest to the statement which Mr. Goodwin has just made. I think it has really been of more value than any subject that has come up during this meeting. We have got here some practical information, and it seems to me that every engineer and every man connected with gas works who desires to increase his consumption should give the most careful attention to the subject that has been presented in so interesting a manner by Mr. Good-I think, Mr. President, it would be well if we could get this statement from Mr. Goodwin in such a form as that it could be printed and distributed; and I think if we can do that, it would be better to pass a resolution directing that a certain number of copies be printed and distributed among the members of the Association, then each of us can personally take such action as we think best. I think it would be well for the Association to print 500 copies, and for each member to have two copies of this valuable information; then each of us can make such tests and ascertain such results as he feels disposed. I therefore move, Mr. President, that the Secretary be requested to obtain this statement of facts from Mr. Goodwin, and that it be published at an early day, and two copies be distributed to each member.

Carried.

Mr. Goodwin,—I have simply given you the figures. I do not propose to comment upon them at all.

T sinc

and gas for t

In A

viz. In : In :

I

In t

O

**

The firm of W. W. Goodwin & Co. have received the following letter since the meeting of the Association:

e-

of g.

at to

he

d-

iis ed

to
ed
us
be
to
ke
re
nis

an

Q-

(Copy.)

London Hospital, London, Eng., Cotober 8th, 1879.

Dear Sir,—I find that my last complete and reliable experiments and calculations as to cost and saving with reference to our system of gas and steam cooking (of which you have full particulars), were made for the year 1876. I will put them down for you as briefly as I can.

In that year our daily average of occupied beds or daily	
number of in-patients was	630
And our daily average of officers, servants, nurses, &c.,	
cooked for in our kitchen was, approximately	160
Together	700

In the same year the waste of meat in cooking was reduced as under, viz.:

In soasting beef from	n (on th	e old systen	$n) \dots 33\frac{1}{3}$	to	24.33 pe	r cent.
In roasting mutton	from	(do)	$\dots 33\frac{1}{3}$	to	16.95	do
In boiling mutton	do	(do)	25			

The actual quantities of must dealt with

ne ac	tuai quan	unes	of meat deaft with were,		
Raw	beef pur	chase	d	25,357	lbs.
do	mutton	do	for roasting	40,206	do
do	do	do	for boiling	23,360	do

Of these were ordered for anticipated waste,		
Beef, 6,339 lbs. under old system would have been	9,509	lbs.
Roasting mutton, 6,701 lbs. under old system would	2.0	
have been	16,752	lbs.
Boiling mutton, 3,337 lbs. under old system would		
have been	6,675	lbs.
FT1 1:00		

The difference-	-viz.:		
On roasting	beef	3,170	lbs.
On do	mutton	10,051	do
On boiling	do	3,337	do

Or in total, 16,558 lbs.


valued at the contract price of $8\frac{1}{8}$ d. per lb. (say $16\frac{1}{4}$ cents), shows a money savings in the value of this reduced waste, amounting to £541 13s. 4d (about \$2,700), or more exactly to £505 18s. 4d. (say \$2,525), it having been found necessary in order to allow full quantities for the ward diets, to purchase for loss in gravy to the extent of 4 lbs. of meat per diem, which reduced the previous saving by £55 15d (about \$2.75.)

We cannot estimate the cost of steam used in heating the boiling apparatus for 2 hours on 2 days a week, as the boilers are always generating steam at a higher pressure than we should over require for kitchen purposes, and the cost of such steam is doubtless very small for engines; but as to gas from careful experiments (including the 2 days weekly when a part of the cooking is done by steam), we found that in 1876 we used approximately 1,821 cubic feet per day, or 12,750 cubic feet per week, which at 3s. 9d. (say 93 cents) per 1,000 cubic feet, the price in 1876, gave a daily cost of gas for cooking amounting to barely 7s. (\$1.75) per day.

I am, dear sir,
Faithfully yours,
WM. J. NIXON,
House Governor.

shows a £541 \$2,525), s for the of meat \$2.75.) boiling by genuire for y small g the 2 e found or 12,-0 cubic punting

nor.





COMPLETE GAS COOKING STOVE, No. 9. With Capper Boller.

