Monetary Times

Trade Review and Insurance Chronicle of Canada

VOLUME 55 No. 4

TORONTO, JULY 23, 1915

ESTABLISHED 1867

Cost of Living

The cost of living continues to increase. The index number in 1914 was 136.1 as compared with 135.5 and 134.4 in the two previous years. What the government report tells. Page 22

Panama Canal Operation

Coast trade was heaviest traffic during first six months' operation. The new waterway handled in one month almost as much as Panama Railroad did during a year. Page 5

Insurance Statements

A plea for drastic measures to deal with insurance companies which send out one kind of annual report to the policyholders, shareholders and press and another kind to the insurance department at Ottawa. Page 9

Trade Opportunities

Canadian trade commissioner Dyer says that Canadian manufacturers have been apathetic in taking advantage of trade opportunities created by the war; this is a direct reversal of the stereotyped criticism. Page 10

Loans and Trusts

The latest report of loan and trust companies doing business in Ontario shows that they have assets of \$545,000,000. Some information of deposits, mortgages and liabilities. Page 24

Trade of Canada

During the past fiscal year, the imports of Canada decreased \$46,000,000 and exports increased \$12,000,000 as compared with last year. Latest official statistics. Page 16

Canada Sells Notes

The Dominion government has placed \$40,000,000 one and two-year 5 per cent. notes in the United States at 99½. Reasons for the issue. The Monetary Times' record of Canadian borrowings this year to date. Page 12

Insurance Agency Accounts

The ruling of the department of insurance at Ottawa, that the entire income of a company doing business in Canada shall pass through the chief agency is met by objections on the part of general agents. Page 30

WEEKLY STATISTICAL RECORD —Pages 36, 38, 40, 42, 44.
DIVIDENDS AND NOTICES — Page 34.
DEBENTURES FOR SALE—Page 34.
EDITORIALS—Pages 9, 10, 12.

Annual Subscription (52 Issues) \$3.00 - Single copy 10 cts.

GENERAL

ACCIDENT FIRE AND LIFE

ASSURANCE CORPORATION

OF PERTH, SCOTLAND

TOTAL SECURITY TO POLICYHOLDERS OVER \$8,600,000

PELEG HOWLAND,

D. R. WILKIE,

Chairman, Canadian Advisory Board Vice-Chairman, Canadian Advisory Board

THOS. H. HALL, Manager for Canada Toronto Agents, McLEAN, SZELISKI & STONE, Limited

....

GENERAL ACCIDENT

ASSURANCE CO. OF CANADA

THE

CANADIAN CASUALTY AND BOILER INSURANCE CO.

Continental Life Building

TORONTO, ONTARIO

The above Companies are under the same management and control. Insurance Policies of the most liberal form, at conservative rates, are issued on the following lines:

Steam Boiler Personal Accident Automobile Liability Public Liability

Sickness

Employers' Liability

Theatre Liability

Elevator Liability Teams Liability

Automobile Property Damage

Monthly Payment Accident and Sickness

JNO. J. DURANCE, Manager

ALFRED WRIGHT
President

ALEX. MACLEAN
Manager & Secretary



Personal Accident

Sickness

Employers' Liability

Workmen's Compensation

Fidelity Guarantee Ele

Elevator Insurance

Teams' Liability

Plate Glass

Automobile Insurance

Head Office

Company's Building, 61-65 Adelaide Street East
TORONTO

London & Canadian Loan & Agency Co., Ltd.

ESTABLISHED 1873

51 YONGE ST., TORONTO

Paid-up Capital, \$1,250,000 Reserve, \$625,000 Assets, \$5,222,441

Debentures issued, one hundred dollars and upwards, one to five years.
Best current rates. Interest payable half-year-ly. These Debentures are an Authorized Trustee Investment. Mortgage Loans made in Ontario, Manitoba and Saskatchewan.

W. WEDD, JNR., Secretary.

V. B. WADSWORTH, Manager

THE COMMERCIAL LOAN AND TRUST CO. Head Office - WINNIPEG

THOS. D. ROBINSON, President. C. W. N. KENNEDY, Vice-President.

WESTERN MORTGAGE INVESTMENTS UNDERTAKEN
FOR CLIENTS. Correspondence Solicited.

W. H. SPROULE, Manager.

PROVINCE OF ONTARIO

TOWNSHIP AND COUNTY BONDS

yielding attractive returns

MACNEILL & YOUNG

BOND DEALERS.

Traders Bank Building

TORONTO

\$aaaaaaaaaaaaaaaaaaa

REGINA



McCALLUM HILL BUILDING, REGINA

Debentures, Real Estate, Loans, Fidelity Bonds, Insurance

McCallum Hill & Co.

REGINA, SASKATCHEWAN

References: R. G. Dun & Co. and Imperial Bank of Canada

A. H. Douglas J. G. Gibson

Members of Bars, Saskatchewan, Ontario, Manitoba and Alberta

ACHESON, DURIE & WAKELING

Barristers and Solicitors

ERT ACHESON C. L. DURIE, B.A. B. M. WAKELING
Central Chambers, SASKATOON, Canada HERBERT ACHESON

Solicitors for Bank of Hamilton, Great West Permanent Loan Co., etc.

BAIN, BICKNELL, MACDONELL & GORDON

Barristers, Solicitors, &c.

Lumsden Building, Toronto

James W. Bain, K.C.,
A. McLean Macdonell, K.C.,
B. H. L. Symmes

General Solicitors for Imperial Bank of Canada.

TORONTO PAPER MFG. CO., LTD.

W. H. D. LADNER D. S. WALLBRIDGE

Bowser, Reid & Wallbridge

Bowser, Douglas, Ladner & Gibson

BARRISTERS, SOLICITORS, ETC. Solicitors for Bank of British North America

Yorkshire Building, 525 Seymour St., Vancouver, B.C.

MILLS AT CORNWALL, ONT.
We manufacture PAPER, High and medium grades

ENGINE SIZED TUB SIZED WHITE AND COLORED WRITINGS, BONDS, LEDGERS

M. F. & S. C. BOOK, LITHO, ENVELOPE AND COVERS Made in Canada For Sale by all Wholesalers

Blake, Lash, Anglin & Cassels, Barristers, Solicitors 8.0

Z. A. LASH, K.C. W. H. BLAKE, K.C. A. W. ANGLIN, K.C. WALTER GOW. MILLER LASH. GLYN OSLER. R. C. H. CASSELS. M. C. CAMERON. GEORGE H. CASSELS. J. F. LASH.

S. G. CROWELL. General Solicitors for

THE CANADIAN BANK OF COMMERCE. THE NATIONAL TRUST COMPANY, ETC., ETC.

L. COFFEE & CO. GRAIN MERCHANTS

THOMAS FLYNN

W. J. Bowser, K.C. R. L. Reid, K.C.

Established 1845

Board of Trade Building, Toronto, Ontario

USE "MILNES' COAL"

HIGHEST GRADE OF ANTHRACITE

The Price is just the same as other grades. Why not buy the Best?

Head Office: 88 KING STREET EAST Private Exchange: MAIN 5597

Lougheed, Bennett, McLaws & Co. CALGARY, ALTA.

BARRISTERS, SOLICITORS AND NOTARIES

Solicitors for:

The Bank of Montreal, The Canadian Bank of Commerce, The Merchants Bank of Canada, The Royal Bank of Canada, The Canada Life Insurance Company, The Great West Life Insurance Co., The Hudson's Bay Co., The Massey-Harris Co., Limited.

Balfour, Martin, Casey & Co. BARRISTERS, SOLICITORS, NOTARIES, ETC.

Offices, 105 to 110 Darke Block ... REGINA, Canada

Solicitors for Bank of Montreal

Cable Address, "Balfour." Code, Western Union

CALDWELL, MILLS & COMPANY
Barristers, Solicitors, etc. J. EDWARD CALDWELL

MOOSE JAW. SASK.

Solicitors for The Home Bank, The Moose Jaw Securities, Limited,
The Amortization Mortgage Company, Canadian Northern Railway,
Metropolitan Life Insurance Company, Dominion Life Assurance Company, Canada National Fire Insurance Company, R. G. Dun & Co.,
Beaver Lumber Company, Limited, Gordon, Ironside & Fares, Ltd., etc.

LOOSE LEAF LEDGER-BINDERS

SHEETS and SPECIALTIES

ACCOUNT BOOKS OFFICE SUPPLIES

All Kinds. Size and Quality Real Value.

BROWN BROS., LTD.

NEW ADDRESS-

Cor. Simcoe and Pearl

Toronto

TRUSTEE INVESTMENTS

HIGH-GRADE ONTARIO GOVERNMENT AND MUNICIPAL BONDS

PROVINCE OF ONTARIO Price Rate to Yield 4.75% CITY OF TORONTO 4.93% CITY OF ST. THOMAS -5.10% TOWN OF WATERLOO -65 5.20% TOWN OF NEWMARKET 66 65 66 5.25% TOWN OF NORTH BAY 66 5.50%

Full particulars on request.

Investment Bankers

A. E. AMES & CO. Established



Head Office

GRESHAM BUILDING 302 St. JAMES STREET

MONTREAL

PERSONAL ACCIDENT SICKNESS LIABILITY (ALL KINDS) AUTOMOBILE

TRANSACTS:
FIDELITY GUARANTEB
BURGLARY

(ALL KINDS)
LE Applications for direct Agencies invited
F. J. J. STARK. General Manager

NORWICH UNION

Fire Insurance Society, Limited

Insurance against

FIRE, ACCIDENT AND SICKNESS, EMPLOYERS' LIABILITY,

AUTOMOBILE, PLATE GLASS Agents wanted for the Accident Branch.

Head office for Canada Norwich Union Building 12-14 Wellington Street East, Toronto.

JOHN B. LAIDLAW. MANAGER.

Certified Valuations

The Canadian Appraisal Company's certificate of plant values is recognized as authoritative in the highest financial

Its appraisal is an expert detailed analysis which establishes quantities and values beyond question, and is based upon present cost of reproduction new with actual accrued depreciations.

The Canadian Appraisal Co., Limited

Head Office Montreal Royal Bank Bldg. Toronto

British Colonial

FIRE INSURANCE COMPANY

Royal Building, 2 Place d'Armes, Montreal.

STRONG AS THE -STRONGEST-

Agents wanted in unrepresented districts in Canada

Published Every Friday by

The Monetary Times Printing Company of Canada, Limited

Publishers also of
"The Canadian Engineer"

Monetary Times

Trade Review and Insurance Chronicle
of Canada

Established 1867 — Old as (

Old as Confederation

JAS. J. SALMOND Managing Director

FRED. W. FIELD
The Editor

A. E. JENNINGS Advertising Manager

Six Months' Panama Canal Operation

HEAVIEST Traffic Has Been Coast Trade—From West Coast of United States and Canada to Europe over Half the Traffic was in Grain—The new Waterway has Handled in one Month Almost as Much as the Panama Railroad Did During a year.

DURING the first six months of operation of the Panama Canal, from August 15, 1914, to February 15, 1915, it was seen that at least 95 out of every 100 ships using the canal were traveling over four great trade routes. These were the routes of coastwise trade between the Atlantic and Pacific coasts of the United States; the route between the Pacific coast of North America and Europe; a route between the west coast of South America and the Atlantic coast of the United States and Europe (vessels frequently proceeding along one of these coasts and across to the other); and a route between the Atlantic coast of the United States and the Far East, including Australia and New Zealand.

During the first six months 496 ocean-going vessels passed through the canal. The way they were going and the cargo carried by them are summarized as follows in a handbook which the Panama Canal administration has forwarded to *The Monetary Times*:—

	Number	
Route.	of	Cargo
	vessels.	tonnage.
United States coastwise, eastbound	. 97	499,439
United States coastwise, westbound	. 109	493,272
United States Pacific coast to Europe	. 66	444,855
Europe to United States Pacific coast	. 16	59,516
South America to United States and Europe	e 69	378,386
United States and Europe to South America	a 31 .	128,922
United States Atlantic coast to Far East	. 48	287,782
Far East to United States Atlantic coast		14,500
Miscellaneous routings		60,572
Vessels without cargo	45	
Total	. 496	2,367,244

The heaviest traffic, from the Pacific coast to the Atlantic coast of the United States, has consisted principally of canned fruit and fish, lumber, wine, pineapples, sugar, ores, and other items of the general produce of the west coast and adjacent inland areas. The return leg of this trade, from the Atlantic to the Pacific coast of the United States, has consisted principally of coal, structural iron, machinery, and, above all, a great variety of merchandise. Some idea of it may be gained from the following note, which appeared in the Canal Record of March 24, 1915:—

"As an example of the great variety of goods carried in the westbound United States coastwise trade, it is interesting to note some of the items in the cargo of 4,500

tons carried by the 'Peter H. Crowell' through the canal March 10 on the way from New York to Los Angeles and San Francisco. Among the items listed by the master on the partial cargo declaration form supplied by The Panama Canal were: Battery cells, caustic soda, olives, chemicals, earthenware, glassware, lard, liquors, structural steel, machinery, refined petroleum, vegetable oils, paint, paper and paperware, pianos, rubber goods, salt, soap, stamped ware, textiles, tobacco, wooden ware, marble, starch, and thread; and the declaration was finished with 'Balance, 1,189 tons, small lots of various articles.'"

From the west coast of the United States and Canada to Europe, over half the traffic was in grain, and the balance was in the same sort of general produce which constitutes the bulk of the eastbound American coastwise trade. Forty-four vessels carried western grain to Europe during the first six months of canal operation. They transported 155,146 tons of wheat and 134,145 tons of barley. Expressed in bushels the quantities were 5,752,402 bushels of wheat and 6,170,670 bushels of barley, an aggregate of over 11,923,000 bushels of grain.

The trade from Europe direct to the west coast has been about one-seventh that from the west coast to Europe. The cargo has been mostly coal and those sorts of general merchandise which make up the bulk of the trade from the Atlantic coast of the United States to the Pacific coast. Numbers of vessels have gone through the canal empty or "in ballast" from the Atlantic to load with cargo on the Pacific coast and return. This was especially noticeable at one time in the traffic in grain.

The traffic from the west coast of South America to the Atlantic coast of the United States has had as its largest single item nitrates. Of this item, 204,441 tons were shipped through the canal during the first six months of operation, the greater part going to the United States. Iron ore has been another important item, amounting in the period to 41,300 tons. Other items distinguished by their size were fuel oil and benzine, amounting to 16,799 tons, and sugar, about 18,000 tons, of which 13,360 tons came through in two ships. In addition to these, there was an export of about 100,000 tons of general cargo, a great variety of native produce, in which ores, wool, hardwoods, and grain are noteworthy.

The traffic to South America through the canal during the first six months was less than one-half of the exporta-

tions from the west coast which passed through the canal. The 31 laden vessels which made the transit on their way to the west coast carried 128,922 tons of cargo. This was mainly machinery, structural material, clothing, and a

great variety of general merchandise.

Shipments from the Atlantic coast of the United States to the Far East included 87,857 tons of refined petroleum and other petroleum products, 38,239 tons of raw cotton, and 162,686 tons of a great variety of manufactured goods, of which machinery, structural steel, railroad material, and textiles have been considerable items. About half of these vessels cleared for Australia and New Zealand, the rest for Japan, China, and Vladivostok. The trade to Vladivostok has been unexpectedly heavy.

During the first six months only two vessels returned through the canal directly from the Far East. Most of the vessels which go out over this route load in the Far East for ports in Europe or return first to the Pacific coast of North America, discharging cargo there and reloading. The cargo coming through the canal from the Far East has included Chinese groceries, matting, antimony, vegetable oils, curios, rattan, bamboo, silk, tallow,

tea, wool, etc.

The routes just described were used by all but 13 of the vessels passing through the canal during its first half year. The 13 miscellaneous vessels not to be classified with the principal routes included 4 vessels of a whaling fleet, on the way from Magdalena Bay to Norway; several stray vessels in the Central American coasting trade, and several vessels carrying coal to undeclared destinations.

The half dozen leading commodities shipped through the canal during the first half year were, in order of their tonnage, grain, nitrates, coal, refined petroleum products, lumber, and cotton. These six commodities together amounted to approximately one-third of all goods shipped

through the canal.

Grain shipments amounted to 303,124 tons, of which all but 13,733 tons were shipped from the west coast of the United States and Canada. Of the other 13,733 tons, 6,200 tons were barley shipped from Valparaiso to Great Britain and 7,533 tons were wheat shipped from St. Johns, New Brunswick, to New Zealand.

The grain shipments from the west coast of North America consisted of 155,246 tons of wheat (5,744,000 bushels) and 134,145 tons of barley (6,170,000 bushels), a

total of approximately 11,914,000 bushels.

Nitrates shipped from the west coast of South America to various ports in the United States and Europe

amounted to 204,441 tons.

Coal, all moving to the Pacific, amounted to 151,745 tons. Of this quantity, 83,081 tons were shipped from the Atlantic seaboard of the United States and 68,664 tons from the United Kingdom.

Refined petroleum and other products amounted to 102,456 tons, of which 87,857 tons were shipped from the Atlantic seaboard of the United States to China, Japan, and Korea, and 14,599 tons were shipped from Talara,

Peru, to Great Britain.

Shipments of lumber amounted to 56,078 tons. All but 600 tons (shipped from Gulfport to Panama City) were from the west coast of North America. Of the 55,478 tons shipped from the west coast all were shipped from ports of the United States except 6,891 tons from Nanaimo, British Columbia.

Raw cotton shipments amounted to 38,239 tons en route from the Atlantic seaboard of the United States to the Far East. Over 70 per cent. of the cotton passing through the canal was consigned to Japan.

The total cargo handled through the canal in its first half year was 2,367,244 tons. In the month and a half after February 15 nearly 1,000,000 tons more of cargo went through the canal, and the total up to April I was 3,246,019 tons. Its proportionate distribution over the principal routes is about the same, as shown in the following tabulation:-

	sels.		Total tonnage.
United States coastwise, eastbound United States coastwise, westbound			
North Pacific coast to Europe	88	620,988	1,267,793
Europe to North Pacific coast		68,043	689,031
South and Central America to United States and Europe United States and Europe to South and	108	593,812	
Central America		190,330	784,142
Atlantic coast to Far East Far East to Atlantic coast		373,097 45,100	, -, , -, -, -, -, -, -, -, -, -, -, -,
Miscellaneous routings	16		418,19 7 86,856
Grand total			

Up to April 1, 1915, the canal had been in operation seven and a half months. Through that period the movement of cargo averaged 432,802 tons a month, which is at the rate of over 5,000,000 tons a year.

An expression of this quantity in terms of railway traffic is illuminating. During the fiscal year ending June 30, 1914, the Panama Railroad handled 643,178 tons of through freight between the seaboards of the Isthmus. During that year the railroad was supposed to be handling more freight per mile of track than any other railroad in the world. It will be noted that the through traffic of the Panama Railroad that year was within 9,000 tons of the amount carried through the canal during the month of March, 1915 (which was 635,057 tons); in other words, that the canal has handled in a month almost as much as the railroad did during a year.

The trains of the Panama Railroad engaged in hauling through freight were made up of from 18 to 20 loaded cars, carrying in the aggregate about 350 tons. To handle 5,000,000 tons of cargo across the Isthmus in a year by rail would require the operation of 39 trains a day. It would mean dispatching a train each way every hour and a quarter, and trains passing a given point about every 40 minutes through every hour of the year. The 14,285 trains necessary for handling this traffic would have, at 800 feet each, an aggregate length of over 2,142 miles, greater than the distance from New York to Colon. In a single train the cars would reach from New York to Chicago and back, or from New York to Chicago and then down to New Orleans, and leave several hundred miles of train to spare.

During the month of March, 1915, the laden vessels going through the canal had an average of 5,040 tons of cargo. Thus the vessels contained, on an average, over

14 trainloads of goods each.

A cargo of Douglas fir has been shipped from British Columbia to Hudson Bay, via the Panama Canal. The timber is to be used in the construction of piers and docks at Port Nelson. A further consignment of lumber is on the way to the Polson Iron Works, Toronto, to be made into masts for a dredge which is being built for use at Port Nelson. Hitherto the lumber used at Hudson Bay has been southern pine from the United States.

MUNICIPAL BOND MARKET

The Monetary Times' Weekly Register of Municipal Activities and Financing

Petrolia, Ont .- A hydro-electric by-law has been carried by the taxpayers.

Beverley, Alta.-On July 31st the taxpayers are to vote upon by-laws to issue bonds amounting to \$14,400, sewers and grading.

Toronto Township, Ont.—Twelve thousand 5 per cent. 30 instalment school bonds are being offered for sale. C. H. Gill, clerk, Dixie.

Palmerston, Ont.—The ratepayers will vote on August 4th on a by-law to enable the municipality to contract for a supply of hydro power.

Exeter, Ont .- The ratepayers of Exeter have endorsed a by-law which calls for the installation of a hydro-electric system at a cost of \$20,000.

Dorchester North Township, Ont .- Tenders are desired for \$43,000 5 per cent. 30-year hydro debentures. Bids accepted up to July 26th. W. B. Lane, clerk.

North Vancouver, B.C .- By-laws authorizing an issue of \$14,820 6 per cent. 10-year bonds have been certificated by Mr. R. A. Baird, provincial inspector of municipalities.

Cobourg, Ont.—For an issue of \$11,000 51/2 per cent. 15year bonds tenders close on August 2nd. A Poe, town treasurer. (Official advertisement appears on another page.)

Chatham, Ont .- A by-law authorizing the city council to issue debentures for a term of years to cover the cost of a motor fire truck may be submitted to the ratepayers of Chatham shortly.

Lachine, Que.—The city has sold its issue of \$245,000 5 per cent. 40-year local improvement bonds to the Dominion Securities Corporation, Toronto, and Messrs. Wood, Gundy and Company, Toronto.

Swan River R.M., Man .- An issue of \$22,000 6 per cent. 20-instalment bonds is being offered for sale. Tenders for same close on August 7th. J. Armstrong, treasurer. (Official advertisement appears on another page.)

North Vancouver, B.C.—The term of an issue of North, Vancouver city ferry bonds authorized in 1914 as fifty years has been changed to twenty years, and an option on the issue has been given by the municipality.

Collingwood, Ont .- A by-law has been passed authorizing the issuing of debentures for \$15,000 for the improvement of the waterworks, also one to authorize the investment of \$15,000 in the said debentures, now in a waterworks sinking fund, and to provide for the repayment of the same. The by-law, to be known as the Bryan by-law, providing for a loan of \$20,000 under certain conditions, to assist in the re-establishing of the industry, is to be voted upon August 11th.

Winnipeg, Man.—The offer of the sinking fund trustees to buy \$11,171.07 city of Winnipeg three-year local improvement debentures was accepted and a by-law regarding the transaction has been passed by council.

The city solicitor has been instructed to appeal against the amount of equalized assessment of the city for the year 1915, as made by the municipal commissioner, and to apply for a reduction of the amount of \$275,000,000 to an amount not to exceed \$250,000,000.

Montreal, Que.-Mr. C. Arnoldi, city treasurer, in his annual report made the following recommendation to the board of control: "The increase in the interest to be met I estimate to be about \$700,000, and I believe an additional \$2,000,000 will be necessary to meet this expected diminution of revenue. How to provide for this is a question which I recommend to the early and earnest attention of the city council and of the board of control. In my opinion nothing but increasing the real estate tax can meet the expected deficit. No economy in the controllable portion of the annual expenditure can cope with the difficulty to an appreciable extent without impairing considerably the civil service."

The balance sheet contained in Mr. Arnoldi's report shows that revenue totalled \$10,861,577.98 during 1914, \$30,-399.566.67 was drawn from loans and miscellaneous while cash in hand at the opening of the current francish. cash in hand at the opening of the current financial year was \$161,807.41.

Toronto, Ont.—City Treasurer Patterson states in his annual report that the financial year commenced with a balance in hand and in banks amounting to \$4,805,771, and the receipts from the ordinary revenues, taxation, sale of debentures, bank advances, etc., amounted to \$40,949,477. The disbursements, including redemption of debentures and sinking fund investments, amounted to \$40,562,422, leaving at the close of the year a balance of cash in hand and in banks (including sinking fund deposits) amounting to \$5,192,827.

General debentures amounting to \$12,454,196 and local improvement debentures, including the city's share, were issued. Street railway pavement debentures amounting to \$2,490,860 were also issued during the past year, while general debentures amounting to \$49,546 and local improvement debentures amounting to \$838,992, aggregating \$888,539, were retired during 1914.

Toronto, Ont.—City Auditor Sterling's report on the Toronto harbor commission accounts for 1914 shows that the assets have been augmented to the extent of \$550,601 and amount to \$10,716,339, being as follows: Investments, \$9,-344,752; waterfront development scheme, \$689,498; plant, etc., \$223,435; offices, \$20,012; stores, \$8,751; accounts receivable, \$34,832; cash on hand, \$237,246; deferred charge, \$157,811.

The liabilities are: Capital, \$8,890,474; bonds, \$1,500,000; accounts payable, \$239,808; rents received in advance, \$717. Reserves: debenture discount, \$6,493; surplus,

\$78,845.

The investments, valued at \$9,344,752, are made up as follows: Real estate and buildings: productive, \$2,437,259; non-productive, \$6,342,495; guaranteed trust investments, \$550,000; debenture bonds, \$15,000.

Five hundred and forty thousand dollars of bonds were sold in 1914 at \$86, as compared with \$960,000 at \$89 in The auditor recommends that in future the bonds be sold by open competition.

A net profit on current expenses of \$49,788 is shown. and a deficit, when interest on debentures, sinking fund and Delorme suit are included, of \$29,848.

The surplus account of the harbor board shows a decrease from \$108,693 for 1913 to \$78,845 for 1914 by reason of the deficit of \$29,848.

Fort William, Ont .- The report of the city treasurer, as submitted to the city council, shows an expenditure of \$1312, 448 on uncontrollable expenditure in the first half of 1915 leaving the sum of \$143,533.33 to cover the second half. money spent by each committee in the six months is as follows: Finance, \$20,313; board of works, \$44,058; fire, water and light, \$28,220; license, police and relief, \$17,089; police commission, \$14,299; property committee, \$4,245;

board of health, \$4,220.

The various boards of the city have drawn as follows upon their annual levies: Board of education, plus balance, 1914, \$56,000; Separate School board, \$12,600; library board, \$6,955; parks board, \$12,940; hospital board, \$11,587. In addition to the capital expenditure under the \$100,-

ooo by-law there have been capital expenditures made in 1915 as follows: Waterworks, \$4,128; telephone, \$1,907; electric light, \$2,029; local improvements (sundry completion), \$9,000.

The city's indebtedness to the bank (local improvements) on January 1st, 1915, was \$535,000, which, by proceeds from the sale of local improvement debentures, has been reduced by \$220,000.

The city engineer reports the expenditure on account of the \$100,000 loan mainly for relief purposes to have been, up to date, \$98,666, and the sum of \$1,600 will be required to complete the works, bringing the total to \$100,266.

Saskatchewan.—The following is a list of debenture applications granted by the local government board:

applications granted by the local government board:—
School District—Charlotte, \$1,600. A. A. Hall, Ernfold.
Tilney, \$1,800. S. L. Lind, Tilney. Hoyle, \$1,500. W. Burrell, Glen McPherson. Wexford, \$1,000. M. Gaboro, Canora.
Krydor, \$1 600. J. J. Loeppky, Krydor. Merryflat, \$1,200.
B. Jones, Battle Creek. Lenore Valley, \$1,500. A. G. Hoffman, Lenore Lake. Blackstrap, \$1,200. J. S. Jordon, Traux.
Birkenhead, \$1,200. A. Buchanan, Claydon. Moorefield,
\$1,600. E. J. Goets, Dundurn. Black Horse Lake, \$1,600.
J. A. Nelson, Roche Plain. North Elstow, \$1,800. W.
Miller, Elstow. Shyloh, \$450. J. G. Elliott, Imperial.
Sturgeon River, \$1,200. J. J. Harris, Sturgeon River.
Blythewood, \$1,600. W. S. Pinchin, Semans.

Rural Telephone Companies—South Prince Albert, \$17,000. F. T. Groves, Davis. Great West, \$2,000. R. F. Riddell, Wapella. Chamberlain, \$1,000. F. A. Sanders, Chamberlain. Tiree, \$7,500. P. Bradley, Neudorf. North Forget, \$8,500. J. W. Lemay, Forget. Floral, \$12,000. C. Agar, Floral. Rockland, \$850, \$3,600. G. Mackay, Semans. Viscount, \$24,000. W. W. Shaw, Viscount. Pleasant View, \$7,000. W. J. McLachlan, Briercrest. Good Hope, \$7,500. A. N. Cooke, Waldron. Maple Valley, \$700. W. T. Hamel, Davidson. Quill Plains, \$12,000. A. E. Gregory, Watson. Tapperary, \$2,500. E. G. Fisher, Lanigan. Liberty, \$5,000. F. J. Friese, Liberty. Guernsey, \$6,500. J. E. Berby, Guernsey. Bulyea, \$4,500. D. S. McElroy, Bulyea. Star, \$1,000. R. W. Hutton, Antler. Marquis, \$600. F. E. Hurd, Marquis. Wilberforce Lampman, \$3,200. J. T. Roy, Lampman. Wild Rose, \$2,200. Geo. MacLellen, Balcarres. Echo, \$1,700. P. Mischke, Laugenburg. Meskanaw, \$9,600. C. Rural Telephone Companies—South Prince Albert, \$17,-\$1,700. P. Mitschke, Laugenburg. Meskanaw, \$9,600.

D. Lawrence, Meskanaw.
Villages—Bienfait, \$3,000. A. J. Milligan, Bienfait.
Wiicox, \$1,000. L. D. Sparling, Wilcox. Druid, \$1,000. W.

E. Hene, Druid.

Town—Canora, \$16,850. F. M. Sutherland, Canora. Rural Municipality of Monet—\$5,000. W. W. Turple,

MUNICIPAL BONDS AWARDED

Winnipeg, Man.-\$11,171 3-years, to Civic Sinking Fund

Summerside, P.E.I .- \$5,000 (part of issue), to Bank of of Nova Scotia.

Berlin, Ont.-\$6,000 51/2 per cent. 10-years, to Canada Bond Corporation, Toronto.

Burlington, Ont.-\$50,300 51/2 per cent. 30-years, to Dominion Securities Corporation, Toronto.

Verdun, Que.—\$200,000 40-years, to Messrs. Wood, Gundy and Company and Dominion Securities Corporation, Toronto.

Lachine, Que.—\$245,000 5 per cent. 40-years, to Messrs. Wood, Gundy and Company and Dominion Securities Corporation, Toronto.

DOMINION BANK

The statement of the Dominion Bank for the half-year ended June 30th, 1915, shows profit for the six months, after deducting charges of management, etc., and making provision for bad and doubtful debts, of \$463,054.54. From this sum were deducted the Dominion government war tax of \$20,435.50, and the provincial governments taxes of \$22,225 With the balance of \$284,316 brought forward from last year there was available for distribution \$704,710.63. Dividends accounted for \$360,000 of that amount, leaving a balance of profit and loss carried forward of \$344,710.63.

The financial statement is a good one. It shows liabilities to the public of \$63,889,000. The cash assets are \$18,639,ooo, or 29 per cent., and the liquid assets, \$33,816,000, or 53 per cent., an excellent record.

COBALT ORE SHIPMENTS

The following are the shipments of ore, in pounds, from Cobalt Station for the week ended July 9th. 1915:-

Penn-Canadian Mines, 76,084; McKinley-Darragh-Savage Mines, 84,840; La Rose Mines, 87,360; Peterson Lake Silver Mines, 62,710; Mining Corporation of Canada (Townsite City Mines), 87,250; Dominion Reduction Company, 176,000; total 574,244 pounds, or 287.1 tons.

The total shipments since January 1st, 1915, are now 16,999,184 pounds, or 8,499.5 tons.

The directors of Dome Mines will meet on July 30 to determine on the amount of the dividend to be paid to shareholders.

RECENT FIRES

The Monetary Times' Weekly Register of Fire Losses and Insurance

Alexandria, Ont.-July 14-Grand Trunk station. Loss · unknown. Cause, supposed sparks.

Athens, Ont.—July 14-Mr. A. A. Ferguson's buildings. Loss \$1,200. Cause not stated.

Belleville, Ont .- July 19-International Hotel barns, Front Street. Loss and cause not stated.

Caron, Sask.—July 12—Business section. Loss \$50,000. Saskatchewan Trading Company, \$22,000; Merchants' Hotel, \$15,000; Bank of Hamilton, \$3,500; post office and telephone building, \$2,500; warehouse, out-buildings, etc., \$6,000. Cause, supposed boys with firecrackers.

Chatham, Ont.-July 17-Canadian Pacific Railway freight sheds. Loss \$3,000. Cause, supposed incendiary.

Fredericton, N.B.—July 16-Mr. A. E. Kilburn's residence, Woodstock Road. Loss, \$5,000; insurance, \$2,000, London Mutual and North British. Cause unknown.

Haileybury, Ont.—July 14-Dunbar Lumber Company's lumber yards, Loss and cause not given.

Hensall, Ont.—July 18—Mr. A. Buchanan's residence. Loss \$1,000. Cause not stated.

Kingston, Ont .- Fire Chief Armstrong reports the follow-

ing fires for the week ended July 19th:—
July 14—Bedroom and contents of J. J. Behan, 78 Sydenham Street, owned by Dr. E. Ryan, Rockwood Asylum, Portsmouth, Ont. Cause, electric wiring. Loss, contents, \$100; building, \$100; cement dwelling of Thos. Boyne, 114 Patrick

Street. Cause, lamp and curling irons. Loss, contents, \$350; building, \$646. Insurance, contents, \$500; building, \$1,000.

July 18—Barber shop of Walter Deline, 185 Wellington

Street, owned by estate of Felix Shaw. Cause, spontaneous

combustion. Loss, contents, \$231; building, \$100. Insurance, contents, \$1,200; building, \$2,300.

July 19—Stone dwelling of W. Allcorn, 79 Gore Street, owned by W. Dainty, Gore Street. Cause, child and matches. Loss, contents, \$50; building, \$75. Insurance, building, \$75.

Leamington, Ont.—July 4—Mr. A. E. Roach's residence.

Loss, \$2,500. Cause unknown.

Montreal, Que.—July 17—Tenement house, Richmond
Street. Loss, \$10,000. Cause not stated.

North Pitt Meadows, B.C.—July 7—Mr. M. Lynch's farm

house and buildings. Loss and cause unknown.

North Sydney, N.S.—Mr. R. Moore's livery stable. Loss,

\$3,000; insurance, \$1,700. Cause not stated.
Orillia, Ont.—July 17—Opera House and Townhall. Loss,

\$20,000. Insurance, \$18,000. Cause not stated.
Quebec, Que.—July 14—Tenement house, occupied by Messrs. J. Dion, X. Dion, and D. Renaud. Loss and cause not stated. Four deaths.

Saanich, B.C.—July 14—Mr. J. Mellish's residence, Langford Lake. Loss, \$4,000. Cause, supposed lamp exploded.

Thorold, Ont.—July 14—Coniagas Reduction Company's oratory. Loss, \$10,000, Insured. Cause unknown.

Toronto, Ont.—Acting Fire Chief Smith's report for the

period ended July 13th shows the following losses:

June 29-Building of Kent-McClain Company, Limited, 181-91 Carlaw Avenue. Cause unknown. Loss, contents, \$300; building, \$100.

July 1—Store and dwelling of Antonio Gatto, 624 Queen Street West, owned by James Vine. Cause, spark from stove ignited a bag of charcoal. Loss, building, \$25; dwelling of S. Parrett, 2543 Yonge Street, owned by Dr. W. L. Bond. Cause, falling stove pipes. Loss, contents, \$100; building,

\$50.

July 2—Building of Max Eisler, 746 Dovercourt Road, owned by W. Davies & Company. Cause, explosion of gas from pressing iron. Loss, contents, \$40; building, \$100.

July 3—Building of Mrs. A. Sauders, 309 Sumach Street. Cause unknown. Loss, contents, \$25; building, \$50; building of F. Gibbard, 311 Sumach Street, owned by W. R. Vardon. Loss, contents, \$25; building, \$100; building of A. S. Skinner. Loss, contents, \$50; building, \$50; vacant dwelling, 10 Stafford Street, owned by W. H. Gibb. Cause unknown. Loss, building, \$150. Loss, building, \$150.

Windsor, N.S.—July 6—Messrs. Dimock and Armstrong's warehouse, Water Street. Loss and cause not stated.

Monetary Cimes

Trade Review and Insurance Chronicle of Canada

Address: Corner Church and Court Streets, Toronto, Ontario, Canada. Telephone: Main 7404, Branch Exchange connecting all departments. Cable Address: "Montimes, Toronto."

Winnipeg Office: 1008 McArthur Building. Telephone Main 2914.
G. W. Goodall. Western Manager.

SUBSCRIPTION RATES

One year \$3.00

Six Months \$1.75

Three Months

Single Copy 10 Cents

ADVERTISING RATES UPON REQUEST.

The Monetary Times was established in 1867, the year of Confederation. It absorbed in 1869 The Intercolonial Journal of Commerce, of Montreal; in 1870, The Trade Review, of Montreal; and the Toronto Journal of Commerce.

The Monetary Times does not necessarily endorse the statements and opinions of its correspondents, nor does it hold itself responsible therefor. The Monetary Times invites information from its readers to aid in excluding from its columns fraudulent and objectionable advertisements. All information will be treated confidentially.

SUBSCRIBERS PLEASE NOTE:

When changing your mailing instructions, be sure to state fully both your old and your new address.

All mailed papers are sent direct to Friday evening trains. Any subscriber who receives his paper late will confer a favor by complaining to the circulation department.

CANADIAN SHELL COMMISSION

The Canadian Shell Commission, which has been placing orders in Canada for shells and explosives on behalf of the British and Canadian governments, is not being dissolved as a rumor had it last week. On the other hand, the activities and scope of the commission are being extended. At a recent meeting of Canadian manufacturers held in Ottawa, it was decided by them to do all their business with the British government and its representative, Mr. D. A. Thomas, through the Shell Commission. For this purpose, a complete inventory has been made of all the factories in Canada, capable of assisting in the production of fixed ammunition and other war munitions. Since the distribution of the last shell order, on receipt of applications from any factory for work, an inspector has been sent, and complete information gathered regarding the factory, until now the information is complete, and was ready to place before Mr. Thomas upon his arrival in Ottawa. On the receipt of further orders, the Shell Commission is in a position to make an immediate distribution of them.

In regard to the use of trinito-tololume, cordite, and fuses, made in Canada, all are being used by the Canadian government in the production of fixed ammunition, except in the case of trinito-tololume. Any surplus of that is being shipped to England for the use of the British government. Some fuses made in the United States were imported before the industry was developed here, and to meet a pressing emergency.

On receipt of the large shell order from the British government, the Shell Commission immediately got options on the material required to fill this order. They have, therefore, enough brass on hand to complete the order already given, and any anxiety regarding the supply of material, is for future orders. By optioning this material at that time, the government saved a large sum of money, as the advance in price since then has been very great.

PRINCE RUPERT'S FINANCING

Arrangements are well on the way to renew the shortterm notes of Prince Rupert, B.C., that matured on June 1st, and the payment of which has been in abeyance. As previously pointed out in The Monetary Times, this temporary default was not the fault of the city but would have been avoided had the British treasury board permitted the holders to grant the renewal of three-quarters of the amount to which they, i.e., the holders, had agreed. As the renewal of the Prince Rupert loan will be for twelve months there is no necessity for their selling short-term securities in the United States in redemption thereof at the moment.

INSURANCE COMPANIES' **STATEMENTS**

The department of insurance at Ottawa has shown, under the superintendence of Mr. G. D. Finlayson, a keen desire to remedy many abuses which have crept into insurance underwriting during recent years. Not as yet, however, has the superintendent taken steps to have forbidden at the earliest possible date, the pernicious practices in connection with the publication of the annual reports of insurance companies. Many companies have a habit of issuing to their shareholders, policyholders, and to the daily and financial press, a statement of their financial position and of the result of operations during the past year. This statement frequently shows a flourishing state of affairs. The same companies then make returns at the year end to the insurance department, according to the forms prescribed. The report which went to shareholders, policyholders and press, compared with the returns to the government, often reveals some startling differences.

This practice is being carried on to such an extent that it has now long bordered on the dangerous and is rapidly approaching the criminal aspect. This juggling is pure misrepresentation. The average shareholder, policyholder and newspaper man never sees the insurance blue book issued at Ottawa. His faith is in the statement which the company issues to him, and which, as pointed out, differs materially in the cases of several companies,

from the blue book returns.

The Monetary Times thinks that this practice should be considered by law as a very serious offence. An insurance company should not be allowed to issue a statement to its shareholders and policyholders which differs in any material respect from the figures given in the insurance department's returns. Those who are guilty of this offence should first be fined and if persisting, should have their license suspended for a certain period. If persisting after that, they should be jailed.

The Monetary Times has the best of reasons for believing that the next note of the United States to Germany will be firm but friendly. It will reassert what has been reasserted before and will make it clear to Germany that while the note is friendly, it is also firm. It will carry a tone of finality, as have previous notes, and it will be made quite plain to Germany that while the note must be considered as firm, it is nevertheless friendly. The note will once more reassert the principles on which the United States may one day stand and the language of the note, while it will be exceedingly friendly, will be equally firm.

CREDIT

The national council of the Canadian Credit Men's Association, in annual convention passed a resolution urging that the different branches of trade should seriously consider a general shortening of credit terms. It is desirable and in the interests of the trade and commerce of the country, especially from the standpoint of the manufacturer, the wholesaler and the retailer, that such a reform should be extended. The tendency has been in this direction for some time past. Absurdly long credit terms are unwise and create unhealthy business conditions. A certain amount of credit is necessary to carry on business but excessive credit terms are an obstacle to business. It is no secret that among the reasons preventing British and other traders from accepting certain business in this country, are the credit terms they have been asked to endorse. Those who got much of this business with a cupful of cash and a jugful of credit, have since wished they had let the trade pass.

How would a Canadian war loan go in Canada?

Peace only with wrong righted, militarism crushed and the German navy scrapped.

TRADE OPPORTUNITIES

The American business man has acquired a habit of criticizing the British manufacturer regarding his alleged lack of initiative and adaptability in respect to the trade of this continent. One of the Canadian trade commissioners says that the subject has been aired so much as to "become almost wearisome." Even now, criticism is heard because Great Britain is not supplying certain needs of the Canadian market, it being overlooked that on account of war's demands, Great Britain is not in an export position in particular lines. Some, but not all, of the criticisms levelled at British manufacturers have been deserved. Mr. C. Hamilton Wickes, the British trade commissioner in Canada, a few weeks ago in London, said that as a manufacturer, the Britisher is without a peer, but as a salesman, that is to say, in knowledge of markets and marketing and the science of selling, he is, in comparison with his foreign competitors, unskilled and apparently indifferent.

Mr. Claude Dyer, Canadian trade commissioner at Leeds, England, gives a new touch to the subject by reversing the position. The purport of a communication of his to the department of trade and commerce, Ottawa, is that Canadian manufacturers have been apathetic in taking advantage of the trade opportunities created by the war. He points out that with the beginning of hostilities the supply of various products and manufactured goods sent in normal times to the United Kingdom from European sources was immediately curtailed and in some cases entirely stopped. It was thought, therefore, that Canadian manufacturers would make an ambitious effort to secure some of this lost trade. The trade and commerce department presented particulars of opportunities to Canadian business men, but after taking all the circumstances into consideration and making due allowance for the high shipping and insurance rates, and the fact that so many Canadian factories are busily engaged in the

making of munitions and army supplies, "the response from Canadian firms," says our trade commissioner at Leeds, "has nevertheless not been in that ratio which might have been looked for."

The future prosperity of Canada depends largely on greater production and the growth of our export trade. The time has arrived for energetic and intelligent work in developing that trade.

Not one of the hundred terrible things we anticipated a year ago has yet happened. Faith in the British strain brings its own reward.

REGULATING CAPITAL

Dr. E. E. Pratt, chief of the bureau of foreign and domestic commerce of United States, in a speech before the West Virginia bankers' convention at White Sulpher Springs, declared that the bankers of the United States must prepare to handle the financial end of a wide United States foreign trade. The development of a large export business is now under way and manufacturers and merchants will call upon the banks for extensive services in handling the cash and export transactions.

Dr. Pratt added: "In lending money to European nations we are enabling them merely to keep up their wasteful warfare, and if we continue to lend money to Europe for reconstruction purposes after the war is over, we will simply be building up our most active competitors. If, however, this money is loaned to other countries of the world, countries which are not competitors, but which are customers, and also the customers of European nations, we will be building up our customers, we will be strengthening them, and we will be strengthening the ties between them and ourselves."

The flow of capital cannot be regulated in this way. Shortly after the beginning of the war, President Wilson made public his disapproval of loans to belligerent governments by bankers in the United States. This reflected a laudable desire to hasten the end of war by curtailing the supply of capital to the belligerents. But this plan had to be greatly modified and the United States has already made loans of more than \$250,000,000 to belligerent countries. The financial theories of economists formed during a lengthy period of peace, are likely to be proved entirely wrong during the course of this great war. Indeed, many such theories have already proved incorrect. Dr. Pratt's proposal to lend money only to countries which are not competitors will not work out in practice. Carried to its logical conclusion, the United States would block natural business ties with practically the whole of Europe and with the British empire.

The natural trend of events, in the case of Canada and the United States, for example, is working in a direction opposite to that indicated by Dr. Pratt. The United States, since the outbreak of war has loaned Canada, a belligerent country, \$87,000,000. The trade ties of the two countries are being strengthened, although in many lines they are competitors. The republic has furnished sinews of war to the Dominion in the shape of capital. It lent us the money to pay for our provincial government gifts to the Imperial forces. Indeed, the United States has become second banker and general supplies merchant to the British empire and the allies—an ironical touch to the neutrality attitude.

BANK OF MONTRI

Incorporated by Act of Parliament

		AND REAL PROPERTY.			
CAPITAL PAID	UP				\$16,000,000
REST					16,000,000
UNDIVIDED PR	OFITS				1 252 864

Head Office, MONTREAL

BOARD OF DIRECTORS

H. V. MEREDITH, Esq., President

R. B. Angus, Esq.
B. B. Greenshields, Esq.
Sir William Macdonald
Hon. Robt. Mackay
Sir Thos. Shaughnessy, K.C.V.O
C. R. Hosmer, Esq.

A. Baumgarten, Esq. C. B. Gordon, Esq. H. R. Drummond, Rsg. D. Forbes Angus, Esq. Wm. McMaster, Esq.

SIR FREDERICK WILLIAMS-TAYLOR, LL.D., General Manager

A. D. BRAITHWAITE, Assistant General Manager

C. SWEENY, Supt. British Columbia Branches

P. J. COCKBURN, Supt. Quebec Branches B. P. Winslow, Supt. North West Branches

D. R. CLARKE, Supt. Maritime Provinces and Newfoundland

Branches in Canada

At all Important Cities and Towns in the following Provinces

Province of Ontario
Province of Quebec
Province of New Brunswick
Province of Prince Edward Island
Province of British Columbia

Branches Outside of Canada

London, Bng.	 47 Threadneedle St., B.C. G. C. Cassels, Mgr. Sub-Agency, 9 Waterloo Place, Pall Mall S.W.
New York, N.Y.	 64 Wall St., R. Y. Hebden, W. A. Bog, J. T. Molineux, Agents
Chicago. Ill.	 108 South La Salle Street
Spokane	 State of Washington
St. John's	 Newfoundland

Curling Newfoundland Grand Falls Newfoundland

Bankers in Great Britain

London	 	The Bank of England The Union of London and Smith's Bank, Ltd. London County and Westminster Bank, Ltd. The National Day
Liverpool	 	The National Provincial Bank of Bagland. Ltd. The Bank of Liverpool, Ltd.
		Liverpool, Ltd.
Scotland	 	The British Linen Bank and Branches

Bar	ikers	in the United States
		The National City Bank National Bank of Commerce National Park Bank
		Fourth Street National Bank
		The Mechanics-American National Bank
		The Merchants National Bank
		The First National Bank of Cleveland
		The Bank of Pittsburg, N.A.
		The First and Old Detroit National Bank
		The Manufacturers & Traders National Bank
sco		First National Bank of San Francisco The Anglo and London-Paris National Bank
S		Northwestern National Bank
		Seattle National Bank
		First National Bank of St. Paul
	a	SCO

Savings Department connected with each Canadian Branch, and interest allowed at current rates.

Collections at all points of the world undertaken at most favorable

Travellers' Cheques, Limited Cheques and Travellers' Letters of Credit issued negotiable in all parts of the world.

This Bank, with its Branches at every important point in Canada, offers exceptional facilities for the transaction of a general Banking business.

THE CANADIAN BANK OF COMMERCE

HEAD OFFICE: TORONTO Established 1867

> Paid-up Capital \$15,000,000 Reserve Fund \$13,500,000

SIR EDMUND WALKER, C.V.O., LL.D., D.C.L., Pres. ALEXANDER LAIRD - - General Manager JOHN AIRD - - Assistant General Manager

379 Branches throughout Canada and in the United States, England, Mexico and Newfoundland.

NEW YORK ACENCY-16 Exchange Place WM. GRAY and H. P. SCHELL, Agents

LONDON, ENGLAND, OFFICE-2 Lombard St., E.C. H. V. F. JONES, Manager

MEXICO BRANCH-Avenida San Francisco, No. 50 J. P. BELL, Manager

ST. JOHN'S, NEWFOUNDLAND S. H. LOGAN, Manager

Sterling and other foreign exchange bought and sold. Travellers' Cheques and Commercial and Travellers' Letters of Credit issued available in all parts of the world.

Drafts issued on the principal cities in foreign countries, drawn in the currency of the country in which the drafts are payable.

Foreign Money Orders issued, payable in all parts of the world.

IMPERIAL BANK OF CANADA

Dividend No. 100

Notice is hereby given that a Dividend at the rate of twelve per cent. (12%) per annum upon the paid-up Capital Stock of this institution has been declared for the three months ending 31st July, 1915, and that the same will be payable at the Head Office and Branches on and after Monday, the 2nd day of August next.

The transfer books will be closed from the 17th to the 31st July, 1915, both days inclusive.

By order of the Board.

E. HAY.

General Manager.

Toronto, 18th June, 1915.

QUEBEC PROVINCE

The number of branch banks in Quebec province during the first half of the present year has increased from 662 to 716, a gain of 54. During the twelve months ended June last, the increase in bank branches in that province was 88. The four Western provinces in the same period lost 60 branches. The gain in Quebec province has been almost entirely in the rural districts, a matter of significance. Writing in The Monetary Times Annual in January last, Sir Lomer Gouin pointed out that his province is fortunate in the facts that so large and important an element of its population is dependent alone for its prosperity upon the products of the soil and of the dairy industry, and that the value of these is increased rather than diminished by the war, and further, that so many of its industries are now feeling the beneficial effects of the orders received in Canada for supplies of various kinds for the British and French army departments.

Indications of the wealth of Quebec province are furnished by the facts that no less a sum than \$1,604,479.55 was received by the government during the year ended June 30th, 1914, from duties on successions, and that a surplus of receipts over expenditure was shown by the treasury department for the same year.

At the beginning of the year, Sir Lomer said: "Firm in the trust of 'Dieu et mon droit', we are doing business as usual, on our farms and in our shops, mills, mines, warehouses, factories and offices, looking confidently forward to the dawn of a brighter era than ever of long continued peace and prosperity-in our province and Dominion, as well as in the Empire at large." Such a happy combination of patriotism and production is bringing prosperity to Quebec province. The opening of new branch banks is but one indication of conditions there.

Every citizen must be able to tell in later years what he did to help the cause.

Says a Dominion Day poem in the Toronto Globe:-"It rests with those who rule us now to leave their impress there—the stamp of true nobility, high honor, stainless truth; the earnest quest of noble ends; the generous heart of youth." Manitoba politicians and Montreal aldermen should get this framed and hung over their desks.

DOMINION SELLS \$40,000,000 NOTES

Placed in the United States at 991/2 and Par—Reasons for the Issue-Total Loans to Date.

The Dominion government has sold in New York \$25,-000,000 of one-year 5 per cent. notes at par, and \$15,000,000 of two-year 5 per cent. notes at 991/2, with the option to holders of each to convert into 5 per cent. 20-year debentures. The proceeds of these securities will provide for the capital expenditures of the Dominion during the current year upon undertakings now under construction in Canada.

Some months ago Hon. W. T. White, minister of finance, made an arrangement with the Imperial treasury whereby the Canadian government was permitted to borrow in the London market during the present year funds required for capital expenditures upon works under contract, and this arrangement still exists.

Reasons for New York Loan.

The following considerations have influenced the making of the new short-date issues in New York:—

(1) Relief to the amount of the loan will be given to the London market, which is the source of the Imperial borrowings from which the war expenditure of the empire (including Canada) is financed.

(2) By borrowing in New York rather than in London the exchange situation now so greatly against the latter will

be benefited.

3) A loan of such large amount effected in New York should tend to improve exchange conditions between Canada and the United States, exchange at present being strongly

in favor of the latter.

Having regard to the loss in exchange (amounting to about 11/2 per cent.) in transferring funds from London to New York, which is the Canadian exchange centre, the rate of interest paid on the New York loan is as advantageous as the rate at which a similar loan could be placed in London. Payment for the securities being in New York funds, the Dominion gets the benefit of the existing premium on New York exchange in transferring the proceeds of the loan to Canada.

No Domestic Loan at Present.

The Dominion has no treasury bills outstanding, and the amount now borrowed will meet its requirements until the end of the year. In view of the heavy financial demands which will be made for the movement of this year's Canadian crop, and for the extension of credits to those engaged in producing munitions and other war material and supplies,

and to the business and agricultural community generally, the minister has not thought it expedient, for the present, to resort to a Canadian domestic loan issue. In connection with the matter of price of all British governmental securities, it is to be pointed out that the recent Imperial war loan has established a much higher interest standard than has hitherto prevailed.

The minister of finance, in view of the uncertainty of future international market conditions, has pursued the policy of arranging considerably in advance for the financial requirements of the government.

The Bank of Montreal, acting as fiscal agents for the Dominion government, placed the \$40,000,000 of notes with Messrs. J. P. Morgan and Company, Brown Brothers and Company, the First National Bank of New York and the National City Bank of New York. The Bank of Montreal also associated itself with these houses in the purchase.

Total Loans to Date.

Canada's borrowings this year to date according, to the records of The Monetary Times, are as follows:-

Sold in United States Canada Great Britain		 	 27,186,434
War loans from Great	Britain	 	 \$168,659,206 60,000,000
			\$228,659,206

The above total includes the \$40,000,000 issue in the United States.

The directors of the Dominion Bridge Company announce a dividend of 2 per cent. quarterly.

Lieutenant-Colonel Thomas Cantley has been elected president of the Nova Scotia Steel and Coal Company; he will also retain his position of general manager. Previously Governor J. D. McGregor and Colonel Cantley were first and second vice-presidents respectively. With the latter's and second vice-presidents respectively. With the latter's promotion the offices of first and second vice-presidents are abolished, and Governor McGregor, of Halifax, and Mr. W. D. Ross, of Toronto, are made vice-presidents; Mr. Ross is to be entrusted with the financial end of the company's business. The appointment of a new director in place of R. E. Harris, K.C., who resigned from the president's office, has been deferred.

THE BANK OF BRITISH NORTH AMERICA

Established in 1836. Incorporated by Royal Charter in 1840

Paid-up Capital -Reserve Fund

\$4,866,666.66

\$3,017,333.33

HEAD OFFICE

5 GRACECHURCH STREET, LONDON, E.C.

Head Office in Canada

ST. JAMES ST., MONTREAL

H. B. MACKENZIE, General Manager

This Bank has Branches in all the principal cities of Canada, including Dawson City (Y.T.), and Agencies at New York and San Francisco in the United States.

Agents and Correspondents in every part of the world

Collections made at Lowest Rates

Drafts, Money Orders, Circular Letters of Credit and Travellers' Cheques issued, Negotiable anywhere

Agents in Canada for Colonial Bank, London, and West Indies

SAVINGS DEPARTMENT AT EVERY BRANCH

THE MOLSONS BANK

Capital Paid-Up, \$4,000,000

Reserve Fund, \$4,800,000

Incorporated by Act of Parliament 1855.

HEAD OFFICE

BOARD OF DIRECTORS WM. MOLSON MACPHERSON, President
Geo. E. Drummond
D. McNicoll
F. W. Molson
Wm. M. Birks
W. A. Black
E. C. Pratt, General Manager
W. H. Draper, Superintendent of Branches.
T. Berespord Phepoe, Inspector of Western Branches.
H. A. Harries.

ALBERTA

BRANCHES

REANCHES

BRANCHES

ALBERTA
Calgary
Camrose
Bdmonton
Lethbridge
British Columbia
Revelstoke
Vancouver
Bast Bnd Brch.
Winnipeg
Portage Av. Br.
Ontario
Alvinston
Admerstburg
Aylmer
Aylmer
Belleville
Berlin
Ottawa

BRANCHES
Teeswater
Toronto
Queen St. W. Br.
Vareen
Wales | Waterloo
West Toronto
Waisonneuve Br.
Wales | Waterloo
West Toronto
Wales | Waterloo
West Toronto
West Toronto
Waisonneuve Br.
Vales | Waterloo
West Toronto
Waisonneuve Br.
Cote des Neiges Br.
St. Henri Branch
Market and
Harbor Branch
Wales | Waterloo
West Toronto
St. Henri Branch
Woodstock
Zurich
Vodes Woodstock
Zurich
Vote Bedford
Otteswall
Covansville
Ottown
Ottawa
Ottown

Market and
Harbor Branch
Maisonneuve Br.
Cote des Neiges Br.
St. Henri Branch
Maisonneuve Br.
Cote des Neiges Br.
St. Henri Branch
Maisonneuve Br.
Cote des Neiges Br.
St. Henri Branch
Maisonneuve Br.
Cote des Neiges Br.
St. Henri Branch
Maisonneuve Br.
Cote des Neiges Br.
St. Henri Branch
Maisonneuve Br.
Cote des Neiges Br.
St. Henri Branch
Maisonneuve Br.
Cote des Neiges Br.
St. Henri Branch
Maisonneuve Br.
Cote des Neiges Br.
St. Henri Branch
Maisonneuve Br.
Cote des Neiges Br.
St. Henri Branch
Maisonneuve Br.
Cote des Neiges Br.
St. Henri Branch
Maisonneuve Br.
Cote des Neiges Br.
St. Henri Branch
Maisonneuve Br.
Cote des Neiges Br.
St. Henri Branch
Maisonneuve Br.
Cote des Neiges Br.
St. Henri Branch
Maisonneuve Br.
Cote des Neiges Br.
St. Henri Branch
Maisonneuve Br.
Cote des Neiges Br.
Cote des Neiges Br.
St. Henri Branch
Maisonneuve Br.
Cote des Neiges Br.
Cote des Nei Bedford
Chicoutimi
Cowansville
Drummondville
Fraserville
and Riviere du
Loup Station Meaford Merlin Morrisburg Norwich Ottawa Owen Sound Port Arthur Brockville Chesterville Clinton Delhi Drumbo Ridgetown Simcoe Smith's Falls

Dutton

And Riviere du Loup Station
Loup Station
Knowlton
Lachine
St. Cesaire
Knowlton
St. Cesaire
St. Marie Beauce
St. Ours
St. Thérèse de
Blainville
St. James St. Br. Victoriaville
St. Catherine St. Ville St. Pierre
Branch
Waterloo St. Mary's St. Thomas East End Brch **Exeter** Forest AGENTS IN GREAT BRITAIN AND COLONIES – London and Liverpool – Parr's Bank, Limited, Ireland – Munster & Leinster Bank, Limited, Australia and New Zealand – The Union Bank of Australia, Limited, South Africa – The Standard Bank of South Africa Limited.

Foreign Agents - France - Societe Generale. Germany - Deutsche Bank. Belgium-Antwerp - La Banqued'Anvers. China and Japan-Hong Kong and Shanghai Banking Corporation. Cuba-Banco Nacional de Cuba. AGENTS IN UNITED STATES-Agents and Correspondents in all the principal cities.

Collections made in all parts of the Dominion, and returns promptly remitted at lowest rates of exchange. Commercial letters of Credit and Travellers' Circular Letters issued available in all parts of the world.



THE BANK OF NOVA SCOTIA

Capital paid-up - \$ 6,500,000 Reserve Fund -12,000,000 Total Assets over 90,000,000

HEAD OFFICE . HALIFAX, N.S.

BOARD OF DIRECTORS

JOHN Y. PAYZANT, President CHARLES ARCHIBALD, Vice-President G. S. CAMPBELL J. WALTER ALLISON, HECTOR MCINNES HON. N. CURRY ROBT. E. HARRIS JAMES MANCHESTER W. W. WHITE, M.D. S. J. MOORE

W. D. ROSS

General Manager's Office, Toronto, Onta

BRANCHES IN CANADA

30 in Nova Scotia 33 in New Brunswick 11 in Quebec 14 in Western Provinces 7 in Prince Edward Island 66 in Ontario

IN NEWFOUNDLAND

Bay Roberts Bell Island Bonavista Bonne Bay Brigus Rurin Carbonear Channel Grand Bank Fogo Harbor Grace St. John's Wesleyville

IN WEST INDIES

Havana, Cuba, (two offices). San Juan, Porto Rico. Jamalca-Black River, Kingston, Mandeville, Montego Bay, Port Antonio, Port Maria, St. Ann's Bay, Savanna-la-Mar.

IN UNITED STATES

BOSTON

CHICAGO

NEW YORK (AGENCY)

CORRESPONDENTS

Great Britain-London Joint Stock Bank Ltd.; Royal Bank of Scotland.

France-Credit Lyonnais.

United States-Bank of New York, N.B.A., New York; Merchants National Bank, Boston; First National Bank, Chicago; Fourth Street National Bank, Philadelphia; Citizens National Bank, Baltimore; Canadian Bank of Commerce, San Francisco; First National Bank, Minneapolis.

NEW INCORPORATIONS

Twenty-nine Small Companies Receive Charters—Total Capital Less Than Two Million Dollars

Canada's new companies incorporated this week number 29. The head offices of these companies are located in five provinces. The total capitalization amounts to \$1,960,000.

Grouping the new concerns according to provinces in which the head offices are situated, we have the following results:—

	No. of	
Province.	companies.	Capitalization.
Ontario	15	\$1,200,000
New Brunswick	I	50,000
Quebec	I	75,000
Prince Edward Island		260,000
British Columbia	8	375,000
	-	0
The state of the s	29	\$1,960,000

The following is a list of charters granted during this week in Canada. The head office of the company is situated in the town or city mentioned at the beginning of each paragraph. The persons named are provisional directors:—

Smithers, B.C.—Carr Brothers, Limited, \$100,000.

Kelowna, B.C.—Burbank Motor Company, Limited, \$15,000.

Silverdale, B.C.—The Keystone Logging and Mercantile Company, Limited, \$10,000.

Victoria, B.C.—Victoria Plumbing Company, Limited, \$25,000; Finchs, Limited, \$100,000.

Niagara Falls, Ont.—The H. R. Rice Company, Limited, \$40,000. E. C. Graves, H. R. Rice, F. J. Graves.

Madoc, Ont.—Brown and Robinson, Limited, \$40,000. A. W. Holmsted, A. B. Mortimer, H. C. Draper.

Berlin, Ont.—The Butchers Abattoir Company, Limited, \$40,000. W. H. Dumart, G. Manz, W. F. Dumart.

Fort Francis, Ont.—Northern Grocery Company, Limited, \$100,000. J. A. Mathieu, A. E. Carter, H. Holbeck.

Moncton, N.B.—Maritime Norwalk Vault Company, Limited, \$50,000. A. W. Oliver, W. Murray, G. H. Gorbell.

Montreal, Que.—Coney Theatre and Amusement Company, Limited, \$75,000. W. L. Davis, F. Hines, Wright, J. Crankshaw.

Vancouver, B.C.—McFee Henry and McDonald, Limited, \$50,000; the Crescent Valley Lumber Company, Limited, \$25,000; R. M. Moore and Company, Limited, \$50,000.

Ottawa, Ont.—Products and Invention Development Company, Limited, \$50,000. E. J. Daly, P. C. Cooper, J. F. Neville; the Canadian Ventilator Company, Limited, \$50,000. R. A. Devine, H. Murray, A. E. L. Cote.

Prince Edward Island.—The Providence Silver Black Fox Company of Prince Edward Island, Limited, \$50,000. Mary F. O'Connor, F. P. Heywood, A. F. Lynch; E. H. Rayner Fur Company, Limited, \$175,000. E. H. Rayner, A. C. Saunders, A. S. McKay; the Boston Oregon and Prince Edward Island Fox Company, Limited, \$20,000. D. W. MacKinnon, N. Murphy, L. M. McPherson; Foxley Bay Oyster Company, Limited, \$15,000. P. Kilbride, P. Bulger, W. Malone.

Toronto, Ont.—Harvard Hat Company, \$40,000. H. G. Ryan, H. S. Jones, R. Watson; Knoxwell Mining Company, Limited (no personal liability), \$500,000. Nora I. Caldwell, W. E. Caldwell, M. Strachan; Women's Century, Limited, \$40,000. H. Riley, T. S. H. Giles, W. C. H. Swinburne; the Modern Clothing Company, Limited, \$40,000. C. A. Moes, R. S. C. Stalker, Victoria M. Santos; Metropolitan Catering and Amusement Company, Limited, \$60,000. A. G. Williams, F. Barton, G. N. Shaver; Iroquis Falls Merhandising Company, Limited, \$40,000. H. H. Davis, W. H. Irving, J. R. Rumball; Producers Co-Operative Stores, Limited, \$10,000. J. Saunders, A. Brodigam, H. O. Glover; J. F. Howell Company, Limited, \$100,000. O. H. King, E. M. Rowand, M. P. Van der Voort; the Architectural Woodworking Company, Limited, \$50,000. N. B. MacNeilly, G. A. Williams, H. Obee.

Application for letters patent is being made by the following companies:—Martinon, N.B., the Martinon Lumber

Company, Limited, \$9,800. I. G. Stetson, I. K. Stetson, P. A. Hubbard; Charlottetown, P.E.I., the Sims Packing Company, Limited, \$50,000. J. C. Sims, J. S. Wedlock, R. E. Spillet; Summerside, P.E.I., the Highland Silver Black Fox Company, Limited, \$40,000. W. H. Wyman, A. A. Black, J. A. Gaffney; Charlottetown, P.E.I., Interstate Silver Black Fox Company, Limited, \$115,000. F. E. Muzzy, J. Anderson, G. F. Dewar; Summerside, P.E.I., the Exclusive Silver Foxes and Furs, Limited, \$50,000. F. C. Colwell, W. F. H. Montgomery, E. J. Treen.

CALEDONIAN INSURANCE COMPANY

The Caledonian Insurance Company, the oldest Scottish insurance office, has written fire insurance in Canada since 1883. In other countries, however, it writes life, fire, accident, employers' liability and general insurance. At the one hundred and tenth annual meeting held at the company's headquarters, Edinburgh, it was reported that despite the serious interruption to business in general, caused by the outbreak of war, the results for the year in the life department were satisfactory. The results in the accident and miscellaneous insurance departments were also excellent. In the fire department the company had what was described by the chairman of the meeting, Mr. Alexander Robb, as "a very lean year." The net premiums amounted to about \$2,-648,000, being a decrease from the preceding year of \$14,000. Adding to this the net interest of \$86,000 and the sum of \$4,900, being the adjustment for premium reserve, a sum of \$2,666,900 results. Losses, commission and expenses, amounting in all to \$2,288,000, had to be deducted from this sum, which left a surplus on the year's trading in the fire department of \$51,000.

In discussing the results, Mr. Robb said:—"In case disappointment may be felt at the profit realized, I must point out that the business of fire insurance is essentially one subject to fluctuation in profit. In fixing rates a fire company endeavors to arrive at such figures as will produce, after payment of losses and expenses, a reasonable amount of profit, not in one year but on the average over a series of years; and in the conduct of the business the invariable result is that bad years succeed good ones, and vice versa. For instance, for the seven years previous to 1914 we made an underwriting profit in this department of \$1,725,000, an average of nearly \$250,000 per annum. After adding interest to this sum and after payment of dividends, there has been carried to reserves during these seven years \$1,572,000 for the express purpose of meeting the effect of those bad years which it was known must come sooner or later. Our business is of the same sound character we have always transacted, and I have no doubt that in the future, as in the past, good years will, again arrive and yield such profit as will enable us, not only to pay satisfactory dividends as hitherto, but again to carry substantial sums to reserve."

The company's total income in Canada last year was

The company's total income in Canada last year was \$463,553 and its expenditure \$417,064. At the end of the year it had in force in this country, 37,290 policies, representing insurance of \$65,036,478. This accounts for premiums of \$724,604. The total liabilities in Canada are \$340,995 and there are assets in this country of \$524,190, of which bonds and debentures, chiefly municipal, account for \$440,717. Mr. J. G. Borthwick is the manager of the company in Canada. He has been able to produce for the company's fire insurance business in the Dominion a very satisfactory finan-

cial balance sheet for 1914.

CANNING COMPANIES

Shareholders of British-Canadian Canners, Limited, were told at the annual meeting in Montreal this week, that negotiations for the formation of a holding company to take in most of the producers in Ontario and Quebec were making good progress. Some measure of the kind was necessary, it was urged, in order to steady prices and to prevent selling below cost. It was decided to reduce the board of directors to three members—namely, Messrs. John P. Black, G. F. Gyles and Lansing Lewis, and to leave all arrangements for entering the new selling organization in their hands. Mr. Lewis takes the place of Sir Henry Bate, who was a member of the old board. Messrs. Black and Gyles were both members of the old board.

THE DOMINION BANK

Sir Bdmund B. Osler, M.P., President.

W. D. Matthews, Vice-President

C. A. BOGERT, GEN. MANAGER.

Trust Funds Should be Deposited

in a Savings Account in The Dominion Bank. Such funds are safely protected, and earn interest at highest current rates.

When payments are made, particulars of each transaction may be noted on the cheque issued, which in turn becomes a receipt or voucher when cancelled by the bank.

275

The Standard Bank of Canada

Quarterly Dividend Notice No. 99.

Notice is hereby given that a Dividend at the rate of THIRTEEN PER CENT. PER ANNUM upon the Capital Stock of this Bank has this day been declared for the quarter ending the 31st July, 1915, and that the same will be payable at the Head Office in this City and its Branches on and after MONDAY, the 2nd day of August, 1915, to Shareholders of record of the 23rd of July, 1915.

By order of the Board,

G. P. SCHOLFIELD, General Manager.

Toronto, 22nd June, 1915.

INCORPORATED 1855

BANK OF TORONTO

HEAD OFFICE, TORONTO, CANADA

Paid Up Capital, \$5,000,000 Reserved Funds, 6,402,810

Efficient Banking

Business men will find at this Bank complete banking facilities, up-to-date equipment, and helpful management. These features combine to provide a most efficient banking service, and your banking account is therefore invited.

Directors

W. G. GOUDERHAM		17: The 11
J. HENDERSON	2nd	Vice-President Vice-President

HON. C. S. HYMAN, WILLIAM STONE, JOHN MACDONALD, LT.-COL. A. E. GOODERHAM, LT. COL. F. S. MEIGHEN, J. L. ENGLEHART, WM. I. GEAR.

THOS. F. HOW, General Manager. J. R. LAMB, Supt. of Branches, T. A. BIRD, Chief Inspector.

Bankers

LONDON, ENGLAND-LONDON CITY AND MIDLAND BANK, LTD.
NEW YORK - NATIONAL BANK OF COMMERCE
CHICAGO-FIRST NATIONAL BANK. 2

ASSETS \$61,000,000

THE

Royal Bank of Canada

INCORPORATED 1869

 Capital Authorized
 \$ 25,000,000

 Capital Paid-up
 11,560,000

 Reserve and Undivided Profits
 13,174,000

 Total Assets
 180,000,000

HEAD OFFICE, MONTREAL

Sir Herbert S. Holt, Pres. E. L. Pease, V. Pres. & G. Mgr. 340 Branches in Canada and Newfoundland.

Twenty-seven Branches in Cuba, Porto Rico and Dominican Republic.

BRITISH WEST INDIES

ANTIGUA—St. John's; BAHAMAS—Nassau;
BARBADOS—Bridgetown; DOMINICA—Roseau;
GRENADA—St. George's; JAMAICA—Kingston;
ST. KITTS—Basseterre

TRINIDAD—Port of Spain and San Fernando.
BRITISH HONDURAS—Belize.

BRITISH GUIANA—Georgetown, New Amsterdam, and Rose Hall (Corentyne).

2 Bank Bldgs., Princes Street, E.C. NEW YORK CITY Cor. William and Cedar Streets.

Business Accounts carried upon favorable terms. Savings Department at all Branches.

The National Bank of New Zealand

Head Office, 17 Moorgate Street, London, E.C.

Paid up Capital and Rest......\$7,075,000 Reserve Liability of Proprietors 7,500,000

Head Office in New Zealand, Wellington, and 62 Branches and Agencies throughout New Zealand.

Bills of Exchange collected. Wool and Produce Credits arranged. All classes of Banking Business undertaken.

Agents in Canada:—The Canadian Bank of Commerce, Bank of British North America, Bank of Montreal.

Correspondents in all parts of the World.

NEW EDITION NOW READY

(SEND IN ORDERS NOW)

Manual of Canadian Banking

By H. M. P. ECKARDT

Price

\$2.50 Postpaid

Published by

THE MONETARY TIMES, 62 CHURCH STREET, TORONTO.

TRADE OF CANADA

During Past Fiscal Year Imports Decreased \$46,000,000 and Exports Increased \$12,000,000

During the fiscal year ended March 31, 1915, the imports into the Dominion from all countries amounted to \$587,364,-363, as compared with \$633,564,179 in 1914, showing a decrease of \$46,199,816. If the imports of coin and bullion were eliminated the decrease would be \$162,957,503, as the imports of coin and bullion in 1915 amounted to \$131,992,992, as compared with \$15,235,305 in 1914. The imports from the British empire were valued at \$115,272,787, as compared with \$154,399,881 in 1914. Of this amount the principal countries of origin and the amount of their respective contributions were, in order of importance, as follows:-United Kingdom, Were, in order of importance, as follows.—Cittled Kingdom, 1915, \$90,085,840, 1914, \$131,942,763; British East Indies, 1915, \$6,547,548, 1914, \$7,218,987; British West Indies, 1915, \$6,162,338, 1914, \$4,347,310; New Zealand, 1915, \$3,908,616, 1914, \$3,192,900; British Guiana, 1915, \$2,993,534, 1914, \$3,-

Imports by Countries.

During the same fiscal year, the imports from all foreign countries amounted to \$472,091,576, as against \$479,164,298 in 1014, showing a decrease of \$7,072,722, but if the imports of coin and bullion were eliminated the imports of merchandise amounted to about \$340,103,606 in 1915 and \$463,930,-835 in 1914, showing a decrease in the imports of merchandise of nearly \$123,829,229. The imports from the United States were as follows: - In 1915, merchandise, \$296,632,506, coin and bullion, \$131,984,421, total, \$428,616,927; in 1914, merchandise, \$395,565,328, coin and bullion, \$15,220,763, total, \$410,786,091, showing a decrease in the imports of merchandise of \$98,932,822, and an increase in the imports of coin and bullion of \$116,763,658. The imports from other principal foreign countries, in order of importance, were as follows:—France, 1915, \$8,449,186, 1914, \$14,276,378; Germany, 1915, \$5,086,986, 1914, \$14,586,223; Switzerland, 1915, \$3,979,256, 1914, \$4,314,805; Argentine Republic, 1915, \$,364,787, 1914, \$2,603,128; San Domingo, 1915, \$3,193,796, 1914, \$2,942,333.

Exports by Countries.

The exports from Canada to all countries during the fiscal year 1915 amounted to \$490,808,877, as compared with \$478,997,928 in the year 1914. The exports to British countries in 1915 were valued at \$237,558,704 and in 1914 at \$246,061,994, the principal countries of destination being as \$240,001,994, the principal countries of destination being as follows:—United Kingdom, 1915, \$211,758,863, 1914, \$222,322,766; Australia, 1915, \$5,551,686, 1914, \$4,705,666; British South Africa, 1915, \$4,481,176, 1914, \$4,470,200; British West Indies, 1915, \$4,366,792, 1914, \$4,489,869.

During the same period the exports to all foreign countries amounted to \$253,250,173, as against \$232,935,934 in 1914, divided among the principal countries as follows:—
United States 1015, \$215,40,236, 1914, \$200,450,373; France,

United States, 1915, \$215,409,326, 1914, \$200,459,373; France, 1915, \$14,595,705, 1914, \$3,810,562; Netherlands 1915, \$5,254,829, 1914, \$5,508,806; Belgium, 1915, \$3,259,359, 1914, \$4,819,843; Germany, 1915, \$2,162,010, 1914, \$4,433,736; Italy, 1915, \$1,840,910, 1914, \$655,256.

Imported for Consumption.

The value of the goods imported into Canada during the year 1915 was \$162,957,503 less than for the year 1914. Nearly every class of importation shows a decrease. From 1914 to 1915 metals and minerals and manufactures of, decreased from \$148,282,870 to \$84,365,978; coal, coke, etc., \$49,035,838 to \$38,619,640; cotton and manufactures of, from \$37,601,310 to \$27,398,613; wool and manufactures of, from \$31,438,223 to \$24,808,158; fruits and nuts, from \$17,233,223 to \$15,469,040; wood and manufactures of, from \$24,675,869 to \$15,400,040; wood and manufactures of, from \$24,075,809 to \$14,505,163; drugs, dyes, chemicals, etc., from \$14,638,075 to \$13,449,067; oils, from \$17,095,226 to \$13,3443,322; carriages, carts, wagons, etc., from \$20,097,851 to \$8,523,415; silk and manufactures of, from \$9,689,305 to \$8,139,359; settlers' effects, from \$14,348,441 to \$7,864,092; gutta percha and manufactures of, from \$8,994,301 to \$7,766,861; leather and manufactures of, from \$8,454,176 to \$7,058,912; flax, hemp, jute and manufactures of, from \$8,963,057 to \$6,427,516; electric apparatus, from \$8,924,314 to \$6,035,689; provisions, from \$10,813,459 to \$5,935,494; books, pamphlets, etc., from \$6,754,369 to \$5,854,186; tobacco, from \$6,899,218

to \$5,801,378; paper and manufactures of, from \$8,043,368 to \$5,764,379; spirits and wines, from \$7,046,948 to \$5,331,385; and hats and caps, from \$5,452,457 to \$3,789,461.

During the same period sugar, molasses, etc., increased from \$17,949,396 to \$19,032,782; breadstuffs, from \$9,425,512 to \$13,982,469; hides and skins, from \$8,831,010 to \$12,842. 558; and tea, from \$6,649,716 to \$7,364,250.

Exported from Canada.

During the fiscal year 1915 the total exports of merchandise were valued at \$461,442,500, as compared with \$455,437,224 in the previous year 1914. The increase was condined to the exports of foreign produce as the exports of Canadian produce show a decrease of \$22,169,003. The increase in the exports of foreign produce of \$28,174,888 is confined principally to horses, oats and wheat. From 1914 to 1915 the exports of Canadian produce-viz., the mine decreased from \$59,039,054 to \$51,740,989; the fisheries, from \$20,623,560 to \$19,687,668; the forest, from \$42,792,137 to \$42,650,683; and agricultural products, from \$198,220,029 to \$134,746,050; while animal produce increased from \$53,349,119 to \$74,390,743; manufactures, from \$57,443,452 to \$85,539,501 and miscellaneous articles, from \$121,088 to \$663,802. The following articles of Canadian produce show a decrease from 1914 to 1915—viz., wheat, from \$117,719,217 to \$74,293,548; planks and boards, from \$19,514,128 to \$18,921,445; silver, metallic, contained in ore, from \$20,971,538 to \$13,516,390; flax seed, from \$24,816,333 to \$10,359,703; oats, from \$13,379,849 to \$8,961,126; hides and skins, from \$9,262,972 to \$7,729,920; copper, fine, contained in ore, from \$9,489,729 to \$7,545,246; deals, from \$7,956,563 to \$7,542,158; pulpwood, from \$7,388,-770 to \$6,817,311; mickel, fine, contained in ore, from \$5,-374,738 to \$5,063,656; salmon, canned, from \$6,631,437 to \$4,948,723; codfish, dry salted, from \$4,564,731 to \$4,171,962.

The following articles show an increase-viz., flour, from \$20,581,079 to \$24,610,946; cheese, from \$18,868,-785 to \$19,213,501; gold-bearing quartz, dust, etc., from \$13,326,755 to \$15,406,510; printing paper, from \$11,386,845 to \$14,091,662; bacon, from \$3,763,195 to \$11,811,825; cattle, from \$7,906,794 to \$9,267,534; wood pulp, from \$6,364,824 to \$9,266,161; clothing, from \$446,524 to \$7,344,388; coal, coke, etc., from \$4,040,130 to \$4,711,839; sole leather, from \$2,336,491 to \$4,096,081; harness and saddlery, from \$21,-288 to \$3,981,959; settlers' effects, from \$2,841,408 to \$3,-681,709; and lobsters, canned, from \$2,983,987 to \$3,013,782.

BANK CLEARING HOUSE RETURNS

The following are the bank clearing house returns for weeks ended July 15th, 1915, and July 16th, 1914, with

	Week ended	Week ended		
	July 15, '15.	July 16, '14.		Changes.
Montreal			- \$	
Toronto	36,623,246	43,341,914	_	0,718,668
Winnipeg	17,366,483		_	5,744,160
Vancouver	5,020,890	8,444,768		3,423,878
Ottawa	4,032,160	3,876,286	+	155,874
Calgary	2,778,648	4,872,429	_	2,093,781
Quebec	3,156,680	3,441,588		284,908
Edmonton	1,833,414	3,430,012	_	1,596,598
Hamilton	2,738,882	3,034,127	_	295,245
Victoria	1,591,666	2,867,054	_	1,275,388
Halifax	2,091,244	2,007,865	+	83,379
Regina	1,153,550	1,969,555		816,005
London	1,747,230	1,728,319	+	18,911
St. John	1,676,968	1,901,522	-	224,554
Saskatoon	712,005	1,169,224	-	457,219
Moose Jaw	532,873	824,278	_	291,405
Fort William	389,146	832,792	_	443,646
Brantford	512,940	618,143		105,203
Brandon	417,262	421,075	_	3,813
Lethbridge	297,150	368,716	_	71,566
New Westminster	289,755	409,110	-	119,355
Medicine Hat	187,704	383,275	_	195,571
Peterboro	442,338	417,017	+	25,321
Totals	\$133,542,737	\$166,409,972	-\$	32,867,235

Mr. Thos. R. Whitley, western supervisor of the Royal Bank of Canada, has been appointed to have charge of the interests of the Bank in England.

THE HOME BANK

OF CANADA CHARTER 1854

Head Office and Nine Branches in Toronto

Head Office-8-10 King Street West-Toronto Branch

79 Church Street
Cor. Queen West and Bathurst
Cor. Queen Bast and Ontario
Cor. Queen Bast and Ontario
Cor. Queen Bast and Ontario

1871 Dundas St., Cor. High Park Ave.

1220 Yonge Street (Subway), Cor. Alcorn Ave. 2261 Yonge Street, North Toronto, Cor. Eglinton Ave.

THE BANK OF OTTAWA

ESTABLISHED 1874

Capital Paid Up, \$4,000,000. Rest, \$4,750,000. Total Assets over \$50,000,000.

Head Office

OTTAWA, Canada

Board of Directors

HON. GEORGE BRYSON, President; JOHN B. FRASER, Vice-Pres. SIR HENRY N. BATE
RUSSELL BLACKBURN
SIR HENRY K. EGAN

E. C.. WHITNEY

GEORGE BURN, General Manager, D. M. FINNIE, Asst. General Manager. W. DUTHIB, Chief Inspector.

Interest-bearing Deposits received at all of the Bank's 97 Branches.

- THE ---Weyburn Security Bank

HEAD OFFICE, WEYBURN, SASKATCHEWAN

Capital Authorized

\$1,000,000

BRANCHES IN SASKATCHEWAN AT

Weyburn, Yellow Grass, McTaggart, Halbrite, Midale, Griffin, Colgate, Pangman, Radville, Assiniboia, Benson, Verwood, Reddlyn and Tribune.

A GENERAL BANKING BUSINESS TRANSACTED

H. O. POWELL, General Manager

THE QUEBEC BANK

Founded 1818 Capital Authorized \$5,000,000. Capital Paid-up \$2,734,620. Reserve Fund \$1,308,655

DIRECTORS—John T. Ross, President. R MacD. Paterson, Vice-President.
Vesey Boswell, Gaspard LeMoine, Thos. McDougall, G. G. Stuart, K.C.,
J. B. Aldred, Peter Laing, John M. McIntyre.

Head Office: QUEBEC.

General Manager's Office: Montreal B. B. Stevenson, General Manager

This Bank has 60 Branches throughout Canada—28 in the Province of Quebec and New Brunswick. 10 in the Province of Ontario, 22 in Western Canada.

Agents in the United States—Chase National Bank, New York; Girard National Bank, Philadelphia; National Shawmut Bank, Boston; The First National Bank of Chicago, Chicago; First National Bank, Minneapolis; Manufacturers and Traders National Bank, Buffalo; National Bank of Commerce, Seattle; First National Bank, San Francisco. Agents in Great Britain—Bank of Scotland, London. Agents in France—Credit Lyonnais, Paris. 10

ESTABLISHED 1865

Union Bank of Canada

Head Office - WINNIPEG

Paid-up Capital \$ 5,000,000 Reserve . 3,400,000 Total Assets (Over) . . . 80,000,000

BOARD OF DIRECTORS

Honorary President - SIR WILLIAM PRICE President - - JOHN GALT, Esq.

Vice-Presidents

R. T. RILEY, Esq. G. H. THOMSON, Esq.

S. Haas, Esq.

W. R. Allan, Esq. M. Bull, Esq.
Brig.-Gen. J. W. Carson
B. B. Cronyn, Esq.
J. S. Hough, Esq.
F. E. Kenaston, E
Wm. Shaw, Esq.

S. Haas, Esq. J. S. Hough, Esq., K.C. F. E. Kenaston, Esq.

E. L. Drewry, Esq. G. H. BALFOUR, General Manager H. B. SHAW, Assistant General Manager F. W. S. CRISPO, Superintendent of Branches and Chief Inspector

London, Eng., Branches, 6 Princes Street, E.C., and West End Branch, Haymarket, S.W.

THE Bank, having over 320 Branches in Canada extend-THE Bank, having over 320 Branches in Canada extending from Halifax to Prince Rupert, offers excellent facilities for the transaction of every description of Banking business. It has Correspondents in all Cities of importance throughout Canada, the United States, the United Kingdom, the Continent of Europe, and the British Colonies.

Collections made in all parts of the Dominion and returns

promptly remitted at lowest rates of exchange. Letters of Credit and Travellers' Cheques issued available in all parts of the world.

BANK LIMITED, 71, LOMBARD ST., LONDON, E.C.

Subscribed Capital - \$156,521,000 Capital Paid up -25,043,360 Reserve Fund 18,000,000 Deposit & Current Accounts 590,869,295

Cash in hand, &c. - \$173,534,130 Bills of Exchange 67,100,965 Investments 80,667,610 Advances, &c. 297,198,235

THIS BANK HAS OVER 880 OFFICES IN ENGLAND AND WALES.

Colonial and Foreign Department: 17, Cornhill, London, E.C. London Agency of the IMPERIAL BANK OF CANADA.

Paris Auxiliary: LLOYDS BANK (FRANCE) LIMITED, 26, Avenue de l'Opéra. AN ENGLISH BANK CONDUCTED ON ENGLISH LINES. Branches at BORDEAUX, BIARRITZ and HAVRE.

INVESTMENTS AND THE MARKET

News and Notes of Active Companies—Their Financing, Operations, Developments, Extensions, Dividends and Future Plans

Hollinger Cold Mines, Limited.—Mr. P. A. Robbins, the general manager, reports for the four weeks ended June 17th gross profits amounting to \$125,920. The extensions to plant cost \$9,477. The company's assets are given as \$4,370,986, being a surplus of \$1,990,014, less \$720,000 for dividends.

Canadian North Pacific Fisheries, Limited.—The Victoria Whaling Company, headed by Mr. C. Rogers Brown, has been organized and has purchased the assets of the Canadian North Pacific Fisheries, Limited. The new company intends to start operations at once. Considerable activity prevails on the new whaling company's premises in Victoria, where its fleet is getting ready for service.

Mexican Northern Power Company.—At the request of holders of the 30-year first mortgage bonds a protective committee has been organized, consisting of the following: Messrs. E. Hanson, A. Kingman, T. B. Macaulay, S. J. Moore and E. Mackay Edgar. The committee are requesting deposits of bonds on or before October 1st, 1915, with the National Trust Company, Limited, Toronto, Ont., as depositary, or with the Canadian Bank of Commerce, London, England. Negotiable deposit receipts will be issued against deposited bonds. Any bonds deposited with the Canadian Bank of Commerce in London must be stamped with the British stamp duty.

British Columbia Permanent Loan Company.—During the six months ending June 30th the British Columbia Permanent Loan Company's total income was \$120,120, which does not include interest due and accrued amounting to \$61,724.

Eighty per cent. of the total mortgage investments interest chargeable to the six months was collected. After providing for expenses and interest on debentures, bonds, etc., totalling, in all, \$85,695, the sum of \$34,425 remains to the credit of shareholders. Unappropriated profits from 1914 amounting to \$24,600 bring the balance at the credit of profit account to \$59,026, and, after deducting therefrom \$5,313 as interest on terminating stocks, \$53,713 is left for distribution among stockholders. This sum would more than cover the customary dividend, but the directors of the company have paid a dividend at the rate of 5 per cent. per annum and carried forward to the second half of the year the balance, viz., \$31,710. The repayment of over 10 per cent. was made on the bonds issued last November when funds were obtained with which to close out the deposit department. Currency debentures increased from \$169,456 to \$225,390. The permanent capital is now \$922,540 and surplus funds \$754,344.

Shawinigan Water and Power Company.—The completed construction of a transmission line in four months which will link up Quebec with the Shawinigan power, the company having already provided itself with a local distributing centre by securing control of the Dorchester Electric Company, the installation of additional machinery, which will increase the capacity of the Cedars Rapids plant 10,000 to 30,000 horse-power, the building of a tramway system for Three Rivers and its immediate district, and enlargements to be carried out at the plant of both the Aluminium Company and the Canada Carbide Company at Shawinigan, are amongst the developments recently outlined by President Aldred, of the Shawinigan and Cedars Rapids power companies.

The Aluminium Company at Shawinigan, which thirteen years ago was taking only 1,000 horse-power, is now taking 50,000 horse-power from Shawinigan. The Carbide Company is taking 20,000 horse-power against 200 originally, and as a result of plant extensions now being undertaken will need 10,000 additional very shortly.

Mr. Aldred, who is president of both the Shawinigan and the Cedars Rapids companies, which together have an output of about 250,000 horse-power, believes that industrial growth, helped by the large supply of cheap power in the province, will continue irrespective of the war.

Dominion Telegraph Company.—The financial position of the Dominion Telegraph Company as at the close of the year ended June 30th, 1915, and reported at the annual meeting, shows assets totalling \$1,309,612; capital expenditure, \$1,281,819; Toronto, Grey and Bruce Railway Company 1983 bonds, and interest thereon, \$1,595; Canada Permanent Mortgage Corporation, accrued interest, \$234; cash in bank and on hand, \$25,962.

The liabilities are as follows: Capital stock paid up, \$1,000,000; dividends unclaimed, \$2,594; dividend No. 156, payable July 15th, 1915, \$14,000; suspense, \$1,055; and the balance at credit of profit and loss account is \$291,961.

The directors for the ensuing year are Mr. Belvidere Brooks, Colonel Robert C. Clowry, E. Y. Gallaher, Sir John Morison Gibson, K.C.M.G., Mr. Æmilius Jarvis, vice-president; Charles O'Reilly, M.D., Colonel Sir Henry Mill Pellatt, C.V.O., president; Frederic Roper, secretary, and George P. Scholfield.

British Canadian and Ceneral Investment Company.—In May, 1911, the British Canadian and General Investment Company, Limited, offered 350,000 shares for subscription, and in May, 1914, asked for applications for £80,000 5 per cent. convertible first debenture stock at 97 per cent. The company has been doing some general investment business, but the greater part of its capital was placed in Canada through affiliated companies. In 1914 profit decreased owing to (1) the affiliated companies making no distribution of surplus profits, (2) to certain fixed-interest bearing securities deferring the payment of interest in consequence of the war, and (3) to part of the proceeds of the debenture issue being uninvested.

The directors are advised that it is not permissible for the company to distribute profits if there has been depreciation in the capital value of the investments, and as practically all securities have been seriously depreciated by the war, the directors propose that capital should be written down to make good the depreciation and clear off the balance of the issue expenses. The 205,463 shares issued are being written down by 5s. per share, but it is hoped that after the war part of the capital now being written off may be recovered.

BRITISH WAR LOAN

Sir George Paish, who has participated in various conferences at which British war loans were considered, said in an interview that the way in which Great Britain took up the 4½ per cent. loan had even exceeded the hopes of the Government.

"It reflects deeply the loyal sentiment among all Britons," he added. "The British workman of large family and slender means has shown that he is anxious to respond to the call of the Empire for financial aid. Heretofore there has been a feeling that on the call of the Empire its rich men were to do the buying of bonds. This time all were asked to join in, and the man of medium means has bought the war loan as well as the rich investor. It is all a good sign that the Empire is united in the sentiment of a continuance of the war and the providing of sinews with which to carry it on."

The British Dominions General Insurance Company, Limited, a British company now operating under provincial license, has made application for a Dominion license, and it is probable that such license will be issued at an early date.

The tender of the United States Fidelity and Guaranty Company, Limited, submitted by Messrs. Butler, Byers Bros. and Codere, Limited, for Saskatoon's civic employers' liability insurance, was recommended to the council for acceptance by the finance committee.

BANK OF HAMILTON

HEAD OFFICE, HAMILTON

CAPITAL AUTHORIZED CAPITAL PAID UP 3,000,000 SURPLUS

Hon, JOHN S. HENDRIE. C.V.O., President.
CYRUS A. BIRGE. Vice-President.
George Rutherford J. Turnbuil C. H. Newton
C. C. Dalton W. A. Wood Robert Hobson
and J. P. BELL, General Manager.

BRANCHES ONTARIO Moorfield Neustadt

Ancaster Atwood Atwood Beamsville Berlin Blyth Brantford 'East End Burlington Chesley Delhi Dundalk Dundas Dunnville Fordwich Pt. William Georgetown

Mitchell Bradwardine Carberry Carman Dunrea Blm Creek Brandon

Taber

Vulcan

Aberdeen Abernethy Battleford Brownlee Carievale

oxwarren

Cayley Champion Granum

6orrie Grimsby Hagersville
Hamilton
"Barton St.
"Deering
"East End

North End West End Jarvis Listowel Lucknow Midland Milton Milverton

MANITOBA Gladstone Hamiota Kenton Killarney Manitou

SASKATCHEWAN Caron Marquis Dundurn Mawer Melfort Estevan Francis Grenfell Loreburn Stavely

Armstrong Kamloops

Princeton

Miami Minnedosa

Morden Pilot Mound Roland Snowflake

Southampton St. Williams St. Williams
Teeswater
Toronto

"Queen &
Spadina
"College &

New Hamburg
Niagara Palls
Niagara Palls, S.
Oakville
Orangeville
Owen Sound
Palmerston
Pagie Ossingto
Yonge &
Gould
Bathurst
Arthur
Vittoria
West Toronto
Wingham
Wroveter Ossington Paris Port Arthur Port Elgin Port Rowan

Ripley Selkirk | Simcoe Wroxeter

Stonewall Swan Lake Treherne Winkler Winnipeg " Norwood " Princess St.

Saskatoon Stoney Beach Tuxford

BRITISH Vancouver B. N. Vancouver S. Vancouver (Cedar Cottage Penticton Port Hammond

Insurance and Financial Printing

The Job Department of The Monetary Times of Canada will be glad to furnish estimates on all kinds of Printing, such as Annual Reports, Prospectuses, Investment Lists, Descriptive Pamphlets, &c.

Our city traveller will be pleased to confer with you, and furnish estimates.

Telephone M. 7404

Job Department

Monetary Times of Canada

62 Church Street

Toronto

THE

Merchants' Bank

OF CANADA

ESTABLISHED IN 1864

Capital Paid-up \$7,000,000 Reserve Funds 7,245,140

Head Office, MONTREAL Board of Directors:

SIR H. MONTAGU ALLAN, President.
K. W. BLACKWELL, Vice-President.
THOMAS LONG ANDREW A. ALLAN F. HOWARD WILSON
ALEX. BARNET C. C. BALLANTYNE FARQUHAR ROBERTSON
F. ORR LEWIS A. J. DAWES
GEO. L. CAINS
ALFRED B. EVANS

B. F. HEBDEN, General Manager.
T. B. MERRETT, Supt. of Branches and Chief Insp'r

GEO. MUNRO, Western Superintendent.
J. J. GALLOWAY, Superintendent of Alberta Branches.

Inspectors-W. A. MELDRUM C. E. BARTHE F. X. HAHN A. C. PATERSON J. B. DONNBLLY

BRANCHES AND AGENCIES

Huntingdon Lachine Maisonneuve

Mildmay

Mitchell

Shawville Sherbrooke Ste. Agathedes Monts St. Jerome

St. Johns

St. Jovite

Vaudreuil Verdun

St. George St. Thomas

Walkerton Walkerville Wallaceburg Watford West Lorne

Westport Wheatley Williamstown

Windsor

Regina Saskatoon

Shaunavon

Rumsey Sedgewick Stettler Strome

Unity Whitewood

Yarker

St. Thomas
Tara
Thamesville
Thorold | Tilbury
Toronto
'' Parl't St.
'' Dundas St.
'' Dupont and
Christie Sts.
Walkerton

QUEBEC

Montreal, Head Office; St. James St.

1255 St. Catherine St. B.
320 St. Catherine St. W.
St. Denis St.
1330 St, Lawrence Blvrd.
1866 St. Lawrence Blvrd.
672 Centre St.

Beauharnois Chateauguay Bsn.

Napierville Ormstown Quebec St. Sauveur Quyon Rigaud ONTARIO Lucan Lyn Markdale Meaford Galt

Alvinston Athens Belleville Gananoque Georgetown Glencoe Gore Bay Berlin Bothwell Granton Brampton Brantford Bronte Chatham Guelph Hamilton
Bast End
Hanover
Hespeler Chatsworth Ingersoll Kincardine

Clarkson Creer Eganville Elgin Blora Pinch Fort William

Brandon Carberry Gladstone

Chesley

Napanee Newbury Oakville Orillia Ottawa Owen Sound Parkdale Perth Prescott Kingston Lancaster Lansdowne Preston Leamington Renfrew Little Current London London Bast

Macgregor Napinka Neepawa

Sarnia Stratford St. Bugene MANITOBA Oak Lake Starbuck Portage la Prairie Winnipeg Russell Banner

SASKATCHEWAN Probisher

Antler Gainsborough Gull Lake Arcola Battleford Carnduff Humboldt Kisbey

Edgerton Acme Brooks Calgary Camrose Carstairs Castor Chauvin Coronation Daysland Delburne Donalda

Hughenden Islay Killam Lacombe Leduc

Limerick Maple Creek Melville Moose Jaw Oxbow ALBERTA Lethbridge

Edmonton

'Alberta Av.

'Athabasca Av.

'Namayo Av. Olds

Lorraine Mannville Medicine Hat Munson

Okotoks Raymond Redcliff Red Deer

Tofield Trochu Vegreville Viking Wainwright West Edmonton Wetaskiwin

BRITISH COLUMBIA

Chilliwack

New Westminster Sidney Oak Bay Vancou

Victoria Vancouver Hastings St.

NEW BRUNSWICK

NOVA SCOTIA

SUB-AGENCIES—Ontario—Beachville, Calabogie, Frankville, London South, Lyndhurst, Muirkirk, Newington, Pelee Island. Manitoba—Austin, Griswold, Lauder, Sidney. Alberta—Botha, Czar.

NEW YORK AGENCY—68 and 65 Wall Street

BANKERS IN GREAT BRITAIN-The London Joint Stock Bank, Limited TORONTO BRANCHES-A. B. PATTERSON, Manager.

WHAT TRADE BALANCES INDICATE

Gold or Its Equivalent is Brought into Dominion When Figures Are Favorable—Westerner's Analysis of Conditions

The article on "Changing Trade Balances," which appeared in *The Monetary Times* of June 25th, has been much commented on in Eastern Canada, and now from the west comes the following interesting contribution on the topic by Mr. W. Galbraith, Prince Albert, Sask.:—

"If, as Mr. Cringan says, the import figures from the trade and navigation report for March, 1915, are \$455,371,371, and are correct, then those compiled by the weekly bulletin of the department of trade and commerce, and used by The Monetary Times in its article on the Trade Balance must be wrong, and the country's apparent favorable balance of \$16,071,138, as given by said article, is reduced to \$6,071,138. Although the foreign trade of the past year shows a credit balance, still, it cannot be claimed that this wonderful change from previous years is attributable to any superior economic advantages now obtaining in Canada which did not exist before, but is owing largely to the extensive orders from Britain and her allies for all kinds of war munitions, and also to the awakening of Canadian importers to the fact that they had been overloading the country with unnecessary imports. These causes have made the past an exceptional year, but there is no reason for expecting a continuance of such conditions.

"Mr. Cringan's contention that the foreign merchandise exported should not be included in Canada's total exports is wrong. He should remember he was discussing the country's trade balance, and not its domestic production. Does the exporting of this \$52,023,673 of foreign merchandise not relieve Canadian banks of the necessity for providing gold with which to pay the difference between these exports of foreign goods and the credit balance of \$6,071,138, which amounts to \$45,952,535—no insignificant amount?

"Some are artless enough to imagine that a credit balance of trade represents the profits on goods exported. Needless to say, this is not so; it represents nothing more than a balance of trade favorable to the country. That is, a balance on the credit side, which would bring gold, or its equivalent in bills of exchange, into possession of Canada, instead of compelling Canada to export gold, or raise a foreign loan, with which to pay an adverse balance. Adverse trade balances are the cause of depleted financial resources and stringent money conditions, which mean insufficient financial aid with which to carry on the country's domestic trade affairs advantageously; and because of these disadvantages, caused by the lessening of the country's financial facilities, production is reduced and exports are lessened.

The Handling of Production Agencies.

"Prof. Shortt, in his remarks, overlooks entirely this principal and only important effect to the country which is indicated by the trade balance. His remarks on production would have been all right if he had confined them to an explanation of the cause of Canada's inefficacy in industrialism and production, and had he shown how to remedy this great detriment to her progress. There is truth contained in the professor's words, but he is not talking balance of trade, nor has he offered any suggestions how to improve Canadian trade.

"All the physical goods exported, as well as all the services and capital employed in either rehabilitating or producing them, that he speaks of, have already been taken into account in the prices of the products entered for export. This question, therefore, raised by Prof. Shortt, may be dismissed in so far as the balance of trade is concerned.

"What we can learn from the balance of trade is how well or how poorly the country is handling its manufactures."

"What we can learn from the balance of trade is how well or how poorly the country is handling its manufactures and production, but it provides no data of profit or loss in the various elements of foreign trade. It is not a balance sheet. In fact, even although Canada's trade balance has been adverse almost yearly since Confederation, still, notwithstanding these unfavorable conditions, impairing the domestic trade of the country, there are many importers and many exporters who have become wealthy. These results, however, have been caused more by class legislation than by good general conditions resulting from favorable trade balances; and, in consequence, we have alongside of those

especially favored by legislation another most worthy class of producers and industrial workers, who have suffered hardships and injustice.

"We work for a living and what profit we can make. The main idea, therefore, is to produce more than we consume. To be able to accomplish this, in a national sense, we have to be able to compete with the rest of the world. It is because we cannot compete that we fall short in our production, and, consequently, our exports do not provide bills of exchange sufficient to pay for our imports; therefore, we adopt one of two alternatives. We have either to export sufficient gold to pay the shortage caused by the exports of products being insufficient for the purpose, or we have to raise a foreign loan and use that to pay the shortage. Every time that Canada has to pursue either of the foregoing alternatives she impairs her financial status, and, consequently, her power of accomplishment. This makes it more difficult for Canada to increase production and exports, because no additional money is being brought into the country by the foreign trade to keep up the financial status with the natural expansion in industrialism and trade. It is this lack of additional gold supplies not being brought into the country that causes the great strain on the invested capital. This causes money stringency and depreciation in values of investments. High interest rates indicate an unbalanced state of the country's finances, and is derogatory to trade and production. Consequently, production falls short of Canada's big buying ideas, as exemplified by the imports.

Who Will do World's Manufacturing?

"The country in which circulation of currency is greatest—in other words, the country in which interest and discount rates are lowest—that country will do the manufacturing, because the lowest rates are evidence that financial equilibrium is established and maintained; therefore, industrialism and production are quickened because of the greater potency created by the lowest interest and discount rates. It is non-sensical for Canadians to imagine that their manufactures, which are produced under abnormal interest rates—which mean very strained capital conditions—can compete in the world's markets. Canada being a debtor country, the abnormal interest rates alone, which is the chronic condition, should be sufficient to enlighten any business man as to the adverse nature of the country's foreign trade. It does not matter one whit whether imports and exports are correctly tabulated or not, the actual results to the country would not be changed by any omissions.

"Canada's adverse trade balances have followed one another most regularly, with the exception of about three times, in the last fifty years, and the country's foreign indebtedness, which conservative statisticians place at fifteen hundred millions of dollars, is practically made up of an accumulation of years of adverse trade balances. In consequence, we have as a legacy, money stringency, stagnation in business, and unemployment."

MONEY ADVANCED FOR TORONTO TERMINALS

An arrangement has been made for advances of \$4,000,000 by the Bank of Montreal in connection with the new railway terminals at Toronto. This information coming to The Monetary Times, Canadian Pacific Railway officials were asked to confirm. Mr. E. W. Beatty, K.C., vice-president and general counsel of the Canadian Pacific, states that information "as to the concluding of the financial arrangements looking to temporary advances to the Terminals Company, is substantially correct."

There are, however, he added, other matters as yet unsettled, and which the Terminals Company is hurrying to completion.

Contracts for the work were awarded about a year ago, but the financial disturbance created by the war necessitated a postponement of all arrangements. The P. Lyall and Sons Construction Company was the successful tenderer for the larger portion of the work.

The president of the Toronto Terminals Railway Company is Mr. Howard G. Kelly. This company is composed of officials of the railways interested in the terminals.

Murray's Interest Tables

show the interest due on all your investments.

Tables range from $2\frac{1}{2}\%$ to 8% from 1 day to 368 on sums from \$1.00 to \$10,000

IS INDISPENSABLE AS AN OFFICE TOOL-SAVES TIME - ABSOLUTELY CORRECT.

Address orders to

W. MURRAY

ACCOUNTANT Supreme Court of Ontario, Toronto

The National Bank of Scotland

Incorporated by Royal Charter and Act of Parliament. ESTABLISHED 1825

Capital Subscribed..... £5,000,000 \$25,000,000 1,000,000 4,000,000 Paid up 5,000,000 Uncalled 20,000,000 Reserve Fund 900,000 4,500,000

Head Office

EDINBURCH

GEORGE B. HART, Secretary J. S. COCKBURN, General Manager. LONDON OFFICE-37 NICHOLAS LANE, LOMBARD ST., E.C.

JOHN FERGUSON, Manager.

DUGALD SMITH Assistant Manager

The agency of Colonial and Foreign Banks is undertaken, and the Acceptances of Customers residing in the Colonies domiciled in London, are retired on terms which will be furnished on application.

ESTABLISHED 1817

BANK OF NEW SOUTH WALES

PAID UP CAPITAL

RESERVE FUND .

RESERVE LIABILITY OF PROPRIETORS



\$17,500,000.00 \$12,500,000.00 \$17,500,000.00

\$47,500,000.00

\$254,228,600.00

AGGREGATE ASSETS 31st MARCH, 1914 HEAD OFFICE, CEORGE STREET, SYDNEY. LONDON OFFICE, 29 THREADNEEDLE STREET, E.C.

GENERAL MANAGER-J. RUSSELL FRENCH.

The Bank has 347 Branches and Agencies, viz.:—168 in New South Wales, 37 in Victoria, 48 in Queensland, 6 in South Australia, 11 in West Australia, 3 in Tasmania, 57 in New Zealand. 3 in Fiji, 2 in Papua, 1 in London and has Agents and Correspondents all over the world. The Bank collects for and undertakes the Agency of Other Banks and transacts every description of Australasian Banking Business. Wool and other Produce Credits arranged.

CANADIAN FINANCIERS TRUST COMPANY

VANCOUVER, B.C.

as Fiscal Agents for WESTERN CITIES can offer

MUNICIPAL

SECURITIES

both long term Debentures and one to three year Treasury Certificates, to yield over 7 per cent. Commission paid to recognized Bond dealers.

Apply for list of Western Bonds for comparison before buying other securities.

THE ONTARIO LOAN AND DEBENTURE CO.

LONDON

INCORPORATED 1870

Canada

CAPITAL AND UNDIVIDED PROFITS ... \$3,443,000

O DEBENTURES OF THIS COMPANY

-ASSETS \$7,914,000 -

TERM 5 YEARS—PAY INVESTORS

JOHN McCLARY, President.

A. M. SMART, Manager.

The Standard Trusts Co.

346 Main Street, WINNIPEG

J. T. GORDON, Esq., President
(President, Gordon, Ironsides & Fares Co. Ltd.)

Authorized Capital. \$ 1,000,000.00
Subscribed and Fully Paid 750,000.00
Reserve. 450,000.00
Total Assets 16,400,000.00

Acts as Trustee, Executor, Administrator, Guardian, Agent, &c.

Insure your Estate against mismanagement and loss by making your Will appointing this Company your Executor and Trustee. Will forms supplied free. All business of a trust nature transacted.

WILLIAM HARVEY, Vice-President and Managing Director

W. E. LUGSDIN.

Canadian Guaranty Trust Company **HEAD OFFICE: BRANDON**

Board of Directors :

ALEX. C. FRASER, President.

LT.-COL. A. L. YOUNG, Vice-President.

JOHN R. LITTLE, Managing Director.

Hon. George W. Brown, William Ferguson, H. L. Adolph, E. O. CHAPPELL, J. S. MAXWELL, JNO. A. McDonald, G. S. Munro, Wm. Martin, M. P., John E. Smith, F. N. Darke, Alex. A. Cameron, D. A. Reesor.

Acts as Executor, Administrator, Trustee, Liquidator, and in any other fiduciary capacity.

COST OF LIVING HIGHER

Index Number in 1914 was 136.1 Against 135.5 and 134.4 in the Two Previous Years

The prevalence of war during a considerable part of the year 1914 lends a special interest to the report on prices just issued by the Department of Labor. The volume is the fifth annual report on the subject, and known technically as "Wholesale Price in Canada, 1914," though containing also much information as to retail prices. Prices during 1914 from week to week, or from month to month, are given for some 300 commodities representative of production and consumption in Canada, divided into the following groups:-Grains and fodders. animals and meats, dairy products, fish, fruit and vegetables, miscellaneous groceries, textiles, hides, leathers, boots and shoes, metals and implements, fuel and lighting, lumber, miscellaneous building materials, paints, oils and glass, house furnishings, drugs and chemicals, furs, liquors, tobaccos and The report includes also index numbers showing the price movement in each commodity and group back to 1890 and analyses of changes during the year with detailed information as to conditions affecting prices, production, demand, trade conditions, etc.

Findings of the Report.

The opening paragraphs of the report are as follows:—
"The factor which chiefly affected Canadian prices during the year 1914 was the outbreak in August of the great European war. From January until April the general price-level was steady with a slight tendency upward; thereafter there was a decline of two points in the index number, during June and July, the latter being the lowest month of the year. The war, however, at once caused advances of about seven points, and though there was a reaction almost immediately, and although the year ended on approximately the same level as it began, the effect on the average for the twelve months was a rise. The departmental index number (which includes 272 commodities) stood at 136.1 for 1914, compared with 135.5 for 1913, and 134.4 for 1912, these numbers being percentages of the average prices prevailing during the decade 1890-99, the period adopted by the department as the basis of comparison. The point reached in September, namely, 141.3, was the highest recorded by the number since 1890.

The chief increases for the year as a whole appeared in the groups grains and fodder, which rose 14 per cent., animals and meats 6 per cent., woolens 8 per cent., hides 10 per cent., drugs and chemicals 7 per cent. Raw furs declined 33 per cent., fuel and lighting 6 per cent., and cottons 5 per cent. Food prices returned to the high levels that prevailed in the latter part of 1911 and early 1912. Meats were on a high level throughout the year, but showed much weakness in the last three months."

As to Retail Prices.

An appendix to the report gives the average retail prices of some thirty-two articles of food and of coal, wood and coal oil, and the rent of a representative workingman's dwelling in each of the localities of the Dominion having a population of 10,000 and over for each year back to 1910. A statement showing the average weekly expenditure of a typical family of five on these staple commodities gives the cost of a budget of food at \$7.73 as compared with \$7.33 in 1913 and 1912, \$7.13 in 1911, and \$6.95 in 1910. Meat, bread, flour and sugar averaged higher in 1914 than in 1913. Rent averaged \$4.65 per week as compared with \$4.75 in 1913, \$4.60 in 1912, and \$4.05 in 1911 and 1910.

The Okanagan United Growers will ship 35,000 boxes of apples to Australia this year and 9,000 boxes to South Africa.

Over 1,300 licenses for the salmon fishing have been taken out this season in British Columbia. The price set for sockeyes is 35 cents each. All the canneries that were operating last season will again be going, though the pack is expected to be only ordinarily large. A cannery at Eagle Harbor, which was burned, has been rebuilt. Mr. R. Graham, of Belleville, Ontario, who is interested in fruit canning in Ontario, has bought the Scottish-Canadian salmon cannery at Steveston, B.C.

MOND NICKEL COMPANY

Profits Are Nearly Double Those of Two Years Ago— Reorganization of Capital

The profits of the Mond Nickel Company for the year ended April 30th, 1915, were £300,296, an increase over the previous year of £39,000. The company owns nickel and copper mines in the Sudbury district of Ontario where it has smelting works, while it has refining works in Clydach, South Wales. The profits last year were nearly double those of 1911-1912, and are figured after deduction of debenture interest. As, however, the first payment of interest on the new debenture stock became due on the day following the closing of the accounts, no interest on that stock would be chargeable against the past year's profit. Dividend on the non-cumulative preference shares absorbs £31,208, and the distribution of 20 per cent. on the ordinary shares absorbs £165,000. The dividends on the shares representing the old ordinary and deferred shares amount to about £184,000; for the previous year the ordinary and deferred shareholders received £177,975. A sum of £100,000 is carried to reserve, the balance carried forward being nearly £38,000 lower.

Comparison of Results.

The following table shows the results for several years past:—

Year to April 30th. 1913. Profit £201,102 Directors' fees 10,055	1914. £261,145 13,057	*1915. £300,296 15,015
Net profit £191,047 Preference dividend, 7 per cent. 26,367 Ordinary dividend 60,031 Rate per cent. 21 ½ Deferred dividend 40,256 Reserves 56,250	£248,083 27,721 98,875 35 79,100	£285,281 58,036 165,000 20
Balance of year's revenue £ 8,143 Brought forward 41,382	£ 42,392 49,525	£ 37,755 91,917
Carried forward £ 49,525	£ 91,917	£ 54,162

*New company.

Reorganization of Capital.

Twelve months ago it was decided to reorganize the capital and eliminate the deferred shares; this was done by the formation of a new company, in which the debenture stockholders and preference shareholders of the old company received equivalent securities, while the ordinary shareholders were given one 7 per cent. non-cumulative preference share and 1½ ordinary shares for each share held in the old company, and the deferred shareholders of the old company received nine ordinary shares in the new company for each deferred share. In the past financial year £500,000 6 per cent. redeemable debenture stock and £180,000 7 per cent. non-cumulative preference shares were issued, the redeemable debenture stock being offered for public subscription in December last. The new funds were wanted to complete extensions to the works in Canada and in South Wales, to pay off liabilities, and for the general purposes of the company. At April 30th last the capital employed was:—

5 per cent. 1st mortgage debenture stock £375,000 6 per cent. redeemable debenture stock 500,000

7 per cent, cumulative preference shares	\$75,000 500,000 480,000 900,000
Total	\$2,755,000

Writing-Up of Assets,

The largely increased capital has required a writing-up of some of the assets; they have also been rearranged to some extent. Further capital expenditure has been incurred, and the value of shares in associated and other companies has risen from £89,459 to £161,220; this presumably arises through the development of the undertaking of the Lorne Power Company, which has the right to take water power from falls on the Spanish River. Investments apart from the shares mentioned appear at £47,500, and stocks, debtors and cash are all larger; the liabilities to creditors were little more than the cash balances at the date of the balance sheet.

The Hamilton Provident and Loan Society

Capital Subscribed \$2,000,000.00 .. 1,200,000.00 s .. 948,584.06 Capital Paid-up Reserve and Surplus Funds .. Total Assets 4,778,540.90

DEBENTURES issued for term of five years with interest at 4½% per annum, payable half-yearly. The Debentures of this Society are a legal investment for Trust Funds. Correspondence invited.

Head Office, King Street, HAMILTON, Ont.

GBO. RUTHERFORD, President

C. FERRIB, Treasurer

CANADA PERMANENT Mortgage Corporation

Toronto Street

Toronto

Established 1855.

President—W. G. Gooderham.
First Vice-President—W. D. Matthews.
Second Vice-President—G. W. Monk.
Joint General Managers—R. S. Hudson, John Massey.
Superintendent of Branches and Secretary—George H. Smith.

Paid-up Capital \$ 6,000,000.00 Reserve Fund (earned) 4,500,000,000
Investments 32,496,750.55

Deposits Received.

Debentures Issued.

Safety Always

Farm mortgages covering Canadian farm lands are staple securities, both in war times and in times of peace.

The bulk of Huron and Erie assets is composed of such securities.

THE HURON & ERIE MORTGAGE CORPORATION

Head Offices

.... LONDON, Canada

T. G. MEREDITH, K.C.. President

HUMB CRONYN, General Manager

SASKATCHEWAN GENERAL TRUSTS CORPORATION

REGINA, SASK.

Approved by Lieutenant-Governor-in-Council as acceptable for Trust Company purposes within the Province of Saskatchewan

Will act for you in Saskatchewan in any financial or trust business

MAKES A SPECIALTY

of investing clients' funds in carefully selected farm mortgages to yield investor 7½% on agency basis, or 6% with unconditional guarantee of principal and interest.

Correspondence invited.

Reference-Union Bank of Canada

You Need Not Tie Up Your Money

for a long term to get the benefit of 1st mortgage security. We will pay you 5% for any term from one to five years, and deposit with a trustee an ample margin of First Mortgages. No bother about collections.

The Empire Loan Company Winnipeg

The Sterling Trusts Corporation EXECUTORS, TRUSTEES, ETC.

Board of Directors

W. S. DINNICK, President B. D. McCallum, 1st Vice-President JOHN FIRSTBROOK, 2nd Vice-President H. Waddington, Managing Director

N. H. STEVENS, A. H. TASKER, DR. E. JESSOP, M.P.P., WM. McBain, W. L. HORTON, J. W. SCOTT, J. A. McEvoy, ALECK CLARK.

Regina Branch Advisory Board

A. H. TASKER, E. D. McCallum, W. M. MARTIN, M.P., T. J. How, J. F. Anderson, M. B. Peart, A. W. Snider, Chas. Jackson. GEO. H. BRADSHAW, Manager Regina Branch, J. G. LANGTON,

Correspondence Invited

HEAD OFFICE: 80 KING STREET EAST, TORONTO

THE DOMINION SAVINGS AND INVESTMENT SOCIETY

Masonic Temple Building, London, Canada

Interest at 4 per cent. payable half yearly on Debentures T. H. PURDOM, K.C., President NATHANIBL MILLS, Manager

THE TORONTO MORTGAGE COMPANY
Office, No. 13 Toronto Street
Capital Account, \$724,550.00 Reserve Fund, \$500,000.00
Total Assets, \$3,373,658.47
President, SIR WM. MORTIMER CLARK. LL.D., W.S., K.C.
Vice-Pres., WELLINGTON FRANCIS, K.C.
Debentures issued to pay 4½%. a Legal Investment for Trust Funds.
Deposits received at 3½% interest, withdrawable by cheque.
Loans made on improved Real Estate on favorable terms.
WALTER GILLESPIE, Manager

Safeguard Your Dependents

Make your will now, and so insure the administrations of your estate according to your directions. Appoint us your executor. Do not place the burden of onerous duties on a friend. Write for booklet on

The Trusts and Guarantee Company, Limited

Established 1897

43.45 King Street West, Toronto JAMES J. WARREN, President. B. B. STOCKDALE, General Manager

Western Branch: 220 Eighth Avenue West, Calgary, Alta. Public Administrator and Official Assignee for the Wetaskiwin, Calgary, Lethbridge and MacLeod Judicial Districts in the Province of Alberta.

LIABILITIES AND ASSETS OF LOAN AND TRUST COMPANIES IN ONTARIO.

(See accompanying article "Loan and Trust Companies in Ontario.")

LIABILITIES AND ASSETS.	Loan Companies permanent	s having only at stock.	Loan Companies having ter- minating stock as well as permanent stock or having terminating stock only.	ies having ter- ck as well as ock or having stock only.	Loaning Lan	Loaning Land Companies.	Trust C	Companies.	Gran	Grand Totals
	1913	1914	1913	1914	1913	1914	1913	1914	1913	1914
	ن مه	ن ه	చ	ئ چە	· · ·	ڻ ه	oʻ •••	ಲೆ	ن وو	· ·
Capital authorized (permanent) Capital subscribed (permanent) Capital subscribed (terminating)	110,629,102 19 53,568,337 19	106,629,102 19 55,117,547 19	2,153,650 00 886,118 73	1,549,600 00 580,739 81	15,530,000 00 5,655,510 00	15,530,000 00 5,655,510 00	34,300,000 00 17,764,600 00	30,348,900 00	160,459,102 19 79,142,097 19 886,118 73	152,508,002 19 80,958,757 19 580,789 81
LIABILITIES.									ļ , , ,	
Liabilities to Shareholders: Stock fully paid up Prepaid Stock paid up in part Stock fully paid Terminating. Prepaid Instalment stock Reserve fund.	32.833.549 £6 184.431 31 8,320,363 97 21,244,964 78 1,041,994 68	31,164,250 56 89,501 76 11,195,275 53 22,960,541 79 937,540 53	1,453,713 81 361,902 23 550 00 214,132 67 307,601 89 658,000 00 51,264 81	884,200 00 362,596 41 138,411 68 244,901 21 478,756 56 5 33,844 55	3,865,000 00 361,660 16 2,764,408 62 2,764,408 62	3,865,000 00 361,660 16 2,773,666 67 2,773,666 67	12,067,710 95 908,661 18 1,954,060 00 6,900,951 12 6,900,951 12	10.387,552 30 956,425 52 3,807,504 54 7,019,189 62 275,289 42	50.219.974 32 1,093.092 49 10.997.986 86 10.997.986 350 00 214.132 67 307.601 89 31,568,324 52 1,424.326 07	46.301,002 86 1,045,927 28 15,727,036 64 138,411 68 244,901 21 38,232,154 64 1,317,126 59
Contingent fund Unappropriated profits Profits on terminating stock. Other liabilities to shareholders.	1,556,213 66			62,057 92,697 45	837,832 34	889,102 63				
Total liabilites to shareholders	65,322,159 66	69,532,355 31	3,232,044 04	2,303,475 29	7,939,667 59	8,035,874 67	23,176,399 99	23,697,898 18	99,670,271 28	103,569,603 45
Liabilities to the public: Deposits Interest on deposits Debentures payable in Canada. Debentures payable elsewhere. Debentures pods. Interest on debentures and debenture stock. Due on loans in process of completion. Gwing to banks Other liabilities to public.	21,982,964 22 220,247 22 200,247 22 20,763,346 56 75,487,328 64 1,232,405 48 993,907 79 993,907 79 13,195 50 15,108 50 15,108 50	21,737,913 28 425 048 56 21,116,449 50 74,455,333 43 1,262,010 99 949,354 36 69,094 86 69,094 86 822,753 54	324,612 32 11.394 78 2,222,493 30 85,896 67 39,106 27 5,80 00 4,749 77 13,882 06 26,998 22	2,44,994 67 9,864 88 2,150,177 71 38,228 64 1,040 00 5,034 77 2,004 57 51,353 60	445,320 59 3,865 79 908,290 00 1,493,122 14 16,030 06 1,402,397 49	408,245 75 3,669 97 1,459,849 17 1,009,970 40 16,058 29 1,260,663 73 48,000 00 98,901 01	748,156 22 4,543 88 (63,388 09 1,519,155 57 2,886,150 43 2,999,678 56	488 86 47,733 43 47,733 43 2,770,916 56 4,117,736 43	23,501,053 35 240,051 67 23,894,129 86 77,066,347 45 77,066,347 45 1,232,403 92 1,069,327 26 2,939,498 33 8,006,091 41 3,361,515 92	22,391,642 56 438,583 41 24,726,476 38 77,465,323 83 1,282,010 39 1,003,641 29 302,882 06 1,384,793 36 3,083,674 67 4,600,001 48
Total liabilities to public	122,014,166 80	122,864,077 59	2,735,063 39	2,502,698 84	4,372,151 71	4,305,358 32	8,177.082 75	6,936,875 28	137,298,464 65	136,609,010 03
Contingent liabilities		200 miles	N. 1042 C						Orac Contract	
Grand total liabilities to shareholders and public	187,336,326 46	192,396,432 90	5,967,107 43	4,806,174 13	12,311,819 30	12,341,232 99	302,647,245 05	335,636,898 76	508,262,498 24	545,180,738 78
Debts secured by mort- Mortgages of realty. gages of land (Mortgaged land held for sale	151,478,264 41 471,725 77 1,414,023 38	156.290,793 52 246,973 47 1,656,738 39	5,582,365 53 33,391 47 29,949 87	4,310,522 84 41,435 86 16,162 87	1,752,150 75	1,905,919 74	8,345,732 64 317,509 56 395,744 48	7,989,446 77 78,615 38 629,294 27	167,158,513 33 822,626 80 2,061,211 60	.170,496,682 87 367,024 71 2,477,318 14
Debts setured by Municipal debentures and debenture stock Municipal debentures and debenture stock Covernment securities. Shareholders' stock	2,328,879 79		2,602 95	121,540 79		12,000 00	274,432 72 25,000 00	489,199 00 217,198 00		5,219,367 31 217,198 00 902,827 77
Stocks, bonds and securities, other than foregoing. Office premises Freehold land.		15,873,127 79 3,204,534 58 614,195 26	125,653 04 15,174 35 32,296 96	35,116 02 16,309 14 15,054 78		6,699,330 21 20,000 00 2,834,556 17	16, 263,378 24 2,656,078 65 327,041 97	15,757,155 81 2,042,025 88 987,113 02		38,364,729 83 5,282,869 60 4,450,919 23
Office furniture. Cash. Other assets. Balance—profit and loss.	8,106,877 25 154,379 77		7,312 17 81,996 55 6,438 74	6,580 60 204,126 73 2,819 89	699 39 182,171 07 66,799 05 361,660 16	258,330 30 59,680 25 361,660 16	78,199 31 1,831,370 23 888,994 94	45,302 60 1,629,014 68 770,408 05	95,411 37 10,202,415 10 1,116,612 50 361,660 16	10,348,695 54 10,348,695 54 1,574,103 77 361,660 16
Total assets owned beneficially	187,336,326 46	192,396,432 90	5,967,107 43	4,806,174 13	12,311,819 30	12,341,232 99	31,353,482 74	30,634,773 16	236,968,735 93	240,178,613 48
Assets not owned beneficially							271,293,762 31	305,002,125 30	271,293.762 31	305,002,125 30
Crand total of assets	187,336,326 46	192,396,432 90	5,967,107 43	4,806,174 13	12,311,819 30	12,341,232 99	302,647,245 05	335,636,898 76	508,262,498 24	545,180,738 78

LOAN AND TRUST COMPANIES IN ONTARIO

Grand Total of Assets Exceed Half a Billion Dollars-Mortgage Investments

The debentures payable in Canada of loan and loaning land companies, doing business in Ontario, in 1914 increased from \$23,894,129 to \$24,726,476. Comparatively few of these debentures are held in the Dominion. This is elicited from the annual report for 1914 of the Ontario registrar of loan corporations. Debentures payable outside of Canada, largely in Scotland, increased from \$77,066,347 in 1913 to \$77,465,323 in 1914. There was also in existence at the end of last year \$1,262,010 debenture stock. The interest on these securities for the one year amounted to \$1,003,641. Among other liabilities to the public are due on loans in process of completion, \$302,862 in comparison with \$1,069,327 in the previous return; borrowings on mortgages and on other securities, which in 1913 were \$2,939,498, dropped last year to \$1,-334.793; owing to banks, \$3,083,674; and miscellaneous liabilities, \$4,600,000. These four accounts include the figures of the trust companies also.

Trust Companies' Liabilities.

The trust companies alone have in addition contingent liabilities; these in 1913 were \$271,293,762, and last year the total was \$305,002,125. The total liabilities of the various classes of companies are as follow:—

Class.	liabilities—1914.
Loan companies (permanent stock) Loan companies (having terminating	
Loaning land companies	12,341,232

The grand total of liabilities to the shareholders and the public of all these companies doing business in Ontario is \$545,180,738. These corporations carry a large amount on deposit, a total of \$22,391,642 in 1914, compared with \$23,501,053 in 1913. The loan companies having only permanent stock account for the bulk of the deposits, the figures being \$20,361,768 in 1912, \$21,982,964 in 1913, and \$21,737,913 in 1914.

Capital Stock Figures.

The liabilities to shareholders alone in the case of permanent stock loan corporations is \$69,532,355 and of terminmanent stock loan corporations is \$69,532,355 and of terminating stock concerns, \$2,303,475, while for loaning land companies, the amount is \$8,035,874, and for trust companies, \$23,697,898. The reserve fund of loan, loaning land and trust companies aggregates \$33,232,154. This compares with capital stock fully paid of (permanent) \$46,301,002 and (terminating) nil. The prepaid terminating stock totals \$138,411, and the instalment stock, \$244,901. The loan, loaning land and trust companies authorized capital permanent ing land and trust companies authorized capital permanent stock totals \$152,508,002, of which \$80,958,767 is subscribed. The terminating capital stock subscribed is \$580,789.

Details of Assets.

Turning to the companies' assets, it is found that the total debts of all these companies, secured by mortgages of land, amount to over \$170,000,000, divided as follows:-

	Mortgages of realty.	Mortgaged land held for sale.
Loan companies (permanent stock)		\$246,973
ating stock)	4,310,522	41,435
Loaning land companies Trust companies	1,905,919 7,989,446	78,615

The interest on these sums approximates \$2,477,318. The companies of the various classes noted have also as assets debts secured in various ways and amounting to over \$44,-000,000. They are divided as follows:—Secured by municipal debentures and debenture stock, \$5,219,367; government securities, \$217,198; shareholders' stock, \$902,827; other stocks, bonds and securities, \$38,364,729. Office premises are valued at \$5,282,869. The total assets, owned beneficially, of the loan, loaning land and trust companies transacting business in Ontario, amount to \$240,178,613, and those not so

owned, to \$305,002,125, a grand total of assets of \$545,180,738. The accompanying table gives further details of the returns

of the various companies for 1914.
Under the heading "borrowed money" in the receipts and expenditures, the amount in 1913 was given at \$10,062,667, and in 1914, \$100,140. The large decrease in this item has excited much comment. An examination of the detailed returns shows that the decrease is accounted for by a loan to the British Empire Trust Company, which has now been repaid.

WINNIPEC-SELKIRK RAILWAY BOND ISSUE

An order has been issued by public utilities commissioner Robson authorizing the Winnipeg, Selkirk and Lake Winnipeg Railway Company to issue bonds to the extent of \$1,400,000.

The proceeds of the bonds are to be used for the purpose of putting the Winnipeg, Selkirk and Lake Winnipeg and the Winnipeg Electric Railway on separate footings. The first-mentioned company owes the Winnipeg Electric the sum of \$0,40,000, for money advanced. The order of Judge Robson's will enable the suburban company to reimburse the Winnipeg Electric. The order was made upon the application of the Winnipeg-Selkirk, a statement having been filed by that company on May 31st last. It is ordered that the company undertake, as a term of this order, to account to the public utilities commission for the disposition of the proceeds of the \$1,400,000 bond issue, and that the bonds shall not be sold at a less price than 85. The order is made subject to the approval of the shareholders of the company, authorizing the bond issue.

The present bond issue of the Winnipeg, Selkirk and Lake Winnipeg Railway Company is \$400,000. These bonds were issued in 1903. They bear 5 per cent, interest and are redeemable in 30 years from date. The bond issue was limited under the former arrangement to \$20,000 per mile of single track. The issue of \$400,000 will be consolidated with the new issue. The paid-up stock of the Winnipeg-Selkirk Company is only \$111,500. The mileage of the company is approximately 40.

HOTEL BOND ISSUE

A block of \$300,000 6 per cent. mortgage serial gold bonds of the Hamilton Hotel Company, Limited, is being offered by Messrs. Morgan, Dean, Rapley and Company, Hamilton. The price is one which will yield 634 to 7 per rent. The bonds are secured by a mortgage on the property of the Hamilton Hotel Company, Limited, known as the Royal Connaught Hotel, Hamilton, valued at approximately \$1,200,000. This hotel is fireproof, has 250 rooms, and will be operated under the direction of the United Hotels Company. pany, a \$2,000,000 corporation, controlling and operating eleven hotels in United States cities about the size of Hamilton. The income from the lease of the hotel amply provides, it is stated, for all the interest charges and redemption of the bonds as they mature.

The directors of the company are as follow: Sir John M. Gibson, president, ex-Lieutenant-Governor of Ontario; H. L. Frost, vice-president, president Frost Wire Fence Company, Limited; G. H. Levy, secretary-treasurer; C. S. Wilcox, president Steel Company of Canada; Cyrus Birge, vice-president Steel Company of Canada; H. H. Biggert, general manager International Harvester Company; A. C. Dann, general manager Oliver Plow Company; Col. J. R. Moodie, president Dominion Power and Transmission Company; R. L. Innes, secretary-treasurer Dominion Canners; A. W. Day, manager T. C. Watkins, Limited; Wm. Southam, sen., president Spectator Printing Company; F. W. Rockwell, vice-president United Hotels Company; F. A. Dudley, president United Hotels-Company; Paul J. Myler, vice-president Canadian Westinghouse; Robert Hobson, managing director Steel Company of Canada. The directors of the company are as follow: Sir John M. Company of Canada.

The Saskatchewan Mortgage Corporation has changed its name to the Saskatchewan Mortgage and Trust Corporation, Limited. This company has been given authority by the Saskatchewan legislature to do a general trust business. The company's head office is in Regina.

BROKERS CRITICIZE MUNICIPAL STATEMENTS

Mr. Vere C. Brown Urges Western Borrowers to Clear Up Old Loans and Show Clean Sheet

For a market for Canadian government and municipal debentures it seems altogether probable that during the next few years we will have to look largely to the United States, and as municipal investment houses there are disposed to be more critical of the financial statements of municipalities than some British and Canadian houses have hitherto been, it is necessary that our western municipalities should set about putting their houses in order with the least delay, if they are not to be hampered later on in borrowing money for necessary works, was the message of Mr. Vere C. Brown, of the Bank of Commerce, to the Union of Saskatchewan Munici-

palities at the meeting at Humboldt.

It is generally admitted that western urban municipalities have been spending money on improvements of various kinds greatly in anticipation of further development. The result in most cases is a debenture indebtedness per capita much heavier than it ought to be. As far as the principal cities are concerned, financial authorities are not disposed to take the view that extravagance in capital expenditures has been carried far enough to endanger solvency, particularly having regard to the further development which must take place with the settlement of the land. Liberality of expenditure has been sufficiently marked to materially lower the prices at which further debenture issues will be marketable, and their saleability even at the lower levels will be dependent on the ability to convince investors, in the first place, that municipalities have not already got beyond their depth, and, in the second place, that as to the future they are going to profit fully by past experience.

Must Collect Taxes.

With regard to the first point, until our next period of growth sets in, a somewhat burdensome rate of taxation will be necessary in our cities. And the ability not merely to levy taxes, but to collect them with sufficient promptness to permit of each year's obligations being cleaned up at the proper time, will have to be demonstrated. The citizens have been living under lax legislation in the matter of tax enforcement, and ratepayers have been encouraged to regard taxes as one of the last items of expense to be met instead of one of the first. This has to be reversed. Each municipality owes it to the country at large to maintain its credit on the highest possible level, and this cannot be done where taxes are permitted to run in arrears to the extent which is now common. The provincial government of Saskatchewan is to be applauded for legislation providing for a tax sale at November 1st each year as to all taxes unpaid up to the preceding December 31st, and it may be hoped that this will furnish an effective remedy for existing conditions.

Then the work of the local government board affords ground for the expectation that in future it will not be possible for any municipality to enter upon a policy of capital expenditure beyond what is warranted on a conservative view of actual needs. The commissioners have properly been granted wide powers of supervision over such expenditures, and this fact is certain to prove of advantage to the credit of the securities of Saskatchewan municipalities. The maximum limits of the debenture borrowing powers of municipalities as defined by the statutes should be considerably reduced, so that the entire responsibility for maintaining the solvency of municipalities shall not be imposed upon the

commissioners

Smaller Debt Limitation Suggested.

A debt limitation of 20 per cent. of the assessed valuation existing in some provinces is too high, particularly in a new and rapidly developing country subject to periods of inflation of real estate values

With regard to the limit of time within which debentures should be drawn to mature, Mr. Brown quotes from an article by Mr. W. E. McGregor in the 1914 Monetary Times

Annual:

"A debenture issued for public parks might have a long period to run to maturity, say 30 or even 50 years; a waterworks bond might mature at any time within 30 years (I think 30 years is a sufficiently long time for a bond of this class to be outstanding, as a waterworks system should, if properly managed, within 30 years be able to pay, out of the

revenue of the water tax, a sufficient amount to operate the property, maintain it, pay interest charges and sinking funds to pay for the system); school houses, city halls and other public buildings might have a maturity of say 20 years, but not longer; permanent sewer systems, say 30 years or less; electric light plants and distributing systems, 20 years or less; temporary improvements, like public buildings or school house furnishings, street paving, sidewalks, etc., should mature earlier than the average life of these improvements."

Expenditures for waterworks systems in small places have proved a source of embarrassment in more than one instance. No such outlay should be permitted until it could be shown to the satisfaction of the commissioners that the revenue derivable therefrom would be sufficient to meet the interest on the relative debt and provide a reasonable annual

contribution to a sinking fund.

Begin the Year Right.

In connection with the levy and collection of taxes, there is one important matter in respect of which an amendment of the Saskatchewan municipal act is called for, and that is the date for the preparation of the assessment rolls. the Saskatchewan city act appeals against assessment need not be disposed of until April 10th. This means that the striking of the tax rate must be delayed until nearly a third of the year has elapsed, while a programme of current expenditures has been pursued in the interval without exact knowledge of what rate of taxation would be required to meet such expenditures. This is unsatisfactory, as apart from other important considerations, a lack of definite information respecting the year's tax levy, etc., is calculated to embarrass a municipality in arranging for necessary banking accommodation.

Is there any reason why appeals should not be disposed of so as to permit of the assessment rolls being completed by December 31st, so as to be ready at the turn of the year for the new finance committee?

Balance Sheet and Assessment.

Promptness is also called for in the preparation of the annual statement of assets and liabilities as at December 31st, and a date should be fixed by the municipal act providing for the completion of this statement not later than January 31st.

With a new balance sheet and revised assessment rolls in hand, the municipal authorities would be enabled to prepare the year's estimate, fix the rate of taxation, and complete their banking arrangements early in February. In view of the earlier date at which the tax rate would then usually be fixed it might be advisable to give councils power to increase the rate to some extent at any time before the

issue of the tax notices.

In the matter of the date for payment of taxes, experience in the east has shown that in every municipality there is a considerable percentage of ratepayers who would be prepared to make an earlier payment of taxes provided an adequate discount were allowed; and the financial position of a good many western urban municipalities would be appreciably eased if provision were made for a payment of taxes in two or three instalments: July 1st to October 1st, or July 1st-September 1st-November 1st, subject to an attractive discount for prompt payment at these dates.

Bank Loans Overlap.

The usual situation in connection with finances of western municipalities, both urban and rural, is one where bank loans of one year heavily overlap those of another, owing to the large percentage of taxes allowed to run in arrears. It is to be expected that whatever amendments are made to the tax enforcement clause of the municipal act a certain proportion of taxes will have to be carried in arrears over the year-end by every municipality, but a municipality should aim to so shape its finances as to be able to carry such arrears of taxes and at the same time effect a clean-up of all its own floating liabilities at the year-end. In order to accomplish this the tax levy for three or four years should be fixed at a level in excess of the actual requirements until a surplus has been created sufficient to offset the average amount of taxes having to be carried in arrears at the yearend. A good many municipalities have been pursuing this policy latterly, but as the municipal act does not expressly authorize a tax levy in excess of actual requirements, the situation has had to be met by the roundabout method of preparing estimates of expenditures at figures beyond what

THE TORONTO GENERAL TRUSTS CORPORATION

Solicits appointment to act as Executor, Trustee or Financial Agent. Over thirty-four years' experience assures efficient service.

HON. FEATHERSTON OSLER, K.C., President

J. W. LANGMUIR, Vice-President A. D. LANGMUIR, General Manager
HON, J. J. FOY, K.C., Vice-President W. G. WATSON, ASST. General Manager

Capital and Reserve, \$3,100,000.00. Assets, \$67,421,090.99.

TORONTO OTTAWA WINNIPEG SASKATOON

Montreal Trust Company

CAPITAL

Subscribed, \$1,000,000.00; Paid-up, \$984,016.67 Rest \$650,000.00

DIRECTORS

SIR HERBERT S. HOLT, President

ROBT. ARCHER, Vice-Pres.
Sir W. M. AITKEN, M.P.
J. E. ALDRED
A. J. BROWN, K.C.
FAYETTE BROWN
GEO. CAVERHILL
C. A. CROBBIE

ROBT. HON. N. CURRY
HON. R. DANDURAND
F. P. JONES
WM. MOLSON
MACPHERSON
C. E. NEILL
C. A. CROBBIE GEO. CAVERHILL C. A. CROSBIE

HUGH PATON
B. L. PEASE
JAMES REDMOND
F. W. ROSS
HON. W. B. ROSS
A. HAIG SIMS
STUART STRATHY

V. J. HUGHES, General Manager

MONTREAL

HALIFAX

TORONTO

VANCOUVER

The Fidelity Trust Co.

HBAD OFFICE

Union Trust Building

WINNIPEG

Capital

\$1,000,000

CHAS. M. SIMPSON, President and Managing Director W. L. PARRISH, Vice-President

R. S. EWING, Secretary

TRUST FUNDS CAREFULLY INVESTED

DIRECTORS

H. H. Beck W. H. Fares Thorval Slagsvol W. L. Parrish
A. J. Keith
T. B. Keith
Frederick C. Leonard I. K. Kerr

The Union Trust Company, Limited

Head Office and Vaults

Temple Building

Toronto

Branch Offices WINNIPEG, MAN. LONDON, ENG.

 H. F. GOODERHAM
 President

 HON. E. G. STEVENSON
 .1st Vice-Pres.

 H. S. STRATHY
 .2nd Vice-Pres.

 H. H. BECK
 Chairman of Board

 J. M. McWHINNEY
 General Manager

Chartered Executor, Administrator, Trustee, &c.

WRITE FOR INFORMATION

Capital Paid-Up \$ 1,000,000 Estates and Agencies.....

Chartered Trust and Executor Company

(Formerly The Title and Trust Company)

Is authorized to act as Administrator, Receiver, Executor, Liquidator, etc., without giving security.

An estimate of the Company's charges for acting in any Trustee Capacity will be gladly given. Enquiries solicited.

Board of Directors

B. F. B. Johnston, K.C., President. Hon. W. A. Charlton, W. J. Gage, Noel Marshall, Vice-Presidents. Geo. H. Hees, W. K. George, W. R. Hobbs, Jas. B. Tudhope, R. Wade, Jacob Kohler, A. McPherson. D. B. Hanna. John J. Gibson, Managing Director.

Chartered Trust and Executor Company Traders Bank Building

THE ROYAL TRUST COMPANY

EXECUTORS AND TRUSTEES HEAD OFFICE, MONTREAL

Capital Pully Paid - \$1,000,000 Reserve Fund - \$1,000,000

BOARD OF DIRECTORS

H. V. Meredith,

President Sir Wm. C. Van Horne, K.C.M.G.

Vice-President

TORONTO BRANCH Bank of Montreal Bldg., Yonge and Queen Streets.

BRUCE L. SMITH.

SIR H. MONTAGU ALLAN

SIR H. MONTAGU ALLAN
R. B. ANGUS
A. BAUMGARTEK
A. D. BRAITHWAITE
H. R. DRUMBOND
C. B. GORDON
HON. SIR LOBER GOUIR, K.C.M.G.
B. B. GREMSHIELDS
C. R. HOSMER
SIR W. C. MACDONALD
HON. R. MACKAY
SIR T. G. SHAUGHREESY, K.C. V.O.
SIR FREDERICK WILLIAMS-TAYLOR

Manager

5% DEBENTURES

For a limited time we will issue debentures bearing 5% interest payable half-yearly

The Dominion Permanent Loan Company

12 King Street West, Toronto
HON. J. R. STRATTON, President F. M. HOLLAND, Gen. Manager

The Canada Standard Loan Co. \$100 BONDS ISSUED

A convenience to investors of small means. Particulars and Interest rates on application.

J. C. KYLB, Manager, 428 Main Street, Winnipeg

HE law recognizes a difference between even the most upright personal administrator, and the properly-constituted corporation whose business is administration, and whose financial resources are beyond question.

A Trust Company as Administrator is released from the necessity, under which a personal administrator remains, of giving security for twice the value of an estate to be adminis-

Write for Folder: - "By Way of Comparison."

National Trust Tompany

Capital Paid-up, \$1,500,000

Reserve \$1,500,000

18-22 KING STREET EAST, TORONTO.

they are really expected to reach. It would be desirable to have the act amended to empower the levy of an additional tax, say up to some stated number of mills per annum for the creation of a surplus sufficient to offset taxes which have to be carried in arrears over December 31st.

The subjoined arrangement of the figures respecting the current revenues and expenditures of a small municipality will serve as an illustration of a common situation

among western municipalities:-

Cash on hand from current revenues at January 1st, 1915 Total taxes in arrears at January 1st, 1914 Total tax levy for 1914	\$ 290
Less total taxes collected in 1914 Taxes in arrears at January 1st, 1915 Revenues due from other sources	12,600
Total liquid assets Due bank on current expenditure account Other floating liabilities	8,000

In the above case it is clear that a liquid surplus of about \$13,000 is called for, instead of one of \$3,000, to enable the municipality to show a clean sheet as regards floating liabilities at the end of its financial year.

Liquid surplus\$ 3,049

No Floating Liabilities.

It is a sound banking principle, and one that is likely to be more closely adhered to in the future than in the past, that the borrowings of one year should be cleaned up before loans for a new year's expenditures are entered upon. Apart from this aspect of the matter, however, it should be borne in mind that in a case where a municipality has a somewhat large debenture indebtedness, criticism on the last-mentioned score is apt to be lessened where a clean sheet as to floating liabilities can be shown notwithstanding the existence of considerable arrears of taxes.

HUDSON BAY INSURANCE COMPANY

In connection with the Hudson Bay Insurance Company's changes, reported in a previous issue of *The Monetary Times*, the new board of directors will include Mr. William Mackay, manager for Canada of the Royal and Queen's insurance companies, who will now become president of the Hudson Bay Company. Mr. Fred. W. Walker, who has been branch manager of the Royal Company in Vancouver, becomes vice-president and manager of the Hudson Bay Company; Mr. George Chappell, of the Royal Company, Liverpool; Mr. J. H. Labelle, assistant manager of the Royal Company, Montreal.

The British Columbia directors are: Mr. D. G. Marshall, of Messrs. Davis, Marshall and Macneill, barristers; Mr. George Trorey, managing director of Henry Birks and Sons; and Mr. D. M. H. Barker, president of the British Columbia Packers. Messrs. Arthur Huddell, Calgary; John Pickering, Winnipeg; and Percy J. Quinn, Toronto, branch managers, are also included on the board of directors. Mr. F. J. Walker is secretary.

The Hudson Bay Insurance Company was first established in 1905 at Moose Jaw, Saskatchewan, and in 1908 the head office was moved to this city. The company erected its own building at Vancouver.

The Royal Insurance Company was established in 1845 at Liverpool.

The King-Beach Manufacturing Company have started making jams, etc., at Mission City, B.C., in the premises formerly occupied by the Kootenay Jam Company.

Mr. J. M. H. MacLeod, general manager of the Canadian Northern Railway, has stated that Canada's third transcontinental will be completed and ready for operation in September, though the line may not be opened at once, and will not be until such times as prospective business warrants.

FIELD CROP AREAS

Wheat is 18 Per Cent. More Than Area Sown and 26 Per Cent. More Than Area Harvested Last Year

The census and statistics office reports finally on the areas sown to field crops for the season of 1915, and on their condition at the end of June. Estimates of the number of farm live stock are also given.

The areas sown to field crops, preliminary estimates of which were given a month ago, are now after conclusion of the sowing season definitely reported to be as follows:—Wheat 12,986,400 acres, which is nearly 18 per cent. more than the area sown, and 26 per cent. more than the area harvested for 1914; barley, 1,509,350 acres, compared with last year's harvested area of 1,495,600 acres; oats, 11,365,000 acres, against 10,061,500; hay and clover, 7,875,000 acres, against 7,997,000; buckwheat, 343,800 acres, against 354,400; flaxseed, 1,009,600 acres, against 1,163,000; corn for husking, 253,300 acres, against 256,000; corn for fodder, 343,400 acres, against 317,000; potatoes, 478,600 acres, against 475,900; and turnips, etc., 172,700 acres, against 175,000 acres. In the three Northwest provinces the estimated areas sown to wheat are 11,744,700 acres; to barley, 962,000 acres, as compared with the harvested areas of last year, namely, wheat, 9,335,400; barley, 936,000; oats, 5,353,000, and flax, 1,157,000 acres. More than half the total area under wheat and 80 per cent, of the area under flax is reported from the single province of Saskatchewan.

Condition of Field Crops.

Correspondents state that in the Maritime provinces the weather during June was cold and wet: growth, therefore, was rather backward. The hay prospects were, however, excellent. In Quebec the grain crops were good, but the weather had been dry and cold. In Ontario all crops, especially fall wheat, looked well, but the hay crop was light. In the Northwest provinces the condition of the grain crops continued to be generally favorable. Frosts, however, about the middle of June caused a temporary set-back. In Northern Alberta there had been too much rain, but in southern Alberta the promise was for good grain crops. Conditions in British Columbia were generally favorable.

Expressed numerically the condition of the principal grain crops continues to be excellent. To wheat, rye, barley and oats, are all assigned points exceeding 90 per cent. of a standard of 100 as representing a full crop. Assuming that conditions up to the time of harvest be fairly normal, the indications at the end of June are for yields per acre in excess of the average of the six years, 1908 to 1914, by 16.6 per cent. for fall wheat; 5.5 per cent. for spring wheat; 8.3 per cent. for all wheat; 7.5 per cent. for rye; 3.7 per cent. for barley, and 3.6 per cent. for oats. Not since the present Canadian crop reporting system was instituted in 1908 have the grain crops at the end of June presented so favorable an appearance, and this fact, coupled with the large increases in the areas sown causes the outlook to be highly promising.

Numbers of Farm Live Stock.

It is estimated from the report of correspondents that the numbers of farm live stock in Canada at June 30th were as follows:—Horses, 2,996,099; milch cows, 2,666,846; other cattle, 3,399,155; all cattle, 6,066,001; sheep, 2,038,662; swine, 3,111,900. As compared with 1914 these figures represent increases of 48,361 horses, 35,624 other cattle, and 29,184 all cattle, but decreases of 6,440 milch cows, 19,383 sheep, and 322,361 swine.

It is estimated that 175,000 people from the United States annually visit the Canadian national exhibition. This year, owing to the disturbed conditions abroad, it is expected that the number will be considerably swelled. Everything that Canadians make mine or grow is exhibited each year at the exhibition. The smallest attendance of any one day in 1914 at the exhibition was 21,000; the largest, 135,000. All railways in the United States and Canada give special rates and run excursions to the exhibition. The government of every province in the Dominion is represented; every district will have its own special exhibit.

Municipal Debentures

The essential features of a sound investment are:-

Absolute Safety of Principal Regularity of Interest Payment Attractive Yield Marketability

The better grade Municipal Debentures, which embody these characteristics are now obtainable to yield from

5°, to 6%

Write for our selected List of Offerings

Wood, Gundy & Company

C.P.R. Building, Toronto

London, Eng.

Saskatoon.

CANADIAN BONDS
AND DEBENTURES
Bought, Sold and Appraised

W. GRAHAM BROWNE & Co. 222 St. James Street ... MONTREAL

We Own and Offer the Following Canadian

MUNICIPAL DEBENTURES

		CILLO
City of Toronto City of Galt	Maturity Jan. 1, 1955 Jan. 1, 1955	Income Yield 4.90%
City of Galt	Jan. 1, 1935	5 1-16% 5 1-16%
County of Elgin Township of Saltfleet	July 1, 1925	5 1-16%
(Wentworth County) Waterloo, Ont	April 12, 1916-1927	51/8% 51/4%
Town of Sudbury, Ont. Rural Municipality of	June 1, 1919-1925	534%
Fort Garry (Man.)		6%
Town of Estevan, Sask.	Dec. 1, 1915-1943	63/4%
Full Partic	ulars on Request	

A. H. MARTENS & COMPANY
Royal Bank Building, Toronto, Can. 60 Broadway, New York, N.Y

BONDS FOR INVESTMENT

OUR CURRENT LIST OF OFFERINGS CONTAINS PARTICULARS OF MUNICIPAL DEBENTURES YIELDING FROM 5% TO 7%. FULL INFORMATION IS GIVEN OF SUCH SECURITIES AS,

PROVINCE OF SASKATCHEWAN
CITY OF LONDON, ONT.
CITY OF QUEBEC, QUE.
CITY OF VANCOUVER, B.C.
CITY OF PORT ARTHUR, ONT.
TOWN OF WALKERVILLE, ONT.
CITY OF MERRITT, B.C.

AND MANY OTHERS. WE SHALL BE PLEASED TO FORWARD A COPY UPON REQUEST.

ÆMILIUS JARVIS & CO.

INVESTMENT BANKERS
ESTABLISHED 1891

JARVIS BUILDING, TORONTO, ONT.

INSURANCE DEPARTMENT'S RECENT RULING

British Columbia Agents of an English Company Analyse the Position

Writing The Monetary Times with regard to the recent ruling of the insurance department at Ottawa, which was printed in full in these columns last week, Mr. F. W. Rounsefell, managing director of Ceperley, Rounsefell, Limited,

Vancouver, B.C., says:—
"Superintendent Finlayson proposes to change the present regulations in such a manner that serious loss and great inconvenience will result to those companies who at present report their business to England and points in the United States. In a copy of a memorandum which has been sent to me by the manager of the Phœnix Assurance Company, Limited, of London, at Montreal, I find that Superintendent Finlayson states that it is necessary for the verification of the statement that the entire income of the company in Canada shall pass through the chief agency and that all payments for losses and other expenses in Canada shall be made from the bank account of the chief agent or from funds under his control. For this purpose all agents' remittances shall be made to the chief agent, together with reports containing details of the policies in respect of which the remittances are made sufficient for the calculation of the reserve of unearned premiums. It is not necessary for the purpose of verifying this part 'of the statement that the daily reports of written and cancelled be made to the chief agents. These may, if desired, be made to the head office. The monthly or other statements, however, showing how the remittances are made up should be made to the chief agent. In order that the expenditure of the company in Canada may be checked, it is necessary that cheques drawn in payment of losses, expenses and other disbursements in Canada, whether drawn in Canada or at the head office, should operate on the bank account of the chief agent, or on accounts under his control so that the entire expenditure in Canada can be traced through the records of the chief agent.

As to Issue of Cheques.

"Apparently, however, Superintendent Finlayson has reconsidered the portion of his memorandum that applies to the banking regulations as in a copy of his letter of June 15th to Mr. Paterson, manager of the Phœnix at Montreal, he points out that the disturbance in the business occasioned by the proposed change would not be so great as anticipated and that it would not be essential that the cheques for the whole Dominion be issued from one point. What the department asks is simply that the agents in British Columbia report to the Montreal office as chief agents for Canada instead of to the head office of the company and that the British Columbia agents be under the control of the Montreal office in the same way as they are now and the control of the Montreal office. in the same way as they are now under the control of the head office. Whatever powers might properly be given to the general agents by the head office might be continued to be exercised by the general agents in British Columbia, but monthly reports and remittances which are now sent to the head office of the company should be sent to the company's chief agency; cheques in payment of losses may be issued by the company's general agents, but the cheques should operate either on the chief agency account, or on an agency account under the chief agent's control.

Will Upset Conditions.

"To sum up the matter, Superintendent Finlayson's ruling will mean the placing of the control of the whole of the fire insurance business of Canada through one chief agency, and except in a few isolated cases the chief agency must necessarily be in eastern Canada owing to the large volume of business carried in the east. This means upsetting conditions that have existed, particularly in British Columbia, where for many years a number of English and United States companies report their business to San Francisco or direct to England. I understand also a number of other companies report to Chicago and other points in the United States. These companies will be obliged to completely change their present arrangements if Superintendent Finlayson's requirements are carried out.

"I think it as well to give this information as while I propose to place our position as general agents of the Phœnix before you, at the same time the same condition exists with a great number of other companies. For nearly 30 years we have represented the Phœnix Assurance Company, Limited. for British Columbia, reporting our business and dealing directly with the head office in London, and holding a power of attorney from the company. Subject of course to instructions received from the head office the policy of the company in British Columbia has been entirely in our control. settlement of all losses is in our hands, and the funds of the company are deposited to their credit in a chartered bank and payments made from this account under power contained in our power of attorney.

Makes an Awkward Position.

"Superintendent Finlayson suggests in his memorandum and letter to Mr. Paterson that whatever powers might properly be given to general agents by the head office might continue to be exercised, but you will note also that he distinctly states the Phænix of London British Columbia agents are to be under the control of the Montreal managers. In other words he is proposing the impossible, as while we are on most friendly terms with the Phœnix of London managers at Montreal, the company's operations in British Columbia could not be in our control, and at the same time in the control of the company's managers at Montreal, as differences of opinion would be bound to arise from time to time in which either we or the company's managers would be obliged to give way.

"Under the circumstances, while on the face of it, those not conversant with the conditions may agree with Superintendent Finlayson in his opinion that the disturbance in the business occasioned by the change would probably not be so great as anticipated, at the same time the ruling really means the loss of the control of the majority of the companies operating in western Canada that do not report to Montreal or

"As stated, there may be some isolated cases where a company has a larger business in the west, in which case no doubt a chief agent residing in one of the western provinces could be appointed. In nearly every instance, however, the chief agency must necessarily be in eastern Canada.

Not Satisfactory to Department.

"Surely satisfactory arrangements can be made, whereby reports of business can be furnished the insurance department without taking the drastic action proposed by Superintendent Finlayson, who apparently has not recognized the serious disturbance to business that will result if the proposed changes are carried out. At the present time we furnish the Montreal office with a sworn statement of the company's business, as provided under the act and the figures contained in our statement are included with the figures submitted by the Montreal branch of the company in order that the statement for the whole of Canada shall be complete. Apparently this arrangement is not working to the satisfaction of the department. At the same time, it hardly seems reasonable that in order to facilitate the operations of the department it is necessary to completely change arrangements that have been in existence with a great number of companies apparently to their entire satisfaction for many years.

"I have not touched on the disadvantage to the general public in the event of the control of a company's operations being taken away from western general agents and managers and being placed in the hands of chief agents residing, in the case of British Columbia, nearly 3,000 miles away. It is obvious, however, that better service can be given, not only in placing business, but in the settlement of losses if the assured is in the position to transact business directly with a representative having full authority from the company."

The following companies have increased the number of their directors: Rubber Regenerating Company of Canada, Limited, from five to seven; the Reg. N. Boxer Company, Limited, from five to six, the latter company having also moved its head office from New Toronto to the city of Toronto.

The banks in Niagara Falls have united in making the following statement: "Owing to the increased premium rate charged by the Canadian banks for New York exchange, the only medium by which we can convert Canadian currency into the money of the United States, we are compelled to discount Canadian currency and items 1 per cent, on and after this date."

The Traders Trust Company

(Formerly Newton & Nicholson)

Head Office: BANK OF HAMILTON CHAMBERS, Winnipeg

C. H. NEWTON, President, Official Assignee for Province of Manitoba

J. B. NICHOLSON, Vice-President

J. W. CAMPBELL, Secretary. W. S. NEWTON, Treasurer

Assignees, Executors, Administrators and Financial Agents

BANKERS: BANK OF HAMILTON

Port Arthur and Fort William Realty Investments

Inside City and Revenue Producing Property.

Mortgage Loans Placed.

Write us for illustrated booklet descriptive of the twin Cities.


General Realty Corporation, Limited
Whalen Building, PORT ARTHUR, Ontarlo

Mambas Vancouver Stock Exchange Cables "Austen Vancouver"

A. E. Austin Y Co.
Real Estate, Insurance, Stock Brokers.

328 Franville Street.

Winner B.C.



Stockbrokers, Financial & Insurance Agents VANCOUVER and LONDON, England

Representing LOANS
Edinburgh Life Asar.
Caledonian Insr. Co.
Scottish Life Asar. Co.
Scottish Insr. Corp.
Mortgage Co. of Canada
Gen. Finel. Co. of Canada
INSURANCE

INSURANCE
Caledonian Insr. Co.
Scottish Union & National
Alliance Assr., London
National Plate Glass

ROBINSON & BLACK

Real Estate, Insurance & Financial Agents
CENTRAL WINNIPEC PROPERTIES A SPECIALTY

Reference: DOMINION BANK
Office: 200 Carry Building, WINNIPEC

Port Arthur and Fort William

Warehouse Sites, Central Retail Sites, Water Lots
For information, location and prices, address

RUTTAN & CO., Box 195, Port Arthur, Ont., Canada

Westminster Trust Company

Head Office, New Westminster, B.C.

Executors, Trustees, Liquidators and Assignees

J. J. JONES, Managing Director J. A. RENNIE, Secretary-Treasurer

R. G. DUN & CO.

ESTABLISHED 1841

Dominion Bank Building, Toronto, Canada

OLDFIELD, KIRBY & GARDNER INVESTMENT BROKERS

WINNIPEG

Canadian Managers: INVESTMENT CORPORATION OF CANADA, LTD. London Office: 4 Great Winchester Street London, E.C.

H. O'HARA & CO.

(Members Toronto Stock Exchange)

Debentures of our Western School Districts constitute an investment of the highest class, combining as they do absolute security and high interest return. Write for particulars.

Royal Bank Bldg., TORONTO, and LONDON, Eng.

Trust Investments

 TORONTO
 4.95

 BERLIN
 5.10

 GUELPH
 5.10

 WOODSTOCK
 5.12

 BELLEVILLE
 5.12

Particulars Upon Request.

Canada Bond

Corporation

59 Yonge Street, Toronto

EIGHTEEN PER CENT. MORE WHEAT

Canada's Field Crops Show Larger Acreage—Numbers of Live Stock

The areas sown to field crops, preliminary estimates of which were given a month ago, are now after conclusion of the sowing season definitely reported to be as follows:-Wheat 12,986,400 acreas, which is nearly 18 per cent. more than the area sown and 26 per cent, more than the area harvested for 1914; barley 1,509,350 acres, compared with last year's harvested area of 1,495,600 acres; oats, 11,365,000 acres, against 10,061,500; hay and clover, 7,875,000 acres, against 7,997,000; buckwheat, 343,800 acres, against 354,400; flaxseed, 1,009,600 acres, against 1,163,000; corn for husking, 253,300 acres, against 256,000; corn for fodder, 343,400 acres, against 317,000; potatoes, 478,600 acres, against 475,900; and turnips, etc., 172,700 acres, against 175,000 acres, states the census and statistics office latest bulletin.

In the three northwest provinces the estimated areas sown to wheat are 11,744,700 acres, to barley 962,000 acres, to oats 6,290,000 acres and to flax 1,004,000 acres, as compared with the harvested areas of last year—viz., wheat, 9,335,400; barley, 936,000; oats, 5,353,000; and flax, 1,157,000 acres. More than half the total area under wheat and 89 per cent. of the area under flax is reported from the single province

of Saskatchewan.

Condition of Field Crops.

Correspondents state that in the maritime provinces the weather during June was cold and wet; growth, therefore, was rather backward. The hay prospects were however excellent. In Quebec the grain crops were good, but the weather had been dry and cold. In Ontario all crops, especially fall wheat, looked well, but the hay crop was light. In the northwest provinces the condition of the grain crops continued to be generally favorable. Frosts, however, about the middle of June caused a temporary set-back. In northern Alberta there had been too much rain, but in southern Alberta the promise was for good grain crops. Conditions in British Columbia were generally favorable.

Expressed numerically the condition of the principal grain crops continues to be excellent. To wheat, rye, barley and oats are all assigned points exceeding 90 per cent. of a standard of 100 as representing a full crop. Assuming that conditions up to the time of harvest be fairly normal the indications at the end of June are for yields per acre in excess of the average of the six years 1908 to 1914 by 16.6 per cent. for fall wheat, 5.5 per cent. for spring wheat, 8.3 per cent. for all wheat, 7.5 per cent. for rye, 3.7 per cent. for barley and 3.6 per cent. for oats. Not since the present Canadian crop reporting system was instituted in 1908 have the grain crops at the end of June presented so favorable an appearance, and this fact, coupled with the large increases in the areas sown, causes the outlook to be highly promising.

Numbers of Farm Live Stock.

It is estimated from the reports of correspondents that the numbers of farm live stock in Canada at June 30 were as follows:—Horses, 2,996,099; milch cows, 2,666,846; other cattle, 3,399,155; all cattle, 6,066,001; sheep, 2,038,662; swine, 3,111,900. As compared with 1914 these figures represent increases of 48,361 horses, 35,624 other cattle and 29,184 all cattle, but decreases of 6,440 milch cows, 19,383 sheep and 322,361 swine.

NEW RAILWAY MAP OF CANADA

The draughting department of the Canadian Pacific Railway, at the request of Sir Thomas Shaughnessy, recently prepared a new map of Canada, most carefully plotted, showing every railroad right up to date, and every railroad station. The original map, which cost many thousands of dollars to prepare, is hanging in the board room of the Cana-dian Pacific Railway at Montreal. Permission has now been given by the Canadian Pacific Railway to Ewing, Lovelace and Tremblay, consulting engineers, Montreal, to reproduce the map, as Mr. James Ewing, of that firm, was in charge of the preparation of the original. Reproductions, only slightly reduced in size, have been printed, and are being sold, either hand-colored or uncolored, by Mr. Ewing, Birks Building, Montreal, at reasonable prices.

BARCELONA FINANCING

The resolutions of the management of the Barcelona Traction Company, adopted by the bondholders at their recent meeting in London, cover the suspension of the bond interest and the sinking fund provisions until June, 1918. The working capital is being provided by a sale of prior lian bonds. lien bonds.

DOMINION TRUST DEPOSITORS

The entire body of claims from depositors in the Dominion Trust Company, numbering five thousand, and covering amounts totalling a million dollars, have been thrown by Liquidator Andrew Stewart, who is now in charge at the former Dominion Trust headquarters in Vancouver. Stewart has segregated the depositors in three groups, and objects to paying any of them.

He declines, on the advice of his counsel, to admit that any of them rank as creditors of the company in any sense, and to prove otherwise the depositors' case will have to be taken to the courts.

For this purpose, Mr. E. P. Davis, K.C., who was retained some months ago by the provincial government in the matter, will at once appeal to the Supreme Court. Test cases, for the purpose of determining the rights of depositors, will probably be carried to the Privy Council.

PROSPERITY FOR FARMERS

Mr. R. T. Riley, of Winnipeg, one of the most prominent Westerners in financial circles, recently addressed the Edmonton board of trade. The war, he said, had been used as an excuse for many things for which it was in no way responsible. The conflict would not benefit any country whether combatant or non-combatant, although it would benefit many individuals and ruin many others. The cost to The cost to Canada would be proportionately large, but with energy and economy Canada could wipe out her obligations within five years. The high prices current for grains, cattle, horses, etc., would not fall with the war owing to the destruction of so many sources of supply. A long period of prosperity for farmers was ahead, and their prosperity would be reflected upon the country in general. Perhaps in ten years the speculator would have another inning.

He dwelt upon the opportunities to come, prophesying that the development of the past decade would be insignificant beside that of the near future. There were boundless chances for young men, and he urged them to prepare by laying their foundations now, and suggesting that they be laid in concrete rather than in a balloon filled with hot air and backed up with clever advertising.

PROBING OIL COMPANIES' METHODS

Judge A. A. Carpenter and his advisers, F. Ford, K.C., and G. A. Trainor, are to hold an investigation in Alberta oil companies, and the authorization to conduct this commission of enquiry reads in part as follows:-

"The executive council has had under consideration the report of the honorable, the attorney-general, dated June 22nd, 1915, stating that it is evident that an enquiry be made into and concerning the promotion, incorporation, management and operation of the various companies incorporated by and under the authority of the companies ordinance, being chapter 20 of the ordinance of 1911 as amended, whose objects in whole or in part are the acquiring, managing, developing, working or selling of mines, mineral claims and mining properties, including petroleum, oil or natural gas claims or properties, or any of them, and into and concerning the operation and management of the various stock exchanges in the province, or any of them, including for greater certainty, but so as in no way to restrict the generality of the foregoing, the expenses of management, investment of funds, nature of properties or claims held, the manner and costs of any sale or other disposal of stock and other allied questions.'

The investigation has been postponed until August 18th so that specific charges and details can be prepared.

GUARANTEED INVESTMENTS

OUR GUARANTEED INVESTMENT CERTIFICATE

IS ISSUED FOR A PERIOD OF 3, 4 OR 5 YEARS, AND SECURED BY APPROVED FIRST MORTGAGES, NOT EX-CEEDING 50 PER CENT. OF THE VALUE OF PROPERTY. ESPECIALLY ALLOCATED AND EAR-MARKED AS THE INVESTORS' SECURITY.

THE GUARANTEED YIELD IS AN INQUIRY WILL BRING FULL INFORMATION

THE IMPERIAL CANADIAN TRUST COMPANY

HEAD OFFICE: WINNIPEG, MAN. BRANCHES: SASKATOON REGINA. EDMONTON, CALGARY, VANCOUVER AND VICTORIA

WM. JENNINGS O'NEILL

EXCLUSIVE PURCHASING AGENT FOR A STRONG COMBINATION OF UNITED STATES MUNICIPAL BOND HOUSES, BUYING MILLIONS OF CANADIAN MUNICIPAL SECURITIES.

PERSONAL ATTENTION AND EXPERT ADVICE ON MUNICIPAL FINANCING FURNISHED ON APPLICATION.

ELECTRIC RAILWAY CHAMBERS, WINNIPEG

OSLER & HAMMOND, STOCK BROKERS &

21 JORDAN STREET, TORONTO

Dealers in Government, Municipal, Railway, Call, Trust and Miscellaneous Debentures. Stocks on London, Eng., New York, Montreal and Toronto Exchanges Bought and Sold

Osler, Hammond & Nanton STOCKBROKERS & FINANCIAL AGENTS

Corner of Portage Avenue and Main Street, WINNIPEC

Buy and Sell on Commission. STOCKS AND BONDS. On Toronto, Montreal, New York & London, Eng., Exchanges.

The Saskatchewan Mortgage and Trust Corporation, LIMITED

REGINA. SASK.

Established 1909

Capital Paid up and Reserve, \$850,000.

We have One Thousand Shareholders and Two Hundred Agents. OUR SPECIALTY is loans on improved farms and modern city property.

We will represent you in any Financial or Trust Company.

ATISFYING

When you want a Surety Bond you usually want it quickly.

And you want the business handled in the most effective way—without extensive "red tape."

Wouldn't it be a relief to know just where to go to have your Bonding business handled in just that way?

You need look no further-

The next time you have a Surety Bond to place, give it to the Maryland Casualty Company of Baltimore, and see what real efficiency is.

Write for particulars—mention this paper.

CASUALTY **INSURANCE**

aryland Casualti

SURETY **BONDS**

HOME OFFICE

BALTIMORE

THE COMPANY THAT HELPS ITS AGENTS MAKE OUR EXHIBIT YOUR HEADQUARTERS WHEN YOU VISIT THE PANAMA-PACIFIC EXPOSITION

DIVIDENDS AND NOTICES

CANADA CEMENT COMPANY, LIMITED

PREFERENCE SHAREHOLDERS

DIVIDEND No. 22.

Notice is hereby given that a dividend of 134 per cent., for the three months ending June 30th, 1915, being at the rate of seven per cent. per annum, on the paid-up Preference Stock of this Company, has been declared, and that the same will be paid on the 16th day of August next to Preference Shareholders of record, 1st day of August, 1915.

The transfer books of the company will be closed from

August 1st to 10th, both days inclusive.

By Order of the Board of Directors,

H. L. DOBLE. Secretary.

CONDENSED ADVERTISEMENTS

Advertisements under this heading are accepted at the following rates:
"Positions Wanted" advts. one cent per word each insertion; "Positions Vacant," "Agents or Agencies Wanted" advts. two cents per word each insertion; all other condensed advertisements, three cents per word each insertion. A minimum charge of 50 cents per insertion will be made in each case.
All condensed advts. are payable in advance; 50% extra if charged.

FOR SALE .- Dismantled zinc smelter plant which was erected 1906 near Frank, Alta., by French capitalists, at a cost of \$400,000, in the Crow's Nest Pass bituminous coal fields, and near the large British Columbia zinc producing mines. For particulars apply to J. H. Farmer, Blairmore, Alberta

FAVORABLE TRADE BALANCE

For June Canadian exports amounted to \$16,000,000 more than imports, exclusive of bullion exports, which were \$44,-259,738. For three months of the current fiscal year there was a balance of trade in Canada's favor of \$35,000,000, exclusive of imports and export of bullion.

COMMISSION TO INVESTIGATE NICKEL PRODUCTION

A commission consisting of the following gentlemen, Messrs. George T. Holloway, London, Eng., chairman, Willet G. Miller, provincial geologist, Toronto, McGregor Young, K.C., Toronto, and Thomas W. Gibson, deputy minister of mines, Toronto, secretary, has been appointed by the Ontario, government to investigate the picket industry. The tario government to investigate the nickel industry. The commission is empowered to inquire into the whole nickel situation in Ontario with a view to establishing in the province an industry that will be under observation from the time it leaves the mines to the time it is marketed. While assurances have been given to the imperial authorities and the Dominion and provincial governments that not an ounce of Ontario's nickel is finding its way into the enemy's hands, Hon. Mr. Ferguson states that the provincial government views the situation from a larger standpoint and has instructed the new commission to ascertain whether it is not possible to complete the refining of nickel ore from the mines of Ontario entirely within the province without having to ship it to United States refineries. The question of the pro-vince receiving an adequate return from its nickel deposits is regarded as of much importance, and on this point the commission will also advise the government.

Mr. George Thomas Holloway, the chairman of the commission, is an associate of the Royal College of Science, London; metallurgist and chemist; examiner in metallurgy in the Institute of Chemistry and University of Birmingham; vicepresident of the Institute of Mining and Metallurgy, London. In addition to holding several fellowships he is also a member of the Chemical, Metallurgical and Mining So-

ciety of South Africa.

DEBENTURES FOR SALE

CRAVENHURST, ONT.

Tenders invited for \$15,000 6 per cent. Debentures, dated September 1st, 1915, repayable in 15 annual instalments of principal and interest. Issued under authority of Gravenhurst Debenture Act, 1915. Tenders received till July 31st.

W. H. BUTTERWORTH,

Treasurer, Gravenhurst.

MUNICIPAL DEBENTURES FOR SALE

\$16,000, Town of Oxbow 6% Electric Light Debentures. Principal consists of sixteen bonds of \$1,000 each. Principal and interest payable in sixteen equal annual payments. 1st November, with coupons for interest, payable at Union Bank of Canada, Oxbow.

Offers for the purchase of the above bonds will be received up to the 5th August, 1915, addressed to the under-

signed.

S. R. WALLACE.

Secretary-Treasurer, Oxbow, Sask.

MUNICIPAL DEBENTURES FOR SALE

The Rural Municipality of Swan River offer for sale Debentures to the amount of \$22,000.00 bearing interest at six per cent, per annum, repayable in twenty equal annual instalments of Principal and interest, of \$1,018.07 each, payable in the Bank of Toronto in the Town of Swan River, in the Province of Manitoba, for the purpose of erecting certain Bridges within the said Municipality.

Tenders will be received up to August 7th, 1915, by the

Undersigned, and information given on request.

JOSEPH ARMSTRONG,

Treasurer.

95,000

Box 153. Swan River, Manitoba.

TENDERS WANTED.

Municipality of Town of Cobourg, Cobourg, Ontario.

Tenders are asked for \$11,000 5½% Debentures, repayable in 15 annual instalments of principal and interest. Debentures are issued under By-law Number 1100 of the By-laws of the "Town of Cobourg," and have been approved by the "Ontario Railway and Municipal Board." Tenders will be received by the undersigned up to and including Monday, August 2nd.

The lowest or any Tender not necessarily accepted.

ALEXANDER POE, Town Treasurer.

RAILROAD EARNINGS

The following are the railroad earnings for the first two weeks of July :-

Canadian Pacific Railway.

July 7 July 14	1915. \$1,666,000 1,635,000	\$2,343,000 2,285,000	- \$677,000 - 650,000
	Grand Trunk	Railway.	
July 7 July 14	\$ 990,278 \$ 989,629	\$1,048,006 1,072,872	- \$ 57.728 - 83,243
	Canadian Northe	rn Railway.	
July 7 July 14	\$ 258,800 279,100	\$ 362,000	- \$103,200 - 95,000

LEGAL NOTICES

ANCLO-AMERICAN PORK PRODUCTS COMPANY, LTD.

PUBLIC Notice is hereby given that under the First Part of Chapter 79 of the Revised Statutes of Canada, 1906, known as Seal of the Secretary of State of Canada, 1906, known as Seal of the Secretary of State of Canada, 1906, known as Seal of the Secretary of State of Canada, 1906, known as Seal of the Secretary of State of Canada, 1906, known as Seal of the Secretary of State of Canada, 1906, known as Seal of the Secretary of State of Canada, 1906, known as Seal of the Secretary of State of Canada, 1907, in the 1916, incorporating Harry Riley, law clerk; Alfred Dickary and John Steuert Duggan, barristers; and Craig Allan Markey of Toronto, in the Province of Ontario, for the following compound, refine and mix olis, greases, turpentine, paint and oil property of the Secretary of the Secretary of Secretary of Secretary of Secretary of Secretary of Ontario, for the Figure 2017, and the Secretary of Secretary of Secretary of Ontario, for the Property and Ilabilities of any person or company carrying on any business which may seem to the values of or render produced the Secretary of the Secretary of Secretary o

Dated at the office of the Secretary of State of Canada, this 22nd day of June, 1915.

52-2

THOMAS MULVEY, Under-Secretary of State.

Mr. Arthur Barry, manager for Canada of the Royal Exchange Assurance Company, sailed for a trip on business to England last week.

WILSON CHEMICAL COMPANY, LIMITED

PUBLIC Notice is hereby given that under the First Part of chapter 79 of the Revised Statutes of Canada, 1906, known as 'The Companies Act,' letters patent have been issued under the Seal of the Secretary of State of Canada, bearing date the 3rd day of July, 1915, incorporating Harry Riley, law clerk, Alfred Bicknell and John Steuart Duggan, barristers, James White Bicknell and William Charles Harold Swinburne, students-at-law, all of the City of Toronto, in the Province of Ontario, for the following purposes, viz:

(a) To manufacture, purchase, sell and deal in chemicals of all kinds, and all articles used in the manufacture, maintenance and working thereof, and also all apparatus and implements and things for use either alone or in connection with the products of which they are ingredients, or in the manufacture of which they are a factor:

which they are a factor:

(b) To carry on the business of chemists, druggists, chemical manufacturers, importers, exporters, manufacturers of and dealers in chemical, pharmaceutical, med cinal and other preparations, drugs and chemicals, cigars, tobacco, confectionery and all other articles ordinarily carried and used by druggists;

(c, To carry on any other business (whether manufacturing or otherwise) which may seem to the company capable of being conveniently carried on in connection with its business or calculated directly or indirectly to enhance the value of or render profitable any of the company's property or rights;

The operations of the company to be carried on throughout the Dominion of Canada and elsewhere by the name of "Wilson Chemical Company, Limited," with a capital stock of one thousand dollars, divided into 50 shares of twenty dollars each, and the chief place of business of the said company to be at the City of Toronto, in the Province of Ontario.

Dated at the office of the Secretary of State of Canada, this 6th day of

Dated at the office of the Secretary of State of Canada, this 6th day of July, 1915.

THOMAS MULVEY.

Under-Secretary of State.

WAR ORDERS IN CANADA

Last week The Monetary Times printed a carefully compiled estimate of the value of war orders placed in Canada, by the British, French, Russian and Canadian governments. The amount was put at \$394,000,000. In an interview given in Toronto this week, Sir George Foster more than confirmed the estimate of *The Monetary Times* by stating that, up to date Canada has received contracts to the amount, roughly, of \$400,000,000."

He added:-"This business has come from the Allies and I think it is a fair share. In the matter of blankets, for instance, Canadian manufacturers have all they can handle, and the same applies to saddles. If a larger proportion of the contracts have gone elsewhere, it is because we cannot

deal with any more at home.

"War munitions form a large part of the business which is coming to Canada. It must be remembered, however, that when the war broke out the only country, practically, that the Allies had to fall back upon for munitions was the United States. We are rising to the occasion, and efforts are being put forth in every direction, almost, to meet the demands of Great Britain since there is business for everyone who can embark upon it.'

Mr. R. Broder has leased the premises at New West-minster formerly occupied by the Pacific Chocolate Works, for a fruit cannery, and will increase his output this year.

If interested in

MUNICIPAL BONDS

Send for Sample Copy

THE BOND BUYER

The Authority on Municipal Bonds

25 West Broadway = New York

THE MONETARY TIMES WEEKLY STATISTICAL RECORD

CANADIAN SECURITIES IN LONDON

```
The following prices were recorded in the London Stock Exchange during the week ended July 8th:

GOVERNMENT SECURITIES

Municipal—Continued
                                                                                                                                                                                                                                                                                                                                                                                                                                                                                                                                                                                                                                                                                                                                                                                                                                                                                                                                                                                                                                                                                                                                                                                                                                                                                                                                                                                                                                                                                                Railways—Continued

Nakusp & Slocan, 4% bonds, 98½*
New Brunswick, 1st mort. 5% bonds, 109½*
Do., 4% deb. stock, 84*
Ontario & Quebec, 5% deb. stock, 106
Do., shares, $100, 6%, 125*
Pacific oft. Eastern. 4½% deb. stock, 93¾, 4
Quebec & Lake St. John, 4% stock, 68*
Quebec Central, 4 % deb. stock, 85*
Do., 5½% 2nd deb. stock, 76*
Do., 5½% 2nd mort. bonds, 100½, 98
Do., stock, 106½*
St. John & Quebec, 4% deb. stock, 86½*
St. Lawrence & Ottawa. 4% bonds, 100½, 8
Temiscouata, 5% prior lien bonds, 98½*
Do., 5 % committee certificates, 32*
Toronto, Grey & Bruce, 4% bonds, 79½*
MISCELLANEOUS
                                                                                                                                                                                                                                                                                                                                                                                                                                                                                                                                                                                                                                                                                                                                                                Municipal—Continued Vancouver, 1931, 4%, 85½ Do., 1932, 4%, 85½ Do., 1926-47, 4%, 85* Do., 1947-49, 4%, 84* Do., 1950-1-2, 4%, 86* Do., 1950-1-2, 4%, 86* Do., 1923-33, 4½%, 93½ Do., 1953, 4½%, 94½* Vancouver and District, 1954, 4½%, 91½* Victoria, 1962, 4½%, 81½ Do., 1962, 4½%, 87½ Westmount, 1954, 4%, 84* Winnipeg, 1916-36, 4%, 86* Do., 1940, 4%, 88* Do., 1940, 4%, 88* Do., 1940, 4%, 88* Do., 1940-60, 4%, 87½ RAILWAYS Alberta & Gt. Waterways, 5% 1st mort.
                                                                                                                                                                                                                                                                                                                                                                                                                                                                                                                                                                                                                                                                                                                                                                                                                                                                                                                                                                 Municipal-Continued
                                                                                                                                                                                                                                                                                                Dominion
                             Dominion

Canada, 1909-34, 3½%, 88½*

Do., 1938, 3%, 83*

Do., Can. Pac. L.G. stock, 3½%, 85½, ½

Do., 1930-50 stock, 3½%, 82½, ½

Do., 1914-19, 3½%, 95xd, 5

Do., 1940-60, 4%, 92½, 2, ½

Do., 1920-5, 4½%, 96¾, 7½, 6, ¾
        Do., 1920-5, 4½%, 96¾, 7½, 6, ¾

Provincial

Alberta, 1938, 4%, 83¼*

Do., 1922, 4%, 90¾, 90¾, 90, ₹

Do., 1943, 4½%, 92¾*

British Columbia, 1941, 3%, 76¾, ₹, 6

Do., 1941, 4½%, 94¾, ½

Manitoba, 1923, 5%, 99

Do., 1928, 4%, 88*

Do., 1947, 4%, 87*

Do., 1949, 4% 90°

Do., 1950 stock, 4%, 87⅓

New Brunswick, 1949, 4%, 87¾*

Nova Scotia, 1942, 3½%, 79¼*

Do., 1954, 3½%, 78¼*

Do., 1954, 3½%, 78¼*

Do., 1954, 3½%, 93¾*

Ontario, 1946, 3½%, 80¾*

Do., 1947, 4%, 89¾*

Do., 1947, 4%, 89¾*

Do., 1948, 4½%, 92½*

Do., 1948, 4½%, 92½*

Do., 1954, 4½%, 91*

Do., 1937, 3%, 77*

Do., 1937, 4%, 77*

Do., 1954, 4½%, 95⅓

Saskatchewan, 1949, 4%, 84*

Do., 1919, 4½%, 96, 5½, 3¾xd, 5

Do., 1951, stock, 4%, 83, ½

Do., 1954, 4½%, 91½, ½

Municipal

Calgary, 1930-42, 4½%, 87½

Municipal
                                                                                                                                                                                                                                                                        Provincial
                                                                                                                                                                                                                                                                                                                                                                                                                                                                                                                                                                                                                                                                                                                                  Shuswap & Okanagan, 4% bonds, 104/8

Temiscouata, 5% prior lien bonds, 98/8

Do., 5. a. committee certificates. 32*

Toronto, Grey & Bruce, 4% bonds, 88*
Wisconsin Central, 4% bonds, 88*
Wisconsin Central, 4% bonds, 98*
Bell Telephone, 5% bonds, 100½, 100
British Columbia Breweries, 6% bonds, 55*
British Columbia Electric Railway, 4½% perp. con. deb. stock, 75

Do., 5% pref. ord, stock, 54½*
Lo., def. ord, stock, 54½*
Lo., def. ord, stock, 53½*
Canadar Cement, ord, 25*
Do., 7% pref. stock, 68*
Canada Cement, ord, 25*
Do., 7% pref. stock, 83½*
Do., 7% pref. stock, 83½*
Canadian Car and Foundry, 67, 4½, ½
Do., 6% lst mort. bonds, 90½*
Canadian Car and Foundry, 67, 4½, ½
Do., 7 pref. stock, 10½, ½
Canadian Car and Foundry, 67, 4½, ½
Do., 7 pref. stock, 10½, ½
Canadian General Electric, ord, 94
Do., 7 pref. stock, 10½, ½
Canadian Steel Foundries, 6% 1st mort., 97½*
Canadian Steel Foundries, 6% 1st mort., 97½*
Canadian Western Lumber, 5% deb. stock, 40½*
Canadian Western Lumber, 5% deb. stock, 40½*
Canadian Western Sturlal Gas, 5% deb. stock, 70½*
Casey Cobalt, 62, 7½d
Cedar Rapids, 5% bonds, 92*
Do., 7% pref., 62*
Do., 10% pref., 21% cons. bonds, 77½*
Dominion Iron & Steel, 5% cons. bonds, 77½*
Dominion Iron & Steel, 5% cons. bonds, 77½*
Dominion Steel, 6% pref., 70%
Do., 5% gold bonds, 100½*
Kirkland Lake, 28s, 7½d.
Lake Superior, common, 7½, ½, ½, ½
Do., 5% gold bonds, 69*
Do., 5% bonds, 100½*
Kirkland Lake, 28s, 7½d.

Lake Superior, common, 7½, ½, ½, ½
Mont eal Street Railway, 4½, a debs., 100½*
Nova Scotia Steel, 5% bonds, 80½*
Do., 5% gold bonds, 89
Do., 5% gold bonds, 89
Do., 5% bonds, 100½*
Kirkland Lake, 28s, 7½d.

Bo., 6% bonds, 100½*
Kirkland Lake, 28s, 7½d.

Bo., 6% bonds, 100½*
Kirkland Lake, 28s, 7½d.

Bo., 6% bonds, 100½*
Kirkland Lake, 28s, 7½d.

Bo., 7, pref., 5%
Bonds, 100

Do., 40% deb. stock, 103½, 43, 43, 43

Mont eal Street Railway, 4½, a debs., 100½*
Nova Scotia Steel, 5% bon
Do., 1919, 42%, 96, 52, 38xd, 5
Do., 1951, stock, 4%, 83, 16
Do., 1954, 43%, 918, 16

Municipal

Calgary, 1930-42, 42%, 872
Do., 1933-44, 5%, 922xd, 1

Edmonton, 1918-51, 5%, 842*
Do., 1918-51, 44%, 86*
Do., 1923-33, 5%, 95, 2
Do., 1923-33, 5%, 95, 2
Do., 1923-53, 5%, 924, 74, 3, 1
Do., 1923-53, 5%, 924
Greater Winnipeg, 1954, 42%, 90*
Hamilton, 1930-40, 4%, 87*
Maisonneuve, 1952-3, 5%, 963*
Medicine Hat, 1934-54, 5%, 84*
Moncton, 1925, 4%, 909, 84*
Montreal, 3%, 69*
Do., 1942, 34%, 87*
Do., 1942, 34%, 87*
Do., 1942, 34%, 88*
Do., 1944, 34%, 87*
Do., 1951-23, 43%, 97, 8

Moose Jaw, 1950-51, 44%, 81*
Do., 1951-23, 43%, 97, 8

New Westminster, 1931-62, 44%, 864*
Do., 1943-63, 5%, 893, 89

North Vancouver, 1963, 5%, 864*
Ottawa, 1932-53, 44%, 968*
Point Grey, 1960 61, 42%, 80*
Do., 1952-43, 5%, 87*
Quebec, 1923, 4%, 92*xd
Do., 1963, 45%, 95;
Prince Albert, 1953, 44%, 85*
Do., 1961, 4%, 86
Do., 1963, 45%, 95;
Regina, 1925-52, 44%, 833*
Do., 1961, 4%, 86
Do., 1963, 44%, 828*
Do., 1940-65, 5%, 83
Do., 1964, 4%, 88*
Saskatoon, 1938, 5%, 93*
Do., 1940, 45%, 828*
Do., 1940-65, 5%, 88
Do., 1940-84%, 828*
Do., 1940-84%, 828*
Do., 1940-84%, 828*
Do., 1940-84%, 828*
Do., 1940-84%, 888
Do., 1944-84, 8%, 888
Do., 1948-84%, 888
Do., 
                                                                                                                                                                                                                                                                                                                                                                                                                                                                                                                                                                                                                                                                                                                                                                                                                                                                                                                                                                                                                                                                                                                                                                                                                                                                                                                                                                                                                                                                                 *Latest record
```

	T	ORC	ONTO STOCK	EXC	HAN	GE-UNLISTE	D SE	CHE	ITIES		
WEEK ENDED JULY 21ST I	Price	Sales	WEEK ENDED JULY 21ST	Latest Price	Sales	WEEK ENDED JULY 21ST				Latest	Sales
Abitibi Pulp Apex Asbestos Bell Telephone bonds Chambers C.P.R. notes Dome Dome Ex. Dome Rights	20 4 10 99½ 18 103½ 16¾ 25 65	5200	Dome Lake. Dome Tex. pref. Gould. Jupiter Kerr Lake. Loews. McIntyre. McKinley. Nat. S. Car	20 102 ³ / ₄ 1 ¹ / ₄ 12 4 ¹ / ₂ 42 56	2000	Nat. S. Car. pref. Peterson Lake Preston Easomet D Smelters Temiskaming Vipond West Dome	79 22½ 2½ 105% 35	242 200 663 1000 400 79725	281	Price	Sales

CLARKSON, GORDON & DILWORTH

CHARTERED ACCOUNTANTS, TRUSTEES, RECEIVERS, LIQUIDATORS Merchants Bank Building, 15 Wellington Street West, TORONTO

B. R. C. Clarkson, H. D. Lockhart Gordon.

Established 1864

D. A. Pender, Cooper, Slasor & Co. CHARTERED ACCOUNTANTS

402 GREAT WEST PERMANENT BUILDING WINNIPEG

CHARLES D. CORBOULD

CHARTERED ACCOUNTANT & AUDITOR. Ontario & Manitoba.

806 Sterling Bank Bldg.

Winnipeg

WINNIPEG and NEW YORK CITY Hubert Reade & Company

Chartered Accountants

407-408 Quebec Bank Building

TELEPHONE MAIN 191

A. A. M. DALE

CHARTERED ACCOUNTANT

WEYBURN

SASK.

RONALD, GRIGGS & CO.

RONALD, MERRETT, GRIGGS & CO. Chartered Accountants Auditors Trustees Liquidators

Winnipeg

Saskatoon

Moose Jaw

London, Eng.

EDWARDS, MORGAN & CO.

CHARTERED ACCOUNTANTS

Imperial Life Building, 20 Victoria Street ... TORONTO, Ontended to the content of the c

CHARTERED ACCOUNTANT AND AUDITOR Official Assignee for the Judicial District of Calgary

CALGARY ALBERTA

JOHN B. WATSON

BSTABLISHED 1882

Henderson, Reid, Gibson & Co. CHARTERED ACCOUNTANTS

WINNIPEG ... Soles Electric Railway Chambers
W. A. Henderson & Co.

LETHBRIDGE, ALTA. Acadia Block
MEDICINE HAT, ALTA. 402 Huckvale Block
W. A. HENDERSON A. E. GIBSON J. D. REID BASIL JONES

Rutherford Williamson & Co.

Chartered Accountants

Trustees and Liquidators

86 Adelaide Street East, Toronto

CORRESPONDENTS

Cable Address-"WILLCO." Crehan, Martin & Co., P. O. BOX 1182, VANCOUVER, B.C.

JENKINS & HARDY

ASSIGNEES Chartered Accountants

Trustees

15½ TORONTO STREET 52 CANADA LIFE BUILDING TORONTO MONTREAL Orders for the new issue of H. M. P. Eckardt's

Manual of Canadian Banking

are now being received - \$2.50

The Monetary Times Printing Company, Toronto, Ont.

G. S. LAING . F. C. S. TURNER

WILLIAM GRAY

LAING and TURNER

Chartered Accountants

Trust and Loan Building,

McCallum Hill Block,

WINNIPEC

RECINA

J. H. MENZIES, F.C.A.

CHARTERED ACCOUNTANT (Succeeding Cross & Menzies)

Bank of Nova Scotia Bldg.

WINNIPEG

The Great West Permanent Loan Company

Paid-up Capital\$2,400,484.03 Reserve 678,840.67 Assets 7,100,546.11

5% DEBENTURES

An Authorized Investment for Trust Funds. Ask for Booklet "About Debentures."

WINNIPEG, TORONTO, REGINA, CALGARY EDMONTON, SASKATOON, VANCOUVER, VICTORIA LONDON, ENG. EDINBURGH, Scot.

DOMINION SAVINGS BANKS

### Winnipes	BANK	Deposits for May, 1915	Total Deposits	Withdraw- als for May, 1915	Balance of 31st May 1915	
Winnipeg 4,747.00 576,335,18 11,758.96 564,626. British Columbia:— 29,448.77 1,183,089.94 36,251,69 1,146.835. Prince Edward Island: 27,574.00 1,950,721.84 32,552.29 1,918,169.1 Charlottetown 27,574.00 1,950,721.84 32,552.29 1,918,169.1 New Brunswick: 190.00 281,318,89 2,886.76 278,432.2 St. John 66 597.06 5,704.075.70 91,335,35 5,612,740.1 Nova Scotia:— Acadia Mines Amberst 5,240.36 382,157.52 5,557,13 376,600,3 Arichat 5,240.36 382,157.52 5,557,13 376,600,3 391,338.81 123,619.2 Halifax 38,490.62 2,566,045.24 33,388.31 2,33,619.2 123,619.2 Hentville 1,732.00 251,127.72 37,551.77 243,575.3 Lunenburg 479.00 417,423.83 1,236,19.2 416,187.6 Pictou 479.00 417,423.83 1,236,19.2 416,187.6 <t< td=""><td>Manitoha:-</td><td>s cts.</td><td>\$ cts.</td><td>s cts.</td><td>\$ cts.</td></t<>	Manitoha:-	s cts.	\$ cts.	s cts.	\$ cts.	
Victoria. 29,448.77 1,183,089.94 36,251,69 1,146.835. Prince Edward Island: Charlottetown 27.574.00 1,950,721.84 32,552.29 1,918,169.1 New Brunswick: Newcastle. 190.00 281,318,89 2,886,76 278,432 278,432 St. John 66 597.06 5,704,075,70 91,335,35 5,612,740 36,600,4 Nova Scotia:- Arichat. 3,240,36 382,157.52 5,557,13 376,600,4 376,600,4 Barrington 400,00 154,323,15 76,125 153,758,1 Guysboro' 697,00 17,595,36 3,981,83 123,612,7 Halifax. 33,490,62 2,566,045,24 33,388,81 2,532,646,1 Hentville 1,732,00 251,127.72 7,551,77 243,576,646 Lunenburg 479,00 417,423,88 1,236,19 416,187,6 Pictou 101,858,03 1,630,69 100,227,7 Shelburne 5,320,16 225,955,55 2,346,46 223,608,6 Sherbrooke 417,00 103,866,47		4,747.00	576,335.18	11,758.96	564,626.22	
Charlottetown 27.574 00 1,950,721.84 32,552.29 1,918,169.86		29,448.77	1,183,089.94	36,251.69	1,146,835.25	
NewCastle		27.574 00	1,950,721.84	32,552.29	1,918,169.55	
Agadia Mines 5.240.36 382.157.52 5.557.13 376,600. Amherst 5.240.36 382.157.52 5.557.13 376,600.	Newcastle				278,432.13 5,612,740,35	
Archat	Acadia Mines	5,240,36	382,157,52	5 557.13	376,600,39	
Lunenburg 479.00 417.423.83 1.236.19 416,187.6 Port Hood 101.858.03 1.630.69 100,227. Shelburne 5,320.16 225,955.35 2,346.46 229.608.8 Sherbrooke 417.00 103.866.47 1,003.60 102.858.2 Wallace 1,217.00 135,570.73 1,464.30 134,106.3	Barrington Guysboro'. Halifax Kentville	697.00 33,490.62	127.595.36 2,566,045.24	764.25 3,981.83 33,398.31	153,758,90 123,612.53 2,532,646,93	
Sherbrooke 5,320,16 225,955.35 2,346.46 223,968.3 Wallace. 417.00 103,866.47 1,603.60 102,886.2 Totals 1,217.00 135,570.73 1,464.30 134,106.4	Pictou		417.423.83	1.236.19	416,187.64	
Totals	Sherbrooke	417.00	225,955.35 103,866.47	2,346.46 1,003.60	100,227.34 223 608.89 102 862.87 134,106,43	
177.549.97 14,161.713.95 233,722.58 13 927.991.3	Totals	177.549.97	14,161.713.95	233,722.58	13 927.991.37	

POST OFFICE SAVINGS BANKS

DR.	MAY, 1915	1 (1) (4) (1) (2) (4) (4) (4) (4) (4) (4) (4) (4) (4) (4	(R,
	\$ cts.		\$ cts
BALANCE in hands of the Minister of Finance on 30th April, 1915	39,625,173.12	WITHDRAWALS during	840,260.3
DEPOSITS in the Post Office Savings Bank during month	611,692.93		
Transfers from Dominion Gov- ernment Savings Bank during month:-			
PRINCIPAL INTEREST accrued from 1st April to date of transfer			
DEPOSITS transferred from the Post Office Savings Bank of the United Kingdom to the Post Office Savings Bank of Canada			
INTEREST accrued on Depositors accounts and made principal on 31st March, 1915 (estimate)			
INTEREST allowed to Depositors on accounts closed during month	1,186.01	BALANCE at the credit of Depositors' ac- counts on 31st May, 1915	
	40,243,887.62		40,243,887.62

GOVERNMENT FINANCE

PUBLIC DEBT	1915	REVENUE AND EXPENDITURE ON AC-	Total to 30th
LIABILITIES-	\$ cts.	COUNT OF CONSOLIDATED FUND	June, 1915
ayable in Canada	762,860 94	REVENUE-	\$ cts
Payable in England	338,369,979 07	Customs	20,227,222 90
Temporary Loans	100 540 950 99	Excise	4,877,844 48
Bank Circul'n Redemp. Fund	5,625,339 53	Post Office	3,500,000 00
Dominion Notes	159 100 379 41	Public Works, Railways & Canals	
evings Banks	53,146,382 32	Miscellaneous	1,19),026 57
Province Accounts	10,251,285 91	Total	00 100 000 00
discel. and Banking Accounts	11.920,481 20		33,193,269 72
and Banking Accounts	35,514,617 80	EXPENDITURE	10 001 000 00
Debt	703,231,670 06		12,824,852 92
3000	103, 231,070 06		
Assets-		EXPENDITURE ON CAPITAL	
nvestments-Sinking Funds	10, 200 000 00	ACCOUNT, ETC.	
ther Investments	10,790,806 51	D. LUC MY 1 D. W	
rovince Accounts	106 821,809 43	Public Works, Railways & Canals.	5,075.091 59
liscel and Banking Accounts	122 025 004 00	Railway Subsidies	245,052 65
	133,035,004 83		
Total Assets	257,943,948 67		
	201,010,010 07		
Total Net Debt 30th June	450,287,721 39		
Total Net Debt 31st May	432,317,630 55		
Increase of Debt			The same of
Increase of Debt	17,970,090 84	Tota	5,320,144 24

BANK CLEARINGS

Calendar Ye		Amount
1908		\$4 149 000 ome
1909		Ψ4,142,233,375
		5,203,269,249
1910	***************************************	6,153,701,587
1911	*****	0,100,701,00
1912		7,391,368,207
		9,143,196,764
1913	***************************************	9,260,163,171
1914		
4017		8,073,460,725

MONEY MARKETS

Messrs Glazebrook & Cronyn, exchange and bond brokers, Toronto, report exchange rates as follows:—

N. Y. funds	Buyers. 25-32 pm par		Counter. 1% pm 1/8 to 1/4
Demand	4.801/4 4.807/8	4.80½ 4.81½	4.82 4.82½
Rates in New York- England rate, 5 per cent	Sterling,	demand, 4.76½.	Bank of

CHARTERED BANKS' LATEST STATEMENT, MAY, 1915

ASSETS	
Uurrent Coin in Canada. Current Coin elsewhere Dominion Notes in Canada. Dominion Notes elsewhere Deposits for Security of Note Circulation Deposits Central Gold Reserve. Notes of other Banks Cheques on other Banks. Loans to other Banks in Canada.	\$39,681,134 24,431,627 131,049,200 15,496 6,741,752 5,900,000 13,347,378 37,775,135
Balance due from Other Banks in Canada Balance due from Banks in United Kingdom Due from elsewhere Dominion & Provincial Government Securities Canadian Municipal Security Bonds, Debentures, and Stocks Call and Short Lans in Canada	7,506,390 18,259,979 36,481,307 11,053,928 27,416,408 77,245,362 71,516,953
Call and Short Loans, elsewhere Current Loans in Canada Current Loans elsewhere Loans to the Government of Canada. Loans to Provincial Governments Loans to Municipalities Overdue Debts. Real Estate other than Bank Premises Mortgages on Real Estate	136,098,835 760,631,113 36,375,638 5,000,000 6,356,311 43,948,436 6,687,053 3,750,957 1,667,014

Bank Premises Liability of Customers Other Assets	\$17,648,94: 9,570,39
Other Assets \$1,568,792,400	2,635,450
LIABILITIES	
Capital Authorized	
Capital Paid Up	114,422,366
Reserve Fund	113,! 82,653
Notes in Circulation. Balance due Dominion Communication	113,060,988
Deposits after Notice	
Deposits elsewhere.	. 691,591,287
Balance due Banks in Canada. Balance due Banks in United Kingdom	. 95,912,047
Balance due Banks in United Kingdom	8,797,063
Balance due Banks elsewhere	9,687,219
Acceptance under Letters of Credit	
Other Liabilities	. 9,570,397
Other Liabilities	3,135,701
Loans to Directors	
Average Dominion Notes held	
Greatest Amount in Circulation	
	. 102,072,374

Are You Off to the Woods?

Doubtless your holiday has been well earned, but even so, you are not justified in running the extra risks involved without having adequate insurance on your life.

If you have insurance your holiday will be all the happier. You will be absolutely sure it is right both as to protection and investment if in the

CANADA LIFE ASSURANCE COMPANY

HERBERT C. COX. President and General Manager

WESTERN MONEY-WESTERN ENTERPRISE WESTERN ENERGY

The Western Empire Life Assurance Company

Head Office: 701 Somerset Bldg., Winnipeg, Canada.

POLICIES SECOND TO NONE.

PLAIN BUSINESS CONTRACTS FOR BUSINESS MEN.

Vacancies for proven producers as District Managers. If you want to increase your earnings, see our latest Agency Contracts. Apply-

WILLIAM SMITH, Managing Director

The London Mutual Fire Insurance Company

Established 1859

Assets \$863,554.52 Surplus to Policyholders \$433,061.40

Directors

A. H. C. CARSON, Toronto, | President (Carson & Williams Bros., Ltd.)

R. Home Smith, Toronto, Vice-President

(Commissioner Toronto Harbor Board, Governor Toronto University)

F. D. WILLIAMS, Managing Director

A. C. MCMASTER, K.C., Toronto (Solicitor Toronto Board of W. T. KERNAHAN, Toronto (Man. Dir. O'Keefe Brewery Co.)

S. G. M. NESBITT, Brighton, Ont. (Director Dominion Canners)

H. N. COWAN, Toronto
(President The Cowan Co.,
Ltd., Chocolate and Cocoa Manufacturers)

G. H. WILLIAMS, Winnipeg (President Canada Hail Insce. Co.)

Head Office, 31 Scott Street, Toronto F. D. WILLIAMS, Managing Director

WESTERN ASSURANCE COMPANY

INCORPORATED 1851 Fire and Marine

Head Office: TORONTO, Ont.

W. R. BROCK,
President Vice-President and General Manager

C. C. FOSTER,
Secretary

CROWN BRITISH ASSURANCE Corporation, Limited OF GLASGOW, SCOTLAND

The Right Hon. J. Parker Smith, Pres. D. W. Mackennan, Gen. Mgr. Head Office Canadian Branch—TRADERS BANK BLDG., TORONTO
A. C. Stephenson, Manager
Liberal Contracts to Agents in Unrepresented Districts

Good Places for Strong Workers

Always ready to negotiate with energetic men capable of producing paid-for Insurance in satisfactory volume. Much unoccupied and desirable territory.

Union Mutual Life Insurance Co. Portland, Maine

ARTHUR L. BATES, PRESIDENT. HENRI E. MORIN, SUPERVISOR

For Agencies in the Western Division, Province of Quebec and Eastern Ontario, apply to WALTER I. JOSEPH, Manager. 502 McGill Building, Montreal.

For Agencies in Western Ontario, apply to B. J. ATKINSON, Manager, 107 Manning Chambers, 72 Queen St. West, Toronto

CALEDONIAN INSURANCE COMPANY

The Oldest Scottish Fire Office

Head Office for Canada MONTREAL J. G. BORTHWICK, Manager

MUNTZ & BEATTY, Resident Agents

Temple Bldg., Bay St., TORONTO

Telephone Main 66 & 67

The Northern Assurance Company, Ltd. of London, Eng.

CANADIAN BRANCH, 88 NOTRE DAME ST. WEST, MONTREAL Accumulated Funds, 1914\$41,615,000

Applications for Agencies solicited in unrepresented districts. G. E. MOBERLY, Supt. E. P. PEARSON, Agt. ROBT. W. TYRE, Man. for Can.

BUILDING PERMITS COMPARED

(DEPARTMENT OF LABOUR FIGURES)	MAY 1915	MAY 1914	DECREASE
Nova Scotia:	9		
Sydney Halifax	15,950 112,725	20,638 87,836	4,688 21,889*
New Brunswick:			
St. John	76,900 136,710	79,700 52,370	2,800 84,310*
QUEBEC:			
Quebec. Three Rivers Maisonneuve Montreal. Westmount Longueuil	162,548 26,225 10,600 529,167 124,300 3,500	440,065 32,350 385,950 2,517,148 125,950 15,500	277,517 6,125 375,350 1,987,981 1,650 12,000
ONTARIO:			
Ottawa Smith's Falls Brockville Kingston Belleville Peterborough Toronto St. Catharines Niagara Falls Welland Hamilton Brantford Paris Galt Guelph Berlin Woodstock Stratford London St. Thomas Chatham Windsor Owen Sound North Bay Cobalt Haileybury Sudbury Port Arthur Fort William	357, 700 2,5*6 3,550 22,410 36,230 15,940 807,769 29,499 23,950 25,841 304,240 22,575 3,720 13,09 ; 62,465 37,485 8,483 31,670 184,350 19,750 50,580 5,740 6,748 4,500 12,915 15,748 54,450	478,475 14,300 9,850 47,331 8,410 105,260 2,827,513 173,234 47,400 45,697 327,400 126,195 8,865 65,800 69,905 78,005 310,885 82,919 244,785 13,450 76,4 0 c 23,756 76,4 0 c 23,756 12,250 12,225 248,200 167,5×8	120,975 11,800 6,300 24,921 27,820* 89,320 2,019,744 143,735 23,1 0 119,856 23,160 103,620 5,145 52,705 7,440 16,312 46,335 62,945 1,816* 184,205 7,710 67,652 750 185,285 151,790 123,680
Winnipeg. St. Boniface. Brandon.	135,000 14,425 6,1 0	2,888,950 160,015 78,830	2,753,950 145,590 72,730
Regina	27,315	615,120	587,805
Swift Current. Yorkton Weyburn Estevan	220 8,500 6,250 10,025	31,597 6,5 0 92,700 55,775	31,377 2,000* 86,450 45,750
ALBERTA: Bdmonton. Medicine Hat Lethbridge MacLeod Red Deer	22,900 2,510 5,390 Nil 400	1,461,800 228,140 73,040 575 2,300	1,438,900 225,630 67,650 575 1,900
BRITISH COLUMBIA:			
Vernon Kamloops New Westminster Vancouver Point Grey North Vancouver Victoria Oak Bay Prince Rupert	1,170 4,100 6,730 719,280 23,195 3,199 42,975 5,700 1,050	5,520 9,115 74,462 524,380 108,429 12,610 252,775 34,475 26,400	4,350 5,015 67,732 194,900* 85,234 8,611 209,800 28,775 25,350

INDEX NUMBERS OF COMMODITIES

(DEPARTMENT OF LABOUR	of mod es	INDEX NUMBERS			
FIGURES)	No. of Commod- ities	May 1915	April 1915	April 1914	
I GRAINS AND FODDERS:		212.5			
Grains, Ontario	6 4	212.5	216.9 203.8	149.5	
Fodder	5	198.7 186.0	189.6	131.3	
All	15	200.0	204.3	149.8	
II. Animals and Meats:		000 =			
Cattle and beef	6	226.5 167.2	206.6 161.8	222.9 169.3	
Hogs and hog products	3	189.6	179.8	162.2	
Poultry	2	188.4	204 0	221.8	
Poultry	17.	194.5 147.0	185.7	193.1	
IV. Fish:	9	147.0	161.0	129.5	
Prepared fish	6	144.6	147.7	148.4	
Fresh fish	4	154.5	146.0	153.1	
A11	9	148.5	147.0	166.9	
V. OTHER FOODS: (A) Fruits and vegetables					
Presh fruits native	1	147.1	137.9	210.8	
Fresh fruits, foreign	3	147.1 87.3 123.9	83.4	95.6	
Dried fruits	4	123.9	123.9	121.7	
Fresh fruits, foreign Dried fruits Fresh vegetables Canned vegetables	3 6	131.4 101.2	131.6 102.4	206.7 97.7	
All	17	116.6	115.5	144.4	
All (B) Miscellaneous groceries and provisions		THE A			
Breadstuffs. Tea, coffee, etc. Sugar, etc. Condiments.	10	166.7	167.9	125.9	
Tea, coffee, etc	6	128.5 133.4	115.5	102.9	
Condiments	5	120.3	120.3	104.6	
All	25	142.2	142.7	113.2	
I. TEKTILES:	=	155.3	100 1	140.0	
Woollens	5 3	127.5	162.1 125.8	142.9 145.0	
Silks	3	85.6	80.3	93.2	
	2	226.2	226.6	231.1	
Flax products	4 2	168.7 103.5	168.7 103.5	114.7 104.7	
All	20	143.9	145.4	135.2	
I. HIDES, LEATHER, BOOTS AND SHOES:			part though the		
Hides and tallow	4	192.1	202.7	28.3	
Leather	4 3	173.5 158.3	172.2 158.3	151.4 155.7	
Leather. Boots and shoes All. II. METALS AND IMPLEMENTS:	11	176.1	179.5	173.3	
I. METALS AND IMPLEMENTS:		104 4			
Iron and steel	11 13	104.4 195.0	104.1 182.4	102.2	
Implements	10	111.1	110.5	118.1 106.6	
All	34	141.1	136.0	109.6	
V Print Aug I commission	6	151.8	110.0	100.0	
Fuel	4	90.0	119.3 90.0	123.6 92.2	
Lighting.	10	105.5	107.6	111 1	
X. BUILDING MATERIALS:					
Lumber	14 20	177.5	177.5	183.6	
Miscellaneous materials	14	154.6	111.2	112.7 140.6	
Paints, oils and glass	48	143.1	142.0	141.5	
I. House Furnishings:		1100			
Furniture	6	146.0 160.8	146.7 160.8	147.2	
Table cutlery	2	80.2	80.2	72.4	
Crockery and glassware Table cutlery Kitchen furnishings	4	125.5	125.5	125.3	
All	16	136.3	136.6	129.0	
II. DRUGS AND CHEMICALS	16	159.5	156.3	111.6	
Furs	4	133.8	133.8	241.3	
Liquors and tobacco	6	135.0	137.8	138.4	
Sundries	7	117.2	115.8	108.9	
A11	17	127.4	127.8	150.5	
commodities					

^{*} Eight commodities off the market, fruits, vegetables, etc.

MONTREAL STOCK EXCHANGE—UNLISTED SECURITIES

The second secon	-			WEEK END	ED JULY 21st				
Mines	Par Value	Sellers	Buyers	Sales	Miscellaneous (Continued)	Par Value	Sellers	Buyers	Sales
Porcupine Crown Mines, Ltd	\$ 1				Dominion Glass Co., Ltd	\$ 100		9	
Miscellaneous					Frontenac Breweries Copref.	100 100 .	88		
Asbestos Corp. of Canadapref.	100	10		10	" pref.	100			
British Can. Canners, Ltdbonds	500 100 500			500	Mexican Northern Powerbonds	100 100			
Can. Felt	100 100				Mexican Mahogany & Rubber Corpbonds Mont. Tramway & Power Co	100 100 100	40		100
Can, Light & Power. bonds Can, Coal & Coke	100 100 100	60		3000	National Brick	100 100	42 72		100
Canadian Pacific Notes.	100			11000	Peter Lyall Construction pref. Sherbrooke Railway & Power Co.	100	18		
Carriage Factories, Ltd pref.	100 100	36 79	35	155	Western Can. Powerbonds Wayagamack Pulp & Paper Co	500 100 100	25	****	
Cedars Rapids Mfg. & Power Cobonds	500 100 100	60		31 15''0	bonds	100	74		2000

BRITISH AMERICA

ASSURANCE COMPANY (FIRE, MARINE) Incorporated Head Office, TORONTO

BOARD OF DIRECTORS:

W. R. BROCK, President
ROBT.BICKERDIKE, M.P.
H. C. COX
D. B. HANNA
JOHN HOSKIN, K.C., LL.D.
ALEX. LAIRD
Z. A. LASH, K.C., LL.D.
W. B. MEIKLE Managing Director
B. F. GARROW, Secretary

Assets, Over \$2,000,000.00

Losses paid since organization over \$38,000,000.00

THE DOMINION OF CANADA GUARANTEE & ACCIDENT INS. CO.

Accident Insurance Sickness Insurance Plate Glass Insurance Burglary Insurance Automobile Insurance Guarantee Bonds

The Oldest and Strongest Canadian Accident Insurance Company

Toronto

Montreal

Winnipeg Calgary

Vancouver

COMMERCIAL UNION ASSURANCE CO.

Waterloo Mutual Fire Insurance Company

ESTABLISHED IN 1863 Head Office, Waterloo, Ont.

WM. SNIDER, President.
FRANK HAIGHT, Manager.

GBORGE DIEBEL. Vice-President.
ARTHUR FOSTER, Inspector.

THE LAW UNION & ROCK INSURANCE CO., Limited

or LONDON

Assets exceed \$48,000,000 00 Over \$12,500,000.00 invested in Canada FIRE and ACCIDENT RISKS Accepted Canadian Head Office: 57 Beaver Hall, Montreal Agents wanted in unrepresented towns in Canada.

W. D. Aiken, Superintendent

Accident Department

J. E. E. DICKSON, Canadian-Manager

Economical Mutual Fire Ins. Co. of Berlin

HEAD OFFICE

BERLIN, ONTARIO

CASH AND MUTUAL SYSTEMS TOTAL ASSETS, \$725,000 AMOUNT OF RISK, \$27,000,000 GOVERNMENT DEPOSIT, \$50,000

JOHN FENNELL, GEO. G. H. LANG, W. H. SCHMALZ, President Vice-President Mgr.-Secretary

ANGLO-AMERICAN FIRE INSURANCE COMPANY

J. W. RUTHERFORD, General Manager. APPLICATIONS FOR AGENCIES THROUGHOUT THE PROVINCE OF ONTARIO ARE INVITED TORONTO 61-65 Adelaide Street East

SIMPLICITY FIRST

is about as important in your life assurance as "Safety First," because a contract that is not simple to understand may not be safe for your particular purpose.

The life assurance policy of the future must be an attractive and exactly worded contract, but above all CLEAR and SIMPLE — the new policy standard as set by

The Sovereign Life Assurance Co. of Winnipeg

Atlas Assurance Co., Limited OF LONDON, ENGLAND

The Company commenced business in the REIGN OF GEORGE III. and the following figures show its record:—

At the Accession of Income KING GEORGE V.

KING GEORGE V.

KING BUWARD VII.

KING GEORGE V.

KING GEORGE V. \$ 387,065 657,115 789 865 3,500,670 6,846,895 800,605 3,038,380 4,575,410 11,185,405

and at
31st DECEMBER. 1914 ... 7,489,145 ... 19,064,425
In addition the Company has a Subscribed Capital of Eleven Million
Dollars (of which \$1.320.000 is paid up).

Agents wanted in unrepresented districts.

Head Office for Canada, 179 St. James St., MONTREAL MATTHEW C. HINSHAW, Branch Manager

UNION ASSURANCE SOCIETY

LIMITED

(FIRE INSURANCE SINCE A.D. 1714)

Canada Branch

Montreal

T. L. MORRISEY, Resident Manager

North-West Branch Winnipeg

THOS. BRUCE, Branch Manager

MARTIN N. MERRY, General Agent -TORONTO

Agencies throughout the Dominion

SUN FIRE

FOUNDED A.D. 1710

THE OLDEST INSURANCE CO. IN THE WORLD

Canadian Branch ...

Toronto

H. M. BLACKBURN.

LYMAN ROOT, Assistant Manager Manager.

The LONDON ASSURANCE

Head Office, Canada Branch, MONTREAL

Total Funds ...

Established A.D. 1720.

FIRE RISKS accepted at current rates

Toronto Agents .. S. Bruce Harman, 19 Wellington St. East

TRADE OF CANADA BY COUNTRIES (Figures of the Department of Trade and Commerce, Ottawa.)

CGUNTRIES.		MONTH 1914	OF MARCH	1915	-	TWELVE MONT	THS ENDING M	
- Daniel Daniel	Imports	Exports	Imports.	Exports	Imports	Fxports	Imports	1915 Export
United Kingdom	\$ 11,123,091	# 001 00F	\$ 000 000	\$	8			2 Aport
ustralia Sermuda.	118,23	7,689,807 418,765	6,967,687 111,255	24,413,749	131,942,763	222.322.766		211,758,8
Sermuda	294	45,318	1,54)	441,286 72,790	713.111	4,705,666	412,205	5.551 6
Janeila Allica:		20,0.0	1,017	12,700	7,539	405 109	23.923	3t.8 21
Bast	6,125	2,837	3,616	4,620	15,975	57,124	23,516	59.8
West	29,783	328,037	7.283	852,154	477,823	3.834 592	314 887	4,645 5
Sritish Bast Indies	816,574	2,105 57,358		5,418	29,118	39,011		. 40.9
Guiana	579,269	97,621	835,422	78,792	7 218.987	688,779	6.547.548	686,0
Honduras	67,183	558	29.4,367 13,181	149,749	3,178 462	652.730	2.953,534	678,7
West Indies	152,309	538,628	61,613	650,749	155,796 4,347,310	9 358	49,786	9,4
Hill	35,958	17,638	9.0	8,520	240,719	4,489 869 118,729	6,162,338	4 366.7
Dibraltar Tong Kong					. 17	38.004	1,780,363	112.6
Talta	235,365	258 569	330,699	107,225	1,0 0.521	1,882,281	1,248,575	1,436,3 655,0
ewfoundland.	356 29,437	3,750	173		2,744	108,389	949	66,0
lew Zealand	389,957	200.6 4 141.358	53.118	281,718	1,841.351	4,770.200	1,215,160	4,481,1
ther British Empire	4,911	150	437,550 2,573	172.720	3,192,900	1,935,876	3,903,616	2,623.8
Totals, British Empire	13,590 321			3,728	25.145	3,507	27.392	17,2
Poresen Countries	13,037,021	9,803,103	9,126 036	27,246,986	154.399.881	246,061,994	115,272,787	237,558,70
rgentine Republic	312,824	20 444					R VIII CONTRACTOR	
	131,043	29 141	736,231	25.498	2,603,128	2,135,273	3,334,787	639.40
	1,853	24,297	1,917		1,773,021	378 824	642,182	279,78
	392,055	170 087	10,110		5,282	33,988	1,865	6.2
razil. entral American States	175 987	29,080	87.137	175,270	4 491.126 1.163.785	4,819,843	1,875,963	3.259.38
HIDA	32,:88	5,609	4,517	4.093	163 483	767,858 114.114	1,149,551	542.51
	88.337	57.193	16,742	73 680	913 262	473,189	118,017	72,81
olompia		3,675	190	15,563	767,289	134 478	1,042,383	339,03
	6.728	941	3,6'5	2,007	150,545	25.686	182,082	55,34 24,1
	77.129	169,656	207,162	221,877	3,952,587	1,828,521	1,617,291	1,479,38
	14,271	61,333 2,124	2,563	28,199	112 629	637,893	44,344	717,28
utch B. Indies. utch Guiana	161,356	3,460	13,227	1,129	259,368	15.876	115,469	16,25
cuador	27,963	5,513	19,221	4,270	976 090 216,126	20.366	197,742	25,92
	65	225	1,155	2.2	2,657	46 749	1:6.376	40 94
rance	7,105	3,545	593	1,4-6	49 064	19,145 62,677	1,155 30,482	8 61
	1.190,890	219.384	450,515	1,903 869	14,276 378	3 810,562	8.449,186	26,48
	499	970	58	622	41,505	57,105	8,361	14,595,70 4,10
	1.063.683	2,499	11,814	2,824		20,862		32,54
	19.209	444,331	13.045	10.000	14,586 223	4.433.736	5.083.986	2,162.01
	6,891	6,627	1,139	19,223 4,887	445,036	11,934	417.911	87.49
ayti		2,443	1,100	1,001	61,36	35,413	32,655	71.42
	173.571	62,298	91,3 5	50,813	2,090,387	37,783 655,256	1,472. 99	4,16
orea	237,194	99,600	274,955	232,478	2,604,216	1.589.067	2,783,465	1,840,91
		10				12,880	75	1,037,00
	237.519	2,622	32 162	3,320	1,471,182	56,594	1.229.977	18,55
	120 229,484	14 483 222,437	96.206	15,854	6.168	118,236	4,244	155.33
	52,111	117.017	19,434	55,143	3.015.456	5,508,806	1,769,256	5,254.82
inama	02,111	20,057	10,333	14,244 22,456	486,379	845.384	335,647	1,000,79
ru	142,500	850	84,861	4,409	748,546	2/3.694		129,03
illippine Islands	240	4 539	79	3,214	5,715	11.81	1,494.046	13,14
rtugal	1,561	42.565		98 642	1,613	543,286	6,204	41.57
rtugese Africa	24,394	4,161	10 497	4,046	277,381	55,481	215,608	468.69 788.48
umania		17,620 8,216		11,828	************	91.296	220,000	79.61
ISS12	13,923	185,848	12.183	1,108,488	4,556	69.800	7,145	3.15
	410,047	2,370	653,444	1,108,478	482,809 2,942 333	1,431,580	105,455	1,331,19
	4,163	900	777	2,995	80. 84	59,721	3,193,796	3,43
	73,751	45,341	48,515	26,513	1,352,133	3,171 63,199	12,672	16,32
redenitzerland	59,914	6,278	49.663	2,467	6 13 40	177,492	977,418	489,68
	400.909	6,397	420,609	549	4,314,805	16 715	545,835 3,979 256	173,29
	40,5°9 35,025 8 4	7,222	10,356		494 981	449,378	323,227	16,448 5,96
	13,618	26,349,216	28,359,091	38,253,387	410,786 091	200,459,373	428 616.527	215,409,32
	9,326	42,022 945	305	23,853 2,394	79,170	186,668	41,841 12,781	323,87
	36,681	17.762	5 446	4,270	55,726 133,943	90,615	12,781	52,820
toreign countries	29,132	7,504	200	5,284	117,468	139 264	209,626	56.19
Totals, foreign countries	40,929,908	28,563,721	31,732,143	42,435,833	479,164,298	43,630	139,268	47,288
	54,520,229	38.366,824				232.935.934	472.091.576	253,250,173
Grand Totals	03,040,440	30,000,024	40,853,179	69,682 819	633,564,179	478,997,928	587,364,368	490,808,877

PRELIMINARY STATEMENT OF THE TRADE OF CANADA FOR MAY

		Month of May	ALCOHOLD SERVICE	Twel	ve Months ended	May
	1913	1914	1915	1913	1914	1915
Dutiable Goods Free Goods Total imports (edge.)	\$ 40,120,651 20.393,633	28,346,934 16.730,005	\$ 19.851.612 14,539,196	\$ 447.654,460 231,960.058	\$ 389,869,910 201,471,052	\$ 263,892,16 172,246.99
Total imports (mdse.)	60,514,284 203 579	45,076,939 537,594	34,390,808 656,136	679.614,518 5.561,266	591,340 962 15,378.272	436,139,16 132,349,97
Total imports	60,717,863	45 614,533	35,046,944	685.175.784	606,719,234	568,489,14
Duty Collected	10,306.244	7.619.746	7,255 412	116.634.539	102 452,842	78.347,54
EXPORTS. Canadian Produce—The mine The fisheries The forest Animal produce Agricultural produce Manufactures Miscellaneous Total Canadian radiance	4,043.140 995.709 3,039,563 3,225,939 13,267,228 4,202,439 9,953	4 307,615 785,041 3,296,455 3,296,507 12,241,377 5,997,277 81,363	5,057,175 872 314 3,487,103 3,487,231 12,746,727 16,121,149 308,787	57,564,202 16,959,846 43,800,484 45,367,289 149,261,686 45,580,569 101,369	59,055,009 20,321,688 43,054,053 54,435,705 192,324,071 60,054,891 200,877	52,604,18 19,953,65 42,896,03 76,033,29 135,374,93 104,589 83 980,56
Total Canadian produce Foreign produce	27.883,971 2,298.518	30,005.635 2,885,528	42,080,486 1,440,434	358,635,445 23,137,248	429.446.294 24.192.626	432,432,50 52,501,07
Total exports (mdse)	30.182.489 821,964	32,891.163 433,294	43.520,920 1,455,457	381,772,693 15,586,556	453,638.920 23,742,195	484,933,579
Total exports	31,004,453	33,324,457	44,976,377	397,359,249	477,381,115	34,126,620 519,060,203
Merchandise	90,696 773 1,025,543	77,968-102 970-880	77 911,928 2,111.593	1,0\$1,387.211 21,147.822	1,044,979,882 39,120,467	921,072,74 166,476,60
Total trade	91,722,316	78.938.990	80,023,321	1.082.535.033	1.084.100.349	1.097.540.94

*Nore—It will be noted that the figures relating to the imports of coin and bullion for the twelve months ending May, 1915, amounted to \$132,349,976, as against \$15,378,272 for the same period of 1913-14. Although it has been customary to include these figures in Trade returns, the total trade figures are seriously disturbed by them in this instance and they should not be taken as an indication of the trade of Canada.

The Northern Trusts Co.

Executor, Administrator, Trustee

No moneys on deposit; No Bonds or Debentures issued

The clause in the Company's Charter enabling it to include in its activities the acceptance of moneys on deposit and the issue of Bonds and Debentures was, at the special request of the original Directorate, struck out.

Sole liability to the public represented by Guaranteed Mortgage Investments to an amount not exceeding the paid up Capital of the Company, and secured in each instance by improved Parm and City Property to the value of more than double the amount of the mortgage investment.

Head Office

Winnipeg

THE CANADA NATIONAL FIRE

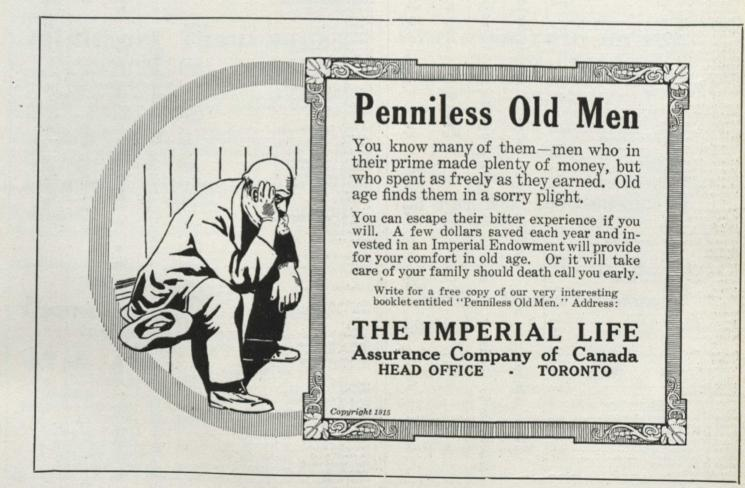
INSURANCE COMPANY

HEAD OFFICE: WINNIPEG, MAN.

SURPLUS TO POLICYHOLDERS - \$1,576,398
A Canadian Company Investing its Funds in Canada
General Fire Insurance Business Transacted

APPLICATIONS FOR AGENCIES INVITED

Toronto, Ont., Branch: 20 King St. West, C. B. CORBOLD, Mgr.



CANADIAN BORROWINGS TO DATE

In a very interesting circular on the current financial situation, Mr. R. D. Bell, of Messrs. Greenshields and Company, Montreal, discusses the actual foreign investment in Canada for the first six months of the year. He says:—"On the face of it, the showing as to borrowings of foreign capital for the first six months of this year is astonishingly large. According to The Monetary Times' record we secured \$101,470,000, which represents a higher average per month than the years 1908 to 1912 and is only exceeded by 1913 and 1914. Considering the capital actually invested here it is necessary to deduct from this total \$25,000,000, which was the amount borrowed by the government in London and which must be credited to war account. That brings the monthly average of fresh capital acquired below that of any of the previous six years. It should also be noted that private borrowings which in past years were large and not included in the record are negligible now. These two factors

reduce materially the half year's investment as compared with former periods."

The figures of *The Monetary Times* which Mr. Bell quotes, however, represent only general loans such as government, municipal, corporation and railroad, and do not include war loans. Mr. Bell also deducts from the total, \$25,000,000 which was borrowed by the Dominion government in London last March. This should not be deducted and should not be credited to war account, as the loan was obtained, with the British treasury's sanction, to finance public works in Canada. To obtain the total of all borrowings by Canada for the first six months of the year, we must add to the \$101,470,000, or a revised sum, a total of \$60,000,000 borrowed from the Imperial government for war purposes at the rate of \$10,000,000 monthly. Thus the war loans for the half-year totalled \$60,000,000 and the ordinary loans \$128,000,000, which is the revised total of *The Monetary Times* for the half-year, and the details of which were printed in these columns on July 9th.

Montreal and Toronto Stock Transactions

(WEEK ENDED JULY 21st)

(WEEK ENDED J	(WEEK ENDED JULY 21st)					
Montreal Stocks	Min.price			Sales		
Ames-Holden com pref. Bell Telephone pref.	. 55 . 55	8 ³ / ₄ 55	7½			
Brazilian	54	145		21 15		
British Columbia Packerscom	105	$\frac{116\frac{1}{2}}{74}$	733	1692		
Canada Cement com Com Com pref	98 28½	98 28		1032		
Canadian Converterspref	90	901		10		
Canada Cottons	34	34 26		1		
Canadian General Electricpref.		91		10		
Canadian General Electric Canadian Locomotive pref.	30 78	41				
Canadian Pacific Railway	155	1441	142	9		
Canadian Pacific Railway Canada Steamship Lines com pref. (Voting Trust)		59				
		50	47	4370		
Dominion Iron nref.	$\frac{62\frac{1}{2}}{72}$	62		46 76		
Dominion Bridge	107 31	132½ 31	130	400		
Dominion Coalpref. Dominion Steel Corporationcom.	98	98 31½	31	5 2314		
Dominion Textile	64 101	73 102	71	22		
Goodwins, Ltdpref.	70	26				
Hollinger Gold Mines	177	253		475		
Lake of Woods Millingpref.	91	91		17		
Lake of Woods Milling pref. Laurentide Co. pref.		160	120			
Macdonald	593	····	79	10		
Mackay Companiespref. Montreal Light, Heat and Power	65 211	67½ 218	66 215 1	20 150		
Montreal Cottons	51	100	99			
Montreal Loan & Mortgage pref. Montreal Telegraph	99					
Montreal Tramways deb.	220	140 220		75		
	811	811 491				
National Breweries		•••		400		
	84 107		62 118	135		
Ottawa Light, Heat and Powerpref.	120	120	115	10		
renmans	49	52	49			
Penmans pref.	82 75	82		71		
Quebec Railway, Light, Heat & Power Shawinigan Water and Power		$10\frac{1}{2}$ 115	10 113	311 476		
Shaw rights Sherwin-Williams com, pref.	55	55		10235		
	20	99		5		
000		6	33	10		
Spanish River com. Steel Co. of Canada pref.	69	16 69	15%	375		
Coronto Railway		111		23		
deketts	16 29	16				
West Indiapref. Windsor Hotel	90 75	90				
Winnipeg Railway	100	180				
Bank of British North America		145				
Bank of Montreal	234	203 239	2341	52		
Bank of Toronto	207 211	207 211				
Bank of Nova Scotia		119 261				
Molson's Bank		180		''i		
Quebec Bank Royal Bank	****	201				
Jnion Bank Montreal Bonds	2211	221½ 140				
sell Telephone	964	981	973			
anada Cement anadian Cottons	92 78	93½ 78	93 78	1000 2500		
Canadian Consolidated Rubber	88 95	88 · 95		1000		
Dominion Cotton	98 90	100	99	8000		
ominion Iron and Steel	85 97	88	85 ³ 97			
Ominion Textile	97 97		100 97	1000		
eewatin Mill. ake of the Woods Milling Co.	99		100	1000		
aurentide Paper Co	100	95	101			
lontreal Light, Heat and Power	95 99	103	100			
ational Breweries						
ational Breweries	100		103			
ational Breweries. ova Scotia Steel and Coal. gilvie Flour Mills. Series B gilvie Flour Mills Series C			103 103 103			
ational Breweries. ova Scotia Steel and Coal gilvie Flour Mills. gilvie Flour Mills. Series B gilvie Series C orto Rico.	100 100 100 100 80		103			
ational Breweries. ova Scotia Steel and Coal gilvie Flour Mills. gilvie Flour Mills. Series B gilvie Corto Rico. rice Bros. uebec Railway, Light and Power.	100 100 100 80 75 45	193	103 103 46	9000		
ational Breweries. ova Scotia Steel and Coal gilvie Flour Mills. gilvie Flour Mills. Series B gilvie Series C orto Rico rice Bros.	100 100 100 80 75		103	9000		

. Toronto Stocks	Min.price	Asked	Bid	Sales
Asbestospref.				
Bell Telephone	140	81/2	818	545
British Columbia Fish		58		
Brazilian	110 53	53		
Canada Buand	30	30		
Canada C. & F	90	90	10000	6
Canadian General Electric Canada Landed & National Investment.	91	91		
Canadian Locomotive	162 30	162 42	1111	
Canadian Lacific Railway	78		1111	3
Canadian Pacific Railway notes	155		1413	40
Canada Permanent	188 110	188 110		
Canadian Salt		91	9	220
Cement	59 28	59 28		
City Dairy	9 1	901		
City Dairy com.	98	98	100	····i
Colonial Loan. Consumers Gas.	78	78		
Coniagas Mines Crown Reserve Mines	176	460	180	600
Dominion Canners	31	50 31	45	9000
Dome rights	91	91		490
Dominion Iron	72		80	181
Dominion Steel Company	20	32	31	10 50
F. N. Burt	100 65	100		
Dominion Telegraph	89	89		****
(20 %)	138		140	****
Hollinger Gold Mines. Huron & Brie.	211	26 1 211	25%	145
	91	211	****	•••
Kamanistiquia pref. La Rose Consolidated pref. Landed B. & L.		• • • • •		
La Rose Consolidated		50	45	100
Lon. Can.	144		147 134	
Macdonald				4
Mackay Companies	59 1 65	79홍	79 1 66 1	83
Maple Leaf Milling	28	56	54	295 241
Monarch pref.	88 82	96 82	95	62
Mackay Companies. Mackay Companies. Pref. Maple Leaf Milling. Maple Leaf Milling. Maple Leaf Milling. Pref. Nonarch Nonarch Nova Scotia Steel. Ogilyie Flour Mills		560	550	965
Ogilvie Flour Mills	45 ³ 107	65	$62\frac{1}{2}$	10
Petroleumpref.	80	80	825	
Nova Scotia Steel. Ogilvie Flour Mills Pacific Burt. Petroleum Penman's	49		829	••••
	82	82		
Quebec Railway	59	99		
Russell Motor. pref.	Free 2)		27	
Shreuded Wheat	92 93	92		
Spanish Riverpref.	Free	93		
Spanish River Steel Company of Canada Tooke pref	69	16 69	153	1808
Toronto General Trust.	16			46
Toronto Mortgage	200 138	208	200	
Toronto Railway Trethewey Silver Mines.	111	111		
Address	29	16 29	11½	3150
Twin Citypref.	90 933	90 93		
Western Canada Flour				
Bank of Commerce. Bank of Ottawa	203	203 207		
Bank of Montreal	201	201		i
Bank of Nova Scotia	234 261	261		
Bank of Toronto Dominion Bank	211 227	211 227		
Imperial Bank Merchants Bank	210	210		5 2
Molsons Bank	180 201	180		
Standard Bank	2211	2211		
Union Bank	215 140	140	218	1
Canada Bread	93	93		1500
Canadian Locomotive. Dominion Canners.	88			1700
	90	::::		
Penman's Limited	87		89	
	and the same of th	****		STATE OF THE PARTY OF

Montreal figures supplied to *The Monetary Times* by Messrs. Burnett & Co., St. Sacrament St., Montreal. Toronto quotations "and interest."

Mr. F. C. Armstrong, who was recently appointed joint manager of the Export Association of Canada, Limited, is an electrical engineer by profession. He was born in Durham County, Ont., and was educated at Peterboro Collegiate and Toronto University. Mr. Armstrong was with the Canadian General Electric Company from 1891 to 1898. He then went to England, and later represented several English concerns in South Africa, South America and Russia until 1913, when he returned to Montreal. Mr. Armstrong holds a commission as lieutenant of the 91st Highlanders, Montreal.



EMPLOYER'S LIABILITY

PERSONAL ACCIDENT

SICKNESS

ELEVATOR

GUARANTEE AND ACCIDENT COY.

Limited

Head Office for Canada: TORONTO

Established 1869

FIDELITY GUARANTEE COURT BONDS CONTRACT INTERNAL REVENUE TEAMS AND AUTOMOBILE

D. W. ALEXANDER, Manager for Canada

Business Permanency

One of the greatest contributors to the permanency of a business is partnership insurance.

A North American Life partnership policy will establish a high degree of credit, and safeguard your business in any eventuality, be it financial stringency or death.

The numerous advantages which this form of policy offers will be explained by any representative, or upon direct communication with

North American

Assurance Company "SOLID AS THE CONTINENT."

Head Office: TORONTO, CANADA

Minimum Insurance

Economists estimate that fifteen dollars per week is the smallest amount upon which a widow, with say two children, can maintain herself and family respectably.

This means that the smallest amount of insurance carried should be such a sum as safely invested would yield \$780 per annum. At 6% this means \$13,000.

Very few men can afford to carry such a sum. Those who cannot assume such an amount should nevertheless make it their aim, and as circumstances improve add to their protection until this point is reached.

The MUTUAL LIFE ASSURANCE CO. OF CANADA

Waterloo

Ontario

A TYPICAL GREAT-WEST LIFE RESULT

Policy issued 1895-matures 1915. \$5,000 on the 20 Pay Life Plan. AGB 24. PREMIUM \$132.60.

Options at the end of 20 years.

or (b) Apply Surplus to purchase paid-up addition to Policy of \$3,820, making a Total paid-up Insurance of \$8,820

(2) Surrender Policy for Cash (Guarantee \$2,090, Profits \$1,705). \$3,795

Ask for other Policy Results and rates-stating age nearest birthday.

The Great-West Life Assurance Co.

The Imperial Guarantee and Accident Insurance Company of Canada

Head Office: 46 KING ST. W., TORONTO, ONT. IMPERIAL PROTECTION

Guarantee Insurance, Accident Insurance, Sickness Insurance, Automobile Insurance, Plate Glass Insurance. A STRONG CANADIAN COMPANY

Paid up Capital - \$200,000.00.
Authorized Capital - \$1,000,000.00.
Subscribed Capital - \$1,000,000.00.
Government Deposits - \$111,000.

Guardian Assurance Company Limited - Established 1821.

Assets exceed Thirty-Two Million Dollars Head Office for Canada, Guardian Bldg., Montreal

H. M. LAMBERT, Manager. B, B. HARDS, Assistant Manager.

ARMSTRONG & DeWITT, General Agents. 6 Wellington Street East Toronto

Great North Insurance Co.

Head Office

CALGARY, Alta.

OFFICERS

President and Manager ... W. J. WALKER, Bsq. 1st Vice-President ... HON. P. B. LESSARD, M.L.A. 2nd Vice-President, C. F. P. CONYBEARE, D.C.L., K.C. DIRECTORS Secretary ... A. H. MELLOR, Esq.

Hon. Alex. Rutherford, B.A., LL.D., B.C.L.,
South Edmonton South Edmonton
F. A. Walker, M.L.A. Bort Saskatchewan
Edward J. Fream, Esq.
C. F. P. Conybeare, D. C.L., K.C. Lethoridge
W. J. Walker, Esq. Calgary
Geo. H. Ross, Ll.B., K.C. Calgary

Hudson Bay Insurance Co.

Head Office

VANCOUVER, B.C.

J. R. BERRY, President. C. E. BERG, General Manager.

Authorized Capital \$2,000,000.00 Subscribed Capital 872,400.00 Paid-up Capital 188,080.00 . . Net Cash Surplus 107,041.60 979,441.60 SECURITY TO POLICYHOLDERS ...

A STRICTLY CANADIAN COMPANY

PARKES, McVITTIE & SHAW Managers for Ontario Toronto, Ont. 26 Wellington Street East

Good Returns

SUN LIFE ASSURANCE COMPANY

Absolute Security OF CANADA

ASSETS
INCOME
BUSINESS IN FORCE
NEW BUSINESS
SURPLUS

AND OF ALL
CANADIAN
COMPANIES
MONTREA

Head Office ROBERTSON MACAULAY Pres.

MONTREAL T. B. MACAULAY. Man. Dir.

PROFITS TO POLICYHOLDERS

Crown Life Insurance Co.

Is Paying Profits to Policyholders Equal to the Original Estimates. Insure in the Crown Life-and get both Protection and Profits Head Office, Crown Life Bldg., 59 Yonge St., TORONTO

Control of the Contro
N. A.

Fire Insurance Company, Limited, of PARIS, FRANCE

The Standard Life Assurance Co., of Edinburgh

Established 1825. Head Office for Canada: MONTREAL, Que. Established 1825. Head Office for Canada: MONTREAL, Que.

Invested Funds......\$ 66,500,000

Deposited with Canadian Government and Government and Government Trustees, over... 7,000,000

Claims paid... 151,000,000 M. McGOUN, Mgr F. W. DORAN, Chief Agent, Ont.

EVIDENCE FROM THE FRONT .- "Your cheque for \$2,594.-97 received. I find that this means a return to me of \$231.69 for every,\$100.00 invested with your company. To receive my premiums buck with compound interest at the rate of 4½%, and invarance protection in addition, is certainly exceptionally gratifying."—Policy No. 66

"The Best Insurance at Lowest Net Cost" is furnished by

THE DOMINION LIFE

High Interest Rares

Low Death Loss

Head Office

Waterloo, Ont. 7 Low Death Loss o Pirst British Insurance Company established in Canada, A.D. 1804

Phoenix Assurance Company, Limited of London, England FIRE LIFE

Founded 1792

Total resources over
Fire losses paid
Deposit with Federal Government and Investment in
Canada for security of Canadian policy holders only exceed

2,500,000

Agents wanted in both branches. Apply to

R. MacD. Paterson, Managers.

100 St. Francois Xavier St., Montreal, Que.

All with profit policies taken out prior to 31st December will participate in four full years' reversionary bonus as at 1915.

ENDOWMENTS AT LIFE RATES

ISSUED ONLY BY

The London Life Insurance Co.

LONDON

POLICIES "GOOD AS GOLD."

AGENTS WANTED

We appreciate your efforts, and promote you accordingly. Liberal contracts, first-class territory. Write to—
THE CONTINENTAL LIFE INSURANCE CO.,

GEO. B. WOODS, President. CHAR CHARLES H. FULLER, Secretary H. A. KENTY, Superintendent of Agencies

THE POPULARITY OF

Life Insurance has grown greatly with all classes of people during the hard times. There is big money in insurance for men of proven selling ability. Our policies are popular, up-to-the-minute and easy to sell. Liberal contracts made with good men. Write us.

THE WESTERN LIFE ASSURANCE COMPANY

Head Office ... WINNIPEG

ADAM REID

Managing Director

The British Columbia Life Assurance Co.

HEAD OFFICE VANCOUVER, B.C. Authorized Capital, \$1,000,000.00 Subscribed Capital, \$1,000,000.00 PRESSUBENT-L. W. Shatford, M.P.P.

VIGE-PRESIDENTS—T. E. Ladner, L. A. Lewis

Secretary—C. F. Stiver General Manager—Sanford S. Davis

Liberal contracts offered to general and special agents

The Occidental Fire Insurance Co.

Head Office . WINNIPEG, Man.

 RANDALL DAVIDSON, President,
 C. A. RICHARDSON, Secretary

 Subscribed Capital
 \$500,000.00

 Paid-up Capital
 169,073.06

 Net Surplus
 75,416.02

Full Deposit with Dominion Government.

Agents Wanted

APPLY FOR PARTICULARS.

Gresham Life Assurance Society

LIMITED

HEAD OFFICE FOR CANADA

Gresham Building

Montreal

ESTD. 1848.

ASSETS \$53,000,000

...



Canada Branch Head Office, Montreal

DIRECTORS

M. Chavalier, Bsq.

T. J. Drummond, Bsq. Sir Alexandre Lacoste.

Wm. Molson Macpherson . Esq.

Sir Frederick Williams-Taylor, LL.D.

J. Gærdner Thompson. Manager.

Lewis Laing, Assistant Manager

ROYAL EXCHANGE ASSURANCE

FOUNDED A.D. 1720

Losses paid exceed \$235,000,000

HEAD OFFICE FOR CANADA ROYAL EXCHANGE BUILDING,

MONTREAL

Canadian Directors

DR. E. P. LACHAPELLE Montreal J. S. Hough, Esq , K C. Winnipeg Montreal H. V. MEREDITH, Chairman

ARTHUR BARRY, Manager

Correspondence invited from responsible gentlemen in unrepresented districts re fire and casualty agencies.



Head Office: Royal Exchange, London

CONFEDERATION LIFE

ASSOCIATION

Issues LIBERAL POLICY CONTRACTS
ON ALL APPROVED PLANS.

OFFICERS AND DIRECTORS : President: J. K. MACDONALD, BSQ. VICE-PRESIDENT AND CHAIRMAN OF THE BOARD

W. D. MATTHEWS, BSQ.

Vice-President
SIR EDMUND OSLER, M.P.
John Macdonald, Esq.
Cawthra Mulock, Esq.
Lt.-Col. J
Joseph Henderson, Esq.
Lt.-Col. A. E. Gooderham
Lt.-Col. F

Thos. J. Clark, Esq. Lt.-Col. J. F. Michie Peleg Howland, Esq. Lt.-Col. Frederic Nicholls

Gen. Supt. of Agencies
J. TOWER BOYD

Managing Director and Actuary
W. C. MACDONALD. F.A.S.

Medical Director
ARTHUR JUKES JOHNSON, M.D., M.R.C.S (Bng.)

HEAD OFFICE ... TORONTO

SURANCECOMP De la constitución de la constit

Head Office-Corner of Dorchester St. West and Union Ave., MONTREAL DIRECTORS:

JIRECTORS:

J. Gardner Thompson, President and Managing Director.
Lewis Laing, Vice-President and Secretary.

M. Chevalier. Esq., A. G. Dent, Esq.,

T. J. Drummond, Esq., John Emo, Esq., Sir Alexandre Lacoste,
Wm. Molson Macpherson. Esq., J. C. Rimmer, Esq.,
Sir Frederick Williams-Taylor, LL-D.

Incorporated 1875 MERCANTILE FIRE

INSURANCE COMPANY

All Policies Guaranteed by the London and Lancashire Fire Insurance Company of Liverpool.

The Prudential Life Insurance Company - WINNIPEG, Man.

Head Office

Secretary

W. J. BOYD,

T. D. ROBINSON,
President
F. D. MACORQUODALE,
Man

WHY NOT HAVE THE BEST ? THE GLOBE INDEMNITY COMPANY OF CANADA

> Head Office Montreal

Formerly The Canadian Railway Accident Insurance Company
DIRECTORS

A. G. Dent, J. Gardner Thompson, W. Molson Macpherson,
T. J. Drummond, Sir Alexandre Lacoste, Martial Chevalier,
Sir Frederick Williams Taylor, Lewis Laing.
John Emo,
General Manager and Secretary

Robert Welch,
Assistant Manager

Transacts—
Accident Insurance

eldent Insurance
Sickness Insurance
Liability Insurance in all its branches
Automobile Insurance in all its branches
Burgiary Insurance
Guarantee Insurance,

Policies issued by this Company are the most liberal and up-to-date issued in Canada, free from unnecessary restrictions and conditions.

All Policies guaranteed by The Liverpool & London & Globe Insurance Company, Ltd., assets over Sixty-five Million Dollars (\$65,000.000.00).



ALFRED WRIGHT, Manager

> A. E. BLOGG, Branch Secretary

8 Richmond Street E. TORONTO

Security, \$30,500,000



Total Assets \$110,000,000.00

Canadian investments Over \$9,000,000.00

(Greatly in excess of other-Fire Companies)

Manager for Canada Randall Davidson

Resident Agents, Toronto Branch

Evans & Gooch

JOHN D. ROWELL, Inspector.

Investments for July Funds

Provincial Government Bonds and Debentures of our Canadian Cities may now be purchased, to yield 5% to 6½% income return.

A list of the issues we are now offering may be had upon request.

DOMINION SECURITIES GRPORATION

E. R. Wood President
G. A. Morrow Vice-President
W.S. Hodgens Manager
J. A. Fraser Secretary
J. W. Mitchell Treasurer
T. H. Andison Ass't. Secretary
A. F. White Ass't. Treasurer

Established 1901
HEAD OFFICE:
26 KING STREET EAST
TORONTO

MONTREAL BRANCH Canada Life Building R. W. Steele . . . Manager LONDON, ENG., BRANCH No. 2 Austin Friars

A. L. Fullerton, Manager

BUSINESS FOUNDED 1795


AMERICAN BANK NOTE COMPANY

(INCORPORATED BY ACT OF THE PARLIAMENT OF CANADA)

ENGRAVERS AND PRINTERS

BANK NOTES,
BONDS, DRAFTS,
LETTERS OF
CREDIT, CHECKS,
ETC., FOR
BANKS AND
CORPORATIONS

SPECIAL SAFEGUARDS
AGAINST
COUNTERFEITING



POSTAGE AND
REVENUE STAMPS,
DEBENTURES
SHARE
CERTIFICATES,
ETC., FOR
GOVERNMENTS
AND
CORPORATIONS

WORK ACCEPTABLE ON ALL STOCK EXCHANGES

FIRE PROOF BUILDINGS

HEAD OFFICE AND WORKS: OTTAWA 208-228 WELLINGTON STREET

MONTREAL

BRANCHES: TORONTO

WINNIPEG