Canada Foundry Company Limited

HEAD OFFICE TORONTO, ONT.


HYDRAULIC DEPARTMENT.

BULLETIN No. 29.

SINGLE AND DUPLEX STEAM PUMPS FOR GENERAL PURPOSES.

On the following pages are illustrated and described a few of the standard Single and Duplex Steam Pumps manufactured by this Company for the handling of fluids against ordinary pressures, and for general purposes.

In their design it will be noted that strength and durability have not been sacrificed to secure low costs, and that the most approved practice has been adhered to in the relation of the stroke to cylinder sizes. This point is one which intending purchasers will do well to consider, as it must be obvious, that within certain limits, the longer the stroke to genere economical will be the operation of the pump, while the number of strokes per minute and consequent wear and tear is reduced to a minimum.

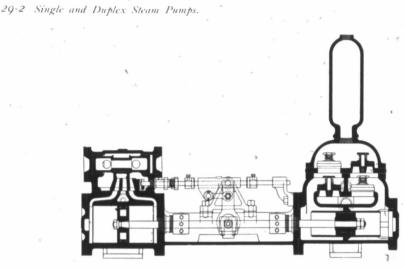


DUPLEX BOILER FEED PUMP.

Special tools are used in the manufacture, and all parts have been standardized with the object of facilitating repairs, when necessary, thus avoiding possible annoyance and delay in procuring spare parts.

Every improvement which experience has suggested as valuable and desirable and which tends towards durability and economy in operation, has been embodied in their design, with the idea of placing upon the market a line of apparatus which is typical of the highest development in its class.

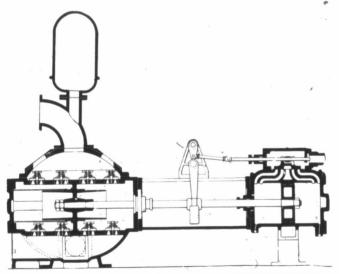
The material entering into their construction is carefully selected, the workmanship is strictly first-class in every particular, and each pump is subjected to a thorough, test before shipment.



SECTIONAL VIEW STEAM AND WATER CYLINDERS, SINGLE STEAM PUMP.

The illustrations as given are representative in a general way only, the types of steam and water cylinders being determined in detail by the style of pump; it is therefore not always possible to supply the exact style as shown, but individual drawings will be submitted if desired.

Inquiries are solicited from prospective buyers for such types as do not appear herein, as the Company manufactures a full line of compound duplex steam pumps, duplex and triplex power pumps, underwriter fire pumps, tank or low service pumps, mining pumps, brewery and




acid pumps, centrifugal and turbine pumps, and, in fact,' pumps for all special duties which are severally treated of in other Bulletins, which will be forwarded on application.

When ordering, it is desirable that full information be given as to the service required, and all data which will assist in an intelligent comprehension of the conditions under which the apparatus is to be operated will be of mutual value in securing satisfactory results.

8

SECTIONAL VIEW STEAM AND WATER CYLINDERS, DUPLEX STEAM PUMP.



PISTON PATTERN.

SINGLE BOILER FEED OR PRESSURE PUMP.

ARRANGED FOR PUMPING HOT OR COLD WATER OR OTHER FLUIDS.

This pump combines all the necessary features to give satisfaction. It will run as slowly as desired under any pressure, exactly compensating for the water evaporated, a feature of great importance in boiler-feeding. It is reliable, requires little attention, and the construction is such that it may be run at a speed that makes it an efficient fire-pump. It is built throughout of the best material and workmanship; stuffing-boxes, valve-seats, and studs and water-cylinder linings are of the best composition metal; water-pistons and rods of composition at slight additional cost.


SIZES AND CAPACITIES :

			1											4. ·
Code Word.		Steam Cylin- der.	Water Cylin- der.	Stroke.	Gallons per Stroke.	-	Capacity pe 2 at Ordin Speed	uary	ute	Steam Pipe,	Ex- haust Pipe.	Suction Pipe.	Deliv- ery Pipe.	Floor Space → Required.
									/					
Paab.		4	238	5	.10	150	strokes,	1.5	gals.	1 2	34	114	1	37 x 8
Paable.		412	234	6	.15	150	strokes,	22	gals.	12	34	1 4	1	37 x 8
Paabro.		512	3 4	7	. 25	125	strokes,	31	gals.	34	1	1 1 2	1 4	41 X 9
Paaced.		6	334	7	.33	125	strokes,	42	gals.	34	1 °	2	1 1 2	41 X 10
Paacify.	A	612	418	8	. 46	125	strokes,	58	gals.	34	1 4	2 12	2	48 x 10
Paack.	12K2	7 4	4 12	10	.69	100	strokes,	69	gals.	1	1 1 2	212	2	52 X 11
Paacket.		8	5	1.2	1.02	100	strokes,	102	gals.	1	1 12	312	3	64 x 15
Paaclo,		10	6	1.2	1.47	100	strokes,	147	gals.	1.14	2	312	3	66 x 15
Paacm.		1.2	7	1.2	2.00	100	strokes,	200	gals.	1 1/2	2 1/2	5	+	66 x 16
Paacol.		1.4	8	1.2	2.61	100	strokes,	261	gals.	2	3	5	4	'66 x 18
Paacp.		16	9	18	4.96	70	strokes,	347	gals.	2	3	8	6	98 x 28

LARGER SIZES TO ORDER.

*Twice the above capacities can be had in emergencies; but for continuous work; such as boiler-feeding, we advise about half the speed stated.

29-4 Single and Duplex, Steam Pumps.



OUTSIDE END PACKED PATTERN.

SINGLE PLUNGER PUMP.

FOR BOILER FEED OR PRESSURE SERVICE.


This pump is specially designed for high pressure, and is adapted for either hot or cold water. As the plungers only are exposed to the action of the water, the presence of mud or gritty substance has no effect upon the working parts, and the packing being outside install view, any leaks can be instantly defected. The valve-seats and valve-stude are made of the best composition. Valves of composition or rubber are supplied as the service requires.

All the working parts of these pumps are made to gauge, and being *interchangeable*, duplicate parts can be quickly substituted when old parts are worm or broken. Special composition can be used for such parts as are liable to the corrosive action of chemically bad water at slightly increased cost.

Sizes and Capacities :

Code Word.	Steam Cylin- der.	Water Plung- ers.	Stroke.	Gallons per Stroke.	Capacity per Minute at Ordinary Speed.	Steam Pipe.	Ex- haust Pipe	Suction Pipe.	Delix- ery Pipe.	Floor Space Required.
Paacre.	4	238	5	.10	150 strokes, 15 gals.	ί,	34	14	т	55 X 8
Paacsen,	412	2 4	6	.15	150 strokes, 22 gals.	1,2	1	14	1	56 x 8
Paacsil.	512	314	7	. 25	125 strokes, 31 gals.	34	1	112	114.1	68 x 11
Paacw.	6	3 4	7	.33	125 strokes, 42 gals.	4	1	2	1 1 2	68 x 11
Paaczer.	612	415	8	.40	125 strokes, 58 gals.	14	1.14	212	2	71 X 14
Paae.	7 + -	412	° 10	.60	100 strokes, 69 gals.	1	112	212	2	99 X 14
Paaebl.	8	5	1.2	1.02	100 strokes, 102 gals.	1	1 2	312	3	121 X 14
Paaeced.	10	6	1.2	1.47	100 strokes, 147 gals.	14	2	312	3	134 × 17
Paage.	1.2	7	1.2	2.00	100 strokes, 200 gals.	112	212	5	+	135 X 19
Paaght.	14	8	F-2	2.61	100 strokes, 201, gals.	2	3	5	+	136 X 21
Paahb.	16	9	18	1.96	67 strokes, 332 gals.	2	3	8	6	

Single and Duplex Steam Pumps. 29-5



INSIDE PISTON PATTERN.


DUPLEX BOILER FEED OR PRESSURE PUMP.

To meet the occasional preference shown for a well-made, inexpensive, duplex pump, calculated for general service at moderate pressure, this pump has been designed on the most approved lines, and embodies all useful improvements. The valve motion on larger sizes' is *adjustable*, ensuring *full stroke* under all conditions of service. The stroke is long, requiring fewer *reversals* of motion, and ensuring increased *durability* and greater economy, as the clearance spaces are not filled so frequently.

Sizes and Capacities :

Code Word.	Steam Cylin- der.		Stroke.	Gallons per Stroke each Piston.	Proper Strokes per Minute of each Piston.	Gallons Delivered per Minute by both Pistons.	Binn h	Ex- aust Spc.	Suction Pipe,	Dis- charge Pipe.
Pabul.	3	2	3	. 04	roo to 250	8 to 20	3 s	12	114	I.
Pabula.	412	234	+	."10	100 to 200	20 to 40	12	3 ₄	2	1 2
Pacen.	5 4	312	6	. 24	100 to 200	48 to 96	3 ₄	14	212	2
Pacer.	. 6	+	7	. 39	100 to 150	78 to 117	1	$1^{-1}2^{-1}$	3	212
Pacify.	6	5	7	.60	100 to 150	, 120 to 180	1 ⁻	112	3	212
Pacing.	712	412	6	+2	100 to 150	85 to 125	1 1 2	2	4	.3
Pact.	712	5	6	-51	100 to 150	100 to 150	1 1 2	2	+	3
Pad.	712	412	10	. 69	75 to 125	95 to 172	1 1 2	2	4	3
Paddo.	712	5	10	.85	75 to 125	127 to 212	1 2	2	4	3
Paddy.	7 2	6	10	1.21	60 to 120	145 to 200	1 1 2	2	+	3
Padlock.	8	5	1.2	1 02	60 to 110	122 to 224	1 2	2	5	+
Page.	8	6	1.2	1.47	60 to 110	175 to 325	1 2	2	5	+
Pageant.	10	- 6	1.2	1.47	60 to 110	175 to 325	2	212	5	4
Paged.	10	7	1.2	2.00	60 to 110	240 10 440	2	212	5	+
Pail.	1.2	7	1.2	2.00	60 to 110	240 to 440	2	212	6	5

ALSO PATTERNS FOR LARGER SIZES AND OTHER COMBINATIONS OF CYLINDERS.



INSIDE PLUNGER PATTERN. DUPLEX BOILER FEED OR PRESSURE PUMP.

To meet the occasional preference shown for a well-made, inexpensive, duplex pump, calculated for general service at a moderate pressure, this pump has been designed on the most approved lines and embodies all-useful improvements. The valve motion on the larger sizes is *adjustable*, ensuring *full stroke* under all conditions of service. The stroke is long, requiring fewer reversals of motion, and obtaining increased *durability* and greater economy, as the clearance spaces are not filled so often.

Sizes and Capacities :


Code Word.	Steam Cylin- ders.	Water Cylin- ders.	Stroke.	Gallons per Stroke of each Plunger.	Proper Strokes per Minute of each Plunger.	Gallons Delivered per Minute by both Plyngers.	Steam Pipe,	Ex- haust Pipe.	Suction Pipe.	Dis- charge Pipe
Paint.	8	5	1.2	1.02	60 to 110	122 to 224	$1^{-1}2$	2	5	4
Pala.	8	6	1.2	1.47	60 to 110	175 to 325	1 2	2	5	+
Palad.	10	6	1.2	1.47	60 to 110	175 10 325	2	212	5	+
Palate.	10	7	1.2	2.00	60 to 110	240 to 440	2	212	6	5
Pale.	1.2	7	1.2	2.00	60 to 110	240 to 440	2	212	6	5
Paler.	1.2	812	1.2	3.00	60 to 110	360 to 660	2	212	6	5
Palet.	14	812	1.2	3.00	60 'to 110	360 to 660	212	.3	6	5
Palf.	.1.4	1012	1.2	4.50	60 to 110	540 to 990	212	3	8	7
Paling.	16	812	1.2	3.00	60 to 110	360 to 660	212	.3	6	5
Palish.	16	1012	1.2	4.50	60 to 110	540 to 990	212	3	8	7
Pall.	18	1012	1.2	4.50	60 to 110	540 to 990	.3	312	8	7
Pallas.	18	1.2	1.2	5.87	60 to 110	704 to 1290	3	312	10	8
Palling.	20	1.2	1.2	5.87	60 to 110	704 to 1290	+	6	10	8

ALSO PATTERNS FOR LARGER SIZES AND OTHER COMBINATIONS OF CYLINDERS5

Pumps fitted with composition removable linings, pistons, piston rods, etc., at slight additional cost.

į

Single and Duplex Steam Pumps. 29-7



PLUNGER PATTERN.

OUTSIDE CENTRE PACKED DUPLEX PUMP.

FOR BOILER FEEDING, MINES, HYDRAULIC FLEVATORS, PRESSES, AND ALL DUTIES REQUIRING THE DELIVERY OF LIQUIDS UNDER HEAVY PRESSURE.

This pump, as will be seen from the cut, has plungers with packing adapted for external adjustment. The plungers work through deep stuffing-boxes, and each plunger is in one piece. Plungers are well supported throughout the stroke and are easily repacked. The patterns are subdivided, so that the breakage of any part necessitates only the renewal of a comparatively small casting. This style of pump is recommended for feeding boilers with hot or cold water, and similar high-pressure duties. It is fitted with cast iron or composition plungers, as the duty may require, and with any combination of steam cylinders and water plungers to meet the requirements of any service. Unless otherwise ordered cast iron plungers will be supplied. Plungers and piston rods of composition metal at slight additional cost.


Sizes and Capacities :

Code Word.	Steam Cylinder.	Plungers.	Stroke.	Gals, per Stroke, each Plunger,	Capacity per Ordinary		Steam Pipe	Exhaust Pipe.	Suction Pipe.	, Delivery Pipe,
Palm.	6	3	7	. 2.2	125 strokes,	55 gals.		112	3	21,
Palmy.	6	312	-	34	125 strokes,		1	1 12	3	212
Pamp.	2 7 +	314	10	. 36	100 strokes,		1.15	2	3	212
Pan.	7 +	3 4	,10	+7	100 strokes,		15	2	3	2 1 2
Pander.	N	412	10	. 60	100 strokes,		1.5	2	4	3
Panel.	8	+	1.2	65	100 strokes,		15	2	4	3
Pangh.	8	412	1.2	.82	100 strokes,	161 gals.	1 2	2	4	3
Panier.	8 \	5	1.2	1.02	100 strokes,		1.15	2	5	4
Pansy.	9	5	10	85	100 strokes,		2	21,	5	-
Pant.	10	+12	1.2	.82	100 strokes,		2	212	4	3
Pantom.	10	5	1.2	1.02	too strokes,		2	212	5	4
Pap.	10	16	1.2	1.47	100 strokes,		2	212	5	4
Papery.	1.2	15	1.2	1.02	100 strokes,		2	212	5	4
Par.	1.2	6	1.2	1.47	100 strokes,		2	212	5	4
Parad.	1.2	7	1.2	2.00	100 strokes,		2	2 2	6	5
Parag.	1.2	8	1.2	2.61	100 strokes,		2	212	6	5
Parb.	# 14	5	1.2	1 02	100 strokes,		21,	3	5	1
Pard.	14	6	1.2	1.47	100 strokes,		21,	3	5	4
Paret.	14	7	1.2	2.00	100 strokes,		212	3	6	5

e.,

CANADA FOUNDRY COMPANY. LIMITED

29-8 Single and Duplex Steam Pumps.



WITH POT VALVES.


DUPLEX OUTSIDE PACKED PLUNGER PUMP.

This pump is fitted with independent pot valves, a form of water valve that has long been popular with engineers. The advantages gained by the use of this form of valve are : quiet action, great durability, and the special facilities afforded for examination. The valves work on gun metal seats, and can be taken out readily after the covers are removed. The design, as shown, is of very great strength and the utmost possible compactness, the greatest care having been taken to attain these ends. They are manufactured of selected iron, very heavy castings are used throughout, and all the details will be found, on examination, to be of superior workmanship and material.

Sizes and Capacities :

Code Word.	Steam Cylinder.	Water Cylinder or Plungers.	Stroke.	Gals, per Stroke, each Plunger.	Capacity per Minute at Ordinary Speed.	Steam Pipe,	Exhaust Pipe.	Suction Pipe.	Delivery Pipe,
Parget.	6	3	7	2.2	125 strokes, 55 gals.	4	1	2	1.12
Parian.	6	3 4	7	.34	125 strokes, 85 gals.		1	2	12)
Parket.	71,	314	10	.36	100 strokes, 72 gals.	, *	112	,	1 2
Parley.	7 1 7	3 4	10	+7	100 strokes, 94 gals.	i i	15	212	2
Parro.	71.	412	10	. 60	100 strokes, 138 gals.	1	112	212	2
Pars.	8	1	1.2	.05	100 strokes, 130 gals.	í.	1.1.2	2 2	212
Parson.	8	4 12	1.2	82	100 strokes, 164 gals.	î.	1.5	.7	212
Parti.	8	5	10	.85	100 strokes, 170 gals.	i	112	.)	2 2
Partnes.	8	5	1.2	1.02	100 strokes, 204 gals.	i i	i Ĝ.	312	3
Party.	.10	1 1	1.2	\$ 65	100 strokes, 130 gals.	i la		0 -2	212
Pasha.) 10	412	1.2	82	100 strokes, 164 gals.	14	2		212
Pass.	10	-	1.2	1.02	100 strokes, 204 gals.	14	-	312	
Passing.	10	6	1.2	1.47	100 strokes, 204 gals.		-	$\frac{3}{3}\frac{2}{2}$.3
Pastel.	1.2	=	1.2	1.02	100 strokes, 204 gals,	112	21,	312	2 3
Pastor.	1.2	6	1.2		100 strokes, 204 gals.	1 2	2 12		
Pasture.	1.2	-	1.2	1 47	100 strokes, 204 gals.	1 2	2 12	3 2	3
Pate.	1.2	5	1.2	2.61				5	+
Path.		. 2			100 strokes, 522 gals.	1 1 2	212	5	+
Patient.	1.4	2	1.2	1.02	100 strokes, 204 gals.	2	3	3 2	.3
	14	0	1.2	1.47	100 strokes, 294 gals.	2	3	312	3
Patrotic.	N 14	7	1.2	2,00	100 strokes, 400 gals.	2	.3	5	4

FOR LARGER SIZES SEE NEXT PAGE.



WITH POT VALVES.


DUPLEX OUTSIDE PACKED PLUNGER PUMP.

This is a larger type of the Duplex Pump described on the previous page, and comprises and general principles, modified and strengthened as required for the greater capacity.

Code Word.	Steam Cylinder.	Water Cylinder or Plungers.	Stroke.	Gals, per Stroke, each Plunger,	Capacity per Minute at Ordinary Speed:	Steam Pipe.	Exhaust Pipe.	Suction Pipe.	Delivery Pipe.
D								1	
Patten.	14	7	18	3.00	67 strokes, 402 gals.	2	.3	5	+
Patty.	14	8	1.2	2.61	100 strokes, 520 gals.	2	.3	5	+
Paw.	14	8	18	3.92	67 strokes, 525 gals.	2	3	6	+
Pay.	16	7	18	3.00	67 strokes, 402 gals.	2	3	5	4
Payment.	1.6	7	24	4.00	50 strokes, 400 gals.	2	3	5	4
Paynim.	16	5	18	3.92	67 strokes, 525 gals.	2	3	6	1
Pea.	16	х	24	5 22	50 strokes, 522 gals.	2	3	8	6
Peak.	16	9	18	4.96	67 strokes, 664 gals.	2	3	8	6
Pear.	16	0	2.4	6.60	50 strokes, 660 gals.		3	8	6
Peck.	16	1.0	18	6.12	67 strokes, 820 gals.	2	3	8	6
Pedal.	16	1.0	2.4	8.16	50 strokes, 816 gals.	2	2	10	8
Peer.	18	8	18	3.92	67 strokes, 525 gals.	21,	312	. 6	
Peg.	18	8	24	5.22	50 strokes, 522 gals.	21,	312	8	6
Pelf.	18	0	18	4.96	67 strokes, 664 gals.	21,	312	- 8	6
Pen.	18	9	24	6.60	50 strokes, 660 gals.	21,	312	8	6
Pendent.	18	10	18	6.12	60 strokes, 734 gals.	212		8	6
Pendin.	18	10	24	8.16	45 strokes, 734 gals.	212	312 .	10	8

SIZES AND CAPACITIES :

DRAWINGS AND SPECIFICATIONS FOR LARGER SIZES FURNISHED ON REQUEST.



COMPOUND DUPLEX STEAM PUMP.

This pump is designed to use steam expansively, as in an ordinary cut-off engine, the object being economy of fuel. About one-third of the steam necessary for a plain duplex pump is saved by this arrangement, and less boiler capacity is consequently necessary. The saving in fuel will much more than justify the additional first cost, and proprietors of large buildings and officers of town and village water works will readily appreciate the advantages, of using this type of pump.

The application of our independent air pump and jet condenser to these compound pumps increases their economy to a still higher degree, and we recommend such an arrangement wherever economy is an object.

Sizes and Capacities :

Code Word.	High Pressure Steam Cylinders.	Low Pressure Steam Cylinders.	Water Plungers.	Stroke.	, Gals, per Stroke, each Plunger,	Strokes per Minute of each Plunger.	Capacity per Minute at Ordinary Speed.	Steam Pipe.	Ex- haust Pipe	Suction Pipe	Delix- ery Pipe.
Pentat.	6	9	6	1.2	1.47	50 to 100	147 to 294	i 5	212	6	5
Peony.	$7^{1}2$	101,	7	1.2	2.00	50 to 100	200 to 100	2	212	6	5
Perch.	8	12	81,	1.2	3.00	50 to 100	300 to 600	12	212	6	5
Perdu.	0	14	1012	1.2	4.50	50 to 100	450 to 900	2	212	8	5
Perfect.	8	1.2	1012	1.2	4.50	50 to 100	450 to 900	2	212	8	-
Perfumed.	10	16	81,	1.2	3.00	50 to 100	300 to 600	2	1	6	5
Peri.	10	16	1012	1.2	4.50	50 to 100	450 to 900	2	1	8	-
Perican.	10	16	1.2	1.2	5.87	50 to 100	587 to 1174	2	1	10	8
Perip.	1.2	1812	101,	1.2	4.50	50 to 100	150 to 900	2	1	8	7
Perishable		181,	1.2	1.2	5.87	50 to 100	587 to 1174	2	1	10	8
Periured.	1.2	1812	14	1.2	8.00	50 to 100	800 to 1600	2	1	1.2	10
Perked.	1.2	1812	14	18	12.00	40 to 70	960 to 1680	2	1	1.2	10
Perpend.	14	20	1012	18	6.75	40 to 70	540 to 945	3	6	8	7
Perpet.	14	20	1.2	18	8.80	10 to 70	684 to 1232	3	6	10	-8
Persia.	14	20	14	.18	12.00	40 to 70	900 to 1680	3	6	1.2	10
5~											

ALSO PATTERNS FOR LARGER SIZES AND OTHER COMBINATIONS.

Single and Duplex Steam Pumps. 29-11


SOME OF THE GOODS MANUFACTURED BY THE

CANADA FOUNDRY COMPANY, LIMITED

CANADIAN GENERAL ELECTRIC CO. LIMITED

Architectural Steëlwork. Boilers, Marine. Boilers, Stationary. Boilers, Water Tube. Bolts, Machine. BRIDGES, STEEL RAILWAY AND HIGHWAY. . BRACKETS, TROLLEY POLE. Compressors, Air. CONDENSERS. CRANES, TRAVELLING. CRUSHERS, ROCK. ELEVATOR CARS AND ENCLOSURES. ENGINES, MARINE. ENGINES, PUMPING. Engines, Horizontal and Vertical. FENCING, WROUGHT IRON. GRILLE WORK, METAL. HOISTING ENGINES. HYDRANTS. INTECTORS. LOCOMOTIVES, STEAM. NUTS, COLD PRESSED. PIPE, RIVETED STEEL. PIPES, CAST TRON. POST HOLE DIGGERS. PUMPS, BOILER FEED. PUMPS, CENTRIFUGAL. PUMPS, UNDERWRITERS. SCREWS, CAP AND SET. STEAM SHOVELS. STRUCTURAL STEEL WORK. TANKS. TRUCKS, RAILWAY. TURNTABLES, LOCOMOTIVE. VALVES, GATE. WATERWORKS SUPPLIES. WRECKING CRANES.

AMMETERS. ANNUNCIATORS. Arresters, Lightning. BATTERIES, ELECTRIC. Bells, Electric. BRUSHES, CARBON. CARBONS, ARC LAMP. CTTOUTS. Dynamos, Plating. Electric Fixtures. ELECTRIC POWER PLANTS. Electric Supplies. FANS, ELECTRIC. FLEXIBLE CORD. GENERATORS, ALTERNATING CURRENT. GENERATORS, DIRECT CURRENT. GENERATORS, RAILWAY. HEATING APPLIANCES. KNOBS, PORCELAIN. LAMPS, ARC. LAMPS, INCANDESCENT. Locomotives, Electric. MAGNET WIRE. Motors, Alternating Current. Motors, Direct Current. Motors, Rahaway. SEARCH LIGHTS. STORAGE BATTERIES. SWITCHBOARDS. SWITCHES. TRANSFORMERS. TURBINES, CURTIS. VOLT METERS. WATT METERS. WIRE, INSULATED.



DAVENPORT WORKS.

CANADA FOUNDRY COMPANY,

HEAD OFFICE AND WORKS : TORONTO, ONT.

DISTRICT OFFICES:

MONTREAL,	-	-	-	-	-	-	-	-	-	81 St. Peter Street.
HALIFAX, -	-	-	-	-	-	-	-	-	-	178-182 Hollis Street.
OTTAWA, -	-	-	-	-	-	-	-	-	-	Cifizen Building. ,
WINNIPEG,	-	-	-		-	-	-	-	-	272 Portage Avenue.
CALGARY, -	-	-	-	-	-	-	-	-	-	.105a Eighth Ave. West.
VANCOUVER	•	-	~	-	-	-	-	-	-	527-529 Graxyille Street.

ROSSLAND, B.C.