#### Technical and Bibliographic Notes / Notes techniques et bibliographiques

Canadiana.org has attempted to obtain the best copy available for scanning. Features of this copy which may be bibliographically unique, which may alter any of the images in the reproduction, or which may significantly change the usual method of scanning are checked below.

Canadiana.org a numérisé le meilleur exemplaire qu'il lui a été possible de se procurer. Les détails de cet exemplaire qui sont peut-être uniques du point de vue bibliographique, qui peuvent modifier une image reproduite, ou qui peuvent exiger une modification dans la méthode normale de numérisation sont indiqués ci-dessous.

Coloured covers / Couverture de couleur		Coloured pages / Pages de couleur
Covers damaged / Couverture endommagée		Pages damaged / Pages endommagées
Covers restored and/or laminated / Couverture restaurée et/ou pelliculée		Pages restored and/or laminated / Pages restaurées et/ou pelliculées
Cover title missing / Le titre de couverture manque		Pages discoloured, stained or foxed/ Pages décolorées, tachetées ou piquées
 Coloured maps /		Pages detached / Pages détachées
Cartes géographiques en couleur		Showthrough / Transparence
Coloured ink (i.e. other than blue or black) / Encre de couleur (i.e. autre que bleue ou noire)		Quality of print varies / Qualité inégale de l'impression
Coloured plates and/or illustrations / Planches et/ou illustrations en couleur  Bound with other material / Relié avec d'autres documents		Includes supplementary materials / Comprend du matériel supplémentaire
Only edition available / Seule édition disponible  Tight binding may cause shadows or distortion		Blank leaves added during restorations may appear within the text. Whenever possible, these have been omitted from scanning / II se peut que certaines pages blanches ajoutées lors d'une restauration apparaissent dans le texte, mais,
along interior margin / La reliure serrée peut causer de l'ombre ou de la distorsion le long de la marge intérieure.		lorsque cela était possible, ces pages n'ont pas été numérisées.
Additional comments / Continuous paginat Commentaires supplémentaires:	ion.	

516/K/13/1

### \$1.00 PER ANNUM PER COPY 10c.

# Canadian Journal & 1998 of Medicine and Surgery

Vol. I.

TORONTO, CAN., APRIL, 1897.

No. 4.

### Free for a Postal.

Desirous that every physician may have opportunity to make trial of

#### DUNCAN, FLOCKHART & Co.'s CAPSULES

I am instructed by Messrs. D., F. & Co. to send working sample to every physician making application for same. Full List of Capsules will be forwarded on request.

R. L. GIBSON, 88 WELLINGTON ST. WEST, TORONTO.

### Protonuclein.

The normal Tissue-builder and antitoxic principle of the animal organism, obtained from the lymphoid structures of the body by direct mechanical and physiological processes.

The power of Protonuclein to support the organism and resist toxic germs has been proven by most careful experiments under direction of the highest authorities in the Hospitals of New York and other parts of the country.

#### THERAPEUTIC USES.

**Protonuclein** is indicated in all conditions where there are toxic germs to be destroyed and where the organism is below the normal physiological standard. It rapidly restores the vitality of all the tissues by stimulating and supporting assimilative nutrition.

Send for Samples and Literature.

REED & CARNRICK, 88 WELLINGTON STREET WEST, TORONTO.

The Standard Nerve and Nutrient Tonic.

#### MALTINE WITH COCA WINE.

Dr. C. H. Brown, of New York, Editor of the Journal of Nerrous and Mental Diseases, says:

"Maltine with Coca Wine has served me well in cases of Neurasthenia from any cause. It serves as a "most excellent sustainer and bracer. Besides these two essential qualities, we are forced to believe in another element in this combination, and that is the sedative quality which makes it a most valuable "therapeutic desideratum. This action does not depend entirely upon the Coca, or the Coca in combination with Wine. My conviction is that the Maltine plays a leading part in this triple alliance."

SAMPLES SENT PHYSICIANS ON APPLICATION.

MALTINE MANUFACTURING COMPANY, TORONTO.

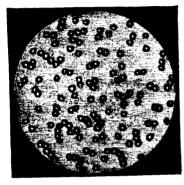
### THE CROWNING DEVELOPMENT OF PRACTICAL MEDICINE

IN HÆMATHERAPY, OR BLOOD TREATMENT.

BLOOD, AND BLOOD ALONE, is physiologically ascertained to be the essential and fundamental Principle of Healing, of Defense, and of Repair, in the human system; and this Principle is now proved, by constant clinical experience, to be practically available to the system in all cases, to any extent, and wherever needed, internally or externally.

And the same overwhelming clinical demonstrations have also proved that the Vitality and Power of Bovine

A FILM OF BOVININE: Showing the Blood-corpuscles Intact.



Micro-photographed by Prof. R. R. Andrews, M.D.

Blood can be and are PRESERVED, unimpaired, in a portable and durable preparation, sold by all druggists, and known as Bovinine. Microscopic examination of a film of Bovinine will show the LIVING BLOOD CORPUSCLES filling the field, in all their integrity, fullness, and energy; ready for direct transfusion into the system by any and every mode of access known to medical and surgical practice; alimentary, rectal, hypodermical, or topical.

In short, it is now an established fact, that if Nature fails to make good blood, we Nothing of disease, so can introduce it.

far, has seemed to stand before it.

Apart from private considerations, these facts are too momentous to mankind, and now too well established, to allow any further reserve or hesitation in asserting them to the fullest extent.

We have already duly waited, for three years; allowing professional experimentation to go on, far and near, through the disinterested enthusiasm which the subject had awakened in a number of able physicians and surgeons, and these daily reinforced by others, through correspondence, and by comparison and accumulation of their experiences in a

single medical medium adopted for that provisional purpose.

It is now laid upon the conscience of every physician, surgeon, and medical instructor, to ascertain for himself whether these things are so; and if so, to develope, practise and propagate the great medical evangel, without reserve. They may use our Bovinine for their investigations, if they cannot do better, and we will cheerfully afford every assistance, through samples, together with a profusion of authentic clinical precedents, given in detail, for their instruction in the philosophy, methods and technique of the New Treatment of all kinds of disease by Bovine Blood, so far as now or hereafter developed.

Among the formidable diseases overcome by the Blood Treatment, in cases hitherto desperate of cure, may be mentioned: Advanced Consumption; Typhoid Fever; Pernicious Amemia; Cholera Infantum, Inanition, etc.; Hæmorrhagic Collapse; Ulcers of many years standing, all kinds; Abscesses: Fistulas; Gangrene; Gonorrhæa, etc.; Blood-poisoning; Crushed or Decayed Bones; Mangled Flesh, and great Burns, with

Skin-propagation from 'points' of skin; etc., etc.

N. B. Bovinine is not intended to be, and cannot be made, an article of popular self-prescription. As it is not a stimulant, its extended employment in the past has been, and the universal employment to which it is destined will be, dependent altogether on the express authority of attending physicians. Address

THE BOVININE COMPANY, 495 WEST BROADWAY, NEW YORK.

#### LECTURE-CONVALESCENT CASES. A Clinical Lecture by Prof. LEWIS A. SAYRE, at Bellevue Hospital.

CASE 6. MARY CASHEN. Here is a little girl I feel proud to show you. Look at that smiling face, compared with what it was when she came here several months ago. The operation was performed three months ago. You will recollect that this girl came here with chronic disease of the knee joint, which she had had ever since she was seven months old. From the age of seven months on she remained with her knee in a state of chronic inflammation. It was plastered, and issued, and fired, and oldined, and she took internal remedies all the time until within a few weeks of the time when she came here, but she never had extensions and counter-extensions to overcome reflex muscular contraction. The muscless contracted in such a way as to produce a complete luxation backward of the leg upon the thigh, so that the head of the tibia lay in the intercondylic notch.

condylic notch.

condylic notch.

You will recollect that the leg and foot were models of symmetry and beauty, never having been stepped upon or never having worn a shoe. The disease had so thoroughly involved the joint that an extension alone could not save the limb. If a resection had been performed, the leg would have been too short to walk upon, and on that account I decided to perform an amputation upon the knee-joint, leaving the patella to form the end of the stump. Mr. A. A. Marks, the artificial-limb maker, made this little girl an artificial leg. He makes, as I think, altogether the best artificial leg I have ever seen, simply because of its durability and simplicity. The foot has no joint at the ankle, and this is where the great advantage comes in.

joint at the ankle, and this is where the great advantage comes in.

The core of the foot is a small, solid piece of wood in the shape of a foot, only much smaller.

This core is covered with a thick layer of sponge rubber, so that from the instep to the toes and back to the heel the foot is simply rubber. The elasticity of the toes and heel compensates for the absence of the ankle-joint, and in walking there is none of the jarring, dot-and-go-one walk, so characteristic of the jointed leg. With this rubber foot she can walk with the stealthy, noiseless tread of a cot. The spring and elasticity of the foot are a positive comfort to the patient.

A treatise of 544 pages with 800 illustrations and copyright formula for measurement sent free.

Address A. A. MARKS, 701 Broadway. New York City.

THE ...

### HOLGATE, FIELDING CO., LTD.

Manufacturers and Importers

#### 25 MELINDA ST., TORONTO

We beg to call the attention of Physicians to the following list of Granulated Effervescent Salts manufactured by Messrs. Keasbey & Mattison Co., Ambler, Pa.:

Eff. Alkalithia. Eff. Lithium Benzoate. Eff. Pepsin, Bismuth and Strych-Bismuth Citrate. Bromo-Caffeine. Bromo-Caffeine (medium). Lithium Benzoate.
Lithium Bromide.
Lithium Carbonate.
Lithium Citrate
Lithium Citrate with Potash.
Lithium Citrate with Soda.
Lithium Citrate with Soda.
Lithium Citrate with Soda.
Lithium Salisalate. nia.
Potassium Benzoate.
Potassium Bicarbonate. Bromo-Caffeine (sample size). Potassium Bromide. Potassium Citrate. Cafetonique. Caffeine and Bromide of Potash. Caffeine and Bromide of So-Potassium Iodide. Rochelle Salt Lithium Salicylate.
Lithium Salicyl, with Potash.
Lithium Salicyl, with Soda.
Lithium Salicyl, with Soda. dium.
Caffeine Citrate.
Cerium Nitrate.
Cocaffeine.
Crab Orchard Salt.
Iron Carbonate.
Iron Carbonate. Salaperient.
Salicylic Acid.
Saratoga Salt (Congress Spring). Seltzer Salt. and Potash. Magnesium Citrate (true).
Magnesium Citrate (small).
Magnesium Citrate (English Seltzer Salt.
Sodium Bicarbonate.
Sodium Phosphate.
Sodium Bromide.
Sodium Salicylate.
Sodium Salicylate.
Sodium Salicyl. with Potash.
Vichy Salt.
Vichy Lithiated. Iron Citrate. Iron and Arsenic Citrate. style). Magnesian Aperient. Pepsin and Bismuth. Pepsin, Bismuth and Iron. Kissingen Salt. Litherated Potash.

We shall be pleased to correspond with physicians in regard to any of the above preparations.

THE HOLGATE, FIELDING CO., LTD. . % **....** Sole Agents for Canada. When writing advertisers, please mention THE CANADIAN JOURNAL OF MEDICINE AND SURGERY.



### If there is Anything in Rubber

that you want but cannot procure through your local druggist or instrument dealer, write us. We make many articles that are not catalogued, and give careful attention to the manufacture of special articles in rubber.

#### SOME OF OUR SPECIALTIES :

Operating Pads and Aprons, Invalid Rings and Bed Pans,
Air and Water Bed, Urinals and Catheters.

#### ALPHA RUBBER CO., LTD.

An Illustrated Catalogue sent on application.

MONTREAL.

### ERGOTOLE, S. & D.

Hypodermic

Lapactic

Tablets, s. & D.

Pills, S. & D.

Three good things—easy to remember, easier to get, easiest to administer, and hard to get along without in practice. Do **YOU** use them?

FREE SAMPLES to the profession.

#### SHARP & DOHME,

(Established 1860)

BRANCH HOUSE:

BALTIMORE.

GENERAL OFFICES:

new York.

Chicago.

# Chloralum

<u>たりぶりぶりぶつぶつぶつぶひぶひぶひぶひぶひぶひだひだひぶひぶひだひだひだし</u>



Non-Poisonous. Safe, Odorless

#### Powerful Deodorizer. Disinfectant, Saline Antiseptic and Styptic.

Arrests and Prevents

Putrefaction and Contagion.

It is an ideal prophylactic in threatened epidemics of contagious or infectious diseases. In its neutralizing effects on all germs of disease it surpasses every other preparation of its kind.

One bottle, diluted with water, will make 12 pints of proper strength for use.

Send for Sample and Pamphlet.

#### BROMO CHEMICAL COMPANY

32 West Broadway, New York

**しょうぐうぐうぐうぐうぐうぐうぐつぐつ** 

### **EXCELLENT THERAPEUTIC COMBINATIONS**

#### Antikamnia and Codeine Tablets

4% Gr. Antikamnia, ¼ Gr. Sulph. Codeine.

We meet with many cases in practice suffering intensely from pain, where from an idiosyncrasy or some other reason it is not advisable to give morphine or opium by the mouth, or morphine hypodermically, but frequently these very cases take kindly to codeine, and when assisted by antikamnia, its action is all that could be desired.

by antikamnia, its action is all that could be desired.

In the nocturnal pains of syphilis, in the grinding pains which precede and follow labor, and the uterine contractions which often lead to abortion, in tic-douloureux, brachialgia, cardialgia, gastralgia, hepatalgia, nephralgia and dysmenorrhea, immediate relief is afforded by the use of this combination, and the relief is not merely temporary and palliative, but in very many cases curative.

In pulmonary diseases this combination is worthy of trial. It is a sedative to the respiratory centers in both acute and chronic disorders of the lungs. Cough, in the vast majority of cases, is promptly and lastingly decreased, and often entirely suppressed. In diseases of the respiratory organs, pain and cough are the symptoms which especially call for something to relieve; this combination does this, and in addition controls the violent movements accompanying the cough, and which are so distressing.

#### Antikamnia and Quinine Tablets

21/2 Gr. Antikamnia, 21/2 Gr. Sulph. Quinine.

In the exhibition of quinine, the antikamnia overcomes the headache and general disturbance frequently produced, and in fact the conditions for which quinine is given frequently include headache, backache and aching of the limbs, and the antikamnia being sedative in its character relieves this.

#### Antikamnia and Salol Tablets

Aftikamnia and Saioi ladiets

2½ Gr. Antikamnia, 2½ Gr. Saioi.

The value of the salicylates has long been recognized in the varied forms of rheumatic troubles. Saiol is salicylic acid and carbolic acid in combination, and is the most approved form of exhibition.

In combination with antikamnia the excellence of both is maintained, whether the results sought are, the relief of pain or the internal antiseptic effect.

#### Antikamnia, Quinine and Salol Tablets

Antikamnia, Quinine and Salol Tablets

2 Gr. Antikamnia, 2 Gr. Sulph. Quinine, 1 Gr. Salol.

This combination has been so successfully exhibited in many disorders. where each and all are indicated, that the manufacturers have been induced to prepare it in tablet form for purposes of general supply. The profession will readily recognize that no new therapeutical claim is made hereby; but that the making of these tablets is simply to offer in an acceptable and convenient form, the means of exhibiting a combination already well approved.

On receipt of professional card The Antikamnia Chemical Company, St. Louis, Mo., will be pleased to send, free of charge, samples of each of these valuable combination tablets, also full literature pertaining to the same.

#### In Pneumonia, where there is restlessness Antikamnia (Genuine). 3 ii Syrup Doveri. 3 iii Tinct. Digitalis. 3 iss Teaspoonful every 3 to 6 hours.

In Painful Dysmenorrhœa 

### RADNOR WATER

The Purest and Most Delicious of Natural Table Waters. Fresh and Sparkling from the Canadian Laurentian Hills, especially adapted for use in the sick room, and unequalled as an exquisite dilutant with wines and liquors.

#### ANALYSIS OF RADNOR SPRING WATER

By J. T. DONALD, M.A., Professor of Chemistry, Medical Faculty, Bishop's College, Analytical and Consulting Chemist and Assayer.

Montreal, June 14, 1894.
"I hereby certify that I have analyzed the sample of Radnor Water received from the Canada Iron Furnace Co., Limited, and find the following results in 10,000 parts of water:

Chloride of Sodium 1		Bicarbonate of Sodium . 1.697
Chloride of Potassium	.211	Carbonate of Lime 2.940
Sulphate of Sodium		Carbonate of Iron Traces
Sulphate of Magnesia	1.262	Silica
Bromide of Sodium	.080	
		In 10,000 parts of water., 20,899

<sup>&</sup>quot;A purely natural water, brilliant, pleasantly sparkling, and delicate to the taste."— $The\ Lancet$ , London, Eng.

#### RADNOR WATER CO., MONTREAL AND RADNOR, QUE.

"Radnor" can be obtained from all leading Druggists, Grocers, and all principal Clubs, Hotels, Restaurants, etc.

Advisable always to have a supply in the house.



THE IDEAL TONIC.

Fertifies BODY,
Nourishes BRAIN
Stimulates AND
Refreshes NERVES

Endorsed by eminent physicians everywhere. Used in Hospitals, Public and Religious Institutions. Sold by Druggists and Fancy Grocers.

#### LAWRENCE A. WILSON & CO.,

28 and 30 Hospital Street.

Sole Agents in Canada.

MONTREAL.

Also for Gold tack Sec Champagne, Wilson's Old Empire Rye, and Doctor's Special Brandy (bottled in Cognac by Boutelleau & Co., and prescribed by the medical profession for invalids' use).

#### PHYSICIANS & & &

Are asked every day what should be the basis of children's diet. Permit us to answer that question for you. The food which contains the elements necessary to build up the muscular system and strengthen the bones of a growing child is

### RALSTON'S 🧀 🐱 BREAKFAST FOOD

It forms a cereal diet, one bo: containing as much nutriment as fou pounds of sirloin steak, costing the: times the price. It is rich in the phates and nitrates without the exces of starch, making a perfect brain and nerve food, all the nourishing elements of carefully selected glutenous hard winter wheat being retained, and the injurious parts that irritate the stomach discarded.

DOCTOR, WILL YOU TRY IT?

Telephone us for a sample package.

\*\*\*

#### ROBERT BARRON

728 Yonge Street

PHONE Nos. SANTORONTO 3255 - 4075

<sup>&</sup>quot;Radnor is a most refreshing and palatable mineral water for table use, and mixes well with any wines or spirits. It deserves to take its place in the front rank of table waters."—The Nursing News and Hospital Review, London, Eng.

#### Contents.

Original Contributions.— PAGE Morbid Anatomy and General Pathology. By T. H. Manley, M.D., New York 141	Adipogen—A New Method of Taking Cod Liver Oil.—On the Restriction of Meat in the Treatment of Psoriasis			
Orthopedic Surgery.— The Diagnosis of Flat-Foot	Public Health and Hygiene.— Monthly Report of Contagious Disease in Ontario for February, 1897.—Privy Pits 165			
Toronto General Hospital	Editorials.—  Diphtheria at the Toronto Isolation Hospital. — Bleeding — Transfusion. — Associations to Drive Doctors Out of Existence. — "Anæsthetic Requirements"			
Mental Diseases.— Some Clinical Aspects of Mental Disease. 157				
Ophthalmology and Otology.— A Case of Hysterical Deafness 163	Obituary         183           Personals         184			
Pharmacology and Therapeutics.— Treatment of Eclampsia	Items of Interest			

### RESINOL

An absolutely reliable

Anti-pruritic, Local Antipyretic,

(R: Unguentum Resinol.)

Emollient and Skin Nutrient.

Resinol, by promptly dissipating capillary hyperæmia, has established itself as the best local application in Erysipelas and other forms of Dermatitis, and as the remedy par excellence in all eruptions and irritations of the skin, as Eczema, Herpes, Acne, Psoriasis, Seborrhea, Tinea Capitis, Intertrigo, Sunburn, Eruption of Poison Oak, Burns and Scalds, etc. Stops the itching of Pruritus Ani or Vulve, Itching Piles, Marginal Eczema, etc., instantaneously and immediately subdues the fiery inflammation of Vulvitis, Balantis, etc.

Resinol is a harmless antiseptic and a true skin anæsthetic, absolutely non-irritant and non-toxic (free from lead, mercury or cocaine) can be applied to mucous, excoriated or denuded surfaces of any extent at any age without fear of untoward results, and is not contra-indicated by any internal medication that may be deemed advisable.

#### OPINIONS FROM THE PROFESSION.

From H. S. CUNNINGHAM, M.D., Prof. of Gineecology and Clin. Dis. of Women, Amer. Med. Col., Indianapolis, Ind.: "I have been delighted with the action of RESINOL in Pruritus Vulvæ, Tinea Capitis, etc."

From F. G. WELCH, M.D. New York City:

For Senile Eczema, especially with Pruritus,
RESINOL is the best application I have found in
twenty-five years' practice."

From W. J. BRANDT, M.D., Brooklyn, N.Y.:
"Surely in your preparation, RESINOL, you have a most wonderful antipruritic remedy. I have used it upon myself and my relief has been complete and absolute."

From E. F. HOYT, M.D., Specialist, Rectal Diseases, New York City: "RESINGL is one of the best local anti-phlogistic remedies I have ever used. It subdues the intense inflammation in Strangulated Hemorrhoids in a very short time."

From H. S. DWIGHT, M.D., Philadelphia, Pa.: "In the various skin affections arising from high temperature in mills where operatives are exposed, I have found Resinon admirable. I have also used it with good results in Chafing, Scrotal Eczema and Vulvitis."

From ISAAC P. ALGER, M.D., Coldwater, Mich.: "I consider RESINOL a grand thing for cutaneous congestion and inflammation."

Resinol is put up in one ounce jars at 50 cents each, and can be obtained at any drug store. Sample sent free on application, or one regular size jar for trial on receipt of 25 cents.

RESINOL CHEMICAL CO., Baltimore, Md.

### Doctor, Just a Moment!

There are to-day on the market a large number of so-called Emulsions of Cod Liver Oil, all of them being claimed to be the best. Physicians are aware of the fact that Pure Cod Liver Oil is one of the most nourishing, health-giving, and fat-producing medicinal agents known to pharmacology, so that the preparation which is so thoroughly emulsified that neither heat nor cold will cause any separation of the oil globules, and at the same time be palatable to and easily digested by the patient, is the one which the physician in the best interests of his patients will prescribe.

#### ... THIS ONE IS...

#### Slocum's **Emulsion of God Liver**

Will you try it, doctor, as we know that you will be well satisfied! Samples sent to any doctor on application by postcard.

#### 

### The Slocum Chemical Co., Ltd.

186 Adelaide Street West

TORONTO

Reared on Robinson's Patent Barley, when eight months old, should be fed upon Robinson's Patent Groats, with an occasional return to the Patent Barley.

Gruel should be made from the Patent Groats, and with milk; it then forms a perfect diet, with heat-producers, muscle, bone and flesh-formers nicely balanced.

Manufactured since 1823 only by . . .

#### Keen, Robinson & Co., Ltd.

FURVEYORS TO H. M. THE QUEEN



Sold by Grocers and Druggists in 1-lb. and ½-lb. Tins.

When writing advertisers, please mention THE CANADIAN JOURNAL OF MEDICINE AND SURGERY.

#### PUBLISHERS' DEPARTMENT.

	PAGE	1	PAGE	l P	AGE
Alexander & Cable		Gold Quartz Co., Ltd	. 37	Newsome, William H	19
Alpha Rubber Co		Harvey, G. F., Co	. 10	Ogilvie Milling Co., Ltd	33
Antikamnia Chem. Co	. 3	Hereward Spencer & Co	33		14
Abbott Alkaloidal Co	. 9	Holgate, Fielding & Co., Ltd	. 1	Pickering, Mrs. F. L Peacock Chemical Co	12
American Tobacco Co., Ltd	. 29	Hann, Otto & Bro		Paris Medicine Co	13
Armour & Co		Hamill, Dr. W. E.		Provident Life Ass. Society.	37
Bennett & Wright Co., Ltd.	. 29	Howard, A. H		1	
Belle Ewart Ice Co	. 44	Hallett, J. H		Radnor Water Co	4
Burns, John, & Son	. 44	Hicks, T. L	. 34	Resinol Chemical Co	5
Burns, P., & Co	. 45	Hartz, J. F	. 8	Robinson, R	30
Barron, R.	. 4	Hyslop Brothers	: 42	Rochester Optical Co Robertson Mfg Co	48 46
Bovinine Co	Jover	Imperial Granum Co	. 23	Roberts, William	19
Bromo Chemical Co	. 3				
Buffalo University	. 30	Jahn, Franz		Sandrenter & Waters	33
Canadian Typograph Co	. 40	Johnston Bros		Sharp & Dohme	2
Church, Prof.	. 43	Jardine, A., & Co		St. Leon Mineral Water Co.	14
Colt, J. B., & Co	. 45	Johnson Electric Co	. 19	Scott & MacMillan Co., Ltd Sharpe, Eakins & Ferris	32 36
Cowan Company, Ltd	. 44	Kemp Manufacturing Co	. 20	Standard Mercantile Agency	34
Coles, George	. 19	Kennedy, S. H	. 8	Salada Tea	29
Chandler, S. B., Son & Co.		Levy & Co	. 20		
Dietz, R. E., & Co	. 33	Lindman, B		The National Creamery Co.	20
Doan, J., & Sons	. 45	Lyman Sons & Co		The Slocum Chemical Co The Tait, Bredin Co	6 8
Dunlop Tire Co	. 34	Lyman Bros, & Co		Toronto Nursing Home	38
Duncan, Flockhart & Co		London Guarantee Co		Toronto Salt Works	33
Eastman Kodak Co	. 31	Lozier, H. A., & Co		Toronto Electric Light Co	20
Empire Manufacturing Co.	. 27	Lambert Pharmacal Co		Toronto Biscuit Co	48
Ellis & Golterman	. 36	Lovell, R. J., & Co	. 8	i .	47
Evans & Sons, Ltd	. 12	McLaughlin, J. J	. 10	Wabash Railway	18
Flavell, G. W., & Bro	Cover	Magor, F., & Co		Washington Chemical Co	25
Federal Life Assurance Co.	. 30	McGill University		Weston, Geo	47
Farmer Bros	. 33	McIntosh Battery & Opt. Co		Wilson, Chas.	
Fell, I. C., & Co	. 34	Massey-Harris Co., Ltd		Walkerville Brewing Co	
Forbes, W. R	. 34	Marks, A. A.		Walker, Hiram, Sons & Co.,	9
Ferrol Medicine Co., Ltd	. 11	Mulford, H. K., & Co		Wilson, L. A., & Co	4
Fellows Med. Manuf. Co		Moor, Josh C		White Sewing Machine Co .	41
Gibson, R. L	Cover	Macdonald, A		Williams Manufacturing Co.	
Geddes, J. W	. 43	Monarch Cycle Co		World's Blend Ceylon Tea	21

### Blaud's Pill Capsules

Equal to 1, 2 or 3 Blaud's Pills, and Capsules of

### Blaud's Pill with Arsenic

These far surpass Blaud's Pills in efficacy, as they neither oxidize nor harden.

IN BOXES OF TWO DOZEN AND ONE HUNDRED

\*\*\*>>

Prepared by & & &

#### Duncan, Flockhart & Co.

**EDINBURGH مو مو مو** 

\*\*\*

Agent in Canada . . .

MR. R. L. GIBSON, 88 Wellington Street West

Samples free on application.

TORONTO

When writing advertisers, please mention THE CANADIAN JOURNAL OF MEDICINE AND SURGERY.



S. H. Kennedy's Concentrated Extract of

#### OAK OUERCUS

"White and Dark."

Most Valuable Aqueous Astringent known to the medical profession, and superior to anything of its kind made. Dr. J. Marios Sims wrote of it in a personal letter under date of August 12th, 1871, in which he said, "I have used the Extract of 'White Oak Barb, Q. Alba,' to my entire satisfaction. I gave to one of my professional brethren some of it to test in his practice. After using it, he agreed with me that it was superior as a medicinal to the 'Hemlock Extract Pinns Canadensis.' I bespeak for this new 'Oak Extract, Q. Alba, a cordial reception by the profession."

S. H. KENNEDY, Mfgr., Johnstown, N.Y.

LYMAN BROS. & CO., Wholesale Agents, TORONTO, ONT.

## PHYSICIA

Stationery and Printing orders are an important item in our business. We supply Doctors all over Canada with stationery and printing, etc. Why not you?

OFFICE SUPPLIES, PHYSICIANS'

VISITING LISTS, ACCOUNT · ...... Етс., Етс.

R. J. LOVELL & CO.

Manufacturing and Importing Stationers and Printers 56-58 Yonge St., TORONTO

On July 27th, 1896, I bought out the entire & & .\*

#### Surgical Instrument Department

of H. J. Milburn & Co., and have since moved to

#### 268 Woodward Ave.

Where I have enlarged the business, and where I shall be pleased to see all the old patrons.

Mr. Thomas B. James, 71 Borden St., Toronto, is and has been representing me exclusively since July 27th. Address all correspondence to

#### J. F. HARTZ

268 Woodward Ave. . Detroit

Branch: Ley's Block, Windsor, Ont.

Send for Illustrated Price List giving net prices for goods shipped from Windsor duty prepaid.

### **Noctor**

When you are asked by your patients what is the most easily digested and healthiest bread, will you kindly favor us by recommending

It can be digested by the most delicate stomach.

Columbia

Che Cait, Bredin Co., Ltd. 746 YONGE ST.

Phone 3133

e e Coronto





### Hygeia Waters

Table, Mineral and Medicinal

Are stocked by the leading druggists in the following towns and cities: Whitby, Oshawa, Port Hope, Kingston and Belleville, and are being introduced elsewhere.

Physicians wishing to prescribe in cases of gout or rheumatic diathesis, uric acid diathesis and allied diseases, or where any alkaline salts are indicated, as in acute or chronic acid, dyspepsia, etc., will find these waters most useful.

Lithia B.P., Potash B.P., Double Soda, Vichy, Seltzer, Aqua Destillata, Etc., Etc.

### J. J. McLAUGHLIN

Manufacturing Chemist

153, 155 Sherbourne Street

×

TORONTO

### QUINALGEN-Dr. Vis.

This new Nerve Tonic has been thoroughly tried in Hospitals and by doctors in private practice. It has proved most successful in cases of

Pneumonia, Neuralgia, Gout, Rheumatic Pains, La Grippe, Migraine, Sciatica and Hay Fever

Unlike most other similar remedies, Quinalgen produces No Unpleasant After-Effects.

#### THE G. F. HARVEY CO.

~~~~

Manufacturing Chemists

Saratoga Springs, N.Y.

Sole agents and importers for the United States and Canada.

Agents in KEZAR & BENNETT, MILLE ROCHES, Ont.

Pamphlets with Clinical Reports may be had on application



#### DEAR DOCTOR:

We take this opportunity of introducing "FERROL," a new preparation of Iron and Cod Liver Oil. A great many medical men of Toronto and vicinity are already familiar with it, and have given it their hearty endorsation. It is rich in Iron, Phosphorus and Cod Liver Oil, containing 6 grains Phosphate of Iron to every ounce, and 50 per cent. of the best Cod Liver Oil that can be obtained, and is emulsified by an entirely new process, different from all other preparations in the market. You will find it palatable and easily assimilated. We have secured the absolute control of "FERROL" for Canada, and propose to keep it strictly to the medical profession. We are having it placed in the drug stores, and at an early date our traveller will call on you with samples.

We guarantee that Ferrol will not be advertised in the public press or peddled in any cheap or patent medicine style throughout the country, but will rely entirely on the profession for its support.

We would be glad if you would have your Druggist keep it in stock, as we are satisfied it will please you in every respect.

Trusting we may soon be better acquainted,

Your obedient servants,

Che Ferrol Medicine Co. (Ltd.),

(CHARTER APPLIED FOR)

MARKHAM, ONT.

### CHION

#### THE HEPATIC STIMULANT

INDICATED IN

#### Diseases Caused by Hepatic Torpor.

Does not purge, per se, but under its use the Liver and Bowels generally resume their normal functions.

DOSE-ONE TO TWO FLUID DRACHMS, THREE TIMES A DAY.

#### PEACOCK'S BROMIDES THE STANDARD SEDATIVE

INDICATED IN

#### Congestive, Convulsive and Reflex Neuroses

Absolutely uniform in purity and therapeutic power, produces clinical results which can not be obtained from the use of commercial bromide substitues.

DOSE-ONE TO TWO FLUID DRACHMS, IN WATER, THREE TIMES PER DAY.

#### PEACOCK CHEMICAL COMPANY, St. Louis, Mo.

LYMAN KNOX & CO., Montreal and Toronto, General Agents for Canada



### SAVARESSE CAPSULES

They are not made of Gelatine

#### They are made of Membrane

In consequence of the membranous coating they are free from the objections to all Gelatine Capsules.

They do not dissolve until they have passed the stomach, entered the bowel, hence, avoiding all nausea, cructations, and repeating from the stomach. Savaresse's Capsules have been Prescribed by the Faculty in England for 50 Years.

#### Other copies of Testimonials on application

12 College Sq. East, Belfast, Feb. 25, 1890.

I have prescribed your Savaresse's Capsules of Copaiba, also of Sandal Wood, and find them most satisfactory.

I have given them an extended trial, and am quite pleased in every case with the result. I shall continue to prescribe them for my patients, as they neither disturb the functions of the stomach, bowels or kidneys.
Thomas Ball, L.R.C.P., L.S.A.

Savaresse's Capsules are undoubtedly the best forms in which the oil can be prescribed. The Capsules do not burst until they have passed out of the stomach, and consequently the nauseous cructations, common to all other methods of administration, are entirely avoided.

J. H. SCOTT, F.R.C.S.I., Surgeon to the Adelaide Hospital, Dublin.

One Box Free for a trial on application to . .

#### **EVANS and SONS. Ltd.**

MONTREAL

Agents for the Sole Proprietors, Evans, Lescher & Webb, London.

#### SAVED AT ELEVENTH HOUR.

WHEATLAND, TEXAS, Sept. 29, 1891.

Paris Medicine Co., St. Louis, Mo.

GENTS:-In the ten years that I have been actively engaged in the practice of medicine, I have never, until now, written a testimonial to the value of any medicine; but such is the debt of gratitude I owe to FEBRILINE, and the genius that formulated its composition, that I deem it a plain duty to say that the life of our only child-a girl two and one-half years of age-was doubtless saved by using, at the eleventh hour, LYON'S TASTELESS QUININE in breaking up an attack of Malarial Fever of so obstinate a type that it set at defiance every other preparation of Cinchona and its Alkaloids available to such cases.

Every dose of Cinchona Alkaloid, given or injected, in any and every combination, was immediately ejected, and the fever had obtained such a hold that a fatal condition seemed imminent. At last I thought of FEBRILINE, a dose which I had never prescribed. Not one dose was ejected by the stomach, and after the third dose of five-grain preparation, a profuse diaphoresis occurred coincident with a rapid decline of temperature to subnormal, the comatose condition vanished and convalesence was rapid. I have since used it in my practice constantly, and with unvarying good results. As a febrifuge, per se, as well as an anti-periodic, I consider it, for children, par excellence.

Yours truly,

SAMPLES SENT FREE BY MAIL.

G. V. HALE, M.D., (Jeff.) LL.B.

#### CHLOROFORM AND SULPHURIC

Pure. Lyman's S. G. 1.49

Pure. Lyman's S. G. 0.725

#### FOR ANÆSTHETICAL PURPOSES

(The above have been manufactured by our firm for over forty years, and are being used by leading Surgeons and Physicians in Canada.)

The late Dr. J. H. McCollum said of our Chloroform, "that during the nearly five years that I held the position of Medical Superintendent of the Toronto General Hospital, the Chloroform manufactured by I'he Lyman Bros. & Co., Ltd., was administered to about one thousand annually, and in no case had we fatality from it. I have also used it for thirteen years in private practice."

Dr. T. G. Johnston, Sarnia, says: "For the last six or seven years I have used no other Chloroform than that manufactured by The Lyman Bros. & Co., Ltd., both in surgical and obstetrical practice, and have had, and still have, every reason to be thoroughly satisfied with it."

**Following** Advantages

We Claim the 1st. Its Comparative Cheapness. 2nd. The Stage of Excitement is not nearly as great as with other makes.

3rd. The After-effects are not so pronounced. 4th. No Offensive Odor during administration.

Dr. C. O'Reilly, Medical Superintendent of Toronto General Hospital, says of our Ether Sulphuric: "During the last several years the Ether manufactured by The Lyman Bros. & Co.. Ltd.. has been extensively used for anæsthetical purposes in Toronto General Hospital, and no accident has taken place from its administration."

Dr. James F. W. Ross says: "I have overcome my former prejudice against Ether, but The Lyman Bros. & Co. Ltd., are now supplying an article put up in 1 and 1 lb. tins equal to any in the market. I have used it frequently, and have seen it used by others during the last twelve months for operations of all degrees of severity. The after-effects are no greater than after Squibb's or any other pure Ether.

> We claim for this absolute purity and comparative cheapness. When ordering, specify LYMAN BROS.

#### The LYMAN BROS. & CO., Ltd. - TORONTO

### St. Leon Spring Water.

Dr. Severin Lachapelle, editor-in-chief of La Journal d'Hygiene, in two well-written articles recently published on the virtues of the

#### \* CELEBRATED ST. LEON WATER, \*

gives a very careful analysis thereof, and he states the various diseases for which this water is positively efficacious; amongst others, Dyspepsia, Scrofula, Rheumatism and Hæmorrhoids. He says that this water, drank habitually, is a most powerful agent in destroying the germs of Rheumatism. In cases of Typhoid Fever, St. Leon Water is the basis of treatment.

#### .. ANALYSIS ..

| Chloride of Sodium, 677.4782 grs.  "Potassium, 13.6170"  "Lithium, 1.6147"  "Barium, 6099"  "Strontium, 5070"  "Calcium, 3.3338 "  "Magnesium, 59 0039 "  Lodide of Sodium, 2479 "  Bromide of Sodium, 8108 " | Sulphate of Lime,   0694 grs.   Phosphate of Soda,   1680     1680 |
|---------------------------------------------------------------------------------------------------------------------------------------------------------------------------------------------------------------|--------------------------------------------------------------------|
|---------------------------------------------------------------------------------------------------------------------------------------------------------------------------------------------------------------|--------------------------------------------------------------------|

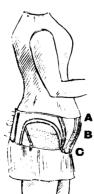
I HEREBY CERTIFY that I have analyzed a sample of "St. Leon" water taken from the bulk from the store cellars in Montreal, and I am able to confirm the general results of the analysis published by Dr. T. Sterry Hunt, F.R.S., published in the report of the Geological Survey, 1863; also the analysis of Prof. C. F. Chandler, of Columbia College, New York, made in 1876.

(Signed) JOHN BAKER EDWARDS, Ph. D., D.C.S., F.C.S., Ex-Professor of Chemistry and Public Analyst.

"HAPPY RELIEF" \* \*

### Abdominal Supporter

J. J. J. IT HAS NO EQUAL



IS PRONOUNCED BY ALL PHYSICIANS who have examined it, and patients who have used it, to be the best and most perfect fitting supporter made. It is self-adjusting and affords instant relief. Those who have tried the same report that they would not be without it for many times the cost.

To physicians or patients sending measurements, a perfect fit is guaranteed.

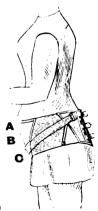
Measure directly around the body at points A, B and C, and always next to skin; also distance from C to navel, and from A to C, and from C to waist.

Prompt attention given to all orders. Liberal discount to Physicians and Druggists. Price List and Circulars sent on application.

#### MRS. F. L. PICKERING

Brantford

Ontario



When writing advertisers, please mention THE CANADIAN JOURNAL OF MEDICINE AND SURGERY.

# Chloroform • • •

Duncan's S.G. 1497,

From Pure Alcohol
From Methylated Alcohol
ABSOLUTELY PURE.

Duncan's S.G. 1490,

Containing about one per cent. of Alcohol.:::

#### 

We now supply Chloroform containing about 1 per cent. of Alcohol, and having a specific gravity of 1490. While this minute addition of Alcohol has, of course, no effect in diminishing the anesthetic power, it renders the chloroform

#### Practically Non-Decomposable under any Circumstances.

In Ordering this Variety, please say: -Chloroform Pure (Duncan's S.G. 1490).
Chloroform Meth. (Duncan's S.G. 1490).

N.B.—We can only guarantee Chloroform to be of our manufacture when it is supplied in bottles bearing our label, and having the stoppers sealed with one of our trade mark Straps. Our Chloroform is put up in

1 oz., 2 oz., ¼, ½, 1, 2, 4 and 7 lb. Bottles,

and may be ordered through any Wholesale Drug House in Canada.

### Duncan, Flockhart & Co., Manufacturing Chemists, Edinburgh

Physicians should avoid substitution by prescribing original packages.

### LYMAN SONS & CO.,

Surgical Supplies, Bacteriological Apparatus

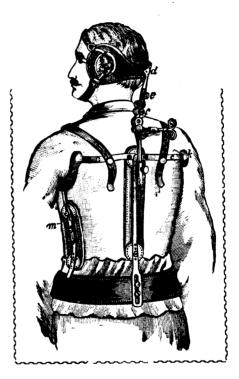


Lyman Sons & Co., Surgical Specialists,

380-386 ST. PAUL ST., MONTREAL.

Our latest addition is an

# ORTHOPEDIC DEPARTMENT



We are now prepared to furnish anything in this line which is wanted, and will guarantee perfect satisfaction.

The . . .

S. B. Chandler, Son & Co., Ltd.

108, 110, 112 VICTORIA ST., TORONTO



#### - - URINE TEST INSTRUMENTS - -

Ureometer, Dr. Doremus.

Albuminometer, Esbachs. Saccharometer, Einhorns.

Urinometer for Specific Gravity. Saccharometer, Einho Complete Stock of Chemical Glassware and General Apparatus.

MAP AND SCHOOL SUPPLY COMPANY, LTD.

31 KING STREET EAST, TORONTO, ONT.

#### THOMAS JOHNSTON

Phone 3357

PHARMAGEUTICAL CHEMIST

Cor. Church and Wellesley Streets, TORONTO

Agent for Farwell & Rhines' Gluten Flour and Special Diabetic Food.

Special care is given to the Dispensing of Physicians' Prescriptions, and nonebut practical men employed in their manipulation.

The most substantial sensitive thermometer ever offered to the Medical Profession.



It speaks for itself.

Patented March 25, 1890.

Indelible Black.

#### BARRY'S TWIN HALF-MINUTE CLINICAL THERMOMETER


One trial will prove its superiority over all others. Price, \$2.00 each. For sale by all dealers.

The S. B. CHANDLER, SON & CO., Ltd. - Confederation Life Building, TORONTO.

THE ELECTRICAL INSTRUMENTS MANUFACTURED BY \* \* \* \* \*

### Waite & Bartlett M'f'g Co.

147 EAST 23rd STREET - NEW YORK



For . . .

PHYSICIANS AND SURGEONS

are world renowned for

### PRECISION, STYLE, UTILITY AND DURABILITY

The Celebrated X-Rays can be produced by our Static Machine in connection with our Special X-Ray apparatus fully as efficient as can be obtained by the use of large Ruhmkorff coils and batteries.

From the WORLD'S COLUMBIAN EXPOSITION we received the only award for

#### Static Machines and Induction Coils.

SEND FOR ILLUSTRATED CATALOGUE.

When writing advertisers, please mention THE CANADIAN JOURNAL OF MEDICINE AND SURGERY.

### Electric Storage Batteries

### "CHLORIDE" TYPE

For all cases where an electric current in convenient form is desirable.

( v

W. A. Johnston Electric Company,

34 YORK ST.

**TORONTO** 

Improvement the Order of the Age



The Popular Machine

#### WILL. H. NEWSOME

Sole Agent for Ontario for the Celebrated

### New Smith Premier Typewriters

All the Latest Improvements.

SPECIAL TYPE FOR THE MEDICAL PROFESSION

Write for full particulars. Address:

54 Victoria St.,

TORONTO

# The Medical Profession

are aware that a great many cases of Chronic Indigestion, Starchy Dyspepsia and Chronic Constipation can be relieved simply by the judicious regulation of the diet and the administration of proper food. Our...

#### Whole Wheat Bread

will be found invaluable in just such cases. We respectfully ask the profession to give it a trial.

#### GEO. COLES,

719 Yonge St. - TORONTO

'Phone 3423

# The "QUAKER" Folding Hot Vapor Bath



Needed in every Doctor's Office, Sanitarium, and Hospital.

345

It is made of Special Antiseptic Rubber Cloth over a Coppered Frame.

Doctor, -Will you, after examining the merits of the cabinet, recommend it to your patients?

#### WILLIAM ROBERTS

31 QUEEN ST. EAST - TORONTO Send stamp for Illustrated Catalogue.



### For Health's Sake

Use only reliable enamelled ware for cooking purposes. When you find KEMP'S

#### Granite or Diamond

label on every piece, you are sure of the "long-lasting," wholesome kind of ware, the kind that doesn't chip or burn out easily-and every piece of it is guaranteed.

Kemp Mfg. Co. -TORONTO

1000.

\$1.50

Forfar, Physician and Surgeon

(8 TO 10 A.M. 212 Carlan St. 1 TO 2 P.M. TEV-

Please leave messages as early in the day as possible.

19 Leader L. Toronto

**Printers** 

This is a sample of our Prescription Blank No. 9 at \$1.50 per thousand.
These blanks are 3|x6 ins and intour covers, for pack et, printed on Linen Bond Paper, bound with leather-tite on top, 10 Pads, perforated properly.
Mail orders solicited and carefully attended to.

LEVY & CO.

Physicians'

#### PHYSICIANS ....

The Toronto Electric Light Co., Ltd., having reduced their rates for Electric Lighting, as applied to dwelling-houses, are prepared to make this special discount apply to physicians having their office and residence combined, in case they desire to install the light throughout. It is unnecessary to call the attention of medical men to the superior safety and hygienic qualities of the Electric Light, as this point is sufficiently well known to members of the profession, as well as its advantages as applied to therapeutics. The Company will also make a special reduction to physicians in putting in wiring.

Office: Cor. Esplanade and Scott Sts.,

J. J. WRIGHT, General Manager.

### Physicians are aware



Of the fact that in these days, when there is so much talk about tuberculosis being contracted through the milk of unhealthy cows, it is absolutely necessary that the greatest of care should be used regarding the purity of food products. There is not the slightest doubt that disease can be communicated through the ingestion of the butter. We will be very glad to have all doctors call and see our process of making butter. It is done on scientific principles only, the result being that it will keep for an almost indefinite period, and no matter how hot the weather, the butter cannot become rancid. Our butter is more easily digested and much more nourishing than the best Cod Liver Oil.

#### NATIONAL CREAMERY THE

732½ Yonge Street

#### WHAT IS MORE REFRESHING

to the fevered patient than a syphon of cool, pure Aerated Water?

#### **WILSON'S CARBONATED WATERS**

are the best, the water being taken from an Artesian Well right on the premises.

#### \*

#### RECIPE FOR THE MANUFACTURE OF OUR WATERS

- R 1. Pure Spring Water.
  - 2. Pure Ingredients, No. 1 Quality.
  - 3. Latest Improved Machinery.
  - 4. Half a Century's Experience.

Medical men will find that their patients' temperature will gradually lower under the influence of these waters. Any city physician telephoning 3004 will, if so desired, have a syphon of our Soda, Potass or Vichy water left at his residence for examination as to its purity.

#### SYPHONS FILLED, \$1.00 PER DOZEN

Your druggist keeps them; if not, telephone direct to us.



#### CHAS. WILSON, 517-519 SHERBOURNE STREET, TORONTO

#### NO HOUSEHOLD ARTICLE

is so adulterated as Baking Powder, and there is nothing so apt to produce disorders of the digestion as it when sold in an impure state. Doctors are consulted daily about just such matters, and we wish to notify the profession that they can safely recommend our

### PURE GOLD BAKING POWDER

as it is chemically pure, and on that account harm-less. Families can procure it from any grocer.

\*\*\*TORONTO

### A. JARDINE & CO. 31 Front Street East

### **DOCTOR**

Should Women Drink Tea? 🚜

If You Think So, Kindly Tell Them To Be Sure and Use Only



### CANADIAN MEDICAL PRACTICE OFFICE.

Conducted for the Convenience and Protection of the Profession, for the purchase and sale of practices, the arrangement of partnerships, securing eligible openings, etc. All transactions and communications strictly confidential.

#### PRACTICES FOR SALE.

#### Intimate by number those you wish details of.

- No. 122.—An unopposed practice in village of 200 population, 30 miles east of Toronto. This place has always given a good practice, and is in the richest agricultural district. Price for introduction and good will, \$300 cash.
- No. 121.—Is a practice over \$3,000 and a fine home in small rural village of 300 population; without opposition, and large territory; about 40 miles east of Toronto. An established business, certainly transferable. One of the best country practices in Ontario. Price \$4,000 (less than cost of house). Terms, \$1,500 cash.
- No. 119.—Is a practice of over \$2,000 in Western Ontario village of 800 population, with one opposition. Collections are excellent, over 90 per cent. The practice, four weeks' introduction, office contents (which are new), and stable outfit (which is tirst-class), is offered. A very inviting offer.
- No. 117.—Is the property and good-will of an elderly physician in Western town which is offered for present market value of house.
- No. 115.—Is a practice of \$1,200 to \$1.500 with appointments worth \$300 a year, located near Toronto in place of 5,000 population. An easy, neat and sure thing for anyone. The practice, four weeks' introduction, and office contents are offered for \$300 cash.
- No. 112.—Is a practice of over \$3,000 per year in Western Ontario town of over 3,000 population. The practice and the doctor's lovely home recently built and stable outfit, is offered at cost of house, \$3,700. Terms, \$1,500 cash. This is an excellent chance for a Presbyterian.
- No. 109.—Is a request from two physicians to procure them desirable partnerships; price is no object so long as practice is right. One is especially desirous of going to British Columbia, and can buy anything which suits him.
- No. 108.—Is a dwelling of 8 rooms, over and above drug store, for rent, on good Yonge Street corner.

- No. 105.—Practice of from \$3,500 to \$4,000 per year, with one month's introduction; office contents, stable and road outfit, is offered. Terms, half cash. The doctor is in very bad health and must get out. The biggest money maker on my list and is positively transferable to successor. Don't miss this. Town of over 4,000, with three opposition. Algoma District.
- No. 104.—County of Leeds; practice from \$2,000 to \$3,000; population 700; one opposition; established many years; four weeks' introduction eight roomed house, with good stable and sheds. The whole offer for \$1,300. Terms, \$400 cash, balance on easy time. A great opening for either a Methodist or an Anglican.
- No. 100.—\$2,000 practice and residence, with office contents, road outfit, household furniture, etc., with full introduction, in a village of 700, in eastern county, without opposition. Price, \$2,500.

  Terms, half cash. A decided bargain for Methodist.
- No. 97.—Is a practice and property in village of 800 near Toronto. Finest country and pay, with one weak opposition, which is a great opening for any Methodist physician. He can do from \$1,500 to \$2,500 per year; cash, sure. Price of property only asked, which is \$1,800. Terms, \$650 cash; balance on mortgage. County of York.
- No. 96.—\$2,000 to \$3,000 practice in village of 300 in County of Leeds, with introduction; road, stable, bed-room and office outfit; one opposition; very long drives; rich country; good pay. Price, \$1,000. Terms, \$600 cash; balance on time.
- No. 94.—\$2,500 practice and lovely home. Population 2,000 and weak opposition; full introduction. Price \$4,000, which is less than cost of house; \$1,500 cash; balance on time. An inviting opening.
- No. 87.—Is a big practice in Hamilton which the doctor will hand over to purchaser of his home at really a bargain. Price \$6,000; easy terms.
- No. 67.—Is a practice—County of Durham in its richest part—village of about 300. A nice home and practice of \$2,000 for less than price of house—ill health the cause.

#### SEND FOR FULL LIST OF PRACTICES.

Physicians intending to sell should place their practices in our hands at as early a date as possible, for spring is general moving time, and many enquiries will present during the next few weeks. At present I can place at least six more good offers than I have.

We try to secure reliable openings for physicians and will offer nothing which will not stand a thorough investigation. We obtain from prospective buyers, their age, qualifications, religious persuasion, financial ability, etc., etc., and a pledge as to secrecy and honorable dealings.

Practices offered independently of this office are generally those which we have rejected as unworthy and undesirable.

We court the patronage of the profession and promise honest effort to secure your wishes, which our accumulated experience in these matters ought to enable us to do.

ELetters must be direct from medical practitioners interested, and must enclose stamp for reply, otherwise they will remain unnoticed.

#### Address- DR. W. E. HAMILL,

Room 11, Janes Building, N. E. Corner King and Yonge Sts., TORONTO



EARNESTLY RECOMMENDED as a most reliable FOOD for INFANTS, CHILDREN and Nursing-Mothers; -for INVALIDS and Convalescents;—for Delicate, Infirm and AGED persons. It is not a stimulant nor a chemical preparation; but a PURE, unsweetened FOOD carefully prepared from the finest growths of wheat, ON WHICH PHYSICIANS CAN DEPEND in FEVERS and in ALL GASTRIC and ENTERIC DISEASES. It is easily digested, nourishing and strengthening, assists nature, never interferes with the action of the medicines prescribed, and IS OFTEN THE ONLY FOOD THE STOMACH CAN RETAIN.

IMPERIAL GRANUM is my sheet anchor in Typhoid Fever!

M.D., Erie, Pa. I have used it in my practice for over twenty years.

- M.D., Pottsville, Pa. I find the kin. that is claimed for it.

M.D., Memphis, Tenn. I find the IMPERIAL GRANUM all I use the IMPERIAL GRANUM myself when not feeling quite up to the standard.

M.D., Cleveland, Ohio.

I have found it a most satisfactory food product. - M.D., Batavia, Ills.

SEEMS TO HOLD FIRST PLACE IN THE ESTIMATION OF MEDICAL OBSERVERS.—"The Feeding of Infants," in the New York Medical Record.

A good and well made powder of pleasant flavour. CONTAINS NO TRACE OF ANY IMPURITY.—The Lancet, London, Eng.

A valuable aid to the physician in the treatment of all the graver forms of gastric and enteric diseases.—The Prescription.

As a food for patients recovering from shock attending surgical operations IMPERIAL GRANUM stands pre-eminent.—The International Journal of Surgery, N.Y. Especially valuable in fevers, and often the only food the stomach will tolerate.  $-Dominion\ Medical\ Monthly,\ Toronto.$ 

IMPERIAL GRANUM is acceptable to the palate and also to the most delicate stomach at all periods of life.—Annual of the Universal Medical Sciences, Phila., Pa. Recommended by the best medical authorities .- North American Practitioner, Chicago.

It has a high reputation as a food for children as well as adults—in fact we have used it successfully with children from birth.—The Post Graduate Journal. Palatable and easily assimilated, most desirable qualities in such a preparation.— The Trained Nurse.

'Physician's-samples' sent free, express paid, to any physician-or as he may direct. JOHN CARLE & SONS, Wholesale Druggists, 153 Water Street, NEW YORK.

# Red Bone Marrow

has proved itself of great merit in the treatment of Chlorosis, Anæmia and other cases of blood impoverishment of a more intractable nature, and the physician will find it a valuable addition to his resources in combatting diseases characterized by defective hemogenesis. It can also be relied upon to produce gratifying results when used as a general tonic.

We shall send samples of our Glycerine Extract of Red Bone Marrow to members of the Medical Profession who will defray expressage.

### Armour & Company

CHICAGO

# The Canadian Journal of Medicine and Surgery

A JOURNAL PUBLISHED MONTHLY IN THE INTEREST OF MEDICINE, AND SURGERY

VOL. I.

TORONTO, APRIL, 1897.

No. 4.

#### Original Contributions.

Certainly it is excellent discipline for an author to feel that he must say all he has to say in the fewest possible words, or his reader is sure to skip them; and in the plainest possible words, or his reader will certainly misunderstand them. Generally, also, a downight fact may be told in a plain way; and we want downright facts at present more than anything else.—Buskix.

#### MORBID ANATOMY AND GENERAL PATHOLOGY.

BY T. H. MANLEY, M.D., NEW YORK.

THE scientific groundwork of all modern advances in the art of healing, in the repair or reconstruction of tissues or organs, is first a knowledge of the composition of parts, their frame-work and their relations; in other words a knowledge of structure of the human architecture, of anatomy, besides a large acquaintance with that vastly more complex subject which deals with the machinery in motion and vital processes, physiology.

Of late years, the student and practitioner have been greatly perplexed by the indifferent and indefinite sense in which the term pathology is employed, as pathological changes, pathological specimens or pathological elements, terms often leading to mistaken impressions or erroneous conclusions. This leads us to enquire, right here at the outset, what are we to understand by this term "pathological," now so loosely employed? As Mr. Victor Horseley has lately pointed out, pathology, properly speaking,

applies only to various deviations from health, or from normal function, of a structure or organ in the living body. It therefore follows that when we study any fluid, tissue structure or organ removed from the body, whether living or deceased, it is a dead substance; it has undergone organic changes, and hence belongs to the category of morbid anatomu.

Use and custom, however, have sanctioned the indiscriminate use and mis-use of scientific terms; hence our leading recognized authorities have been compelled to accede to our present nosology. and therefore, although it may be of vital importance to bear in mind the distinction between vital phenomena and conditions influenced by changes of decomposition, it has been decided to classify as pathologic all those deviations of tissue from the normal state which come under our observation in conditions of disease, whether removed from the individual in life, or from the body after death.

We have then, as it were, for want of a more descriptive term, "living and dead pathology," one made evident by disordered function or entire cessation of it, the deviation or cessation of vital processes: another, which can be studied only after decomposition has begun.

It will be well to constantly bear in mind that while pathology and its handmaid bacteriology have vastly broadened our knowledge of the nature of diseased conditions, so far, except very indirectly, it has contributed but little to their more successful management. As a matter of fact, outside of the domain of surgery, it has rather · led to a state of medical anarchy and therapeutic nihilism. This has been unfortunate and has been one of the consequences of crowding pathologic studies on the student at the expense of the more important: clinical medicine, the actions of drugs, etc. Science has opened vast vistas, but when many vital problems are forced on us, it becomes impotent when empiricism must be resorted to. It is, therefore, evident that a just balance between these various branches must be preserved, for to press one forward to the neglect of the other evolves the fanatic and enthusiast, always an unsafe and dangerous pilot to the unseasoned, credulous beginner.

The subject of morbid anatomy, or morbid changes in tissues subsequent to somatic death, will be considered with the general

subject of general pathology.

#### Orthopedic Surgery.

#### THE DIAGNOSIS OF FLAT-FOOT,\*

BY H. P. H. GALLOWAY, M.D. Orthopedic Surgeon, Toronto Western Hospital.

THE justification for a paper on the above subject lies in the unquestionable fact that this common affection very often passes unrecognized.

Bradford and Lovett¹ say: "There is scarcely any affection more frequently overlooked and mistaken for other affections than flat-foot." Tubby² says: "Probably there is no deformity so easily and so often overlooked as slight acquired valgus. . . . I have known cases to be treated for rheumatism, gout and ostitis of the bones of the tarsus." The experience of these authors is amply confirmed by all orthopedic surgeons.

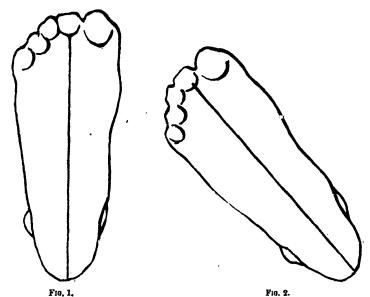
The different conditions of the feet to which the name "flatfoot" is applied, are extremely common, and are capable of giving
rise to great inconvenience and suffering; and inasmuch as the
severer cases occur most frequently in those who cannot properly
earn their living unless their feet be sound and strong, and as
properly conducted treatment will nearly always afford complete
relief, the importance of correct diagnosis will not be disputed.

The deformity of typical flat-foot is compound, being made up of three distinct elements, namely, pronation, valgus and flattening of the arch. The terms "pronation" and "valgus," as met with in orthopedic literature, have such varying shades of meaning that some explanation of what the writer believes to be the proper significance of these terms is necessary to a clear understanding of the subject under consideration.

1. Pronation. By this is meant a rolling over of the foot toward the inner side, as a result of which its inner border is carried inward and depressed, and its outer border correspondingly elevated. If any justification of this use of the term pronation were needed, it could readily be furnished by a comparison of the foot and leg with the hand and arm. If the palm of the hand be

<sup>\*</sup>Read before the Toronto Medical Society.

placed upon a table, the arm being perpendicular, the anatomical likeness of the two extremities is at once appreciated. In this position the back of the hand corresponds to the dorsum of the foot, the palm to the plantar surface; the extensor muscles are anterior, the flexors posterior, in both; the thumb, corresponding to the great toe, is on the inner side, the little finger and the little toe on the outer side. While in this position if the hand is still further pronated its inner border will be carried inward and depressed, its outer border raised, and a similar movement of the



From photograph of the sole of an approximately normal foot. The straight line represents its long axis.

The same foot everted; the axis is still a straight

foot will have precisely the same effect. It does not weaken the comparison to say that in anatomical descriptions of the hand the thumb is said to be on the outside. The movement of pronation is not accomplished by exactly the same mechanism in the two extremities, owing to the variation of their anatomical construction made necessary by their differing functions; nevertheless the rotatory movement by which the inner border of the foot is lowered and the outer border raised, is homologous with the movement of pronation of the hand; and when the foot is held or fixed in this pronated position, as it is in the condition called flat-foot, it is

natural and reasonable to apply the term pronation, or overpronation, to this element of the deformity. "Evertion of the sole" is a term sometimes used instead of pronation, but it is more cumbersome, less accurately descriptive, and has the disadvantage in actual use of sometimes being abbreviated to simple "evertion," and is then liable to be confounded with evertion of the foot, which is an entirely different thing. "Abduction" is sometimes used in

the same sense. In fact the loose and indefinite use of the words evertion, valgus and abduction, as applied to the feet, is responsible for much exasperating fogginess in orthopedic literature.

The mechanics of this pronated position of the foot, as it occurs in flat-foot,3 is a subject of fascinating interest, but does not come within the scope of this paper. It is sufficient to say that the consequence of pronation is to bring the inner malleolus and the astragalus abnormally near the floor; they also stand out in bold relief, giving rise to a prominence or bulging on the inner side of the foot, which is a striking and characteristic feature of flatfoot, and has doubtless given rise to the term "weak ankles," by which it is sometimes. designated. (Fig. 5.) The normal configuration of the outer side of the foot and ankle is somewhat changed, the outer border of the foot below the external malleolus standing out with unnatural prominence, and the skin below the malleolus being sometimes sharply creased or wrinkled. In severe pronation the tip of the outer malleolus is brought into contact with the outer surface of the os calcis.



Pencil outline of a foot illustrating valgus. It shows a distinct angle at the junction of the axis of the anterior two-thirds of the foot with the axis of the posterior third, resulting from the outward bending of the foot at the medio-tarsal joint.

and the pressure and grinding at this point are sufficient explanation of the pain often felt in this situation.

2. Valgus. By this is meant an outward deflection of the unterior part of the foot in relation to the posterior part. This must not be confounded with evertion of the foot. Evertion is properly an outward rotation of the foot on its perpendicular axis; it is that position of the foot which results when, the leg being extended, the thigh is rotated outward, carrying the leg

and foot with it, the movement occurring at the hip-joint. With the knee flexed, some degree of evertion is possible without cutward rotation of the thigh. In valgus the foot itself is bent; its anterior two-thirds is abducted in relation to its posterior third, the movement taking place at the medio-tarsal joint. (Figs. 1, 2, 3.)

The custom of some authors of using valgus as a synonym for flat-foot is not commendable in the writer's opinion, inasmuch as valgus is but one element of the deformity of flat-foot. Neither do I think it wise to include the deformity of valgus in the definition of pronation as is done by Lovett<sup>4</sup>; for even though it be granted, as that distinguished writer teaches, that valgus and pronation are necessarily anatomically associated, accuracy and clearness of description are furthered by using separate terms for distinct elements of deformity.

The third element of the deformity of flat-foot is a depression or flattening of the arch of the foot. By this breaking down of the arch the inner malleolus and the astragalus are brought still nearer to the floor than they were carried by the pronation, and when weight is borne on the foot an abnormally large area of the sole comes into contact with the surface upon which it rests. (Fig. 4.) It is this feature of the deformity which has given the The term flat-foot. affection under consideration its usual name. however, is peculiarly ill-chosen. It is very inadequately descriptive of the conditions to which it is applied, directing the attention to a single feature of the deformity, and that by no means the most important one. In many cases this element of the deformity is absent, and it seems absurd to apply the name flat-foot to a foot which is not flat. It must be admitted, however, that it is easier to find fault with this term than to suggest another that is free from objection.

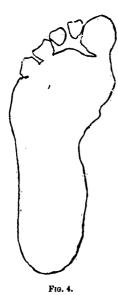
These combined elements of deformity, namely, pronation, valgus and flattened arch, produce such a characteristic appearance in typical cases of flat-foot that the diagnosis is at once made by inspection. (Fig. 5.) Even when the element of flattened arch is wanting, the other features of the deformity, if well marked, produce a picture sufficiently striking to unnounce the nature of the condition to the eye. Difficulties of diagnosis are most apt to be encountered in incipient cases, where the deformity has not yet appeared, or is but slightly developed, or when flat-foot is associated with some other painful affection of the foot, such as metatarsalgia.

But even in such cases an inquiry into the symptoms, a thorough investigation of the history, and a careful examination will nearly always make a correct diagnosis possible. Such careful investigation is essential in all patients who complain of pain, weakness, or disability affecting the feet, for not being acquainted with other causes, they almost invariably believe their discomfort to be due to rheumatism or sprain; while in the case of children the complaint of the parents is that the child has "weak ankles," or that its feet turn over in standing and walking. Careful inquiry is further necessary in order to discover the cause of the affection for flat-foot is frequently a secondary effect of other diseases, notably paralysis; or it may be due solely to ignorance of the right way to use the feet in standing or walking, or to the wearing of unsuitable boots; and it is impossible to treat the case intelligently or successfully without understanding the circumstances out of which the deformity has arisen.

SYMPTOMS.

1. Pain. The most constant symptom, and that which is usually first complained of, is pain. It varies in different cases from an ill-defined uneasiness, discomfort, or sense of weariness or weakness in the feet to suffering of disabling severity. The pain is usually located on the inner side of the foot and ankle, but it may be referred to the dorsum of the foot, the centre of the heel, or even the outer side of the ankle, and may radiate up the leg and thigh. The pain is improved by rest and made worse by long standing or walking. It may or may not be increased by damp weather. It is most important, however, to bear in mind that the amount of pain does not necessarily bear a constant relation to the severity of the affection as judged by the deformity. On the one hand, slight degrees of pronation are sometimes attended by severe pain; while on the other hand, in the developed deformity, where pronation has reached an extreme degree, and is attended by marked valgus, and where the arch is broken down, the patient may be more comfortable than at an earlier stage of his complaint. Although at first sight this fact may seem strange and contradictory, it is not really difficult of explanation. It is during the time that the foot is in process of breaking down that the tension and strain upon the ligaments and the gradually changing relation of articular surfaces supply the conditions necessary to produce severe pain. When the deformity is fully developed, the foot may in time accommodate itself more or less perfectly to its new conditions, and pain may somewhat subside. In this respect a comparison might be made with an unreduced dislocation, in which pain and discomfort become less as the joint surfaces adapt themselves to altered circumstances.

2. Tender points are of very constant occurrence. They may be looked for on the inner side of the foot a little below and in front of the internal malleolus, on the dorsum of the foot just in front of the ankle, in the centre of the heel, at the bases of the first and fifth metatarsal bones, and about the external malleolus. Of these, by far the most constant is that below and in front of the inner



Outline of imprint of a foot showing flattening of the arch.

malleolus, and is best brought out by pressing in that situation with the thumb, the heel being fixed by the fingers of the same hand, while with the other hand the front part of the foot is twisted inward at the medio-tarsal joint; the patient is apt to wince and sometimes manifests severe discomfort.

3. Limitation of motion. Assuming the foot to be at a right angle with the leg, it should be capable, normally, of motion in four directions: dorsal flexion, plantar flexion, pronation, supination. The extent to which these movements can be carried normally is, of course, subject to some variation; but for practical purposes it is correct to say that the normal range of voluntary motion will be represented by ten to twenty degrees of dorsal flexion, forty to fifty degrees of plantar flexion, thirty degrees of supination, and twenty or twenty-five degrees of pronation. By passive manipulation it is usually possible to carry the movement somewhat further in

all directions than can be accomplished by voluntary effort. In cases of flat-foot some limitation of these movements is the rule, the exceptions applying chiefly to children and to instances where the deformity is secondary to infantile paralysis; in the latter there may be abnormal mobility under passive manipulation. This limitation of motion may be due to reflex muscular spasm, or to adhesions, or to both causes combined, and in extreme cases the rigidity may be so great that the foot is practically fixed immovably in its pronated position. This limitation of motion gives the patient an unconscious dread of walking upon

a rough pavement, because the feet are then subject to slight jars and strains that are painful, and walking is very fatig ing when the feet have lost their power to adapt themselves to inequalities of the surface trodden upon.

- 4. Loss of elasticity in the gait. The patient feels that his feet have lost their "spring." He walks with his feet everted as well as pronated and in the valgus position, and the impact of the feet with the floor is inelastic, lifeless and ungraceful. If the feet are very painful, it is usual for the patient to walk without fully extending the knees, and with the body inclined forward and the shoulders drooped.
- 5. The patient may complain that the feet are either hot and flushed or cold and numb, and as a rule they are inclined to sweat profusely, or at least to be unnaturally damp and clammy.
- 6. Swelling of the feet, and sometimes of the legs, is generally present, and is especially apt to occur after long standing or walking. The feet are congested, the circulation imperfect, and as the swelling usually progressively increases during the day, the result is that by night the patient's feet are painfully compressed by boots that seemed abundantly large when they were put on in the morning.

These, speaking generally, are the symptoms of flat-foot. Of course, it must not be supposed that they are necessarily all present, or if present prominent, in every case. The affection is met with in every shade of development. There may be slight pronation which causes no complaint, and of the existence of which the patient is unaware. Or the discomfort may be moderate, the patient knowing that he has some weakness in the feet, but remaining tolerably comfortable as long as he is not called upon to stand or walk much, or do other work that puts to a test the mechanical efficiency of his feet. And so on through all grades up to the most severe, where the disability of the patient is indeed distressing.

But though it is necessary to study carefully the symptoms of each case, the most important factor in the diagnosis is the existence of one or more of the elements of deformity to which attention has been called, pronation, valgus and flattened arch. For the determination of pronation and of valgus, inspection is usually sufficient. The educated eye can quickly detect even slight departures from the normal conformation of the foot, and from its proper relation to the leg.

An examination of the shoes of the patient is interesting and

instructive. Owing to the weight falling chiefly upon the inner side of the foot, that portion of the sole of the boot is likely to show considerable war, and the upper above the arch will be prominently bulged inward. A pencil outline of the foot, taken as the patient stands upon a sheet of paper, is useful for showing the existence of valgus; by adding the necessary lines the angle formed by the junction of the axis of the anterior two-thirds of the foot with the axis of the posterior third may be easily shown. (Fig. 3.)

Flattening of the arch can often be determined by the eye, but the best guide is furnished by an examination of the imprint of the foot as weight is borne upon it. There are several means by which this may be accomplished. A ready method is to anoint the sole of the patient's foot with vaseline, and then to have him step upon a sheet of paper. The weight-bearing portion of the foot will leave a greasy imprint upon the paper, which may be preserved by tracing the margin with a pencil. (Figs. 4, 5.) Or, by using the method described by Lovett<sup>4, 5</sup> who says that it was devised by Dr. H. J. Hall, a direct inspection of the sole of the foot as weight is borne upon it can be made.

The patient stands upon a glass-topped table about fifteen inches high. Under the table, and facing the light, is a mirror placed at an angle of forty-five degrees with the floor. In this mirror the reflection of the sole of the foot as the weight is borne upon it is seen very distinctly, the weight-bearing portion of the sole appearing as a dead-white anæmic area. This pressure area may be outlined with a soft pencil on the under surface of the glass, then, after the patient steps down, a permanent record may be obtained by placing a thin sheet of paper upon the upper surface of the glass, when the lines on the under surface will show through and may be traced. By either of these methods of examination abnormal flattening or breaking down of the arch may be easily demonstrated. And this study of the imprint of the foot as weight is borne upon it will further demonstrate that breaking down of the arch is far from being the most important element of the deformity of flat-foot. The imprint may show the arch to be absolutely normal in cases where the patient is practically disabled by reason of pronation and valgus. Indeed, as regards the production of symptoms, it is certain that pronation is of much greater consequence than depression of the arch. The arch may be very flat and the patient free from symptoms if the foot is not pronated.

### DIFFERENTIAL DIAGNOSIS.

The affections for which flat-foot is most apt to be mistaken are rheumatism, ostitis of the tarsus, sprain of the foot or ankle, contracted foot, and metatarsalgia. Of these the disease with which it is most often confounded is unquestionably rheumatism. There can be no doubt whatever that scores of persons are constantly under treatment for painful conditions of the feet that have been diagnosed as rheumatism, who vainly seek relief by swallowing drugs and applying linaments, whose disability could be effectually and quickly cured by the treatment appropriate for flat-foot. In making the differential diagnosis the history of the case is important, for rheumatism of a chronic character and limited to one or

both feet is not common under any circumstances, and is very unlikely to occur in a patient who has not manifested other evidences of the rheumatic diathesis. A careful study of the feet with regard to the presence or absence of pronation, valgus and flattened arch, will nearly always prevent mistake. course rheumatism may be associated with flat-foot, a combination that would seriously complicate the diagnosis. In any very doubtful case a trial of the effect of treatment will probably be very helpful: anti-rheumatic



Fig. 5.-Double flat-foot.

remedies are not likely to cure symptoms that result from a derangement of the mechanism of the foot, while the speedy amelioration of obstinate symptoms of "rheumatism" of the feet that may often be secured by suitable orthopedic treatment is a most gratifying experience.

Ostitis of the tarsus is a much rarer condition than flat-foot. There is frequently a family history of tuberculosis, or the patient himself may be evidently tuberculous. A thickened condition of the synovial membrane, often causing a false sense of fluctuation, also thickening of the bones of the tarsus, can usually be made out by careful examination; and this enlargement is persistent, not disappearing after a few hours' rest, as does the swelling of flat-

foot. In the early stage of chronic ostitis in this region, an infallible diagnosis may occasionally be impossible, and we may be forced to watch the case and try the effect of treatment before arriving at a positive opinion.

In sprains of the foot or ankle of any severity there will be a distinct history of traumatism; but it is here necessary to utter a warning against relying too implicitly upon such history. Patients whose feet are beginning to experience the effects of over-pronation are often persistent in attributing their symptoms entirely to some trifling mis-step or over-exertion. The explanation is that there is always a number of individuals whose feet are weak and on the point of breaking down, and some insignificant injury or unusual effort is all that is necessary to set in motion a train of symptoms for the advent of which everything is in readiness.

Contracted foot is a comparatively rare condition, the pathology of which has not yet been worked out. Sometimes it is apparently hereditary, or it may affect several members of the same family. Occasionally it is associated with Dupuytren's contraction of the fingers. It may give rise to symptoms similar to those of flat-foot; but, when fully developed, the deformity it produces is so different from that of flat-foot that it need never be mistaken for this affection. Early in its history, however, before much deformity has occurred, there may possibly be some doubt about the The deformity characteristic of contracted foot is an elevation of the arch. In advanced cases this increased height of the arch is at once apparent to the eye. The front end of the os calcis is raised, the toes and heel approximated, and the foot shortened by being thus bent upon itself. The imprint of the sole taken by either of the methods described, will show the weightbearing area of the heel and of the front part of the foot to be separated by an interval which does not bear any weight. Thereis a greater disposition to varus than to valgus; there is also a decided disposition to equinus so that the patient may be unable to bring the heel to the floor when standing erect. The first phalanges of the toes are drawn upwards and backwards, sometimes until they are perpendicular, the middle and terminal phalanges being sharply flexed.

Metatarsalgia (Morton's disease) is a painful affection of the plantar digital nerves. The pain is paroxysmal, and often intensely severe. The pain and tenderness are usually located very definitely near the fourth metatarso-phalangeal articulation, but the second or third are in some instances the affected articulations. The

, painful spot is best displayed by pinching the articulation between the finger and thumb. The pain may radiate to other parts of the foot, or even up the leg, and is often excited by walking, dancing or wearing narrow boots. Frequently the disease follows some injury of the foot. When occurring independently, metatarsalgia is not likely to be mistaken for anything else; but it is not seldom associated with the deformity of flat-foot, and under these circumstances, if either affection were overlooked, the result of treatment might be very unsatisfactory.

It seems incredible that the effects of flatfoot should ever be confounded with the results of disease located in the nervous system. Yet Whitman<sup>6</sup> says: "The appearance of weakness, awkwardness, and depression of spirits may be so noticeable that the case is sometimes mistaken for one of incurable nervous disease. One can hardly exaggerate the pitiable condition to which the sufferer from painful flat-foot may be reduced. There is something peculiarly exasperating and depressing in an affection which prevents a person otherwise in perfect health from earning his living, and the duration of the symptoms, the mistakes in diagnosis, the ineffectiveness of treatment, and the apparent hopelessness of relief, combined, have a very evident effect upon the mental and moral as well as the physical condition of the patient." Such a mistake as Whitman refers to could result only from ignorance or inexcusable carelessness.



Outline of imprint of a foot with normal arch.

Under the name erythromelalgia, Weir-Mitchell has described an affection characterized by burning pain in the soles of the feet, the skin of which shows congested patches of a dull dusky red or purple color. The tenderness is so extreme that walking is impossible. Occasionally it occurs in the hands. It is not likely to require differentiation from flat-foot, but the fact that it might occur in association with the latter should be borne in mind.

### BIBLIOGRAPHY.

<sup>1, &</sup>quot;Orthopedic Surgery," 1890, p. 737. 2, "Deformities: A Treatise on Orthopedic Surgery," 1896, p. 475. 3, McKenzie, The Canadian Practitioner, August, 1895. 4, New York Medical Journal, June 20th, 1896. 5, Roston Medical and Surgical Journal, March, 1897. 6, New York Medical Journal, November 9th and 16th, 1895. 7, Jones, Liverpool Medico Chirurgical Journal, January, 1897. 8, Pepper, "System of Medicine," Vol. V., p. 1253.

# Medicine.

### TORONTO GENERAL HOSPITAL.

### ANÆSTHETIC REQUIREMENTS.

### Instruments.

Tongue Forceps.
Mouth Gag.
Tongue Depressor.
Spønge and Holder.
Tracheotomy Tube.
Tracheotomy Knife.
Hypodermic Syringes.
Œsophogeal Forceps.
Davidson Syringe.

### RESTORATIVES.

Liq. Amm. Fort.
Spts. Amm. Arom't.
Brandy and Whiskey.
Liq. Strychnie,
Ether.
Tr. Digitalis.
Sol. Green Tea.
Amyl. Nitrite Pearls.
Oxygen Gas.

### MISCELLANEOUS.

Wax Candle and Matches.
Towels for Friction.
Large Fan.
Hot Water Bottles, Cold Water.
Blocks or Bricks to clevate foold Ice, for rectum.
[Table Conical Jaw Opener.
Forced Expiration Apparatus.
Battery.

| -                   | ORM TO BE FILLED IN BEFORE THE |                 |                                         |
|---------------------|--------------------------------|-----------------|-----------------------------------------|
|                     | Sex                            |                 | · · · · · ·                             |
|                     |                                |                 |                                         |
| _                   | lmission                       |                 | •                                       |
|                     | e of                           |                 |                                         |
| HABITS ?            | Alcohol                        | DISEASES ?      | Epilepsy                                |
|                     | Opium                          |                 | Apoplexy                                |
|                     | Cocaine                        | •               | Bright's Disease                        |
|                     | Other Drugs                    | }               | Other Diseases                          |
|                     | . PATIENT'S                    | CONDITION.      |                                         |
| Pulse befor         | e during                       |                 | after,                                  |
| Circu <b>lation</b> | ·                              | Heart           | ******* ******************************* |
| Lungs               | ••••••                         |                 | *************************************** |
| Nervous Sz          | yslem                          |                 | *****************                       |
|                     | nalysis—Sp. Gr                 |                 |                                         |
|                     | Reaction                       | Sugar           | *************************************** |
| Anæsthetic          | commenced at                   | Discontinued of | u                                       |
| Anæsthelic          | used                           | Amount used .   |                                         |
| State of Sta        | omach during operation         |                 | *** ***-******************************* |
|                     | consciousness at               |                 |                                         |
| Date                | ••••••••••••••                 | Administrator   |                                         |
|                     |                                |                 |                                         |

# Gynæcology and Obstetrics.

### CARE OF THE BREASTS AFTER PARTURITION.

THE care of the breasts after parturition advised by T. Wilkins (South. Cal. Pract.) is briefly: Cleanliness, with as little interference as possible before labor; after labor, cleanliness, dryness and sufficient rest. If very sensitive, nipple shields; if erosions or fissures appear, balsam of Peru or silver nitrate. For engorgement or mastitis, massage and cold compression, which alone are effective, combined almost invincible.

The reviewer has found the following of decided benefit in cases of tender or irritable nipples, frequently complained of within twenty-four or forty-eight hours after labor. After each nursing wash the nipple with a saturated boric acid solution, wipe dry and apply freely on squares of lint or gauze the following ointment: Tinct benzoin co., gtt. xx.; ol. olivæ, 3 ii.: lanolin, 3 vj. Anticipate "sore nipples" by making daily routine inquiries as to the condition of the nipples, especially in primiparæ, and on the first hint of tenderness, while they are in the irritable stage—before they are actually inflamed—begin the boric acid solution and the ointment. This method at least protects them from the air and clothing. But it does more than this: it protects the patient against mastitis. If the nipples are looked after, the cases of mastitis will be "few and far between."

### POST-PARTUM HÆMORRHAGE-DANGER OF GAUZE.

Schaeffer (Rev. Obstet. Internat.) agrees with those who distrust gauze as a material for uterine tampons in cases of flooding. If impregnated with iodoform or some other antiseptic, there is no danger of sepsis. If, however, it should happen, as is often the case, that the tampon fails to stimulate uterine contractions, and if when the bleeding is from a lacerated cervix the plug does not cause the torn artery to close by thrombosis, the gauze increases the danger, for it acts as a capillary drain and takes up much blood. All who have attended many labors know that the tolerance of hæmorrhage is very irregular in different subjects, and an apparently trifling loss will kill certain women. Hence the best

rule in flooding is not to allow one drop more to be shed, if possible. Gauze, above all if "absorbent"—which simply means more absorbent than commoner material—takes up many drops of blood at least. Schaeffer now uses non-absorbent gauze, prepared by impregnating it with gutta-percha. It can be mixed with iodoform or airol. By rolling it up into a ball it can be passed into the uterus, which it distends without absorbing any more blood. As a tampon the gutta-percha gauze retains its elasticity. Hence Schaeffer finds it suitable for inducing abortion.—British Medical Journal.

H. T. M.

### IDIOPATHIC UMBILICAL HÆMORRHAGE IN AN INFANT.

AVERILL of Macclesfield, reports in the British Medical Journal a case in a full-time healthy infant. The bleeding began with cozing on the fifth day just before the cord separated. There was slight icterus and several large purpuric spots over the body. The treatment tried was pressure by means of pads, astringents, suture, underpinning, all of which for a short time seemed effectual; but in a few hours the flood invariably began again, and ended fatally on the fourth day. The blood showed no tendency to clot.

H. T. M.

### IMPORTANCE AND TREATMENT OF ENDOMETRITIS.

W. P. CARR (Virginia Med. Semi-Monthly) attempts to explain why it is that some cases of endometritis lead to serious inflammation of the uterine adnexa, while in others the Fallopian tubes are little, if at all, affected. He believes that the danger is regulated by virulence of the germ and the degree of obstruction in the cervical canal. In the non-puerperal uterus the risk of the inflammation spreading to the tubes is little, save when the cervical canal is obstructed, or the infection gonorrhoal in nature; and, even in the latter case, it is probably the marked swelling of the cervical mucosa induced by the gonococcus that leads to the tubal exten-With regard to treatment, Carr would attend first to the general health and then employ local means, among which he regards drainage of the uterus as the most important. Gauze drainage is "worse than useless," and the Outerbridge silver drainage tube is to be preferred. The vagina must be kept aseptic by tampons saturated with glycerine and iodine. H. T. M.

# Mental Diseases.

### SOME CLINICAL ASPECTS OF MENTAL DISEASE.\*

BY EZRA H. STAFFORD, M.B., First Assistant Physician, Asylum for Insane, Toronto.

In coming to a somewhat clearer understanding of the various diseases to which the thoracic and abdominal viscera are subject, it has been found that the only satisfactory method of research was in studying first the viscera themselves.

As the physiology and the minute anatomy of these viscera become more intelligently understood, it is possible, with the appliances at present at the disposal of science, to become more familiar with their pathology. And with even the present understanding of pathological change, as a basis upon which to reason, the physician has been able to proceed with his treatment in a far more intelligent and rational manner than ever before, and not in the vague and hazardous fashion until very recently in vogue. This is admirable.

In turning to the diseases of the mental apparatus, however, the physician has less cause for felicitation. There is at present a popular impression to the effect that the cerebrum is the organ in which those phenomena take place, of which the will, memory and emotions are the manifestations.

Anatomists and physiologists have time and again demonstrated in the laboratory the functions of the liver and the lungs. There is no mistake as to the true functions of the lungs and the liver. But physiologists and anatomists have not demonstrated, except by the rule of exclusion, that the cerebrum performs the physiological functions of the mind. It is certain, however, that the spleen is not the seat of will and memory. It is equally certain also that neither the gall bladder nor the thyroid gland, nor the placenta, are the seat of the emotions.

When all the known organs have thus been brought under similar review, and to the same end, the only logical conclusion is, that as the cerebrum is the only organ left, it must be the cerebrum Moreover, it has been discovered by acute observers that

<sup>\*</sup> Read before the Toronto Medical Society.

the removal of the cerebrum in man seriously interferes with the harmonious exercise of the will, memory and emotions.

The clinical sign of disease in an organ is the imperfect performance of its functions. The pathological signs are its changes in texture. In mental disease the clinical signs are the imperfect exercise of the will and emotions. The pathological signs are certain textural and chemical changes in the cerebral tissue.

The physiological functions of the mind have been studied for two thousand years by ancient and modern philosophers. some reason the subject always seemed to present great attractions to philosophers; and often in inverse proportion to their ability to make the subject attractive to the laity. It was only recently. however, that the histology of the cerebrum became more clearly To take down almost any dozen works upon metaphysics -Aristotle, Descartes, Locke, Spinoza, Kant, Hamilton, and turn at random from one to another, affords a refreshing amusement to the mind fond of pleasing contrariety. The diversity of opinion held by these writers upon almost every conceivable subject which touches the action of the mind, breeds eventually in the heart of even the reverent and docile reader a feeling of dark distrust. One despairs of ever understanding thoroughly the functions of this mysterious organ, even in health-let alone the surpassingly delicate changes which take place in it during disease.

Histology has added little to the generalities of John Locke, Gent.; experimentation upon dogs and free hospital patients, very little more than histology. In disease our knowledge of the ultimate causes of cerebral disorder still rests in a state of confusion exasperating and helpless.

As the study of psychology has been for the most part empirical, so, until very recently, the study of psychiatry has been, in a similar manner, based almost entirely upon clinical manifestations.

Hippocrates has a section upon what he calls the Sacred Disease, and which appears to have been epilepsy. Saint Luke and other ancient medical writers make reference to demoniacal possessions, which, consisting as they did in the possession of devils, might fitly have been called the profane disease. The sacred disease and the profane disease do not appear to have been very clearly understood. The treatment, furthermore, appears to have been heroic; and consisted in driving the patient out of the town to shift for himself al fresco. There is no mention of this fresh air regimen, long continued, having been especially beneficial. In one instance

it seems to have merged into hog cholera, or something of the kind. Coming down to the present day the alienist finds at least one great grievance—I mean the loss of the old simplicity.

The beautiful simplicity in a case of intellectual disorder of declaring that the man is possessed of the devil, or that he has been stricken of the gods, and has the sacred disease; the beautiful simplicity of ejecting such a man out of doors, by way of restorative treatment, and keeping him out by way of moral duty (to the gods) is all lost.

The alienist has more than one disease now to contend with, and many hundreds of names of diseases from which to select one for the patient, and each of these names has itself many synonyms. To illustrate this consummate awkwardness of the present nomenclature, take as an example a sentence from Regis, chosen from the

page where the book happens to open:

"General paralysis is a cerebral disorder, sometimes cerebrospinal (diffuse chronic interstitial meningo-myelo-encephalitis), essentially characterized by progressive symptoms of dementia and paralysis (paralytic dementia), with which are frequently associated various accessory symptoms, and especially an insanity of the maniacal, melancholic or circular type (paralytic insanity)."

Here is the lucidity which comes with erudition. This man knows exactly what he is talking about. He is talking about insanity. That is the traditional way. Nearly all the standard writers upon the subject are equally clear of comprehension and prolific of words. A few are slightly more prolific of words.

But the complexity complained of is only in names. The treatment in Patagonia and the Central American States still remains as simple as in the days of Hippocrates, with the difference that instead of shoving the patient out-of-doors, they shove him indoors—the asylum doors.

Meanwhile the nomenclature goes on growing more and more complex. Among thorough-going alienists it is now considered both a profitable and gentle amusement to make classifications of nervous diseases. So much originality has been invariably shown in this polite accomplishment that the diligent and enthusiastic sciolist finds himself shortly in pressing need of a guide, philosopher and friend. But as often as not the guide, philosopher and friend to whom he goes, confesses in a moment of confidence that he has himself made a classification of nervous diseases which has never as yet been published, and which he at once, in the sacred

capacity of guide, philosopher and friend, proceeds to show to the beginner as a final solution to all his perplexities.

This intolerable evil of many names makes psychiatry the ridicule of the outside profession. Trivial clinical symptoms are given an importance which they do not deserve. The accidental idiosyncrasies of the patient are treated as special forms of disease. For example, one form of mental derangement has been called "Frauenschuhstehlmonomanie," or monomania of that variety which consists in stealing women's shoes.

A student of the most ordinary ability can diagnose renal disorder without serious difficulty. A chemical reagent and the microscope are all that is needed. The physiology of the kidney, its place in the physical economy, and all that concerns it, are one of the first things that a medical student learns.

But only the crudest and most shadowy conception has as yet been arrived at as to the physiology of the cerebrum. Much of the derision and much of the impatience then, with which the profession has looked to the alienist to straighten out his, and some of their, difficulties, is hardly just in the strict sense of the word. The cerebrum is almost unapproachable. It is to the kidney, as far as complexity of function goes, just about as a logical syllogism is to an ounce of urine. The specific gravity of an ounce of urine is not very hard to get at, but the specific gravity of some men's syllogisms is very hard indeed to compute.

After suggesting as I have just done, the helplessness of metaphysicians for more than twenty centuries to come to more than a cursory and superficial comprehension of the workings of the mind and the nature of its obscure functions; and after touching, as I have, upon the stupidity with which those subject to mental alienation have been treated in the past, I come back to my former assertion, and the differentiation which it suggests—the clinical signs of a disease are the imperfect performance of the functions of the organ or organs diseased, while the pathology of a disease is the textural changes in the organ itself, textural and chemical changes which, if properly understood, will, within certain limits, explain the imperfect performance of the functions of the organ.

And though the progress of cerebral pathology may have been very laudable in the last decade, yet as compared to what is still to be desired, the alienist labors under quite the old insufficiency of data. The tendency has been, therefore, to fall back upon the clinical symptoms of the pathological changes, and these are still

the final criterion in diagnosis and in prognosis and in treatment. This is most unfortunate.

I spoke a moment ago of one of the monomanias. I wished to call attention to the ludicrous side of the question. The multiplication of monomanias became itself a monomania among alienists, and it was thought good to turn over a new leaf and start again. In one of the plays of Sophocles the word paranoia occurs. The English signification is madness or mental derangement. The word was pirated into psychiatry and the monomanias en masse were (as they say west of the Missouri) coralled under it.

The man who steals old women's shoes is now a paranoiac. Pyromania, kleptomania, clausomania and sitomania are gathered now together under this kindly Hellenic shelter, paranoia, very shortly, I am almost willing to prophesy, to go out again into the werld as separate forms of paranoia.

To turn from the books to the asylum wards, and from the asylum registers of ancient date with their garnered wisdom and unintelligible nomenclature, to the patients of the present day, one sees, it must be confessed, about as much variety as a person who mingles with towards a thousand people outside the asylum walls is likely to see.

I have spoken of bile. I flatter myself that the cleverest analyst in the world could not say that for chemical reasons any preference could be given to that of Herbert Spencer over that of this very humble writer. There might possibly be some expression of preference were the product under consideration that of the cerebrum instead of the liver, in which the humility of the writer, already referred to, might serve him in very good stead. This is not an attempt at grotesque humor, but a pointed reminder -however similar the livers and lungs of a race may be, both normally and pathologically—that the mind of the individual in health and disease bears the ineradicable stamp of personality, of Trifling eccentricities in the sane excite very idiosyncrasy. Similar eccentricities in the insane are surely languid interest. not deserving of the importance of special diseases.

In the wards of an asylum the manifestations of special derangement have a thousand shades and colors. Every patient has a personality of his own. Even the clinical signs which are regarded as most fixed are often lacking or much modified.

The brain tissue is subject to inflammation like all other animal tissues. It is subject to traumatism, both from agents without

and within. It is subject to various phases of degeneration also, and feels very intimately, as an organ, all the morbid changes which affect the blood and the other viscera, however remote. The microscope demonstrates this, and the clinical symptoms when reduced to the greatest possible simplicity are due either to excitation, sedation or to entire obliteration. Each case will fall under one of these heads, and the special clinical manifestations, when all due consideration has been given to idiosyncrasy and personality, are few in number.

The one great desideratum is an intelligent pathological basis for a classification of mental diseases independent of the clinical signs altogether. Then would follow a pathological basis for the method of treatment, and not the awkward empiricism at present in vogue.

But to accomplish this it is hardly fair to leave the entire onus of the undertaking to the professed alienist. The alienist is dependent to a very great degree upon the profession at large. What is more the study of psychiatry is the property of the profession outside as much as of the alienist within the asylum.

There is a great deal more insanity outside the asylum walls than there is inside. It is in the milder forms, perhaps; it is incipient, or it is incomplete, or it is merely amusing, and goes under the name of genius or eccentricity or religion or crime. That within the asylum is of the more pronounced type. A fit of mental depression is not so severe an affection as an attack of melancholia, and the power of self-control or inhibition is strong enough in most persons to prevent them from displaying their morbid delusions, and acting upon all their obsessions.

The materials, however, upon which psychiatry is to build up its more enduring fabric, are to be found in every sick-room. The time may be far distant when ideas will be as transparent and as readily analyzed as bile. The time may be far distant when the cerebrum will be understood as well as the heart or the lungs or the alimentary canal, but if the carnival of clinical phases continues in the future, as it has in the past, to be the sole foundation for the classification and diagnosis of mental derangement, that time will never come.

# Ophthalmology and Otology.

### A CASE OF HYSTERICAL DEAFNESS.

BY JAMES MACCALLUM, B.A., M.D.

PHEBE S., aged fifteen years, domestic. Prior to January 5th hearing is said to have been normal. On that day she did the usual weekly washing. Next morning she was slightly deaf, by evening quite deaf; had pain in the left ear and crackling noises in the right. She gave up work, returned home, and presented herself at my clinic one week after the onset of the deafness.

The ear is capable of hearing 16 to 32,500 vibrations per second repeated as musical notes. My armamentarium consists of tuning-forks  $C_{-3}$  to  $C_{5}$ , *i.e.*, 16 to 4,096 v.s., and Galton's whistle, which produces about 6,000 to 60,000 v.s.

Functional examination: Right ear, neither by air nor by bone conduction did she hear any tuning-fork, Galton's whistle, the watch, nor the voice. Left ear, meatus  $C_2$  (512 v.s.); mastoid  $C_2$ ; vertex plus; Galton 11.5; watch on contact; as for the voice, a shout was necessary.

Physical examination: Right M.T. opaque, dull and retracted so that short process of malleus is alone visible. Left M.T. retracted, transparent, incus and stapes visible, posterior fold prominent, attic normal. Granulations and mucus in the nasopharynx. Nares normal.

Catheter inflation showed moist rales in both Eustachian tubes, and improved hearing so that  $C_2$  was heard at the right meatus. I was at a loss to account for the complete and absolute deafness in the right ear, the more so as there was no history of nausea, vertigo or subjective noises to bear out the seeming nerve defect, but as catheter inflation restored the lower tone limit so much that  $C_2$  (512 v.s.) was heard at the meatus, I was inclined to think that the catarrhal element was added on to some pre-existing and old nerve defect, or that the change in the intra-tympanic pressure had altered the labyrinthine pressure, or else that I had chanced to stumble across an auditory paralysis without vertigo, nauses, or subjective noises,—a condition described by Politzer. The elevation

of the lower tone limit, reduction of the upper, and the diminution of bone conduction in the left ear I accounted for in the same way.

Not confident at all of my diagnosis, and uncertain whether there had not been deafness previous to the attack, I had recourse to catheter inflation and Blaud's pill, because of the marked anæmia. After one week of this treatment there was improvement in both air and bone conduction in both ears. Right ear, meatus C<sub>2</sub> (512); mastoid C2; watch contact. Left ear, meatus C, C2, C5 (128 to 4.096 v.s.); mastoid C, C<sub>2</sub>; watch  $\frac{2}{30}$ ; vertex plus. The history was given that the improvement lasted for a few hours after inflation and then passed off. She was then put in charge of the house surgeon for further treatment. As after some weeks she had not improved, I, on March 2nd, examined her and found that in the right ear there was again complete deafness for voice, watch, acoumeter, Galton's whistle and the tuning-fork, while in the left ear, watch  $\frac{2}{66}$ ; Galton 4.3; meatus  $C_2$ ,  $C_5$ ; mastoid C,  $C_2$ ,  $C_5$ , and acoumeter, rinne minus, vertex plus. Catheter inflation caused C<sub>5</sub>. to be heard at the right meatus but had no effect on the left.

During this examination I noticed that, once or twice when I had chanced to drop my voice, she did what I told her, and it flashed upon me that the young lady had "done" me beautifully. I wound the ear probe with cotton and found that on touching the drum membrane with it there was no flinching, while like pressure on the left M.T. evoked vigorous protest. Further examination showed anæsthesia and analgesia of the right side of the head, auricle, face, neck, mucous membrane of nose and mouth (conjunctiva not tested), of right hand and forearm, and right leg, but not of the thigh, thorax nor abdomen, faucial reflex absent. Smell not tested. affected for sugar but not for salt. No ocular symptoms, visual acuity, field and color sense normal. ture sense absent for heat, as tested with test tubes of hot and cold water. No motor paralysis; knee-jerks well marked; no ankle clonus; no tremors; no spinal tenderness. Tenderness on pressure in left infra mammary and ovarian regions. These anæsthetic symptoms varied from day to day, being now present now absent, but never transferred to the other side. Her hearing steadily improved, and her anæsthesia disappeared under the influence of drachm doses of Tr. assafcetida and suggestive assurances that on the next visit she would be able to hear such and such sounds. To-day, March 16th, both cars had practically normal air and bone conduction, and there was no defect in the tone limit.

In this case it was impossible to obtain any history of fright, worry, menstrual disturbance, or any other sufficient exciting cause. She liked her situation and was anxious to return to it. At home she would cry about her deafness, and protest that she would rather die than live in such a condition. I cannot think that she was consciously pretending deafness, but rather that there was what may be called a torpor of the auditory apparatus, which caused the deafness. She betraved audition in some few small points. When testing her vision, I stood so that she could not see my face, and asked her in a very low tone of voice to read the last line, which she did at once. If I asked her something when she was standing with her back to me so that she could not see me, she would not turn her head to me, but a look of inquiry would come into her face, and she would ask her sister what was said. Sudden loud and unexpected noises made behind her never startled her or even caused her to turn her head.

In consulting the authorities one cannot but be struck with conflict of opinion between the neurologists and the otologists as to the frequency of hysterical deafness. While Politzer says "deafness of undoubtedly hysteric character is very seldom met with, perhaps even more seldom than hysterical amblyopia," such neurologists as Hirt and Gowers describe it as frequent. Gowers says that loss of hearing is common in hysteria as part of hemianæsthesia, and that bone is affected more than air conduction.

One easily understands that there is no good reason why the nerves of special sense should not, just as readily as the nerves of ordinary sensation, be attacked by anæsthesia.

The statement made by Hirt, that the nerves of smell and hearing are more frequently affected than those of sight or taste, conflicts with what I believe to be the prevalent idea as to their relative frequency. If the defect of hearing be, as Gowers says, in bone conduction, it may not be noticed by the patient, and may readily escape detection by the physician, but if it be for the voice, it should at once attract attention. A patient may be quite unaware of the presence of anæsthetic areas, or even of complete hemianæsthesia; but impairment of the sense of hearing would escape notice less easily even than the ocular manifestations, e.g., the limitation of the field, the defective color sense, or impaired visual acuity.

Gowers and Politzer are one in saying that hearing is seldom affected alone, and that there is usually anæsthesia or hyperæsthesia

of the other special senses—in this case, of hearing and taste. One hears of laryngeal hysteria very frequently, and yet only in Grüber do I find recorded simultaneous involvement of voice and hearing.

Hysterical deafness occurring in a patient in whom other hysterical phenomena, contractures, paralysis or convulsions, have been previously observed, is, perhaps, comparatively easy of diagnosis. When it is the first of the protean phases of the disease, when it attacks both ears, is associated with catarrhal deafness, as in this case, and improves under treatment directed to the catarrh, one may easily be led astray. Usually it does not gradually disappear, but suddenly, often being transferred to the other ear.

That the hysterical deafness should be added to the catarrhal is not surprising, as the latter had rendered the ear a point of less resistance.

# Pharmacology and Therapeutics.

### TREATMENT OF ECLAMPSIA.

HALBERTSMA (Wien. Med. Woch.) attributes the differences of opinion in respect of the treatment of eclampsia to comparison of the number instead of the nature of cases. The prognosis varies greatly with the time at which the symptoms come on; remedies which are effectual in post-partum eclampsia are useless when the manifestations appear towards the end of pregnancy. It is with the latter class of cases that the author particularly deals, and of them he analyzes forty-eight—thirty occurring in the latter period of gestation, the other eighteen at the beginning of labor. Of these forty-eight cases the prognosis in twenty-six was extremely grave; ten of them were actively treated, the remaining sixteen not -Of the former recovery resulted in eight instances, of the latter in only one. This corresponds to the results recorded by Zvrifel, who, out of twenty-two actively treated severe cases lost but swo. Halbertsma hence considers that such cases occurring in the last three or four months of pregnancy or at the beginning of labor indicate more radical treatment than is commonly employed. Active interference is required in all cases where the pregnancy has lasted eight months, and in all others in which two doses of 1-30 gr. of morphine have proved ineffectual. In such circum-

stances the prognosis is much worse if the patient is left alone than if Casarean section is performed; by the procedure the author reckons usually to save both mother and child. Döderlein has published nineteen cases so treated; in eleven success was complete, in the other eight the mother died. In two of the fatal cases the eclampsia was complicated by apoplexy and miliary tuberculosis respectively, while three were in extremis when operated upon; the number of instances in which the operation failed to avert a fatal issue is thus reduced to three. Since Döderlein's paper, out of three cases treated by Halbertsma's method, two have recovered. Dührssen prefers to operate by deep incisions into the cervix, but this results, according to Zweifel's statistics, in an infantile mortality of sixty-one per cent., so that the author prefers Cæsarean section whenever the cervix is not Whatever view may be taken of the pathogeny of eclampsia there is no doubt of the causal relation of pregnancy. and the first indication in a dangerous case is therefore to terminate this condition. A. J. H.

# Adipogen—A New Method of Taking Cod Liver Oil.

Adipogen is a preparation of cod livers, the subject of a patent. It is exported from Norway. The specification indicates that the following is the process: "Fresh cod livers are cleaned with sterilized water and boiled in salt solution in vacuo at a low temperature without breaking the cells." A pasty mass results, which, on chemical examination, is found to contain half its weight of cod liver oil. It is of a granular consistence with a pleasant fishy odor suggestive of anchovy paste. It is convenient for administration to children spread on bread and butter. Adults may take it by the spoonful.

A. J. H.

# On the Restriction of Meat in the Treatment of Psoriasis.

L. Duncan Bulkley, of New York, in a paper read before the third International Congress of Dermatology held in London, August 7th, 1896, reports the most satisfactory results in the treatment of this most obstinate disease by the restriction of the nitrogenous elements of food, especially such as are found in strong meats and their equivalents. Of course the usual local and constitutional remedies are used when indicated.—Medical Record, January 9th, 1897.

A. J. H.

# Public Health and Hygiene.

# MONTHLY REPORT OF CONTAGIOUS DISEASE IN ONTARIO FOR FEBRUARY, 1897.

PREPARED BY P. H. BRYCE, M.A., M.D., DEPUTY REGISTRAR-GENERAL.

|                                  |         | Total<br>Reported. | Per cent. of<br>Whole<br>Reported. |
|----------------------------------|---------|--------------------|------------------------------------|
| Total population of Province 2,5 | 233,117 | 1,421,235          | 64                                 |
| " Municipalities                 | 745     | 457                | 61                                 |
| " Cities                         | 13      | 13                 | 100                                |
| " Towns and Villages             | 236     | 129                | 55                                 |
| " Townships                      | 496     | 315                | 63                                 |

### VARIOUS DISEASES REPORTED.

|                     | Pop.<br>Reported | Typhoid. |                                  | Diphtheria. |                                  | Scarlatina. |                                  | Tub'rcul'sis |                                  |
|---------------------|------------------|----------|----------------------------------|-------------|----------------------------------|-------------|----------------------------------|--------------|----------------------------------|
| Municipality.       |                  | Cases.   | Rate<br>per 1000<br>per<br>Annum | Canea.      | Rate<br>per 1000<br>per<br>Annum | Салев.      | Rate<br>per 1000<br>per<br>Annum | Cases.       | Rate<br>per 1900<br>per<br>Annum |
| Cities              | 429,399          | 5        | .1                               | 46          | 1.0                              | 13          | .3                               | 68           | 1.9                              |
| Towns and Villages  | 256,814          | 3        | .1                               | 8           | 0.3                              | 1           | .04                              | 21           | 0.9                              |
| Townships           | 735,022          | 3        | .05                              | 21          | 0.3                              | 1           | .01                              | 48           | 0.7                              |
| Total Pop. Reported | 1,421,235        | 11       | .09                              | 75          | 0.6                              | าอ          | .1                               | 137          | 0.9                              |

P. H. B.

### Privy Pits.

"It is not asserting too much to declare that our privies are the most dangerous enemies of our lives and happiness. The contents of these abominable receptacles have free access to the soil, and saturate the ground with liquid filth to such a degree that specimens of sub-soil water taken from different depths and in different sections yield a large percentage of organic matters, the products of animal excretion. Many of them overflow, and the liquid contents flow into yards and gutters, emitting most offensive odors, which are a fruitful source of disease, operating indirectly in its production and directly in lowering the vital stamina of the unfortunates compelled to breathe a polluted atmosphere."—From Maryland State Health Report.

# The Canadian Journal of Medicine and Surgery

J. J. CASSIDY, M.D., Editor,

### 69 BLOOR STREET EAST, TORONTO.

- Surgery—F. W. STRANGE, M.D., Toronto, Deputy Surgeon General; Surgeon, Toronto General Hospital; Surgeon, R.R.C.I., Stantop Barracke, Toronto; and F. K. G. STARR, M.B., Toronto, Senior Assistant Demonstrator of Anatomy, Toronto University; Assistant Surgeon, Toronto General Hospital and Hospital for Sick Children.
- Orthopedic Surgery—B. E. MCKENZIE, B.A., M.B., Toronto, Surgeon Victoria Hospital for Sick Children; Clinical Lecturer, Orthopedic Surgery, Toronto University; Assistant Surgeon, Ontario Medical College for Women; Member American Orthopedic Society; and H. P. H. GALLOWAY, M.U., Toronto, Orthopedic Surgeon, Toronto Western Hospital.

Oral Surgery-E. H. Adams, M.D., D.D.S., Toronto.

- Surgical Pathology—T. H. MANLEY, M.D., New York, Professor of Surgery, New York School of Clinical Medicine, New York, etc., etc.
- Medicine—J. J. Cassidy, M.D., Toronto, Member Ontario Provincial Board of Health; Consulting Surgeon, foronto General Hospital; and W. J. Wilson, M.D., Toronto, President Toronto Medical Society.
- Gynezology and Obsietrics—H. T. MACHELL, M.D., Toronto, Visiting Physician, Hospital of St. John the Divine; Professor of Obstetrics, Woman's Medical College, Toronto; and J.-H. LOWE, M.D., Toronto.

### W. A. YOUNG, M.D., L.R.C.P.LOND., BUBINESS MANAGER,

148 COLLEGE STREET, TORONTO.

- Medical Jurisprudence-W. A. Young, M.D., L.R.C.P. Lond., Eng., Toronto.
- Mental Diseases—Ezra H. STAFFORD, M.D., Toronto' Resident Physician, Toronto Asylum for the Insane,
- Public Health and Hygicine. J. J. Cashiy, M.D., Toronto, Member Ontario Provincial Board of Health; Consulting Surgeon, Toronto General Hospital; and E. H. ADAMS, M.D., Toronto.
- Pharmacology and Therapeutics-A. J. HARRINGTON, M.D., M.R.C.S.Eng., Toronto.
- Physiology.—A. B. EADIE, M.D., Toronto, Professor of Physiology, Woman's Medical College, Toronto.
- Pediatrics—Augusta Stowe Gullen, M.D., Toronto, Professor of Diseases of Children, Woman's Medical College, Toronto.
- Puthology—W. H. PEPLER, M.D., L.R.C.P.Lond., Toronto; Demonstrator of Pathology, Trinity Medical College, Medical Registrar, Toronto General Hospital.
- Larungology and Rhinology—J. D. Thorsurn, M.D., Toronto, Jaryngologist and Rhinologist, Toronto General Hospital.
- Ophthalmology and Olology—J. M. MACCALLUM, M.D., Toronto, Assistant Physician, Toronto General Hospital; Oculist and Aurist, Victoria Hospital for Sick Children, Toronto.

Address all Communications, Correspondence, Books, Matter Regarding Advertising, and make all Cheques, Drafts and Post Office Orders payable to "The Canadian Journal of Medicine and Surgery," 145 College St., Toronto, Canada.

Doctors will confer a favor by sending news, reports and papers of interest from any section of the country. Individual experience and theories are also solicited.

Advertisements, to insure insertion in the issue of any month, should be sent not later than the fifteenth of the precedling month.

VOL. I.

TORONTO, APRIL, 1897.

No. 4.

## Editorials.

### DIPHTHERIA AT THE TORONTO ISOLATION HOSPITAL.

THE annual report of the LOCAL BOARD OF HEALTH of Toronto for 1896 contains some interesting information respecting the prevalence of diphtheria in this city during the past year, the number of cases treated at the hospital, and the mortality—ordinary treatment having been used in nearly all the cases. A total of 562 cases were reported to the Health Office, requiring 8,866 inspections, or an average of 15.77 in each case.

It is quite certain that all the cases occurring in the city were not reported, but the exact number in which default was made is not ascertainable. There were 388 admissions to the hospital for diphtheria during the year. This would leave only 174 cases to be treated in private practice or in other hospitals.

It is certain, however, that this incompleteness in reporting diphtheria will not occur in 1897, for as every burial certificate issued in the municipality has to be countersigned by the Medical Health Officer, he necessarily becomes acquainted with the ascribed cause of death in each case, and is thus made aware of any negligence on the part of the attending physician in not reporting a case of contagious disease to the Health Office during the illness which preceded death.

At the Isolation Hospital a bacteriological test is made in every case. Of the 388 cases admitted, thirty-six were thus proved to be non-diphtheritic, and the record confined to 352 cases. These cases are subdivided as follows:

| Tonsillar                      | 175         |
|--------------------------------|-------------|
| Tonsillar-pharyngeal           | 50          |
| Pharyngeal                     | 3           |
| Naso-pharyngeal                | 81          |
| Laryngeal                      | 32          |
| Laryngo-naso-pharyngeal        | 11          |
|                                |             |
|                                | 352         |
| Total mortality                | 52 = 14.77% |
| Moribund on admission          | 14          |
| Real mortality after tréatment | 38=10.79%   |

There were thirty-two cases of purely laryngeal diphtheria during the year. Of these only nine died, and of the nine, all but one were moribund when admitted. Of the cases which were moribund when admitted, eight were laryngeal, nine naso-pharyngeal and one laryngo-naso-pharyngeal.

It may be concluded, therefore, that a mild type of diphtheria prevails in this city. As further proof of this fact, Professor Shuttleworth, the bacteriologist of the Local Board, states that the city hospital register of 1,506 cases for four years up to December, 1895, shows a mortality of 18.52 per cent. The Metropolitan Asylums Board Statistics, 1888-94, give a death-rate of 30.3 per cent., and in the hospitals of continental Europe the mortality is much higher. The Toronto statistic seems to indicate either that the

bacilli of diphtheria are less virulent in this city than in European countries, or that the resistance of the patients is greater.

Special reference is made to the fact that owing to a more energetic employment of steaming and of calomel sublimation in the treatment of larnyngeal diplatheria, a remarkable diminution of the mortality has taken place in that very fatal form of the disease.

Though not referred to in the report, we have learned that antitoxin was used in only twenty-two cases, which were of the laryngeal and laryngo-naso-pharyngeal types. No curative results were obtained. Dr. Sheard states that he will continue to use antitoxin only in severe cases, as the results obtained at the Toronto Isolation Hospital demonstrate, in his opinion, the sufficiency of ordinary treatment in the milder cases of diphtheria.

We herewith submit a statistic, recently compiled at Paris, showing the results of antitoxin treatment by several observers, in different parts of the world:

|                                      |        |         | Mortality |
|--------------------------------------|--------|---------|-----------|
|                                      | Cases. | Deaths. | Per cent. |
| Heubner, of Berlin                   | 3,036  | 625     | 20.6      |
| Monti, of Vienna                     | 3,888  | 716     | 18.4      |
| Crandall, of St. Louis               | 2,652  | 442     | 16.8      |
| Forster, of Washington               | 2,740  | 509     | 18.5      |
| Eulenburg and Schwalbe, of Berlin    | 5,833  | 559     | 9.6       |
| Welch, of Baltimore                  | 7,166  | 1,239   | 17.3      |
| Imperial Institute, of Berlin, first |        |         |           |
| six months of 1895                   | 2,228  | 386     | 17.3      |
| last six months of 1895              | 2,130  | 306     | 14.3      |
| Fillert, of Konigsberg               | 7,663  | 1,282   | 16.6      |
| Paltauf, of Vienna                   | 1,207  | 138     | 11.3      |
| Loddo, of Japan                      | 10,000 | 1,800   | 18        |
| American Society of Pediatrics       | 5,794  | 713     | 12.3      |
| m                                    | E4:01E | 0.771   | 101       |
| Total                                | 04,317 | 8,715   | 16.1      |

The most favorable percentage of mortality quoted in this statistic, 9.6 per cent., obtained by Eulenberg and Schwalbe, of Berlin, is the only one superior to that obtained last year at the Toronto Isolation Hospital. The percentage of mortality at the Toronto Isolation Hospital for a term of years, 1891–94, namely, 18.52 per cent., is, however, higher than the total mortality quoted above, 16.1, and it seems reasonable to think that if antitoxin could have been used, under suitable conditions, at the Toronto Isolation Hospital during the four years referred to, a more favorable showing would have

been obtained. We understand, however, that one of the most important conditions has rarely been obtained. Cases are not sent to the Isolation Hospital at the first onset of the disease. Often they arrive during the second week, when the patient is poisoned not only by the Klebs-Loeffler bacillus and its membrane toxius, but also by the toxins of the tissues of the body. Now, antitoxin is an antidote to the former, but can have but little influence over the latter.

Recognizing these facts, it would seem that a duty devolves on the private practitioner as well as the medical attendant of the city Isolation Hospital. A physician called to see a suspicious case of tonsillitis, in the first stage, should, after isolation, promptly apply a swab to the patient's throat, and send the swab to the bacteriologist for diagnosis. If his examination confirms the practitioner's suspicion the case should be reported, antitoxin used, and the bacterial fire extinguished as soon as possible. Should the parents object to antitoxin, they take the responsibility of the case from the practitioner's shoulders, and he can then confine himself to treating the symptoms.

If a case, when in the first stage, is removed to the Isolation Hospital, the same method of treatment should be followed. If the patient is not sent to the hospital until grave symptoms have developed, such as laryngitis, stupor, or serious exhaustion with threatened sudden death, it would be unreasonable to expect a miracle to result and that the deeply-poisoned body of the patient can be restored to health by antitoxin.

To use antitoxin as a last resource, or when there is small hope of cure, is really to invite defeat. Should a catastrophe occur, some may ascribe it to antitoxin, instead of a much more probable cause, the presence of tissue toxins in large quantities, which undermine the vital organs, producing serious exhaustion and sudden death.

J. J. C.

### BLEEDING—TRANSFUSION.

One notices, here and there, in current medical literature, a tendency to return to the old doctrines in medicine, which prevailed half a century ago, when every doctor carried a lancet and was nothing loath to use it The apostles of the new movement, however, are willing to give as well as take, only instead of returning blood for blood, they remove from seven to fourtern ounces of

blood and then inject into the veins or subcutaneous tissues an equal quantity of a physiological (75%) solution of common salt.

This treatment is recommended in uramic convulsions, pneumonia and Asiatic cholera; it might also be tried in cases of blood poisoning arising from the inhalation of illuminating gas.

The theory underlying this treatment is, that a bleeding of from ten to fourteen ounces removes a certain amount of whatever poison may be present in the patient's blood. That a virulent poison is present in the blood of a patient attacked with cholera, has been demonstrated by biological experiments performed on animals. The same observation holds true in pneumonia and uraemia.

Admitting that it is quite correct to remove a poison from the blood, is it wise to remove all the utilizable material contained in the blood, which is taken away at a time when the patient requires all his strength to fight against the disease?

Dr. Bosc, of Montpellier, considers this a mere sophism, and quotes the experience of Annesley and other English surgeons in India to show that, in treating cholera, bleeding, instead of causing syncope, improved the pulse and removed the feeling of weakness and stifling. He quotes an observation of a case, in which the pulse oscillated between 120 and 130 before bleeding, was irregular and intermittent, but fell to 110, 100, and finally 96, becoming also quite regular and free from intermission. The breathing also became more easy and regular.

He also contends that in grave infectious diseases, such as cholera and enteric fever, there is an intense poisoning of the blood, which, in its turn, produces a great dilatation of the capillaries, especially those of the intestines, followed by ecchymoses, hæmorrhages and ulcerations; a fall in blood pressure; a direct degenerative action in the parenchymas, which are indispensable to the regulation of the organic functions, viz., the liver and the kidneys, while at the same time a blow is struck at the activity of the blood-forming and nutritive organs, such as the lymphoid tissues in general. The immediate effects of bleeding are to diminish the quantity of poison in circulation, and consequently, the general symptoms of poisoning, capillary leakage, weakness of the pulse and difficulty of breathing. Dr. Bosc contends that these results are regularly obtained after a free bleeding in attacks of uræmia, eclampsia, some forms of typhoid fever, and certain forms of blood poisoning, no matter what the general condition of the patient may be.

Does bleeding injure phagocytosis? Dr. Bosc.says that, on the contrary, instead of diminishing the leucocytes, bleeding produces a real hyperleucocytosis. The next day after a bleeding, the white blood cells are doubled or tripled in number.

In Dr. Bose's opinion, the use of a saline injection after bleeding removes all objections to the operation. The salt water dilutes the poison which remains in the blood, strengthens the red blood cells, fixes their hamoglobin, diminishes the globulocide power of the blood serum, and besides exerts a very intense action on the blood-forming organs and nutrition in general. It also raises blood pressure, stimulates diuresis, and may produce a real immunity against coli-bacillar infection.

Dr. Bosc concludes that the fears of diminishing vital reaction by bleeding are groundless, for the consecutive saline injection produces powerful organic reactions, which he considers critical and salutary. These are chill, profuse perspiration, hyperpyrexia, diuresis and modifications of the respiration and circulation, which are always the same, no matter what the disease may be, and are intrinsically valuable as vital phenomena, constituting a process of defence against disease.

It may be well to mention also that the subcutaneous injection of a saline solution is as useful as an intravenous one, has the same effects, and is certainly less risky and less difficult of execution.

J. J. C.

### ASSOCIATIONS TO DRIVE DOCTORS OUT OF EXISTENCE.

THE following editorial appeared recently in the Alkaloidal Clinic, and which we consider well worthy of reprint. It shows the adverse conditions under which decent members of the profession have to attempt to exist in Chicago:

I am told that in Chicago there has been formed a company that guarantees to subscribers medical treatment in a hospital, free drugs, etc., on payment of a certain sum monthly. This is not a club, but a commercial company, that assumes all the risks and pockets the profits. The company comes out boldly and advertises for customers as openly as any quack in the advertising business. Among other things it offers a "sure cure" for hernia. No pretense at charity is made, no restriction to the poor appears in the advertisements. A millionaire can enter his name and obtain his medical advice, including hospital service, for the sum of \$6 a year.

What the effect of such a movement will be upon the medical profession is not difficult to foresee. What with the hospital, the dispensary, the specialist, the practising druggist and the advertiser who persistently thrusts his wares into the patient's hands, the doctor is pretty well surrounded, his business reduced to a minimum, his emoluments shorn and clipped until we are compelled to ask, "How under the shining sun does he make his living?"

The answer is unfortunately an easy one: He don't make it. Aided by outside resources, by farm or interest in mercantile operations, or by other non-professional sources of income, he manages to exist; but many thousands of doctors do not realize from their practice enough to support themselves and their families.

There is just one vantage ground remaining, and that is the confidence which our patients have in us personally. So long as such schemes are presented simply in their commercial aspect by men who, as physicians, are nobodies, the good sense of the patient will prevent his entrusting his health to such hands, in preference to the doctor in whose good faith, honor and skill he has confidence. But when the day shall come in which physicians of note lend their names to such an enterprise, it will be the most disastrous blow as yet struck at the medical profession. If for fifty cents a month a patient can secure the services of men who have an accepted rank and standing among the leaders of medicine and the endorsement of men high in the profession, what chance has the unfortunate family doctor?

Men forget how much of their success they owe to the profession. The heritage from centuries of workers, who have each helped to come at the truths of our science and given the results of their labors to us freely, constitutes a trust fund which we, the present possessors, are in honor bound to transmit to our successors. We are custodians, not owners.

Our surgeons and other specialists owe much of their skill and their income to the family practitioners, who send their patients to them. It would be base ingratitude for such men to stab their benefactors, by endorsing any such scheme to deprive them of their livelihood. Let the first prominent man who lends his name to any such enterprise be made to feel that the amount he realizes from it is the price paid him for his place in the estimation of the medical profession, and that he cannot have cake and penny both. I doubt if there are many men of real worth who would care to defy the united voice of the profession in such a matter.

### "ANÆSTHETIC REQUIREMENTS."

AT page 154 we reproduce a printed form, recently introduced by Dr. O'Reilly, the Medical Superintendent of Toronto General Hospital. It is intended for the use of the Hospital physicians; but if referred to by a practitioner when about to give an anæsthetic, would serve a useful purpose, by reminding him of the instruments, restoratives and miscellaneous requirements which he should have at his command.

The form, to be filled in before the administration of an anæsthetic, shows that an enquiry is made into the habits of the patient with respect to alcohol, opium, cocaine and other drugs, and also certain diseases, such as epilepsy, apoplexy and Bright's disease.

A report is also made of the patient's condition, the pulse before, during and after the administration of the anæsthetic, the state of the circulation, the heart, the lungs and the nervous system. A urinary analysis is also called for.

A record is kept of the time when the anæsthetic was commenced and when it was discontinued, the kind of anæsthetic used and its amount, the state of the stomach during the operation and the time when consciousness returned. The form is then dated, and signed by the administrator.

As the forms which have been filled up will be preserved and registered at the Hospital, they will prove useful to future medical writers who may wish to study the merits and demerits of a particular anæsthetic with the varying habits and previous diseases of patients who have been subjected to its influence.

From the standpoint of method and improved accuracy of observation, much may be said in its favor. A private practitioner, for many obvious reasons, would do well to keep such a record of each case in which he has administered an anæsthetic.

J. J. C.

THE Seventeenth Annual Meeting of the Ontario Medical Association will le held in the building of the College of Physicians and Surgeons, Toronto, on the 2nd and 3rd of June. Already a large number of papers have been promised, and the meeting promises to be one of the most interesting held for years back.

## Index Medicus.

### LAST MONTH'S LEADING ARTICLES.

The name of the journal in which the article appears is indicated by a number in parentheses, and will be found in the "Key" on page 181.

Aconite and Aconitine, The Therapeutical Uses of. W. Murrell, M.D. (38) Antitoxin the Latest. J. D. Peabody,

M.D. (38) A Rare Occurrence. L. V. Lee, M.D.

Anæsthetics, Practical Administration of. H. T. Hotchkiss, M.D. (30)

Ataxia, Friedrich's Two Cases of. J. F. Stephenson, M.D. (22)
Anchylostomum Duodenale, with Report of Cases. F. G. Mohlan, M.D. (22)
Asthenopia, The Rational Treatment of.
W. Rider, M.D. (22)
A Faw Valuable Divertice. I. Adalahum

A Few Valuable Diuretics. J. Adolphus,

M.D. (15) Albuminuria in Pregnancy. T. C. Allbut,

M.D. (2)

An Unusual Manifestation of Acute Rheumatism. E. Beach, M.D. (21) Aortic Aneurism, The Signs and Symp-toms of. F. A. Packard, M.D. (14)

Advances in the Treatment of Chronic Cardiac Disease. B. Robinson, M.D.

A Portable Vacuum Chamber for House Disinfection by Formaldehyde. Johnston, M.D. (3)

Agraphia, and a Special Graphic Centre. W. Elder, M.D. (7)

Antiseptic Dressing of the Genital Tract after Operative Delivery. E. P. Davis, A.M., M.D. (24) Actinomycosis Treated by Iodide of Po-

tassium. B. M. Smith, M.B. (2)
Abdominal Contusion, with Visceral
Lesions. D. T. Gilliam, M.D. (39)

Aseptic Surgery in the Country. L. C. Bickford, M.D. (21)

Bandages. A. D. Cloyd, M.D. (38) Bubo Plague, Serum Therapy. A. Yer-sin, M.D. Translater, D. N. Kinsman, M.D. (39)

Bovine Tuberculosis in its Relation to the Human Family. G. H. Bailey, D.V.S. (8) Bacterial Demonstrations of Diphtheria.

W. R. Stokes, M.D. (5)

Bubonic Fever. M.D. (5)

Bacteriological Examination of Water. W. R. Stokes, M.D. (5)

Clinical Researches. M. E. Charteur, M.D. (38)

Consumption, Contagiousness of. Watson, M.D. (38)

Croup, Membranous. M.D. (38) A. D. Cloyd.

Colono-Enteric Irrigation in the Treatment of Intestinal Obstruction. E. Pynchon, M.D. (18)

Clinical Lecture on Obstetrics and Gynæ-

cology. Denslow Lewis, M.D. (40)
Cardisc Dilatation Secondary to Chronic
Nephritis. J. M. Patton, M.D. (40)
Congenital Absence of Uterus and
Vagina. W. L. Burrage, M.D. (27)
Chloroform Poisoning. J. W. Guest,

M.D. (41) Concussion of the Spinal Cord. D. F.

Willard, M.D.; Railway Spine. W. G. Spiller, M.D. (3)
Colorless Alcoholic Potash. D. L. Daroll, jr. (32)

Cæsarean Section in a Cottage, A Successful Case of. S. A. Bouton, M.D.

Chemical Behavior of Eosin and Gentian Violet towards Normal and Diabetic Urines. L. Bremer, M.D. (3)

Clinical Observations on Renal Calculus.
J. Duncan, F.R.C.S. (7)
Chylous Ascites. A. M. Stalker, M.D.

(7)

Case of Cerebral Diplegia with Idiocy.

J. A. Abt, M.D. (6) Camphoric Acid, The Value of, in the Treatment of Night Sweats. H. A. Hare, M.D. (24)

Conditions Which May Simulate Organic Obstruction of the Large Intestine. T. H. Manley, M.D. (1)

Catarrhal Affections and their Treatment. H. P. Stelbbings, M.D. (34) Chronic Interstitial Nephritis in Childhood. L. G. Guthrie, M.D. (2)

Dysmenorrhœs. T. O. Redden, M. D. (38) Diphtheria. C. A. Strasbury, M.D. (38) Diphtheria. W. Thompson, M.D. (38)

Dysmenorrhæa. W. Discussion on. Gardner, M.D. (11)

Dysmenorrhoza, Discussion on.

Lockhart, M.B. (11) Dermatology, Treatment of Warty Growths. G. A. Pudor, M.D. (8) Do We Know Ourselves? E. W. Watson, M.D. (21)
Diastase in Therapeutics. C. C. Fite,

M.D. (4) Does Exercise for Girls Pay! I. M.

Poch. (42) Disordered Digestion. L. J. Frink, M.D. (21)

M.D. (21)
Diphtheria, Clinical and Bacteriological
Diagnosis of. W. H. Welch, M.D. (5)
Diphtheria and its Antitoxin. J. A.
Johns, M.D. (43)
Deux Cas, de Blepharospasme Tonique
Bilateral Douloureux d'Origine Hyster-

ique, Gueris par la Suggestion Hypno-tique. M. De Bourgon. (44)
Disarticulation and Excision of the Lower Jaw Entirely from Within the Mouth, without a Scar. W. J. Wyeth, M.D. (1)
Diphtheria and its Treatment. J. M.

Bertolet, M.D. (14)

Diastase in Therapeutics. C. C. Fite, M.D. (34)

Erysipelas in the Negro. G. W. White,

M.D. (38) Effect of Anæsthesia upon Temperature and Blood Pressure. D. F. Allen. M.D. (27)

Examination of the Eyes of Schoolchildren as a Hygienic Measure. J. S. Barnes, M.D. (31) Enlarged Prostate Removed by Supra-

public Prostatectomy. J. T. I. Halliday, M.D., C.M. (11)

Electrical Psychology. J. H. Mitchell, M. D.\_(15)

Early Intubation. The Value of, in Pseudo-Membranous Croup. Wolfe, M.D. (39)

Encephalocele and Peculiar Brain Action. A. P. Brown, M.D. (3)

Eye-ball, Remarks on a New Method of Treating Certain Deviations of. C. B. Taylor, F.R.C.S.E. (37)
Ectopic Gestation, When to Operate;

Points in Technique. J. C. Stinson. M.D. (24)

Epilepsy. F. C. Hoyt, M.D. (4)

Functional Castric Diseases, their Diagnosis and Treatment. A. L. Benedict, A.M., M.D. (14)

Formaldene Gelatine in Bone-Grafting. H. C. Howard, M.D. (45)

Further Experiments in Search of the Germ of Seborrhoic Eczema. W. H. Merrill, M.D. (3)

Formaldehyde. O. Hasencamp, M.D. (39) Ferratin, A Clinical Report on. H. D. Peterson. (36)

Fugitive (Edema; or, Urticaria Gigans. T. Robinson, M.D. (37)

Funeral Regulations for Rural Districts. J. R. Huntt, M.D. (5)

W. H. Hudson, Gunshot Wounds. M.D. (4)
Gunshot Wound of the Chest; Report and Recovery, S. Kennedy, M.D. (13)
Grippe. J. S. Wimberly, M.D. (33)
Gunshot Wound of the Liver, W. J.

Mayo, M.D. (3)

Hip-joint Disease, The Symptoms of. W. R. Townsend, M.D. (38) Household Sanitation. W. E. Anthony,

M.D. (18) Hygiene of Pulmonary Tuberculosis. S. S. Hall, M.D. (46)

How Shall We Secure the Best Results in Traumatic Surgery ? H. Jenkins, M.D. (9)

Hernia of the Bladder, with Table of Cases. C. S. Gibson, M.D. (1) Hysteria. J. M. Blackford, M.D. (39)

Hypodermatic Medication. A. L. Benedict, M.D. (41)

Hygiene of Puberty in the Female. A. Brothers, M.D. (41)
Hygiene of Public Conveyances. F.J. Pritchard, M.D. (21)

Improved Technique of Vaginal Ligation of the Uterine Arteries for Uterine Fibromata. A. H. Coelet, M.D. (1) Intestinal Anastomosis by the Murphy

Button. J. H. Dun, M.D. (13) Injuries of Blood Vessels. F. R. Gar-

lock, M.D. (9)
Influences of Climatic Conditions on Functions of Skin. I. M. Cline, A.M., M.D. (21)

Intravenous Injection of Salt Solution after Laparotomy in a Case of Ruptured Tubal Gestation. A. H. N. Lewers, M.D. (2)

Indications for the Use of the Double Current Rectal Irrigator, Position, etc.

R. C. Kemp, M.D. (3)
Intestines, Modern Treatment of the Diseases of. F. B. Turck, M.D. (3)

Intussusception, Two Cases, a Plea for Easy Operation. H. Meek, M.D. (1) Ingrowing and Ingrown Toe-Nails, The Treatment of. J. L. Andrews, M.D. (3)

Keloid, The Treatment of with Thio-ainamine. R. C. Newton, M.D. (3)

Lingual Tonsil, A Study of. Somers, M.D. (20)

Laryngectomy for Laryngeal Carcinoma, with report of a case of complete extirpation of the larynx. A. E. Halstead, M.D. (17)

Laryngeal Tuberculosis. J. H. Coulter, M.D. (36)

Leukoplakia, Preliminary Note on the Treatment of. N. H. Pierce, M. D. (36) Les Eczemas Seborrheiques ou les Seborrheites. L. Brocq, M.D. (47)

Local Action of Tetanus Toxin, Note on.

R. L. Pitfield, M.D. (24)

Malaria, Quinine in. W. T. Strother, M.D. (38)

Medical Legislation, The Curse of; Its Doom Predicted in the Near Future. T. T. Davis, M.D. (15)

Medical Diagnosis Based on Eye Symp-

toms. H. Gradle, M.D. (17)
Medical Inspection of Schools for the
Prevention of Diphtheria. D. Ames, A.B., M.D. (5)

Mortality from Puerperal Fever in England and Wales. C. J. Cullingworth, L.R.C.P. (37)

Morphine Addiction and Its Woes. C. E. Patterson, M.D. (33)

Myxœdeme Infantile, Traitement par l' Ingestion de Glande Thyroide du Mouton. M. Bournerville, (4)

Missouri Pacific Railway Hospital at St. Louis. F. S. C. (9) Myxædema. G. W. McGregor, M.D. (21)

Nuclein in Pulmonary Tuberculosis. J. Pendell, M.D. (45)

Necrosis of the Temporal Bone, and Its Treatment by Mastoidectomy. K. K.

Wheelock, M.D. (13)
Nerve Suturing and Nerve Implantation.
G. C. Huber, M.D. (13)
Nasal Reflex, Some Amusing Instances

of. A. G. Hobbs, M.D. (20)

Opium Addiction; Is It a Disease?
Wm. Huntley, M.A., M.D. (49) On So-Called Idiopathic Dilatation of the Large Intestine. C. F. Martin, B.A., M.D. (11)

On the Difference Between Serum and Blood Solutions, etc. W. Johnston, M.D.; D. D. MacTaggart, M.D. (11) Old Truths Vindicated; Animal Mag-

netism Od, and Hertzian Long Waves. Leon L. (46)

Otology, Diseases of the Auditory Canal. P. E. Howes, M.D. (15)

Esophagotomy, A Successful Case of External, for Tooth Plate Twenty-two Months Impacted in the Esophagus. W. T. Bull, M.D.; J. B. Walker, M.D. (1)

Otitis Media Serosa, or Sero-Mucous Catarrh. S. C. Ayres, M.D. (20).

On the Replacement of a Depressed Fracture of the Malar Bone. Weir, M.D. (1)

Ocular Conditions in the Relation to Constitutional States. Gertrude Walker, M.D. (14)

Operative Surgery at the City Hospital; Study of Wound Infection. P. H.

Hiss, M.D. (1) Ovarian and Uterine Neoplasms, History and Treatment of. A. G. Dale, M.S., M.D. (24)

Occupation Neurosis, An Uncommon Case of. J. W. McConnell, M.D. (12) Operation for Excision of the Knee. C. B. Lockwood, F.R.C.S. (2)

Progressive Muscular Atrophy in the Young. W. S. Stowell, M.D. (3) Physiological Points in Therapeutics. J. Adolphus, M.D. (38) Pneumonia. Wm. Thompson, M.D. (38)

Pneumonia, Wm. Thompson, M.D. (38) Pneumonia, Treatment of. S. H. Britton, M.D. (38)

Preumonia. J. M. McClanahan, M.D.

Progress of the Hesling Art. H. L. Bartlett, M.D. (30)

Physicians, Proposed Hospital Affected with Tuberculosis. Gibier, M.D. (18)

Plague, The; Its Germ and Transmission E. F. Willoughby, M.D.; A. H. Doty, M.D.; W. Wyman, M.D. (27) Posture in the Diagnosis of Disease. illustrations. R. H. Sayre. M.D. (31) Primary Carcinoma of the Gall-Bladder.

G. Fulterer, M.D. (17 Personal and Domestic Prophylaxis. J.

D. Blake, M.D. (5) Public Health, Legal Medicine, Medical and Vital Statistics. F. W. Searle, M.D.; E. L. Dyer, M.D. (8)

Principles that Govern Exercise. A. J. Sandorson, M.D. (42)

Prolapsus Uteri, A Consideration of; Its Radical Treatment in Aged

Women. A. F. Currier, M.D. (13) Pneumonia. F. J. Bowen, M.D. (21) "Parasites" in Cancer. H. J. Stiles,

M.D. (7)
Puerperal Eclampsia, Its Etymology
and Treatment. W. W. Potter,
M.D. (50)

Pathology of the Lymphadenoid Struc-tures. W. G. Spencer, F.R.C.S. (37) Pathology and Surgery of Intussuscep-tion. D. A. Power, F.R.C.S. (37).

Porro's Operation, A Successful Case of. Dr. Keeling. (37)

Perichandritis of the Nose. G. Kicer. (20) Prophylaxis in Tuberculosis. Davis, jun., M.D. (36)

Relaxation. L. J. Newcomb, M.D. (43)

Recent Advances in Obstetrics; The Walcher Posture in Labor. Comstock, M.D. (38)

Retro-Deviations of the Uterus. Frank, M.D. (46)

Regeneration of Bone from Periosteum. H. F. Thompson, M.D. (17) Remarks on the Technique of Analysis

of Small Quantities of Urine as Obtained by the Ureter Catheter. F. E. Sondern, M.D. (3)

Results of a Bacteriologic Investigation of the Nasal Mucus in One Hundred Cases of Chronic Nasal Discharge : Reference to the presence of the Klebs-Loeffler bacillus. E. L. Vansant, M.D. (12)

Renal Tuberculosis. F. T. Brown, M.D.

Successful Skin Grafting on an Exposed Pleura Costalis. J. M. Duncan, M.D. (38)

Surgery of the War, 1861 to 1865. J.

G. Thompson, M.D. (22) Skiagraphy, The Present and Future of.

O. L. Schmidt, M.D. (17)
"Schott Method" of Gymnastics in the

Treatment of Chronic Disease of the Heart. S. Solis-Cohen, M.D.; C. M.

West, M.D. (12) Surgical and Medical Uses of the Peritoneum. B. Robinson, B.S., M.D. (45) Sun Stroke, A Report on Case of, During Summer of 1396. N. R. Norton,

M.D. (3) Should Physicians be Paid for Returns

of Births, Deaths and Diseases? G. H. Rohé, M.D. (5) Some Practical Thoughts on the Development of the Human Race and Obstetric Nursing. R. R. Kime.

Some Interesting Cases of Skin and Venereal Disease. B. Wolff, M.D. (4) Small-Pox Statistics. S. Cougland.

M.D. (2) Syrups for Soda Fountain. W. K. Webber. (32)

Sketches by Dan, Van, Den. (32) Some Irregular Medical Practices.

C. Mapes. (21) Serum Test, The Application of, to the Differential Diagnosis of Typhoid and Malta Fever, etc. A. E. Wright, M.D. (2)

Suggestions for the Symptomatic Treatment of Skin Diseases. C. W. Cutler. M.D. (3)

Study of Cough Due to Irritation in the Upper Air Passages. C. N. Cox, M. D. (20)

Sarcoma of the Breast. P. Findlay, M.D. (36)

Symptoms, a Study. S. Close, M.D. (51)

Simulated Amblyopia; Malingering Blindness. W. L. Bullard, M.D. (33) Scientific Psychology E. B. Titchener,

M.D. (1

Syphilis, Ocular Manifestations of. H. Wheelock, M.D. (39)

Subcutaneous Injection of Salt Solution. G. S. Brown, M.D. (3)

Some Fallacies in Regard to the Singing Voice Exposed. F. S. Muckey, M.D.

Synthetic Metabolism in the Healing of Granulating Wounds. W. B. Outten. M.D. (9)

Senility, Senile I Hill, M.D. (21) Senile Dementia, etc. G. H.

The Abdominal Brain and Automatic Visceral Ganglia, Physiologia and Anatomic Considerations. B. Pobinson. M.D. (38)

The Quick and the Dead. J. D. Todee, M.D. (38)

The Therapeutic Action of Orphol Beta Naphthol-Bismuth. G. Oliner, M.D. (18)

Typhoid Fever, Experiences in the Anti-septic Treatment of, C. H. Rich-mond, M.D. (22)

Typhoid Fever, The Serum Test for the Diagnosis of. H. M. Briggs, M.D.; W. H. Park, M.D. (27)

Transposition of the Heart and Liver.

T. E. Walton, M.D. (31)
Tatoing in a Child, A Case of Accidental. G. Bieser, M.D. (31)
Tuberculosis and Cardiac Alcoholism.

A. E. Tussey, M.D. (49)
Tic Convulsif," A Peculiar Form of
Family. F. G. Finley, M.D. (11)

The Treatment of Rheumatic Affections by the Tallerman Sheffield Air Apparatus. J. Stewart, M.D.; W.J.

Reilly, M.D. (11)
The Cause and Treatment of the So-Called Sexual Neuroses of the Male.

B. G. Carleton, M.D. (46) The Essentials of Modern Materia Medica

and Eclectic Therapeutics. (15)
The Semi-Centennial of the New York

Academy of Medicine. Oration de-livered by A. Jacobi, M.D. (1)

The Dispensaries of New York City, their Use and Abuse. W. B. Bronner, A.M., M.D. (1)

Traumatic Perforation of the Membrana Tympani. L. S. Somers, M.D. (12) Two Cases of Mammoth Sarcoma.

R. Axtell, M.D. (3)
The Treatment of Diphtheria.
Stair, M.D. (3)

Typhoid Fever, Pathology and Bacteriology of. T. E. Livingood, M.D. (5)
Transfusion, A Simple Method of. H. P. Cooper, M.D. (4)

The Ethical Relations of the Railway Surgeon. H. B. Hemenway, M.D. (9) The Development of the Child as Modified by the Condition of his Eyes. F. Southard, M.D. (26) The Hospital, the Doctor, and the Conmunity. E. Jackson, M.D. (14) The Technique of Blood Study, Experiments in the Physiological Chemistry of Leucocytes; Study in Cell Tissues, their Significance in Tuberculosis. A. M. Holmes, A.M., M.D. (1) Traumatic Intrathoracic Rupture of the Frachea without Fracture of the Chest Wall. C. A. Lane, 31.D. (2) Typhoid Fever, Outbreak of Traced to Specific Pollution of a Water Supply. J. C. Thresh, M.D. (2) Typhoid Fever, The Treatment of. G. C. VanWart, M.D. (28) Twin Pregnancies, Management of Labor. in. Prof. Stephenson. (7) Trained Nurse, The Relations of the.
J. Bell, M.D. (7) Trade-like Movements in Head Injuries. A. Miles, M.D. (7) The Range of Medical Gymnastics. F. Somerville, M.D. (7) Turbinotomy and the Spekeshave. F. C. Ewing, M.D. (20) Tuberculosis, Methods of Diagnosis in. W. A. Evans, M.D. (36)
Tuberculosis in the Lower Animals. W. G. Houck, M.D. (36) Typhoid Fever, Remarks on. E. Lee,

The Technique of Prof. Keen's Surgical Clinic in the Jefferson Medical College Hospital. T. L. Rhoads, M.D. (24) The Newspaper, the Profession, and the Quacks. S. S. Towler, M. D. (14)
The New Artillery and the Change of Management Introduced by it inte War Surgery. E. Andrews, M.A., LL.D. (34)

Uterine Displacements, Some Clinical Observations on. O. B. Will, M.D. (40)Uncommon Affections of the Eyelids. J. H. Egbert, A.M., M.D. (12) Unuas' Dressing. C. E. Zúe, M.D. (12)

Vertebra, Fracture and Dislocation of the Third Lumber. J. W. Chisholm. M.D. (38) Varicose Ulcers. J. J. Smith, M.D. (38) Vital Statistics. C. L. Mattfeldt, M.D. Virtual or Relative Mitral Stenosis. H. D. Rolleston, M.D. (2) Vaccination in the Light of the Royal British Commission. R. R. Leverson, M.D. (51)

Warts, Retained Placenta. C. A. Hillweg, M.D. (38) Water, Chemical Examination of Drinking. W. Ph.D. (5) W. B. D. Penniman, A.M.,

Xeroform (Tribromphenol Bismuth) in Minor Surgery. T. Beyer, M.D. (41)

W. A. Y.

### KEY TO MEDICAL PUBLICATIONS.

M.D. (33)

The Specialist and the General Practitioner. J. E. Sawyer, M.D. (33)

1. Medical Record, N.Y.
2. The Lancet, London, Eng.
3. New York Medical Journal.
4. Atlanta Medical and Surgical Journal.
5. Maryland Medical Journal.
6. Medical Summary, Philadelphia.
7. Scottish Medical and Surgical Journal, Edin.
8. Journal of Medicine and Science, Portl., Me.
9. The Railway Surgeon, Chicago.
10. Archives of Pedicatrics, N.Y.
11. Montreal Medical Journal.
12. Philadelphia Polyolinic.
13. International Journal of Surgery, N.Y.
14. Medical and Surgical Reporter, Philadelphia.
15. American Medical Journal, St. Louis, Mo.
16. Medical Bulletin, Philadelphia.
17. Medical Bulletin, Philadelphia.
17. Medicine, Detroit.
18. New England Medical Monthly, Danbury,

18. New England Medical Monthly, Danbury,

19. Canadian Medical Review, Toronto.
20. The Laryngoscope, St. Louis.
21. The Medical Age, Detroit.
22. Buffalo Medical Journal.

29. Cleveland Medical Journal. 24. The Therapeutic Gazette, Detroit. 25. Langsdale's Lancet, Kansas City. 3 28. Pacific Medical Journal, San Francisco, Cal.

27. American Journal of Medical Science, Phila.
28. The Maritime Medical News, Halifax.
29. The State Hospitals' Bulletin, Utica, N.Y.
30. Brooklyn Medical Journal, N.Y.
31. Pediatrics, N.Y.
32. Bulletin of Pharmacy, Detroit.
33. Magazine of Medicine, Atlanta, Ga.
34. North American Practitioner, Chicago.
35. St. Louis Medical and Surgical Journal.
36. Chicago Medical Recorder.
37. Medical Press and Circular, London, Eng.
38. Medical Brief, St. Louis.
39. Columbus Medical Journal, Columbus, O.
40. Chicago Clinical Reviev, Chicago.
41. The American Therapis', New York.
42. The Paoific Health Journal, Oakland, Cal.
43. The Diabetic and Hygienic Gazette, N.Y.
44. La France Medicale, Paris.
45. Medical Standard, Chicago.
46. The Medical Times, New York.
47. La Presse Medicale, Paris.
48. Le Progres Medical, Paris.
49. Quarterly Journal of Inebriety, Hartford, Courterly

49. Quarterly Journal of Inebriety, Hartford, Conn.

50. American Journal of Surgery and Gynæcology, St. Louis 51. The Homosopathic Physician, Philadelphia,

# The Physician's Library.

An Account of the Life and Works of Dr. Robert Watt, author of "The Bibliotheca Britannica," By James Finlayson, M.D., Physician to the Glasgow Western Infirmary and the Royal Hospital for Sick Children; Hon. Librarian to the Faculty of Physicians and Surgeons, Glasgow, etc. With a portrait. London: Smith, Elder & Co., 15 Waterloo Place. 1897.

In speaking of Watts' "Bibliotheca Britannica," very few know that the author was a physician. This volume gives an interesting account of Dr. Watts' life and work in small readable space, and the publishers will doubtless find a considerable sale for it amongst mer bers of the profession.

The Medical Annual and Practitioners' Index, a work of reference for medical practitioners. Forty contributors from some of the best known medical men in England. Fifteenth year. Bristol: John Wright & Co.; London: Simpkin, Marshall, Hamilton, Kent & Co., Ltd.; New York: E. B. Treat; Toronto: J. A. Carveth & Co. 1897.

During the past year, a vast amount of work has been done in threshing out the details of practical treatment both medical and surgical, and the contributors to "The Medical Annual" of 1897, the publication of which is always looked forward to with pleasure, have again furnished us with a volume of steadily increasing size, as well as interest. A doctor's desk is not complete without this vade-mecum.

The Diseases of Infancy and Childhood. By L. EMMETT HOLT, A.M., M.D., Professor of Diseases of Children in the New York Polyclinic; Attending Physician to the Babies' Hospital, and to the Nursery and Child's Hospital, New York; Consulting Physician to the New York Infant Asylum, and to the Hospital for Ruptured and Crippled. Illustrated with nineteen full-page colored photogravure plates, and one hundred and eighty-five cuts inserted with the text. Sold only by subscription. Prices: \$7.00, cloth; \$8.00, sheep; \$8.50, half morocco. D. Appleton and Company, Publishers, 72 Fifth Avenue, New York. Geo. N. Morang, Manager for Canada, 63 Yonge Street, Toronto, and 185 St. James Street, Montreal.

There have been published in past years a large number of works upon the subject known as "Diseases of Children," but the fault to be found with the majority has been that they have dealt too much with children's diseases, and not laid sufficient strength upon'diseases peculiar to earlier life. In this work on the subject, the author has paid particular attention to this point, and has very happily named his book, "Diseases of Infancy and Childhood." Dr. Holt has avoided entering into a discussion of many questions belonging to general medicine, and which are taken up in works on that subject. What will make this book most acceptable is the fact that it is original, and represents the author's actual hospital experience. The chapters which command especial attention are: (1) The Care and Diseases of the Newly Born Child; (2) Nutrition, its Derangements and Diseases; (3) The Acute Diseases of the Lungs and Intestinal Tract; (4) The Specific Infectious Diseases. One of the most interesting discussions in the entire work is that on Diphtheria, which is up to

date in every respect, and especially so on treatment. The points in Chapter III., in Section 2, are most valuable, giving the details as to infant feeding. The work has 204 illustrations, nineteen being full-page plates. What we most like in the book is the fact that the subject of treatment is considered almost wholly from the standpoint of the practising physician. The book as a whole is eminently practical, and we consider that every physician, whether he makes a specialty of the department of pediatrics or not, should be in possession of it.

# Obituary.

### DR. LYNCH.

It is with regret we chronicle the sudden death of a young and promising physician of Lindsay, Dr. William Valentine Lynch. He was stricken with apoplexy on February 25th, and died in about six hours. Dr. Lynch was born at Belleville, Ont., in 1853, and showed at an early age an aptitude for, and love of, the study which characterized his whole life. His classical studies were made in St. Michael's College, Toronto, where at the close of a successful course he won the gold medal for general proficiency in literature and science. Mr. Lynch at this time of his career seemed unsettled as to his future, and proceeded to Quebec to prosecute the study of French, and decide what line of life he should follow. At the close of the year he determined to study medicine, and returned to Ontario to teach, preparatory to carrying out his intention. He entered Trinity College Medical School, where he graduated in 1885. After practising at Lindsay for a time, he settled in New York State for a couple of years, but returned to Lindsay, where he remained until prematurely cut off by death. In 1889 he married Miss Agnes McGuirk, of Barrie, who with one son, a child of three years, survives him. During his brief career Dr. Lynch had won the esteem of all classes. A member of the Lindsay Board of Health and of the High School Board, and President of the Library Board, he proved himself a man of influence and public spirit. A speaker of force and refinement, there was every promise of higher honors being open to him. His literary taste, which he continued to cultivate, found expression in his writings-upon one of which he was engaged at the time of his death, the history of the Catholic Church in Victoria County. Lindsay loses in Dr. Lynch a man of sterling character and intellectual talent, and the medical profession mourns the untimely death of an enthusiastic student and successful practitioner.

# Personals, Etc.

DR. AND MRS. DOOLITTLE sailed last month for England. They intend residing in Kenilworth.

WE regret to announce the death, on March 11th, of Dr. W. W. Bremner at Pasadena, Cal. The doctor practised orthopedic surgery for a year or two on Bloor Street East in this city.

DR. FRANK P. Cowan leaves Toronto very soon to take a position as Surgeon to one of the Beaver Line steamers, sailing between Halifax and Montreal. We wish the doctor bon voyage.

Mr. W. A. Sherwood, of this city, has painted a portrait of Dr. J. A. Sangster, Port Perry. It is one of a series of our prominent educationists he is doing to hang on the walls of the Normal School.

Dr. R. M. STEPHEN, who graduated from Toronto University in 1877, and who has been in practice in Manitoulin Island for fifteen years, died very suddenly at Manitowaning of hæmorrhage of the lungs on March 9th.

Dr. J. W. ROSEBRUGH, one of Hamilton's best known and most highly respected physicians, and brother to Dr. Rosebrugh of this city, died on March 25th of influenza. The doctor was sixty-nine years of age, and leaves a widow and two children.

THE many friends of Dr. R. R. Bucke, Medical Superintendent of the Asylum for the Insane at London, Ont., will be interested to know that he has been elected President of the Psychological Branch of the British Medical Association which meets at Montreal, August 31st to September 2nd.

Mr. S. T. Church, who for some years now has been giving special instruction in the "treatment of stammering" in Toronto, leaves Canada this month for London, England. There are very few physicians in this country who have not heard of Mr. Church's work in this distressing malady, and of the almost phenomenal success he has met with in what seemed at first to be incurable cases. Mr. Church's business methods, and the public recognition he has met with, will, we are sure, guarantee him a warm reception in the Mother Land.

### ITEMS OF INTEREST.

Wanted, at once, a graduate of the Ontario College of Physicians and Surgeons, to take a "locum tenens" in a large and rapidly growing town near Toronto. Apply to Box 43, CANADIAN JOURNAL OF MEDICINE AND SURGERY, Toronto.

THE International Medical Congress will meet at Moscow from August 19th to 26th.

THE National Association of Railway Surgeons will convene in Chicago, May 4th, 5th and 6th.

It is seldom a physician attains to three score and ten years, but we record the recent death at Leeds, Eng., of Dr. James Frobisher in his ninety-first year.

The widow of Baron Hirsch has presented the Pasteur Institute in Paris with 2,000,000 francs, and also £80,000 for the establishment of a seashore hospital for the treatment of children afflicted with tubercular disease.

STILL another free dispensary is to be added to the list of charitable institutions in Toronto. It is to be for old and indigent women. The Woman's Medical College are responsible for this movement, and the consultants will be entirely from among the ranks of our women physicians.

THE Medical Bulletin has taken up extensively the subject of favorable climatic conditions for those afflicted with phthisis, and Dr. John Shoemaker has written many interesting facts about the neighborhood of the Pinellas Peninsula, Florida. All physicians interested in the subject should try and find time to read the articles.

DR. WILLIAM OSLER, of Baltimore, will deliver the address on medicine before the British Medical Association at Montreal in August. Dr. Stephen Mackenzie will be Chairman of the Section on Medicine, Mr. Chas. Heath of the Section on Surgery, and Mr. Watson Cheyne of the Section on Pathology. Lord Lister has announced his intention to be present.

A STATUE of the late Dr. Samuel D. Ross, Professor of Surgery in Jefferson Medical College for twenty-six years prior to 1882, has been cast at Paris. It will soon arrive and be placed in the grounds of the Smithsonian Institute in Washington, D.C., and will be unveiled during the Congress of American Physicians and Surgeons in May. The statue is the gift of the American Surgical Association. Congress has appropriated \$1,500 for the pedestal.

### Editorial Commercial Notes.

### LIGHT IS LIFE.

THAT the heading of this short article is correct is undoubted. just as the plant cannot exist without sunlight, so the human being cannot expect to enjoy the share of health the Creator intended he or she should have without sunshine. Compare for a moment the ghastly and anæmic appearance of the factory girl, who trudges to her work in the morning at seven o'clock, labors till sundown, in a badly lighted and poorly ventilated factory. with the robust full-blooded young man whose daily occupation necessitates his being out of doors for at least ten hours in the twenty-four. What a contrast! In one there is not only the appearance of inactivity, but her every movement betrays inability for what should otherwise be to a large extent light employment; in the other there is vim and life and hope, and in every step is the picture of good health. 'A poorly ventilated office or bedroom is bad enough, but a poorly lighted room, especially in a case of sickness, is worse than dismal. How different are one's spirits in a dull wet day in the autumn months to the condition which exists in a bright sunshiny morning in leafy May. Nowadays one of the principal points in the building of any hospital or sanitarium is the amount of space given to the sun-parlor and verandahs, where the patients can loll around in their invalid chairs and enjoy the life-giving properties of Old Sol, always feeling thereby greatly improved, and their energies considerably revived. again the condition of the people who live in those countries where rainy wet weather is the usual routine, and compare them with those who enjoy life where bright daylight seems to be the case almost eighteen hours out of the twenty-four, and it does not take a moment to pick out the one person from the other. At the present day every architect is following the trend of public opinion, and now the windows of an ordinary residence cannot be made sufficiently large, or the rooms sufficiently airy. it for granted then that light is absolutely necessary to life and health, the question naturally arises, how shall it best be provided so as to at the same time economize space, as in these days of rapidly growing cities and ever increasing values in properties we cannot have our houses built with all their windows towards the south.

The rays of sunlight, as we know, fall directly downward; they do not accommodate themselves to necessity or desire. Heretofore it has been necessary to catch them, if at all, by direct exposure to the sky itself. It has, however, been demonstrated



recently in the invention of the Luxfer prism, that by the employment of the principle of refraction, scientifically applied and carefully adapted to the peculiar location in which it is to be used, light can be so successfully refracted as to lose but little of its direct power, and also can be directed to any point at almost any distance required. To characterize this new prism as one of the most remarkable improvements of the century in its bearing on practical architecture is to speak but mildly. What could be therefore better adapted for hospital and sanitarium use than the Luxfer prism, so used that the patients will enjoy the healthgiving properties of light to a much larger extent than before? Take the sick room anywhere, how much more rapidly convalescence would ensue if the sufferer could enjoy a sun-bath at the same time as he is deriving benefit from the therapeutical effects of judiciously administered drugs. The ultra-fashionable habit nowadays of wearing glasses is due, as we all know, to a large extent, to that constant strain placed upon the muscles of the eyeballs through deficient light; and it has years ago been found that the cause of the high death-rate among rapidly growing young men in old London, where half and more of the offices are actually underground, and the occupants subjected all day to a poor light, as well as a constantly over-heated atmosphere from the burning of gas, is due to lack of sunlight and the consequent undermining of their otherwise strong constitutions. The Luxfer prism simply means small 4 x 4 plates of glass, one side of which is smooth and the other covered with semi-prisms, giving it a rough, corrugated appearance. The new idea is the very old one of prisms, for is anything new under the sun? In on old museum there is a small box filled with earth. It had been brought from a mountain in Arran, and when examined with a pocket lens the earth was found to be full of small objects, clear as crystal, fashioned by some mysterious geometry into forms of exquisite symmetry. The substance was silica, a natural glass, and the prevailing shape a six-sided prism, capped at either end by little pyramids modelled with consummate grace. To the man of science their beauty signified perhaps not so much as their utility.

But it certainly appeals much to the nineteenth century love of the esthetic that the prism will also readily lend itself to the ornamental in design. As seeing is believing, a visit to the Toronto office of the Luxfer Prism Co. (Ltd.) at 58 Yonge Street, will be of interest to all physicians, where will be seen such an arrangement of these prisms that an otherwise dark cellar downstairs, and an exceptionally deep showroom upstairs, are so lighted up that the pure daylight penetrates fully one hundred feet, and that so brightly that one can read with satisfaction and ease a newspaper at that

distance.

### THE FEDERAL LIFE ASSURANCE COMPANY.

THE fifteenth annual report of the Federal Life Assurance Company, which we have the pleasure of publishing in this issue, is the most favorable ever laid before its shareholders. The sanguine anticipations in the report of 1895 were based upon the hope of a revival in business. There has not been any marked improvement in general business, but in that of the Federal Life the improvement was most gratifying, as is manifest from the following exhibit of the result of the year's business, as compared with 1895:

### FINANCIAL MOVEMENT.

|                                       |           |           | J | ncrease+         |
|---------------------------------------|-----------|-----------|---|------------------|
|                                       | 1895.     | 1896.     | 1 | ecrease—         |
| Net premiums received                 | \$257,647 | \$312,398 | + | <b>\$54</b> ,751 |
| Interest, rents, etc                  | 19,929    | 24,344    | + | 4,415            |
| Total income                          | 277,576   | 336,742   | + | 59,166           |
| Payments to policyholders             | 115,224   | 131,856   | + | 16,632           |
| Expenses, etc                         | 95,800    | 97,968    | + | 2,168            |
| Total outgo                           | 211,024   | 229,824   | + | 18,800           |
| Excess of income over outgo           | 66,552    | 106,918   | + | 40,366           |
| Total assets                          | 498,471   | 607,713   | + | 109,242          |
| Policy reserves and other liabilities | 415,621   | 517,878   | + | 102,257          |
| Surplus to policyholders, guarantee   | -         |           |   | •                |
| capital not included                  | 82,849    | 89,835    | + | 6,986            |
| Surplus over all liabilities          | 2,652     | 8,538     | + | 5,886            |

### MOVEMENT OF POLICIES.

|                            | 1895.        | 1896.       |   |           |
|----------------------------|--------------|-------------|---|-----------|
| No. of new policies issued | 1,362        | 1,496       | + | 134       |
| Sums assured thereunder    | \$1,830,000  | \$2,085,050 | + | \$255,050 |
| No. of policies in force   | 5,775        | 6,014       | + | 139       |
| Sums assured thereunder    | \$10,156,227 | \$10,337    | + | \$181,255 |

It will be noticed that every item of business shows an increase over 1895. An increase of \$59,166 of income was secured at the very trifling outlay of \$2,168 additional expenses. The excess of income over payments to policyholders and all other expenses was \$106,918, an advance over the excess of 1895 by about 60 per cent. The assets received the large addition of \$109,242, the total at the close of 1896 being \$607,713. To this is added \$618,703 for "guarantee capital," making a total of \$1,226,415, as "total reserve for security of policyholders." The liabilities are \$495,478 for "Reserve Fund," and \$22,400 as "claims unadjusted," a total of \$517,878. The average premium for each \$1,000 of insurance, and the average amount at risk on each life, are now regarded as more satisfactory than at any previous period in the Company's history. In 1895 the average premium per \$1,000 was \$14; in 1896 the average was raised to \$14.98 per \$1,000. Under the vigorous and skillful management of Mr. David Dexter, Managing Director, with the able co-operation of Mr. James H. Beatty, President, the Federal is rapidly rising into a strong and prominent position.

# LISTERINE.

### THE STANDARD ANTISEPTIC.

- LISTERINE is to make and maintain surgical cleanliness in the antiseptic and prophylactic treatment and care of all parts of the human body.
- LISTERINE is of accurately determined and uniform antiseptic power, and of positive originality.
- LISTERINE is kept in stock by all worthy pharmacists everywhere.
- LISTERINE is taken as the standard of antiseptic preparations: The imitators all say, "It is something like LISTERINE."

LAMBERT'S LITHIATED HYDRANGEA. A valuable Renal Alterative and Anti-Lithic agent of marked service in the treatment of Cystitis, Goul, Rheumatism, and diseases of the Uric Diathesis generally.

DESCRIPTIVE LITERATURE UPON APPLICATION.

### LAMBERT PHARMACAL COMPANY, St. Louis.

"Their Therapeutic Value can no longer be disputed."

The

# Animal

MANUFACTURED ONLY

The Washington



Original

BY THE OWNERS.

Chemical Company,

WASHINGTON, D.C.

Beware of Imitations. The genuine extracts are put up only in one form—in blue trian gular bottles containing two drachms. Dose Five Drops. Title protected by Trade Marks.

CEREBRINE, Fxtract of the Brain.
CARDINE, Extract of the Heart.
MEDULLINE, Extract of the Spinal Cord.
THYROIDINE, Extract of the Ovaries.
THYROIDINE, Extract of the Testes.
OVARINE, Extract of the Muscles.

Uniform Price, \$1.25 per Bottle.

WASHINGTON CHEMICAL COMPANY, WASHINGTON, D. C.

### EDITORIAL COMMERCIAL NOTES.

The Toronto Biscuit and Confectionery Company wish the family doctor to know that they are making a special kind of biscuit, which for purity in composition and care used in manufacture cannot be excelled. Cream Sodas ARE PACKED IN TIN BOXES, so that they retain their crispness and are always palatable.

WE think it will interest our readers to know that Dr. Joseph H. Lopez, of Philadelphia, in discussing the treatment of diphtheria by antitoxin, says of the antitoxin as made by H. K. Mulford & Co.: "This house has introduced a highly concentrated serum, which I prefer, since it removes all objections to the serum treatment, due to the large quantity of serum to be injected, and is in my opinion the greatest improvement yet made in diphtheria antitoxic serum."

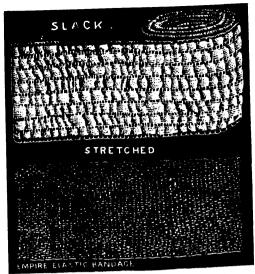
The Johnson Electric Company, 34 York Street, manufacturers of electrical goods of all kinds, have struck a bonanza in their "Chloride accumulator." After five years' effort on the part of the original firm, they have now produced an accumulator constructed on correct mechanical, chemical and scientific principles, and its advent now inaugurates a new era in electric storage. Doctors will find the chloride accumulator, especially as mounted by this firm in portable cases, of the greatest use in X-ray work, and will be repaid for their trouble by a visit to this firm's warerooms on York Street.

"I am convinced Maltine is one of the most valuable constructives ever introduced to the medical profession."—Prof. L. P. Tansell, Louisville, Ky.

"There is no remedy known that can be substituted for Maltine, with equal benefit, in cases of anamia and nervous prostration."—J. M. Fothergill, London, Eng.

"Maltine is superior in curative and nutritive value to any extract of malt made from barley alone. It is nutritive to every tissue of the body—from bone to brain."—Prof. Ogden Doremus, New York.

Health, a journal of medicine and surgery, diet and sanitary science, London, Eng., says editorially: "We have received from the Antikamnia Chemical Co., St. Louis, Mo., U.S.A., a brochure dealing with the action, history, indications and administration of their preparation, antikamnia. There is no remedy so useful and attended with such satisfactory results in the treatment of melancholia with vaso-motor disturbances, anemic headaches, emotional distress, and active delusions of apprehension and distrust; and it also increases the appetite and arterial tension, and promotes digestion, as well as being particularly serviceable in relieving the persistent headache which accompanies nervousness.



# The Empire Elastic Bandage

SPECIALLY ADAPTED FOR VARICOSE VEINS.

We invite the attention of the Medical and Surgical Profession to the various merits combined in our Bandages:

1st. ITS POROSITY—the greatest in the "Empire." It
never causes itching. rash, or ulceration under the band-

age.
2nd. ITS ELASTICITY, which will enable the surgeon or nurse to put it on at any required tension, and which will follow a swelling up and down, as the case may be, a feature unknown to any other bandage.
3rd. ITS ABSORBENT PROPERTIES—greatest in the "Empire" absorbed.

"Empire


4th. ITS EASY APPLICATION to any part of the body, not being necessary to fold over as with other bandages, as it follows itself with equal uniformity around any part of the bandages.

of the abdomen.

5th. ITS SELF-HOLDING QUALITIES. with pins, needle or thread, or string, so tiresome to sur-geons, as simply tucking the end under the last fold in-sures its permanent stay until its removal for purposes of

6th. The only Bandage that is SUPERIOR TO THE ELASTIC STOCKING for varicose veins.

Send \$1.00 for 3 in. by 5 yds. Bandage on approval.



As an Abdominal Supporter with Button inserted at the Navel.

Is made of the same material, and possesses the same merits as the Empire Elastic Bandage and Abdominal Supporters, and is pronounced by all who have seen it to be the BEST IN THE WORLD. All of our goods are sent free by mail upon receipt of price, and money refunded if not satisfactory.

Infants, \$1.25. Children, \$2.50. Adults, \$4.00.



### THE EMPIRE **ABDOMINAL SUPPORTER**

Is superior to all others for the following reasons::::

1st. It adapts itself to every movement of the

1st. It adapts itself to every movement of the body, giving strong and even support.
2nd. It produces warmth without irritation or sweating, as it is perfectly ventilated.
3rd. In pregnancy, corpulency, tumors, or other cases of enlargement of abdomen, it supports weight of body from the backbone, relieving the sinews of their overwork.
4th. Its easy appliance (lace and drawn on over head or feet).
5th. It is cheap; durable. It can be washed when soiled, proper care being taken to cleanse it in lukewarm water and dry in the shade.

In ordering give the measure of the abdomen. PRICES:

| Six inches wide                    | 3 | 50<br>00 |
|------------------------------------|---|----------|
| Twelve inches wide (double rubber) | 4 | w        |
| <b>A</b> .                         |   |          |

Manufactured by

### The Empire Manufacturing

43 SPRING STREET, LOCKPORT, N.Y., U.S.A.

### EDITORIAL COMMERCIAL NOTES.

A TYPEWRITER is almost as indispensable to a busy practitioner nowadays as a wheel. The Williams Manufacturing Company (Limited), of Montreal, manufacture a typewriter named "The Empire," which in mechanism is as nearly perfect as it can be made, and in adaptability will be found a great acquisition to a doctor's desk.

In all cases of anemia, chlorosis, and any condition of bloodlessness, a remedy which will be found of especial value is Bovinine. It will be found that by its use patients will soon lose their paleness in color, and their old-time appetite will return. Physicians will consult the interests of their patients by putting them on a course of this preparation, the properties of which are more fully explained in this firm's advertisement, which appears on the second cover page of this issue.

The adulteration that is practised in the coloring and preparation of Japan Teas for the market has been well understood by the profession for some years. The introduction of Ceylon Teas into Canada will prove a benefit to the whole community of tea drinkers. The "Salada" Ceylon Tea Company have their pure teas for sale in nearly every town, village and hamlet in the country; and they are sold only in sealed lead packets, thereby retaining their delicious flavor and aroma till they reach the hand of the consumer.

Physicians are aware that absolute cleanliness in cooking utensils is one of the necessaries of a well-kept household. Since the introduction to the market of granite ware, many objectionable features have disappeared, and there is, for instance, no longer contamination of boiling water from rust, so common from the use of tin vessels. The Kemp Manufacturing Company of Toronto have a very large plant for the production of this ware. They manufacture a complete line of granite goods, and are anxious that physicians should recommend their use.

One of the oldest houses in the world manufacturing Chloroform is the well-known Edinburgh firm, Duncan, Flockhart & Co. Wherever one goes, the very name of chloroform is so intimately associated with that house, that when that anæsthetic is asked for, it is taken for granted that it is Duncan & Flockhart's that is wanted and no other. For purity, high specific gravity, stability and prompt action, the medical profession cannot err in specifying always "D. & F." It must be most gratifying to this firm to find that the profession in this country have taken up and endorsed their Pil Capsules to so large an extent, thus following in the footsteps of the medical men of the Mother Country.

# Have you tasted

CEYLON TEA?

It is the most delicious and healthful of all teas. We shall gladly send to any physician a sample on receipt of postal. Sold in lead packets only. See that the word "SALADA" is on the packet, and avoid imitations.

# The BENNETT & WRIGHT CO., Limited

# Steam and Hot Water Heating, Sanitary Plumbing

72 Queen St. East TORONTO

GAS and ELECTRIC FIXTURES

DOCTOR!! Do you want a good Smoking Tobacco? If so, try



# The Federal Life Assurance Co.

HEAD OFFICE: HAMILTON, ONT.

Guaranteed Capital,

\$700,000.00.

Amount Assured

\$11,000,000.00

Surplus Security to Policy-holders Returned to Policy-holders over **\$**704,141.26 **750,000.0**0

Most Liberal Policies. Age having been admitted, there is NO CONDITION but payment of Premiums after the First Year. Inquire for the "Accumulation Policy," the "Compound Investment Policy,"

or the "Guaranteed Four-per-cent. Insurance Bond."

JAS. H. BEATTY,

DAVID DEXTER.

(North-West Transportation Line)

President.

Managing Director.

### UNIVERSITY OF BUFFALO.

MEDICAL DEPARTMENT.

# The Fifty-first Regular Session Commences September 14th, 1896

AND CONTINUES THIRTY WEEKS.

The lectures will be held in the large, new, three story building, containing three amphitheatres, and rooms for dispensary patients. Chemical, Pathological, Histological, and Pharmaceutical Laboratories thoroughly equipped with modern conveniences. Instruction by Lectures, Recitations, Laboratory work, and Clinics. Four years graded course. Clinical advantages unexcelled.

For further particulars and Announcement, address

DR. JOHN PARMENTER, Secretary, University of Buffalo, BUFFALO, N.Y.

# R. ROBINSON

Telephone 824

Chemist and Druggist

Cor. Queen and Sherbourne Sts., TORONTO . . . .

THE special attention of the Profession is called to the fact that as for years I have realized that a druggist's success lies in making A SPECIALTY OF THE PRESCRIPTION DEPARTMENT, I have decided to pay very special attention to this branch of my business.

# Bicycle Kodaks.



\$5.00, \$8.00, \$10.00, \$25,00.

NOTHING SO FITS INTO THE PLEASURES OF BICYCLING AS PHOTOGRAPHY.



Pocket Kodaks, Cartridge Kodaks, Bullets and Bulls=Eyes

are especially adapted to use awheel. They use our light-proof Film Cartridges and can therefore be

# LOADED IN DAYLIGHT.

They are the lightest and most compact cameras made, and with our perfected bicycle carrying cases are entirely out of the way yet instantly available for use.

"Bicycle Kodaks" is the title of a little booklet that tells all about them. Free for the asking.

\$2,853.00 in Prizes for Kodak Pictures. \$1,475.00 in Gold. Send for "Prize Contest" Circular. EASTMAN KODAK CO.

Rochester, N. Y.

# The SCOTT & MACMILLAN CO., Ltd.

Wish to announce to the Medical Profession of Canada that they have begun the manufacture of

### PHARMACEUTICAL SPECIALTIES.

Their Laboratory has been fitted up with the most improved machinery, and is under competent and experienced supervision. This firm will be pleased to send to any medical man samples of their specialties, if notified by post-card. Physicians can depend absolutely upon all preparations turned out by The Scott & MacMillan Co., Ltd., being up to full strength.

### THEIR SPECIALTIES COMPRISE & & &

VITALLIC SYRUP

of the Hypophosphites

FLUID CASCARA AROMATIC

10-30 min.

SYRUP ACID HYDRIODIC. MENTHYMOL ANTISEPTIC.

CALISAYA CORDIAL. APODYNA.

SYRUP TRIFOLIUM COMP. SYRUP WHITE PINE COMP. ELIXIR LACTATED PEPSIN.

ESSENCE PEPSIN.

Please specify on all prescriptions S. & M.

Telephone Communication

Recollect the address-

14 & 16 MINCING LANE, TORONTO.

# Bott's Pure Malt Stout

For Invalids and Convalescents, received Highest Award at World's Fair, Chicago, 1893. It was found on Government analysis to be the Purest Stout in the World, and was highly recommended for its palatability and general excellence.

# Bott's Extract of Malt

Contains a much larger percentage of Malt Extract in a perfectly liquid form than any other preparation on the market. The best guarantee of its qualities is the fact of its being largely used in most of the Hospitals and Sanitariums through the land, and the best proof of its efficacy is shown by the numerous testimonials received from patients as well as physicians.

Manufactured by & & &

THE WALKERVILLE BREWING CO., LTD. WALKERVILLE, ONT.

JOHN BOTT, Manager.

# **AIROL**

# The Latest and Best Antiseptic Dressing

It will more than repay every surgeon in Canada to give it a trial. It will heal in a very short time the most callous and indolent ulcer. Read the following report from Dr. Otto Sutter, Superintendent and Surgeon in charge of the City Hospital, St. Louis, Mo.

"I have given Airol a thorough trial in a variety of cases coming under my charge in our hospital and am pleased to state that I can only speak of this new product in the highest terms. I can safely recommend it as the most efficient antiseptic that ever came under my notice, and am convinced that it will have a great future."

Any physician writing us a post card will have a sample box sent him by return mail.

### SANDREUTER & WATERS

Sole Agents for the Dominion of Canada

BOARD OF TRADE BUILDING, MONTREAL

### HEREWARD SPENCER & CO.

Wholesale

TEA MERCHANTS

81 King Street West,

**PHONE 1807** 

TORONTO

Indian Teas, 40c., 50c., 60c., 75c. per lb. Ceylon Teas, 30c., 40c., 45c., 60c., 75c., \$1.00 per lb.

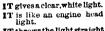
Sole Agents for the Green Olive Oil Soap, manufactured by the Mercanti family of the Isle of Zante. Highly recommended by the medical profession.

"Jamoma," an excellent coffee, at 40c. per lb.



IT is the only perfect one

IT WILL NOT BLOW NOR JAR OUT.



IT throws the light straight ahead from 200 to 300 ft. IT burns kerosene.

Send for book (free).



Established 1840.

R. E. DIETZ CO., 60 Laight St., N. Y.

Mention this paper and get special discount.

# Ogilvie's Hungarian

Manufactured from choice selected

### No. 1 Hard Manitoba Wheat

makes pure and healthy

### BREAD

When purchasing Ogilvie's Flour be sure to get the bags sewn with red, white and blue entwined.

Ask your dealer or grocer for

### Ogilvie's Hungarian

with the accent on the

### **OGILVIE**

. **X** 

J. F. MACLAREN, Agent,

391 Yonge Street, TORONTO

### The Doctor's Advice

is all the more valuable when he recommends the use of the purest and best articles obtainable. Sea Salt bathing is very often recommended, and the best results can only be had by using the purest salt.

# Surf salt

analyzes 99 98 100 per cent. of pure salt, the crystals are as clear as glass, easily dissolved and much more convenient to use than any other brand. All druggists sell it. 3b, package 15c, 60b, box 81.00.

TORONTO SALT WORKS

Importers, - 128 Adelaide Street East, - Toronto

TELEPHONE 1963

### Presentation 🧈

Designed and Executed by Addresses

A. H. HOWARD, R.C.A.

53 King Street East, TORONTO

### FARMER BROS.

The Great Group Photographers.

Special attention given to College Groups, Special Rates to Students.

92 YONGE ST., TORONTO.



Don't carry a lot of tools.

# RIDE Dunlop Tires

for your own comfort's sake—then your hands are the only tools needed.

**DUNLOPS** are a success -popular the world over --certain to please you and fully guaranteed.

American Dunlop Tire Co., Toronto.

# The Standard Mercantile Agency

of Toronto, Ltd.

Wishes to draw the special attention of the medical profession all over Canada to its system for collection of accounts. This Company are aware of the fact that medical men have been induced in the past to become members of so-called collecting companies, which professed to be able to do and accomplish a great deal, but in the end did nothing. The Standard Mercantile Agency is composed of shrewd business men, and the Company invite any and every doctor to call at their offices,

## Freehold Loan Building

60 Victoria St.

• • TORONTO

and examine minutely their system, which they consider the best in the world.

### The Special Attention . . .

of all City Physicians is directed to the fact that I make a specialty of DISPENSING PRESCRIPTIONS, using only the purest materials. A ('all Solicited. Satisfaction Guaranteed.

Telephone No. 2335.

# J. H. HALLETT, BROADWAY PHARMACY, Cor. Spadina and College, Toronto.

### MR. and MRS. W. REYNOLDS FORBES

(LATE OF CHICAGO, ILL.)

EXPERTS IN THE SCIENTIFIC PRACTICE OF Massage and Kinesipathy

Residence, 371 Huron St., Toronto

TELEPHONE 4242

All cases entrusted to our care will be treated entirely under the direction of the attending physician.

Doctor!! Be sure and get . . .

## T. L. HICKS

139 Church Street

PHONE 2069

TORONTO

To put up your Speaking Tube, Electric or Pneumatic Bells, Private Telephones, etc. He is the best man to do it.

GIVE HIM A CALL

For the finest and most lasting work in

# Doctors' • • Brass Signs

and Rubber Stamps of all descriptions, call on

I. C. FELL & CO.

67 VICTORIA ST.

Telephone 1028

**TORONTO** 

### POST GRADUATE COURSE

# McGill University, Montreal

FACULTY OF MEDICINE.

A Special Course of Instruction for General Practitioners has been arranged by the Members of the Faculty of Medicine of McGill University.

This course begins TUESDAY, MAY 4th, and closes about JUNE 19th, 1897. It will consist of—

A.—EVENING LECTURES, four per week, on the recent advances in Medicine and Surgery, by Professors Wm. Osler, Wm. Gardner, Roddick, Stewart, Shepherd, Mills, Bell, Adami, Lafleur, Finley, Armstrong, and others.

PROFESSOR OSLER'S course will consist of four lectures on Abdominal Tumors.

- B.—REGULAR GENERAL CLINICS, four per week, on groups of cases in the Medical and Surgical Wards of the Montreal General and Royal Victoria Hospitals. These will be conducted by Professors Stewart, Shepherd, Bell, Blackader, Wilkins, Finley and Lafleur.
- C.—REGULAR CLINICS ON SPECIAL DEPARTMENTS OF MEDICINE AND SURGERY. In Ophthalmology, Otology and Gynæcology, two per week. In Dermatology, Genito-Urinary Surgery, Orthopedics, Laryngology and Pediatrics, one per week, conducted by Professors Buller, Wm. Gardner, Shepherd, Birkett, Bell, Alloway, and others.
- D.—SPECIAL DEMONSTRATIONS, one or more as required, on modern treatment of Diphtheria (Hospital for Infectious Diseases), Pelvimetry and Aseptic Midwifery (at Maternity Hospital), Mental Diseases (at Verdun Asylum), Medico Legal Autopsy Methods, etc., by Drs. J. C. Cameron, Wyatt Johnston, Burgess, and others.
- E.—LABORATORY COURSES, for which a small extra fee will be charged to cover cost of material, will begin in Operative Surgery, Clinical Bacteriology, Clinical Microscopy of Dejecta and Blood, Clinical Chemistry and Post Mortem Methods, by Professors Armstrong, Adami, Ruttan, Martin, Wyatt Johnston, and others.
- F.—LABORATORY DEMONSTRATIONS, on the Physiology of the Circulation and the Nervous System, Morbid Anatomy, Medical and Surgical Anatomy, Microscopical Methods, Urinalysis, Serum Therapy, Serum Diagnosis of Typhoid, etc., by Drs. Wesley Mills, Ruttan, Wyatt Johnston, Martin, Morrow, Elder, Gunne, and others.

The above course of instruction is given wholly apart from the regular Lectures, Clinics, etc., for Undergraduates in Medicine.

The Fee for the Full Course, including Hospital Fees, - \$50
The Fee for the Course of 24 Lectures alone (evening), \$10
For any Set of Six Lectures, - - - \$5

Practitioners who purpose attending this course may ob ain time-tables and fuller details on application to

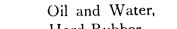
PROF. R. F. RUTTAN,
Registrar

Faculty of Medicine.

# Avoid

# A

# Trouble



Hard-Rubber

:: ATOMIZER.

Each box contains the manufacturers' guarantee for one year in the consumer's hands.

TSE Ellis & Goltermann's Guaranteed Unbreakable



Ask to see the "Autocheck" Fountain Syringe, which has no shut-off.

# Ellis & Goltermann

Manufacturers.

DEM YORK

### Members of the **Medical Profession**

WHO TAKE ANY INTEREST IN

# Amateur Photography

will find our house the place for Photographic Supplies.

We keep everything in that line and our prices are right.

# Sharpe, Eakins & Ferris,

83 BAY STREET,

COR. MELINDA STREET

Foronto

# **London Guarantee** Accident Co., Ltd.

LONDON, ENGLAND.

Funds Invested, - \$1,167,530.00

BROAD AND . . . . LIBERAL POLICIES

Four cents per day will carry \$3,000 for accidental death, and \$15.00 weekly for total disablement. Forms obtained at any agency throughout Canada, or at

Chief Office.

75 YONGE ST., TORONTO

A. I. HUBBARD,

Chief Agent.

TELEPHONE 2079

When writing advertisers, please mention The Canadian Journal of Medicine and Surgery.

# DOCTOR, DO YOU WANT A GOOD SAFE INVESTMENT IN LEGITIMATE MINING?

If so, secure at once a copy of the prospectus of

# The Gold Quartz Free Milling, Mining

# and Development Co. of Ontario, Limited.

It will give you fullest information regarding the properties we have already acquired in the Lake of the Woods District, engineer's report on the same, etc. Mining property in British Columbia is good, but that in The Lake of the Woods (Rainy River and Manitou Districts) is just ten times better, as instead of the ore being refractory it is FREE MILLING AND WORKED WITH VERY LITTLE EXPENSE, in that way giving the shareholders far greater advantages from the dividend standpoint.

This Company is incorporated (charter applied for) under The Ontario Joint Stock Companies Letters Patent Act and The Mines Act and Amendments, with absolutely non-personal liability. Capital \$2,000,000, in two million shares of the par value of \$1.00 each, fully paid up and non-assessable.

It is conceded by all mining experts that where a property of any value in The Lake of the Woods District is secured, where the ore is free milling and can be worked with a minimum of expense, the chances of an investment are better and safer in every respect than in those districts such as Trail Creek and Rossland, where the ore is refractory and costs a great deal of money to reduce.

A limited amount of stock will be sold at 10 cents per share in blocks of 100 shares and upwards. The price will be raised in a day or two, so invest at once. You will never regret it.

Apply by letter or in person to H. G. ROLSTON, M.D., Manager,

4 VICTORIA STREET, TORONTO, ONT. Telephone.

# PROVIDENT SAVINGS LIFE ASSURANCE SOCIETY

Established 1875

. . . of New York

EDWARD W. SCOTT, President.

Agents wanted in every city and county in Canada. Apply to R. H. MATSON, General Manager for Canada, 37 Yonge Street, Toronto.

# The Toronto Nursing Home

AND

### COTTAGE HOSPITAL.

27 and 29 Montague Place (facing Homewood Ave.), TORONTO

200

RECOGNIZING the demand which exists for some Institution, other than a public hospital, where the advantage of trained nursing can be obtained under the direction of the medical attendant of the patient, it has been decided to establish

### The Toronto Nursing Home and Cottage Hospital

under the following regulations:

Patients admitted to the "Home" may be attended by their own doctor, or by the Medical Superintendent of the Institution, as they may desire.

Where patients are treated by their own physician, his directions will be carried out by trained nurses, and the latter will be entirely responsible to the doctor in charge of the patient for the proper performance of his instructions.

Patients will be admitted for Surgical Operations, Confinements, Massage, Electrical Treatment, and all non-infectious diseases.

Massage, etc., may be obtained at the Home without residence if so wished. Both male and female patients will be received.

The Institution will be made as comfortable and home-like as possible, and is pleasantly situated close to the Horticultural Gardens, and easily reached by the Carlton Street or Belt Line Cars.

Particulars can be obtained from Dr. Lowe, Medical Superintendent, or Miss Dover, Graduate of Toronto Training School, at the "Home."

Medical men and others interested are cordially invited to call and see the Institution.

The charges for Rooms, Nursing, and Medical Attendance, will be \$25.00 per week in advance.

For Rooms, Nursing, etc., without Medical Attendance, the charge will be \$5.00, \$10.00 and \$12.00 in advance.

For Massage, Electrical Treatment, etc., without residence, the fee will be \$1.00 per treatment.

References given when required.

TORONTO, January 1st, 1897.



When one sees a man weighing over 505 lbs. on

# the Cleveland

one rightly concludes that Clevelands are good bicycles.

1897

MODELS 27, 28 and 29.

PRICE \$100.

No other wheels made have such distinguishing features of merit as these models, with their new, one-piece, removable Yoke bearing, insuring perfect alignment and absolutely dust-proof; non-stretchable chain and Cleveland tires, the essence of resiliency and durability.

MODELS 22 and 23. PRICE \$75.

Gentlemen's and Ladies' Bicycles
--the highest grade wheels in the
world sold or listed for less than
\$100.00.

Send for Illustrated Catalogue. H. A.

Send for Illustrated Catalogue.


Lozier & Co.

Salesroom 169 Yonge Street Toronto

Factory
Toronto Junction

# The Best Wheel in the World is the

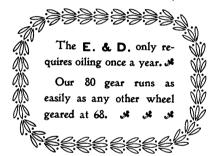
# E. & D.



Gents' 1897.

Ladies' 1897.

The E. & D. bearings are Dust Proof.



The E. & D. bearings are Oil Proof.

### THE E. & D. BICYCLE WILL LAST A LIFETIME


Ladies and Gentlemen, we invite you to come and see our wheels. They are the best and are recommended by all who ride them.

Manufactured by . . .

# Che Canadian Cypograph Co., Ltd., windsor, ont.

Toronto Office and Showrooms

### No. 3 QUEEN STREET EAST, TORONTO



# A Practical Test By a Practical Man

(Extract from letter received from Col. Payne.)

LONDON, ONT.

(Extract from letter received from Col. Payne.)

(1 rode something over 2,000 Miles on my Massey-Harris last summer, and the most of it over country roads. It had a 72 gear, and I am not a young man (being past 50), but I found the gear none too high. If I was making a change would make it a little higher by taking off the 7 tooth sprocket and putting on an 8 or 9 tooth, and on the crank shaft a 22 or 23 tooth sprocket, making the gear from 72 to 80. It would not take any more force to propel a 77 gear with an 8 or 9 tooth sprocket on the back wheel than it does now with a 7 tooth and 72 gear.

(As an instance of how easy your wheels run, I might just mention that last autumn I wanted to see a little of the country. I took my wheel and went to Nia araon-the-Lake, and from there to the Falls and Buffalo, and took the ferry over to Fort Erie, and came up the north shore of Lake Erie to Grand Bend on Lake Huron, and thence home to London. It was Mondy morning when I left home, and on my return on Fr day at 4 p.m. my cyclometer, which is correct, showed a little over 400 miles, which, done in less than five days over a varie; y of roads and hills, with a 72 gear, shows that your wheel runs exceptionally easy." shows that your wheel runs exceptionally easy.

# MASSEY-HARRIS BICYCLES

(Silver Ribbon Name-Plate)

Perfect in Design Easy Running Large Sprockets Perry Chains

### ONE PRICE, \$85.00

Our Art Catalogue will interest you. A post card gets it.

Massey-Harris Co., Ltd. Bicycle Department, Toronto, Can.



# "The Hyslop" "The Crescent"

HYSLOP BROTHERS desire to still further familiarize the medical profession with these well-known bicycles. Those of the profession who have seen these bicycles have recognized in them the principles so long fought for by the medical profession, combined with a grace of design and finish of workmanship never before equalled.

We invite inspection or correspondence.

CATALOGUES GRATIS

Salesrooms:

Factories:

14-16 KING STREET EAST - TORONTO - 13 FRONT STREET WEST

When writing advertisers please mention The Canadian Journal of Medicine and Surgery.

# OSH C. MOOR

Direct Importer

## • Wine and Spirit Merchant

Very old Malaga and Marsala Wines. Highly recommended for invalids.

Specially old and fully matured Port and Sherry Wines. (Vintage 1860.) Sir R. Burnett's world-renowned Orange Bitters.

### **BRANDIES AND WHISKIES** PURE OLD

FOR MEDICINAL USE

N. Johnston & Sons' Celebrated Clarets and Sauternes, the most reliable and popular, bottled by themselves in the best condition, in Bordeaux, and imported direct at first cost. A full assortment in quarts and pints.

Chablis', Beaune and Macon Burgundies. . . Bott's Malt Stout.

All orders from the country promptly attended to.

TELEPHONE 625

### 433 YONGE STREET, TORONTO, ONT.

An Odorless Substitute for lodoform . . .

Sole Agents for the United States of America and Canada

OTTO HANN & BRO., 268 Water St., NEW YORK

TAIl the authorities point out the following advantages in THIOFORM: 1. Its odorlessness. 2. Its great antiseptic action. 3. Its desiccative action. 4. The absence of irritant or toxic properties. 5. The power of alleviating pain. 6. Its styptic action.



I GUARANTEE to properly fit, and comfortably hold, any hernia in reach of a Truss; following is one of the many cases relieved. W. J. C. Allen, of McDonald & Allen, Kingston, Ont., who was fitted with my truss, and who writes on Sept. 16th as follows: "I have been badly different kinds of trusses, manufactured not only in Canada, but in the United States, without obtaining relief. On April 19th, 1896, I purchased from you a Wilkinson truss, being advised by a physician to do so, and I feel confident that I am now perfectly cured. I can assure you that I feel thankful for the results, and if you wish you can refer to me for reference."

BRANCH OFFICE: CANADA LIFE, ROOM 59, TELEPHONE 2008, MONTREAL. HEAD OFFICE AND FACTORY: ROSSIN BLOCK, TELEPHONE 1635, TORONTO.

B. LINDMAN, MANUFACTURER OF THE WILKINSON TRUSS.

# ACDONALD.

-Custom Work a Specialty.

N.B.—I have in the past done a large trade with the medical men, and will be most pleased to have them call upon me in the future. They will find my prices right. .. Merchant Tailor ...

355 Yonge Street, Toronto.

### Do You Stammer?

CHURCH'S AUTO-VOCE SCHOOL Moving to England this Year. No more business can be taken.

53 ALEXANDER STREET, - TORONTO, CAN. PHONE No. 3409.

### I. W. GEDDES.

Practical Picture Framer.

427 SPADINA AVE., - TORONTO.

N.B.—Special Discount to physicians and medical students.



### 100 PER CENT. INTEREST.

That is good, but SAVING as much as that is better.

### The "Empire" Typewriter

offers you that advantage. We make and sell it because, like our SEWING MACHINES, it is the VERY BEST. A post card sent to us will bring you full information. Agents wanted in every town in the Dominion.

The Williams Mfg. Co., Ltd., Montreal



# Belle Ewart Ice Co.

The ONLY exclusive Dealers in . .

### LAKE SIMCOE ICE

We have harvested over 12,000 tors Lake Simcoe ice this winter (which is more than all the other dealers combined). It has been taken from that p rtion of the lake as reported by the Toronto Health Officer as absolutely sterile of bacteria. The ice is also planed by special machinery.

See that your ice is delivered by the

### YELLOW WAGGONS

of the Belle Ewart Ice Co. Telephone or post card us for particulars.

PURE ICE. LIBE

LIBERAL WEIGHT.

OBLIGING MEN.

OFFICE: 18 MELINDA ST.,

Opp. New Globe Building.

Telephones-1947 - 2933.



## Doctor\_\_\_

Our High Class Carriage Work was officially recognized at the World's Columbian Exposition by being awarded this medal, with a diploma. We make



A Specialty of Building Doctors' Traps and Solicit Your Patronage
All work manufactured of the very best material and finished with Nobles & Hoare's English varnishes.

### JOHN BURNS & SONS, 126 John St., TORONTO

FOR & & &

# Physicians' Engraved

Letter Heads Bill Heads Cards and Brass Signs

CALL UPON

### ALEXANDER & CABLE

Litho. Co., Ltd.

MAIL BUILDING, TORONTO

Samples and prices on application.

We direct the attention of the Medical Profession to . . .

# COWAN'S HYGIENIC

... COCOA

specially useful for convalescing
. . . patients . . .

When writing advertisers, please mention The Canadian Journal of Medicine and Surgery.

# ARTIFICIAL LIMBS.

### J. DOAN & SONS

MANUFACTURERS

507 Dufferin Street. - Toronto.

We use only the very best quality of material and ensure a perfect fit. Over thirty years engaged in the study and manufacture of artificial limbs. Special attention given to cases referred to us by addiant men. medical men.



Doctor, will you consent to us: the best coal? If so, try us.

ESTABLISHED 1856.

Offices and Yards:

FRONT STREET NEAR BATHURST

Telephone No. 132

YONGE STREET DOCKS

Telephone No. 19

# P. BURNS & CO.

Wholesale and Retail Dealers in . . . .

## Coal and Wood

HEAD OFFICE:

38 KING ST. E., TORONTO.

Telephone No. 131.

BRANCH OFFICES:

3881 YONGE STREET, Telephone No. 151. 546 QUEEN ST. WEST. Telephone No. 139.

# Physicians Attention!

E beg to respectfully draw the attention of the Medical Profession to the fact that we have taken over the ST. GEORGE ST. BOARDING STABLES, and INTEND TO CATER TO THE TRADE OF THE MEDICAL MEN SPECIALLY.


We will guarantee only the best of attention and care, and as we have been for many years in the grain business, our customers can absolutely rely upon their herses getting plenty to eat of the best that is going. We will be glad to have the doctors call upon us.

### Johnston Bros.,

ST. GEORGE ST. STABLES.


64 St. George St., TORONTO.

TELEPHONE 4119.



# Physicians of Canada

We respectfully beg to call your attention to the fact that we have spared no expense to furnish a show room of **Modern High Grade Sanitary Appliances**, where they may be seen in practical operation, together with Model Bath Rooms, which have been pronounced the finest in the country.



ROBERTSON'S ROLL RIM SITZ BATH.

We extend to you a cordial invitation to visit these rooms at any and all times, and we will be pleased if you will use them in demonstrating your ideas of perfect sanitation.

You will always find here the most modern improvements in this line, coupling elegance with hygiene.

# The James Robertson Co., Ltd.

Telephones 819 263-285 King St. W., Toronto

1511

Headquarters for Sanitary Supplies

# The Wabash Railroad

Is acknowledged by travellers to be the best line to Chicago;

shortest and quickest route to Kansas City, St.

Louis, Texas, Old Mexico, California,

and all South-western points.

ALL TRAINS ARE SUPERBLY equipped with the finest sleeping and chair cars in America. The only direct line to *Hot Springs*, Arkansas, the Carlsbad of America. Their efficacy in curing diseases has been known to the civilized world for generations, and people of all nations have gone thither in successful search of health.

Pamphlets, Time Tables, and full particulars from any railroad agent, or,

### J. A. RICHARDSON,

Canadian Passenger Agent,

N. E. Cor. King and Yonge Streets,

TORONTO

# Physicians --

Know that there is a great deal of adulteration in bread, and that any article of food which is not made of the purest materials is most unhealthy Medical men are consulted every day as to such matters, and I am anxious that the profession should know that I have for years MADE A SPECIAL STUDY OF THE MANUFACTURE OF "Hygienic Bread," using only the purest of materials and employing only skilled workmen. Medical men are invited to visit my factory, as I feel sure that after doing so they will be justified in recommending my bread to their patients. . . . . . .

1 Sullivan St., Toronto.

GEO. WESTOD.

# KING ST. WEST NEW YORK HAIR WORKS TORONTO.

🗚 🧀 FRANZ JAHN, Proprietor

The only House in the City with a complete line of Fine Hair Goods imported direct. The only perfectly-appointed Hair-dressing Parlors in the City.

N.B.—I respectfully solicit the patronage of the Medical Profession.





# Every **Physician**

SHOULD HAVE A

Records of interesting cases may be kept by means of photographs, which are easily made with a PREMO. We furnish complete instructions and guarantee success.

Write for Catalogue

### OPTICAL CO. ROCHESTER

ROCHESTER, N.Y.

# FLAVELL'S ELASTIC TRUSSES.

Worn day and night with Comfort and Ease.

### WE SOLICIT THE PHYSICIANS' PATRONAGE DIRECT.

ELASTIC TRUSS.



DIRECTIONS FOR ORDERING —Give circumference of abdomen on the line of rupture. State if for Single or Double, Right or Left.

ELASTIC TRUSS.



### NET PRICE TO PHYSICIANS.

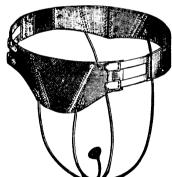
| Sing | е | Trusses. |
|------|---|----------|
|------|---|----------|

|               | Adult's   | Youth's   | Child's   |
|---------------|-----------|-----------|-----------|
|               | 28 to 42. | 22 to 28. | 12 to 21. |
| A, Plaineach, |           | \$1.25    | \$1.00    |
| B, Fine"      |           | 1.75      | 1.25      |
| C, Silk"      |           | 2.00      | 1,50      |

### Double Trusses.

|                | Adult's<br>28 to 42. | Youth's 22 to 28. | Child's<br>12 to 21. |
|----------------|----------------------|-------------------|----------------------|
| A, Plain each, | \$2.50               | \$2.00            | \$1.50               |
| 3, Fine        | 3.00                 | 2.50              | 2.00                 |
| C, Silk        | 4.00                 | 3.00              | 2.50                 |

# FLAVELL'S IMPROVED UTERINE SUPPORTER.



Price to

Physicians

\$2.00

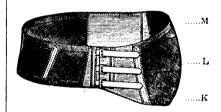
Satisfaction Assured.

DIRECTIONS FOR ORDERING.—Give circumference of abdomen two inches below the navel, and state if for Prolapsus, Anteversion or Retroversion.

### Flavell's Abdominal Supporters

DIRECTIONS FOR MEASUREMENT.

Please give exact circumference of body at K.L.M.



### PRICE TO PHYSICIANS.

| Silk Ela | istic,   | - | - | each, | \$2.75 |
|----------|----------|---|---|-------|--------|
| Thread   | Elastic, |   | • | 66    | 2.00   |

# Elastic Stockings, Etc.

### PRICES TO PHYSICIANS,



|               |                                | Best Silk-Each. | Best Thread—Each. |
|---------------|--------------------------------|-----------------|-------------------|
| Stocking from | n A to E                       | \$2.50          | \$1.50            |
| 11 11         | - A to G                       | 4.00            | 2.50              |
| 11 11         | A to I                         |                 | 4 00              |
| -Knee Cap fro | om E to G                      | 1.50            | 1 00              |
| Legging       | C to E                         | 1.50            | 1 00              |
| Anklet        | $\mathbf{A}$ to $\mathbf{C}$ , | 1.50            | 1.00              |

Directions for Measurement.—Give exact circumference and length in all cases. We allow for expansion.

Goods sent by Mail upon receipt of price.

### G. W. FLAVELL & BRO.

MANUFACTURERS

1005 Spring Garden Street,

PHILADELPHIA, PA.

Syr. Hypophos. Co., Fellows

Contains the Essential Elements of the Animal Organization—Potash and Lime;
The Oxidizing Agents—Iron and Manganese;
The Tonics—Quinine and Strychnine;
And the Vitalizing Constituent—Phosphorus; the whole combined in the form of a Syrup with a Slightly Alkaline Reversible of the Indices of the Important properties of beit processed to the Indices of the Important properties of beit processed to the Indices of the respiratory organs; It has also been employed the much successful from the respiratory organs; It has also been employed to much successful from the respiratory organs; It has also been employed to much successful from the respiratory organs; It has also been employed to much successful from the respiratory organs; It has also been employed to much successful from the respiratory organs; It has also been employed to much successful from the respiratory organs; It has also been employed to much successful from the respiratory organs; It has also been employed to much successful from the respiratory organs; It has also been employed to much successful from the respiratory organs; It has also been employed to the system is recruited.

Its Action is Prompt; it stimulates the appetite and the algestion, it promotes assimilation and it enters directly into the circulation with the food products.

The prescribed dose produces a feeling of buoyancy and removes depression and melaucholy; hence the per-putation is of great value in the treatment of mental and merons affections. From the fact, also, that it exerts a double tonic influence, and induces a healthy flow of the secretions, its use is indicated in a wide range of diseases.

NOTICE—CAUTION.

The success of Fellows' Syrup of Hypophosphites has tempted certain persons to offer initiations of it for sale. Mr. Fellows, who has examined samples of several of these, finds that no two of them are identical, and that all of them differ from the original in composition, in freedom from acid reaction, in susceptibility to the effect o