Technical and Bibliographic Notes / Notes techniques et bibliographiques

The Institute has attempted to obtain the best original copy available for scanning. Features of this copy which may be bibliographically unique, which may alter any of the images in the reproduction, or which may significantly change the usual method of scanning are checked below. L'Institut a numérisé le meilleur exemplaire qu'il lui a été possible de se procurer. Les détails de cet exemplaire qui sont peut-être uniques du point de vue bibliographique, qui peuvent modifier une image reproduite, ou qui peuvent exiger une modification dans la méthode normale de numérisation sont indiqués ci-dessous.

Coloured covers / Couverture de couleur		Coloured pages / Pages de couleur
Covers damaged / Couverture endommagée		Pages damaged / Pages endommagées
Covers restored and/or laminated / Couverture restaurée et/ou pelliculée		Pages restored and/or laminated / Pages restaurées et/ou pelliculées
Cover title missing / Le titre de couverture manque		Pages discoloured, stained or foxed/ Pages décolorées, tachetées ou piquées
 Coloured maps /		Pages detached / Pages détachées
Cartes géographiques en couleur	\checkmark	Showthrough / Transparence
Coloured ink (i.e. other than blue or black) / Encre de couleur (i.e. autre que bleue ou noire)		Quality of print varies / Qualité inégale de l'impression
Coloured plates and/or illustrations / Planches et/ou illustrations en couleur		Includes supplementary materials /
Bound with other material / Relié avec d'autres documents		Comprend du matériel supplémentaire
Only edition available / Seule édition disponible		Blank leaves added during restorations may appear within the text. Whenever possible, these have been omitted from scanning / II se peut que certaines pages blanches ajoutées lors d'une
Tight binding may cause shadows or distortion along interior margin / La reliure serrée peut causer de l'ombre ou de la distorsion le long de la marge intérieure.		restauration apparaissent dans le texte, mais, lorsque cela était possible, ces pages n'ont pas été numérisées.

Additional comments / Commentaires supplémentaires: Continuous pagination.

The Maritime Medical News,

A MONTHLY JOURNAL OF

MEDICINE, SURGERY AND OBSTETRICS.

VOL. III.—NO. 8.

ENTE

AUGUST, 1891.

Subscription \$2 per annum.

FAIRCHILD BROS. & FOSTER

FFER TO THE MEDICAL PROFESSION

Pure, active, reliable preparations of the digestive ferments in every permanent and useful form.

The Pancreatic Ferments in the form of a pure, dry powder; the well-known Extractum Pancreatis containing all the active principles of the gland.

The Peptonising Tubes, especially devised for peptonising milk, gruels, etc., by the Fairchild "Practical Receipts."

Peptogenic Milk Powder for the modification of cow's milk to the standard of human milk.

Compound Pancreatic Tablets of Ext. Pancreatis, bismuth, and ipecac,—for intestinal indigestion.

Pepsin in Scales, Powder and Tablets.

Essence of Pepsine, an aromatic and peculiarly agreeable solution from the calf rennet, of the highest peptic and milk curdling activity.

Glycerinum Pepticum, a pure glycerin extract of the pepsin direct from the stomach, free from animal taste or odor and of wonderful activity, 12 m. digesting 2000 grains of egg albumen. Especially useful for physicians who require to dispense their own prescriptions; it mixes perfectly without precipitation with all proper fluids or media.

ST CORRESPONDENCE SOLICITED.

, FAIRCHILD BROS. & FOSTER

TC. 82 AND 84 FULTON STREET, - NEW YORK.

THE BEST ANTISEPTIC. FOR BOTH INTERNAL AND EXTERNAL USE. STERIN

Formula -- Listerine is the essential antiseptic constituent of Thyme, Eucalyptus, Baptisia, Gaultheria and Mentha vensis, in combination. Each fluid drachm also contains two grains of refined and purified Benzo-boracie Acid.

Dose.--Internally: One teaspoontul three or more times a day (as indicated), either full strength, or diluted, as necessary for varied conditions.

LISTERINE is a well known antiseptic agent-an antizymotic-especially useful in the manage ment of catairrhal conditions of the mucous membrane, adapted to internal use, and to make and maintain surgical cleanliness-asepsis- in the treatment of all parts of the human body, whether by pray, irrigation, atomization, or simple local application, and therefore characterized by its particular daptability to the field of

PREVENTIVE MEDICINE-INDIVIDUAL PROPHYLAXIS.

Physicians interested in LISTERINE will please send us their address, and receive by return mail our new and complete pamphlet of 36 quarto pages, embodying :

A Tabulated Exhibit of the action of LISTERINE upon inert Laboratory Compounds; Full and Exhaustive Reports and Clinical observations from all sources, confirming the utility of LISTERINE as a General Antiseptic for both internal and external use pand particularly

Microscopic Observations, showing the comparative value and availability of various antiseptics in the treat-ment of Diseases of the Oral Cavity, by W. D. MILLER, A.B., PinD., D.D.S. Prof. of Operative and Clinical Dentistry, University of Berlin, from whose deductions LISTERINE appears to be the most acceptable prophylactic for the cave and preservation of the teeth.

Diseases of the Uric Acid Diathesis. A MBERT'S

LITHIATED HYDRANCEA

Kidney Alterative—Anti-Lithic

Formula.—Fach fluid drachn of "Lithiated Hydrangea" represents thirty grains of FRESH HYDRANGEA and three grains of GUEMICALLY PURE Benzo-Salicylate of Lithia... Prepared by our improved process of osmosis, it is INVARIABLY of DEFINITE and UNIFORM therapeutic strength, and hence can be depended upon in clinical practice. Dose .- One or two teaspoonfuls four times a day (preferably between meals).

Urinary Calculus, Cout, Rheumatism, Bright's Disease, Diabetes, Cystitis, Hæmaturia Albuminuria, and Vesical Irritations generally.

WE have had prepared for the convenience of Physicians Dictetic Notes, suggesting the articles of food to be allowed or prohibited in several of these diseases:

These Difetetic Notes have been bound in the form of small, perforated slips for Physicians to distribute to their patients. Mailed gratis upon request, together with our latest complitation of case reports and clinical observations, bearing upon the treatment of this class of Diseases.

Lambert Pharmacal Company,

• :

SAINT LOUIS, U. S

RHEUMATISM.

Dietetic Note.—A fruit and vegetable diet is most favorable for patients with chronic rheumatic troubles.

-Beef and mutton in moderation, ALLOWED .with horse radish as a relish; fish and eggs, green vegetables and fruit, especially lemons. The skinmed milk diet has been advocated by some authors. Avom .- Starchy and saccharine food ; all

malt liquors, wines and coffee.

LISTERINE AND LITHIATED HYDRANCEA

MAY BE OBTAINED FROM

BROWN & WEBB, of Halifax, or from our Canadian Agent, W. LLOYD WOOD, of Toronto. British Agents, S. MAW, SON & THOMPSON, London,

[AUGUST, 1891.] 407 MARITIME MEDICAL NEWS.

UNIVERSITY TORON (*)

MEDICAL FACULTY.

WILLIAM T. AIKINS, M. D., LL. D., Professor of Practical Surgery. H. H. WRIGHT, M.D., L.R.C.P. & S., U.C., Professor of Principles and Practice of Medicine. J. H. RICHARDSON, M. D., M. R. S. C., Eng., Professor of Anatomy (General and Surgical) UZZIEL OGDEN, M. D., Professor of Gynacology.

JAMES THORBURN, M. D., Edin. and Tor. Univ., Prof. of Pharmacology and Therapeutics.
 W. W. OGDEN, M. D., Professor of Medical Jurisprudence.
 M. H. AIKENS, B. A., M. B., M. R. C. S., Eng., Professor of Primary Anatomy.
 W. OLDRIGHT, M. A., M. D., Professor of Sanitary Science, and Curator of the Museum.
 J. MCF. M. B. Professor of Claiman Science.

L. MCFARLANE, M. B., Professor of Clinical Surgery. I. E. GRAHAM, M. D., L. R. C. P., Lond., Professor of Clinical Medicine and Medica Pathology, Lecturer on Dermatology.

Pathology, Lecturer on Dermatology.
R. A. REEVE, B. A., M. D., Professor of Ophthalmology and Otology,
A. H. WRIGHT, B. A., M. D., M. R. C. S., Eng., Professor of Obstet ics.
R. RAMSAY WRIGHT, M. A., Professor of General Biology and Physiology.
W. H. PIKE, M. A., PH. D., Professor of Theoretical Chemistry.
W. H. ELLIS, M. A., M. B., Professor of Applied Chemistry.
JAMES LOUDON, M. A., Professor of Physics.
I. H. CAMERON, M. B., Professor of Principles of Surgery and Surgical Pathology. DANIEL CLARK, M. D., Professor of Psychology.

LECTURERS, DEMONSTRATORS and INSTRUCTORS.

A. B. MACALLUM, B. A., Lecturer on Physiology and Demonstrator of Histology. JOHN FERGUSON, B. A., M. B., L. F. P. S., Glasgow, Demonstrator of Anatomy, THOS. MCKENZIE, B. A., M. B., Demonstrator of Practical Biology.

G. H. BURNHAM, M. D., F.R.C.S., Edin, M. R.C.S., Eng., Clinical Lecturer on Ophthal-

GEO. R. MCDONAGH, M. D., L. R. C. P., Lond., Instructor in Laryngology and Rhinology.

W. J. LOUDON, B. A., Demonstrator of Practical Physics.
W. J. LOUDON, B. A., Demonstrator of Practical Physics.
O. R. AVISON, M. D., Demonstrator of Materia Medica and Pharmacy.
JOHN CAVEN, B. A., M.D., L. R. C. P., Lecturer and Demonstrator of Pathological Histology.
ALEX. MCPHEDRAN, M. B., Lecturer on Clinical Medicine.
ALEX. PRIMROSE, M.B., C.M., Edin., M.R.C.S., Eng., Lecturer on Topographical Anatomy.
H. WILBERFORCE AIKINS, B.A., M.B., M.R.C.S., Eng.,

GEORGE PETERS, M. B., W. B. CAVEN, M. B., L. R. C. P., Lond., Assistant Demonstrators of Anatomy. G. A. FERE, M. B., L. R. C. P., Lond.,

The regular course of instruction will consist of four Sessions of six months each, commencing October 1st.

Teaching of Biology, Physiology, Chemistry, Physics, Pathology and Bacteriology in the lecture rooms and laboratories of the new building of the Biological Department, and the School of Practical Science. Largely practical. Facilities unexcelled. Teaching of Anatomy in the lecture room, dissecting rooms, bone room and anatomical

museum of the Medical College. Special attention paid to dissecting. Lectures and demonstrations in Materia Medica and the final subjects in the Medical

College. Clinical teaching (largely bedside) in the Toronto General Hospital, Burnside Lying-in

Hospital, and other medical charities of Toronto.

Fees.—Lectures and Demonstrations : 1st year, \$73; 2nd year, \$76; 3rd year, \$86; 4th year, \$86. Registration for Lectures, \$5:00. Registration of Matriculation, \$5.00. Annual Examinations, each \$5.00. Degree, \$20.00. Hospital Perpetual Ticket, \$24.00. Lying-in Hospital, \$8.00.

The SUMMER SESSION for 1891 will commence the first week in May. Fee for Summer Session, \$30.

Dean.

W. T. AIKINS, M. D., LL.D.,

ADAM H. WRIGHT, B. A M. D.,

Secretary

iii

MARITIME MEDICAL NEWS. [AUGUST, 1891.] STT EMULSION → t The most perfect iŋ the Market. 18-PALATABLE AS MILK. READ WHAT PHYSICIANS SAY WHO HAVE USED IT. MONCTON, N. B., Dec. 19th, 1890. We hereby certify that we have examined the working formula of Estey's Cod Liver Oil Cream, and that it contains **over 50%** of the purest Norway Cod Liver Oil. We have also examined it under the microscope and compared it with several other Emulsions now on the market. **ESTEY'S** shows greater subdivision and more minute globules of Oil than any we have examined. We have also used it extensively in our practice, and having watched the process of its manufacture, recom-mend it as the most perfect preparation of Cod Liver Oil that has yet come under our notice. (Signed) O. J. MCCULLY, M.D., M.R.C.S., London. C. SAYRE, M.D. J. E. CHURCH, M.D. JAS. S. ROSS, M.D. E. O. STEEVES, M.D. L. N. BAIERQUE, M.D. DRUGGISTS EVERYWHERE. SOLD BY Aledical News, aritime MONTHLY IOURNAL.

vi

And Organ of the Medical Profession for the Eastern Canadian Maritime Provinces.

SUBSCRIPTION PRICE, \$2.00 PER ANNUM.

Advance subscribers of the "NEWS" can obtain almost any other Journal or Magazine. professional or lay, at a

> SPECIAL REDUCED RATE -

This practically greatly lessens the net price of the "NEWS."

By remitting promptly in advance, the publisher is spared much trouble, and the subscriber is saved the annoyance and sometimes misunderstanding resulting from allowing his subscription to get in arrears.

The Maritime Medical News. HALIFAX, N. S.

MCGILL UNIVERSITY. MONTREAL. -

Faculty of Medicine.

FIFTY-EIGHTH SESSION, 1890-91.

FACULTY:

SIR WILLIAM DAWSON, C.G.M., LL.D., F.R.S., Principal and Professor of Natural History. ROBERT CRAIK, M.D., Dean of the Faculty.

EMERITUS PROFESSORS.

W. WRIGHT M. D., L. R. C. S. DUNCAN C. MCCALLUM, M. D., M. R. C. S. E. G. E. FENWICK, M. D.

PROFESSORS.

ROBERT CRAIK, M.D., Prof of Hygiene and Public Health. G. P. GIRDWOOD, M.D., M.R.C.S., Eng., Prof. of Cheunistry. GEORGE ROSS; A. M., M. D., Professor of Medicine. THOS. G. RODDICK, M.D., Professor of Surgery and Clinical

Surgery.
 WILLIAM GARDNER, M. D., Professor of Gynacology.
 F. J. SHEPHERD, M. D., M. R. C. S., Eng., Professor of Anatomy and Librarian of the Faculty.
 F. BULLER, M. D., M.R.C.S., Eng., Professor of Ophthal-mology and Otology.

R. F. RUTTAN, B.A., M. D., Lecturer on Chemistry.
JAS. BELL, M.D., Lecturer on Clinical Surgery.
WM. SUTHERLAND, M. D., L. R. C. P., Lond., Assistant Demonstrator of Anatomy, and Curator of the Museum.
GEO. W. MAJOR, B.A., M.D., Instructor in Laryngology.
A. D. BLACKADER, B:A., M.D., M.R.C.S., Eng., Instructor in Diseases of Children.

SORS.
JAMES STEWART, M. D., Professor of Materia Medica and Therapeutics, and Registrar to Faculty.
GEORGE WILKINS, M. D., M.R.C.S., Eng., Professor of Medical Jurisprudence and Lecturer on Histology.
D. P. PENHALLOW, B. Sc., Professor of Botany.
RICHARD L. MACDONNELL, B.A., M.D., M.R.C.S., Eng., Professor of Chinical Medicine.
T. WESLEY MILLS, M.A., M.D., L.R.C.P., Lond., Pro-fessor of Physiology.
JAS, C. CAMERON, M. D., M. R. C. P. I., Professor of Midwifery and Diseases of Infancy.

DEMONSTRATORS, INSTRUCTORS, &c.

WYATT G. JOHNSTON, B. A., M. D., Demonstrator of

Pathology. T. JOHNSON ALLOWAY, M.D., Instructor in Gynæcology. F. G. FINLEY, M.D., Assistant Demonstrator of Anatomy. H. S. BIRKETT, M.D., Asst. Demonstrator of Anatomy.

In Diseases of Children. The Colleginte Courses of this School are a Winter Session, extending from the 1st of October to the end of March, and a Summer Session from the end of the first week in April to end of the first week in July. The fity-eighth session will commence on the 1st of October, and will be continued until the end of the following March; this will be followed by a Summer Session, commencing about the middle of April and ending the first week in July. Founded in 1524, and organized as a Faculty of McGill University in 1529, this School has enjoyed, in an unusua degree, the confidence of the profession throughout Canada and the neighbouring States. One of the distinctive features in the teaching of this School, and the one to which its prosperity is largely due, is the provingence given to Clinical Instruction. Based on the Edinburgh model, it is chiefly Bed-side, and the Student personally investigates the cases under the supervision of special Professors of Clinical Medicine and Sur.ery. The Primary subjects are now all taught practically as well as theoretically. For the department of Anatomy, besides a commodious and well-lighted dissecting room, there is a special anatomical museum and a bone room. The other branches are also provided with large laboratory, supplied with thirty-five microscopes; a Pharmacological Laboratory end with modern apparatus; a Histological Laboratory, well adayted for its special work, and associated with it are two "ceulture" rooms, in which the various forms of Bacteria are cultivated and experiments on Bacteriology carried on. Recently extensive additions were made to the building and the oil one entirely remodelled, so that besides the Inaboratories, there are two large lecture-rooms capable of seating 300 students each, also a demonstrating-room for a smaller number. There is also a Library of over 10,000 volumes, and a museum, as well as readury-rooms for the students. In the recent improvements that were made, the comfort of the students was

MATRICULATION.-Students from Ontario and Quebec are advised to pass the Matriculation Examination of the Medical Councils of their respective Provinces before entering upon their studies. Students from the United Stites and Maritime Provinces, unless they can produce a certificate of having passed a recognized Matriculation Examination, must present themselves for the Examination of the University, on the first Friday of October, of the last Fr day of March.

HOSPITALS. -- The Montreal General Hospital has an average number of 150 patients, in the ward, the majority of whom are affected with diseases of an acute character. The shipping and large manufactories contribute a great many examples of accidents and surgical cases. In the Out-Door Department there is a daily attendance of between 75 and 100 patients, which affords excellent instruction in minor surgery, routine medical practice, venereal diseases, and the diseases of children. Clinical clerkships and dresserships can be obtained on application to the members of the Hospital staff. Hospital staff.

EQUIREMENTS FOR DEGREE. - Every candidate must be 21 years of age, have studied medicineduring four six months' Winter Sessions, and one three months' Summer Session, one Session being at this School, and must pass the necessary examinations.

For further information, or Annual Announcement, apply to

JAMES STEWART, M. D., Registrar, Medical Faculty, McGill College.

v

antu

We respectfully call the attention of the Medical Profession to the great value of

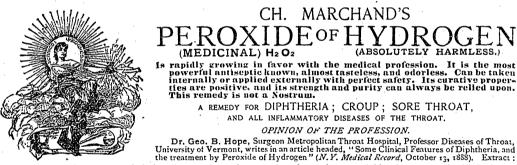
NESTLE'S FOOD AS A DIET

in connection with the successful treatment of Cholera Infantum. It is considered indispensable in this connection by such authorities as Professor W. O. Leube, Sydney Ringer, J. Lewis Smith, Prof. Henoch, C. F. H. Routh, and many others.

Manufactured only at Vevey, Switzerland.

THOS. LEEMING & CO., Montreal, Sole Agents for Canada

LONDON. PARIS. BERLIN. VIENNA. SYDNEY. CALCUTTA. HONG KONG. MONTREAL.



On account of their poisonous or irritant nature the active germicides have a utility limited particularly to surface or open wound applications, and their free use in reaching diphtheritic formations in the mouth or throat, particularly in children, is, unfortunately, not within the range of systematic treatment. In Peroxide of Hydrogen, however, it is confidently believed will be found, if not a specific, at least the most efficient topical agent in destroying the contagious element and limiting the spread of its formation, and at the same time a remedy which may be employed in the most thorough manner without dread of producing any vicious constitutional effect. "Inasmuch as the efficacy depends upon the ozonized oxygen in solution, it has seemed desirable to rely on

"Inasmuch as the efficacy depends upon the ozonized oxygen in solution, it has seemed desirable to rely on the full strength of the officinal preparation of fifteen volumes, especially when used in the fauces, where any slight irritation from its acidity is not apparent. In all the cases treated (at the Metropolitan Throat Hospital), a fresh, standard Marchand preparation of fifteen volumes was that on which the experience of the writer has been based.

"An equally important element is in making the application in such a manner as to produce the most determined effect on the diseased tissues with as little local disturbance as possible. . . . A steady, coarse spray, with an air pressure of twenty pounds or more, will, in a few moments" time, produce a more positive action than prolonged efforts to reach the fauces by means of cotton applicators. . . . How frequently the treatment is to be followed up depends to a considerable extent on the density, as well as the area, of the surface involved. . "

CAUTION.—By specifying in your prescriptions "Ch. Marchand's Peroxide of Hydrogen (Medicinal)," which is sold only in %-lb., %-lb., and 1-lb. bottles, bearing my label and signature, you will never be imposed upon. Never sold in bulk.



Naritime Medical News,

A JOURNAL OF MEDICINE, SURGERY AND OBSTETRICS.

VOL. III.

HALIFAX, N. S., AUGUST, 1891.

No. 8.

් Contents. 🗸 ි PAGE PAGE **ORIGINAL COMMUNICATIONS:** EBITORIAL : Presidential Address of Dr. William Bavard, at the Meeting of the Maritime Medical Association..... 135 Remarks on Monomania. By James T. Steeves, M. D. 142 Retained Foetus and Placenta. By A. D. McGillivray, The Inaugural Meeting of the Maricime Medical Asso-. 147 ciation Sydney, C. B.....-.. SOCIETY PROCEEDINGS : Maritime Medical Association 147 145 CORRESPONDENCE P. E. Island Medical Association 150 SELECTIONS : NOTES AND COMMENTS 151 . 146 152 Bromide in Epilepsy 146 PERSONALS

Original Communications.

PRESIDENTIAL ADDRESS OF DR. WILLIAM BAYARD,

At the Meeting of the Maritime Medical Association, held in St. John, N. B., July 22nd and 23rd.

GENTLEMEN, — Yesterday I had the pleasure of verbally thanking the members of the New Brunswick Medical Society for the honour conferred upon me by being placed in their chair; this morning it is my duty, and it is my pleasure to sincerely thank the members of the combined societies for electing me as the first President of this the Maritime Medical Association. Circumstances prevented me from attending your meeting last year, consequently my appointment was as unexpected as it is flattering, and I accept it as a mark of your confidence and good will.

During my long career it has been my good fortune to have met in consultation many professional men in each Province, and I new declare, as I have many times declared, when called upon to refer to them, that they compare favourably with those in any other locality. Therefore I have reason to be proud to represent such a body of gentlemen.

My gray hairs have doubtless aided my selection, but while my life has been identified with St. John I may claim to be a Nova Scotian, having been born in that Province. I am strongly in accord with those who approve of this union, our interests and our aspirations are similar, combination means power, and what little we possess is individual, none collectively, and I hope that this combination may prove the first step towards that influence which means power.

My second duty is to welcome you to the city of St. John as members of this Associa-For, believe me, meetings of this kind tion. tend to cultivate the heart as well as the head, and to promote good will and genuine brotherhood among their constituent members. They also tend to promote the study of medicine. Our mutual intercourse, criticisms, and discussions, form "at once a school and an ordeal," teaching us to become more rigid observers of the medical phenomena occurring in our practice, more careful in our classification of these phenomena, and more perfect in our deductions from them. I am far in the evening of my life, having been an humble worker in our noble profession for upwards of fifty years, during which time wonderful progress has been made in every department of human knowledge, and we can proudly assert that medicine in all its branches has bountifully shared in that progress. The mechanical inventions of the day have conferred vast benefits upon mankind ; luxuries are within the reach of the poor that were formerly unobtainable by monarchs. But these benefits and luxuries are small when compared with the diminution of human suffering produced by the discovery and application of "anæsthetics," and the saving of life consequent upon the more rational methods which have prevailed, and are daily extending themselves over the whole range of modern medicine and surgery.

Revolving in my mind to find a subject upon which to address you that will command your interest, I think I cannot do better than give a brief epitome of the advances and improvements that have taken place in the theory and practice of medicine and surgery since 1837, when I received from my "alma mater" at Edinburgh, legal authority to kill or cure as best I could. With my degree in my hand I was vain enough to think that I was ready for any emergency : but I was not long at work before I found I had much to learn, and that my real study was only then commencing. Had I rested content with what I then knew, I should not have obtained the confidence you have so kindly reposed in me, or that of those who have trusted me for so many years. I do not mean to imply that we should read all the medical literature that is extant, for when we reflect that it comprises about "one thirtieth " of all that is printed, it could not be accomplished in the ordinary period of a life. But he who wishes to keep abreast of the ever-advancing knowledge of the day, must not be idle.

In 1837 the doctrines of Broussais had spent their force. The disturbing influence produced by Hahneman and Brolon, Gaul and Spurgheim, had come and gone, and men turned from the dogmas of authority to close observation and the study of *facts*. Consequently a revolution has followed in the theory and treatment of many diseases. \mathbf{At} that period the Lancet was in the hands of every practitioner, in daily, and I might almost say, hourly use. To treat a case of inflammatory disease without the abstraction of blood, would have insured censure. But it was not long before observation, guided by the vascular theory of Cohnheim, and the cellular theory of Virchow, taught the medical world that rest, cold or hot applications at certain stages of the disease, together with aconite, opium &c., and supporting diet should take the place of the loss of the vital fluid, and with such results that bleeding is now one of the rare surgical operations, though some contend that its disuse has been carried too far. Milk has largely taken the place of stimulants in the treatment of fevers, and all diseases attended with febrile debility.

Materia medica, with the aid of chemistry and botany, has greatly advanced. Many new remedies have been added to the Pharmacopœa, and some have properly been expunged from it. Experimental research has taught us the therapeutic value of many, others unjustly vaunted, have been dropped, not bearing the test of clinical investigation. In these days of progress there is a rage for new things, and among the rest. for new medicines, but we should pause before we accept the statements of chemists regarding their action, until their toxic effects have been established by bedside experience. And this experience should be carefully weighed, it is not sufficient to quote a number of recoveries after the exhibition of a remedy, we also want a control list of the failures. "observe patiently, experiment cautiously, and generalise slowly." The practitioner of the present day has the means of exhibiting some of the most useful and powerful medicines in a concentrated form, not in the shape of large powders, nauseous tinctures, infusions, and decoctions, but in the form of alkaloids, extracts, elixirs, capsules, &c. We have a valuable list of hypnoties and analgesics, some fulfilling all that is claimed for them, others not. But none of them possess the combined properties of producing sleep and relieving pain equal to opium and its alkaloids. But the unguarded use of them too often causes an unconquerable appetite for, or dependence. upon the drug. It is true Alexander Wood in 1858, gave us by means of his Hypodermic syringe, power in a measure of controlling this baneful appetite, still they with all other hypnotics, should be prescribed with caution.

Modern research has, I may say, established the use of digitalis and strophanthus as heart tonics, the nitrite of amyl and nitro-glycerine in angina pectoris, the salicyl compounds in acute rheumatism, autipyrin and antifebrine as febrifuges. And since 1848 electricity has been much used as a therapeutic agent. Chemical analysis has arrived at such perfection that poisons can be detected in various parts of the body years after death from them. Pathological chemistry is daily adding to our knowledge. Through it and with the aid of the microscope, Pasteur, Tyndall and others have established the fact that living organisms are constantly floating in the atmosphere, and when planted in a genial soil multiply and produce fermentation and decomposition, a discovery which has so revolutionized our

DOCTORS. TO

LIQUID PANCREOPEPSINE

(WM. R. WARNER & CO.)

(TO DOCTORS ONLY.

A REMEDY FOR INDIGESTION.

Containing Pancreatine, Pepsin, Lactic and Muriatic Acids, etc. The combined principles of Indigestion. To aid

Containing Pancreatine, Pepsin, Lactic and Muriatic Acids, etc. The combined principles of Indigestion. To aid in digesting animal and vegetable cooked lood, fatty and anylaceous substances. Doss.—A tablespoofful containing 5 grs. Pepsin, after each meal, with an Aperient Pill taken occasionally. This preparation contains in an agreeable form the natural and assimilative principles of the digestive fluids of the stomach, comprising Pancreatine, Pepsin, Lactic and Muriatic Acids. The best means of re-establishing digestion in enfected stomachs, where the power to assimilate and digest food is impaired, is to administer principles capable of communicating the elements necessary to convert food into nutriment. The value of Liquor Pancreopepsine in this connection has been fully established, and we can recommend i with confidence to the profession as superior to pepsin alone. It aids in digesting animal and vegetable cooked food, fatty and anylaceous substances, and may be employed in all cases where from prolonged sickness or other cluses, the alignmentary processes are not in their normal condition.

RHEUMATISM.

Elixir Salicylic Acid Jomp.

(WM R. WARNER & CO.)

(TO DOCTORS ONLY.)

This preparation combines in a pleasant and permanent form, in each fluid drachm, the following : B Acid. Salicylic, (Schering's), grs. v. grs. i³. Potass. Iodid., - grs. iss. Tr. Gelseminum, - gtt. i. gtt. i.

So prepared as to form a permanent, potent and reliable remedy in

GOUT, LUMBAGO, ETC RHEUMATISM,

This preparation combines in a pleasant and agreeable form :- Salicylic Acid, Cimicifuga, Gelseminum, Sodi Bi-Carb, and Potass. Iodid, so combined as to be more prompt and effective in the treatment of this class of diseases than either of the ingredients when administered alone. This remedy can be given without producing any of the 'unpleasant results which so often follow the giving of Salicylie Acid and Salicylate of Sodium, viz., gastric and intestinal irritatation, nauses, delirium, deafness, nervous irritability, restlessness, and rapid respiration; on the contrary, it gives prompt tells: from pain, and quiets the Elixir Salicylie Acid Comp. has been extensively used in private practice for several years with almost unvarying success and better results than any other mode of treatment yet suggested. It is a matter of great satisfaction to us to be able to place before the medical profession a remedy so effectual in the cure of one of the most stubborn classes of disease.

cure of one of the most stubborn classes of disease.

The dose is from a teaspoonful to a dessertspoonful, and increased as necessary to meet the requirements of the case. Each teaspoonful contains five grains of Salicylic Acid.

Elixir Salicylic Acid Comp. is put up in 12-oz square bottles, and may be obtained from Druggists everywhere.

SCROFULA.

TOLACCA

(WM. R. WARNER & CO.)

(TO DOCTORS ONLY.)

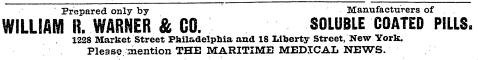
ALTERATIVE, RESOLVENT, APERIENT, TONIC

Confosition :--Phytolacca Decandra, Stillingia, Salvatica, Lappa Major, Corydalis Formosa, aa grs. vi. Xanthoxylum Fraxineum, Potassii Iodidum, Cascara Sagrada, aa grs. ij, in each dessertspoonful.


Syr. Phytolacca Comp., the confosition of which has been given to the profession, has been known and used by physician, myself and others of my acquaintance, and found superior to other alterative compounds now in usc. It has been used with great success in the treatment of Lupus, Herpes, Psoriasis, Arne, Glandular Enlargements, Strumous, Affections, Grannular Conjunctivitis and Eczema. As a remedy for Syphilitic Discases of the skin and mucous membranes it has proved to be specially valuable in my hands in a large number of cases where all the usual remedies had failed to improve their condition, and when Syr. Phytolacca Comp. was administered the improvement was very prompt and

satisfactory, It will be seen that Syr. Phytolacca Comp. contains the best alterative remedies now in use, and that they are so It will be seen that Syr. Phytolacca Comp. contains the best alterative remedies now in use, and that they are so combined as to make a permanent and agreeable preparation that can be administered to children or persons with the most delicate stomach.

I usually prescribe it in doses of a teaspoonful, which may be increased to a tablespoonful four times a day, the frequency of the dose to be diminished if bowels become too active. CHARLES W. BROWN, M. D.



vii



Please mention THE MARITME MEDICAL NEWS.

ARTIME .

ideas of the causes of many diseases as to justify the belief that in the near future we may be able to combat diseases now classed as incurable.

Ingenious mechanical inventions have greatly assisted us in the diagnosis of diseases. The vaginal speculum and the stethoscope were in use in my early days. The opthalmoscope, foreshadowed by Babbage in 1847, and perfected by Von Helmholtz in 1851. stands pre-eminent as having given us a knowledge of the secrets of the eye. It has taught the oculist that he is not now obliged to class a number of deep-seated diseases of that organ under the head of "Amaurosis." a condition where the patient saw nothing, and the doctor also nothing. The microscope has vastly aided experimental research. Through it Virchow worked out the cellular pathology. The germ theory of disease owes its existence to it and chemistry. The blood and almost all of the tissues, secretions and structures of the body are being daily studied through it, with advantage. Indeed, that instrument has become as necessary to the practitioner of the present day as was the lancet in my early day. The laryngoscope, the otoscope, the endoscope, with many others, followed in quick succession. The thermometer, first introduced by Bourhaave, was little used until the clinical researches of Traube in It will now be 1856, established its value. found in the pocket of every medical practitioner. The incandescent electric lamp, recently devised by Stein, of Moscow, as an anodyne, is claimed by him to have produced almost "magical results" by reflecting the light upon the pained part.

The most distinguishing features of the period under review, from 1837 to 1891, have been Ancesthetics, Antiseptics, and the Germ Theory of disease. The brilliant discovery enabling the surgeon to wrap his patient in a painless sleep while subjected to the horrors of the operating table, is one of the greatest blessings ever conferred upon It is also a boon to the operator, mankind. whose feelings are no longer harrassed by the wailings and suffering of his patient. He can now perform his work with calmness and deliberation, thereby ensuring a happier result. Indeed, this power has paved the way to surgical operations, the performance of which would have been considered criminal prior to the discovery. Most of you are too young to have passed through the ordeal to which I allude; I can call to mind instances, where more than one was required to hold

the sufferer, and his cries could be heard in the street. Though we occasionally witnessed the display of the "lion heart." When removing a man's arm at the shoulder joint, he ground his teeth shockingly. I asked him why he did so ? he looked at me coolly and said, "well, Doctor, which shall I do, grit my teeth or squeal? I said to him, by all means grind away. The effort to deaden pain when under the surgeon's knife, can be traced to remote antiquity. Various anæsthetics were suggested, but none of them could be relied upon to produce the effect required. Sir Humphrey Davy was on the verge of a discovery when he inhaled "nitrous acid gas" for tooth-ache. But it was reserved for Morton, a dentist in Boston, who, in October, 1846, by his courage and perseverance established the fact that " Sulphuric æther " tulfilled nearly all the require-The next year Sir James Simpson ments. introduced "Chloroform," which, on account of its small bulk, its pleasant flavour, and its rapid effect, soon superseded the use of "Sulphuric ether" in England and largely on the continent of Europe. But recent experience, establishing the fact that the deaths from chloroform are far more numerous than those from æther, has produced a reaction in favour of æther. This is so marked, that when in London in 1874, I saw nothing but chloroform used as an anæsthetic in the hospitals; when there 5 years ago, I did not see chloroform used once.

The cause of death from the administration of anæsthetics is a vexed question. The members of the Hyderabad commission contend that under chloroform the respiration always fails before heart syncope appears; hence the breathing should be watched, not the pulse. Others contend that the heart may and often does fail first. If it were established that the respiration always failed first, it would greatly relieve the mind of the anæsthetist, for by artificial respiration he would generally save his patient. If the heart fails first, he is almost powerless. That deaths take place with little or no warning to the anæsthetist, while every precaution has been observed, is a fact and a source of anxiety to him. Consequently he is justified in asking the question, which is the best and safest anæsthetic to be selected ? and what rules should govern its exhibition.

There are various anæsthetics in use, chloroform, æther, methylene bichloride, A. C. E. mixture, ethyl bromide, and nitrous oxide. The first may be selected for prolonged operations, the last two for brief ones. Before making a selection I may say a word about the comparative mortality from chloroform and æther, the two anæsthetics in common A recent report to government in Paris use. gives the mortality from chloroform as 1 in 1236, and that from æther as 1 in 13581. During the last 3 years 41 deaths have been reported in England from chloroform, and 3 from æther. Surgeon-major Lawrie informs us that he has given chloroform 40,000 times in India without a death from it. The climate must influence the mortality, or he is a very fortunate man. It has been contended with much force that chloroform should be given to children, to aged people, to alcoholics, to excessively obese persons, and in operations where the actual cautery is employed. In all other operations I think it decidedly safer to make use of æther. Knowing that deaths may take place during the exhibition of anyanæthetic, the anæsthetist cannot be too careful, his finger should be ever on the pulse and his eye on the breathing. Neglect of this precaution has doubtless caused many deaths. The moment he detects heart failure he should 'remove the anæsthetic, -should the breathing fail do the same, draw out the tongue and resort to artificial respiration. Every thing about the patient should be loose, he should lie in a horizontal position, and preferably on his back, and his stomach should contain little or no food. On no account should be be allowed to inhale the drug while struggling. If forced upon him when taking a deep inspiration, he may receive into the lungs a poisonous dose. 1 wish to emphasize this precept. Though this precept has been recently combatted by Dr. Kirk of Glasgow, who declares that the anæsthetist should use the drug freely, and contrary to the general belief, he accepts pallor as an indication for more chloroform. And the operating surgeon should never administer the anæsthetic; he cannot watch its effects and do his work.

When Hippocrates recommended that wounds should be dressed with water having been previously boiled, he foreshadowed the antiseptic treatment. But it must be acknowledged that the "germ theory" of disease, gave rise to the brilliant experiments and teachings of Sir Joseph Lister, which have so revolutionized the treatment of wounds. For however much his theory and the details of his system may be disputed, it must be acknowledged that the mortality from wounds has been vastly lessened as a result of his

Believing that putrefaction in teaching. wounds is caused by the germs that are constantly floating in the atmosphere, he devised a system to exclude the access of air from them, to drain them, and to disinfect every thing that can come in contact with them. While his antiseptic theory dominates surgical practice the world over, and the great necessity for thorough cleanliness, sterilizátion of hands, instruments, field of operation and dressings is universally recognized, there exists a wide difference of opinion as to the means of sterilization. The approved antiseptic of to-day may be superseded to-morrow. Sir Joseph has recently given us a new one, in the double evanide of mercury and zincincorporated with starch.

Every surgeon of experience must have seen wounds heal by what is called the "first intention," prior to the introduction of the antiseptic treatment of them. I can call to mind instances after amputation of the thigh, excision of the breast, and the operation for strangulated hernia, in which not a drop of pus was seen. Nor is it contended that microbes have not been found in wounds under antiseptic dressing, but this is largely the exception to the rule. The germ theory of disease inaugurated by Pasteur, Tyndal and Carnot, and made practically applicable to the therapeutic treatment of disease by Pasteur, Lister, Koch and others justifies the belief, that in the near future brilliant results. will be achieved. It has been contended, and I think justly, that many diseases are caused by certain bacilli. While the microbe of rabies has not been discovered, Pasteur, working upon that line, " by the inoculation of attenuated virus of the rabies," has, it is claimed, reduced the mortality of that dread disease from 15 per cent to 1.36 per cent.

Koch, the discoverer of the tubercle-bacillus of consumption, and the comma-bacillus of cholera, working upon the line of Pasteur, has recently startled the world with his "remedy for tuberculous diseases," which consists of "a glycerine extract from pure cultivations of the inhercle bacilli," a brownish clear liquid insoluble in alcohol, which must be largely diluted and given hyppodemically. The dilution recommended makes the dose so infinitesimal and gives it such a Hahnemannic ring, as to sorely tax one's credulity. But from authentic sources we have the statement that between 3 and 6 hours after its introduction under the skin, the following symptoms appear,-pain in the limbs, nausea, exhaustion, inclination to cough, followed by ague,

vomiting, rapid and difficult breathing, increased frequency of pulse, and rise of temperature,-these symptoms last about 12 hours, followed by more or less lassitude for a few days. It is asserted that this reaction is sometimes so great in tuberculous individuals as to cause death. But when introduced under the skin of one having no tuberculous bacilli, little or no reaction follows. Hence if their statement should prove correct, we may hope that it will aid in forming our diagnosis in the early stage of tuberculous It is claimed that it does not kill disease. the germs, but acts only upon living tuberculous tissue which it kills, thereby driving the germs from the tissue or starving them. It is asserted by some good authorities that "its power over lupus is almost marvellous and beyond precedent." Virchow on the other hand declares that "there has not been a single case proved of tuberculosis having been cured by the remedy." The doubt regarding its employment in pulmonary tuberculosis is more strongly expressed. In the face of such statements, time and experience alone can decide the question

Tuberculosis being the most terrible of all diseases, standing second as the cause of mortality, and killing annually one-seventh of the human race, it is not surprising that the hopes and fears of mankind induced the acceptance of Koch's announcement with rapturous applause. It is true that the mortality from phthisis in England declined since 1847, 31 per cent.-this may, in some measure be attributed to improved sanitary measures, and perhaps assisted by the just belief in its contagion, still 44,284 persons died from it in 1888, and 18,434 from all other tuberculous diseases. Hence if half that is claimed for his "remedy" should be fulfilled, the name of Koch should stand beside that of Jenner. I may also refer to Pasteur's treatment of anthrax, fowl cholera and diseased silk worms, as illustrations of what may be expected from a knowledge of germ causes of disease.

Surgery owes its recent progress largely to anæsthetics and antiseptics. Prior to 1870 the surgery of the brain was confined to external traumatic lesions. It is true the trocar had been occasionally used in hydrocephalus, but the interior of the cranium was a "dark continent" which none dare explore. It is widely different in the present day. Aided in his diagnosis by the sensory and motor phenomena locating the lesion, the surgeon does not hesitate to open the cranium

and remove tumours, matter and extravasated blood. He also taps the mastoid cells for the removal of matter. The same may be said regarding diseases and injuries of the spinal column. The successful operations of Macewen, Horsley, Godlee &c., are examples encouraging us to follow in their line. Ophthalmology has largely advanced. With the aid of cocaine and improved instruments the various operations upon the eye are more easily and more successfully performed. Coming to the throat we have intubation of the œsophagus and intubation of the larynx, as a substitute for tracheotomy and œsophago-The larynx has been successfully tomy. removed. Many cases of tuberculosis of the larynx have been cured by the application of lactic acid and curetting. New and improved tracheotomes have much assisted the surgeon in the operation for tracheotomy.

The advance in thoracic surgery has been remarkable. The aspirator has enabled us to remove fluids from the pleural cavity and even to invade the "citadel of life" by penetrating the pericardium with its needle. Portions of necrosed ribs, sternum and lung have been successfully removed, the surgeon irrigating the cavity of the pleura with antiseptic solutions.

When we turn to the surgery of the abdomen, it is there that the greatest success has followed the knife of the modern surgeon. It is true that McDowall in 1809, opened the road to ovariotomy, having operated up to 1830, 13 times with a mortality of 7. But he had few followers until Sir Spencer Wells in 1858 commenced his series of cases, having up to 1884 performed the operation 1000 times, with 231 deaths. It is now practiced in every civilized country in the world, yielding about 75 per cent of recoveries, instead of a mortality of 50 per cent as formerly. The surgeon no longer dreads the effect of his knife upon that delicate membrane, the peritoneum. Indeed he attacks every viscus in the abdomen with it. He opens the gallbladder for the removal of calculi, and even Portions of the liver extirpates that organ. have been successfully removed. He does not hesitate to open the stomach for digital divulsion of the cardiac, or pyloric orifices for the removal of foreign bodies, to cut open the pylorus for cicatricial stenosis of that passage; or with the aid of Senn's decalcified approximation bone plates, he creates an artificial connecting canal between the jejunum and the stomach. He has successfully removed 22 inches of the colon. He does not hesitate

to resort to the knife for the removal of matter within the cavity of the peritoneum. The kidney and the spleen have been successfully removed. The radical cure for hernia is one of the modern operations. Gunshot wounds, penetrating the viscera of the abdomen, yielded a mortality of 85 per cent, until it was reduced by early laparotomy to 25 per cent.

Lithotrity was a novelty in my early day, but Sir H. Thompson by removing the calculus at one sitting, with the aid of Bigelow's aspirator, has established it as the operation for all stones of less weight than two ounces. He has also revived the "supra-pubic" operation for large calculi and for the removal of vesical tumours. Uterine surgery has kept The surgeon does not pace with the rest. hesitate, should the existing disease demand it, to remove the wound with its appendages. The ovaries, I fear, too often come under his He has the advantage of improved knife. supports for the various displacements of the The operation for "vesico-vaginal uterus. fistula " should be named as a modern improvement, and the galvano-caustic battery has been brought to his aid. While portions of the nerves had been removed for the relief of neuralgia; nerve-stretching, nerve-grafting and suturing their ends when they have been divided, had not been done in my early day. Also skin-grafting and tendon suturing.

Formerly the tourniquet was the instrument used for arresting hæmorrhage during amputations. As a consequence the blood contained in the removed limb was lost. Esmarch's bloodless method is now generally adopted, though it is contended that it causes sloughing of the flaps and secondary hæmorrhage, by unnaturally augmenting the blood in the body. Simpson's acupressure needle has not accomplished that which was claimed for it. Hot water has taken the place of cold as a hæmostatic. The drainage tube is another improvement. Sayre's plaster jackets and the various mechanical appliances devised by him and others for the support of the diseased spinal column are well worthy of mention. Orthopœdic surgery has made great strides. The excision of joints, especially that of the hips—so popularized by Sayre as a substitute for that formidable and fatal operation, the removal of the entire limb, with its mortality of 60 per cent, while that of the removal of the joint and leaving a tolerably useful limb, is about 20 per cent, and the subcutaneous divisions of tendons is worthy of mention.

And now, gentlemen, it may be asked, what has this progress in medicine and surgery done towards lessening the general mortality? for it will not be disputed, that upon the saving of life and human suffering, depends the value of our work. The mortality in England has steadily decreased since 1841; it now stands between 21 and 22 per 1000. In some towns, as for example, in Hastings in England, it has recently been quoted as low as 11 per 1000. The death rate in the army in England is only two-fifths of what it was before the Crimean war, in India one-third, and in the West Indies onetenth. The span of individual life for women in 1854 was 41.9; for males 39.9. Now it is for women 45.3, and for men 41.9. This is largely due to the various sanitary laws that have been enacted since that period, and to the better observance of those laws. While the enforcement of them at first caused more or less friction, communities are being educated to the fact that it is more costly to provide for sickness, than to prevent it. But when we give credit to the observance of sanitary laws, we must bear in mind that those laws emanated from the workers in the medical profession. And when we investigate further, we find that the laws would be a dead letter upon the statute book, were it not for the gratuitous support given by that body, there fore we are justified in arriving at the conclusion that to them belong nearly all the credit.

Let me remind you of "ovarian dropsy," a disease which runs its fatal course in a very large majority of cases, without operation, in from 2 to 5 years. Here we have an example of the triumph of modern operative surgery, now 75 per cent are saved, and it has been computed that in Great Britain and the United States alone, ovariotomy has within the last 30 years directly contributed more than 30,000 years of active life to women, all of which would have been lost, had the operation never been performed. Every successful operation upon the brain may be credited as having saved a life. Very many lives have been saved by modern thoracic and abdominal surgery, also by the excision of the hip joint instead of that fatal and formidable operation for the removal of the entire limb. The antiseptic treatment of wounds with the observance of hygienic laws, have reduced the mortality from amputations, 20 per cent. The same may be said of all serious wounds.

That devastating scourge, typhus fever, consequent upon over-crowding, impure air WYETH'S SYRUP

— **OF** —

HYDRIODIC ACID.

This Syrup is an excellent preparation for the exhibition of Iodine, on account of its non-irritating qualities and the readiness with which it gives up the Iodine when taken into the stomach.

HYDRIODIC ACID, HI.,

is composed of 126.6 parts of Iodine and 1 part of Hydrogen, or each 100 parts contain 99.22 parts of Iodine and .78 parts of Hydrogen; these elements have such a light affinity for each other that the acid is quite readily decomposed, and as heat and light cause this decomposition, it is very important to

Keep this Syrup in a COOL, DARK PLACE; it should also be CORKED tightly.

If it develops a red color the decomposition has begun, and the Syrup is unfit for administration.

Each fluid ounce of this Syrup contains 6.675 grains Hydriodic Acid, which represents 6.66 grains Iodine, or is equivalent to 8.69 grains Iodide Potass.

This Syrup will be found to produce very good results in the treatment of Hay Fever, Chronic or Acute Rheumatism, Lupus, Asthma, Catarrh, Pneumonia, Goitre, Eczema, Scrofulous Diseases, etc.

REDUCED.

We have reduced the price of Wyeth's Syrup of Hydriodic Acid as follows

 Per Demijohn, 28 fl. oz.
 from \$ 8.00 to \$5.00

 Per Winchester
 from \$ 5.25 to 3.50

 Per doz. Bottles, 16 fl. oz.
 from 14.00 to 9.00

DAVIS & LAWRENCE CO.,(Lim.)

General Agents,

MONTREAL.

Please mention THE MARITIME MEDICAL NEWS.



x

Sugar-Coated Compressed Tablets of

FREE PHOSPHORUS

AND ITS COMBINATIONS.

The medicinal value of Phosphorus has long been recognized by all therapeutists. By them, it has been regarded as one of the most important and powerful general stimulants and excitants in our *Materia Medica*.

It forms an important constituent of nervous tissue and has for many years been employed in cases of nervous debility, neuralgia, wakefulness, paralysis, locomotor ataxia, and impotency,—it acts as a powerful and general stimulant to the venereal organs. Perhaps there is no remedy more generally applicable to all diseases attended with prostrations of the vital powers, in sexual exhaustion, in failure of mental powers from similar causes; and in all forms of exhaustion of the nerve centres, when no organic lesion has occurred, its value seems unquestionable.

Phosphorus has not, however, met with that general favor from medical men it so richly deserves, on account of the difficulties of administering it, and the uncertainty of results from many of the various compounds and preparations offered, their liability to become inert in time, and the irritation and distressing effects often attending their use through careless manipulation. We can assure our friends of the profession that in **Wyeth's Sugar-coated Compressed Tablets**, each and all of these objections have been overcome, and as now presented to them, afford a means of administration not before equalled—not only as regards their convenience, permanency, and freedom from irritating after-effects, but also the absolute accuracy, of dose, speedy solubility, and therapeutical excellence.

The following list embraces, not only **Wyeth's Tablets of Free Phosphorus** of varied proportions, but also its combinations with various other vehicles that have from time to time, and from emment sources, found much favor with physicians :

	P. 100
Per 100	Per 100
Wyeth's Pill Phosphorus, 1-100 grain \$0.30	Wyeth's Pill Phosphorus et Ferri et Quin. et Strychnia 75
" Phosphorus, 1-50 grain 30	Phosphorus 1-200 grain, Ferri Carb Sacch. 1-2 grain,
" " Phosphorus Compound 35	Quinia Sulph, 1-2 grain, Strychnia 1-60 grain.
Phosphorus 1-100 grain, Extract Nux Vomica 1-6 grain.	Wyeth's Pill Phosphorus et Ferri et Quinia Sulph 75
Wyeth's Pill Phosphorus Compound et Ferri 50	Phosphorus 1-200 grain, Ferri Carb Saech. 1-2 grain,
Phosphorus 1-120 grain, Ferri Carb, Sacch. 1 grain,	Quinia Sulph, 1-2 grain.
Extract Nux Vomica 1-8 grain.	Wyeth's Pill Phosphorus et Ferri et Quinia Sulph. Comp. 95
Wyeth's Pill Phosphorus et Damiana Compound 60	Phosphorus 1-100 grain, Ferri Carb Sacch. 1 grain,
Phosphorus 1-100 grain, Extract Damiana 1-2 grain	Quinia Sulph, 1 grain, Acid Arsenious 1-50 grain.
Extract Nux Vomica 1-8 gr. Ferri Sulph, Exsic 1-2 gr.	Wyeth's Pill Phosphorus et Ferri et Quinia Sulph.
	Compound et Strychnia
Wyeth's Pill Phosphorus et Ext. Coca Compound 80	Phosphorous 1-100 grain, Ferri Carb Sacch. 1 grain,
Phosphorus 1-100 grain, Extract Coca 1 grain, Extract	Quinia Sulph, 1 grain, Acid Arsenious 1-50 grain,
Nux Vomica 1-4 grain, Vallet's Mass 1 grain.	Strychnia 1-60 grain.
Wyeth's Pill Phosphorus et Ext. Coca Comp. et Quinia., 1.00	Wyeth's Pill Phosphorus et Ferri et Strychnia 45
Phosphorus 1-100 grain, Extract Coca 1 grain, Extract	Phosphorous 1-150 grain, Ferri Carb Sacch. 1 grain,
Nux Nomica 1-4 grain, Vallet's Mass 1 grain, Quinia	Strychnia 1-60 grain.
Sulph, 1-2 grain.	Wyeth's Pill Phosphorous, Nux Vomica et Damiana 60
Wyeth's Pill Phosphorus et Ferri	Phosphorus 1-100 grain, Extract Nux Vomica 1-8 grain,
Phosphorus 1-100 grain, Ferri Carb. Saech. 2 grains.	Extract Damiana 1-2 grain.
grans, 2 Sacon 2 grans.	and a community of the second se
	$\Box X \Box \Box$
	ENCE CO., (Lim.)
Montreal, Canada. Gene	eral Agents for the Dominion.
Multical, Vallaua. Uelle	Tal Agents for the Dominion.

Please mention THE MARITIME MEDICAL NEWS

and contagion, with its mortality of 40 per cent, has been very nearly banished, since Sir Wm. Jenner in 1840, pointed out the difference between it and typhoid fever, and the mode of guarding against it. The present death-rate from fever in England amounts to about 385 per 1000 of all deaths, formerly it was 539. The death-rate of women in London from child-birth and its consequences, is onethird of what it was 50 years ago.

Without going into further detail, I think enough has been shown to justify the claim, that to the medical profession belong the credit for annihilating pain when under the surgeon's knife, for largely reducing the mortality from surgical operations, and for lessening the general mortality; results, which in their effects upon the well-being of mankind, have never been equalled by any body of men. Men, who contrary to their pecuniary interests, are ever found initiating and supporting modern reforms which aim at the prevention of disease, pointing out the consequences of intemperance, improper hygienic surroundings, and other transgressions of In fact, devoting their lives nature's laws. to the benefit of their fellow-men, and nobly giving any discovery they may make to the world, asking no reward save "Heaven's well-done"; and I would not have it It is well that the charm of the otherwise. profession lies in the variety of its work, in the sympathy for the sick and in the scientific interests in its pursuits, not in the shadowy But it may be asked prospect of honours. why the doers of all this good have received and continue to receive such scant recognition from the State, and I may add, from those who are daily reaping the benefit of their work, and who accept the gift as a right, ignoring or forgetting the donor? Indeed, were he to retain any discovery he might make, for his individual benefit, he would be "soundly denounced." This neglect has been exemplified in our own little province. It is not long since I, with other medical men, signed a request that a worthy physician in the North, should take the place of a senator who had recently died in that district. Our request was " tabled," notwithstanding there is not a member of the profession in the senate, from this province. It is true that the doctor had not been made eligible for office by rejection at the polls.

Let us contrast their position with that of a general commanding British soldiers, and directing them against a semi-savage horde, himself keeping without the range of shot or

shell-killing hundreds to avenge some wounded pride, or to satisfy some craving demand; he receives the thanks of Parliament, is presented with a large donation in money, and created a lord or an earl. While a "Jenner" who, it is estimated has saved more lives than have been destroyed by the sword and gun-powder since the time of Marlborough,-received no mark of distinction It is true the paltry sum of $\pounds 10,000$ was voted for him, and 40 years after his death a mouument was placed in Trafalgar Square to his memory, but with shame be it said, it has since been relegated to an obscure corner at the far end of the Serpentine, to be admired by nurse-maids engaged in keeping erratic children from falling into its stagnant water,-a disgrace to the nation claiming the honor of his work. Again, compare the work of the general with that of Simpson, Lister, Wells and others, whose highest distinction has been a baronetcy, and then only when they had private means sufficient to support the title. The clergyman has the bishop's mitre, the lawyer the bench, as a goal looming in the distance. The medical man has no such goal to stimulate his ambition, yet he perseveres in his good work, and I maintain that he is equally deserving.

It may be asked, what is the remedy for this state of things? I think we have the remedy in our own hands,-by combination, by a determination to stand shoulder to shoulder, by strictly observing that golden. rule, "to do to our conferes as we wish our conferes to do to us, by sinking all differences of opinion for one grand object, the elevation of the standard of our profession, so that when we speak, our united voices may carry weight in the community. The members of the profession in the army and in the navy have shown us a good example, by such action they have obtained large concessions from the government. Differences of opinion will exist, but in 90 cases out of 100, an explanation of five minutes between men wishing to act honorably, will heal the breach and silence that odious remark "Doctors differ."

In conclusion gentlemen, let me say to you that I have by no means exhausted my subject; it covers such a wide field that the time allotted me will only permit a sketch, but I hope enough has been said to remind you that the science of medicine has kept pace with other sciences in the march of improvement. Accept the concluding remarks, not necessarily a part of my subject, as expressions from one, who though "his day is far spent," sincerely wishes to see his profession take the position it should command, and hopes that every member may continue to deserve the eulogium passed upon the "good physician" by our aged confrere, poet and philosopher, Oliver Wendell Holmes, who is alike an honor to the profession and to the country claiming him as her son.

REMARKS ON MONOMANIA.

BY JAMES T. STEEVES M.D., Supt. Asylum for the Insane, Fairville, N. B.

There are perhaps few terms or words in the English language better known, or more clearly understood than the word Monoma-It is derived, as explained by the nia. student, from monos (single) and mania (madness), and construed by the whole world for many years past to mean Insanity in which the subject was at fault mentally only in a single line of thought, or upon a limited group of subjects. It has been designated Partial Insanity, in contradistinction to General Insanity, in which class the incoherence is complete or practically so. It has been allowed by general consent to have a signification a little wider than its philological derivation, by strict or narrow lines, might indicate.

Notwithstanding these facts concerning this innocent and popular word, you will be surprised to learn that there is a scientific onslaught being made upon it with the avowed object of blotting out its very existence—a herculean task, I trow.

But in the language of Dr. Walter Channing, and quoted by a no less distinguished authority than Clarke Bell himself, it, that is, monomania, has already been relegated by the Saratoga Conference to brackets. What sort of a purgatorial region that is we are not informed, but we are told by the same authority in prophetic language that its next abode will be in oblivion—lost !

It is perhaps bold to give expression to the thought, but I fear that the good doctor's prophecy may miscarry, and it occurs to me that it might so happen that this much abused term may survive in prose and song, as also in law and medicine, many long years beyond the period when some of its warlike pursuers have passed the stage of relegation to brackets, and on to that other stage named by Dr. Channing.

As stated at the outset this term is distasteful and objectionable to a large number of alienist physicians, and many authors in this department of medicine have so expressed themselves.

Dr. Blandford, in Quain's Medical Dictionary, says: "This term Monomania is falling into disuse on account of its vagueness, and because it has been employed by various writers to denote different kinds of insanity. Some have used it to denote an insanity which is indicated by some one particular delusion, the mind remaining clear on every other point. Others mean by it an affective or impulsive insanity, the essence of which is the absence of delusion and the socalled integrity of the intellectual portion of the mind."

This setting forth of the situation may seem conclusive against the use of the word, but on the other hand to the authors and thinkers who applied this term Mono, it did seem applicable to different kinds of insanity, inasmuch as in both classes they possessed the distinctive quality of the mono or partial. The one class having the peculiar delusions affecting the intellect, and the other the emotions, with apparent integrity of the intellectual portions of the mind.

Philosophically it may be true that there is a unity in the operations of the different faculties of the mind, and that one cannot be disturbed without affecting more or less the others, still this is not conclusive.

Professor Verga subdivides monomani^a into two classes, intellectual and emotional, affirming his adhesion to the doctrine that there is a mono-intellectual insanity and also a mono-emotional insanity.

Within a recent period the term Paranoia has been substituted to a considerable extent. for that of monomania especially by younger-But, as Dr. writers on mental diseases. Parsons claims, the objections to the term. Paranoia as a substitute, are as forcible and strong as to the use of the term Monomania itself, because if the meaning of Monomania is too narrow for the purpose required, that of Paranoia is too broad, and he adds that the term is too definite for the designation of something different from its evident meaning, viz. : distraction, craziness, insanity, (para, contrary to, and nous, understanding,) Paranoia, as the synonym of folly, retains its original signification and has nothing in common with the meaning to be conveyed by the term Monomania.

Ewell, in his late work on medical jurisprudence, appears to think that this substitution is a settled question, as witness the following definition : Monomania, says he, as it has hitherto been called, or Paranoia, is a chronic form of insanity, based on an acquired or transmitted neuro-degenerative taint, and manifesting itself in anomalies of conceptional sphere which, while they do not destructively involve the entire mental mechanism, d(en)ominate it.

It has been proposed by some able European continental authorities to bracket monomania and use instead the term Chronic Delirium. How the adoption of such a proposition would help existing complications I am not advised, nor am I able to conjecture

Dr. Hack Tuke, a famous alienist writer, objects to the use of the term monomania. He expresses the wish heartily that the word had never been introduced into the psychological nosologies. One is tempted to suggest that it had been better to wish that no such malady had ever been introduced to mankind; the realization of such a wish would have accomplished much more good, and have more effectually done away with the confusion and perplexities complained of. Dr. Tuke objects on etymological grounds, and because of the various morbid mental conditions it is made to include by different writers, also on account of the confusion that ensues.

Dr. Pliny Earle objects upon almost identical grounds. He writes, "I would reject the term Monomania chiefly because, 1st. I have never seen a case in which the delusion was confined strictly to one subject, although I have seen many in which it was limited to a class of subjects, or to one central subject and all or many other subjects related to, or connected with it; and 2nd, because it has been extensively used in this country, as a cover for cases not only of Delirium Tremens and Alcoholism, but in a multitude of instances of habitual inebriety." If, we dared to utter a thought out of consonance with the expressed views of so distinguished an authority as Pliney Earle of Northampton, we might suggest that the logic of his 2nd. because is new as well as difficult of comprehension-because forsooth the respectable mantle of Monomania is stolen to hide the stains of the inebriates and paroxysmal drunkards Monomania must suffer itself to be put to death.

Another famous alienist writer of large and extensive experience, writing upon the subject of Monomania made the following, parhaps I might say, extraordinary statement viz. : "that the objections to the term Monomania are such that many physicians engaged in the care of the insane do not use the term at all." I submit with deference, whilst Dr. Parsons doubtless expresses his honest convictions from his own experience, that he gives alienist physicians credit for a reticence upon the subject of Monomania to which they are not entitled.

From my not very limited observation it is a favorite theme—partly because of the claim of ambiguity urged against its use the severe criticisms upon the term generally, and especially because of the great interest that attaches to certain of the subjects of this malady, now much spoken of under this new synonym Paranoia; well known examples of this class are Guiteau, Louis Riel, Harvey, Dailev, &c., &c., also individue's who are said to have "a screw loose," o. "are cracked," who "are all right except."

It is noteworthy that Dr. Parsons waives if he does not ignore the objections made by Drs. Hack Tuke and Pliny Earle; for he says that the objections to the term, however, do not lie in the fact that its literal meaning, and the signification attached to it by learned writers on the subject, fail to correspond, but in the fact that its literal meaning is so well defined and so easily understood, that it involves within itself an idea at variance with its real scientific meaning; and hence that its literal meaning is understood, instead of the real one, by most persons who see or hear the term.

The eminent Clark Bell, Esqr., editor of the Medico-Legal Journal, President of the Medico Legal Society of New York, &c., has recently submitted through the Medico-Legal Journal an able review on the subject of monomania; he quotes the opinions of many able writers on the subject, and he arrives at the conclusion that the disease, or rather the term for the disease under consideration has forfeited its right of existence-or more correctly that it never had the right of a birth or a christening, and therefore that it must suffer death. For he says, "From what has been said it is quite apparent that the term monomania should be dropped (the italics are ours) from the nomenclature of mental diseases."

This apparent finale of the whole matter presented by Mr. Bell may be conclusive ; it may be that the extinction of the term from psychological nosalogies may avoid the many perplexities that are consequent upon its presence; it may be that it is practicable to include under other terms with less objectionable features all the physical conditions now attempted to be compassed by the term Monomania; and it may be possible to coin a new term that will not have the same possibilities for evil and misunderstanding.

But upon these questions there remains a reasonable doubt. For the term has been so thoroughly interwoven, not only in medical and legal literature, but in the prose and verse of English writings that its extinction is well-nigh impossible.

From a purely medical point of view, and possibly from a medico-legal point, its expulsion from classification in mental diseases may be a boon—especially in the decision of medico-legal questions—not, however, without the full consent of the legal profession and the judiciary, as well as that of the leaders in medical science.

RETAINED FOETUS AND PLACENTA.

BY A. D. MCGILLVRAY, Sydney, C. B.

(Read before the N. S. Medical Society.)

MRS. K—., mother of three children. Menstruated Feb. 18th, 1890. Health good, except that she suffered more than usual from nausea. On the 2nd of June she was much stouter than with any other of her children at four months. On the evening of this date while walking across the back yard she stepped into an open well, but saved herself from falling down into the well by stretching out her arms. The water was not at all near the surface. On recovering herself she found her underclothing wet to saturation, she felt some screness in the stomach, after a night's rest she felt quite well.

From that time she rapidly decreased in size until she attained her normal condition. Neither during the accident or at any time afterwards did she lose any blood, in fact there was no vaginal discharge of any kind until the 4th of September, when there was a very slight yellowish discharge. About the first of August her health began to fail, she had chills or rather trembling turns lasting for several hours.

On the 5th of September I saw her for the first time, found her very nervous and her system generally run down. On making a conjoined examination I found some enlargement of the uterus, the cervix was small and hard, could find no tenderness. Not being able to account for the condition of affairs, I put her on a quinine and iron tonic for a few days, fi irst, to build up my patient and secondly to give myself time to study up the case. As the result of my deliberations I resolved to explore the uterine cavity, so on the 13th I passed a uterine probe, I found the cavity six inches in length, could also detect an adherent body, but nothing free in the uterus. My examination was careful and thorough, but I did not find what I expected to find. There had been no hemorrhage at the time of my examination. A few hours afterwards uterine contractions came on, with marked regularity, which continued all night. In the morning, after an unusually severe pain, the accompanying foetus was passed accompanied by a gush of blood. The pains ceased immediately, and althout on Fl. Ext. of Ergot, no pains came on till the following day, when they set in again ; after six or seven hours this mass was expelled; on vaginal examination I found this membrane filling up the cervical canal, which I removed with my placenta forceps. From this time the patient improved steadily for six or seven months, since that time her health has not been so good. The menstrual flow has been regular and normal, the flow coming on some six weeks after the foctus was expelled.

This case has been utterly regardless of the laws of Theory or Practice. Why the contents of the uterus was not expelled within a short time of the accident I don't know. Why this foctus should be so small, and the placentae so large and solid. I don't know, and what the membranes were for, three months after the amniotic liquid was discharged, I don't know.

The theory that part of the amniotic fluid was retained won't hold good, had it been so I would have discovered its presence during my examination with the sound, and had part been retained there would have been a larger foctus. Please account for this condition of things.

A MONTREAL branch of the British Medical Association has been formed.

Correspondence.

LETTER FROM LONDON.

LONDON, JUNE, 1891.

Dear M,—Many changes have occurred in the technique of antiseptic surgery since I left London thirteen years ago, and nowhere are these more striking than in the practice of Sir Joseph Lister himself. As you know, he has given up the use of the spray entirely, and the old-fashioned carbolised gauze has also vanished.

The dressing used now is the "double cyanide gauze"; the antiseptic employed is a double cyanide of mercury and zinc, which was fully described some time ago in a clinical lecture by Lister, which appeared in the medical journals. The first specimens of the gauze were undyed, but it was found advisable to color it, and it is now made of a pale magenta color. This serves to distinguish it from plain gauze, or from gauze simply sterilized by heat and unimpregnated with any antiseptic, which is used to a large extent in some hospitals. But it is a curious fact that the dye is useful in another way. It has an affinity for the gauze on one hand and for the double salt of zinc and mercury on the other, so that it helps to fix the latter in the gauze and has overcome one defect in it, viz., a tendency for the salt to fly off as a fine dust from the gauze when dry. In addition, the gauze is kept slightly damp : it is squeezed out of a solution of carbolic acid (the old 1 to 20 solution) and wrapped in mackintosh cloth. This gauze is never moistened in a mercurial It has been ascertained that the solution. ordinary solution of perchloride of mercury forms a sort of triple salt with the double cyanide, and this new compound is quite inert as an antiseptic. This then is the inethod now followed of dressing an operation wound :- the sutures having been inserted and drainage tube fixed in place, a layer of the gauze, freshly soaked in a 1-20 solution (5 % sol.) of carbolic acid, is laid over the area of operation, then several layers of the gauze, simply damp as taken from its macintosh wrappings, and finally a bandage. The skin before operating is cleansed with the "strong solution," that is, a solution of carbolic acid 1 to 20, to which perchloride of mercury has been added in the proportion of The solution used for irrigating 1 to 500. the wound, which is usually done by squeezing sponge upon it, is a weak solution of 1-1000 of the perchloride of mercury.

Sir Joseph speaks very highly of the use of Barker's "flushing gouge" in treating chronic abscesses, as those connected with the bodies of the vertebræ. The results of its use in his wards have been very satisfactory ; the duration of the convalescence being greatly Sir Joseph remarked in discusdiminished. sing tuberculosis, that in his own practice he has seldom witnessed the generalisation of . tubercle of the operation, as for instance meningitis occurring in a child after removal of a tubercular joint, still there could be no doubt it occurred; and great care should be taken to remove the disease completely. He spoke very highly of the application of undiluted carbolic acid to the walls of small abscesses, or to the serrated surfaces of bones in cases of tubercular disease, where complete removal by knife or sharp spoon was doubtful. He has adopted a slight modification of the method of administering chloroform : it is dropped, guttatim, continuously, from a drop bottle upon the folded towel. I may perhaps be mistaken, but I fancy there is a reaction setting in from the almost wholesale condemnation of chloroform, and equally foolish over-laudation of ether. The example of the Scottish schools which have gone calmly on administering chloroform ad libitum, with a minimum of accident, is not without effect. I saw very many things of much interest in the practice of Sir Joseph Lister, of which I cannot write now and to me it was a very great pleasure to go round the wards again with my old chief, whose beautiful enthusiasm; clear scientific insight, and benign sympathy for the poor and suffering are still the same as when one, who owed much to him, well sang :

> "We held him for another Herakles Warring with Custom, Prejudice, Disease As once the son of Zeŭs with death and hell."

I must not take leave of King's College Hospital without remarking upon the excellent work done there by Watson Cheyne, whose name is familiar to us all as among the foremost of the younger European pathologists, but who also has demonstrated his ability as a brilliant operative surgeon. Mr. Cheyne's clinic is among the most valuable in London, and his class is a very large one. His methods are characterised by great simplicity, and nothing in the shape of an operation seems to stagger him. He is still continuing his researches on Koch's method, and is to read a paper at the forthcoming meeting of the British Medical Association, which I think, will be of great interest.

The trouble in London is an embarra de richesses. There are so many hospitals and so many distinguished men. But my visit was not for hard work, and London in May has pleasanter places than the hospital. Still, my friend Dr. Muir and I managed to see a The Queen Square good deal of interest. Hospital, where Hughlings Jackson, Ferrier and Horsley have done such extraordinary work, was extremely fascinating. The Gt. Ormond St. Hospital for Children, near by, is one of the most valuable resorts for the professional man in London. It is being greatly enlarged. Mr. Knowsley Thornton has given up his work at the "Samaritan," which many will be sorry to hear. He tells me that his health is not satisfactory, and that his private engagements have made it impossible for him to devote time to hospital work.

To any medical man visiting London, and who may be a member of the British Medical Association, I can recommend the "reading room" of the Association, at 429 Strand. It is a cosy, quiet, well-furnished room, where one may read and write in comfort, and also have a "wash and brush-up," very grateful on these hot and dusty days.

Selections.

PHARMACOLOGY AND THERAPEUTICS.-(97) Aristol in Venercal and Cutaneous Diseases. -Professor Breda, of Venice (Revista Veneta di Sc. Med., November, 1890) has tried aristol extensively in his practice with the following results : Aristol undergoes visible changes on exposure to light; it is odourless, always dry, extremely divisible and light; it is easily distributable with the brush and insufflator on the skin as well as in the nasal and laryngeal cavities. No patient presented the slighest sign of any disagreeable, much less of an irritating or toxic, action. In some of the cases traces of iodine were to be expected in the urine, but it could not be In herpes, in erosive balanodetected. posthitis, in inducing cornification in dysidrosis, in intertrigo, and in burns, the remedy acted promptly and satisfactorily. In venereal ulcers it was efficacious, especially after destruction of the virulence of the focus. The surface of the ulcer, whatever the nature, seat, or size, kept itself dry and clean, and in general reacted better than under iodoform. According to this observer aristol possesses in a high degree the power of causing cicatrisation of ulcers and other solutions of continuity after previous destruction of their virulence.—British Medical Journal.

ABDOMINAL SECTION FOR ADUTE INTESTINAL OBSTRUCTION.—Jordan Lloyd (London Lancet) after giving the details of eight cases reaches the following conclusions :

1. In acute intestinal obstruction our attention should be primarily directed to the strangulation of the walls of the bowel rather than to the fæcal current. When strangulation exists immediate operation is demanded.

2. The ordinary text-book distinctions between obstruction in the large and small bowels are not always to be depended upon.

3. In all obstructions above the rectum calling for operation, median abdominal incision is the proper primary procedure.

4. When the abdomen is open the examination of its contents should be systematic and expeditious, the hand being introduced into the peritoneal cavity, if necessary, and if the obstruction is not quickly discovered, the most distended coil should be fixed to the skin and opened at once. If the large intestine is the part involved, the cæcum or sigmoid should be brought through a special opening made in either groin.


5. With proper precaution a few feet of bowel may be withdrawn from the peritoneal cavity, and returned without difficulty and without serious risk.

6. Rapidity of procedure with a minimum of disturbance are the essentials of operative procedure.

7. The number of lives saved by abdominal section will increase, as earlier and more accurate diagnosis comes to be made.—Med. and Surg. Report.

BROMIDE IN EPILEPSY.— The most satisfactory results are obtained by combining the bromides with some vegetable agent for producing cerebral anæmia (Kansas Med. Jour.). The combination also tends to produce tolerance. Among the best agents are the calabar bean, belladonna and cocculus indicus, or their active principles. Combining the bromides tends to prevent brominism, while it increases their physiological action; and while the potassium salt produces diarrhœa the sodium constipates. A very good formula, increasing the salts as required, is :

R .—Brom. of ammoniumgr. v.
Brom. of sodiumgr. v.
Brom. of potassgr. x.
Tinct, belladonnagtt. x.
Aromat. elix
Pure water
Sig.—Three times a day.— Can. Lancet.



EDITORS :

Communications on matters of general and local professional interest will be gladly received from our friends everywhere.

Manuscript for publication must be legibly written in ink on one side only of white paper.

All manuscripts, and literary and business correspondence, to be addressed to

> DR. MORROW, Argyle Street, Halifax.

MHE inaugural meeting of the Maritime Medical Association in St. John, was a distinct success. The New Brunswick representation was a thoroughly satisfactory one. There were several strong reasons why the representation of Nova Scotia and P. E. Island should be numerically small. In both provinces the provincial societies had already met, thus forestalling the maritime association; and, especially, the programmes and arrangement for the provincial meetings, had antidated those of the maritime, so many men had committed themselves to an attendance at the Nova Scotia and P.E.Island societies. some of whom at least would otherwise have attended the larger gathering. As it was, the opening meeting, under the presidency of Dr. Wm. Bayard, was seen at first glance to augur well for the future success of the Association. Much time was of necessity occupied in the framing of and adoption of a constitution and code of by-laws, and in the election of officers &c., and the scientific department of the meeting was not so exten-

sive nor the discussions so general as will doubtless hereafter be the case. But some papers were presented of first rate interest, by men of authority in their subjects. The president's address would have done justice in its energetic scope and liberal attitude of mind to the youngest enthusiast present, while it embodied the thoughts and conclusions founded upon an experience of upwards The meeting next of half a century. year will be in Halifax, on the day following the opening date of the Nova Scotia Medical Society. It will perhaps then be found possible to open up some of the questions in which this association should prove a valuable instrument, as for example, the adoption of a uniform curriculum on the part of the medical boards of the three provinces, &c., &c. The weather in St. John was delightful, and the courtesy and hospitality of the St. John medical men combined to make the visiting members delighted with their semi-scientific, semi-social holiday.

Society Proceedings.

MARITIME MEDICAL ASSOCIATION.

THE first annual meeting of this newly organized association was held in St. John, N. B., on July 22nd and 23rd, Dr. William Bayard, (St. John), President, in the chair. The opening meeting presented one of the finest gatherings of medical men, and one of the most representative held in any of the Maritime Provinces.

The fact of the Association—at the time of the first meeting—not having been definitely organized, and the fact that the Provincial Societies of the sister Provinces (N. S., and P. E. I.) had already met, accounted for the limited number of delegates from Nova Scotia and P. E. Island. There can be no doubt but that in the future each Province will have a good representation.

MORNING SESSION.

July 22nd.

The session began with the reading of an address by the venerable and untiring President Dr. William Bayard, of St. John. The address will be found printed on another page. At the conclusion of the session on all sides were heard comments evidencing the admiring and sincere appreciation of the freshness, clearness, open-mindedness and interest of the address.

Dr. Farrell, of Halifax, moved a vote of thanks to the President for his admirable address, remarking that his presiding upon this occasion augured well for the success of the Association.

Dr. Brown, of Fredericton, seconded the motion which was tendered by the Vice-President, Dr. Walker of St. John.

A committee consisting of Drs. Walker, Farrell and McLeod (Charlottetown) was on motion appointed to draft and report a constitution and by-laws.

Dr. Bayard took the opportunity to invite all the medical men present with their wives and families to a conversazione at his house on that evening.

Very shortly the committee referred to above made its report and a draft of a constitution and by-laws was read by Dr. Walker, and then discussed clause by clause and with some slight amendments adopted. Included within the constitution are the following :

ARTICLE II.— All registered Practitioners in the Provinces of N. B., N. S. and P. E. I. shall be eligible for membership in this Association.

ARTICLE III.—Sec. 3. The regular meeting of this Association shall be held alternately at St. John, Halitax and Charlottetown.

Sec. 2. The annual meeting shall be held on the day following the date of the opening meeting of the Provincial Society of the province in which said annual meeting is held.

Included among the bye-laws are the following:

2. Only these members signing the roll and paying the annual fee of one dollar shall be entitled to vote and take part in the meeting.

8. There shall be appointed at each meeting a committee of arrangements for the next meeting. The members of said committee shall be residents of the city where such meeting is to be held. It shall be the duty of such committee to make all necessary arrangements for the meeting.

The following gentlemen signed the membership roll: W. Bayard, St. John; T. C. Brown, Fredericton; J. T. Steeves, Fairville; G. E. DeWitt, Halifax; J. H. Gray, Fairville; W. S. Harding, St. John; J. M. Jonah, Eastport, Me.; Foster McFarlane, St. John; Wm. M. Caldwell, Lake

George, N. B.; Lau. Maclaren, St. John; J. Z. Currie, Fredericton, H. G. Addy, St. John; W. M. Deinstadt, St. Stephen, N B. A. F. Emery, St. John; J. A. Simon, do.; Walter W. White, do ; J. A. E. Steeves, do. ; E. T. Gaudet, St. Joseph, N. B.; M. F. Bruce, St. John ; O. N. McCully, Moncton ; Matthew L. Macfarland, Fairville; P. R. Inches, St. John; W. Babbitt, Parrsboro; W. Tobin, Halifax; J. Clarence Sharp, Marysville, N. B.; J. E. March, St. John; G. R. Crawford, do.; J. H. Casswell, Gagetown, N. B.; G. T. Smith, Moncton; F. C Blair, St. Stephen; G. A. R. Addy, St. John; H. D. Johnson, Charlottetown, P. E. I.; S. F. Wilson, St. John; D. B. Myshrall, Calais; S. R. Jenkins, Charlottetown; F. H. Wetmore, Hampton; B. A. Marven, Hillsboro; D. E. Berryman, St. John; F. L. Kenney, do. (west); R. Harrison, do.; James Hutchison, do.; B. N. McCleery, do; J. E. Hetherington, do; Jas. McLeod, Charlottetown; Jas. Christie. St. John; D. D. McDonald, Petitcodiac; E. A. Kirkpatrick, Halifax; Thomas Walker, St. John; F. G. Esson, do.; G. A. Hetherington, do.; W. Christie, do.; Edward Farrell, Halifax; H. C. Fillmor, St. Martin's; J. Eerryman, St. John; W. S. Morrison, do; -, Fairville; C. H. L. Johnston, J. E. – -----St. John ; John B. Gilchrist, Greenwich ; J. Whiteside Bridges _____; J. W. Daniel, St. John; J. J. Samson, Norton Station; A. Morrow, Halifax ; Murray MacLaren, St. John; L. A. McAlpine, do; E. Moore, Salisbury, N. B.; D. C. Allan, Amherst, N. S.; John Wier, Doaktown, N. B.; J. D White, St. John, West.

AFTERNOON SESSION.

Dr. J. T. Steeves, Superintendent of the asylum at Fairville, being called upon by the President read a paper entitled "Remarks on Monomania." This was a very short and concise paper and was listened to with much interest as coming from an authority upon the subject. We publish it in this issue.

Dr. Wm. Christie exhibited a case of excision of the elbow joint resulting in a perfectly useful limb, with pronation, &c., very satisfactory. Dr. Christie was complimented on the result.

Dr. Hutchison and McCurdy spoke on Dr. Steeves' paper, the latter stating his belief in true monamania, i. e., insanity upon one subject only.

SYR. HYPOPHOS. CO., FELLOWS

CONTAINS THE ESSENTIAL ELEMENTS of the Animal Organization-Potash and Lime;

THE OXIDISING AGENTS-Iron and Manganese ;

THE TONICS - Quinine and Strychnine ;

AND THE VITALIZING CONSTITUENT-Phosphorous; the whole combined in the form of a Syrup, with a SLIGHT ALKALINE REACTION.

- IT DIFFERS IN ITS EFFECTS FROM ALL ANALOGOUS PREPARATIONS; and i
- possesses the important properties of being pleasant to the taste, easily borne by the stomach, and harmless under prolonged use.
- IT HAS GAINED A WIDE REPUTATION, particularly in the treatment of Pulmonary, Tuberculosis, Chronic Bronchitis, and other affections of the respiratory organs. It has also been employed with much success in various nervous and debilitating diseases.
- **ITS CURATIVE POWER** is largely attributable to its stimulant, tonic, and nutritive properties by means of which the energy of the system is recruited.
- ITS ACTION IS PROMPT; it stimulates the appetite and the digestion, it promotes assimilation and it enters directly into the circulation with the food products.
- The prescribed dose produces a feeling of buoyancy, and removes depression and melancholy; hence the preparation is of great value in the treatment of mental and nervous affections. From the fact, also, that it exerts a double tonic influence, and induces a healthy flow of the secretions, its use is indicated in a wide range of diseases.

NOTICE-CAUTION.

- The success of Fellows' Syrup of Hypophosphites has tempted certain persons to offer imitations of it for sale. Mr. Fellows, who has examined samples of these, FINDS THAT NO TWO OF THEM ARE IDENTICAL, and that all of them differ from the original in composition, in freedom from acid reaction, in susceptibility to the effects of oxygen when exposed to light and heat, IN THE PROPERTY OF RETAINING THE STRYCHNINE IN SOLUTION, and in the medicinal effects.
- As these cheap and inefficient substitutes are frequently dispensed instead of the genuine preparation, physicians are earnestly requested, when prescribing the Syrup, to write "Syr. Hypophos. FELLOWS."
- As a further precaution, it is advisable that the Syrup should be ordered in the original bottles; the distinguishing marks which the bottles (and the wrappers surrounding them) bear, can then be examined and the genuine-ness—or otherwise—of the contents thereby proved.

FOR SALE BY ALL DRUGGISTS.

DAVIS & LAWRENCE CO., Ltd.

MONTREAL,

WHOLESALE AGENTS.

Please mention THE MARITIME MEDICAL NEWS

xi

From the "New York Medical Journal," May 18th, 1889 :

A TONIC FORMULA.

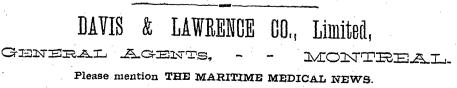
By AUSTIN FLINT, M.D., LL.D.,

Professor of Physiology in the Bellevue Hospital Medical College, New York; Visiting Physician to Bellevue Hospital.

In the New York Medical Journal for July 31, 1886, Professor Allard Memminger, of Charlestown, S. C., published a short articles on Bright's Disease of the Kidneys successfully treated with Chloride of Sodium." The salt is given in doses of ten grains three times daily, the doses being increased by ten grains each day until they amount to fifty grains each. It is then diminished to sixty grains in the day and continued. I employed this treatment in a few casss, but did not meet with the full measure of success noted in four cases reported by Professor Memminger, although in some instances there was consider-able improvement. The suggestion by Professor Memminger, however, and his theory of the mode of action of the sodium chloride, pointed to a possible deficiency, in certain cases of disease, in the saline constituents of the blood. Under this idea, I prepared a formula in which most of the important inorganic salts of the blood are represented, with an excess of sodium chloride and a small quantity of reduced iron, the various salts, except the sodium chlorlde, being in about the relative proportion in which they exist in the normal circulating fluid. I first used this preparation in the form of powder, giving ten grains three times daily, after eating. It was afterwards put in gelatine capsules, each containing five grains, but these absorbed moisture so that they would not keep well in warm or damp weather. The preparation is now, in the form of sugar-coated tablets, all under the name of saline and chalybeate tonic. I usually prescribe two tablets three times daily, after eating. In a few cases, six tablets daily have produced some "fulness" of the head, when I have reduced the dose to one tablet three times daily.

Messrs. Wyeth are now Manufacturing these Pills, both plain and sugarcoated. Their extensive use would seem to confirm all the claims made for them by Dr. Flint. In ordering please specify Wyeth's Tonic Chalybeate Tablets.

TONIC CLALYBEATE (FLINT'S). Per Bottle of 100 Tablets, - \$0.35.
Sodii Chloridi (C.P.) 3 drachms, Potassi Chloridi (C.P.), 9 grs., Potassii Sulph. (C.P.) 6 grs., Potassii Carb., 3 grs., Sodii Carb. (C.P.) 36 grs., Magnes. Carb., 3 grs., Calc. Phos. Præcip, 30 grs., Calc. Carb. 3 grs., Ferri Redacti Merck., 27 grs., Ferri Carb., 3 grs., M et ft. Pil. No. LX.



Dr. Edward Farrell read a paper entitled : "The Danger of Delay in Surgery," which will be published.

Dr. Daniel thought there was another side to this question, and that there was such a thing as hurrying on to an operation before a due trial of less severe measures, which often were successful.

Dr. Steeves thought that Dr. Farrell rather minimised the risk in operating upon strangulated hernia, when he stated that 99 cases out of a hundred would recover if the operation was early. The 3 or 4 cases which Dr. Steeves had operated in were all successful, but he regarded this as accidental.

Dr. McLeod endorsed all Dr. Farrell had said and hoped all would take to heart the references to delay in cases of mammary cancer, &c.

Drs. Kirkpatrick, Gray, McCurdy, DeWitt, Jas. Christie, Jonah, Gaius Smith and Tobin, took part in the discussion, most fully agreeing with Dr. Fairell's views, one or two recommending hesitation in some cases in which the modern surgeon has proved himself too ready to operate, as, e. g., in the removal of limbs, &c.

Dr. P. R. Inches read a carefully prepared and discursive paper on "Croup and its relation to Diphtheria." Dr. Inches gave a resume of the history of this question with the different views of various authorities. The paper will be presented in full in another issue.

Drs. McCurdy, DeWitt, McLeod, Jonah, Steeves, Bayerd, (by request,) and Wm. Christie, discussed the paper, there being the proverbial difference of opinion as to the identity of the two diseases.

Dr. Jonah referred to the value of the smell of the breath as a diagnostic sign between Diphtheria and Croup.

Dr. Wm. Christie thought he had noticed the smell spoken of by Dr. Jonah, but by no means constantly.

Dr. McLeoddid not know of the occurrence of albumen in the urine in true croup, *i. e.*, before trachcotomy was done. He did not think an attack of Diphtheria conferred immunity.

Dr. Bayard being asked for his opinion said that he could not form a positive opinion between the two diseases, but he thought the bulk of authority was in favour of two distinct affections. If he were called to a case of inflammatory croup in a locality where Diphtheria existed, he should suspect it to be Diphtheria.

Dr. Inches replied to various criticisms. He explained the much greater swelling in Pharyngeal Diphtheria as compared with Laryngeal, to the smallness and less number of glands, about the larynx, and trachea; authorities shirked the question of immunity. Jacobi says a person having had an attack is more liable to a second, &c. Others say it is to some extent self protective. As to the infrequency of Laryngeal Diphtheria as compared with Pharyngeal, the small surface of the larynx was to be remembered.

MORNING SESSION.

July 23rd.

The election of officers was the first business and resulted as follows :

President HON. DR. PARKER, of Halifax.
DR. BROWN, Fredericton.
Vice-Presidents " FARREL, Halifax. " McLeod, Charlottetown.
" McLeon, Charlottetown.
Treasurer " DEWITT, Halifax.
Secretary " MORROW, Halifax
Local Committee of Arrangements for Vert

Local Committee of Arrangements for Next Year's Meeting in Halifax.—Drs. TOBIN. WICK-WIRE, J. F. BLACK, SLAYTER.

The accounts for printing, &c, were then presented and by resolution ordered to be paid.

The programme was then resumed and an interesting paper on "Pills" was read by Dr. D. B. Myrshrall, after which the meeting adjourned.

AFTERNOON SESSION.

Dr. Kirkpatrick, of Halifax, read a paper entitled: "Diseases of the Naso-Pharynx in relation to Ear and Throat Diseases." The paper dwelt upon the propriety of early and radical treatment and removal of adenoid vegitations.

Drs. Tobin, Bruce and Crawford complimented the writer. Dr. Bruce thought that the class of cases were not investigated as thoroughly as they should be. He was sorry that Dr. Kirkpatrick had not described his method of removing the growths. He had experience of the necessity of great care in the use of the cautery, having seen a case of disease of the middle turbinated bone, when after the use of the cautery the patient almost bled to death.

Dr. March reported a case of Empyema describing the method of opening and draining, and the very satisfactory result.

After a little miscellaneous business the Association adjourned with the prospect of a good meeting in Halifax in July, 1892.

P. E. ISLAND MEDICAL ASSOCIATION.

THE Annual Meeting of the Prince Edward Island Medical Association was held at Charlottetown, July 8th and 9th. The President, Dr. McLeod, of Charlottetown, occupied the chair. The attendance was The 1st session held Wednesday fair. evening was devoted to business and election of officers.

The following officers were elected for the ensuing year :

DR. D. G. McKAY, of Summerside, President. " F. P. TAYLOR, of Charlottetown, 1st Vice-do. " ALEX. MCNEIL, of Kensington, 2nd Vice-do.

" PETER MCLAREN, of Brudenell, 3rd Vice-do. "

S. R. JENKINS, of Charlottetown, Secretary. 44

RICHD. JOHNSON, of Charlottetown, Treas. Executive Committee.

DR. J. GILLIS, Summerside. " ALEX. MCNEIL, Kensington " WARBURTON, Charlottetown.

Recention Committee.

DR. I. H. MCLELLAN, Summerside.

J. SUTHERLAND, Bedeque.

" P. McN. BEARISTO, Summerside.

A committee was appointed to draft a resolution of condolence with the family of one of our late members, Dr. Kenneth Henderson, of Clyde River, who died recently at his residence.

The resolution as read was adopted and a copy ordered to be sent to the deceased members family, and also to be entered in the minute book of this Association.

The following resolution, moved by Dr. Κ. McNeill, Stanley, seconded by Dr. Robertson, Crapaud, was corried :

Whereus, the legislation necessary for the medical profession of this province requires to be placed in charge of an active committee whose duty shall be to act as a medium of reference and explanation between the members of the profession and the legislature :

Therefore Resolved, that a committee consisting of Drs. Macleod, Jenkins, Conroy, Warburton and Beer be appointed with full powers to act in the interval and during the next session of the legislature, and to prepare an act in accordance with the provisions already laid down by this Association, and such further suggestions as this Association may deem necessary.

Dr. Myshrall representing Parke Davis & Co., was elected an honorary member for this meeting.

The second session was held on Thursday morning. The members met at 10.30 a. m. Dr. D. G. McKay, the newly elected president in the chair. Dr. James McLeod, the retiring president delivered his annual |

address which was well received and favourably commented upon. A hearty vote of thanks was tendered Dr. McLeod for his highly interesting address, and for the able and impartial manner in which he filled the chair for the past year. The address was on motion ordered to be printed in the MARITIME. MEDICAL NEWS.

Dr. John McKinnon, of Missouri, being present was elected an honorary member for this meeting.

The next paper, that of Dr. R. Johnson, was read, "Maternal Impression." This. highly interesting paper was illustrated by numerous cases, some taken from the doctor's own practice, with diagnosis and specimens.

Dr. McNeill, of Stanley, also reported the case of a compound fracture of tibia, in. which there was delayed union, treated by plaster of Paris, the doctor strongly urged the necessity of at once treating such cases. by plaster of Paris.

The 3rd session of the annual meeting of the Society was held on Thursday afternoon. Dr. D. G. McKay, President, in the chair.

Dr. John McKay, of Stanley, read hispaper on the complications of typhoid fever. Quite an interesting discussion followed taken part in by Dr. McNeill, Stanley; Dr. McLeod, Charlottetown; Dr. Robertson, Crapaud; Dr. R. Johnson, Charlottetown; and Dr. Conroy, Charlottetown.

The next paper was Dr. Warburton's, Charlottetown, Two cases of "Spina Befida." This paper was interesting and called forth remarks and recital of cases from a numberof members present.

Dr. Leinway's paper on "Assimilation and Nutrition," was read by the author, and showed that a great deal of care and time had been spent in its preparation. The doctor illustrated it by interesting diagrams. drawn from views under the microscope.

Some discussion then took place on the subject of the new Medical Bill to be introduced at the next session of the legislature.

Dr. McNeill, of Kensington, exhibited the boot of a woman who had a short time previously been struck by lightning. The woman's foot was injured severely 3 wounds. being inflicted, three flesh wounds. Thepatient otherwise was not injured. The boot was torn into shreds and was found some distance with the metal entirely gone. Theboot was presented to the Society and ordered to be placed in the museum of the Society, of which Dr. Johnson was appointed curator.

The meeting adjourned to meet at Hotel Davies at 8.30 p. m. when a dinner was held, given by the city members to the visiting brethren, a very pleasant evening was spent and some very interesting speeches made. After singing Auld Lang Syne the meeting adjourned to sine die.

Notes and Comments.

DR. WM. BAYARD entertained the members of the Maritime Medical Association on the evening of the opening day, at a large conversazione at his handsome residence. Several hundred guests were present. A verv pleasant evening was spent.

Onio shines with the effulgence reflected from her numerous Presidential sons, and also from her lights in the medical profession. To show what capacity is inherent in the Ohio doctor, it is stated that one alone conducts a complete medical college, he filling all the chairs, lecture, and demonstratorships, from dean to janitor. And yet he is not much of a doctor for Ohio, having a bias towards irregularity.-Times & Register.

REPRESENTATIVES of Messrs. Wyeth & Co., and of Parke, Davis & Co. were in attendance at the Maritime Association meeting with fine samples of the many elegant preparations produced by both these firms. Messrs. Wyeth & Co. had the best location this time, the members having to pass through the exhibit each time of entering or leaving the place of meeting. Dr. Myrshrall was there too, however, and maintained his reputation as a popular representative of his firm.

Now commences or has commenced the havoc among children of the dread summer complaint. "Dread" mainly because left too long hefore efficient measures are taken to arrest it; the physician often being employed only when much strength and weight have been lost.

The sulpho-carbolate of zine and the salicylate of bismuth are two drugs worth keeping in mind, one half grain of either being used as a dose, (in conjunction with pepsin or lacto-pepsin usually,) for a very young child.

Bovinine is worth trying; it has been found serviceable; the small amount of whisky contained is an advantage.

New York Post-Graduate Medical School and Hospital. TENTH YEAR-SESSIONS OF 1891-92.

The Post GRADUATE MEDICAL S'HOOL AND HOSPITAL is beginning the tenth year of its existence under more favorable conditions than ever before. Its classes have been larger than in any institution of its kind, and the Faculty has been enlarged in various directions. Instructors have been added in different departments, so that the size of the classes does not interfere with the personal examination of cases. The Institution is in fact, a system of organized private instruction, a system which is now thoroughly appreciated by the profession of this country, as is shown by the fact that all the States, Territories, the neighbouring Dominion and the West India Islands are represented in the list of matriculates. In calling the attention of the profession to the institution, the Faculty beg to say that there are more major opera-tions performed in the Hospital connected with the school, than in any other institution of the kind in this country. Not a day passes but that an important operation in surgery and gynecology and ophthalmology is witnessed by the members of the class. In addition to the clinics at the school published on the schedule, matriculates in surgery and gynecology, can witness two or three operations every day in those branches in our own Hospital. Every important Hospital and Dispensary in the city is open to the matriculate, through the Instructors and Professors of our schools that are attached to these Institutions.

FACULTY.

FACULITY. Diseases of the Eye and Ear.-D. B. St. John Roosa, M.D., LL.D., President of the Faculty : W. Oliver Moore, M. D., Peter A. Callan, M. D., J. B. Emerson, M. D. Diseases of the Nose and Throat.-Clarence C. Rice, M.D., O. B. Douglas M. D., Charles H. Knight, M. D. Venereal and Genito-Urinary Diseases.-L. Bolton Bangs, M.D. Diseases of the Skin and Syphilis.-L. Duncan Bukkey, M. D. Diseases of the Mind and Nervous System.-Professor Charles L. Dana, M.D., Graeme M. Hammond, M. D. Pathology, Physical Diagnosis, Clinical Medicine, Therapouties, and Medical Chemistry.-Andrew H. Smith, M. D., William H. Porter, M. D., Stephen S. Burt, M. D., George B. Fowler, M. D., Frank Ferguson, M. D., Reynold W. Willicox, M. D. Surgery.-Lewis S. Pilcher, M.D., Seneca D. Powell, M. D., A. M. Phelps, M.D., Robert Abbe, M.D., Charles B. Kelsey, M. D., J. E. Kelly, F.R.C.S. Daniel Lewis, M.D., Diseases of Women.-Professors Bache McEvers Emmet, M.D., Horace T. Hanks, M.D., Charles Carroll Lee, M.D., LL.D., J. R. Nilsen, M. D., H. J. Boldt, M. D. Diseases of Children.-Henry Dwight Chapin, M. D., Joseph O'Dwyer, M. D., J. H. Ripley, M. D., Aug. Caillé, M. D. Diseases of Children.-Professor Edward Bagoe. Ph. B. Electro Therapeutics.-Wn, J. Morton, M. D. For further information please call at the school, or address

For further information please call at the school, or address

CLARENCE C. RICE, M. D., Secretary,

F. E. FARRELL, Supt.

226 East 20th Street, New York City.

A FIVE YEARS' MEDICAL COURSE REQUIRED IN CANADA .- The Medical Council of the College of Physicians and Surgeons of Ontario recently passed the following resolution : "On and after July 1, 1892, every student must spend a period of five years in actual professional studies, except as hereinafter provided, and the prescribed period of studies shall include four winter sessions of six menths each, and one summer session of ten weeks; the fifth year shall be devoted to clinical work, six months of which may be spent with a registered practitioner in Ontario and six months at one or more public hospitals, dispensaries, or laboratories, Canadian, British or foreign, attended after being registered as a medical student in the register of the College of Physicians and Surgeons of Ontario; but any change in the curriculum of studies fixed by the Council shall not come into effect until one year after such change is made."-Med. Record.

A CASE OF POISONING BY CALOMEL .- A woman suffering from angina simplex remained constipated for three days. Enemas and other remedies refused to act, and finally 6 grs. of calomel were prescribed ; 3 grs. to be taken at once, 11 grs. after two hours, and the rest after one and a half hours. At the same time a sour diet was forbidden, to prevent the action of acids on calomel. After taking 41 grs. of calomel the patient complained of intense abdominal pains and great thirst. Soon diarrhœa and vomiting commenced. The stools were watery and Evening temperature was 38.5°, bloody. pulse 110, small and soft. The next evening the temperature rose to 40.0°, while the violent diarrhœa, with tenesmus, continued. Coated tongue, swollen gums, and sensitive, swollen abdomen were the next signs apparent. During the night the patient appeared to collapse. The following days the gums were reddish and partially covered with a gray deposit, the swelling still continuing; the submaxillary glands were enlarged and painful. The lower part of the abdomen showed dullness on percussion. The incisors were loose, and on the mucous membrane of the cheek a deep ulcer surrounded by erosions Temperature 39.8°. On the was visible. next day the diarrhœa ceased, the nausea and abdominal pains lessened. The patient then began to improve, leaving her bed on the tenth day, fully recovered four days later. The treatment consisted of ice-water and milk tollowed by hourly doses of laudanum

internally, and frequent mouth washes of hypermanganate of sodium, with painting of equal parts of tinct. rhatany and tincts. of gall. The calomel was examined and found to be perfectly pure, especially the absence of sublimate was proved.

-Pollack, in Therap. Monatsheft.

GREENISH DIARRHOEA OF BABES.-The Mcd. Record gives the following :

R.-Zinci. sulpho-carbolas....gr. ijss.

Lactopeptinegr. xij. Bismuth subnitgr. xviij.— M. Et. divide in chart No. xii.

Sig .- One every two hours until relieved; then increase the intervale and give as necessary to control the howels .- Can. Luncet.

Personals.

DR. W. S. MUIR has returned from Europe.

DRS. BAYARD and MARCH of St. John, have gone to London to attend the Hygiene Congress as representatives of N. B.; DR. FARRELL has gone in the same capacity from N. S.

CANADIAN

Medical Association.

TWENTY-FOURTH

ANNUAL MEETING,

16th, 17th and 18th September, 1891.

The Twenty-fourth Annual Meeting of the Canadian Medical Association will be held in Montreal, on Wednesday, Thursday and Friday, 16th, 17th and 18th September.

Members desirous of reading papers or presenting cases will kindly communicate with the Secretary, as to title of paper or nature of case, as early as possible.

Arrangements are being made with the various Railway and Steamboat Companies whereby Members can obtain Return Tickets at considerably reduced rates.

> H. S. BIRKETT, SECRETARY, 123 STANLEY ST., MONTREAL.



Horsford's Acid Phosphate.

It is a well-known physiological fact that the phosphates are involved in all waste and repair, and are consumed with every effort. The quantity secreted by the kidneys is increased by labor of the muscles.

In the healthy organization the phosphate of lime exists in the muscles and bones. This phos-phate is supplied by this preparation in such form as to be readily assimilated. DR.J.P.COWLES, Camden, Me., says: "I have used it in cases of physical debility arising from

exhaustive habits or labors, with beneficial results."


Send for descriptive circular. Physicians who wish to test it will be furnished a bottle on application, without expense, except express charges.

Prepared under the direction of PROF. N. E. HORSFORD, by the

RUMFORD CHEMICAL WORKS, PROVIDENCE, R. I.

Beware of Substitutes and Imitations.

CAUTION : Be sure the word "Horsford" is printed on the label. All others are spurious. Never sold in bulk.



KINC'S BLOODLESS TRACHEOTOME.

With KING'S COMBINED, INSTANTANEOUS, TRACHEOTOME, TROCAR and ASPIRATOR, Bloodless Tracheotomy can be performed in five seconds without the aid of knife, anæsthetic or assistance, rendering an EARLY OPERATION possible. Circuars supplied on application.

Harvard Operating Chairs, King's Suture Needle, King's Pocket Amputating Case, O'Dwyer's Inhalation Sets, Outerbridge's Dilators for Sterility, "Empire" Elastic Bandages. A full line of best quality, new and standard surgical instruments always on hand. References by kind permission : The McGill Medical Faculty.

J. H. CHAPMAN,

2294 St. Catherine Street, Corner of McGill College Avenue, MONTREAL.

Please mention THE MARITIME MEDICAL NEWS.

WHEELER'S TISSUE PHOSPHATES.

Wheeler's Compound Elixir of Phosphates and Calisaya. A Nerve Food and Nutritive Tonic, for the treatment of Consumption, Bronchitis, Scrolula, and all forms of Nervous Debility. This elegant preparation com-bines in an agreeable Aromatic Cordial, acceptable to the most the invitable conditions of the stomach. Bone-Calcium Phos-phate Ca₃2PO₄, Sodium Phosphate Na₂ HPO₄, Ferrous Phosphate Fe₃2 PO₄, Trihydrogen Phosphate H PO₄, and the

phate Ca₃ 2PO₄, Sodium Phosphate Na₂ HPO₄, Ferrous Phosphate Fe₃ 2PO₄, Trihydrogen Phosphate H PO₄, and the he Active Principles of Calisara and Wild Cherry. The special indication of this combination of Phosphates in Spinal Affections, Caries, Necrosis, Ununited Fractures, Marasmus, Poorly Developed Children, Retarded Dentition, Alcohol, Opium, Tobacco Habits, Gestation and Lactation to promote Development, etc., and as a phasiological restorative in Sexual Debility, and all used-up conditions of the Nervous system should receive the careful attention of therapeutists. NOTABLE PROPERTIES.—As reliable in Dispepsia as Quinine in Ague. Secures the largest percentage of benefit in Consumption and all Wasting Diseases, by determining the perfect divection and assimilation of food. When using it, Cod-Liver Oil may be taken without repugnance. It renders success possible in treating chronic diseases of Women and Children, who take it with pleasure for prolonged periods, a factor essential to maintain the good-will of the patient. Being a Tissue Constructive, it is the best general willing companied for Tonic Restorative purposes we have, no mischlerous effects resulting from exhibiting it in any possible morbid condition of the system. DOSF.—For an adult, one table-spoonful three times a day, after eating; from seven to twelve years of ace, one dessert-sponful; from two to seven, one teaspoonful. For infants, from five to twenty drops, according to age.

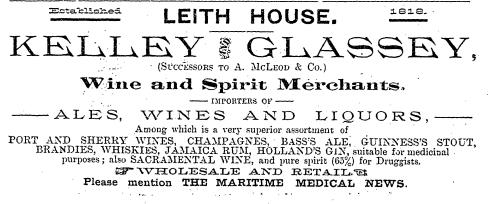
Prepared at the Chemical Laboratory of T. B. WHEELER. M. D., Montreal, P. Q.

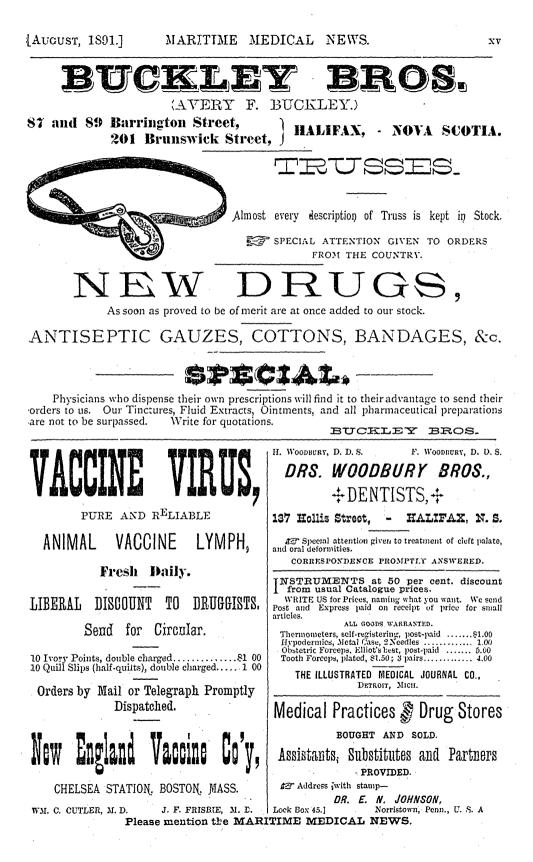
To prevent substitution, put up in bottles only, and sold by all Druggists at ONE DOLLAR.

BELLEVUE HOSPITAL MEDICAL COLLECE, CITY OF NEW YORK

-SESSIONS OF 1891-92.---

New York City.





HALIFAX

MEDICAL COLLEGE.

THE TWENTY-SECOND SESSION of the Halifax Medical College will be opened on Monday. November 3rd, 1890.

The regular order of lectures will begin on that day and will be continued during the six months following.

The College building erected for the special purpose of medical teaching is in every way fitted for the object in view. It is situated in an open, airy locality, in close proximity to the Victoria General Hospital and the new City Alms House. The lecture room, dissecting room, etc., are well lighted, warmed and ventilated, and are fitted with appliances for imparting knowledge in the different subjects of medical education.

Students have access also to the Halifax Dispensary where they have an opportunity of seeing daily cases of such diseases as are usually treated in the different departments of such an institution.

Certificates of attendance on the various courses are accepted as qualifying candidates for examination before the licensing bodies of Great Britain and Ireland, and the Medical Schools and Universities in Canada and the United States.

The Course in Pharmacy has been re-established and regular lectures will henceforth be given in the different subjects of the curriculum.

For Annual Calendar and all information, address

DR. LINDSAY,

Secretary of the Faculty.

Some of the hooks we keep in stock :--" Gray's Anatomy, "Woods' Materia Modica," "Heach's Practical Anatomy," "How Plants Grow," "Landois & Storling's Physiology," "Wurtz Chomistry," "Gray's Manual of Botany," Quiz. Componds and Modical Dictionaries, ctc. 5 Write us for quotation on any book you want before ordering direct and you will save money. 22 Duke Sts., Halifax British and Auverican Medical publications obtained with greatest despatch, and generally considerably less net cost to purchasers than if they ordered individually from the publishers. HALIFAX Z BOOKSELLERS ->25 CHURCH HOSPITAL, THE Granville and HALIFAX, N.S. -- HAS ---MEDICAL SUPERIOR ACCOMMODATION For paying patients of both sexes. 25 It is situated in a quiet neighborhood on COLLEGE STREET, and has Students Text-Books a specialty. SPACIOUS HALLS AND AIRY WARDS. GNLY t Is in charge of Trained Nursing Sisters from St. Margaret's Home, Boston, Mass., a branch of the well-known Sisterhood of East Grinstead, Sussex, England. Patients are provided with NURSING, NOURISE-MENT and HOME COMFORTS at a THE (MODERATE CHARGES. 80 Patients select and pay their own Surgeon or Physician, and have full freedom of choice when requiring religious ARE 2 ministrations. For further particulars apply to the Sister in charge. IGH¹ لدا E. 2 References in Halifax: Very Rev. EDWIN GILPIN, D. D., Dean of Nova Scotia; A. J. COWIE, M. D.; W. B. SLAYTER, M. D.; H. H. READ, M. D.; HGD. J. W. LONGLEY, Attorney-2 **a** General of Nova Scotia. Please mention THE MARITIME MEDICAL NEWS.

xvi

THE FIRST RAW FOOD EXTRACT.

(Introduced to the Medical Profession in 1878.)



THE VITAL PRINCIPLES OF BEEF CONCENTRATED.

Containing 26 per cent. of Coagulable Albumen. AN IDEAL FOOD, PALATABLE, KEEPS PERFECTLY.

BOVININE consists of the Juices of Lean Raw Beef obtained by a mechanical process, neither heat nor acid being used in its preparation. The nutritious elements of lean raw beef are thus presented in a concentrated solution, no disintegration or destruction of the albumen having taken place. The proteids in solution amount to 26 per cent. of the weight of the preparation, and give to it the great dietetic value it possesses in all conditions where a contentrated and readily assimilable food is needed.

BOVININE is easily digested and COMPLETELY absorbed from the intestinal tract, thus furnishing an extremely valuable nutrient in Typhoid Fever, after surgical operations in the abdominalregions, in sill discussed conditions of the intestinal tract characterised by ulceration or acute and chronic inflammation, and in diarrheric complaints.

BOVININE, containing as it does all the nutrient properties of lean raw beef in a highly concentrated form, furnishes to the Medical Profession a reliable and valuable aid to treatment in Phthisis, Marasmus of both young and old, in all wasting diseases, in continued feyers, and in supporting treatment.

BOVININE, on account of its BLOOD-MAKING PROPERTIES, is *especially* of service after surgical operations, in cases of severe injuries attended with great loss of blood, and in the puerperal state.

BOVININE, for rectal feeding, is unsurpassed in excellence, having been used for weeks continuously with no irritation or disturbance resulting. The most satisfactory results from its use as an enema are obtained by adding to each onnee of **BOVININE** ten grains of Pancreatine Extract and two onnees of water. This should be well mixed and injected slowly. No preparation of opium is necessary in the enema.

ESSAMPLES will be furnished to any member of the Medical Profession free, carriage paid, upon application to the Company.

-PREPARED ONLY BY-

The J. P. BUSH MANUFACTURING CO., CHICAGO AND NEW YORK, U. S. A.

DEPOT FOR GREAT BRITAIN :

32 SNOW HILL, LONDON, E.C.

Please mention THE MARITIME MEDICAL NEWS.

PULMONARY

CONSUMPTION

(THE TREATMENT BY THE SHURLY-GIBBES METHOD.)

THE experiments and results, obtained by Heneage Gibbes. M. D., Professor of Pathology, Michigan University, and E. L. Shurly, M. D., Professor of Clinical Medicine and Laryngology at the Detroit College of Medicine, in the treatment of Pulmonary Consumption with solutions of chemically pure iodine and chloride of gold and sodium are already well known to the Medical Profession.

It is not claiming too much for this method to state that the results from its employment have been far more promising than those obtained from tuberculin, or from any method for the treatment of pulmonary consumption hitherto attempted.

It gives us much pleasure therefore to announce that we are now prepared to supply the necessary solutions in any quantity desired (with the endorsement of Drs. Shurly and Gibbes), and to guarantee their purity and uniform quality.

Reprints of recorded methods of using these solutions, with clinical reports, will be mailed physicians on request.

The solutions are put up in one-ounce bottles. Price per ounce of each solution, \$1.00.

PARKE, DAVIS & CO.,

DETROIT AND NEW YORK.