Technical and Bibliographic Notes / Notes techniques et bibliographiques

The Institute has attempted to obtain the best original copy available for scanning. Features of this copy which may be bibliographically unique, which may alter any of the images in the reproduction, or which may significantly change the usual method of scanning are checked below.

L'Institut a numérisé le meilleur exemplaire qu'il lui a été possible de se procurer. Les détails de cet exemplaire qui sont peut-être uniques du point de vue bibliographique, qui peuvent modifier une image reproduite, ou qui peuvent exiger une modification dans la méthode normale de numérisation sont indiqués ci-dessous.

	Coloured covers / Couverture de couleur		Coloured pages / Pages de couleur
	Covers damaged / Couverture endommagée		Pages damaged / Pages endommagées
	Covers restored and/or laminated / Couverture restaurée et/ou pelliculée		Pages restored and/or laminated / Pages restaurées et/ou pelliculées
	Cover title missing / Le titre de couverture manque		Pages discoloured, stained or foxed/ Pages décolorées, tachetées ou piquées
	Coloured maps /		Pages detached / Pages détachées
	Cartes géographiques en couleur		Showthrough / Transparence
	Coloured ink (i.e. other than blue or black) / Encre de couleur (i.e. autre que bleue ou noire)		Quality of print varies / Qualité inégale de l'impression
	Coloured plates and/or illustrations / Planches et/ou illustrations en couleur Bound with other material /		Includes supplementary materials / Comprend du matériel supplémentaire
	Relié avec d'autres documents Only edition available / Seule édition disponible		Blank leaves added during restorations may appear within the text. Whenever possible, these have been omitted from scanning / II se peut que
	Tight binding may cause shadows or distortion along interior margin / La reliure serrée peut causer de l'ombre ou de la distorsion le long de la marge intérieure.		certaines pages blanches ajoutées lors d'une restauration apparaissent dans le texte, mais, lorsque cela était possible, ces pages n'ont pas été numérisées.
\checkmark	Additional comments / Continuous pag Commentaires supplémentaires:	ination.	



A MONTHLY JOURNAL DEVOTED TO MEDICINE SURGERY

. Net till til sen skillet til for fra sin sin er frå er er kin er fra sin er er sin sen sen er er er er er er en

Vol. XVIII HALIFAX, NOVA SCOTIA, FEBRUARY, 1906.

No. 2

Fairchild's Essence of Pepsine

IN "INTERNAL MEDICINE"

AIRCHILD'S ESSENCE holds a peculiarly important place in the practice of internal medicine—in preventive, palliative and curative treatment; it is the only *veritable gastric juice extract*.

Given in time, it averts, or later, corrects, the digestive disturbances that attend, with more or less persistency, every morbid condition of the body, and thus in a long illness is of inestimable service in helping to maintain proper nutrition.

pleasing and grateful to the patient, it is an especially happy resource as a palliative.

Fairchild Bros. and Foster

IT IS NECESSARY TO SPECIFY FAIRCHILD'S


distriction de la contrate de la la la la contrate de la contrate de la contrate de la contrate de la contrate

SURGICAL INSTRUMENTS

ANYTHING that is likely to be enquired for in this line is sure to be found in our stock. Anything for very special requirements which cannot be regularly carried we can supply on the shortest notice, as our connections are the best. We can promise the utmost satisfaction to the medical profession in handling their orders and will esteem it a pleasure to do everything in our power to serve them. The instruments we sell are made by the best makers only and can be fully relied upon.

The National Drug and Chemical Co., OF CANADA, Limited.

HALIFAX, - - Canada.





YOU ought to ask the I mperial Publishing Co., Limited, Halifax, for

prices on PRINTING. They do the very nicest kind of work.

PRACTICAL DIETETICS

By A. F. PATTEE.

THIRD EDITION.

A valuable book of ready reference. Recommended by leading practitioners as simple, concise, exact and useful. PRICE, \$1.00. Supplied on receipt of price and to cents to cover postage, by

THE MARITIME MEDICAL NEWS.

P. O. Box 341.

Halifax, N. S.

SANMETTO GENITO-URINARY DISEASES.

A Scientific Blending of True Santal and Saw Palmetto in a Pleasant Aromatic Vehicle.

A Vitalizing Tonic to the Reproductive System.

PROSTATIC TROUBLES OF OLD MEN-IRRITABLE BLADDER-CYSTITIS-URETHRITIS-PRE-SENILITY.

and a standard and a secretary secretary secretary secretary secretary secretary secretary secretary secretary

DOSE:-One Teaspoonful Four Times a Day.

OD CHEM. CO., NEW YORK.





¶ Doctors should be interested in "ROYAL HOUSEHOLD" Flour because they are interested in the purity of food.

There is no doubt that "ROYAL HOUSEHOLD" is the purest—absolutely the purest flour on the market.

Our present process, the newest and most thorough method of milling, which we <u>control</u>, makes it so.


I Being the purest, it is necessarily the most wholesome.

One point more: Being milled from the best (and only the best) Manitoba Hard Wheat, it is richest in gluten, and therefore most nutritious.

It is really worth a doctor's while to know all he can about "ROYAL HOUSEHOLD" Flour.



ARTIFICIAL LEGS



Patent Slip Socket

(Warranted not to chafe.)

E. H. Erickson Artificial Limb Co.

Minneapolis, Minn., U. S. A.

Largest Limb Factory in the World. WRITE FOR NEW CATALOG.

NO DUTY ON LIMBS SHIPPED TO CANADA

LEITH HOUSE

Established 1818

KELLEY & GLASSEY.

(Successors to A. McLeod & Sons)

Wine and Spirit Merchants,

Importers of Ales, Wines and Liquors

Among which is a very superior assortment of Port and Sherry Wines, Champagnes, Bass's Ales, Guinness's Stout, Brandies, Whiskies, Jamaica Rum, Holland Gin, suitable for medicinal purposes: also Sacramental Wine and pure Spirit 65 p. c., for Druggists.)

WHOLESALE AND RETAIL.

Please men'ion the "Maritime Medical News."

"Man or woman cannot resist an engaging exterior; it will please, it will make its way."—Lord Chesterfield to his son.

Neither Can You Resist the Charm of the SUITINGS we are showing for Spring.::

E. MAXWELL & SON,

113 GranvilleStreet,

HALIFAX.

NEW YORK UNIVERSITY, Medical Department.

The University and Bellevue Hospital Medical College,

SES: ION 1906-1907.

The Session begins on We inesday, October 6, 1906, and continues for eight months

For the annual circular, giving requirements for matriculation, admission to advanced standing, graduation and full details of the course address:

Dr. EGBERT LE LEVRE, Pean, 26th Street and First Ayenue - NEW Y RK.

SA JEPATICA

The original effervescing Saline Laxative and Uric fuid Solvent. A combination of the Tonic, Alterative and Laxative Salts similar to the cerebrated Bitter Waters of Europe, fortified by addition of Lithium and Sodium Phosphates. stimulates liver, tones intes-tinal glands, purifies alimen-tary tract, improves digestion, assimilation and metabolism. Especially valuable in rheumatism, gout, bilious attacks, constipation. Most efficient in eliminating toxic products from intestinal tract or blood, and correcting victous impaired functions.

V/rite for free samples.

BRISTOL-MYECS CO.,
Brooklyn, New York City.



The SUBURBAN

IS A WEEKLY PAPER IN MAGAZINE FORM

It aims at making this country better known to its own people. To do that it asserts sufficient independence of party politics to tell the truth. The SUBURBAN does not care a continental whether it is a Grit or a Tory that it hits, providing it is reasonably necessary to strike the blow.

The SUBURBAN had a cartoon about the Doctors last week. It was a pretty sharp criticism on some doctors. At the same time and below the cartoon The SUBURBAN gave its opinion of Doctors in general in our country and Halifax in particular. The profession has no need to be ashamed of that opinion, given as it were without fear or favour. The SUBURBAN has for more than a year been a regular advertiser in the MEDICAL NEWS. As a test of how much the doctors read the advertising pages of the MEDICAL NEWS, we make this offer: That the first three doctors whose letters or cards are received after the issue of this advertisement, from beyond the limits of Halifax. will be put on the subscription list for one year free of charge. When you read this advertisement address your inquiry to

ALEX. McNEIL.

Publisher SUBURBAN.

199 Hollis Street.

HALIFAX, N. S.

An observant old practitioner writes us that after using it for many years in all kinds of cases

"Kasagra Never Wears Out"

Think that over. Kasagra has never varied in all the years it has been marketed. You learn what effect to expect, but that is not the point.

Kasagra is not reinforced—depends upon Cascara only for its activity; the TONIC property has not been eliminated.

These two facts account for the conclusion that "Kasagra never wears out."

Try it on a typical bad case, after a saline cathartic, and note how you can gradually decrease the dosage. The result should convince you.

FREDERICK STEARNS AND COMPANY

Windsor, Ont.

Detroit, Mich.

The feeble old folks at this season demand a gentle stimulating tonic. There is nothing better than

Stearns Wine

the ideal combination of all that is of value in Cod Liver Oil, together with Peptonate of Iron.

As a reconstructive and tonic you will not be disappointed.

Frederick Stearns and Company

Windsor, Ont.

Detroit, Mich.

"In pneumonia warmth is important because cold skin means contracted cutaneous vessels, and this means increased congestion of the pulmonary vessels."

Dr. J. E. Winters, to the N. Y. Academy of Medicine.

Antiphlogistine

is the only practical method of applying heat to the chest walls in



Pneumonia, Pleurisy, Bronchitis

without frequently disturbing the patient. It depletes the visceral blood vessels by flushing the superficial capillaries—bleeds but saves the blood.

The circulation is thus favorably affected, convestion and pain are reliev-

ed, the pulse improves, temperature declines, the muscular and vascular systems relax and rest and sleep usually follow.

DIR ECTIONS.—Aiways heat Antiphlogistine in the original container by placing in hot water. Needless exposure to the air or water impairs its usefulness.

Prepare the patient in a warm room. Lay him on his side and spread Antiphlogistine thick and as hot as can be borne over one-half the thoracic walls. Cover immediately with a cotton lined cheese-cloth jacket, previously made and warmed. Roll the patient over on dressed side and complete the application. Stitch front of jacket.

Dressings should be made as rapidly as possible.

Never fail to secure full and original packages. Small, medium, large, or hospital size.

The DENVER CHEMICAL MFG. CO. NEW YORK.

Blood Nourishment

During Lactation.

At the time when a mother must share her food supply with her child the liability to systemic depletion is great. If the quality of the blood in the mother is allowed to fall below normal, the food of the child will not be of proper life-forming quality.

Pepto-Mangan ("Gude")

restores depleted conditions of the blood by feeding it with manganese and iron. It builds rich, red blood and is a nutrient and general reconstructive tonic.

Pepto-Mangan ("Gude") is ready for quick absorption and rapid infusion into the circulating fluid and is consequently of marked and certain value in all forms of

ANÆMIA, CHLOROSIS, BRIGHT'S DISEASE, RACHITIS, NEURASTHENIA, Etc.

To assure proper filling of prescriptions, order Pepto-Mangan ("Gude") in original bottles containing 5 xi. IT'S NEVER SOLD IN BULK.

SAMPLES AND LITERATURE UPON APPLICATION.

M. J. BREITENBACH COMPANY,

Laboratory, Laipzig, Germany.

53 Warren Street, NEW YORK.

Maritime Medical News

EDITORS:

D. A. Campbell, M.D. - - Halifax, N.S. | John Stewart, M.B. - Halifax, N.S. J.W. Daniel, M.D., M.R.C.S. - St. John, N.B. | W. H. Hattie, M.D. - Halifax, N.S. Murray Maclaren, M.D., M.R.C.S, St. John, N.B. | R. Macneill, M.D., Charlottetown, P.E.I. James Ross, M.D., Halifax, N.S.

FEBRUARY. CONTENTS FOR

41

THE WORLD OF MEDICINE

PREVENTION OF CONSUMPTION.	RELATION OF KIDNEYS TO ECLAMPSIA.			
ALCOHOL IN PATENT MEDICINE.	HIDDEN INTESTINAL HÆMORRHAGE.			
FOOTRALL AT HARVARD.	RESISTANCE OF BACTERIAL INVASION.			
PATHOLOGY OF ENTERIC FEVER.	FRIEDREICH'S ATAXIA.			
DANGERS OF CURETTAGE.	RHEUMATISM OF THE FEET.			
GONORRHŒAL RHEUMATISM.	TRACHOMA IN CHILDREN.			
is epilepsy ever idiopathic?				
EDITORIAL				
~ ~ ~ ~ ~ ~ ~ ~ ~ ~ ~ ~ ~ ~ ~ ~ ~ ~ ~ ~	47			
TRACHEOTOMY AS A REMEDY	T T D D			
COUGH, A. B. ATHERTON, M. D.,				
THE PRODROMATA OF INSANITY,				
SOME COMPLICATIONS OF PREGN CALLY, Francis D. Donoghue, M	/ D D			
INJURY FROM GUNPOWDER IN	,			
H. H. McNally, M. D., Fredericto				
THE USE AND ABUSE OF ANALGE	ESICS 63			
FROM THE MEDICAL PRESS	64			
SOCIETY MEETINGS	68			
BRITISH MEDICAL CONVENTION	72			
INTERNATIONAL MEDICAL CONG				
PERSONAL PARAGRAPHS	74			
CURRENT MEDICAL LITERATURE	75			
OBITUARY	77			
FOR IDLE MOMENTS	79			
TALK OF THE OFFICE	80			

THE MARITIME MEDICAL NEWS is a monthly magazine devoted to the interests of the medical profession. Communications of general and local professional interest will be gladly received from friends everywhere Manuscript for publication should be legibly written in ink (or typewritten, if possible) on one side only of white paper. All manuscripts and correspondence relative to letter press should be addressed to The Editors, MARITIME MEDICAL NEWS, P. O. Blox 311. Halifax, N. S.

PRICE.—The subscription price is One Dollar a year, payable in advance. Ten cents a copy. Postage prepaid

Postage prepaid

DISCONTINUANCES.—If a subscriber wishes his copy of The Maritime Medical News discontinued at the expiration of his subscription, notice to that effect should be sent. Otherwise it is assumed that a continuance of the subscription is desired.

ADVERTISING RATES—may be had on application HOW TO REMIT.—Remittances should be sent by Cheque, Express-Order, or Money-Order, payable in Halifax to order of The Maritime Medical News, R. M. Hattie, Secy. Cash should be sent by the property of the payable in Halifax to order of The Maritime Medical News, R. M. Hattie, Secy. Cash should be sent by the payable in the property of the maritime Medical News, R. M. Hattie, Secy.

be sent in registered letter.

BUSINESS CORRESPONDENCE—should all be addressed to THE MARITIME MEDICAL NEWS, P. O. HOX 341, Halifax, N. S.

Fastidious Patients

are pleased with the appearance of our Chocolate Coated Tablets.

Physicians

find them more prompt in action than the same remedy in pill form.

We

offer a list of this form of medication, comprising the leading drugs and chemicals, in different strengths to suit different cases.

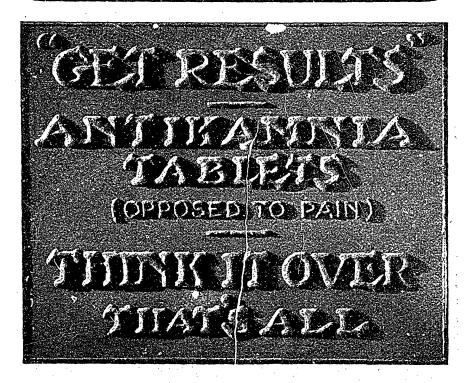
Acetanilid, Aloin Arsenious Acid, Calomel, Cascara Sagrada Extract, Codeine, Heroin, Morphine, Mercurous Iodide, Opium, Podophyllin, Quinine, Sallo Strychnine, etc.

Also leading Formulæ.

IN PRESCRIBING KINDLY SPECIFY C. CT. FROSST.

PRICE LIST AND SAMPLES GLADLY FURNISED ON REQUEST.

CHARLES E. FROSST @ CO.



THE

MARITIME MEDICAL NEWS

Vol. XVIII., FEBRUARY, 1906, No. 2

Prevention of The Sixth Annual Consumption. Meeting of the Canadian Association for the Prevention of Consumption and other forms of Tuberculosis, will be held in Ottawa on Wednesday, March 28th, 1906. His Excellency, the Governor-General, will occupy the chair at the evening session. Dr. Richer, of Montreal, will give "A Lantern Demonstration with a talk on the Exhibited Subjects."

Alcohol in Analyses conducted by Patent the United States De-Medicine partment of Internal Revenue have shown that a number of popular patent medicines contain an excessive proportion of alcohol, and consequently a special tax has been imposed upon them. Among the preparations which have thus been classed are Atwood's La Grippe Specific, Hostetter's Stomach Bitters, Kudros and Peruna. Altogether eleven "remedies" are affected by the order.

Document No. 34, of the Massachussett's State Board gives the proportion of alcohol contained in 36 patent medicines. This ranges from 12 to 47.5 per cent. In only 14 of the preparations is the percentage less than 20, while in 12 it is more than 25 per cent.

The recent agitation Football at Harvard. favoring radical changes in the rules of American football has brought forward a very interesting summary of football injuries received by the Harvard squad during the past year. On glancing at this summary one is amazed to find that from Sept. 12th to Nov. 25th, 1905, over eighty per cent. of the men engaged received some injury necessitating at least a temporary retirement from the game. With these figures before us, can it be any wonder that the thinking men of the country are advocating changes which will make the play less dangerous. A comparison of English and American football discloses the fact that the former is healthful, invigorating play; the latter dangerous, exhausting work.

Pathology of Joseph H. Barach, of Enteric Fever Pittsburgh, in an article published in the New York Medical Journal of Jan. 13th, on the Pathological Physiology of Typhoid Fever, emphasizes the following beliefs:—that typhoid fever is a disease dependent essentially upon the bacteriamia; that the Peyer's patches and solitary follicles are not the sources from

which the bacilli are sent out into the circulation, but that their marked development is owing to their peculiar histological structure or to some physiological relation that exists between the typhoid bacilli and the lymphoid elements; that perforation with the ordinary pyogenic infection is so much more dangerous than with the pathogenic infection, because to the latter there is already a partial immunity established.

Byron Robinson, of Dangers of Chicago, (New York Curettage. Medical Journal, January 20th) opposes strongly the use of the sharp curette within the uterus, except in a very few cases, and by the most skilful specialists. There is no gynacological instrument except the uterine sound that has been so extensively and badly misused as the curette. It has probably caused more suffering and death than any other gynacological instrument. injuries of the traction forceps, of the dilator and curette are profound on the genital tract. Curettage produces relief in about twenty-five per cent. only atrophic and maldeveloped uterus. The damage inflicted by curettage on the other seventy-five per cent. overbalances the relief secured by the twenty-five per cent. The relief secured by curettage subjects of anamia, neurosis, malnutrition is largely due to the preparatory and subsequent operative treatment, and the favorable mental impression. There is no operation in gynecology that requires greater skill, knowledge of pathological conditions, or extensive experience than curettage. In general, curettage of the uterus is as irrational, unnecessary, and harmful as it would be to curette the nasal mucosa.

. **

Gonorrheal Gonorrheal Rheuma-Rheumatism tism is discussed in the New York Medical Journal of Jan. 13th, by Martin W. Ware, of the Mount Sinai Hospital staff. He reports the cure of a gonorrheal knee joint by Bier's method: and in speaking of the occasional invasion of muscles by the gonococcus reports the following case. A man consulted him for severe pain about shoulder joint, which was swollen and limited in its range of The posterior axillary fold was tender and infiltrated. Eventually a swelling was detected which became so painful as to call for incision. No pus was encountered, but a turbid serum containing Gram's negative diplococci. muscles showed all the changes of interstitial myositis. Gonococci were also found in the secretion expressed from the muscle fibres and in sections of the diseased muscle.

This article throws considerable light on a most troublesome affection, the perusal of which will amply repay the interested reader.

Philip King Brown The Relation of the Kidneys writes under this to Eclampsia caption in the Journal of the American Medical Association for January 13th. From a study of 54,010 birth-records, he concludes that albumin is present in 80 per cent. of normal pregnancies; that albumin and casts are found in 30 per cent. of all pregnancies; that the renal condition is not accountable for the eclampsia which depends upon some extrarenal cause, though there appears to be some connection between the albuminuria and the extrarenal cause; that defective thyreoid or parathyreoid action is to be considered among causal factors; that toxic substances are formed in the placenta which are very likely accountable for eclampsia and possibly also for headache, œdema, abdominal pain and especially the albuminuria found in non-eclamptic and nonnephritic cases.

T. Dutton Steele, Hidden Intesti= of Philadelphia, nal Hæmorrhage. (New York Medical Journal, Jan. 20), finds the Examination of the Stools for Occult Hæmorrhage in cases of suspected gastric ulcer of therapeutical and prognostic value, but says that too much must not be claimed for the test. It must be performed under suitable conditions as to food, and other sources of bleeding must be eliminated. It will aid in determining the length of the various periods of the medical treatment of ulcer; in detecting the tendency to bleeding during the course of gastric ulcer and in anticipating and preventing serious hamorrhage; in determining when medical treatment may be considered to have failed and surgical treatment is indicated; finally under certain circumstances in detecting the development of a cancer upon the floor of an ulcer. The bleeding should stop within a week after the patient is placed on a milk diet and rest in bed. As soon as blood disappears from the stools, provided the other symptoms are favorable, the diet may be increased. If bleeding reoccurs it indicates that the diet is being increased too rapidly. Persistent recurrence would indicate that the ulcer will not heal with medical treatment and that surgical intervention is required. Boas says that when bleeding recurs persistently in people beyond middle age, development of cancer upon the ulcer must always be suspected.

J. Jonathan The Resistance Wright, of New to Bacterial Invasion. York, theorizes (New York Medical Journal, Jan. 20th, 1906) concerning "the Primordial Nature of the Forces Exerted Against the Penetration of Bacteria Beneath the Surface of the Body." Positive chemotaxis, exemplified in the attraction of the spermatozoon for the egg, and negative chemotaxis seen in the phenomenon of bacteria held back

at the periphery of the epithelial cell, are regarded as forms of electro-dynamic force. Many who have studied the phenomena of cell division have been struck with the resemblance of the karyokinetic figures to those made by iron filings in the fields of two poles of an electro-magnet. The processes suggest within the cell some form of electro-dynamics, now recognized not only as the fundamental attribute of all matter, but as the very substance of all matter. If we see so many facts pointing to the existence of intracellular forces of attraction and repulsion, if we consider that this is the fundamental manifestation of all matter, and if we know from biological and chemical studies that it is more pronounced between heterogenetic units protoplasm than homogenetic, which is in accordance with the results of recent work on immunity in its usually received meaning, we cannot escape the belief that the relation of the bacterium to the epithelial cell can only be investigated in the light of a fundamental knowledge of electro-dynamics. In the general scheme of evolution we must conclude that intracellular activities are correlated with intercellular forces. The epithelial cell in the tonsillar crypt allows harmless inorganic dust to pass through, and arrests the foreign organic protoplasm of bacteria at the surface. This is due to the trans-

mission of those habits of molecular affinity and repulsion which guide nutrition and which govern the determination of immunity and susceptibility.

♣.

Friedreich's Wharton Sinkler reports (New York Ataxia Medical Journal, January 13th, 1906) thirteen cases of Friedreich's Ataxia, all of the spinal cord variety, described by Friedreich. He distinguishes this disease from the so-called cerebellar hereditary ataxia. Of the thirteen cases, three were in one family, three in another, and two in a third, so that the thirteen cases occurred in eight families. addition one of the patients had brother who also had Friedreich's disease. There were seven males and six females. The age of onset varied considerably, but there seemed some tendency for the disease to come on at about the same age in the same family. Thus in one family where three were affected, the ages of onset were 2, 3 and 3 years; in one family with two cases the ages were 18 and 19; and in another 18 and 21. The age of onset in the fourth family group is not determinate. Nine of the cases were not over eleven years of age at the commencement of the disease. In one case it is stated that the child had never walked normally. In two cases the onset was at 18, in one at 19, and in one at 21. The knee jerk, was absent

in nine cases, present in two, and exaggerated in two: the plantar reflex was absent in five and present in eight: contractures were present in seven: speech was affected in seven; nystagmus was present in nine, absent in four patients. In one family of three patients, all died of pulmonary consumption at ages of 26, 26 and In this family there is now a third generation of three children, all perfectly normal. families in which there were two or more cases, the type of disease was similar.

*

Rheumatism L. W. Ely, another of the Feet. writer in the Medical Record, says that among the patients seeking relief at an orthopedic clinic probably the most frequent complaint is "rheumatism of the feet, yet it might be said with slight exaggeration that an article on this subject should read like the old book on snakes in Ireland: There is no rheumatism of the feet." One of the commonest affections giving rise to pain in the feet is flat foot. Another is anterior metatarsalgia, or Morton's toe. Gonorrheal arthritis or periarthritis of the ankle has often been observed, and the author says that there is a form of gonorrheal infection characterized by extreme sensitiveness about the sole, to which he gives the name of gonorrheal foot. The pathology of this affection is still a matter of Hysteria may simulate doubt.

rheumatism of the feet, and tuberculosis of the ankle and tarsus must also be carefully excluded. as any circumscribed persistent. painful swelling in the foot, especially of a child, is to be viewed with extreme suspicion. The sequelæ of fractures, and the pains of late syphilis or of locomotor ataxia must also be kept in mind. Gout and acute rheumatism itself close the list of such affections. and it is pointed out that 'acute articular rheumatism never leaves behind it a damaged joint. The treatment of these conditions is then briefly outlined, the chief adjuvants required being zinc oxide plaster, plaster of Paris, a few drugs, and some assistance from the bracemaker and shoemaker.

*

C. Cole Bradley, writ-Trachoma ing in the Medical in Children Record says that the soft follicular trachoma seen daily in New York school children is often very difficult to distinguish from follicular conjunctivitis. His rule is to classify as follicular conjunctivitis those cases in which the follicles are limited to the lower lids. these cases they are lightly scattered over the lids in rows and are superficial. When, however, these same benign follicles appear on the upper lids, even without deep infiltration of the conjunctival tissue, the case should be classed as trachoma. Cases that respond to mild astringents in a short time, or to fresh air, better food, and to relief

from errors of refraction are cases of follicular conjunctivitis. When there is doubt, it is safer to separate and isolate. Later, the hypertrophy and consequent shrinking of the conjunctiva will surely appear if it is a true case. In discussing the treatment he says that the general use of sulphate of copper is not altogether harmless, as it may lead to serious cicatricial The use of 1 per contractions. cent. solution of bichloride of mercury is harmless, and is equally good in its curative results as sulphate of copper. Copper citrate is apparently harmless, and is devoid of the objectionable features of copper sulphate. General anesthesia is unnecessary in the operation of expression. Cocaine hydrochlorate applied in solid form, about two grains to each eye, answers every requirement and obviates the necessity of a hurried operation, with its frequent extensive laceration of lid tissue.

\$

Is Epilepsy In the Journal of Nerv-Ever ous and Mental Disease Idiopathic? for January appears a contribution by Onuf which is of unusual interest. Wishing to study the blood and gastric functions in a dozen cases of idiopathic epilepsy, he made a careful selection of his subjects, excluding all in whom there was a history which might in any way tend to make the case non-idiopathic. Choosing from the most intelligent class of male patients in the Craig Colony, only fourteen out of more than fifty cases examined were considered. even upon superficial examination, to be free from non-idiopathic factors. When subjected to a more rigid scrutiny, six out of these fourteen patients were found to present muscular conditions partly muscular atrophies, partly defective muscular action without clearly demonstrable atrophy. The distribution of the disturbances was fairly definite: -(1) "Wing-like" standing off of the scapulae, due apparently chiefly to weakness of the trapezius; possibly also seratus magnus, and rhomboideus, and levator anguli scapula muscles: (2) atrophies of the scapular muscles in a strict sense, namely, infra-and supraspinatus: also occasionally of the deltoids and other muscles of the shoulder joint; (3) lordosis of lumbar spine in erect position, disappearing in sitting position, a phenomenon clearly explained already by Gowers in "Pseudomuscular Hypertrophy" as due to weakness of the extensors of the hip, causing an inclination of the pelvis forward, and compensatory bending backward of the body; (4) pes valgus; (5) involvement of the facial muscles (two cases only); (6) electrical changes manifested most frequently by a reversal of the galvanic formula, particularly in the deltoid muscles; (7) fibrillary twitchings (two cases)."

These symptoms were detected only on close examination, and

might readily have been overlooked by a less careful observer. It is a question "whether a case of epilepsy thus complicated can be called idiopathic or not. If we have to deal with a spinal form of muscular atrophy, then it would be rather risky to consider the epilepsy as idiopathic. * * * Somehow the more thorough the inquiry and examination the less becomes the percentage of cases to which the appellation 'idiopathic' remains justifiable."

The War Against Quackery.

Our good American friends, always on the alert for some fresh diversion, are just now enjoying what threatens to prove a surfeit of investigation into various iniquities. The magazine of this day which does not number among its contributors some daring writer who, with keenly pointed pen, reveals to an astounded and horrified public the profundity of the degradation to which the greed for gain compels men, must find singular difficulty in attracting readers. The "Story of Amalgamated," the exposure of the methods of the great insurance companies, the revelations of the corrupt practices of those in control of civic, state and even national administrations. have followed one another with singular rapidity, and have awakened our cousins to the South to much introspection and questioning as Just now there to the future. appears to be an almost hysterical

desire on the part of fame-seekers to unearth fresh scandal, and the promises of revelations to come continue to send thrills of expectation through the insatiable searchers after excitement.

It is hard to believe that so unseemly a scramble on the part of magazine writers to lay bare the unrighteousness of a nation does not indicate a want of balance which should be taken into account in the final judgment. free a play of the imagination may add to the spectacular effect but surely detracts from the reasonableness of an argument, and we may have suspicion that much of what we read in these "revelations" is coloured far too highly. Yet where there is so much smoke. the existance of some fire well be suspected, and it cannot be doubted that there is room for improvement in the ways and means by which some of our American neighbours acquire their wealth.

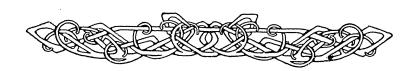
From the physician's view-point, an interestic, perfectly justifiable and highly commendable agitation is that aimed at the sale of proprietary medicines, which has been carried on for some time by several of the better class journals, notably Collier's Weekly and the Ladies' Home Journal. The articles in these journals have all been moderate in tone, and have been convincing because of the skillful manner in which proofs of the contention have been set

forward. It is gratifying to know that the campaign inaugurated by these excellent journals has created widespread interest, and that already there are ample indications of good results.

And now we have the satisfaction of knowing that quackery in its more vicious phases is being brought under the search light. Some recent revelations of the methods of the "Force of Life Company" have attracted the attention of President Roosevelt, who, with his usual energy and discernment, has adopted what was doubtless the most effective expedient for dealing with such a case. Two directors of the company were arrested, charged with using the Post Office with intent to defraud. In the course of the investigation, so far as it has been conducted, it has transpired that the company has or has had on its directorate several of the leading financiers of the Republicmen who were supposed to be of unquestionable integrity. names of nearly a million patients appear on the books of the concern, and proof has been adduced of the most shameless and iniquitous abuse of the credulity of unfortunates, to whom impossible promises were made, and from whom were exacted fees and prices

enormously in excess of actual value. Doubtless many other concerns, equally as disreputable, continue to ply their nefarious trade, but it may be hoped that, a beginning having been made, it will not be long before the most objectionable at any rate will be exposed and punished as they deserve.

It is a hopeful sign of the times that a very respectable proportion of the leading magazines now refuse to accept the advertisements of "patent" medicines. Is it too much to expect that the religious periodicals will soon follow suit? Possibly it is even not too venturesome to trust that there is a day coming when members of our sister professions, notably judges and clergymen, will cease to give testimonials to the nostrums so widely advertised. The doctor has a practical interest in all this-though very different in character to that which some unkind people consider, and he forsees in the events of to-day a presage of a healthier and saner race, freed from the temptation to self-dosing to which so many now give way, and which is responsible in no small measure for the "nervousness" and other forms of illhealth so prevalent in our time.



TRACHEOTOMY AS A REMEDY IN SEVERE WHOOPING-COUGH.

By A. B. ATHERTON, M.D., L.L.D., Surgeon to Nictoria Hospital, Fredericton, N. B.

(Read before Canadian Medical Association, Halifax, Aug., 1905).

N December 29th, 1903, I was called to see G. B., aged 6 years, who had been suffering from whooping-cough for ten or twelve days, which was becoming more and more severe. During the following week or so I used inhalations of eucalyptus oil and various other remedies with but little effect. During this time the temperature ran from 99.5 to 101°, and he was considerably prostrated by the disease. About every half hour at night the boy was wakened by the attacks of cough.

On Jan. 8th, he complained of a sore throat, and when I saw him the next day I found the tonsils inflamed and a few small white spots scattered over them. ordered a mixture of chlorate of potash and tincture of iron, and in twenty-four hours the tonsils had cleared off. On Jan. 10th, however, croupy symptoms appeared and became more pronounced in the evening. I therefore, for fear the throat affection had been diphtheritic in nature, gave 3000 units of antitoxin subcutaneously, and began the inhalation of steam from slaking lime. This was done about midnight. During the ensuing day his breathing continued much the same, but as night approached the dyspnea became worse and 1500 more units of the antitoxin were administered. remained with the patient during the night and tried a third dose of 2000 units at 2 a.m. Notwithstanding all this the dyspnæa and struggles of the boy became more and more severe, and at 5 a. m. I was forced to perform tracheotomy. The chloroform was administered by my friend Dr. McGrath, and the nurse rendered other assist-The operation was done at the patient's home by the light of coal-oil lamps.

As was expected, instant relief was given to the croupy symptoms, while in addition a very marked change for the better was observed in both the frequency and severity of the paroxysms of cough. Whereas the interval between the attacks had been only about half an hour previously, now it was two or three hours, and furthermore they were far less violent and of shorter duration.

I kept up the steam inhalation. Jan. 13, 9 a.m.—The patient has got on fairly well since the operation, and slept most of last night. The inner tube has been taken out for cleansing whenever required, and the usual aid given in assisting in the expulsion of mucus.

Henceforth the steam is to be omitted part of the time.

5 p. m.—As the lower end of the outer tube seemed to be getting obstructed, I removed it to clean away the inspissated muco-purulent matter which had accumulated there. The breathing still continuing good, I decided to leave it out and see how things would turn out.

Jan. 14.—Respiration has gone on fairly well since the tube was left out, and I therefore did not replace it. Steam stopped.

From this date the opening in the windpipe was allowed to contract, and in about ten days the air and mucus ceased to pass through it. As the aperture grew smaller, and especially after it completely closed, there was some increase in the frequency and violence of the cough, but it never became anything like as troublesome as it had been previous to the operation.

REMARKS.—It will doubtless be said that the proposal of such a measure as tracheotomy for whooping-cough is chimerical, and that it is altogether too heroic a remedy for this disease. But it is only, of course, when medical treatment has had a fair trial and the patient is threatened with death

from the suffocative effects of the cough, that one would think of resorting to it. Certainly the marked relief afforded in the case reported seems to justify its employment in such instances.

It is probable that very few persons have ever had occasion to do tracheotomy for such a complication as laryngitis, seeing that out of a dozen or more works treating of whooping-cough, I find it referred to in only Ziemmsen's Encyclopiedia of Medicine and in Twentieth Century Practice. In the former a very brief reference is made to it. It says that: "In very rare cases croupous laryngitis has made its appearance in the course of the disease and almost always with a fatal result." It does not mention that tracheotomy had been resorted to in the treatment. In the article in the Twentieth Century Practice (by O'Dwyer and Norton) it is said that intubation was employed in three such cases, and this was attended by some considerable relief to the cough, and its trial is therefore recommended in grave cases of pertussis as a legitimate procedure. With this recommendation is coupled the advice to use only hard rubber tubes which do not become encrusted with calcareous deposits as the metallic ones do after their retention for three to five days.

At the time I operated on my patient I was not aware that intubation had ever been tried or

recommended in such a case. When confronted with the necessity of giving relief to the laryngeal stenosis I thought of intubation, but immediately dismissed it from my mind because it seemed to me that the tube would not be easily retained in place on account of the violent fits of coughing. Besides, I supposed it itself would be a source of irritation to the hypersensitive glottis, and therefore even increase the frequency of the attacks.

There is no doubt that most of the deaths from whooping-cough are due to the suffocative effects produced by the violence of the paroxysms. The spasmodic stage of the disease becomes most pronounced towards the end of the second week and continues for two or three weeks longer. During this period we get the cyanosis, ecchymosis of the conjunctiva, epistaxis, hebetude, convulsions, etc., which accompany that stage.

Now if we can divert the current of air away from the oversensitive glottis, and at the same time provide another outlet for the escape of mucus, etc., from the trachea and bronchi, it is reasonable to suppose we shall largely remove the exciting cause of the frequent attacks of spasm in that part. Such seems to be the explanation of the good effect upon the whooping-cough which resulted from the tracheotomy in the above case.

It will probably be objected that tracheotomy is itself an operation which more or less endangers life, and may therefore be as serious as the disease.

According to statistics, from five to fifteen per cent. of those attacked by whooping-cough succumb to it, and as the operation is chiefly to be restricted to these in its application, one is justified in taking some risk in doing it. We think, however, this will be very slight in patients from one and a half or two years upwards; provided a fair amount of skill be exercised in the operation, and the after-treatment be conducted properly. In children younger than this the operation is apt to be more difficult and the risk run somewhat greater. Consequently one would be more inclined to hesitate to recommend it in them. Still in desperate cases it might be tried even in these.

In conclusion allow me to call attention to the importance of getting rid of the tracheotomy tube as early as possible in laryn-I have for many years geal cases. been in the habit of removing the tube in croup within forty-eight hours after the operation, and I have found that by that time the tissues around the opening have become so hardened that the channel made remains freely patulous for several hours; and by that time it not infrequently happens that the obstruction in the larynx has sufficiently yielded to

permit a considerable amount of air to pass, and when supplemented by that which comes through the tracheal aperture, there will be enough supplied to the lungs to sustain life. If such a favorable result does not follow, one has only to re-insert the tube for twelve to twenty-four hours, and again try leaving it out.

A similar course may well be followed if tracheotomy is used for pertussis, although it is probable that the tube would require to be left in longer in such cases, as the tendency to severe spasm lasts for some weeks:

In the case reported it will be observed that the tube remained in the trachea only thirty-six hours, and its use for that short time was sufficient to save the child from a death due to

laryngitis and also to give great relief to the whooping-cough. The relief to the latter disease was doubtless considerably prolonged by reason of the cough keeping the aperture in the windpipe open: longer than usual. During an attack the spasmodic closure of the vocal cords would necessitate the forcible expulsion of the secretions through the tracheal wound, and thereby more or less prevent its healing. For this reason a longer period would elapse after the tentative withdrawal of the tube in the case of whooping-cough before there would be need of its reinsertion; while in many cases the tendency to severe spasm would probably have by that time sufficiently abated to permit of its being permanently dispensed with.



THE PRODROMATA OF INSANITY.

Ry W. H. HATTIE, M. D.,

Medical Superintendent Nova Scotia Hospital.

(Read before Canadian Medical Association, Halifax, Aug., 1905.)

OME years ago a paper, bearing a title very similar to that upon which I now venture, was presented before the Harveian Society of London by one of England's most eminent alienists. The subject was dealt with comprehensively, and so great a variety of symptoms prodromal to mental disease were presented that, it is said, every one who heard the paper went away in a great state of perturbation; every one discovered that he possessed on his own account some of the symptoms indicative of oncoming insanity. In the face of such an experience by one whose fame is for all time established amongst those who favour psychiatry, it surely requires courage as well as presumption in me to come before you with a paper on the prodromata of mental disease.

Lest you fear that you may, like those of the Harveian Society, be stimulated to an unpleasant degree of introspectiveness as my paper proceeds, a disclaimer of evil intent at the outset may be reassuring. There is to be no attempt at exhaustiveness in this paper. It will not venture even a superficial glance at the whole psychiatrical field, but will deal

only with the more common forms of mental derangement-those with which the general practitioner is more or less intimately acquainted. And because it is presented by one whose work is done in a hospital for the insane, it must not be regarded as authoritative, for the asylum physician has little opportunity of learning about the earlier manifestations of insanity, which necessarily come under the observation of the general practitioner. As a matter of fact we of the psychiatrical specialty, after a long period of observance of our medical brethren who exploit other lines, have concluded that it is time that we too assumed the convenient expedient of poking the responsibility for our ignorance upon some other branch of the profession, and the special reason for bringing my paper into being is to secure an opportunity to call the attention of the family doctor to the splendid opportunity he has of contributing towards our enlightenment by thorough study of early symptoms and careful estimate of their relative importance. The majority of patients coming to institutions for the insane are incapable of giving a reliable account of the development of their

disorders, and the asylum physicians must necessarily depend almost entirely upon the histories which accompany patients. meagreness of such histories frequently bears testimony, of the silent yet eloquent sort, of lack of interest in mental cases on the part of many physicians in general practice. Yet it is generally coneeded that no other illness compares in fatefulness with mental disease; there is none which causes greater distress to friends; none more dreaded or from which recovery is more devoutly to be wished for; and none which more intimately touches individual, family and nation, or which is of greater import from sociologic. or economic viewpoints.

When with these facts we have also to consider that insanity is rapidly increasing in civilized countries, and that it is a condition which is often arrested in its incipiency, we have surely a sufficient combination of reasons why the general practitioner should regard mental disease as of no less importance than other conditions which he is called upon to treat, and should lead him to a careful study of mental abnormalities.

It is rather a peculiar circumstance that the majority of physicians are especially interested in the one form of mental disease from which there can be no recovery—general paresis. It is very desirable that an early

diagnosis should be made in this disease because of the fact that it often manifests itself in a profligacy which may bring financial ruin to patient and family, or in a moral lapse which may lead to unfortunate legal complications, and cause great mortification to friends. Physical symptoms, especially pupillary phenomena, tremour of lips and tongue, exaggeration of knee jerk and some blunting of cutaneous sensibility, are commonly to be determined very early in the disease, and are of such diagnostic importance that they should always be looked for in an individual approaching the age of thirty-five or forty whose general behaviour has undergone notable change.

It is not generally recognized that the type of general paralysis has undergone considerable variation of late, and that the mental manifestations are often those of nervous exhaustion rather than the expansiveness and grandiosity which have coloured the classical picture of the disease. Frequently there are early complaints of disordered digestion, lack of energy, disturbed sleep, difficulty in concentrating thought, failure in memory and uneasy sensations in the head, which are told with such an air of concern and with such minuteness of detail as to convince the physician that he has a case of neurasthenia to deal with, and should a careful physical examination be omitted the real

condition may be quite overlooked. The danger of this error is increased because of the fact that general paralysis is very prone to occur just at the "neurastlienic age." In some instances the earlier stages of general paralysis are characterized by mental depression, and one might at first think he had melancholia to deal The physical symptoms are really the only constant ones in the disease, and they should always be looked for in the first examination of any mental patient. There is perhaps no form of alienation in which it is more desirable to have the patient committed to an appropriate institution at the earliest possible moment. Certain it is that if we are ever to escape from the unvaried fatality with which the disease has thus far confronted us, we must diagnose at the very beginning and institute treatment at once.

Several recent writers have attempted to trace a close analogy between general paralysis and a condition which is especially apt to appear during the years of adolescence—the dementia pracox of Kraepelin's conception. The term dementia pracox is not ideal, but so large a company of authors have heaped their criticisms upon it that there appears to be no further need for abusing it, and so it is accepted for the purposes of this paper. The condition is one which, in its

earlier stages, may present itself in at least two and possibly in three forms, but it is generally characterized throughout its course by a peculiar suspension of emotional activity, and nearly always ends in a state of profound apathy and indifference, rendering the patient quite unfit for anything but institutional life. It is a very common form of mental disorder. including a considerable majority of all cases occurring under twenty-five years of age, and offers an extremely unfavourable prognosis. It seems, moreover, to have been rapidly increasing in frequency of late years. For these reasons, and also because it contributes the greater proportion of the dements to the population of our asylums, it is a variety of mental disease which should receive most earnest consideration.

Just as a blunting of the moral sense may be one of the first signs of general paralysis, so the development of bad habits may be prodromal of dementia pracox. A reasonless depression is also an early symptom in a fair proportion Lack of attentiveness, frequently recurring dreamy states, and especially failure to show natural affection for and interest in parents and friends, are very suggestive symptoms. A state of depression accompanied at the very onset by vivid hallucinations or confused delusions generally indicates dementia præcox. A tendency to silly

laughter and grimacing, flightiness and weakness of judgment are all more or less indicative of this disease. It is not until the condition has become very advanced that failure in comprehension or impairment of memory becomes noticeable.

Kraepelin limits the use of the term melancholia to cases showing a rather characteristic depression, and which generally appear in the involutional period either coincident with or following upon the climacteric. Apprehension and depression are constant features, but delusions need not be present, and there may in fact be no intellectual defect until the condition has lasted for a long time. Such patients often suicide in spite of the absence of delusions; a fact which is attested to by a long list of self-ended lives. The early recognition of the disorder is consequently of great importance. Amongst the symptoms which first become manifest, certain sensory symptoms deserve consideration. One of these is headache, or perhaps more correctly a peculiar distressing sensation which is usually persistent and not relieved by sleep, which is often accompanied by variously described paraesthetic sensations and sometimes by vaso-motor disturbances, and which has often associated with it a feeling of weariness and incapacity, and an indefinable fear. Insomnia is another early symptom, which,

while by no means limited to melancholia, is especially important in connection with this disease. It should always receive most careful attention. Loss of muscular tone with a feeling of weakness and a flabby state of the muscles, class amongst the prodromal symptoms of melancholia, and constipation—frequently of a most obstinate type—is extremely. common. Digestive disturbances with consequent nutritional defect and loss of weight often coexist. The mental symptoms appear gradually as a rule, ind slowly increase in intensity. Some emotional depression may be noted early, but memory remains good for a long period, and the patient is frequently able to talk intelligently and usually without manifest effort during this time.

In the forms of insanity which tend to recur, there is offered an especially good opportunity for studying the early symptoms. The recurrent manias and the recurrent inclancholias of the older writers have, with certain other psychoses, been grouped by Kraepelin under the term manicdepressive insanity. The applicability of this term becomes apparent to anyone who has had an opportunity of studying several attacks of mental disease in a single individual, for it is found that each attack presents features of its own, that some are especially characterized by exaltation, others by depression, while still others

show an admixture of exaltation and depression, and yet, as far as can be determined, the pathologic condition is the same in each instance. The symptoms premonitory of either phase of this psychosis may be divided into objective and subjective. Among the objective symptoms which often indicate the advent of a maniacal attack may be cited unusual alertness, quickened muscular reaction (especially indicated in unusually rapid play of the muscles of facial expression and of gesturing), a tendency to over activity, and often an improvement in the general "set-up" of the individual. There are sometimes attacks of muscular twitching, sometimes tremour-especially when finer movements, such as those of writing, are attempted, and very often an unusual degree of loquacity. Subjective symptoms of an approaching manie attack include a feeling of unusual well-being, a desire to be occupied, widened and increased interest in the affairs of life, and apparently lessened need for food and sleep. These symptoms may be present for some time without there being any noticeable flaw in mental action; in fact, the period may be one characterized by exceptionally good mental work. But if they are abnormal to the individual, and especially if there be predisposition to mental disease because of heredity or a previous attack, they are strongly presumptive of oncoming excitement.

While, in a general way, objective symptoms predominate before an attack of excitement, subjective—or in other words sensory-symptoms are most prominent in antecedence of depressed states of mind. A series of symptoms may precede the depressed phase of manic-depressive insanity which correspond very closely with those which have been described as premonitory of melancholia. Comparative youth, a bad inheritance, and especially the history of a previous attack of mental trouble, point to the depressed phase rather than to melancholia, and an early appearance of indecision and of loss of capacity for effort add to the likelihood that an attack of the depressed phase of manicdepressive insanity is impending.

Many attacks of mental trouble have their incidence in an attack of acute bodily illness. The various febrile psychoses, and some of the cases of collapse delirium, etc., are especially to be thought of in this connection, but an attack of manic-depressive insanity, melancholia, or dementia pracox, may be determined in this way. The infectious diseases are most likely to be followed by mental disorder, and typhoid seems to be particularly apt to leave behind it a mental warp. Sometimes the mental symptoms so obscure the clinical picture that the underlying general disease may be overlooked. Psychical enfeeblement in the spheres of comprehension, thought, memory, emotion and action suggest a coexisting physical condition making its damaging influence felt in all these directions, and it is especially associated with an acute infection that such mental symptoms are found. Occasionally mental symptoms may really antedate other symptoms of an acute febrile process.

My paper is intended to be suggestive. Enough has been outlined to show that, even with our present knowledge, the watchful family doctor may often be able to detect mental disorder in its incipiency—when the greatest ikelihood exists of improvement

under treatment. Of course in estimating the importance of predromal symptoms, one should give full value to the natural temperament of the individual. predisposed individual, such symptoms as have been noted may be of the most serious import, while in one whose family history and personal past are good, they may mean but little. It may at times be very difficult to determine when one has to deal with prodromata and when with an actual Much observation will be necessary before our knowledge will have attained anything like a satisfactory degree of accuracy.



SOME COMPLICATIONS OF PREGNANCY TREATED SURGICALLY.*

By FRANCIS D. DONOGHUE, M. D.,

Boston, Mass.

years, our knowledge of a p p endicitis and an eoplasms; complicating pregnancy, has been considerably increased.

Surgical interference has also been encouraged by the attitude of obstetricians toward "operative delivery in cases which may be called, from the surgical standpoint, uncomplicated. This is on the increase, especially in large cities, and, undoubtedly, tends to encourage surgical intervention in a growing list of obstetrical conditions. The practitioner, who has seen the development of "surgical trusts" under the name of "hospitals," hesitates when he considers what his financial end is to be if he further countenances the fallacious idea that patients cannot be successfully treated at home.

On the other hand, the desire for personal consideration and to remain at home, if possible, is still strong among those who have not contracted "the hospital habit."

With the large number of competent operators who desire only fair remuneration for services rendered it rests with the general practitioner whether or not he will lose the best part of his practice among the great middle class as he has lost it among what may be considered the opulent poor and the economically inclined opulent.

The value of recognizing deviations from the normal early in the conduct of these cases cannot be overestimated; acting with conservative promptness in the presence of dangerous complications will save many lives, both fetal and maternal.

Surgical interference is more important in certain conditions in the pregnant than in the non-pregnant.

Appendicitis.

Appendicitis frequently complicates pregnancy. The condition of obstinate and continued constipation which is so frequent during pregnancy must be looked on as a predisposing cause.

There is but one point in the diagnosis which I wish to emphasize: If there is cessation of pain without amelioration of local signs, operation is indicated at once.

The relief of tension brought about by perforation of the appendicular wall will be followed,

^{*} Extract from the Journal of the American Medical Association, February 25, 1904.

in a few hours, by an increase in the infected area, making the results of an operation more doubtful.

Pain in the right iliac fossa, which increases as the uterus enlarges and pushes up out of the pelvis, should be looked on with great suspicion. Especially is this true of cases in which abortion comes on, following such pain.

A history of one or more such abortions should suggest surgical interference, even if the physical signs do not point definitely to the appendix.

Ovarian Tumours.

Tumours of ovarian or tubal origin are dangerous from their position, obstructing delivery, from torsion of the pedicle in the case of the former, or from inflammation.

A differential diagnosis between ovarian, tubal or uterine tumours, if the tumour is low down in pelvic cavity, is often difficult or impossible.

Extrauterine pregnancy presents such a varied clinical picture that it never can be excluded in making a diagnosis.

Fibroids.

When pedunculated, fibroids closely simulate ovarian tumours, and are liable to the same kind of accidents, while subperitoneal or interstitial fibroids may cause trouble in various ways. Change in the tumour itself, or in its relations, and the cardiac, vascular

and nephritic changes which take place with tumour development, all make for early operation, at least during the child-bearing ages.

Fibroids present in a uterus after the age of 40 may give rise to symptoms which are sometimes attributed, before operation, to an increase in size or to a change in the character of the uterine growth. Operations have been repeatedly done under these conditions, and a pregnancy found as the basis for the apparent lighting up of the growth.

One case of mine was of this character, and there appears to be no way surely to escape from this error in diagnosis.

On moral grounds, the induction of labour early in pregnancy has no justification whatever. It is fully as serious as the performance of an operation to relieve the condition which complicates the pregnancy, and in the great majority of cases the pregnancy will continue to term.

Conclusions

When there is a history of a well-marked attack of appendicitis in a young woman, operation should be performed as an antecedent to marriage.

With well-maked, acute symptoms, referable to the right iliac fossa, in the presence of pregnancy, operate at once.

The same treatment should be applied when there is gradual increase of marked discomfort in the same region.

Operation should be advised, prior to marriage, if tumours of the uterus or appendages are known to be present.

The treatment of ovarian not recognized uterine tumours. until pregnancy has occurred. should be governed by the conditions existing in the individual case.

At or near term, an operation may be performed which will remove the condition, and, at the same time, permit the delivery of the child.

ANTISEPTIC BABE. THE

By Edna Kingsley Wallace

We can sterilize his bottles, we can boil his little mug, We can bake his flannel bandages and disinfect the rug That envelops him when he partakes of medicated air; But there's one impossibility that leaves us in despair-And a not unjustifiable one, you will allow-To wit: we fear 'twould never do to sterilize the cow!

So we feed the baby Medicus's hygienic dope, And we wash his face with germicidal antiseptic soap, And we brush his little toofums-or the place where they will be-With diluted glyco-thymoline, most sanitari-lee; Then despair to see a milky effervescence supervene On a countenance which heretofore was surgically clean.

Thus, although we strive to conquer every septic circumstance, Yet we greatly fear a ghastly mischance; For albeit, we bake and boil his things, and scrub and soak and souse. As if in his anatomy forever keeping house,-The recklessness with which he sucks his vagrant tiny thumb Imperils much his precious antiseptic little tum.

We are careful of his hours, we are thoughtful of his toys; We are mindful of his sorrows, and judicious of his joys; We are prayerfully considerate of needful decipline, Of our little "Mother's Handbook" and the precepts writ therein; And we strive to render sterile all designed for mouth or tum, But one frightened danger menaces—we cannot boil his thumb,

-Harper's Magazine.

INJU RY FROM GUNPOWDER INVOLVING BOTH EYES.

By H. H. McNALLY, M. D.,

Fredericton, N. B.

OT as a specialist in eye work do I report this case, for I am a general practitioner. On the 12th of July last I was called to Gibson, a distance of one and one-half miles from my office, to find a boy, by name Loriston Estabrooks, fifteen years of age, blackened and burned and apparently blind from the explosion

of gunpowder.

Having bored a hole in a block into which he had poured several ounces of gunpowder, plugged this with paper, driven in a plug of wood and set fire to the paper. Not igniting as fast as his liking demanded, out he pulled the plug and off went the powder while he was peering into the hole, therefore receiving the full force of the explosion in the face and eyes.

His eyelashes and eyebrows were burned off as well as some of the hair on his head. His forehead, nose and cheeks were as black as charcoal. The whole surface of the eyeball was as black as his forehead.

What was I to do? Prevent as much disfigurement as possible, and uncover some of the iris if nothing more, that the oculist might later on do an iridectomy and give light.

With these ends in view I began my task and at once found the whole conjunctival surface of the eyeball cooked. Under cocaine it was dissected, the powder of course lifted off with it. After completing one I thus treated the other. The same method was applied to the face, but to clean this it was necessary to scour off every bit of blackened epidermis, and then this lotion was kept applied: Calamine, Zinc Oxide, of each 21/2 drams; Glycerine, 4 drams: Aq. Calcis, 4 ounces; Hydrogen Peroxide add to 8 ounces.

It is very gratifying to know that this removed every blackened spot in the skin; there is not now a particle of discoloration.

I did not bandage the eyes fearing the formation of adhesions. When in much pain morphia internally was administered, and to the eye was applied a 2% solution of cocaine. Liquor atropia, 2 grains to the ounce, was applied twice daily. The secretions were washed away often with boracic lotion. Later on an ointment of ung. hydrarg. ox. flav., one grain to the dram, was applied to lids several times daily.

The boy now sees out of both eyes; one pupil is partially obstructed by a white scar, but he is able to work in a cotton mill and play ball as well as any boy.

THE USE AND ABUSE OF ANALGESICS.

HAPTER III of the special article of The Physician and the Pharmacopeia treats of analgesics, one of the most important and at the same time most misused classes of drugs in the whole materia medica. importance of a thorough acquaintance with these remedies is obvious, and the impropriety and danger of the use of nostrums containing them without regard to the special needs of the individual case is emphasized. The danger of forming the opium habit, from even a short use of the drug, is well known and other agents are only a little less harmful, if at all, yet there are few physicians who duly appreciate the extent of such addictions, and how much the nostrum makers profit by them. administering these drugs they should be disguised as far as possible, and this is more readily accomplished with the deodorized preparations. For convenience, these remedies are divided into five groups: the opium, atropin, acetanilid, chloral hydrate and bromid groups, the first three being more properly analgesics and the last two soporifies, though the distinction is not an absolute one. The different preparations of opium are taken up separately, and it is remarked that the deodorized tineture is far superior to all the nostrums. Of the alkaloids, apomorphin as a hypnotic, in 1/30 grain doses, is said to have the advantage of not

producing a drug habit. Cannabis indica is a comparatively unimportant member of the opium group as here considered, but special mention is made in this connection of the extravagant claims made for the nostrum bromidia, which is one of the bludgeon type of hypnotics that may be very dangerous if used as advised by the manufacturers, on account of the chloral hydrate content of fifteen grains to the dose directed to be repeated hourly if needed to produce sleep. atropin group includes the crude drugs yielding the mydriatic alkaloids. Atropin is of value in combating pain mainly when it is of spasmodic character, and if the drug can be applied directly to the nerve terminations of the affected part. In lead colic this can be accomplished by the internal administration of belladonna, preferably a pill of the extract coated with salol or keratin to insure its passage through the stomach without dissolving. The use of scopolamin as an anesthetic is mentioned, but the opinion is expressed that its application in surgery must obviously be very limited. None of the mydriatic alkaloids should be used as soporifies except in case of urgent need as the benefits may be more than offset by their disadvantages. Hyoscin and hyoscyamin are of little use in relieving pain, hence they can hardly be considered as analgesics.

Journal A. M. A., January 13.

FROM THE MEDICAL PRESS.

The Medical Relations of Mouth Conditions.

UNCAN BULKLEY, New York, remarks that in the course of his dermatologic practice he has had frequent occasion to note oral conditions, and has become much interested in the subject. The importance of proper mastication is emphasized and incidentally he emphasizes the very great advantage of thorough mastication in seasickness. remarkable vitality of the oral tissues is also noted, and is explained in part by the character of the saliva, which is affected to a very large extent by various bodily conditions. We must look. therefore, to the constitutional condition of the individual as modifying the saliva, or soil in which the micro-organisms of the mouth are bathed, for the cause of many of the disorders that may affect the parts. Any diminution of vital resistance has its effect on the structures of the mouth as elsewhere. Dyspepsia is a fertile source of mouth trouble, as constantly observed in the case of so-called "canker sores" and dental decay may follow and vary with the condition of the stomach. Bulkley has also often noticed the effects on the gums and teeth of the acid state associated with gout, rheumatism, and rheumatoid arthritis, and has seen Rigg's

disease markedly benefitted by a purely antacid treatment. He asks why should not dentists more often seek the aid of a physician in some of these cases. Syphilis. of course, is the most frequent cause of buccal lesions, and it is very important that dentists should be able to recognize the effects of the disease in this location. This is a matter on which he had before addressed the dental profession, and he repeats his warning here. Aside from canker sores due to disordered digestion. leucoplakia is probably the next most frequent diseased condition found in the mouth, usually in men and principally in those who have used tobacco. It is comparatively harmless, though it may be the starting point of epithelioma if injudiciously treated, but it is often perplexing on account of its resemblance to the lesions of syphilis, and many a patient has been long under needless specific treatment because of this innocent local affection. Epithelioma is the most important disease of the mouth, as elsewhere, and here the dentist can be of service in many ways. In many cases, it is started and kept up by irritation by ragged, decayed teeth or by amalgam fillings, and these should be sedulously looked to and corrected. With any suspicion of epitheliomatous conditions, competent medical counsel should be advised, and any meddlesome procedures a voi ded. Lupus sometimes affects the mouth, but it is so rare in this country as hardly to need consideration. Localized tuberculosis, however, is not so rare. and is often mistaken for syphilis. Patients should be warned against neglecting this. Lastly, Bulkley mentions the reflex disorders due to bad or to imperfect teeth, and the frequent need of the dentist's assistance in such cases, also the derangements of digestion and nutrition due to imperfect oral antisepsis.—Journal of the American Medical Association.

The Perils of Being Shaved.

At the Marylebone County Court on Monday, a case of some moment to men who shave, or are shaved, was heard before Judge Self and a special jury. The plaintiff, a male nurse, claimed damages from the proprietor of a hairdresser's shop in West London on the ground that whilst he was being shaved he contracted a skin complaint. defence was that the plaintiff did not suffer from the complaint, and on his behalf an assistant was called, who said that sometimes carbolic acid was used as an antiseptic. He added that he did not use it, "because it was not obligatory," but only used hot water and Another witness for the defence was a member of the House of Commons, who stated

that he had often been shaved at the shop in question, and intended to continue the practice, a remark which prompted the plaintiff's counsel to ironically wish him "A Happy New Year." A second barber having mentioned that "he had separate mugs for his less cleanly customers," and "that some fussy people kept their own mugs," the judge submitted the case to the jury to decide, mentioning that it was one of peculiar interest to him, because he himself was in the habit of visiting barbers' shops. The jury found for the plaintiff, and awarded him £15 damages. Possibly the plaintiff's success will help to teach a much-needed lesson to a large class of persons who have it in their power, by carelessness or wilful neglect, to propagate infectious and loathsome maladies. The safest thing is for a man to shave himself, but if he pays someone else to do it for him he ought not to be exposed to the risk of contracting skin disease. It is easy and inexpensive to keep razors, brushes, and mugs in a clean state; and no one who cannot do this is fit to pursue the calling of a barber. afraid, however, that the inspection by experts of the conditions under which the average knight of the razor carries on his trade would result in revelations sufficient to frighten away most of the customers.—The Hospital.

Animal Remedial Preparations.

J. W. Wainwright contributes an exhaustive paper in the Medical Record on the various glandular and other animal extracts which have lately come into use in therapeutics. He says that the striking effect of thyroid extract in myxedema is an ideal illustration of Brown-Sequard's theory, and this preparation has received the greatest amount of study. ent observers still hold conflicting theories in regard to its action, but thyroid extract has been used with more or less success in myxedema, operative myxedema, exophthalmic goiter, and obesity. Several cases of cure or improvement have been reported of diabetes mellitus, eczema, and even in hemiplegia. It is claimed also to render more active the process of bone formation, and is, therefore, useful in fractures. Thymus gland or its extract has given somewhat similar results, except that it does not stimulate the heart or cause increased metabolism. It has been given with good effect in rachitis in doses of as many grams of the fresh gland as the child is months old. The object is to substitute the gland extract for the deficient internal secretion, while at the same time the general health is improved. Suprarenal therapy is then discussed at length, its various applications being described in detail. The author says it is probably the best hemostatic known, as it acts by contracting

the small arteries, and has no chemical or other effect on the blood, non-irritating, and does not form a clot. Pituitary gland has been used with good results in acromegaly and paralysis agitans. Spleen extract is employed in Hodgkin's disease, anemia, and all diseases with enlarged spleen. Hepatic and parotid extracts, pepsin and pancreatin, renal and nerve extacts are also described, and their uses indicated, as well as testicular, prostate gland, mammary, and ovarian extracts.

Some Facts Concerning the Early Diagnosis of Pulmonary Tuberculosis.

John H. Pryor in the Medical Record states that as a result of observation and experience gained while acting as the first medical superintendent of the New York State Hospital for the treatment of Incipient Tuberculosis, his conviction that pulmonary tuberculosis is rarely recognized at an early and proper time for successful treatment, has been decidedly strengthened. This conclusion is corroborated by the fact that the hospital, which was created under a law providing that only incipient cases could be admitted, has never contained more than one-third of the number of cases that could be accommodated. The following definition of incipiency or favorability was agreed upon by a committee of the National Association for the Study and

Prevention of Tuberculosis: Slight initial lesion in the form of infiltration limited to the apex or small part of one lobe. No tuberculosis complications. Slight or no constitutional symptoms (particularly including gastric or intestinal disturbances or rapid loss of weight) Slight or no elevation of temperature or acceleration of pulse at any time during twenty-four hours, especially after rest. Expectoration usually small in amount or Tubercle bacili may be absent. present or absent." Inquiries submitted to a number of sanatoria in the United States to learn the per cent. of incipient cases received, as thus defined, reveal the fact that the average percentage of all patients under treatment which could be designated as early and favorable varies from two to thirty An analysis of all cases treated at the New York State Hospital shows that sixty per cent. were received. In attempting to account for this state of affairs the author says that one reason is that the patient does not seek medical advice early enough. This

especially the case among the poor, who also often receive incompetent counsel when they do go to a physician or dispensary. Another reason is the faulty education in medical schools and the recent tendency to give prominence to laboratory methods at the expense of the skill in the clinician. The classical symptoms almost invariably presented in combination, are loss of appetite, chlorosis or anemia, loss of weight, cough, with or without expectoration, hemorrhage, and fever. It is extremely rare that all of these are associated at an early time. They are apt to be present at a later stage. This is particularly true of patients who have had rest, nourishing diet, and open-air treatment. Many times, under these conditions, few or no symptoms are apparent, and yet the disease may be progressive. The author also discusses at length the physical examination of the chest and points out the necessity for painstaking examination of the patient with the clothing removed to the waist.



SOCIETY MEETINGS.

British Medical Association.

(Halifax and Nova Scotia Branch.)

ALIFAX MEDICAL COLLEGE JAN: 17TH 1906

Regular fortnightly meeting was held, the President occupying the chair.

After routine business a letter was read from Dr. E. C. Dent, Secretary of the American Medico-Psychological Association, acknowledging receipt of branch's invitation.

Dr. A. P. Reid reported for the committee appointed at a previous meeting to confer with him concerning "The Health Act." He read an abstract of the proposed Health Bill as amended.

The report was on motion accepted and endorsed, and it was resolved that the same committee support the proposed bill at the next session of the Legislature.

Dr. A. C. Hawkins showed three cases of trachoma from S. S. Numidian, emigrants who had been ordered deported as incurable by the authorities.

Dr. Goodwin spoke of a case which he had encountered, showing phlebitis involving the internal saphenous vein, and an eruption of papules and pustules along the course of this vein, the whole condition following an attack of pneumonia. The pustules had, on examination by Dr. L. M. Murray,

been found to contain pneumococci and staphylococci.

Dr. Ross, in discussing this case, remarked that the history and arrangement of the eruption was very suggestive to him of herpes zoster.

Drs. L. M. Murray and Watson also discussed the case.

The regular programme for the evening, "A discussion on Immunity," was then taken up.

Dr. L. M. Murray dealt with the historical and theoretical phases of the subject. He reviewed in brief the various theories of immunity leading up to Ehrlich's side chain theory, of which he gave a very lucid explanation by means of diagrams, etc.

Dr. Doyle followed, presenting the status and progress of serum therapy at the present time.

Dr. G. M. Campbell referred to Metchnikoff's phagocytosis theory.

Drs. Reid, Trenaman and Eagar also contributed to the discussion, at the conclusion of which the meeting adjourned.

Nova Scotia Hospital, Jan. 31st.—Regular fortnightly meeting. After routine business the President introduced Dr. H. K. McDonald of Lunenburg, who read a most interesting and well prepared paper on "Cerebro-Spinal Meningitis, a brief account of the epidemic in Lunenburg in 1905."

Dr. D. A. Campbell opened the discussion. He considered Dr. McDonald's to be the only authentic report on the subject in Nova Scotian history. He recalled the epidemic which occurred in Halifax at or about 1871. There were not many cases at this time but the mortality was high, over 60%, and there were many poor recoveries. Many adults were affected, and such cases were especially fatal.

With regard to the Lunenburg epidemic, Dr. Campbell stated that he was not thoroughly convinced as to the diagnosis. He held that the possibility of the epidemic having been one of acute anterior poliomyelitis had not been excluded. The midsummer occurrence, the low mortality, and the sequelæ rather favored the latter view.

Dr. Campbell cited some of the features recorded by Caverly in the *N. Y. Medical Record* of a similar epidemic in Vermont in 1884, which had finally been diagnosed as acute anterior poliomyelitis.

Dr. Eagar continued the discussion dealing with some of the points of difficulty in the diagnosis of sporadic cases.

Dr. King thought that the diagnosis of cerebro-spinal meningitis was more likely the correct one, certainly so in those few cases where the diplococcus intracellularis of Wicchselbaum had

been demonstrated. He thought that typical symptoms of acute anterior poliomyelitis might be set up by the involvement of the anterior cornua either with the diplococci themselves or with their toxins.

Speaking of treatment, he recalled an unquestioned case where repeated lumbar puncture had done much good, and, in general, he had observed that this measure had been followed by improvement of two or three days at least.

Dr. Stewart referred to an epidemic recently reported as occurring in a valley in Switzerland, whose features were, he thought, somewhat similar to those of the epidemic under discussion.

Drs. C. D. Murray, H. P. Clay and others also contributed to the discussion.

Dr. MeDonald in reply to the discussion, mentioned that Drs. Shirres and Finley of Montreal, who had made some observations of the epidemic, thought that the resemblance between the cases and acute anterior poliomyelitis might be due to the extension of infection to the anterior cornua, as had been brought out in discussion by Dr. King.

A cordial vote of thanks was tendered to Dr. McDonald before adjournment.

The members were then kindly entertained to a supper by the President.

St. John Medical Society.

OCTOBER 11, 1905—The President, Dr. Barry, in the chair.

The first meeting of the session was held on this date, and an address was given by the President. He discussed the various ways of interesting members and how to obtain successful and profitable meetings. Suggestions were made as to the most suitable form of programme for the winter months, and he advised that the stereotyped paper, to a considerable extent, be avoided. Its place could be taken by clinical evenings and discussions.

After adjournment the Society was entertained by the President in a very pleasant manner.

OCTOBER 18—The Vice-President, Dr. Lunney, read a paper on the "Treatment of Diphtheria." The importance of early and liberal doses of antitoxin was well pointed out.

OCTOBER 24—Dr. Inches read an account of a meeting of the medical profession held 80 years ago at St. John, when the Faculty of Physicians and Surgeons of New Brunswick was duly formed.

Dr. Emery exhibited a specimen of hydatiform mole and gave a history of the case.

NOVEMBER 1—The Secretary, Dr. Pratt, read a paper on "Cocaine," what it is and the uses to which it is put. More especially the following points were considered: the dangers from ab-

sorption, the danger of the habit, and the difficulty in keeping a solution free from germs and fungi.

NOVEMBER 8—Dr. G. A. B. Addy gave an account of a recent visit to the hospitals of Boston and New York, and referred to the operations and technique observed at these institutions.

NOVEMBER 22—Dr. Scott read reports of several cases of nephritis and then discussed the pathology and diagnosis of chronic Bright's disease, with special reference to the cases quoted.

DEC. 6—Dr. Gray in the Chair.

A paper, "Points in the Treatment of Puerperal Woman," was read by Dr. Thos. Walker.

Among various points which were considered may be mentioned: the use of ergoz in the third stage of labour, the proper means of asepsis, the use of the binder, the treatment of after pains, the use of the douche and the length of time proper to keep the patient in bed.

A full discussion followed, and was taken part in by all the members present.

DECEMBER 13—The President, Dr. Barry, in the chair.

A discussion on "Typhoid Fever" was introduced by Dr. Pratt.

In the discussion Dr. McCully referred to abscess as a sequela which may be quite obscure for a time.

Dr. McIntyre spoke of several cases of abortive typhoid which he had seen recently.

Dr. Addy and the President spoke of the unsatisfactory character of the Widal reaction.

Dr. T. D. Walker used phosphate of soda as a laxative and referred to a recent case of intestinal perforation.

JANUARY 10, 1906—Dr. P. R. Inches in the chair.

Dr. Loggie read a paper on "Appendicitis," and dealt especially with the symptoms, pathology and diagnosis.

JANUARY 17—The President, Dr. Barry, in the chair.

The Society determined that the evenings should be alternately devoted, to papers and discussions. The discussion on Dr. Loggie's paper was concluded.

January 24—A discussion on "Alcohol as a Food" was opened by the President.

Dr. T. D. Walker thought alcohol of use in failure of digestive powers, and deplored the use of large quantities of alcohol in proprietary medicines. Hot liquids were as good as alcohol in counteracting cold.

Dr. G. A. B. Addy found alcohol of use in the late stages of pneumonia.

Dr. McIntosh considered alcohol very beneficial in wasting fevers.

Dr. Gray quoted statistics against the use of alcohol as a food.

Dr. Corbet referred to the formation of fibrous tissue after its prolonged use.

Dr. Pratt spoke of the obesity of beer drinkers.

JANUARY 31.—Dr. McMurtry showed an interesting specimen of gun-shot wound.

Dr. McMurtry then read a paper on "Cerebral Hamorrhage" in which he discussed the various forms, the diagnosis from thrombosis and its prognosis. Unfavourable signs were rapid pulse, rise in temperature, Cheyne-Stokes respiration, unconsciousness for over 48 hours.

FEBRUARY 7.— Dr. W. W. W. White in the chair.

A discussion took place on the "Abuse of Antiseptics." It was generally held by those present that all antiseptics were irritant, and that in many cases the use of antiseptics did more harm by injury to the vitality of the tissues than was gained by their germicidal action.



BRITISH MEDICAL CONVENTION.

REGARDING the seventyfourth annual inciting of
the British Medical Association, which is to be held in
Toronto, August 21 to 25th,
1906, inclusive, the following information of interest to practitioners
in the Maritime Provinces has been
issued:

- 1. Fares, Going Dates and Limits.—Certificate plan arrangements; free return regardless of number in attendance. Passengers going rail, returning R. & O. Navigation Co., or vice versa, rate to be one and one-half fare. Dates of sale, July 1st to September 30th, 1906, inclusive. Final return limit, September 30th, 1906.
- EXTENSION OF TIME LIMIT. -On deposit with Joint Agent of Standard Convention certificates issued from points in the Maritime Provinces, from points west of Port Arthur and from points in the United States, on or before August, 28th, 1906, and on payment of fee of \$1.00 at time of deposit, an extension of time until September 30th to be granted. Joint Agency to be conducted in the name of G. H. Webster, Secretary, E. C. P. Association, will be kept open from August 21st to September 15th, 1906.
- 3. Side Trips. Side trip tickets to be sold from Toronto to delegates from the Maritime Provinces, from all points west of

Port Arthur and from the United States, on presentation of validated certificate, or deposit receipt, at lowest one-way first-class fare for the round trip, to all points in Canada. Dates of sale, August 23rd., to September 1st., 1906, inclusive. Return limit, September 30th, 1906.

The scientific business of the meeting will be conducted in twelve sections, as follows, the name of the president being given along with the name of the section:

Anatomy and Physiology—Professor Bertram Coghill Alan Windle, M. D., F. R. S., Cork. Dermatology-Norman Walker, M. D., Edinburgh. Laryngology and Otology-J. Dundas Grant. M. D., London. Medicine—Sir Thomas Barlow, Bart., K. C. V. C., M. D., London, Obstetrics and Gynaccology-A. H. Freeland Barbour, M. D., Edinburgh. Ophthalmology-Robert Marcus Gunn, F. R. C. S., London. Paediatrics—George Alexander Sutherland, M. D., London. Pathology and Bacteriology-Professor J. G. Adami, M. D., F. R. S., Psychology — William Montreal. Julius Mickle, M. D., London. State Medicine-Dr. F. Montizambert, Ottawa. Surgery-Professor Irving H. Cameron, Toronto. Therapeutics — Professor David W. Finlay, M. D., L.L. D., Aberdeen.

The following are the names of the chairmen of various subcommittees in charge of certain necessary details of the convention's work:

Reception Sub-Committee—Dr. I. H. Cameron. Finance Sub-Committee—Hon. Dr. R. A. Pyne. Excursion Sub-Committee—Dr. N. A. Powell. Transportation Sub-Committee—Dr. B. L. Riordan. Dinner Sub-Committee—Dr. F. LeN. Crasett. Printing and Publishing Sub-Committee—Dr. A. H.

Wright. Local Entertainments Sub-Committee-Dr. H. Crawford Seadding. Hotels and Lodgings Sub-Committee-Dr. H. T. Machell. Membership Sub-Committee-Dr. R. W. Bruce Smith. Corresponding Members of the Membership Sub-Committee in the Maritime Provinces—New Brunswick, Dr. Murray MacLaren, St. John; NOVA SCOTIA, Dr. John Stewart. Halifax: PRINCE EDWARD IS-LAND, Dr. Jenkins, Charlottetown. Sub-Committee in Charge of Exhibits—Dr A. Jukes Johnson.

INTERNATIONAL MEDICAL CONGRESS.

RRANGEMENTS are being completed with regard to the fifteenth Congress, which meets in Lisbon from the 19th to the 26th of April. The principal general addresses will be delivered by:

Sir Patrick Manson (London.) Prof. Brissaud (Paris.)

Dr. Jose Maria Esquerdo (Madrid.)

Dr. P. Aaser (Christiania.)

Prof. Azevedo Sodre (Rio de Janeiro.)

Prof. Neumann (Vienna.)

Prof. Prince Jean Tarcharoff (St. Petersburg.)

Prof. E. Von Bergmann (Berlin.)

The different nationalities are well grouped, and we observe that the delegates from Great Britain, Canada, Australia and the other British colonies will have a common

meeting place. As to the service of lodging, it will be in charge of M. Manuel Jose da Silva, Praca dos Restauradores, Palacio Foz. Lisbon, to whom may be addressed all correspondence on this subject. Applications for membership will be received until the hour of the opening of the Congress and during the Congress, but in order to secure reductions granted by railways and navigation companies it is necessary to give your name as soon as possible. All such correspondence may be addressed to the Secretary General, M. le Professor Miguel Bombarda, Nova Escola Medica, Lisbon.

Regarding the fetes and receptions which will be given in honor of the members of the Congress, it is announced that there will be three general fetes and there will probably be several receptions and

dinners de gala. A bull tight according to the old Portuguese way will be organized at the expense of the Congress. The definite details will be published at a later date.

We understand that a number of Canadians have already decided to attend the Congress. It is

requested that any member of the profession in Canada who desires to join the Canadian committee would at an early date communicate with Dr. A. McPhedran or Dr. W. H. B. Aikins, of Toronto, who will be glad to furnish all available information.

PERSONAL PARAGRAPHS.

R. E. O. STEEVES defeated Dr. Botsford for the mayoralty of Moneton on the 30th ult.

The News extends its sincere sympathy to Dr. and Mrs. Hogan in the death of their little boy, aged 2 years. We are glad to report, however, that the doctor's health has improved even in the face of his sad affliction.

Dr. H. G. Farish is still in active practice in the town of Liverpool, N. S. Now an octogenerian he may be justly called the "Grand Old Man" of the profession in this province.

The recent hockey match between the lawyers and the doctors of this city resulted in favor of the former by one goal. It is the intention of improving the calibre of the latter team for the return game.

Dr. J. W. Reid was elected one of the councillors for Windsor at the recent election.

Drs. A. M. Perrin and A. J. Fuller were also elected councillors for Yarmouth. Dr. Perrin had ninety more votes than the next highest candidate. The following is an extract from his card to the electors:

"I will not solicit a vote, nor use any means to secure one. I will not give a drink of rum for a vote nor hire a team to carry a voter to the polls. If I am elected on this principle I will be astounded—and will try to merit the confidence of my fellow ratepayers. If I am not I will consider that they have the right to judge who should conduct the spending of their hard-earned dollars."



CURRENT MEDICAL LITERATURE.

LECTURES ON AUTO-INTOXICA-TION IN DISEASE, Poisoning of the Individual. By CH. BOUCHARD, Professor of Pathology and Therapeutics; Member of the Academy of Medicine and Physician to the Hospitals, Paris. Translated, with a Preface and New Chapters added, by THOMAS OLIVER, M. A., M. D., F. R. C. P., Professor of Physiology, University of Durham; Physician to the Royal Infirmary, Newcastle - upon - Tyne; Formerly Examiner in Medicine, Royal College of Physicians, London. Second Revised Edition. Crown Octavo, 342 pages, Extra Cloth. Price, \$2.00, net. F. A. DAVIS COMPANY, Publishers, 1914-16 Cherry Street, Philadelphia.

The idea, auto-intoxication, has become so familiar to the medical profession that reference is often made to it without due regard to its limitations. The complexity and difficulties of exact investigation, and the almost irresistible temptation to evolve elaborate theories from insufficient or insufficiently proved facts, have led to contradictions on the part of leading investigators, and uncertainty among their disciples. There is, too, a growing tendency to regard auto-intoxication loosely as a cause of disease, without laying sufficient emphasis on its essentially pathological character, and the fact that it is itself an effect demanding a cause. Bouchard's book gives his views of the matter clearly and concisely, with numerous reports of experiments, step by step, and deductions from these. There is a conspicuous lack of theory as compared with proved fact, and yet the work is charmingfluence of various chemical and ly written. The translation is as literal as the different idioms of the two languages permit, and it is Bouchard, not Oliver, who speaks from its pages. The additional notes by the translator are valuable and interesting and embody the latest information on the subject. The volume is neat in appearance and clearly printed, and merits careful and thoughtful perusal by every progressive physician.

\$

MAN AND HIS POISONS. A practical exposition of the causes, symptoms and treatment of self-poisoning. By Albert Abrams, A. M., M. D., (Heidelberg), F. R. M. S., etc. 8vo., 250 pages, illustrated. Price \$1.50. Published by E. B. Treat & Co., 241-243 West 23rd St., New York.

Dr. Abrams presents to us a book full of absorbing interest. He has scoured, if not the heavens above, at least the earth beneath and the waters under the earth for data for his book, and amazes one with the array of knowledge on various topics which he advances in support of his argument. The inphysical forces upon life are considered, and so much is presented in a comparatively small book, that it is not surprising that here and there one finds difficulty in tracing the applicability of instances he cites to the subject under discussion. Some debatable matters are set forward, which after all seem unnecessary to the author's contention. One may reasonably wonder why a writer who seemingly has no difficulty in believing that a drop of water contains something like 9,556,000, 000,000,000,000,000 molecules, each molecule being sub-divided into three atoms-two of hydrogen and one of oxygen, and each atom of hydrogen in turn containing some thousand electrified corpuscles, should express impatience with the belief of those who hold to the "orthodox" conception of life. Nevertheless the book abounds in good things. Nearly every page teems with suggestions of a very practical nature. Full stress is laid upon the influence of mind over the bodily functions, and the importance of considering this in treatment. There is a valuable chapter on the psychology of living in relation to the prevention and cure of self-poisoning, in which full instructions are given as to quantity, quality and frequency of meals, and the various niceties associated with proper performance of the digestive function. The author again asserts the value of the sinusoidal current in strengthening the musculature of the bowel and abdominal walls, in improving the abdominal circulation and thus favouring resorption of toxic products and removing abdominal congestion, and in relieving hyperæsthesia.

The publishers have made a very attractive looking volume, quite up to the standard for which Messrs. Treat & Co. have so long been

noted.

PRACTICAL DIETETICS, with reference to Diet in Disease. By
ALIDA FRANCES PATTEE, Graduate
Boston Normal School of Household
Arts; late Instructor in Dietetics,
Bellevue Training School for Nurses,
etc., etc. Third Edition. 12 mo.,
Cloth, 300 pages. Price, \$1.00 net,
by mail \$1.10. A. F. PATTEE, Publisher, 52 West 39th St., New York.

This book, while primarily intended for the trained nurse, is one which the physician will find exceedingly useful. Short chapters on values and classifications. nourishment in acute disease, general rules for feeding the sick, the serving of food, etc., are followed by very clear directions for the preparation of various forms of liquid, semi-liquid and solid foods which may be utilized as diet for the sick. A very practical section of the work is that devoted to diet in disease. The more common conditions which call for restricted diet are taken up, and valuable menus presented. This will prove a boon to those physicians-and there are many of themwho do not always find it easy to outline a diet for a finicky patient. Infant feeding and the feeding of young children also receive con-The appendix contains sideration. a number of practical suggestions for the nurse in the sick room. Altogether the book is one which every physician will find to be of great utility.



OBITUARY.

R. WM. CHRISTIE, of St. John, died on 8th February, in his seventieth year, after a somewhat prolonged period of ill-health.

Dr. Christie was born at Westfield, Kings Co., N. B., in 1836, of Scottish parents. He studied medicine at Jefferson College, Philadelphia, and graduated in 1864. From this period until his death he practiced medicine in St. John.

He was on the visiting staff of the General Public Hospital for many years and gave excellent service. His surgical skill was well recognized, and his work in orthopædics was especially noteworthy.

As a general practitioner he held a prominent and foremost position in the north end, and his opinion and advice was held in high regard by a large clientele.

Dr. Christie was greatly interested in civic and Dominion politics. He was alderman for many years and showed much activity and force of character. Indeed he was regarded as the most independent member of the Common Council, and gave his views in a very vigorous manner. His death is greatly regretted by the community, for he had many strong friends.

Dr. James Christie is a brother and Dr. W. A. Christie a nephew of the late doctor. The profession of St. John met on 9th February, Dr. Barry in the chair, and after suitable references had been made, the following resolution was passed:

"Resolved, that the members of the medical profession have heard with profound regret and a sense of deep loss of the death of their friend and colleague, William Christie, M. D.

"Dr. Christie has for very many years occupied a prominent position in this city, both as a practitioner and citizen. His energy and ability, united with an unusual degree of manual dexterity, placed him in the front rank of operative surgeons, while his warm he int and kindly disposition endeared him to his patients of all classes. As a memb r of the visiting staff of the G neral Public Hospital he rendered valuable services, and his connection with the Board of Health added another re-ponsibility which he cheerfully discharged; be it therefore

"Resolved, that a copy of this resolution be forwarded to his widow and that the medical profession be requested to attend his funeral."

The following resolution was passed by the medical staff of the General Public Hospital:

- "Resolved, that the staff of the General Public Ho-pital wish to give expression to the deep regret that they feel at the loss of their late chairman, Dr. William Christie.
- "Though an unusually busy man, he was untiring in his zeal for his hospital work, and in its performance always maintained the pleasantest relations with those it brought him in contact with.
- "Modest of his recognized ability as a surgeon, yet his opinion was often scight by his colleagues, and he was always glad to help and encourage them.
- "Resolved, that a copy of this resolution be forwarded to his widow with an expression of our deep sympathy."

Dr. Wm. N. Hand, of Woodstock, N. B., died on the 10th of February under very sad circumstances.

Three weeks previous to his death he contracted blood poisoning while performing an operation, which ultimately proved fatal.

Dr. Hand was 42 years of age and a graduate of the University of New Brunswick and of the University of Philadelphia.

As has been stated, Dr. Hand was a trusted physician and surgeon, a public spirited citizen, and a most agreeable person in his private capacity. He was one of the founders of the hospital at Woodstock, a member of the Provincial Board of Health, and took

on active interest in public affairs. He was also Major in the Woodstock Field Battery.

A widow and three children survive one of the most prominent and best respected citizens of Woodstock.

Dr. Frederick Goodwin, of Bayfield, N. B., died at Amherst, N. S., on the 11th of February, at the home of his father.

He was 45 years of age and a graduate of the Medical College, Baltimore. He had practiced fourteen years at Bayfield.

He suffered from Bright's disease and had been gradually failing for some time. His wife survives him.



FOR IDLE MOMENTS.

her class of boys that recently worms had become so numerous that they had destroyed the crops, and it was necessary to import the English sparrow to exterminate them. The sparrows multiplied very fast and were gradually exterminating our native birds.

Johnny was apparently very attentive, and the teacher, thinking to catch him napping, said:

"Johnny, which is worse, to have worms or sparrows?"

Johnny hesitated a moment and then replied:

"Please, I never had the sparrows."

Johnny ate a tablet,

The family doctor gave;

Now he's got a big one,

On his little grave.

-University of Michigan Wrinkle.

His Wife—" John, dear, the doctor says I need a change of climate."

Her Husband—"All right. The weather man says it will be colder to-morrow."

A man lost a leg in a railway accident, and when they picked him up the first word he said was: "Thank the Lord, it was the leg with the rheumatism in it."

A physician in Oklahoma bought an automobile, and became so excited over running it that he lost his head, steered it into a ditch, and was killed. The jury brought in a verdict of "death from autointoxication." Gravedigger (to doctor's coachman)—Is the doctor busy the noo?

Coachman—Aye, we're running oot every day.

Gravedigger (resentfully)—I ha'e na'dug a hole for him this lang while.

A country doctor, who was attending a laird, had instructed the butler in the art of taking his master's temperature with a thermometer. On repairing to the house one morning he was met by the butler, to whom he said:

"Well, John, I hope the laird's temperature is not any higher today?"

The man looked puzzled for a moment and then replied:

"Weel, I was just wonderin' about that myself. Ye see he deed at twal' o'clock."

At a certain Scottish dinner it was found that every one had contributed to the evening's entertainment but a certain Doctor MacDonald.

"Come, come, Doctor Mac-Donald, said the chairman, "we cannot let you escape."

The doctor protested that he could not sing. "My voice is altogether unmusical, and resembles the sound caused by the act of rubbing a brick along the panels of a door; but if you can stand it I will sing."

Long before he had finished his audience was uneasy. There was a painful silence as the doctor sat down, broken at length by the voice of a braw Scott at the end of the table.

"Mon," he exclaimed, "your singin's no' up to much, but your veracity's just awful. You're richt about that brick!"

THE TALK OF THE OFFICE.

HE "Forward Movement" has progressed quite favorably since our last issue. Many of our friends have said very kind things about the efforts at improvement which we made in our January number, and we are pleased to report that there has been a very generous response among non-subscribers, who daily send their names and their dollars, asking us to put them on our subscription list. We are very happy to welcome the new friends and wish to thank them for the sympathy they show with the work we are trying to do. The interest in the News seems to be very general and this is manifest in all parts of the provinces, even in places most remote from the seat of publication.

We hope that readers everywhere in these provinces will appreciate fully that the News is their journal and that it is made to serve their interests. Our desire and aim is to make it a sort of open parliament for the profession, in which every member will have full freedom of speech. Every reader, in his own interests and in the interests of the profession, should regard these pages quite as much at his disposal, as if he were one of the editors. In fact, the News should be conducted somewhat on the mutual plan in this respect; that is, every reader should have a share in its literary work. The editors want

to know what things each individual reader would like to see taken up. Whatever ideas suggest themselves to you, whether in the nature of matters which should be discussed, or agitated; or whatever you would like to give the *News* in the way of news, or information, or interesting things of a medical nature that have come under your observation, let us have them. It is for such things the *News* exists.

We are later bringing out the February number then we expected to be, and the printers tell us that they will not be able to put the March number in hand very early either, owing to the pressure of work in their office. But after that we hope to be able to bring the News out promptly on time. The March number will be a very valuable one as it will contain a long article entitled "Casarean Section" by Dr. Reddy discussing what we understand is a Canadian record, if not a record for North America, in the successful performance of this difficult operation.

We would like to draw readers' attention to the fact that Miss Pattee's book on "Practical Dietetics" may be had from us. If those who are disposed to buy this book, which is well thought of, would send their orders to us, we will have it delivered to them duty paid.

Lactopeptine Tablets

A cleanly, convenient and very palatable method of administering Lactopeptine, especially for ambulant patients.

The tart, pineapple flavor, renders these tablets as acceptable as confections. They are particularly valuable as "After Dinner Tablets," to prevent or relieve pain or distension occurring after a heavy meal.

EACH TABLET CONTAINS 5 GRAINS LACTOPEPTINE.

SAMPLES FREE TO MEDICAL MEN.

NEW YORK PHARMACAL ASSOCIATION, 88 Wellington Street West, 5 TORONTO, Ont.

Liquid Peptonoids WITH CREOSOTE

Combines in a palatable form the antiseptic and anti-tubercular properties of Creosote with the nutrient and reconstructive virtues of Liquid Peptonoids. Each tablespoonful contains two minims of pure Beechwood Creosote and one minim c. Juaiacol.

Dose-One to two tablespoonfuls three to six times a day.

TORONTO, Ont.

Borolyptol

A highly efficient (non-acid) antiseptic solution, of pleasant balsamic taste and odor. Absolutely free from toxic or irritant properties, and does not stain hands or clothing.

Formaldehyde, 0.2 per cent. Aceto-Boro-Glyceride, 5 per cent.

Pinus Pumilio, Eucalyptus,

Myrrh, Storax, Benzoin, - Active balsamic constituents.

SAMPLES AND LITERATURE ON APPLICATION.

Toronto, Ont.

WHEN LIFE OF DEATH DEPENDS ON THE CLOTHING

The Jacob Clothing

is selected BECAUSE IT CAN BE RELIED ON. Pure Natural Wool Underwear and woollen clothing maintains the natural functions of the skin, by allowing it to BREATHE, thus draining the system of all superfluous fat and water. "JAEGER" Colic Belts, Knee and Shoulder Warmers, Chest Protectors, Abdominal Belts, etc., are all available aids in the treatment of various diseases. We also sell the well-known brand of DOMEN Belts and Belt Corsets for use in pregnancy, after accouchment and after surgical operations. Send for Catalogue No. 9 and Dr. Jaeger's book on "Health Culture" [Cloth bound 201 pp.] both free.

Dr. Jaeger's Sanitary System Company Limited

2206 St. Catherine Street,
MONTR EAL.



Abdominal Belt.

FREE!

Drop a post card and we will send prepaid to any physician a 16 oz. bottle of

AMOR'S ESSENCE of COD LIVER OIL

Sixteen ounces of this preparation is manufactured from eight ounces of Pure Cod Liver Oil, and 128 minims of Tincture of Iron.

It is perfectly tasteless of the Oil and Iron; it will not affect the teeth, nor

can it cause atony of the digestive organs.

It is also exceedingly pleasant to take, and can be retained by a very sensitive stomach. It has this great advantage of being a base which will mix at once without precipitation or change, with such syrups as Hydriodic Acid, Ferrous Iodide, White Pine Compound, Tar, Iron Quitine and Strychnine, Wild Cherry, Calcium Lactophos, Ammonia Mur., Squill, Ferri Phos. Co., Ipecac, Hematic Hypophos., Churchill's, Fellow's, etc., etc., also with most alkaloids, such as Quinine and many elixirs.

Amor's Essence is put up in ½ gallon, 16 oz., and 6 oz., and 2 oz. bottles, and for sale wholesale by Brown & Webb, Simson Bros. Co., Limited, and

Hattie & Mylius, Limited, and most retail druggists.

Your obedient servant,

The GADOLA CHEMICAL CO., Limited

Address Canadian Agent:

W. A. SIMSON, PHM. B., - Head of Liverpool Wharf, HALIFAX, N. S.

THERAPEUTIC NOTES.

The Theoretical Depreciation Of Diphtheritic Antitoxin.—The theoretical depreciation of diphtheritic antitoxin has been systematically attacked of late by scientific investigators, and the facts as deduced explode many long accepted but obsolete theories. Roux of the Pasteur Institute, Paris, Marx of the Royal Institute for Experimental Therapy in Frankfort, Germany, Chiadini in Italy, and Miller in the United States. are among those engaged in the work. Tests and retests have been made in twelve to fifteen thousand lots of serum kept under all conditions of laboratory and field antitoxin. All the conclusions concur in sanctioning a more extended time limit, and emphatic statements are made that "The demand for fresh serum is not justifiable", and that "Any mistrust of old serum is unfounded." The majority of serums show no appreciable diminution in antitoxic value, in two, three, four and even five years. The maximum loss in the occasional serum, which frequently occurs within the first year is 331/3%. The practice of adding a precautionary excess fully compensates any such anticipated loss.

"The Bloodless Phlebotomist" is published by the Denver Chemical M'fg. Co., New York. The January number contains some short, interesting articles, one by

Dr. R. T. Morris on "Appendicitis as an Infective Inflammation," and another by Dr. H. E. Lewis on "The Early Diagnosis of Pulmonary Tuberculosis." This paper will be sent to any physician on application to the publishers.

Relief of Sciatic Pain. - We wish to refer to a comparatively new combination of drugs, one which has been used largely for the control of cough and which has also been employed to a great extent for the relief of pain. It is claimed that its use in many cases renders the same service as does morphine, its influence often lasting for as long a period of time, and possessing the advantage that it does not disturb the digestive tract, nor cause constipation or habit. The remedy we mean is Antikamnia & Codeine Tablets. In several instances in which the patients were suffering from severe acute sciatica, it was found that they acted most satisfactorily. Each tablet contains 43/4 grains of antikamnia and one-fourth grain codeine sulphate. The prompt and excellent result obtained with this preparation is due, in a great measure, to the specially refined and purified codeia which the Antikamnia Chemical Company employs in these tablets. Impure or ordinary codeia irritates, constipates and depresses, and to avoid this the said company purifies its codeia by a special process, and this should be remembered by the physician when prescribing codeia. In treating a case of sciatica, one tablet was followed by a diminution of pain, and after the third tablet, given in half-hour intervals, the pain entirely disappeared. The usual dose is one tablet every two, three or four hours, according to indication.

A Remedy That Will Live.—Such a remedy as Royal Sanmetto, because, as is claimed for it, it is honest and square. As an example of the esteem in which it is held, the words of Dr. Andrew James Park, of Chicago, here quoted, will

illustrate. Dr. Park writes: have been prescribing Royal Sanmetto for suffering mortality for years. Indeed, ever since its entrance upon its high career and since it has vindicated its right to recognition, and to be held and regarded as the unrivalled remedy for bladder aggravations. formula has won the confidence of physicians everywhere, and the remedy the gratitude of suffering thousands. Sanmetto without any exaggeration is Royal—the Prince Imperial—whose fame is destined to live as long as it continues honest and square, and in the way that gave it its high reputation."



THE TREATMENT OF NASAL CATARRH

BY

JOHN A. HALE, M.D.

Alto Pass, Ill.

POR years I used various remedies and met with varying success, until tiring of one remedy after another I relied solely on Potassium Permanganate in weak solutions as a nasal douche, but a review of some points in this paper wll-show why I always sought for something else. Glyco-Thymoline has usurped the place of the permanganate solution in my armamentarium, and after sufficient trial, established faith, implicit faith, in its specific therapeusis for this condition. A knowledge of its essential constituents and their therapeutic action only tends to strengthen a belief in its specificity. Caution is necessary in the selection and use of remedies, but a fair trial has proven no untoward inconvenience emanating from the use of this remedy. while the therapeutic results are gratifying and the good effect of Glyco-Thymoline can be easily verified by a trial, when conclusions will be the result of practical truths only.



"What is genuine shall posterity innerit."-Goethe.

Not alone on account of originality but true merit

HAYDEN'S VIBUR NUM COMPOUND

Has stood the test of time.

For over one-quarter of a century this valuable remedy has been successfully prescribed in cases of Dysmenorrhea, Amenorrhea, Menorrhagia, Metrorrhagia, and as a uterine tonic and sedative in those conditions manifested by neural reflexes. It is not a narcotic and contains no chloral nor dangerous habit-forming drugs. Assure results by insiting upon the genuine H. V. C. when prescribing.

Literature sent on request and samples if express charges are paid.

New York Pharmaceutical Company, BEDFORD SPRINGS, Mass.

Holland's PROVED Instep Arch Supporter

No Plaster Cast Needed.



A Positive Relief and Cure for FLAT-FOOT.

80% of Cases treated for Amelian Sound, are Flat-Foct. of Cases treated for Rheumatism, Rheumatic Gout,

The introduction of the improved Instep Arch Supporter has caused a revolution in the treatment of Flat-foot, obviating as it does the necessity of taking a plaster cast of the deformed

The principal orthopedic surgeons and hospitals of England and the United States are

using and endorsing these Supporters as superior to all others, owing to the vast improvement of this scientifically constructed appliance over the heavy, rigid metallic plates formerly used. These Supporters are highly recommended by physicians for children who often suffer from Flat-Foot, and are treated for weak ankles when such is not the case, but in reality they are suffering from Flat-foot.

IN ORDERING SEND SIZE OF SHOE, OR TRACING OF FOOT IS THE BEST GUIDE.

Sole Agents for Canada LYMAN SONS & CO. Surgical Specialists. 380-386 ST. PAUL ST., MONTREAL.

Write for a Catalogue of Microscopes and Accessories.

McGILL UNIVERSITY, - Montreal

== Faculty of Medicine, Seventy-Fourth Session, 1905 = 1906 ==

OFFICERS AND MEMBERS OF THE FACULTY:

WILLIAM PETERSON, M. A., LL. D., Principal, CHAS, E. MOYSE, B. A., LL. D., Vice-Principal, T. G. RODDICK, M. D., LL. D., F. R. C. S., Dean,

J. G. ADAMI, M. A., M. D., Director of Museum, F. G. FINLAY, M. B., Lond., Librarian, JNO, W. SCANE, M. D., Registrar.

EMERITUS PROFESSORS.

WILLIAM WRIGHT, M. D., L. R. C. S.

G. P. GIRDWOOD, M. D., M. R. C. S., Eng.

PROFESSORS.

THOS. G. RODDICK, M. D., Professor of Surgery, WILLIAM GARDNER, M. D., Professor of Gynecology, Francis J. Shepherd, M. D., M.R.C. S., Eng., Professor of Anatomy, F. BULLER, M. D., M. R. C. S., Eng., Professor of Ophthamology and Otology, JAMES STEWART, M. D., Prof. of Medicine and Clinical Medicine.

Medicine.

George Wilkins, M. D., M. R. C. S., Professor of Medical Jurisprudence and Lecturer on Histology. D. P. Penhallow, B.Sc., M. A. Sc., Professor of Botany, Wester Mills, M. A., M. D., L. R. C. P., Professor

of Physiology.

JAS, C. CAMERON, M. D., M. R. C. P. I., Professor of Midwifery and Diseases of Infancy.

ALEXINDER D. BLACKADER, B. A., M. D., Professor

of Pharmacology and Therapeutics, also Lecturer on Diseases of Children.
R. F. RUTTAN, B. A., M. D., Prof. of Chemistry.
Jas. Bell, M. D., Prof. of Clinical Surgery.

J. G. ADAMI, M. A., M. D. Cantab., Prof. of Pathology F. G. FINLAY, M. B. (London), M. D. (McGill), Assist-ant Professor of Medicine and Associate Professor ot linical Medicine.

HENRY A. I AFLEUR, B. A., M. D., Assistant Professor of Medicine and Associate Professor of Clinical Medicine

George E. Armstrong, M. D., Associate Prof. of Clinical Surgery. H. S. Birkett, M. D., Prof. of Laryngology. T. J. W. Burgess, M. D., Prof. of Mental Diseases, C. F. Martin, B. A., M. D., Assistant Professor of Clinic 1 Medicine.

E. W. MACBRIDY, M. D., D. Sc., Prof. of Zoology, T. A. STARRYY, M. B. (Lond.), D. P. H., Prof. of Hygiene, John, M. Elder, M. D., Assistant Prof. or Surgery, J. G. McCarrity M. D., Assistant Prof. in Anatomy, A. G. Nichols, M. A., M. D., Assistant Professor of D. D. Pathology.

W. S. Morrow, M. D., Assistant Prof. of Physiology.

LECTURERS.

- J. J. GARDNER, M. D., Lecturer in Ophthalmology, J. A. Springle, M. D., Lecturer in Applied Anatomy, F. A. L. LOCKHART, M. B. (Edin.), Lecturer in Gynaco-
- logy. A. E. GARROW, M. D., Lecturer in Surgery and
- Clinical Surgery. GORDON CAMPBELL, B. Sc., M. D., Lecturer in
- Clinical Medicine W. F. HAMILTON, M. D., Lecturer in Clinical Medicine.

D. J. Evans, M. D., Lecturer in Obstetrics.
J. W. Sterling, M. B. (Edin.), F. R. C. S., Lecturer

in Ophthalmology.

J. Alex. Hutchisson, M. D., Lecturer in Clinical Surgery.

W. W. Chirman, B. A., M. D., F. R. C. S. (Edin.),

Lecturer in Gynaccology.
R. A. Kerry, M. D., Lecturer in Pharmacology.
S. Ridley MacKenzie, M. D., Lecturer in Clinical

Medicine.

JOHN MCCRAF, B. A., M. D., Lecturer in Pathology.
D. A. SHIRRES, M. D. (Aberd.) Lecturer in Neuro-Pathology.

D. MACTAGGART, B. Sc., M. D., Lecturer in Medico-Legal Pathology and Demonstrator of

W. G. M. Byers, M. D., Lecturer in Ophthalmology and Otology.

A. ROBERTSON, M. D., Lecturer in Physiology.

J. R. ROEBUCK, B. A., Lecturer in Chemistry, J. W. Scane, M. D., Lecturer in Pharmacology and Therapeutics.

D. CAMERON, B. A., M. D., Lecturer in Anatomy. cology.

A. A. BRUERE, M. D., Lecturer in Clinical Medicine, W. M. Fisk, M. D., Lecturer in Histology, H. B. Yates, M. D., Lecturer in Bacteriology.

FELLOWS.

MAUDE E. ABBOTT, B. A., M. D., Fellow in Pathology, A.,

THERE ARE IN ADDITION TO THE ABOVE TWENTY-SIX DEMONSTRATORS AND ASSISTANT DEMONSTRATORS.

The Collegiate Course of the Faculty of Medicine of McGill University begins in 1905, on Septempter 20th. and will continue until the beginning of June. 1906.

TIATRICULATION.—The matriculation examinations for Entrance to Arts and Medicine are held in June September of each year. The entrance examinations of the various Canadian Medical Boards are accepted. and September of each year.

COURSES. ___ The REGULAR COURSE for the Degree of M. D. C. M. is four sessions of about nine months each,

SPECIAL COURSES leading to the Degrees of B. A., M. D., and B. Sc. (Arts); M. D., of six years have been arranged.

ADVANCED COURSES are given to graduates and others desiring to pursue special or research work in the Laboratories, and in the Clinical and Pathological Laboratories of the Royal Victoria and Montreal General Hospitals

A POST-GRADUATE COURSE is given for Practitioners during June of each year. The course consists of daily lectures and clinics as well as demonstrations in the recent advances in Medicine and Surgery, and laboratory courses in Clinical Bacteriology, Clinical Chemistry, Microscopy, etc.

DIPLOMAS OF PUBLIC HEALTH.—A course open to graduates in Medicine and Public Health Officers of from six to twelve months' duration. The course is entirely practical, and includes in addition to Bacteriology and Sanitary Chemistry, a course on Practical Sanitation.

MOSPITALS.—The Royal Victoria, the Montreal General, and the Montreal Maternity Hospitals are utilized the purposes of Clinical instruction. The physicians and surgeons connected with these are the clinical professors of the University. The Montreal General and Royal Victoria Hospitals have a capacity of 250 beds each.

For information and the Annual Announcement, Apply to

T. G. RODDICK, M. D., LL. D., Dean, JHO. W. SCANE, M. D., Registrar, McGILL MEDICAL FACULTY.

HALIFAX MEDICAL COLLEGE.

= HALIFAX, Nova Scotia. =

THIRTY-SEVENTH SESSION, 1905-1906

THE MEDICAL FACULTY

ALEN, P. REID, M. D., C. M.; L. R.C. S., Edin.; L. C. P. & S. Can. Emeritus Professor of Medicine. John F. Black, M. D., Coll. Phys. and Surg., N. Y., Emeritus Professor of Surgery and Clinical Surgery. H. McD. Henry, Justice Supreme Court; Emeritus Professor of Medical Jurisprudence. George L. Sinclair, M. D., Coll. Phys. and Surg., N. Y.; M. D., Univ. Hal.; Emeritus Professor of Medicine.

Medicine.

John Stewart, M. B., C. M., Edin.; Emeritus Professor of Surgery.

Donald A. Campbell, M. D., C. M.; Dal.; Professor of Medicine and Clinical Medicine.

A. W. H. Lindsay, M. D., C. M.; Dal.; M. B., C. M.; Edin.; Professor of Anatomy.

F. W. Goodwin, M. D., C. M.; Hal. Med. Col.; L. R. C. P.; Lond.; M. R. C. S., Eng.; Professor of Pharmacology and Therapeutics.

M. A. Curry, M. D., Univ. N. Y.; L. M., Dub.; Professor of Obstetrics and Gynecology and of Clinical Medicine.

Medicine

MURDOCK CHISHOLM, M. D., C. M.; McGill; L. R. C. P., Lond.; Professor of Surgery and of Clinical

MURDOCK CHISHOLM, M. D., C. M.; McGill; L. R. C. P., Lond.; Professor of Surgery and of Clinical Surgery.

NORMAN F. CUNNINGHAM, M. D., Bell, Hosp. Med. Coll.; Professor of Medicine.
G. CARLETON JONES, M. D., C. M., Vind.; M. R. C. S., Eng.; Prof. of Public Health.
LOUIS M. SILVER, M. B., C. M., Edin.; Professor of Physiology, Medicine and of Clinical Medicine.
G. ICKIE MURRAY, M. B., C. M., Edin.; Professor of Unical Medicine.
GEO. M. CAMPBELL, M. D., C. M., Bell. Hosp. Med. Coll.; Prof. of Pathology and iseases of Children.
W. H. HATTIE, M. D., C. M., McGill; Professor of Medicine.
N. E. McKAY, M. D., C. M., McGill; Professor of Medicine.
N. E. McKAY, M. D., C. M., Hal. Med. Coll.; M. B., Hal.; M. R. C. S., Eng.; Professor of Surgery,
Clinical Surgery and Operative Surgery.
M. A. B. SMITH, M. D., Univ. N. Y.; M. D., C. M., Vind., Professor of Clinical Medicine,
A. E. Mader, M. D., C. M., Ph., Hal. Med. Coll.; Lecturer on Practical Materia Medica.
THOS, W. WALSH, M. D., Bell. Hosp. Med. Coll.; Adjunct Professor of Obstetrics.
A. I. MADER, M. D., C. M., Professor of Clinical Surgery and Class Instructor in Practical Surgery.
E. A. KIRKPATRICK, M. D., C. M., McGill, Lecturer on Ophthalmology, Otology, Etc.
DOHN McKinnon, Lt. B., Leegal Lecturer on Medical Jurisprudence.
THOMAS TRENAMAN, M. D., Coll. P. & S., N. Y., Lecturer on Practical Obstetrics.
E. V. Hogan, M. D., C. M., McGill, L. R. C. P. & M. R. C. S., Eng.; Professor of Clinical Surgery
And Associate Professor of Surgery.

E. V. Hogan, M. D., C. M., McGill; L. R. C. P. & M. R. C. S., Eng.; Professor of United Surgery and Associate Professor of Surgery.

J. A. McKenzie, M. J. C. P. S., Boston; Demonstrator of Anatomy.

T. J. F. Murphy, M. D., Bellevue Hospital Medical School, Professor of Clinical Surgery and Lecturer on Applied Anatomy.

L. M. Murray, M. D., C. M., McGill; Professor of Pathology and Bacteriology.

W. B. Almon, M. J., C. M., Dal.; Lecturer on Medical Jurisprudence and Senior Demonstrator of

Anatomy.

D. J. G. CAMPBELL, M. D., C. M., Dal.; Demonstrator of Histology. J. J. Doyle, M. D., C. M., McGill; Junior Demonstrator of Anatomy. J. R. Corston, M. D., C. M., Dal.; Junior Demonstrator of Histology.

EXTRA MURAL LECTURERS.

E. McKay, Ph. D., etc., Professor of Chemistry and Botany at Dalhousie College.

months following

months following.

The College building is admirably suited for the purpose of medical teaching, and is in close proximity to the Victoria General Hospital, the City Alms House and Dalhousic College.

The recent enlargement and improvements at the Victoria General Hospital have increased the clinical facilities, which are now unsurpassed. Every student has ample opportunities for practical work.

The course has been carefully graded, so that the student's time is not wasted.

The following will be the curriculum for M. D., C. M. degrees:

1ST YEAR.—Inorganic Chemistry, Anatomy, Practical Anatomy, Biology, Histology, Medical Physics.
(Pass in Inorganic Chemistry, Biology, Histology and Junior Anatomy.)

and Year.—Organic Chemistry, Anatomy, Practical Anatomy, Materia Medica, Physiology, Embryology, Pathological Histology, Practical Chemistry, Dispensary, Practical Materia Medica.

(Pass Primary M. D., C. M. examination.)

3RD Year.—Surgery, Medicine, Obstetrics, Medical Jurisprudence, Clinical Surgery, Clinical Medicine, Pathology, Bacteriology, Hospital, Practical Obstetrics, The apeutics.

(Pass in Medical Jurisprudence, Pathology, Therapeutics.)

4TH YFAR.—Surgery, Medicine, Gynacology and Diseases of Children, Ophthalmology, Clinical Medicine, Clinical Surgery, Practical Obstetrics, Hospital, Vaccination, Applied Anatomy.

(Pass Final M. D., C. M. Exam.)

Fees may now be paid as follows:

\$300 00 ONE PAYMENT OF 155 00 Two of 110 00 THREE OF

Instead of by class fees. Students may, however, still pay class fees. For further information and annual announcement, apply to-

L. M. SILVER, M. B.,

The Repairing of Surgical Instruments

is work that requires the kind of care that Doctors say it gets when they send instruments to be fixed by - - -

C. G. SCHULZE, PRACTICAL WATCH and CHRONOMETER MAKER.

165 Barrington St., - Halifax, N. S.

AN UNPARALELLED RECORD

FOR FORTY YEARS THE STANDARD IRON TONIC AND RECONSTRUCTIVE.

Wheeler's Tissue Phosphates

has secured its remarkable prestige in Tuberculosis and all Wasting Diseases, Convalescence, Gestation, Lactation, etc., by maintaining the perfect digestion and assimilation of food as well as of the Iron and other Phosphates it contains.

AS RELIABLE IN DYSPEPSIA AS QUININE IN AGUE.

Send for interesting Literature on the Phosphates.

T. B. WHEELER,

ya **3**74

Montreal, Canada.

AT To prevent substitution, in Pound Bottles only at One Dollar. Samples no longer furnished.



The Lindman Truss

I GUARANTEE to hold any reducible Hernia, specially heavy cases after operation. I also


manufacture all kinds of Abdominal Supporters, Appendix Belts and Elastic Stockings to order.

B. LINDMAN.

130 Peel Street.

Ve

MONTREAL.



The Chemists and Surgeons Supply Company, Limited, MONTREAL.

Bacteriological Apparatus, Clinical Thermometers, Hypodermic Syringes, Chemical Apparatus, Fine Chemicals for Analysis, Bicroscopic Stains, Sides and over Glasses.

Correspondence given prompt attention. Surgical Catalogue in preparation. Apparatus Catalogue now ready.

TELEPHONE UP 945

See our New Showrooms at 32 McGill College Avenue.

Irresistible Logic

THERE is something convincing about the last annual report of the

Mutual Life of Canada,

which, taken all through, is one of the strongest that will be shown by any Canadian life insurance company. Its figures speak eloquently, telling of large profits secured to policy-holders, for whom the Mutual secures, in addition to protection, the very largest possible return they could reasonably expect from ANY safe investment of their money. : :

- E. E. BOREHAM, Manager for Nova Scotia
- B. W. CHIPMAN, Superintendent

Metropole Building, - HALIFAX, N. S.



SPECIAL NOTICE

A Natural

We have taken the exclusive distributing agency for Abilena. Before doing so we satisfied ourselves fully as to its medicinal vir-tues—by chemical analysis, by investigation of the source of sup-ply, and by clinical reports from physicians.

what it is.

ABILENA is a natural aperient. It is bottled and goes to the consumer just as it comes from the wells in Dickinson County, Kansas, U. S. A .- wells originally dug to afford water for domestic use. Its medicinal properties were discovered in 1897.

ABILENA has more cathartic salts in perfect solution than any other natural water in the world. Therapeutically it is the best of all waters of its class, because of its relatively small content of magnesium sulphate and its relatively large content of pure sodium sulphate.

ABILENA is a valuable agent in the treatment of constipation, acute or chronic; in all hepatic disorders in which the salines are indicated; in the acute infectious diseases which have their origin in the alimentary canal, and as an adjuvant in all chronic affections requiring a safe and sure eliminant.

ABILENA is not unpleasant to the palate. It does not nauseate. It does not produce griping.

ABILENA

Merits Your Confidence and Specification.

/ALKERVII

378 ST. PAUL ST., MONTREAL. QUE.