CIHM Microfiche Series (Monographs) ICMH Collection de microfiches (monographies)



Canadian Institute for Historical Microreproductions / Institut canadian de microreproductions historiques



### Technical and Bibliographic Notes / Notes techniques at bibliographiques

The Institute has attampted to obtain the best original copy available for filming. Features of this copy which may be bibliographically unique, which may alter any of the images in the raproduction, or which may significantly change the usual method of filming, ara checked below. L'Institut a microfilmé le meillaur exemplaire qu'il lui a été possibla de se procurer. Las détails de cat axemplaira qui sont peut-être uniques du point de vue bibliographiqua, qui peuvent modifier une image raproduita, ou qui peuvent axiger une modification dans la méthode normale de filmage sont indiqués ci-dessous.

32 X

2

0X	14X		18X		22X		26×	1	30×	
document	est filmé au taux o		n indiqué c							
	ntaires suppléman Imed at the reduct		herked held	····/						
	nal comments:/									
						L Générique	e (périodique	s) de la livi	raison	
hez are i						Masthead				
	rsque cela était po				L_	Titra da d	épart de la li	vraison		
	it que cartaines pa na restauration app			ı,	<b></b>	Caption o	f issue/			
been omittad from filming/ Il se paut que cartaines pages blanches ajoutées					Page de titre de la livraison					
	avas added during ha taxt. Whenave			br		Title page	of issua/			
						La titra de	l'an-tête pr	oviant:		
	re serrée peut caus in la long de la ma					Title on h	eader takan '	from:/		
	along interior margin/ La reliure serrée peut causer de l'ombra ou de la					Comprand un (des) index				
Tight bir	nding may cause s	hadows or (	distortion			] Includes in	ndex(es)/			
Relié ave	ec d'autras docum	ants			I	<b>Pagination</b>	continua			
	vith other material						us pagination	/		
Planches	et/ou illustration	s en couleu	r			_ Qualité ind	égale de l'im	pression		
Coloured plates and/or illustrations/					Quality of print varies/					
Encre de	coulaur (I.a. autr	a que biave	ou noira)		L					
Coloured ink (i.e. other than blua or black)/ Encre de coulaur (i.a. autra que blaue ou noira)					Showthrough/ Transparence					
Cartes ye	oyrapinques en et									
	Coloured maps/ Cartes géographiques en coulaur					Pages detached/ Pages détachées				
	Cover title missing/ Le titre de couverture menque					Par a discoloured, stained or foxed/ Pages décolorées, tachetées ou piquées				
	1					T Pac a disc	loured stai	ned or fore	<i></i>	
	re restaurée et/ou				L		urées et/ou			
	stored and/or lam	ninated/			_	] Pages resto	ored and/or I	aminated/		
Couverture endommagée					Pages andommagées					
Covers da	maged/					Pages dam	aged/			
Couvertu	ira de coulaur				L	Pages de co	oulaur			
Coloured	covers/					Coloured p				

The copy filmed here has been reproduced thanks to the generosity of:

University of Toronto Archives

The images eppearing here are the best quelity possible considering the condition and legibility of the original copy and in keeping with the fliming contract specifications.

Originel copies in printed paper covors ere filmed beginning with the front cover and ending on the iast page with e printed or illustrated impression, or the back cover when appropriate. All other original copies are filmed beginning on the first page with a printed or illustrated impression, and ending on the last page with a printed or illustrated impression.

The last recorded frame on each microfiche shall contein the symbol  $\longrightarrow$  (meaning "CON-TINUED"), or the symbol  $\nabla$  (meaning "END"), whichever applies.

Maps, plates, charts, etc., may be filmed at different reduction ratios. Those too large to be entirely included in one exposure are filmed beginning in the upper left hand corner, left to right and top to bottom, as many frames as required. The following diagrams illustrete the method:

1	2	3
---	---	---

1	2
4	5

L'exempleire filmé fut reproduit grâce à le générosité de:


University of Toronto Archives


Les Imagas suivantes ont été reproduites avoc la plus grand soin, compta tenu de le condition et da le netteté de l'exemplaire filmé, et en conformité evac les conditions du contrat de filmege.

Les exempleires originaux dont le couverture en papier est impriméa sont filmés en commençant par le pramier plat et en terminant soit par la dernière page qui comporte une empreinte d'impression ou d'illustration, soit par le second plat, selon la ces. Tous les eutres axemplairas originaux sont filmés en commençant par la première page qui comporte une emprainta d'impression ou d'illustration et en terminant par le dernière page qui comporte une teile empreinte.

Un das symboles suivants apparaîtra sur la dernière image de chaqua microfiche, salon la ces: le symbole → signifie "A SUIVRE", le symbole ♥ signifie "FIN".


Las cartes, planches, tableaux, etc., peuvant être filmés à des taux de réduction différents. Lorsque le document est trop grend pour être reproduit en un seul cliché, il est filmé à partir de l'angle supérieur gauche, de gauche à droite, et da haut en bas, en pranant le nombre d'images nécessaira. Les diagrammes sulvants illustrent la méthode.






### MICROCOPY RESOLUTION TEST CHART

(ANSI and ISO TEST CHART No. 2)





1653 East Main Street Rochester, New York 14609 USA (716) 482 - 0300 - Phone (716) 288 - 5989 - Fax

# UNIVERSITY OF TORONTO STUDIES

PAPERS FROM THE CHEMICAL LABORATORIES

## No. 86: THE THEORY OF THE D DETERMINING TRANSPORT NUMBE

(REPRINTED FROM ZEITSCHRIFT FUR PHYSIKALISCHE C

THE UNIVERSITY LIBRARY: PUBLI THE LIBRARIAN, 1909

## ONTO

EMICAL

## THE DIRECT METHOD OF NUMBERS, BY W. LASH MILLER

VSIKALISCHE CHEMIE, BD L...VIII)

# : PUBLISHED BY

# University COMMITTI

Chairman: ROBERT ALEXAN

ţ.

PROFESSOR W. J. A. PROFESSOR W. H. H. PROFESSOR A. KIRSO PROFESSOR J. J. MA PROFESSOR R. RAMS PROFESSOR GEORGE J General Editor: H. H. LANO

# iversity of Toronto Studies

## DMMITTEE OF MANAGEMENT

AT ALEXANDER FALCONER, M.A., Litt.D., LL.D., D.D. President of the University

W. J. ALEXANDER, PH.D.

W. H. ELLIS, M.A., M.B.

A. KIRSCHMANN, PH.D.

J. J. MACKENZIE, B.A.

R. RAMSAY WRIGHT, M.A., B.Sc., LL.D.

GEORGE M. WRONG, M.A.

. H. LANGTON, M.A. Librarian of the University

# The theory of the direct method of d transport numbers.

6.7

By

W. Lash Miller.

(With 2 figures in text.)

od of determining re.

.)

# The theory of the direct method of determining transport numbers.

The "ransport number of any component of an electrolytic solution, as defined by Hittorf, gives the number of electrochemical equivalents of that constituent transported from one electrode compartment to another during the passage of 96540 coulombs through the solution. It may be determined either by quantitative analysis of the contents of the electrode compartments before and after the passage of a measured amount of electricity (Hittorf's or analytical method), by observation of the motion of the boundary separating two solutions (meniscus or direct method), or by thermodynamic inference from E. M. F. determinations etc. (thermodynamic method).

The theory of the 'direct' method has been develeeed by Kohlrausch<sup>1</sup>), Weber<sup>2</sup>), Masson<sup>3</sup>), Abegg<sup>4</sup>) and others, and among the experimental workers in this field the impression seemes to have grown up that 'directly' determined transport numbers need not necessarily agree with those obtained by the analytical method<sup>5</sup>). The following argument, which differs from those of Kohlrausch and others in avoiding all references to rates, mobilities, current, and other functions involving time, and which makes no assumption as to the constitution (whether complex or not) of the ions of the solutions involved, shows that transport numbers properly calculated from observations of the motion of the meniscus must be identically the same as those obtained

<sup>5</sup>) For instance, Zeitschr. f. physik. Chemie 44, 575 (1903); Phil. Trans. 205 A, 99 (1905).

<sup>&</sup>lt;sup>1</sup>) Wied. Ann. 62, 237 (1897).

<sup>&</sup>lt;sup>a</sup>) Ber. d. d. chem. Ges. 936 (1897).

<sup>&</sup>lt;sup>8</sup>) Zeitschr. f. physik. Chemie 29, 501 (1899).

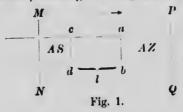
<sup>\*)</sup> Zeitschr. f. physik. Chemie 40, 737 (1902).

## The theory of the direct method of determining transport numbers. 437

by the analytical method; in fact, that the 'meniscus method' is but a medification of the method of Hitterf, in which the amounts of the various constituents of the solution transported are determined by volume measurements instead of by quantitative chemical analysis.

### Two salts with common ion.

Figure 1 represents the longitudinal section of a cylindrical tube of radius r, through which the (positive) electric current flows in the direction indicated by the arrow. At the beginning of the experiment the tube is filled with solutions of AS and AZ, meeting at ab; and it is assumed that the boundary between these solutions (hereafter termed the "meniscus") although moving along the tube, remains sharp



and distinct throughout the experiment. Under the influence of the current the constituent A of the solutions moves in the direction of the positive current of electricity, S and Z move in the opposite direction; so that, in Faradays sense although not necessarily in the sense of the modern theory of solutions, A, S and Z are the 'ions' present.

Let *cd*, at a distance *l* cm. from *ab*, represent the position of the meniscus after the passage of 96540 coulombs;  $\pi lr^2$  cc of the *AS* solution have therefore been replaced by a solution of *AZ*. The remaining solution of *AS*, to the left of *cd*, retains its original composition<sup>1</sup>), and consequently  $\pi lr^2 \Sigma$  grams of the component *S* ( $\Sigma$  representing the number of grams of *S* in one cc of the *AS* solution) must have passed the stationary section *MN*. This number,  $\pi lr^2 \Sigma$ , may be termed the "uncorrected gram transport number" of the ion *S*; and if the concentration be expressed in gram equivalents of *S* per cc,  $\sigma$ , then  $\pi lr^2\sigma$  gives its "uncorrected equivalent transport number". Hittorf's transport number is defined as the number of *S* which during the

# ibers.

olution, ivalents to anoion. It cents of easured ervation scus or ermina-

Kohlthe exgrown essarily llowing n avoinctions titution shows of the btained

. 205 A,

<sup>&</sup>lt;sup>1</sup>) The concentrations and the electrical conditions are the same at any two sections through the homogeneous solution, consequently the amounts transported through the two sections must be the same, and there can be no accumulation or change of concentration between them.

### W. Lash Miller

passage of 96540 coulombs cross a boundary stationary with respect to the water of the solution, not, like MN, stationary with respect to the walls of the tube; hence the use of the word "uncorrected". Neglecting the correction, and writing  $n_s$  for Hittorf's transport number, and  $N_s$  for the gram transport number,

$$\pi lr^2 \Sigma = N_s \quad \pi lr^2 \sigma = n_s. \tag{1}$$

This is the fundamental expression connecting the transport number with the motion of the meniscus; it shows (1) that, subject to a correction for the expansion and contraction caused by electrolysis, the transport number as defined by Hittorf may be deduced from observations of the motion of the moniscus, no matter whether the ions of the solution be 'complex' or 'simple'; and (2) that in carrying out the experiments, the quantities to be determined are: the concentration of the solution, the cross-sectional area of the tube, and the distance moved per coulomb by the meniscus.

The concentration  $(Z', \zeta')$  of the new solution of AZ formed to the right of cd by the electrolysis, is not necessarily the same as that of the solution with which the tube was originally filled  $(Z, \zeta)$ ; nor does the meniscus separating these two AZ solutions necessarily romain fixed at zb. If however it be supposed that the tube was originally filled with a solution of AZ of the concentration Z', it is obvious that

$$\pi l r^2 Z' = N_Z' \quad \pi l r^2 \zeta' = n_Z \tag{2}$$

because the lefthand member gives the number of grams (or equivalents) of Z which during the passage of 96540 coulombs have crossed the stationary section PQ: and as the motion of the meniscus AS|AZ is independent of the existence of a meniscus  $AZ_{conc.}|AZ_{dll.}$ , it is allowable to apply Equ. (2) in the general case, where the concentration of the new solution (Z') differs from that of the original (Z). Methods of determining the transport number based on Equ. (2) are more difficult of execution than those based on Equ. (1), because they involve an experimental determination of  $\zeta'$ , while  $\sigma$  is known.

From (1) and (2) there follows

$$\frac{N_s}{N_z} = \frac{\Sigma}{Z'}, \quad \frac{n_s}{n_z} = \frac{\sigma}{\zeta'} \tag{3)1}$$

a rolation, like (1) and (2), wholly independent of special assumptions.

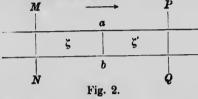
438

<sup>&</sup>lt;sup>1</sup>) Kohlrausch, loc. cit. p. 238; Masson, loc. cit. p. 515.

The theory of the direct method of determining transport numbers. 439

## Two solutions of different concentrations.

If in place of solutions of two salts, AS and AZ, the cylinder be supposed filled with two solutions of the same salt AZ but of different concentrations viz: Z and Z' grams (or  $\zeta$  and  $\zeta'$  equivalents) of the constituent Z per cc respectively, the same method of argument may be employed. To fix the ideas, let Z be greater then Z'; if then the transport number of the anion Z increase with the concentration of the solution, the meniscus will move against the current in fig. 2, and vice versa. After the passage of 96540 coulombs,  $n_Z$  equivalents



of Z have passed MN, and only  $n'_Z$  have passed PQ; so that if it be assumed that the solutions on either side of the meniscus retain their initial concentrations,

$$n_{Z} - n'_{Z} = \pi l r^{2} (\zeta - \zeta)$$
  
whence  $l = \frac{1}{\pi r^{2}} \frac{n_{Z} - n'_{Z}}{\zeta - \zeta}$  (4)

Absence of motion would consequently indicate that the transport number was independent of the concentration of the solution<sup>1</sup>).

In any attempt to realize the conditions of the argument in practice, the boundary between the two solutions of different concentrations would consist of a more or less broad diffusion band; this may be considered as consisting of a number of parallel "menisci" between pairs of solutions whose concentrations increase from  $\zeta$  to  $\zeta$  in fig. 2. Assuming that  $n_z$  increases with increase in the concentration, all of these will move against the current; and if  $n_z$  be a linear function of the concentration, *i.e.*, if  $\frac{dn_z}{d\zeta} = \frac{n_z - n'z}{\zeta - \zeta} = \text{const.}$ , all will move the same distance, and the breadth of the diffusion band will not be affected by the migration. If however  $\frac{n_z - n'z}{\zeta - \zeta}$  decrease with increase in  $\zeta$ , *i.e.* if  $\frac{d^2n_z}{d\zeta^2}$  be negative, the menisci to the right in fig. 2 will overtake those to the left, thus sharpening the boundary, and vicc versa<sup>2</sup>).

1) Kohlrausch, loc. cit. p. 235.

<sup>3</sup> Kohlrausch, loc. cit. p. 236.

pect spect eted". mber,

(1) mber corranstions solusperif the oved

o the at of does main fillcd

(2) ents) the Z is vable f the leterlt of cx-

(3) 1)

tions.

### W. Lash Miller

### Conditions of maintenance of meniscus.

Thus the method of the present paper enables one, in a simple case, to predict the effect of current on the stability of the meniscus itself. To solve the problem in general however, it is necessary to discuss the result of electrolysing a solution whose concentration (as regards one ion at least) varies along the path of the current; under these conditions the assumption made on page 437 (that the composition of the solution at any point is unaffected by the passage of the current) can no longer be made, and the simple method of treatment employed in this paper is inapplicable. Whetham's principle<sup>1</sup>) - that to ensure a sharp meniscus the specifically slower ion must follow the specifically faster - is of great practical utility, and Kohlrausch has deduced a number of generalizations applicable to solutions in which the mobilities of the ions involved do not vary with their concentrations (total dissociation)<sup>2</sup>); but the general solution can be attained only through the application of Arrhenius' theory of electrolytic dissociation, and in particular his theory of isohydric solutions<sup>3</sup>), to establish tho nccessary connection between the concentrations and the (empirical) mobilities of the components of a solution containing several salts.

Arrhenius has shown, for instance, that in an aqueous solution containing acetic acid and sodium acetate in approximately equal quantities, the dissociation of the acetic acid and consequently the participation of the hydrogen ion in the transport of an electric current is very slight; it follows from this, that a stable meniscus may be expected between acetic acid and sodium acetate solutions if the (positive) current flows from the former to the latter, *i.e.* if the hydrogen ion follows the sodium ion. Experiments by Mr. Dawson and Mr. Graham in this laboratory confirm this conclusion, and, it is hoped, may lead to a satisfactory determination of the transport number of acetic and other weak acids by the direct method.

### Summary.

1. The theory of the "direct" method of determining transport numbers may be dealt with without introducing rates, mobilities, current, or other functions involving time, and without making any assumptions as to the constitution of the electrolytes.

<sup>&</sup>lt;sup>1</sup>) Theory of Solution, p. 220 (1902).

<sup>&</sup>lt;sup>a</sup>) Wied. Ann. 62, 219.

<sup>&</sup>lt;sup>8</sup>) Wied. Ann. 30, 51 (1887); Zeitschr. f. phys. Chemie 5, 1 (1890).

The theory of the direct method of determining transport numbers. 441

2. Transport numbers properly calculated from observations of the motion of the meniscus must be identically the same as those obtained by the analytical method; for the meniscus mothod is but a modification of the method of Hittorf in which the amounts of the various constituents of the solution transported are determined by volumo measurements instead of by quantitative chemical analysis.

3. The problem of the stability of the boundary between two electrolytes can not be solved in general without special assumptions as to the constitution of the electrolytes, such as are afforded by Arrhenius' theory of electrolytic dissociation and his theory of isohydric solutions.

The University of Toronto, September 1908.

simple niscus ary to on (as under osition irrent) ployed to enw tho h has which entrad only iation, sh tho oirical) ts. lution quanarticiont is

nsport urrent, ptions

pected urrent ws the n this satisweak







