CIHM Microfiche Series (Monographs)

ICMH Collection de microfiches (monographies)



Canadian Institute for Historical Microreproductions / Institut canadien de microreproductions historiques



A

This it Ce do

The I copy may I the i signif check

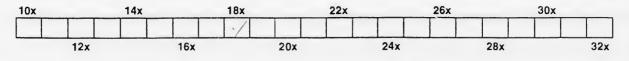
10x

Technical and Bibliographic Notes / Notes techniques et bibliographiques

The Institute has attempted to obtain the best original copy available for filming. Features of this copy which may be bibliographically unique, which may alter any of the images in the reproduction, or which may significantly change the usual method of filming are checked below. L'Institut a microfilmé le meilleur exemplaire qu'il lui a été possible de se procurer. Les détails de cet exemplaire qui sont peut-être uniques du point de vue bibliographique, qui peuvent modifier une image reproduite, ou qui peuvent exiger une modification dans la méthode normale de filmage sont indiqués ci-dessous.

	Coloured covers / Couverture de couleur		Coloured pages / Pages de couleur
	Covers damaged /		Pages damaged / Pages endommagées
	Couverture endommagée		Pages restored and/or laminated / Pages restaurées et/ou pelliculées
	Covers restored and/or laminated /		
	Couverture restaurée et/ou pelliculée	\checkmark	Pages discoloured, stained or foxed / Pages décolorées, tachetées ou piquées
	Cover title missing / Le titre de couverture manque	\square	Pages detached / Pages détachées
	Coloured maps / Cartes géographiques en couleur		Showthrough / Transparence
	Coloured ink (i.e. other than blue or black) /	V	
	Encre de couleur (i.e. autre que bleue ou noire)	\checkmark	Quality of print varies / Qualité inégale de l'impression
	Coloured plates and/or illustrations /		
	Planches et/ou illustrations en couleur		Includes supplementary material / Comprend du matériel supplémentaire
	Bound with other material /		
	Relié avec d'autres documents		Pages wholly or partially obscured by errata slips, tissues, etc., have been refilmed to ensure the best
	Only edition available /		possible image / Les pages totalement ou
	Seule édition disponible		partiellement obscurcies par un feuillet d'errata, une pelure, etc., ont été filmées à nouveau de façon à
	Tight binding may cause shadows or distortion along interior margin / La reliure serrée peut causer de		obtenir la meilleure image possible.
	l'ombre ou de la distorsion le long de la marge intérieure.		Opposing pages with varying colouration or discolourations are filmed twice to ensure the best
			possible image / Les pages s'opposant ayant des
	Blank leaves added during restorations may appear within the text. Whenever possible, these have been omitted from filming / II se peut que certaines pages		colorations variables ou des décolorations sont filmées deux fois afin d'obtenir la meilleure image possible.
	blanches ajoutées lors d'une restauration apparaissent dans le texte, mais, lorsque cela était possible, ces pages n'ont pas été filmées.		
	Additional comments /		
	Commentaires supplémentaires:		

This item is filmed at the reduction ratio checked below / Ce document est filmé au taux de réduction indiqué ci-dessous.



iques

to the generosity of: La Bibliothèque de la Ville de Montréal The images appearing here are the best quality possible considering the condition and legibility of the original copy and in keeping with the filming contract specifications. Original copies in printed paper covers are filmed beginning with the front cover and ending on the last page with a printed or illustrated impres- sion, or the back cover when appropriate. All other original copies are filmed beginning on the first page with a printed or illustrated impres- sion, and ending on the last page with a printed or illustrated impression. The last recorded frame on each microfiche shall contain the symbol → (meaning "CON- TINUED"), or the symbol ∀ (meaning "END"), whichever applies. Maps, plates, charts, etc., may be filmed at different reduction ratios. Those too large to be entirely included in one exposure are filmed beginning in the upper left hand corner, left to ight and top to bottom, as many frames as equired. The following diagrams illustrate the nethod: 1 2 3	Je me gen			thanks		
possible considering the condition and legibility of the original copy and in keeping with the filming contract specifications. Original copies in printed paper covers are filmed beginning with the front cover and ending on the last page with a printed or illustrated impres- sion, or the back cover when appropriate. All other original copies are filmed beginning on the first page with a printed or illustrated impres- sion, and ending on the last page with a printed or illustrated impression. The last recorded frame on each microfiche shall contain the symbol → (meaning "CON- TINUED"), or the symbol → (meaning "END"), whichever applies. Maps, plates, charts, etc., may be filmed at different reduction ratios. Those too large to be entirely included in one exposure are filmed beginning in the upper left hand corner, left to ight and top to bottom, as many frames as equired. The following diagrams illustrate the nethod:	La Bib					
possible considering the condition and legibility of the original copy and in keeping with the filming contract specifications. Original copies in printed paper covers are filmed beginning with the front cover and ending on the last page with a printed or illustrated impres- sion, or the back cover when appropriate. All other original copies are filmed beginning on the first page with a printed or illustrated impres- sion, and ending on the last page with a printed or illustrated impression. The last recorded frame on each microfiche shall contain the symbol → (meaning "CON- TINUED"), or the symbol → (meaning "END"), whichever applies. Maps, plates, charts, etc., may be filmed at different reduction ratios. Those too large to be entirely included in one exposure are filmed beginning in the upper left hand corner, left to ight and top to bottom, as many frames as equired. The following diagrams illustrate the nethod:	The image	s appearing he	re are the best ou	ality		
 filming contract specifications. Original copies in printed paper covers are filmed beginning with the front cover and ending on the last page with a printed or illustrated impression, or the back cover when appropriate. All other original copies are filmed beginning on the first page with a printed or illustrated impression, and ending on the last page with a printed or illustrated impression, and ending on the last page with a printed or illustrated impression, and ending on the last page with a printed or illustrated impression, and ending on the last page with a printed or illustrated impression. The last recorded frame on each microfiche shall contain the symbol → (meaning "CON-TINUED"), or the symbol ▼ (meaning "END"), whichever applies. Maps, plates, charts, etc., may be filmed at different reduction ratios. Those too large to be entirely included in one exposure are filmed peginning in the upper left hand corner, left to ight and top to bottom, as many frames as equired. The following diagrams illustrate the nethod: 	possible ci	onsidering the i	condition and leal	hility		
 beginning with the front cover and ending on the last page with a printed or illustrated impression, or the back cover when appropriate. All other original copies are filmed beginning on the first page with a printed or illustrated impression, and ending on the last page with a printed or illustrated impression, and ending on the last page with a printed or illustrated impression. The last recorded frame on each microfiche shall contain the symbol → (meaning "CON-TINUED"), or the symbol √ (meaning "END"), whichever applies. Maps, plates, charts, etc., may be filmed at different reduction ratios. Those too large to be entirely included in one exposure are filmed to be dight and top to bottom, as many frames as equired. The following diagrams illustrate the nethod: 	filming co	ntract specifica	tions.	e		
 beginning with the front cover and ending on the last page with a printed or illustrated impression, or the back cover when appropriate. All other original copies are filmed beginning on the first page with a printed or illustrated impression, and ending on the last page with a printed or illustrated impression, and ending on the last page with a printed or illustrated impression. The last recorded frame on each microfiche shall contain the symbol → (meaning "CON-TINUED"), or the symbol √ (meaning "END"), whichever applies. Maps, plates, charts, etc., may be filmed at different reduction ratios. Those too large to be entirely included in one exposure are filmed to be dight and top to bottom, as many frames as equired. The following diagrams illustrate the nethod: 						
the last page with a printed or illustrated impres- sion, or the back cover when appropriate. All other original copies are filmed beginning on the first page with a printed or illustrated impres- sion, and ending on the last page with a printed or illustrated impression. The last recorded frame on each microfiche shall contain the symbol → (meaning "CON- TINUED"), or the symbol √ (meaning "END"), whichever applies. Maps, plates, charts, etc., may be filmed at different reduction ratios. Those too large to be entirely included in one exposure are filmed beginning in the upper left hand corner, left to ight and top to bottom, as many frames as equired. The following diagrams illustrate the nethod:	Original co	pies in printed	paper covers are	filmed		
sion, or the back cover when appropriate. All other original copies are filmed beginning on the first page with a printed or illustrated impres- sion, and ending on the last page with a printed or illustrated impression. The last recorded frame on each microfiche shall contain the symbol → (meaning "CON- TINUED"), or the symbol √ (meaning "END"), whichever applies. Maps, plates, charts, etc., may be filmed at different reduction ratios. Those too large to be entirely included in one exposure are filmed beginning in the upper left hand corner, left to ight and top to bottom, as many frames as equired. The following diagrams illustrate the nethod:	the last pa	ge with a printe	ed or illustrated in	Inres.		
The last recorded frame on each microfiche sion, and ending on the last page with a printed or illustrated impression. The last recorded frame on each microfiche shall contain the symbol → (meaning "CON- TINUED"), or the symbol √ (meaning "END"), whichever applies. Maps, plates, charts, etc., may be filmed at different reduction ratios. Those too large to be entirely included in one exposure are filmed beginning in the upper left hand corner, left to ight and top to bottom, as many frames as equired. The following diagrams illustrate the method:	sion, or the	e back cover w	hen appropriate	A II		
sion, and ending on the last page with a printed or illustrated impression. The last recorded frame on each microfiche shall contain the symbol → (meaning "CON- TINUED"), or the symbol ▼ (meaning "END"), whichever applies. Maps, plates, charts, etc., may be filmed at different reduction ratios. Those too large to be entirely included in one exposure are filmed beginning in the upper left hand corner, left to ight and top to bottom, as many frames as equired. The following diagrams illustrate the nethod:	first page v	with a printed c	r illustrated impre			
The last recorded frame on each microfiche shall contain the symbol → (meaning "CON- TINUED"), or the symbol V (meaning "END"), whichever applies. Maps, plates, charts, etc., may be filmed at different reduction ratios. Those too large to be entirely included in one exposure are filmed beginning in the upper left hand corner, left to ight and top to bottom, as many frames as equired. The following diagrams illustrate the nethod:	sion, and e	nding on the la	st page with a pri	nted		
shall contain the symbol → (meaning "CON- TINUED"), or the symbol V (meaning "END"), whichever applies. Maps, plates, charts, etc., may be filmed at different reduction ratios. Those too large to be entirely included in one exposure are filmed beginning in the upper left hand corner, left to ight and top to bottom, as many frames as equired. The following diagrams illustrate the method:	or mustrate	a impression.				
shall contain the symbol → (meaning "CON- TINUED"), or the symbol V (meaning "END"), whichever applies. Maps, plates, charts, etc., may be filmed at different reduction ratios. Those too large to be entirely included in one exposure are filmed beginning in the upper left hand corner, left to ight and top to bottom, as many frames as equired. The following diagrams illustrate the method:						
shall contain the symbol → (meaning "CON- TINUED"), or the symbol V (meaning "END"), whichever applies. Maps, plates, charts, etc., may be filmed at different reduction ratios. Those too large to be entirely included in one exposure are filmed beginning in the upper left hand corner, left to ight and top to bottom, as many frames as equired. The following diagrams illustrate the method:						
TINUED"), or the symbol ♥ (meaning "END"), whichever applies. Maps, plates, charts, etc., may be filmed at different reduction ratios. Those too large to be entirely included in one exposure are filmed beginning in the upper left hand corner, left to ight and top to bottom, as many frames as equired. The following diagrams illustrate the method:	The last rec shall contai	orded frame or	n each microfiche			
Whichever applies. Maps, plates, charts, etc., may be filmed at different reduction ratios. Those too large to be entirely included in one exposure are filmed beginning in the upper left hand corner, left to ight and top to bottom, as many frames as equired. The following diagrams illustrate the method:	TINUED"),	or the symbol '	✓ (meaning "END	N- ''),		
anterent reduction ratios. Those too large to be entirely included in one exposure are filmed beginning in the upper left hand corner, left to ight and top to bottom, as many frames as equired. The following diagrams illustrate the nethod:	whichever	applies.				
anterent reduction ratios. Those too large to be entirely included in one exposure are filmed beginning in the upper left hand corner, left to ight and top to bottom, as many frames as equired. The following diagrams illustrate the nethod:						
eginning in the upper left hand corner, left to ight and top to bottom, as many frames as equired. The following diagrams illustrate the nethod:	Maps, plate	s, charts, etc.,	may be filmed at			
equired. The following diagrams illustrate the nethod:	different red	duction ratios.	Those too large to	be		
nethod:	entirely incl peginning ir	duction ratios. uded in one exp the upper left	Those too large to posure are filmed hand corner, left			
1 2 3	entirely incl peginning ir right and to	duction ratios. uded in one exp the upper left p to bottom, as	Those too large to posure are filmed hand corner, left many frames as	to		
1 2 3	entirely incl beginning ir ight and to equired. Th	duction ratios. uded in one exp the upper left p to bottom, as	Those too large to posure are filmed hand corner, left many frames as	to		
1 2 3	entirely incl beginning ir ight and to equired. Th	duction ratios. uded in one exp the upper left p to bottom, as	Those too large to posure are filmed hand corner, left many frames as	to		
	entirely incl beginning ir ight and to equired. Th	duction ratios. uded in one exp the upper left p to bottom, as	Those too large to posure are filmed hand corner, left many frames as	to		
	entirely incl beginning ir ight and to equired. Th	duction ratios. uded in one exp the upper left p to bottom, as	Those too large to posure are filmed hand corner, left s many frames as grams illustrate th	to		
	entirely incl beginning ir ight and to equired. Th	duction ratios. uded in one exp the upper left p to bottom, as	Those too large to posure are filmed hand corner, left s many frames as grams illustrate th	to		
	entirely incl peginning ir right and to	duction ratios. uded in one exp the upper left p to bottom, as	Those too large to posure are filmed hand corner, left s many frames as grams illustrate th	to		
	entirely incl beginning ir ight and to required. Th	duction ratios. uded in one exp the upper left p to bottom, as	Those too large to posure are filmed hand corner, left s many frames as grams illustrate th	to		
	entirely incl beginning ir ight and to required. Th	duction ratios. uded in one exp the upper left p to bottom, as	Those too large to posure are filmed hand corner, left s many frames as grams illustrate th	to		
	entirely incl entirely incl eginning ir ight and to equired. Th	duction ratios. uded in one exp the upper left p to bottom, as	Those too large to posure are filmed hand corner, left s many frames as grams illustrate th	to		

1	2	
4	5	

luced thanks

st quality d legibility ith the

s are filmed ding on ted impresate. All ling on the impresa printed

fiche I ''CON-'END''),

ed at ge to be med , left to es as ate the

3

L'exemplaire filmé fut reproduit grâce à la générosité de:

La Bibliothèque de la Ville de Montréal

Les images suivantes ont été reproduites avec le plus grand soin, compte tenu de la condition et de la netteté de l'exemplaire filmé, et en conformité avec les conditions du contrat de filmage.

Les exemplaires originaux dont la couverture en papier est imprimée sont filmés en commençant par le premier plat et en terminant soit par la dernière page qui comporte une empreinte d'impression ou d'illustration, soit par le second plat, selon le cas. Tous les autres exemplaires originaux sont filmés en commençant par la première page qui comporte une empreinte d'impression ou d'illustration et en terminant par la dernière page qui comporte une telle empreinte.

Un des symboles suivants apparaîtra sur la dernière image de chaque microfiche, selon le cas: le symbole → signifie "A SUIVRE", le symbole ⊽ signifie "FIN".


Les cartes, planches, tableaux, etc., peuvent être filmés à des taux de réduction différents. Lorsque le document est trop grand pour être reproduit en un seul cliché, il est filmé à partir de l'angle supérieur gauche, de gauche à droite, et de haut en bas, en prenant le nombre d'images nécessaire. Les diagrammes suivants illustrent la méthode.


1	
2	
3	

1	2	3	
1	5	6	

MICROCOPY RESOLUTION TEST CHART

ANSI and ISO TEST CHART No. 2)





1653 East Main Street Rachester, New Yark 14609 USA (716) 482 - 0300 - Phane (716) 288 - 5989 - Fax

RULES AND BY-LAWS

OF THE

SHP LABOBPRS' Benevolent Zociety,

oF

QUEBEC.

INSTITUTED JULY, 1862.

QUEBEC:

PRINTED BY DONAGHUE & KELLY, st. antoine street.

1862.



RULES AND BY-LAWS

OF THE

Ship Labourers' Benevolent

ARTICLE I.

The officers shall consist of a President, a Vice-President, Treasurer, and Secretary, and a standing Committee of thirty-six members, all of whom shall be elected by open vote on the first regular meeting to be held the first Saturday of July in each year. One-third o' the members will constitute a quorum of the standing Committee.

ART. II.

PRESIDENT.

It shall be the duty of the President to preside in the Society; enforce a due observance of the Constitution and By-Laws; and see that all the officers perform their respective duties; appoint all committees, not otherwise provided for; give the casting vote on all matters before the Society, when a tie may occur; inspect and announce the result of balloting and all other votes; direct the Secretary to call special meetings when application shall be made in writing by five members of the Society. He shall perform such other duties as the society or his charge shall require of him, but he shall not be a member of the Standing Committee.

ART. III.

VICE-PRESIDENT.

It shall be the duty of the Vice-President to render such assistance as the President may require of him, and in his absence he shall perform his duties; and he shall be the regular chairman of the Standing Committee.

ART. IV.

SECRETARY.

The Secretary shall keep a fair and impartial record of the proceedings of the Society; write communications; notify meetings, when ordered by the President; he shall make out, at the end of his term of office, a full report of the proceedings, which shall embrace the number of members admitted, rejected, suspended, or re-instated; the number of deaths; and the whole number of actual contributing members; the amount of

receipts for the admission of members ; amount due the Society by its members; the amount expended for benefits. He shall perform such other duties as may be required of him by the Society or his charge; and deliver up to his successor, within one week from the expiration of his term, tall books, papers, or other property in his possession, belonging to his office. The Secretary shall, from time to time, procure books, paper, and other material, for writing, at the Society's expense. He shall keep a book of records, also a book to be signed by every member now belonging to the Society, and each member hereafter admitted ; also the time of admission, death, resignation, or expulsion of each member shall be noted. He shall notify in writing every newly admitted member of his election.

ART. V.

TREASURER.

It shall be the duty of the Treasurer to keep a just and true account between the Society and its members, and credit the amount paid by them. He shall submit his books, papers, and vouchers, together with a regular balance sheet, to any committee that may be appointed to examine the same, at the end of each quarter. The Treasurer shall pay away no money on account of the society, unless upon the authority of an order signed by the presiding officer, as passed by the Society and attested by the Secretary.

01 1

ART. VI.

There shall be a regular monthly meeting of the Society held on the first Saturday of each month, for the transaction of business.

ART. VII.

ADMISSION OF MEMBERS.

No person shall be admitted a' member of this Society under the age of fifteen years; nor for a less sum than 50 cents entrance. The regular dues which shall be required from each member are 25 cents per month.

ART. VIII.

THE SAME.

No person shall be admitted into this Society who does not possess a good character, or who is in any way incapacitated from earning a livelihood, or who has no visible means of support. The name of a person offered for membership must be proposed by a member, stating age, residence, and business, which must be entered on the records, and the snbject referred to the Standing Committee of the Society, for investigation, who shall report at a succeeding meeting, when the applicant shall be voted for in due form, but if he receives less than two-thirds of the votes cast he shall be rejected. A proposition for membership shall not be withdrawn after it has been referred to a committee for investigation, without the consent of a majority of the members present.

ART. IX.

DEATHS, AND ABSENCE OF MEMBERS.

In case of the death of a member who is in needy circumstances, the funeral expenses shall be paid out of the funds of this Society, and the members shall be required to attend his funeral, under the penalty of 25 cents, unless they can file good cause of excuse; and any member failing to attend any meeting of this Society shall be fined 25 cents, unless excused by the Society.

ART. X.

ABSENCE OF OFFICERS AND COMMITTEE.

Any officer neglecting to attend to the duties of his office shall pay a fine of \$1, unless he files good cause of excuse; and any member of the committee failing to attend the regular meetings of the Committee, shall be fined 50 cents, unless he files good cause of excuse.

ART. XI.

QUORUM.

One hundred members, one of them being qualified to preside, shall constitute a quorum for the transaction of business.

ART. XII.

Any member of this Society who shall have become subject to pay any penalty aforesaid, shall be bound to pay the same with his next monthly subscription.

ART. XIII.

Any member who shall be in arrears to the Society to the extent of three monthly subscriptions, and fines (if any), shall have his name struck from the book of the Society, and cease to be a member thereof, and to enjoy the privileges of such membership. And in the event of his wishing to return to the Society he will have to be proposed and accepted in the same manner as if he never had been a member thereof.

ART. XIV.

NEW LAWS.

A motion to alter, amend, or annul these Rules, By-Laws, or any part thereof, shall be submitted in writing, at a regular meeting, and cousidered at the next regular meeting; and should two thirds of the members present vote in favor thereof, the same shall be adopted.

ART. XV.

HONORARY MEMBERS.

No person shall be elected an honorary member of this Society unless he has done some service to the cociety; and if elected shall be allowed to take part in all the proceedings, and shall be released from paying any dues, but shall not be entitled to vote, or to any of the benefits of the Society, further than the members shall attend his funeral.

ART. XVI.

PRACTICAL DUTIES OF MEMBERS WITH REFERENCE TO EMPLOYING MEMBERS.

It shall be the duty of each member of this Society to, in all cases, patronize its own members before all others, in case that the member be a worthy man.

ART. XVII.

SWEARING.

Should any member who swears, or otherwise misbehaves, at a meeting, when called to order by the chair, refuse to obey, such member shall be fined 25 cents.

ART. XVIII.

No member shall receive any benefit from this Society before he has been one year a member.





