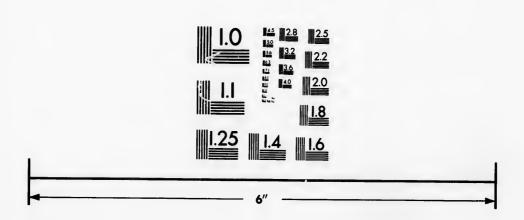


IMAGE EVALUATION TEST TARGET (MT-3)



Photographic Sciences Corporation

23 WEST MAIN STREET WEBSTER, N.Y. 14580 (716) 872-4503

STATE OF THE STATE

CIHM Microfiche Series (Monographs) ICMH
Collection de
microfiches
(monographies)



Canadian Institute for Historical Microreproductions / Institut canadian de microreproductions historiques

(C) 1993

Technical and Bibliographic Notes / Notes techniques et bibliographiques

Ti to

po of fil

Or be th sid ot fir sid or

Th sh Til wh

Ma dif ent beg rig req me

12X 16X 20Y					
	J				
10X 14X 18X	22X		26×	30 x	
This item is filmed at the reduction ratio checked below/ Ce document est filmé au taux de réduction indiqué ci-dessous	s.				
Conmentaires supplémentaires:					
Additional comments:/					
	L			de la livraison	
,,		Masthead	/		
mais, lorsque cela était possible, ces pages n'ont pas été filmées.	L		lépart de la livr	raison	
fors d'une restauration apparaissent dans le texte,	Г	Caption o	of issue/		
Il se peut que certaines pages blanches ajoutées	L	Page de ti	tre de la livrais	son	
within the text. Whenever possible, these have been omitted from filming/	Γ		of issue/		
Blank leaves added during restoration may appear		es nue u	c . en-tete pro	vient;	
and the folia de la marge interieure		Title on header taken from:/ Le titre de l'en-tête provient:			
La reliure serrée peut causer de l'ombre ou de la distorsion le long de la marge intérieure					
along interior margin/	Ĺ	Comprend un (des) index			
Tight binding may cause shadows or distortion	-	Includes	index(es)/		
Relié avec d'autres documents	L	Paginatio	n continue		
Bound with other material/	ſ	Continuo	ous pagination/	/	
The state of the s	ı	Qualité i	négale de l'imp	pression	
Coloured plates and/or illustrations/ Planches et/ou illustrations en couleur			of print varies/		
C 2-1			-		
Encre de couleur (i.e. autre que bleue ou noire)	ĺ	Showthr Transpar	-		
Coloured ink (i.e. other than blue or black)/		Channah			
Cartes géographiques en couleur		Pages détachées			
Coloured maps/		Pages de	tached/		
	4	rages de	colorees, tache	etées ou piquées	
Cover title missing/ Le titre de couverture manque		Pages dis	coloured, stair	ned or foxed/	
Cover siste missing/					
Couverture restaurée et/ou pelliculée			staurées et/ou		
Covers restored and/or laminated/		Pages re	stored and/or I	laminatud/	
Couverture endommagée		Pages en	dommagées		
Covers damaged/		Pag + da	maged/		
Couverture de couleur		Pages de	couleur		
Coloured covers/		Coloure	d pages/		
		ci-dessous.			
checked below.		dans la métho	ode normale de	filmage sont indiq	ués
significantly change the usual method of filming, are		reproduite, of	ue, qui peuvent u qui peuvent	exiger une modific	ge ation
may be bibliographically unique, which may alter any of the images in the reproduction, or which may		exemplaire qu	ui sont peut-ét	re uniques du poin et modifier une ima	t de vue
copy available for filming. Features of this copy which		lui a été possi	ble de se proci	urer. Les détails de	cet
The Institute has attempted to obtain the best original		r mstrut a n	nicrotilmé le m	neilleur exemplaire	qu'il

The copy filmed here has been reproduced thanks to the generosity of:

National Library of Canada

The images appearing here are the best quality possible considering the condition and legibility of the original copy and in keeping with the filming contract specifications.

Original copies in printed paper covers are filmed beginning with the front cover and ending on the last page with a printed or illustrated impression, or the back cover when appropriate. All other original copies are filmed beginning on the first page with a printed or illustrated impression, and ending on the last page with a printed or illustrated impression.

The last recorded frame on each microfiche shall contain the symbol → (meaning "CONTINUED"), or the symbol ▼ (meaning "END"), whichever applies.

Maps, plates, charts, etc., may be filmed at different reduction ratios. Those too large to be entirely included in one exposure are filmed beginning in the upper left hand corner, left to right and top to bottom, as many frames as required. The following diagrams illustrate the method:

L'exemplaire filmé fut reproduit grâce à la générosité de:

Bibliothèque nationale du Canada

Les images suivantes ont été reproduites avec le plus grand soin, compte tenu de la condition et de la netteté de l'exemplaire filmé, et en conformité avec les conditions du contrat de filmage.

Les exemplaires originaux dont la couverture en papier est imprimée sont filmés en commençant par le premier plat et en terminant soit par la dernière page qui comporte une empreinte d'impression ou d'illustration, soit par le second plat, selon le cas. Tous les autres exemplaires originaux sont filmés en commençant par la première page qui comporte une empreinte d'impression ou d'illustration et en terminant par la dernière page qui comporte une telle empreinte.

Un des symboles suivants apperaîtra sur la dernière image de chaque microfiche, selon le cas: le symbole → signifie "A SUIVRE", le symbole ▼ signifie "FIN".

Les cartes, planches, tableaux, etc., peuvent être filmés à des taux de réduction différents.
Lorsque le document est trop grand pour être reproduit en un seul cliché, il est filmé à partir de l'angle supérieur gauche, de gauche à droite, et de haut en bas, en prenant le nombre d'images nécessaire. Les diagrammes suivants illustrent la méthode.

1	2	3
---	---	---

1	
2	7.6
3	

1	2	3
4	5	6

tion

low one on a lonery Hell thurs your stangite de If I municipality and remember and le you thi

COMMON SENSE IN THE HOUSEHOLD:

A MANTIAL CO

PRACTICAL HOUSEWIFERY.

BY

MARION HARLAND.

"We go upon the practical mode of teaching, Nickleby. When a boy knows this out of book, he he goes and does it. This is our system. What the you think of it?"—Nicholas Nickly.

Toronto:
ROSE PUBLISHING COMPANY.

TX715 H373 1879 C. 2



NORTH, E

TH

array

TO MY

FELLOW HOUSEKEEPERS,

NORTH, EAST, SOUTH AND WEST, THIS VOLUME,

THE GLEANINGS OF MANY YEARS,

IS CORDIALLY

Pedicated.

NOTE.

In looking over this book the reader will wrice certain receipts marked thus-1. I do not claim for these greater merit than should of right be accorded to many others. I merely wish to call the attention of the novice to them as certainly safe, and for the most part simple. Every one thus marked has been tried by myself; most of them are in frequent, some ir. laily use, in my own family.

My reason for thus singling out comparatively a small number of re- put in raceipts from the rest, is the recollection of my own perplexities- the loss of time and patience to which I have been subjected in the examination of a new cookery-book, with an eye to the immediate use of the directions laid down for various dishes. I have often and vainly wished for a finger-board to guide me in my search for those which were easy and sure, and which would result satisfactorily. This sort of directory I have endeavored to it has a to supply, taking care, however, to inform the reader in advance that, so far the juices as I know there is not an unsafe receipt in the whole work,

Of course it was not necessary or expedient to append the above tien to plain "roast and boiled," which are in common use everywhere,

THE b To this game, or nourishm until it is in cold boil fast a and do no clear sour bobbinet .

It is slo bits of be ready to having yo

Most so they are v nre after t in the oth

SOUPS.

rtain receipts marked should of right be ac. in frequent, some in

plexities- the loss of the examination of a of the directions laid ed for a finger-board and sure, and which have endeavored to

id the above eign to erywhere.

THE base of your soup should always be uncooked meat. tention of the novice To this may be added, if you like, cracked bones of cooked game, or of underdone beel or mutton; but for flavor and nourishment, depend upon the juices of the meat which was small number of resput in raw. Cut this into small pieces, and beat the bone until it is fractured at every inch of its length. Put them on in cold water, without salt, and heat very slowly. boil fast at any stage of the operation. Keep the pot covered, and do not add the salt until the meat is thoroughly done, as it has a tendency to harden the fibres, and restrain the flow of advance that, so far the juices. Strain—always through a cullender, after which clear soups should be filtered through a hair-sieve or coarse bobbinet lace. The bag snould not be squeezed.

It is slovenly to leave rags of meat, husks of vegetables and bits of bone in the tureen. Do not uncover until you are ready to ladle out the soup. Do this neatly and quickly, having your soup plates heated beforehand.

Most soups are better the second day than the first, unless they are warmed over too quickly or left too long upon the nre after they are hot. In the one case they are apt to scorch; in the other they become insipid.

VEGETABLE SOUPS.

GREEN PEA. \$

4 fbs. beef-cut into small pieces.

1/2 peck of green peas.

r gallon water.

Boil the empty pods of the peas in the water one hour before putting in the beef. Strain them out, add the beef, and boil slowly for an hour and a half longer. Half an hour before serving, add the shelled peas; and twenty minutes later, half a cup of rice-flour, with salt and pepper. A little chopped parsley is an improvement. After adding the rice flour, stir frequently, to prevent scorching. Strain into a hot tureen.

PEA AND TOMATO. \$

This is made according to the foregoing receipt, in summer with green—in winter with dried and split peas. Just before straining the soup, add a quart of tomatoes, which have already been stewed soft; let the whole come to a good boil, and strain as above directed. If the stewed tomato be watery, strain off the superfluous liquid before pouring into the peasoup, or it will be too thin.

BEAN (dried). \$

The beans used for this purpose may be the ordinary kidney, the rice or field bean, or, best of all, the French mock-turtle soup bean. Soak a quart of these over night in soft lukewarm water; put them over the fire next morning, with one gallon of cold water and about two pounds of salt pork. Boil slowly for three hours, keeping the pot well covered; shred into it a head of celery, add pepper—cayenne, if preferred—simmer half an hour longer, strain through a cullender, and serve, with slices of lemon passed γ each guest.

Mock-

This is according quart of the Shake more expe water-ch more warn ing it in a all boil to out as usu use of the stewed be practice is the cereal eater, with may be ad

Cut the elong, and we vegetable to strain, press green coloriheads only, ready for the fairly boiled quares of to

Mock-turtle beans, treated in this way, yield a very fair substitute for the fine calf's-head soup known by the same name.

BEAN AND CORN. 1

This is a winter soup, and is made of white beans prepared according to the foregoing receipt, but with the addition of a quart of dried or canned corn. If the former is used-and the Shaker sweet corn is nearly as good for the purpose as the more expensive canned green corn-soak it overnight in warm water-changing this early in the morning, and pouring on more warm water, barely enough to cover the corn, and keeping it in a close vessel until ready to put on the beans. all boil together, with pork as in the bean soup proper. Strain out as usual. Some persons have a habit of neglecting the use of the cullender in making bean soup, and serving it like stewed beans which have been imperfectly drained. practice is both slovenly and unwholesome, since the husks of the cereal are thus imposed upon the digestive organs of the eater, with no additional nutriment. To the beans and corn may be added a pint of stewed tomato, if desired.

ASPARAGUS (Green soup).

- 3 lbs. veal-cut into small pieces.
- 1/2 lb. salt pork.
- 3 bunches asparagus.
- I gallon water.

Cut the entire stalk of the asparagus into pieces an inch long, and when the meat has boiled one hour, add half of the vegetable to the liquor in the pot. Boil two hours longer and strain, pressing the asparagus pulp very hard to extract all the green coloring. Add the other half of the asparagus—(the heads only, which should be kept in cold water until you are ready for them), and boil twenty minutes more. When it has fairly boiled up, serve without further straining, with small quares of toast in the tureen.

ter one hour dd the beef, Half an hour enty minutes per. A little ding the rice ain into a hot

ot, in summer
Just before
which have
a good boil,
ato be watery,
into the pea

dinary kidney,
th mock-turtle
soft lukewarm
ith one gallon
to Boil slowly
shred into it a
terred—simmer
er, and serve,

TOMATO (Winter soup.)

3 lbs. beef.

1 qt. canned tomatoes.

r gallon water.

Let the meat and water boil for two hours, until the liquid is reduced to little more than two quarts. Then stir in the tomatoes, and stew all slowly for three-quarters of an hour longer. Season to taste, strain, and serve.

TOMATO (Summer soup). \$

21/2 lbs. veal, or lamb.

I gallon water.

2 qts. fresh tomatoes, peeled and cut up fine.

Boil the meat to shreds and the water down to two quarts. Strain the liquor, put in the tomatoes, stirring them very hard that they may dissolve thoroughly; boil half an hour. Season with parsley or any other green herb you may prefer, pepper, and salt. Strain again, and stir in a tablespoonful of butter with a teaspoonful of white sugar, before pouring into the tureen.

This soup is more palatable still if made with the broth in which chickens were boiled for yesterday's dinner.

TURNIP.

Knuckle of veal, well cracked. 5 qts. water.

Cover closely and stew gently for four hours, the day before the soup is wanted. On the morrow, skim off the fat and warm the stock gradually to a boil. Have ready an onion and six large winter or a dozen small summer turnips, sweet marjoram or thyme minced very finely. Put these into the soup and let them simmer together for an hour. Strain; return to the fire and add a cup of milk—in which has been stirred a spoonful once, stimilk is scorch.

Boil the take it of peeled and Throw the and boil to large table which has gredients final boil, This is

than one

Chop all very finely quarts of w at the end previously tablespoonful of rice-flour or other thickening—and a table-spoonful of butter. Season with salt and pepper, let it boil up once, stirring all the time, as is necessary in all soups where milk is added at the last, and remove instantly, or it will scorch.

POTATO.

A dozen large mealy potatoes.

2 onions.

r lb. salt pork.

3 qts. water.

Boil the pork in the clear water for an hour and a half, then take it out. Have ready the potatoes, which, after being peeled and sliced, should lie in cold water for half an hour. Throw them into the pot, with the chopped onion. Cover and boil three-quarters of an hour, stirring often. Beat in a large tablespoonful of butter, and a cup of cream or milk in which has been mixed a well-beaten egg. Add the latter ingredients carefully, a little at a time; stir while it heat; to a final beil, and then serve.

This is a cheap and wholesome dish, and more palatable than one would suppose from reading the receipt.

GRAHAM SOUP. 1

3 onions.

3 carrots.

4 turnips.

r small cabbage.

1 bunch celery.

r pt. stewed tomatoes.

Chop all the vegetables, except the tomatoes and cabbage, very finely, and set them over the fire with rather over three quarts of water. They should simmer gently for half an hour, at the end of which time the cabbage must be added, having previously been parboiled and chopped up. In fifteen minutes

the liquid tir in the an hour

o quarts. very hard Season pepper, of butter

broth in

into the

ay before fat and nion and eet marthe soup return to stirred a

more put in the tomatoes and a bunch of sweet herbs, and give all a lively boil of twenty minutes. Rub through a cullender, return the soup to the fire, stir in a good tablespoonful of butter, pepper, and salt, half a cup of cream if you have it, thickened with corn-starch; let it boil up, and it is ready for the table.

OCHRA, CR GUMBO.

r

Sé C

ta

W

se

th

yo

sma

the in t to t whi

oug

vege

add table

time

shak The cook

Ochra, or okra, is a vegetable little known except in the far South, where it is cultivated in large quantities and is very popular. A favorite soup is prepared from it in the following

- 2 qts. of ochras, sliced thin.
- I qt. of tomatoes, also sliced.
- 4 tablespoonfuls of butter.
- 2 lbs. of beef, cut into small pieces.
- 1/2 lb ham or pickled pork, also cut up.

Put the meat and ochras together in a pot with a quart of cold water—just enough to cover them—and let them stew for an hour. Then add the tomatoes and two quarts of boiling water—more if the liquid in the pot has boiled away so as to expose the meat and vegetables. Boil three-quarters of an hour longer, skimming often with a silver spoon. When the contents of the vessel are boiled to pieces, put in the butter, with cayenne pepper and salt, if the ham has not seasoned it sufficiently. Strain and send up with squares of light, crisp toast floating upon it.

MEAT SOUPS.

BEEF SOUP (à la Julienne). 1

6 lbs. of lean beef. The shin is a good piece for this purpose. Have the bones well cracked, carefully extracting the marrow, every bit of which should be put into the soup. 6 qts. of water.

weet herbs, and b through a culod tablespoonful if you have it, l it is ready for

cept in the far es and is very the following

a quart of em stew for of boiling ly so as to ters of an When the e butter, asoned it ht, crisp

irpose. g the oup.

The stock must be prepared the day before the soup is needed. Put the beef, bones and all, with the water in a close vessel, and set it where it will heat gradually. Let it boil very slowly for six hours at least, only uncovering the pot once in a great while to see if there is danger of the water sinking too rapidly. Should this be the case, replenish with boiling water, taking care not to put in too much. During the seventh hour take off the soup and set it away, still closely covered, until next morning. About an hour before dinner, take out the meat, which you can use for mince-meat, if you wish; remove the cake of fat from the surface of the stock, set the soup over the fire, and throw in a little salt to bring up the scum. When this has been skimmed carefully off, put in your vegetables. These should be-

- 2 carrots.
- 3 turnips.

Half a-head of white cabbage.

- 1 pt. green corn-or dried Shaker corn, soaked over night.
- I qt. tomatoes.

These should be prepared for the soup by slicing them very small, and stewing them in barely enough water to cover them, until they break to pieces. Cook the cabbage by itself in two waters-throwing the first away. The only exception to the general dissolution, is in the case of a single carrot, which should likewise be cooked alone and whole, until thoroughly done, and set aside to cool, when the rest of the vegetables, with the water in which they were boiled, are added to the soup. Return the pot to the fire with the vegetables and stock, and boil slowly for half an hour from the time ebullition actually begins. Strain without pressing, only shaking and lightly stirring the contents of the cullender. The vegetables having been added with all their juices already cooked, much boiling and squeezing are not needed, and

only make the soup cloudy. Cut the reserved carrot into dice and drop into the clear liquor after it is in the tureen,—also, if you like, a handful of vermicelli, or macaron; which has been boiled tender in clear water.

The seasoning of this excellent soup is a matter of taste. Some use only salt and white pepper. Others like with this a few blades of mace, and boil in the stock a handful of sweet herbs. And others fancy that, in addition to these, a glass of brown sherry imparts a flavor that renders it peculiarly acceptable to most palates. Send to table very hot, and have the soup-plates likewise heated.

V

at

ti:

m

rio th

no

yo pe

sta

mı in

bre

ric an

clo

VEAL SOUP WITH MACARONI. \$

3 lbs. of veal knuckle or scrag, with the bones broken and meat cut up.

3 qts. water.

1/4 lb. Italian macaroni.

Boil the meat alone in the water for nearly three hours, until it is reduced to shreds; and the macaroni until tender, in enough water to cover it, in a vessel by itself. The pieces should not be more than an inch in length. Add a little butter to the macaroni when nearly done. Strain the meat out of the soup, season to your taste, put in the macaroni, and the water in which it was boiled; let it boil up and serve.

You can make macaroni soup of this by boiling a pound, instead of a quarter of a pound, in the second vessel, and adding the above quantity of veal broth. In this case send on with it a plate of grated cheese, that those who cannot relish macaroni without this accompaniment may put it into their soup. Take care that the macaroni is of uniform length, outter in proportion to the increased quantity of macaroni.

MUTTON OR LAMB BROTH. 1

↓ lbs. mutton or lamb—lean—cut into small pieces.
I gallon water.
½ teacupful rice.

Boil the unsalted meat for two hours, slowly, in a covered vessel. Soak the rice in enough warm water to cover it, and at the end of this time add it, water and all, to the boiling soup. Cook an hour longer, stirring watchfully from time to time, lest the rice should settle and adhere to the bottom of the pot. Beat an egg to a froth and stir into a cup of cold milk, into which has been rubbed smoothly a tablespoonful rice or wheat flour. Mix with this, a little at a time, some of the scalding liquor, until the egg is so far cooked that there is no danger of curdling in the soup. Pour into the pot when you have taken out the meat, season with parsley, thyme, pepper, and salt. Boil up fairly, and serve. If allowed to stand on the fire, it is apt to burn.

This soup may be made from the liquor in which a leg of mutton has been boiled, provided too much salt was not put in with it. It is especially good when the stock is chicken broth. For the sick it is palatable and nutritious with the rice left in. When strained it makes a nice white table soup, and is usually relished by all.

VERMICELLI SOUP. +

- 4 lbs. lamb, from which every particle of fat has been removed.
- 1 lb. veal.
- A slice of corned ham.
- 5 qts. water.

Cut up the meat, cover it with a quart of water, and set it oack on the range to heat very gradually, keeping it covered closely. At the end of an hour, add four quarts boiling

id of sweet e, a glass of rly acceptal have the

d carrot into

he tureen, caron; which

ter of taste.

with this a

oken and

tender,
pieces
a little
e meat
ni, and

e.

ound,
l, and
send

into into igth, Add

ıi.

water, and cook until the meat is in shreds. Season with salt, sweet herbs, a chopped shallot, two teaspoonfuls Worcestershire sauce, and when these have boiled in the soup for ten minutes, strain and return to the fire. Have ready about a third of a pound of vermicelli (or macaroni), which has been boiled tender in clear water. Add this; boil up once, and

In all receipts in which ham is mentioned as seasoning, reference is made to corned, not smoked pork. The smoke imparts an undisguisable, and, to many, an unpleasant flavor, especially to delicate soups and ragouts.

MOCK-TURTLE OR CALF'S HEAD SOUP. \$

I large calf's head, we'll cleaned and washed.

4 pig's feet,

This soup should always be prepared the day before it is to be served up. Lay the head and feet in the bottom of a large pot, and cover with a gallon of water. Let it boil three hours, or until the flesh will slip easily from the bones. Take out the head, leaving in the feet, and allow these to boil steadily while you cut the meat from the head. Select with care enough of the fatty portions which lie on the top of the head and the cheeks to fill a tea-cup, and set them aside to cool. Remove the brains to a saucer and also set aside. Chop the rest of the meat with the tongue very fine, season with salt, pepper, powdered marjoram and thyme, a teaspoonful of cloves, the same of mace, half as much allspice, and a grated nutmeg, and return to the pot. When the flesh falls from the bones of the pig's feet, take out the latter, leaving in the gelatinous Let all boil together slowly, without removing the cover for two hours more; take the soup from the fire and set it away until the next day. An hour before dinner, set on the stock to warm. When it boils strain carefully, and drop in the meat which you have reserved, which, when cold, should be cut into small squares. Have these all ready as well as

the fo hard-l bowl, the br with t make Throv the fir smoot season -sher not bo with sl soup, l contain

> This actuall no one accoun describ sure to some tl

Feet, 11/21 1/2 lb 3 qts Crack very fine the fire,

Stew slo mer or i warm.

the force-meat balls. To prepare these, rub the yolks of five hard-boiled eggs to a paste in a Wedgewood mortar, or in a bowl, with the back of a silver tablespoon, adding gradually the brains to moisten them, also a little butter and salt. Mix with these two eggs beaten very light, flour your hands, and make this paste into balls about the size of a pigeon's egg. Throw them into the soup five minutes before you take it off the fire; stir in a large tablespoonful of browned flour rubbed smooth in a little cold water, let it boil up, and finish the seasoning by the addition of a glass and a half of good wine—sherry or Madeira—and the juice of a lemon. It should not boil more than half an hour on the second day. Serve with sliced lemon. Some lay the slices upon the top of the soup, but the better plan is to pass to the guests a small dish containing these.

This has been well called the "king of soups," and is actually more delicious than the real turtle soup. It is hoped no one will be afraid to undertake the preparation of it on account of the apparently tedious and delicate mode I have described. If the directions be closely followed, the result is sure to be satisfactory, and the task is really much less troublesome than it appears to be.

GIBLET SOUP.

Feet, neck, pinions, and giblets of three chickens, or of two ducks or two geese.

1 1/2 lb. veal.

½ lb. ham.

3 qts. water.

Crack the bones into small pieces, chop the giblets (not very fine) and cut the meat into strips. Put all together over the fire, with a bunch of sweet herbs and a pinch of allspice. Stew slowly for two hours. Pick out the giblets with a skimmer or fork, and set them aside in a pan where they will keep warm. Take up a teacupful of the hot soup and stir into this

son with uls Worsoup for dy about has been ace, and

smoke flavor,

it is to a large hours, but the while igh of d the move

pper,
the
meg,
s of
nous
the
set

the in uld

a large tablespoonful of flour which has been wet with cold water and rubbed to a smooth paste; then, two tablespoonfuls of butter. Return to the pot and boil for fifteen minntes; season at the last with a glass of brown sherry and a table-spoonful of tomato or walnut catsup. A little Worcestershire sauce is an improvement. Finally, add the giblets, and serve.

CHICKEN SOUP. ‡

2 young fowls, or one full-grown.

1/2 lb. ham.

r gallon of water.

Cut the towls into pieces as for fricassee. Put these with the ham into a pot with a quart of water, or enough to cover them fairly. Stew for an hour, if the fowls are tender; if tough, until you can cut easily into the breast. Take out the breasts, leaving the rest of the meat in the pot, and add the remainder of the water-boiling hot. Keep the soup stewing slowly while you chop up the white meat you have selected Rub the yolks of four hard-boiled eggs smooth in a mortar of bowl, moistening to a paste with a few spoonfuls of the soup Mix with these a handful of fine bread-crumbs and the chopped meat, and make it into small balls. When the soup has boiled in all, two hours and a half, if the chicken be reduced to shreds, strain out the meat and bones. Season with salt and white pepper, with a bunch of chopped parsley. Drop in the prepared forced meat, and after boiling ten minutes to incompared forced meat, and after boiling ten minutes to incompared forced meat, and after boiling ten minutes to incompared forced meat, and after boiling ten minutes to incompared forced meat, and after boiling ten minutes to incompared forced meat, and after boiling ten minutes to incompared forced meat, and after boiling ten minutes to incompared forced meat, and after boiling ten minutes to incompared forced meat, and after boiling ten minutes to incompared forced meat, and after boiling ten minutes to incompared forced meat, and after boiling ten minutes to incompared forced meat, and after boiling ten minutes to incompared forced meat, and after boiling ten minutes to incompared forced meat, and after boiling ten minutes to incompared forced meat, and after boiling ten minutes to incompared forced meat, and after boiling ten minutes to incompared forced meat, and after boiling ten minutes to incompared forced meat, and after the a porate the ingredients well, add, a little at a time, a pint d rich milk thickened with flour. Boil up once and serve.

A chicken at least a year old would make better soup tha younger fowl.

VENISON SOUP. 1

3 lbs. of venison. What are considered the inferior pieces will do.

I lb. ham or salt pork.

m onion.

z head of celery.

the work of borners stir in brown add a of Work glass of

Disas you onions which cellent and So

Cut Slice the from the tie then soup-po meat co

carrots,

been wet with cold , two tablespoonfuls for fifteen minntes; sherry and a tablelittle Worcestershire e giblets, and serve.

rown.

ee. Put these with or enough to cover owls are tender; if east. Take out the ie pot, and add the ep the soup stewing you have selected ooth in a mortar of confuls of the soup bs and the chopped the soup has boiled ken be reduced to eason with salt and arsley. Drop in the n minutes to incom at a time, a pint o nce and serve. ke better soup tha

dered the inferior

Cut up the meat; chop the vegetables, and put on with just enough water to cover them, keeping on the lid of the pot all the while, and stew slowly for one hour. Then add two quarts of boiling water, with a few blades of mace and a dozen whole peppers. Or, should you prefer, a little cayenne. Boil two hours longer, salt, and strain. Return the liquor to the pot; stir in a tablespoonful of butter; thicken with a tablespoonful of browned flour wet into a smooth thin paste with cold water; add a tablespoonful walnut or mushroom catsup, a teaspoonful of Worcestershire or other pungent sauce, and a generous glass of Madeira or brown sherry.

HARE OR RABBIT SOUP.

Dissect the rabbit, crack the bones, and prepare precisely as you would the venison soup, only putting in three small onions instead of one, and a bunch of sweet herbs. Hares which are too tough to be cooked in any other way, make excellent game soup. Also, the large gray squirrel of the Middle and Southern States.

I have eaten squirrel soup that was really delicious.

OX-TAIL SOUP.

I ox-tail.

2 lbs. lean beef.

4 carrots.

3 onions.

Thyme.

Cut the tail into several pieces and fry brown in butter. Slice the onions and carrots, and when you remove the ox-tail from the frying-pan, put in these and brown also. When done, tie them in a bag with a bunch of thyme and drop into the soup-pot. Lay the pieces of ox-tail in the same; then the meat cut into small slices. Grate over them the two whole carrots, and add four quarts of cold water, with pepper and

salt. Boil from four to six hours in proportion to the size of the tail. Strain fifteen minutes before serving it, and thicken with two tablespoonfuls of browned flour. Boil ten minutes longer.

FISH SOUPS.

OYSTER SOUP. \$

2 qts. of oysters.

r qt. of milk.

2 tablespoonfuls butter.

1 teacupful water.

Strain the liquor from the oysters, add to it the water, and set it over the fire to heat slowly in a covered vessel. When it is near boiling, season with pepper and salt, and stir in the milk, after which stir constantly, unless, as is wisest, you heat the liquor in a vessel set in a pot of boiling water. When the soup again nears the boiling-point, add the oysters, and let them stew until they "ruffle" on the edge. This will be in about five minutes. Then put in the butter and stir well until it is melted, when the soup is ready for use.

Serve with sliced lemon and oyster or cream crackers. Some use mace and nutmeg in seasoning. The crowning excellence in oyster soup is to have it cooked just enough. Too much stewing ruins the bivalves, while an underdone oyster is a flabby abomination. The plumpness of the main body and ruffled edge are good indices of their right condition.

CLAM SOUP.

50 clams.

1 qt. milk.

I pint water.

2 tablespoonfuls butter.

If large will o that y and p of cay taste. boil h If you them half h not bo soup c out de spoon the qu

Few dishes only se gers ab dice ag fish of except

> 6 c 1/2 I 1

2

Skin into sm quarts d ing. E strain, i tion to the size of ng it, and thicken Boil ten minutes

t the water, and vessel. When and stir in the wisest, you heat ter. When the poysters, and let This will be in d stir well until

rackers. Some ning excellence.
Too much le oyster is a ain body and lition.

If you cannot buy the clams already opened, put them in a large pan or tray, and pour boiling water over them. This will open the shells. Take them out as fast as they unclose, that you may save all the liquor they contain. Drain off this and put it over the fire with a dozen whole peppers, a few bits of cayenne pods, half a dozen blades of mace, and salt to taste. Let it boil for ten minutes, then put in the clams and boil half an hour quite fast, keeping the pot closely covered. If you dislike to see the whole spices in the tureen, strain them out before the clams are added. At the end of the half hour add the milk, which has been heated to scalding, not boiling, in another vessel. Boil up again, taking care the soup does not burn, and put in the butter. Then serve without delay. If you desire a thicker soup, stir a heaping tablespoonful of rice-flour into a little cold milk, and put in with the quart of hot.

CAT-FISH SOUP. ‡

Few persons are aware into what a variety of tempting dishes this much-abused fish can be made. Those who have only seen the bloated, unsightly creatures that play the scavengers about city wharves, are excusable for entertaining a prejudice against them as an article of food. But the small catfish of our inland lakes and streams are altogether respectable, except in their unfortunate name.

6 cat-fish, in average weight half a pound apiece.

½ lb. salt pork.

I pint milk.

2 eggs.

I head of celery, or a small bag of celery-seed.

Skin and clean the fish and cut them up. Chop the pork into small pieces. Put these together into the pot, with twe quarts of water, chopped sweet herbs and the celery seasoning. Boil for an hour, or until fish and pork are in rags, and atrain, if you desire a regular soup for a first course. Return

to the saucepan and add the milk, which should be already hot. Next the eggs, beaten to a froth, and a lump of butter the size of a walnut. Boil up once, and serve with dice of toasted bread on the top. Pass sliced lemon, or walnut or butternut pickles with it.

EEL SOUP.

Ees soup is made in precisely the same manner as cat-fish, only boiled longer. A chopped onion is no detriment to the flavor of either, and will remove the muddy taste which these fish sometimes acquire from turbid streams.

LOBSTER SOUP.

- 2 qts. veal or chicken broth, well strained.
- r large lobster.
- 2 eggs-boiled hard.

Boil the lobtser and extract the meat, setting aside the coral in a cool place. Cut or chop up the meat found in the claws. Rub the yolks of the eggs to a paste with a teaspoonful of butter. Pound and rub the claw-meat in the same manner, and mix with the yolks. Beat up a raw egg, and stir into the paste; season with pepper, salt, and, if you like, mace; make into force-meat balls, and set away with the coral to cool and harden. By this time the stock should be well heated, when put in the rest of the lobster meat cut into square bits. Boil fifteen minutes, which time employ in pounding the coral in a Wedgewood mortar, or earthenware bowl, rubbing it into a fine, even paste, with the addition of a few spoonfuls of the broth, gradually working in until it is about the consistency of boiled starch. Stir very carefully into the hot soup, which should, in the process, blush into a roseate hue. Lastly, drop in the force-meat balls, after which do not stir, lest they should break. Simmer a few minutes to cook the raw egg; but, if allowed to boil, the soup will darken.

Crab so

Chop u

and bones hours wit slowly, bu end of fou the turtle hour in tw return to t there are e four hours not, put in the wine, i meat befo strain, this inch long, left in.

For the and one rapaste with into pellet water for t

Six table paste with butter, and

ild be already imp of butter with dice of or walnut or

ner as cat-fish, triment to the te which these

ng aside the

found in the a teaspoonie same man. and stir into like, mace: coral to cool well heated, square bits. ing the coral bing it into nfuls of the consistency soup, which Lastly, drop they should egg; but, if

Crab soup may be made in the same way, excepting the coralline process, crabs being destitute of that dainty.

GREEN TURTLE SOUP.

A glass of Madeira.
2 onions.
Bunch of sweet herbs.
Juice of one lemon.
5 qts. of water.

Chop up the coarser parts of the turtle-meat, with the entrails and bones. Add to them four quarts of water, and stew four hours with the herbs, onions, pepper, and salt. Stew very slowly, but do not let it cease to boil during this time. At the end of four hours strain the soup, and add the finer parts of the turtle and the green fat, which has been simmered for one hour in two quarts of water. Thicken with browned flour; return to the soup-pot, and simmer gently an hour longer. If there are eggs in the turtle, boil them in a separate vessel for four hours, and throw into the soup before taking it up. If not, put in force-meat balls; then the juice of the lemon and the wine, beat up once and pour out. Some cooks add the finer meat before straining, boiling all together five hours; then strain, thicken, and put in the green fat, cut into lumps an inch long. This makes a handsomer soup than if the meat is left in.

For the mock eggs, take the yolks of three hard-boiled eggs and one raw egg well beaten. Rub the boiled eggs into a paste with a teaspoonful of butter, bind with the raw egg, roll into pellets the size and shape of turtle-eggs, and lay in boiling water for two minutes before dropping into the soup.

Force-meat balls for the above.

Six tablespoonfuls turtle-meat chopped very fine. Rub to a paste with the yolks of two hard-boiled eggs; tablespoonful of butter, and, if convenient, a little oyster-liquor. Season with

cayenne, mace, and half a teaspoonful of white sugar. Bind with a well-beaten egg; shape into balls, dip in egg, then powdered cracker, fry in butter, and drop into the soup when it is served.

Mock turtle for soups is now within the reach of every private family, being well preserved in air-tight cans.

FISH.

Boiled Codfish. (Fresh.) \$

Lay the fish in cold water, slightly salted, for half an hour before it is time to cook it. Wipe it dry and put it into the fish ettle with water enough to cover it, in which has been dissolved a little salt. Let it boil quite briskly. A piece of cod weighing three pounds will be cooked in halfan hour from the time the water fairly boils, if put in without a cloth. But by far the better plan is, when the cod has been wiped free of the salt and water, to wrap it in a clean linen cloth kept for such purposes. The cloth should be dredged with flour, to prevent sticking. Sew up the edges in such a manner as to envelop the fish entirely, yet have but one thickness of the cloth over any part. The wrapping should be fitted neatly to the shape of the piece to be cooked. Fish cooked thus will require twice as long to boil as when put into the water without such protection; but the flavor is better preserved, and when unwrapped it will not present the sodden appearance and crumbling grain that disfigure most boiled fish.

Have ready a sauce prepared thus:-

To one gill boiling water add as much milk, and when it is scalding-hot, stir in—howing the sauce-pan on the fire—two tablespoonfuls of butter, and the at a time that it may melt without oiling, a tablespoonful of flour previously wet with cold water, and, as this thickens, two beaten eggs. Season with sait and chopped parsley, and when, after one good boil.

you with nasturtiu which co dish, and but I far imparts parsley a the dish

Rocki do not r

Put th

as eight
water a
morning
out the
the und
it firm.
to cover
hot dish
receipt,
bed to a

way, will it to the

Should should into it v

Prepa pieces v sugar. Bind in egg, then he soup when

of every pri-

alf an hour it into the h has been A piece of in hour from cloth. But iped free of th kept for ith flour, to nner as to ness of the d neatly to thus will vater withserved, and appearance

when it is fire—two may melt wet with s. Season good boil. you withdraw it from the fire, add a dozen capers, or pickled nasturtium seeds, or, if you prefer, a spoonful of vinegar in which celery-seeds have been steeped. Put the fish into a hot dish, and pour the sauce over it. Some serve in a butter-boat; but I fancy that the boiling sauce applied to the steaming fish imparts a richness it cannot gain later. Garnish with sprigs of parsley and circles of hard-boiled eggs, laid around the edge of the dish.

ROCKFISH.

Rockfish and river-bass are very nice, cooked as above, but do not need to be boiled as long as codfish.

BOILED CODFISH. (Salt.)

Put the fish to soak over night in lukewarm water—as early as eight o'clock in the evening. Change this for more warm water at bed-time and cover closely. Change again in the morning and wash off the salt. Two hours before dinner take out the cod, examine to see that no crystals of salt adhere to the under part, and plunge into very cold water. This makes it firm. Finally, set over the fire with enough lukewarm water to cover it, and boil for half an hour. Drain well; lay it in a hot dish, and pour over it egg sauce prepared in the foregoing receipt, only substituting the yolks of two hard boiled eggs, rubbed to a paste with butter, for the beaten raw egg.

This is a useful receipt for country housekeepers who can solder procure fresh cod. Salt mackerel, prepared in the same way, will well repay the care and time required, so superior is it to the Friday's dish of salt fish, as usually served.

Should the codfish left over be used for fish balls—as it should be—it will be found that the sauce which has soaked into it while hot has greatly improved it.

CODFISH BALLS. 1

Prepare the fish precisely as for boiling whole. Cut in pieces when it has been duly washed and soaked, and boil

twenty minutes. Turn off the water, and cover with fresh water from the boiling tea-kettle. Boil twenty minutes more, drain the fish very dry, and spread upon a dish to cool. When perfectly cold, pick to pieces with a fork, removing every vestage of skin and bone and shredding very fine. When this is done, add an equal bulk of mashed potato, work into a stiff batter by adding a lump of butter and sweet milk, and if you want to have them very nice, a beaten egg. Flour your hands and make the mixture into balls or cakes. Drop them into boiling lard or good dripping, and fry to a light brown. Plainer fish-cakes may be made of the cod and potatoes alone, moulded round like biscuit. In any shape the dish is popular.

It gives me great pleasure to recommend the desiccated codfish put up in boxes by the Boston and Philadelphia Salt Fish Company. The fish is already cooked and shred, and the housekeeper is thus saved the only disagreeable part of the process of making this delightful breakfast relish—the boiling and the unsavory odor arising therefrom, as well as the care of soaking and picking out the fish. The balls prepared from the desiccated fish are every whit equal in flavor to those made of the home-cooked, and can be ready at half an hour's notice. The cost is not more—perhaps less, than when one buys the cod in bulk, bones and all.

Boiled Mackerel. (Fresh.) \$

Clean the mackerel and wipe carefully with a dry, clean cloth; wash them lightly with another cloth dipped in vinegar; wrap each in a course linen cloth (floured) basted closely to the shape of the fish. Put them into a pot with enough salted water to cover them, and boil them gently for half an hour. Drain them well. Take a teacupful of the water in which they were boiled, and put into a saucepan with a tablespoonful of walnut catsup, some anchovy paste or sauce, and the juice of half a lemon. Let this boil up well and add a lump of butter the size of an egg, with a tablespoonful of browned flour wet in

mak like.

the i

La

the s

enou

boil
and l
to th
for m
—eit
Sa
until
equal
milk
stir u
peppe

in sal skin. an ho in a sa is don drippi enoug ful of

Tal

cold water. Boil up again and serve in the sauce-boat. This makes a brown sauce. You can substitute egg-sauce if you like. Garnish with parsley and nasturtium blossoms.

Boiled Mackerel. (Salt.)

Soak over night in lukewarm water. Change this early in the morning for very cold, and let the fish lie in this until time to cook. Then proceed as with fresh mackerel.

BOILED HALIBUT. \$

Lay in cold salt and water for an hour. Wipe dry and score the skin in squares. Put into the kettle with cold salted water enough to cover it. It is so firm in texture that you can boil without a cloth if you choose. Let it heat gradually, and boil from half to three quarters of an hour, in proportion to the size of the piece. Four or five pounds will be enough for most private families. Drain and accompany by egg-sauce—either poured over the fish, or in a sauce-boat.

Save the cold remnants of the fish and what sauce is left until next morning. Pick out as you would cod, mix with an equal quantity of mashed potato, moisten with the .uce, or milk and butter if you have no sauce, put into a skillet, and stir until it is very hot. Do not let it burn. Season with pepper and calt.

BAKED HALIBUT. \$

Take a piece of halibut weighing five or six pounds, and lay in salt water for two hours. Wipe dry and score the outer skin. Set in the baking-pan in a tolerably hot oven, and bake an hour, basting often with butter and water heated together in a saucepan or tin cup. When a fork will penetrate it easily it is done. It should be of a fine brown. Take the gravy in the dripping-pan—add a little boiling water should there not be enough—stir in a tablespoonful of walnut catsup, a teaspoonful of Worcestershire sauce, the juice of a lemon, and thicken

with fresh watminutes more, to cool. When wing every ves-

When this is ork into a stiff ilk, and if you ur your hands rop them into rown. Plaintatoes alone, sh is popular. siccated codhia Salt Fish red, and the part of the the boiling the care of pared from those made hour's nowhen one

dry, clean
I vinegar;
closely to
gh salted
an hour.
lich they
conful of
juice of
butter
r wet in

with browned flour previously wet with cold water. Boil up once and put into sauce-boat.

enc

and

of t

be

boi

nic

a ra

mi

of

but

and los

del

ado

upe

bas

dri

a s

do

gra

wh

spo

Bo

sau

alte

wit

fin

There is no finer preparation of halibut than this, which is however, comparatively little known. Those who have eaten it usually prefer it to boiled and broiled. You can use what is left for the same purpose as the fragments of boiled halibut.

HALIBUT STEAK. I

Wash and wipe the steaks dry. Beat up two or three eggs and roll out some Boston or other brittle crackers upon the kneading-board until they are fine as dust. Dip each steak into the beaten egg, then into the bread crumbs (when you have salted the fish), and fry in hot fat, lard, or nice dripping.

Or, you can broil the steak upon a buttered gridiron, over a clear fire, first seasoning with salt and pepper. When done, lay in a hot dish, butter well, and cover closely.

Boiled Salmon. (Fresh.) ‡

Wrap the fish, when you have washed and wiped it, in a clean linen cloth—not too thick—baste it up securely, and put into the fish-kettle. Cover with cold water in which has been melted a handful of salt. Boil slowly, allowing about a quarter of an hour to each pound. When the time is up, rip open a corner of the cloth and test the salmon with a fork. If it penetrate easily, it is done. If not, hastily pin up the cloth and cook a little longer. Skim off the scum as it rises to the top. Have ready in another sauce-pan a pint of cream-or half milk and half cream will do-which has been heated in a vessel set in boiling water; stir into this a large spoonful of butter, a little salt and chopped parsley, and a half-gill of the water in which the fish is boiled. Let it boil up once, stirring all the while-or, what is better, do not remove from When the fish is done, take it instantly from the kettle, lay it an instant upon a folded cloth to absorb the droppings; transfer with great care, for fear of breaking,

this, which is have eaten You can use ats of boiled

ater. Boil up

three eggs rs upon the each steak (when you de dripping, idiron, over When done,

ed it, in a ly, and put has been a quarter p open a rk. If it the cloth es to the eam-or ated in a onful of . lf-gill of p once, ve from nstantly absorb eaking,

to a fiot dish, and pour the boiled cream over it, reserving enough to fill a small sauce-boat. Garnish with curled parsley and circular slices of hard-boiled yolks—leaving out the whites of the eggs.

After serving boiled salmon with cream-sauce, you will never be quite content with any other. If you cannot get cream, boil a pint of milk and thicken with arrow-root. It is not so nice, but many will not detect the difference—real cream being a rare commodity in town.

You may pickle what is left, if it is in one piece. Or devil it, as I have directed you to treat cold halibut. Or mince, mix with mashed potato, milk, and butter, and stir into a sort of stew. Or, once again, mix with mashed potato, milk, butter, and a raw egg well-beaten; make into cakes or balls, and fry in hot lard or dripping. At any rate let none of it be lost, it being at once one of our most expensive and most delicious fish.

BAKED SALMON. \$

Wash and wipe dry, and rub with pepper and salt. Some add a soupcon of cayenne and powdered mace. Lay the fish upon a grating set over your baking-pan, and roast or bake. basting it freely with butter, and, toward the last, with its own drippings only. Should it brown too fast, cover the top with a sheet of white paper until the whole is cooked. When it is done, transfer to a hot dish and cover closely, and add to the gravy a little hot water thickened with arrow-root, rice, or wheat flour,—wet, of course, first with cold water,—a great spoonful of light tomato sauce, and the juice of a lemon. Boil up and serve in a sauce-boat, or you can serve with cream sauce, made as for boiled salmon. Garnish handsomely with alternate sprigs of parsley and the bleached tops of celery, with ruby bits of firm currant jelly here and there. This is a fine dish for a dinner-party. A glass of sherry improves the first-named sauce.

SALMON STEAKS. 1

in

pu

en

va

m

pe

tra

th

th

w

sp

re

or

cu

th

to

to

fro

wi

OV

ic

it

re

bo

fo

la

wi

da

Dry well with a cloth, dredge with flour, and lay them upon a well-buttered gridiron, over clear hot coals. Turn with a broad-bladed knife slipped beneath, and a flat wire egg-beater above, lest the steak should break. When done to a light brown, lay in a hot dish, butter each steak, seasoning with salt and pepper, cover closely, and serve.

PICKLED SALMON. (Fresh.) 1

Having cleaned your fish, cut into pieces of a convenient size to go into the fish-kettle, and boil in salted water as for the table. Drain it very dry, wipe it with a clean cloth, and set it aside until next morning.

Make pickle enough to cover it in the following proportions: 2 quarts vinegar, a dozen blades of mace, dozen white peppers, dozen cloves, two teaspoonfuls made mustard, three tablespoonfuls white sugar, and a pint of the water in which the fish was boiled. Let them boil up once hard, that you may skim the pickle. Should the spices come away with the skum in large quantities, pick them out and return to the kettle. Set the liquor away in an earthenware jar, closely covered to keep in the flavor. Next morning hang it over a brisk fire in a bellmetal kettle (covered), and heat to boiling. Meanwhile, prepare the salmon by cutting into pieces an inch and a half long and half an inch wide. Cut cleanly and regularly with a sharp knife. When they are all ready, and the liquor is on the boil drop them carefully into the kettle. Let the pickle boil up once to make sure the salmon is heated through. Have ready some air-tight glass jars, such as you use for canning fruit and tomatoes. Take the salmon from the kettle, while it is still on the stove or range, with a wire egg-beater, taking care you do not break the pieces Drop them rapidly into the jar, packing closely as you go on; file with the boiling pickle until it overflows, screw on the top, and set away in a dark cool place. Proceed

them upon Curn with a egg-beater to a light ng with salt

convenient ter as for cloth, and

oportions:

e peppers. ree tableh the fish nay skim skum in tle. Set to keep in a bellhile, prehalf long a sharp the boil boil up ve ready uit and still on you do packing erflows

roceed

in the same way with each can until all are full. Salmon thus put up will keep good for years, as I can testify from experience, and will well repay the trouble of preparation. You can vary the seasoning to your taste, adding a shallot or two minced very fine, some celery and small pods of cayenne

pepper, which always look well in vinegar.

Be sure that the contents of the kettle are boiling when transferred to the cans, that they are not allowed time to cool in the transit, that the elastic on the can is properly adjusted, and the top screwed down tightly, and success is certain. - I would call the attention of those who are fond of the potted spiced salmon, sold at a high price in grocery-stores, to this receipt for making the same luxury at home. It costs less by one-half, is as good, and is always on hand.

PICKLED SALMON. (Salt.)

At certain seasons of the year fresh salmon cannot be procured, even by the dwellers in cities, while those who live in the country sometimes do not see it from one year's end to the other. But dried salmon can always be had in any tolerably well-kept grocery, and a very nice relish prepared from it.

Wash the salmon in two or three waters, rubbing it lightly with a coarse cloth to remove the salt-crystals. Then soak over night in tepid water. Exchange this in the morning for ice-cold, and let the fish lie in the water for three hours. Take it out, wipe dry, and cut in strips as directed in the foregoing receipt. Drop these, when all are ready, in a saucepan of boiling water, placed alongside of a kettle of pickle prepared as for fresh salmon. Beside these have your air-tight jars, covers laid in readiness, and when the salmon has boiled five minutes -fairly boiled, not simmered-fish out the pieces with your wire spoon, pack rapidly into your can; fill up with the boil. ing pickle from the other kettle, and seal instantly. In two days the pickled salmon will be fit for use, and is scarcely distinguishable from that made of fresh fish. It has the advantage of being always procurable, and of comparative cheapness, and in the country is a valuable stand-by in case of unexpected supper company.

use

ligi

on

sev

wat

wit

twe

wit.

V

pep

Wh

med

upo

ing

and

C

Mal

butt

egg.

with

hou

out

cove tul c

SMOKED SALMON. (Broiled.)

Take a piece of raw smoked salmon the size of your hand, or larger in proportion to the number who are to sit down to supper. Wash it in two waters, rubbing off the salt. Lay in a skillet with enough warm—not hot—water to cover it; let it simmer fifteen minutes, and boil five. Remove it, wipe dry, and lay on a buttered gridiron to broil. When it is nicely browned on both sides, transfer to a hot dish; butter liberally, and pepper to taste. Garnish with hillocks of grated horse-radish interspersed with sprays of fresh or pickled fennel-seed or with parsley.

Raw smoked salmon is in common use upon the suppertable, cut into smooth strips as long as the middle finger, and rather wider; arranged neatly upon a garnished dish, and eaten with pepper-sauce or some other pungent condiment.

Boiled Shad. (Fresh.) ‡

Clean, wash, and wipe the fish. A roe shad is best for this purpose. Cleanse the roes thoroughly, and having sprinkled both shad and eggs with salt, wrap in separate cloths and put into the fish-kettle, side by side. Cover with salted water, and boil from half an hour to three-quarters, in proportion to the size. Experience is the best rule as to the time. When you have once cooked fish to a turn, note the weight and time, and you will be at no loss thereafter. A good rule is to make a pencilled memorandum in the margin of the receipt-book opposite certain receipts.

Serve the shad upon a hot dish, with a boat of drawn butter mingled with chopped egg and parsley, or egg-sauce. Lay the roes about the body of the fish. Garnish with capers and slices of hard-boiled eggs. has the advantive cheapness, of unexpected

f your hand, sit down to ult. Lay in a ver it; let it it, wipe dry, it is nicely tter liberally, rated horsefennel-seed

the supperfinger, and dish, and diment.

st for this sprinkled s and put water, and on to the Vhen you and time, to make eipt-book

n butter Lay the ers and

BOILED SHAD. (Sait.)

In those States where shad are plenty they are salted and used freely, as are salt mackerel elsewhere. They form a delightful breakfast-dish, and are welcome on the supper-table on winter nights.

Soak the fish six or seven hours in warm water, changing it several times; wipe off all the salt and immerse in ice-cold water. When it has lain in this an hour, put into a fish-kettle with enough fresh water to cover it, and boil from fifteen to twenty minutes, in proportion to the size. Serve in a hot dish with a large lump of butter spread over the fish.

BROILED SHAD. (Fresh.)

Wash, wipe, and split the fish. Sprinkle with salt and pepper, and lay it upon a buttered gridiron, inside downward. When the lower side is browned turn the fish. One of the medium size will be done in about twenty minutes. Serve upon a hot dish, and lay a good piece of butter upon the fish.

BROILED SHAD. (Salt.) \$

Soak over night in lukewarm water. Take out in the morning and transfer to ice-cold for half an hour. Wipe very dry, and broil as you do fresh shad.

BAKED SHAD. \$

Clean, wash, and wipe the fish, which should be a large one. Make a stuffing of grated bread-crumbs steeped in sweet milk, butter, salt, pepper, and sweet herbs, moistened with a beaten egg. Stuff the shad and sew it up. Lay it in the baking-pan, with a cupful of water to keep it from burning, and bake an hour, basting with butter and water, until it is tender throughout and well browned. Take it up, put in a hot dish and cover tightly, while you boil up the gravy with a great spoontul of catsup, a tablespoonful of browned flour which has been

wet with cold water, the juice of a lemon, and, if you want to have it very fine, a glass of sherry or Maderia. Garnish with sliced lemon and water-cresses. You may pour the gravy around the fish, or serve in a sauce-boat. Of course you take out the thread with which it has been sewed up before serving the fish.

Boiled SEA-BASS.

Clean and put the fish into the fish-kettle, with salted water enough to cover it when you have enveloped it in the fish-cloth. A medium-sized fish will be done in a little over half an hour. But do not boil too fast. When done, drain and serve in a hot dish. Lay sliced boiled eggs upon and about it, and serve with egg-sauce, mingled with capers or nasturtium seed.

FRIED SEA-BASS.

Use smaller fish for thus purpose than for boiling. Clean, wipe dry, inside and out, dredge with flour and season with salt. Fry in hot butter or dripping. A mixture, half butter, half lard, is good for frying fish. The bass should be done to a delicate brown—not to a crisp. The fashion affected by some cooks of drying fried fish to a crust is simply abominable. Fried bass are a most acceptable breakfast dish.

STURGEON STEAK.

Skin the steaks carefully and lay in salted water (cold) for an hour, to remove the oily taste, so offensive to most palates. Then wipe cach steak dry, salt, and broil over hot coals on a buttered gridiron. Serve in a hot dish when you have buttered and peppered them, and send up garnished with parsley and accompanied by a small glass dish containing sliced lemon.

BAKED STURGEON.

A piece of sturgeon weighing five or six pounds is enough for a handsome dish. Skin it and let it stand in salt and water dress herbs and r little

Ser stirre Th

Ta

bed to musta spoon before of a respoon Spreal leaves

The Adiro agree other

Har ing, ar fully, i scorch taking Bake s he is c royal r if you want to Garnish with our the gravy urse you take before serving

salted water in the fishtile over half e, drain and and about it, nasturtium

ng. Clean, season with half butter, be done to affected by cominable.

(cold) for it palates. oals on a buttered rsley and emon.

enough salt and water for half an hour. Parboil it to remove the oil. Make a dressing of bread-crumbs, minute bits of fat salt pork, sweet herbs, and butter. Gash the upper part of the fish quite deeply, and rub this force-meat well in; put in a baking-pan with a little water to keep it from burning, and bake for an hour.

Serve with a sauce of drawn butter, in which has been stirred a spoonful of caper sauce and another of catsup.

This is a Virginia receipt, and an admirable one.

MAYONNAISE. (Fish.)

Take a pound or so of cold boiled fish (halibut, rock, or cod), cut—not chop—into pieces an inch in length. Mix in a bowl a dressing as follows: the yolks of four boiled eggs rubbed to a smooth paste with salad oil; add to these salt, pepper, mustard, two teaspoonfuls white sugar, and, lastly, six table-spoonfuls of vinegar. Beat the mixture until light, and just before pouring it over the fish, stir in lightly the frothed white of a raw egg. Serve the fish in a glass dish, with six table-spoonfuls of vinegar and half the dressing stirred in with it. Spread the remainder over the top, and lay blanched lettuce leaves around the edges, to be eaten with it.

BAKED SALMON-TROUT. I

Those who have eaten this prince of game fish in the Adirondacks, within an hour after he has left the lake, will agree with me that he never has such justice done him at any other time as when baked with cream.

Handle the beauty with gentle respect while cleaning, washing, and wiping him, and lay him at full length, still respectfully, in a baking-pan, with just enough water to keep him from scorching. If large, score the back-bone with a sharp knife, taking care not to mar the comeliness of his red-spotted sides. Bake slowly, basting often with butter and water. By the time he is done—and he should be so well looked after that his royal robe hardly shows a seam or rent, and the red spots are

still distinctly visible—have ready in a saucepan a cup of cream—diluted with a few spoonfuls of hot water, lest it should clot in heating—in which has been stirred cautiously two tablespoonfuls of melted butter and ilittle chopped parsley. Heat this in a vessel set within another of boiling water, add the gravy from the dripping-pan, boil up once to thicken, and when the trout is laid—always respectfully—in a hot dish, pour the sauces around him as he lies in state. He will take kindly to the creamy bath, and your guests will take kindly to him. Garnish with a wreath of crimson nasturtium-blooms and dainty sprigs of parsley, arranged by your own hands on the edge of the dish, and let no sharply-spiced sauce come near him. They would but mar his native richness—the flavor he brought with him from the lake and wild-wood. Salt him lightly, should he need it, eat and be happy.

If the above savor of bathos rather than "common sense,' my excuse is, I have lately eaten baked salmon-trout with cream-gravy.

BOILED SALMON-TROUT. 1

Clean, wash, and dry the trout; envelop in a thin cloth fitted neatly to the shape of the fish, lay within a fish-kettle, cover with salted water (cold), and boil gently half an hour or longer, according to the size. When done, unwrap and lay in a hot dish. Pour around it cream-sauce made as for baked salmon-trout—only, of course, with the omission of the fish-gravy—and serve.

FRIED TROUT.

Brook trout are generally cooked in this way, and form a rarely delightful breakfast or supper dish.

Clean, wash, and dry the fish, roll lightly in flour, and fry in butter or clarified dripping, or butter and lard. Let the fat be hot, fry quickly to a delicate brown, and take up the instant they are done. Lay for an instant upon a hot folded napkin. to absorb whatever grease may cling to their speckled sides;

then r table. fish ar

The should this wi in which tite, out to a coutterly long;

Rese weightsalmoncream s flour.

Clean salt, and dripping hold wit in a cha

The m weak-fish In servin him.

> Skin, aside

then range side by side in a heated dish, garnish, and send to table. Use no seasoning except salt, and that only when the fish are fried in lard or unsalted dripping.

FRIED PICKEREL. I

The pickerel ranks next to trout among game-fish, and should be fried in the same manner. Especially,—and I urge this with groaning of spirit, in remembrance of the many times in which I have had my sense of fitness, not to say my appetite, outraged by seeing the gallant fish brought to table dried to a crisp throughout, all his juices wasted and sweetness utterly departed—especially, do not fry him slowly and too long; and when he is done, take him out of the grease!

CREAM PICKEREL. I

Reserve your largest pickerel—those over three pounds in weight—for baking, and proceed with them as with baked salmon-trout—cream-gravy and all. If you cannot afford cream substitute rich milk, and thicken with rice or wheat flour. The fish are better cooked in this way than any other.

FRIED PERCH AND OTHER PAN-FISH

Clean, wash and dry the fish. Lay them in a large, flat dish, salt, and dredge with flour. Have ready a frying pan of hot dripping, lard, or butter; put in as many fish as the pan will hold without crowding, and fry to a light brown. Send up hot in a chafing dish.

The many varieties of pan-fish—porgies, flounders, river bass, weak-fish, white-fish, etc., may be cooked in like manner. In serving lay the head of each fish to the tail of the one next him.

FRIED CAT-FISH. 1

Skin, clean, and remove the heads. Sprinkle with salt, and aside for an hour or more. Have ready two or three eggs

cautiously two copped parsley. In thicken, and to thicken, and that the thicken, and that the thicken, and that the thicken, and thands on the ce come near the flavor he od. Salt him

epan a cup of

er, lest it should

nmon sense,'
on-trout with

a thin cloth a fish-kettle, an hour or p and lay in as for baked of the fish-

ind form a

ir, and fry Let the fat the instant ed napkin. led sides; beaten to a froth, and, in a flat dish, a quantity of powdered cracker. Dip the fish first in the egg, then in the cracker, and fry quickly in hot lard or dripping. Take up as soon as done.

Cat fish cooked in this manner are sweet and savory—a triffle too rich for delicate persons, but very nice for those who are blessed with good digestions.

STEWED EELS. I

Inquire, before buying, where they were caught, and give so decided a preference to country eels as to refuse those fattened upon the offal of city wharves. Nor are the largest eels the best for eating. One weighing a pound is bester for your purpose than a bulky fellow that weighs three.

Skin and clean, carefully extracting all the fat from the inside. Cut into lengths of an inch and a half; put into a saucepan, with crough told water to cover them; throw in a little salt and chopped parsley, and stew slowly, closely covered, for at least one hour. Add, at the last, a great spoonful of butter, and a little flour wet with cold water, also pepper. Serve in a deep dish. The appearance and odor of this stew are so pleasing as often to overcome the prejudices of those who "Wouldn't touch an eel for the world! They look so like snakes!" And those who have tasted once rarely enter a second demurrer.

FRIED EELS.

Prepare as for stewing; roll in flour, and fry, in hot lard or dripping, to a light brown.

CHOWDER. \$

Take a pound of salt pork, cut into strips, and soak in hot water five minutes. Cover the bottom of a pot with a layer of this. Cut four pounds of cod or sea-bass into pieces two inches square, and lay enough of these on the pork to cover it. Follow with a layer of chopped onions, a little parsley, summer savory, and pepper, either black or cayenne. Then a layer

of split have be ready to the ord cracker; the topi enough gently flow. Sously froughly a turee and about to the to

Choo Put a h tied the skewere be resti your to blooded accordin However from ha done, d ward, in tail, and the "la of powdered e cracker, and soon as done. .nd savory—a for those who

those fattenlargest cels

from the input into a
throw in a
osely coverat spoonful
lso pepper.
of this stew
es of those
ey look so
ely enter a

not lard or

ak in hot a layer of wo inches cover it. ley, sumer a layer of split Boston, or butter, or whole cream crackers, which have been soaked in warm water until moist through, but not ready to break. Above this lay a stratum of pork, and repeat the order given above—onions, seasoning (not too much), crackers, and pork, until your materials are exhausted. Let the topmost layer be buttered crackers, well soaked. Pour in enough cold water to cover all barely. Cover the pot, stew gently for an hour, watching that the water does not sink too low. Should it leave the upper layer exposed, replenish cautiously from the boiling tea-kettle. When the chowder is thoroughly done, take out with a perforated skimmer and put into a tureen. Thicken the gravy with a tablespoonful of flour and about the same quantity of butter. Boil up and pour over the chowder. Send sliced lemon, pickles, and stewed tomatoes to the table with it, that the guests may add, if they like.

SHELL-FISH.

TO BOIL A LOBSTER.

Choose a lively one—not too large, lest he should be tough. Put a handful of salt into a pot of boiling water, and having tied the claws together, if your fish merchant has not already skewered them, plunge him into the prepared bath. He will be restive under this vigorous hydropathic treatment; but allay your tortured sympathies by the reflection that he is a cold-blooded animal, destitute of imagination, and that pain, according to some philosophers, exists only in the imagination. However this may be, his suffering will be short-lived. Boil from half an hour to an hour, as his size demands. When done, draw out the scarlet innocent, and lay him, face downward, in a sieve to dry. When cold, split open the body and tail, and crack the claws to extract the meat, throwing away the "lady-fingers" and the head. Lobsters are seldom served

without dressing, upon private tables, as few persons care to take the trouble of preparing their own salad after taking their

LOBSTER CROQUETTES. I

To the meat of a well-boiled lobster, chopped fine, add pepper, salt, and powdered mace. Mix with this one-quarter as much bread-crumbs, well rubbed, as you have meat; make into ovates, or pointed balls, with two tablespoonfuls of melted butter. Roll these in beaten egg, then in pulverized cracker, and fry in butter or very nice sweet lard. Serve dry and hot, and garnish with crisped parsley.

This is a delicious supper dish or entrée at dinner.

DEVILLED CRAB. \$

This is prepared according to the foregoing receipt—substituting for the coral in the vinegar some pulverized cracker, moistened first with a tablespoonful of rich cream. You can serve up in the back-shell of the crab if you like. Send in with cream crackers, and stick a sprig of parsley in the top of each heap, ranging the shells upon a large flat dish.

CRAB SALAD.

Mince the meat and dress as a lobster salad. Send in the back shell of the crab.

STEWED OYSTERS. ‡

Drain the liquor from two quarts of firm, plump oysters; mix with it a small teacupful of hot water, add a little salt and pepper, and set over the fire in a saucepan. When it comes to a boil, add a large cupful of rich milk. (Cream is better.) Let it boil up once, put in the oysters, let them boil for five minutes or less-not more. When they "ruffle," add two tablespoonfuls of butter, and the instant it is melted and well stirred in, take the saucepan from the fire. Serve with oyster or cream crackers, as soon as possible. Oysters become tough

and to after t is, to water, assidu on the

Use

Take t a clear the m anothe heat e each o over th carefull brown. to take the rest are don dish is

Drain add the flour en the batt lard, or oyster-ba to satisfy fritter is the pan and send

Some :

ersons care to r taking their

ed fine, add
one-quarter
meat; make
uls of melted
ted cracker,
lry and hot,

pt—substied cracker, You can Send in he top of

d in the

oysters; salt and comes better.) for five dd two id well oyster tough and tasteless when cooked too much, or left to stand too long after they are withdrawn from the fire. A good and safe plan is, to heat the milk in a separate vessel set in another of hot water, and after it is mingled with the liquor and oysters, stir assiduously or it may "catch," as the cooks say—i. e., scorch on the sides or bottom of the saucepan.

FRIED OYSTERS. \$

Use for frying the largest and best oysters you can find. Take them carefully from the liquor; lay them in rows upon a clean cloth, and press another lightly upon them to absorb the moisture. Have ready several beaten eggs, and in another dish some crackers crushed fine. In the frying-pan heat enough nice butter to cover the oysters entirely. Dip each oyster first in the egg, then into the cracker, rolling it over that it may become completely incrusted. Drop them carefully into the frying-pan and fry quickly to a light brown. If the butter is hot enough they will soon be ready to take out. Test it by putting in one oyster before you risk the rest. Do not let them lie in the pan an instant after they are done. Serve dry, and let the dish be warm. A chafing-dish is best.

OYSTER FRITTERS. \$

Drain the liquor from the oysters, and to a cupful of this add the same quantity of milk, three eggs, a little salt, and flour enough for a thin batter. Chop the oysters and stir into the batter. Have ready in the frying-pan a few spoonfuls of lard, or half lard, half butter; heat very hot, and drop the oyster-batter in by the tablespoonful. Try a spoonful first, to satisfy yourself that the lard is hot enough, and that the fritter is of the right size and consistency. Take rapidly from the pan as soon as they are done to a pleasing yellow-brown, and send to table very hot.

Some fry the oyster whole, enveloped in batter, one in each

fritter. In this case, the batter should be thicker than if the chopped oyster were to be added.

SCALLOPED OYSTERS. 1

Crush and roll several handfuls of Boston or other friable crackers. Put a layer in the bottom of a buttered pudding-dish. Wet this with a mixture of the oyster liquor and milk, slightly warmed. Next, have a layer of oysters. Sprinkle with salt and pepper, and lay small bits of butter upon them. Then another layer of moistened crumbs, and so on until the dish is full. Let the top layer be of crumbs, thicker than the rest, and beat an egg into the milk you pour over them. Stick bits of butter thickly over it, cover the dish, set it in the oven, bake half an hour; if the dish is large, remove the cover, and brown by setting it upon the upper grating of oven, or by holding a hot shovel over it.

BROILED OYSTERS. \$

Choose large, fat oysters; wipe them very dry; sprinkle salt and cayenne pepper upon them, and broil upon one of the small gridirons sold for that purpose. You can dredge the oyster with flour if you wish to have it brown, and some fancy the juices are better kept in in the gridiron well, and let your fire be hot and clear. If the oyster drip, withdraw the gridiron for an instant until the smoke clears away. Broil quickly and dish hot, putting a tiny piece of butter, not larger than a pea, upon each oyster.

CREAM OYSTERS ON THE HALF-SHELL.

Pour into your inner saucepan a cup of hot water, another of milk, and one of cream, with a little salt. Set into a kettle of hot water until it boils, when stir in two tablespoonfuls of butter and a little salt, with white pepper. Take from the fire and add two heaping tablespoonfuls of arrow-root, rice flour,

or corn should each. this pur more in these clipebbles retain t each shipan. It become liquor forceam.

6 egg 1 cuj 1 tab

Chor the egg in a her and her a deep choppe When t of melt as few a to be, t ture in stiflenround-

under t

friable uddingl milk, prinkle them. atil the an the them. in the

cover

en, or

if the

rinkle
of the
e the
fancy
the
ir fire
on for
and
pea,

other ettle ls of fire our, or corn-starch, wet with cold milk. By this time your shells should be washed and buttered, and a fine oyster laid within each. Of course, it is selon les règles to use oyster-shells for this purpose; but you will find clam-shells more roomy and more manageable, because more regular in shape. Range these closely in a large baking pan, propping them with clean pebbles or fragments of shell, if they do not seem inclined to retain their contents. Stir the cream very hard and fill up each shell with a spoon, taking care not to spill any in the pan. Bake five or six minutes in a hot oven after the shells become warm. Serve on the shell. Some substitute oysterliquor for the water in the mixture, and use all milk instead of cream.

OYSTER OMELET. \$

12 oysters, if large; double the number of small ones.

6 eggs.

I cup milk.

I tablespoonful butter.

Chopped parsley, sait and pepper.

Chop the oysters very finely. Beat the yolks and whites of the eggs separately as for nice cake—the white until it stands in a heap. Put three tablespoonfuls of butter in a frying-pan, and heat while you are mixing the omelet. Stir the milk into a deep dish with the yolk, and season. Next put in the chopped oysters, beating vigorously as you add them gradually. When they are thoroughly incorporated, pour in the spoonful of melted butter; finally, whip in the whites lightly and with as few strokes as possible. If the butter is hot, and it ought to be, that the omelet may not stand uncooked, put the mixture into the pan. Do not stir it, but when it begins to stiffen—"to set," in culinary phrase, slip a broad-bladed, round-pointed dinner-knife around the sides, and cautiously under the omelet, that the butter may reach every part. As soon as the centre is fairly "set," turn out into a hot disb.

Lay the latter bottom upward over the frying-pan, which must be turned up-side-down dexterously. This brings the browned ide of the omelet uppermost. This omelet is delicious and easily made.

OYSTER PIE. ‡

Make a rich puff-paste; roll out twice as thick as for a fruit pie for the top crust—about the ordinary thickness for the lower. Line a pudding-dish with the thinner, and fill with crusts of dry bread or light crackers. Some use a folded towel to fill the interior of the pie, but the above expedient is preferable. Butter the edges of the dish, that you may be able to lift the upper crust without breaking. Cover the mockpie with the thick crust, ornamented heavily at the edge, that it may lie the more quietly, and bake. Cook the oysters as for a stew, only beating into them at the last two eggs, and thickening with a spoonful of fine cracker crumbs or rice-flour. They should stew but five minutes, and time them so that the paste will be baked just in season to receive them. Lift the top crust, pour in the smoking hot oysters, and send up hot.

I know that many consider it unnecessary to prepare the oysters and crust separately; but my experience and observation go to prove that, if this precaution be omitted, the oysters are apt to be wofully overdone. The reader can try both methods and take her choice.

PICKLED OYSTERS. 1

100 large oysters.

- I pint white wine vinegar.
- 1 doz. blades of mace.
- 2 doz. whole cloves.
- 2 doz. whole black peppers.
- I large red pepper broken into bits.

Put oysters, liquor and all, into a porcelain or bell-metal kettle. Salt to taste. Heat slowly until the oysters are very

hot, bu skimme in the I when the hot. O place. tight to become

I have winter.

practical It is

pickled faction used ar one thin The col poses is this, po by you tried it clear g with an

There regions in the ker fire by the is marve basket is oyster-ker of laughown qui

wet nigi

nust hot, but not to boiling. Take them out with a perforated ned and uit

the

rith

led

is

be

ck-

hat

as

nd

ur.

he

he

he

a.

rs

th

skimmer, and set aside to cool. To the liquor which remains in the kettle add the vinegar and spices. Boil up fairly, and when the oysters are almost cold, pour over them scalding hot. Cover the jar in which they are, and put away in a cool place. Next day put the pickled oysters into glass cans with tight tops. Keep in the dark, and where they are not liable to become heated.

I have kept oysters thus prepared for three weeks in the winter. If you open a can, use the contents up as soon as practicable. The air, like the light, will turn them dark.

It is little trouble for every housekeeper to put up the pickled oysters needed in her family; and besides the satisfaction she will feel in the consciousness that the materials used are harmless, and the oysters sound, she will save at least one third of the price of those she would buy ready pickled. The colorless vinegar used by "professionals" for such purposes is usually sulphuric or pyroligneous acid. If you doubt this, pour a little of the liquor from the pickled oysters put up by your obliging oyster dealer into a bell-metal kettle. I tried it once, and the result was a liquid that matched the clear green of Niagara in hue. I cannot compare it justly with anything else.

ROAST OYSTERS.

There is no pleasanter frolic for an autumn evening, in the regions where oysters are plentiful, than an impromptu "roast" in the kitchen. There the oysters are hastily thrown into the fire by the peck. You may consider that your fastidious taste is marvellously respected if they are washed first. A bushel basket is set to receive the empty shells, and the click of the oyster-knives forms a constant accompaniment to the music of laughing voices. Nor are roast oysters amiss upon your own quiet supper-table, when the "good man" comes in on a wet right, tired and hungry, and wares "something heartening." Wash and wipe the shell-oysters, and lay them in the oven, if it is quick; upon the top of the stove, if it is not When they open, they are done. Pile in a large dish and send to table. Remove the upper shell by a dexterous wrench of the knife, season the oyster on the lower, with pepper-sauce and butter, or pepper, salt, and vinegar in lieu of the sauce, and you have the very aroma of this pearl of bivalves, pure and undefiled.

Or, you may open while raw, leaving the oysters upon the lower shells; lay in a large baking-pan, and roast in their own liquor, adding pepper, salt, and butter before serving.

sai

ski

spe

tin

ace in

int tha

a s

the

bo

ma ha

bro

eg

gla

on

qu

Oy:

sti

Bo

the

RAW OYSTERS.

It has become quite fashionable to serve these as one of the preliminaries to a dinner-party; sometimes in small plates, sometimes on the half-shell. They are seasoned by each guest according to his own taste.

STEAMED OYSTERS.

If you have no steamer, improvise one by the help of a cullender and a pot-lid fitting closely into it, at a little distance from the top. Wash some shell oysters and lay them in such a position in the bottom of the cullender that the liquor will not escape from them when the shell opens, that is, with the upper shell down. Cover with a cloth thrown over the top of the cullender, and press the lid hard down upon this to exclude the air. Set over a pot of boiling water so deep that the cullender, which should fit into the mouth, does not touch the Boil hard for twenty minutes, then make a hasty examination of the oysters. If they are open, you are safe in removing the cover. Serve on the half-shell, or upon a hot Sprinkle a little salt over them and a few bits of chafing-dish butter; but be quick in whatever you do, for the glory of the steamed oyster is to be eaten hot.

SHELL-FISH.

OYSTER PATÉS.

r qt. oysters.

2 tablespoonfuls of butter.

Pepper, and a pinch of salt.

Set the oysters, with enough liquor to cover them, in saucepan upon the range or stove; let them come to a boil skim well, and stir in the butter and seasoning. Two or three spoonfuls of cream will improve them. Have ready small tins lined with puff paste. Put three or four oysters in each, according to the size of the pâte, cover with paste and bake in a quick oven twenty minutes. For open pâtés, cut the paste into round cakes: those intended for the bottom crust less than half an inch thick; for the upper, a little thicker. With a smaller cutter, remove a round of paste from the middle of the latter, leaving a neat ring. Lay this carefully upon the bottom crust; place a second ring upon this, that the cavity may be deep enough to hold the oysters; lay the pieces you have extracted also in the pan with the rest, and bake to a fine brown in a quick oven. When done, wash over with beaten egg, around top and all, and set in the oven three minutes to glaze. Fill the cavity with a mixture prepared as below, fit on the top lightly, and serve.

L. ixture.

To half the liquor from a quart of oysters add an equal quantity of milk, and let it come to a boil. Put in all the oysters, leaving out the uncooked liquor; heat to boiling, and stir in—

- x tablespoonful of butter.
- 2 tablespoonfuls co n-starch, wet with a little milk.
- A little salt.

Boil four minutes, stirring all the time until it thickens and five the cavity in the paste shells. These pates are very nice.

in the s not l send

-sauce sauce, , pure

n the

of the lates, guest

of a tance such r will h the op of clude t the h the hasty

a hot its of f the

fe in

SCALLOPS.

The heart is the only part used. If you buy them in the shell, boil and take out the hearts. Those sold in our markets are generally ready for frying or stewing.

Dip them in beaten egg, then in cracker-crumbs and fry in hot lard.

CLAM FRITTERS. I

zz clams, minced fine.

I pint of milk.

3 eggs.

Add the liquor from the clams to the milk; beat up the eggs and put to this, with salt and pepper, and flour enough for thin batter; lastly, the chopped clams. Fry in hot lard, trying a little first to see that fat and batter are right. A tablespoonful will make a fritter of moderate size. Or, you can dip the whole clams in batter and cook in like manner. Fry quickly, or they are apt to be too greasy.

CLAM CHOWDER.

Fry five or six slices of fat pork crisp, and chop to pieces. Sprinkle some of these in the bottom of a pot; lay upon them a stratum of clams; sprinkle with cayenne or black pepper and salt, and scatter bits of butter profusely over all; next, have a layer of chopped onions, then one of small crackers, split and moistened with warm milk. On these pour a little of the fat left in the pan after the pork is fried, and then comes a new round of pork, clams, onion, etc. Proceed in this order until the pot is nearly full, when cover with water and stew slowly—the pot closely covered—for three-quarters of an hour. Drain off all the liquor that will flow freely, and, when you have turned the chowder into the tureen, return the gravy to the .ot. Thicken with flour, or, better still, pounded crackers: add a glass of wine, some catsup, and spiced sauce; boil up, and pour over the contents of the tureen. Send around walnut or butternut pickles with it.

Po hours soon mark mark and f until the w carefu for a eating and p you w these your (vou k once they a

giblet
I k
and c
and th
house
it relie
help.
buy li
butche

to atte

favor (

POULTRY.

Poultry should never be eaten in less than six or eight hours after it is killed; but it should be picked and drawn as soon as possible. There is no direr disgrace to our Northern markets than the practice of sending whole dead fowls to market. I have bought such from responsible poultry-dealers, and found them uneatable, from having remained undrawn until the flavor of the craw and intestines had impregnated the whole body. Those who are conversant with the habit of careful country housewives, of keeping up a fowl without food for a day and night before killing and dressing for their own eating, cannot but regard with disgust the surcharged crops and puffy sides of those sold by weight in the shambles. you want to know what you really pay for poultry bought in these circumstances, weigh the offal extracted from the fowl by your cook, and deduct from the market weight. "But don't you know it actually poisons a fowl to lie so long undressed?" once exclaimed a Southern lady to me. "In our markets they are offered for sale ready picked and drawn, with the giblets-also cleaned-tucked under their wings."

I know nothing about the poisonous nature of the entrails and crops. I do assert that the custom is unclean and unjust, and this I do without the remotest hope of arousing my fellow housekeepers to remonstrate against established usage. Only it relieves my mind somewhat to grumble at what I cannot help. The best remedy I can propose for the grievance is to buy live fowls, and, before sending them home, ask your butcher to decapitate them; the probabilities being greatly in favor of the supposition that your cook is too "tinder-hearted" to attempt the job.

One word as to the manner of reasting meats and fowls. In

kets y in

the

the
for
ying
oonthe

kly,

ces. hem oper ext, ers, ittle mes

stew
our.
you
y to
ers;
up,

und

rder

this day of ranges and cooking-stoves, I think I am speaking within bounds when I assume that not one housekeeper in fifty uses a spit, or even a tin kitchen, for such purposes. It is in vain that the writers of receipt-books inform us with refreshing naïveté that all our meats are baked, not roasted, and expatiate upon the superior flavor of those prepared upon the English spits and in old-fashioned kitchens, where enormous wood-fires blazed from morning until night. I shall not soon forget my perplexity when, an inexperienced housekeeper and a firm believer in all "that was writ" by older and wiser people, I stood before my neat Mott's "Defiance," a fine sirloin of beef ready to be cooked on the table behind me, and read from my Instruction-book that my "fire should extend at least eight inches beyond the roaster on either side!" I am not denying the virtues of spits and tin kitchens-only regretting that they are not within the reach of every one. In view of this fact, let me remark, for the benefit of the unfortunate many, that, in the opinion of excellent judges, the practice of roasting meat in close ovens has advantages. Of these I need mention but two, to wit, the preservation of the flavor of the article roasted, and the prevention of its escape to the upper regions of the dwelling.

The directions hereafter given touching roasting will apply either to turnspit, "kitchens," or ovens.

ROAST TURKEY.

After drawing the turkey, rinse out with several waters, and in next to the last mix a teaspoonful of soda. The inside of of a fowl, especially if purchased in the market, is sometimes very sour, and imparts an unpleasant taste to the stuffing, if not to the inner part of the legs and side bones. The soda will act as a corrective, and is moreover very cleansing. Fill the body with this water, shake well, empty it out, and rinse with fair water. Then prepare a dressing of bread-crumbs, mixed with butter, pcpper, salt, thyme or sweet marjoram, and

beate an im dients and, i the op

Stu

neck,

of the

neck-s roastin pound whether roastin ward w oven, a water. of the part of crackin too rap part is a Stew

and who the water with a s vent lun the turk in the gi

Chop

dish arou

wet with hot water or milk. You may, if you like, add the beaten yolks of two eggs. A little chopped sausage is esteemed an improvement when well incorporated with the other ingredients. Or, mince a dozen oysters and stir into the dressing; and, if you are partial to the taste, wet the bread-crumbs with the oyster-liquor. The effect upon the turkey-meat, particularly that of the breast, is very pleasant.

Stuff the craw with this, and tie a string tightly about the neck, to prevent the escape of the stuffing. Then fill the body of the turkey, and sew it up with strong thread. This and the neck-string are to be removed when the fowl is dished. In roasting, if your fire is brisk, allow about ten minutes to a pound; but it will depend very much upon the turkey's age whether this rule holds good. Dredge it with flour before roasting, and baste often; at first with butter and water, afterward with the gravy in the dripping-pan. If you roast in an oven, and lay the turkey in the pan, put in with it a teacup of hot water. Many roast always upon a grating placed on the top of the pan. In that case the boiling water steams the underpart of the fowl, and prevents the skin from drying too fast, or cracking. Roast to a fine brown, and if it threaten to darken too rapidly, lay a sheet of white paper over it until the lower part is also done.

Stew the chopped giblets in just enough water to cover them, and when the turkey is lifted from the pan, add these, with the water in which they were boiled, to the drippings; thicken with a spoonful of browned flour, wet with cold water to prevent lumping, boil up once, and pour into the gravy-boat. If the turkey is very fat, skim the drippings well before putting in the giblets.

Serve with cranberry sauce. Some lay fried oysters in the dish around the turkey.

BOILED TURKEY.

Chop about two dozen oysters, and mix with them a dress-

speaking keeper in looses. It us with roasted, red upon ere enorshall not sekeeper

and wiser
" a fine
me, and
extend at
" I am
y regretIn view

ortunate actice of I need of the e upper

ll apply

ers, and side of netimes g, if not da will Fill the d rinse erumbs,

im, and

ing compounded as for roast turkey, only with more butter, and wet with the oyster-liquor and a like quantity of milk. Stuff the turkey as for roasting, craw and body, and baste about it a thin cloth, fitted closely to every part. The inside of the cloth should be dredged with flour to prevent the fowl from sticking to it. Allow fifteen minutes to a pound, and boil slowly.

Serve with oyster-sauce, made by adding to a cupful of the liquor in which the turkey was boiled, the same quantity of milk, and eight oysters chopped fine. Season with minced parsley, stir in a spoonful of rice or wheat flour, wet with cold milk, a tablespoonful of butter. Boil up once and pour into an oyster-tureen. Send around celery with it.

TURKEY SCALLOP.

Cut the meat from the bones of a cold boiled or roasted turkey left from yesterday's dinner. Remove the bits of skin and gristle, and chop up the rest very fine. Put in the bottom of a buttered dish a layer of cracker or bread-crumbs; moisten slightly with milk, that they may not absorb all the gravy to be poured in afterward; then spread a layer of the minced turkey, with bits of the stuffing, pepper, salt, and small pieces of butter. Another layer of cracker, wet with milk, and so on until the dish is nearly full. Before putting on the topmost layer, pour in the gravy left from the turkey, diluted-should there not be enough-with hot water, and seasoned with Worcestershire sauce, catsup, and butter. Have ready a crust of crackercrumbs soaked in warm milk, seasoned with salt, and beaten up light with two eggs. It should be just thick enough to spread smoothly over the top of the scallop. Stick bits of butter plentifully upon it, and bake. Turn a deep plate over the dish until the content- begin to bubble at the sides, showing that the whole is thoroughly cooked; then remove the cover, and brown. A large pudding-dish full of the mixture will be cooked in three-quarters of an hour,

savo:

Th

the betearin the greeg, a cloves boil, a not mojelly, a water; once, a the stu disfigure

Havi three w. any dou of bread crops o sew ther size. B ward wit pan, put

Stew t and, who this into e butter, This, like many other economical dishes, will prove so of milk. savory as to claim a frequent appearance upon any table. nd baste Cold chickens may be prepared in the same way. e inside the fowl

RAGOUT OF TURKEY.

This is a cheap, yet nice dish. Cut the cold turkey from the bones and into bits an inch long with a knife and fork, tearing as little as possible. Put into a skillet or saucepan the gravy left from the roast, with hot water to dilute it should the quantity be small. Add a lump of butter the size of an egg, a teaspoonful of pungent sauce, a half-teaspoonful of cloves, a large pinch of nutmeg, with a little salt. Let it boil, and put in the meat. Stew very slowly for ten minutesnot more—and stir in a tablespoonful of cranberry or currantjelly, another of browned flour which has been wet with cold water; lastly, a glass of brown sherry or Madeira. Boil up once, and serve in a covered dish for breakfast. Leave out the stuffing entirely; it is no improvement to the flavor, and disfigures the appearance of the ragoût.

ROAST CHICKENS.

Having picked and drawn them, wash out well in two or three waters, adding a little soda to the last but one should any doubtful odor linger about the cavity. Prepare a stuffing of bread-crumbs, butter, pepper, salt, &c. Fill the bodies and crops of the chickens, which should be young and plump; sew them up, and roast an hour or more, in proportion to their size. Baste two or three times with butter and water, afterward with their own gravy. If laid flat within the drippingpan, put in at the first a little hot water to prevent burning.

Stew the Giblets and necks in enough water to cover them, and, when you have removed the fowls to a hot dish, pour this into the drippings; boil uponce; add the giblets, chopped

l of the ntity of minced ith cold our into

and, and

roasted of skin bottom noisten vy to be turkey, butter. til the r, pour not be ershire racker-

beaten igh to oits of e over showe the

ixture

fine; thicken with brown flour; boil again, and send to table in a gravy-boat.

Serve with crab-apple jelly or tomato sauce.

BOILED CHICKENS.

Clean, wash, and stuff as for roasting. Baste a noure cloth around each, and put into a pot with enough boiling water to cover them well. The hot water cooks the skin at once, and prevents the escape of the juices. The broth will not be so rich as if the fowls are put on in cold water; but this is a proof that the meat will be more nutritious and better flavored. Stew very slowly, for the first half hour especially. Boil an hour or more, guiding youself by size and toughness.

Serve with egg or bread sauce. (See Sauces.)

FRICASSEED CHICKEN. (White.) 1

Clean, wash, and cut up the fowls, which need not be so tender as for roasting. Lay them in salt and water for half an hour. Put them in a pot with enough cold water to cover them, and half a pound of salt pork cut into thin strips. Cover closely, and let them heat very slowly; then stew for over an hour, if the fowls are tender. I have used chickens for this purpose that required four hours stewing, but they were tender and good when done. Only put them on in season, and cook very slowly. If they boil fast, they toughen and shrink into uneatableness. When tender, add a chopped onion or two, parsley, and pepper. Cover closely again, and, when it has been heated to boiling, stir in a teacupful of milk, to which have been added two beaten eggs and two tablespoonfuls of flour. Boil up fairly; add a great spoonful of butter. Arrange the chicken neatly in a deep chafing-dish, pour the gravy over it, and serve.

In this, as in all cases where beaten egg is added to hot

drop it mass scale this denly

It i

stewin

assured doubles ide of oven, half as supple lost in back, a from the Cover of and broof an houtter when the cover of the cover of

Clean Have re cover th have sal If the cl the foreg throw interemain a them. d to table

h boiling e skin at proth will tter; but ous and our espesize and

ot be so for half to cover an for this tender and cook nk into or two, it has

it has which fuls of rrange gravy

to hot

liquor, it is best to dip out a few spoonfuls of the latter, and drop a little at a time into the egg, beating all the while, that it may heat evenly and gradually before it is put into the scalding contents of the saucepan or pot. Eggs managed in this way will not curdle, as they are apt to do if thrown suddenly into hot liquid.

BROILED CHICKEN.

It is possible to render a tough fowl eatable by boiling or stewing it with care. Never broil such! And even when assured that your "broiler" is young, it is wise to make this doubly sure by laying it upon sticks extending from side to side of a dripping-pan full of boiling water. Set this in the oven, invert a tin pan over the chicken, and let it steam for half an hour. This process relaxes the muscles, and renders supple the joints, besides preserving the juices that would be lost in parboiling. The chicken should be split down the back, and wiped perfectly dry before it is steamed. Transfer from the vapor-bath to a buttered gridiron, inside downward. Cover with a tin pan or common plate, and broil until tender and brown, turning several times; from half to three-quarters of an hour will be sufficient. Put in a hot chafing-dish, and butter very we l. Send to table smoking hot.

FRIED CHICKEN.

Clean, wash, and cut to pieces a couple of Spring chickens. Have ready in a frying-pan enough boiling lard or dripping to cover them well. Dip each piece in beaten egg when you have salted it, then in cracker-crumbs, and fry until brown. If the chicken is large, steam it before frying, as directed in the foregoing receipt. When you have taken out the meat, throw into the hot fat a dozen sprigs of parsley, and let them remain a minute—just long enough to crisp, but not to dry them. Garnish the chicken by strewing these over it.

CHICKEN POT-PIE.

Line the bottom and sides of a pot with a good rich paste, reserving enough for a top crust and for the square bits to be scattered through the pie. Butter the pot very lavishly, or your pastry will stick to it and burn. Cut up a fine large fowl, and half a pound of ham or salt pork. Put in a layer of the latter, pepper it, and cover with pieces of the chicken, and this with the paste dumplings or squares. If you use potatoes, parboil them before putting them into the pie, as the first water in which they are boiled is rank and unwholesome. The potatoes should be sliced and laid next the pastry squares; then another layer of pork, and so on until your chicken is used up. Cover with pastry rolled out quite thick, and slit this in the middle. Heat very slowly, and boil two hours. Turn into a large dish, the lower crust on top, and the gravy about it.

This is the old-fashioned pot-pie, dear to the memory of men who were school-boys thirty and forty years ago. If you are not experienced in such manufactures, you had better omit the lower crust; and having browned the upper, by putting a hot pot-lid or stove-cover on top of the pot for some minutes, remove dexterously without breaking. Pour out the chicken into a dish, and set the crust above it.

Veal, beef-steak, lamb (not mutton), hares, &c., may be substituted for the chicken. The pork will salt it sufficiently.

BAKED CHICKEN PIE ‡

Is made as above, but baked in a buttered pudding-dish, and, in place of the potatoes, three hard boiled eggs are chopped up and strewed among the pieces of chicken. If the chickens are tough, or even doubtful, parboil them before making the pie, adding the water in which they were boiled, instead of cold water for gravy. If they are lean, put in a few bits of butter. Ornament with leaves cut out with a cake cutter, and a star in the centre. Bake an hour-more, if the pie is large.

larg wra prev with mea and sma time wear thro lay t Stir i of br once.

1

Cle usual mince lets fo more before shoule added and a

Acc

the h

I m supper ferred

CHICKEN AND HAM. I

Draw, wash and stuff a pair of young fowls. Cut enough large, thick slices of cold boiled ham to envelop these entirely, wrapping them up carefully, and winding a string about all, to prevent the ham from falling off. Put into your dripping-pan, with a little water to prevent scorching; dashing it over the meat lest it should dry and shrink. Invert a tin pan over all, and bake slowly for one hour and a quarter, if the fowls are small and tender-longer, if tough. Lift the cover from time time to baste with the drippings-the more frequently as time wears on. Test the tenderness of the fowls, by sticking a fork through the ham into the breast. When done, undo the strings, lay the fowls in a hot dish, and the slices of ham about them. Stir into the dripping a little chopped parsley, a tablespoonful of browned flour wet in cold water; pepper, and let boil up once. Pour some of it over the chickens-not enough to float the ham in the dish; serve the rest in a gravy-boat.

ROAST DUCKS.

Clean, wash, and wipe the ducks very carefully. To the usual dressing add a little sage (powdered or green), and a minced shallot. Stuff, and sew up as usual, reserving the giblets for the gravy. If they are tender, they will not require more than an hour to roast. Baste well. Skim the gravy before putting in the giblets and thickening. The giblets should be stewed in a very little water, then chopped fine, and added to the gravy in the dripping-pan, with a chopped shallot and a spoonful of browned flour.

Accompany with currant or grape jelly.

To USE UP COLD DUCK. 1

I may say, as preface, that cold duck is in itself an excellent supper-dish, or side-dish, at a family dinner, and is often preferred to hot. If the duck has been cut into at all, divide

ch paste, vits to be vishly, or ne large n a layer chicken, you use e, as the blesome.

hours.
e gravy
nory of
If you

quares; cken is

and slit

er omit itting a inutes, hicken

nay be ciently.

opped ickens ickens ing the ead of oits of r, and large. neatly into joints, and slice the breast, laying slices of dressing about it. Garnish with lettuce or parsley, and eat with jelly.

But if a warm dish is desired, cut the meat from the bones and lay it in a saucepan, with a little minced cold ham; pour on just enough water to cover it, and stir in a tablespoonful of butter. Cover, and heat gradually, until it is near boiling. Then add the gravy, diluted with a little hot water; a great spoonful of catsup, one of Worcestershire sauce, and one of currant or cranberry jelly, with a glass of wine and a table-spoonful of browned flour.

STEWED DUCK.

This is a good way to treat an old and tough fowl.

Clean and divide, as you would a chicken for fricassee. Put into a saucepan, with several (minced) slices of cold ham or salt pork which is not too fat, and stew slowly for at least an hour—keeping the lid on all the while. Then stir in a large chopped onion, a half-spoonful powdered sage, or a whole spoonful of the green leaves cut fine, half as much parsley, a tablespoonful catsup, and black pepper. Stew another half-hour, or until the duck is tender, and add a teaspoonful brown sugar, and a tablespoonful of browned flour, previously wet with cold water. Boil up once, and serve in a deep covered dish, with green peas as an accompaniment.

ROAST GOOSE.

Clean and wash the goose—not forgetting to put a spoonful of soda in next to the last water, rinse out well, and wipe the inside quite dry. Add to the usual stuffing of bread-crumbs, pepper, salt, etc., a tablespoonful melted butter, a large-sized onion chopped fine, a tablespoonful chopped sage, the yolks of two eggs, and so me minute bits of fat pork. Stuff body and crew, and sew up. It will take fully two hours to roast, if the

fire i pape are r

M Mad

Se

An for ar lutely it into early unsali gradu hours. from t cut in boiled lay in tongu salt, a dish is after s with st goose paste,

white o

Clea in rows to prev fire is strong. Cover the breast until it is half done with white paper, or a paste of flour and water, removing this when you are ready to brown.

Make a gravy as for roast duck, adding a glass of sherry or Maderia, or (if you can get it) old Port.

Send to table with cranberry or apple sauce.

es of

d eat

bones

pour

ful of

iling. great

ne of

Put

n or

t an

n a

r a

uch

itew

i a

ned

and

om-

ful

the

bs, ed

of

nd

he

GOOSE PIE.

An old goose is as nearly good for nothing as it is possible for anything which was once valuable, and is not now absolutely spoiled, to be. The best use to put it to is to make it into a pie, in the following manner: Put on the ancient early in the morning, in cold water enough to cover it, unsalted, having cut it to pieces at every joint. Warm it up gradually, and let it stew-not boil hard-for four or five hours. Should the water need replenishing, let it be done from the boiling kettle. Parboil a beef's tongue (smoked), cut into slices nearly half an inch thick; also slice six hardboiled eggs. Line a deep pudding dish with a good paste; lay in the pieces of goose, the giblets chopped, the sliced tongue and egg, in consecutive layers; season with pepper, salt, and bits of butter, and proceed in this order until the dish is full. If the goose is large, cut the meat from the bones after stewing, and leave out the latter entirely. Intersperse with strips of paste, and fill up with the gravy in which the goose was stewed, thickened with flour. Cover with a thick paste, and when it is done, brush over the top with beaten white of egg.

In cold weather this pie will keep a week, and is very good.

ROAST PIGEONS.

Clean, wash, and stuff as you would chickens. Lay them in rows, if roasted in the oven, with a little water in the pan to prevent scorching. Unless they are very fat, baste with butter until they are half done, afterwards with their own gravy. Thicken the gravy that drips from them, and boil up once; then pour into a gravy-boat. The pigeons should lie close together on the dish.

STEWED PIGEONS.

T

bı

th

ρl

pu

se

ge

the

of

at Al

me

wh

wit

the

and

alto

me

—i: gra

and

S

S laid it is

Pick, draw, clean and stuff as above directed. Put the pigeons in a deep pot with enough cold water to cover them, and stew gently for an hour, or until, testing them with a fork, you find them tender. Then season with pepper, salt, a few blades of mace, a little sweet marjoram, and a good piece of butter. Stew, or rather simmer, for five minutes longer—then stir in a tablespoonful of browned flour. Let it boil up once; remove the pigeons, draw out the strings with which they were sewed up, and serve, pouring the hot gravy over them. A little salt pork or ham, cut into strips, is an improvement. This should be put in when the pigeons have stewed half an hour.

BROILED PIGEONS OR SQUABS.

Youngs pigeons or "squabs" are rightly esteemed a great delicacy. They are cleaned, washed, and dried carefully with a clean cloth; then split down the back, and broiled like chickens. Season with pepper and salt, and butter liberally in dishing them. They are in great request in a convalescent's room, being peculiarly savory and nourishing.

They may, for a change, be roasted whole, according to the receipt for roast pigeons.

PIGEON PIE.

Is best made of wild pigeons. (SEE GAME.)

wn gravy. p once; lie close

Put the r them, a fork, t, a few piece of r—then o once; which

y over

an im-

s have

great y with d like berally scent's

to the

MEATS.

ROAST BEEF.

The best pieces for roasting are the sirloin and rib pieces. The latter are oftenest used by small families. Make your butcher remove most of the bone, and skewer the meat into the shape of a round. If you roast in an oven, it is a good plan to dash a small cup of boiling water over the meat in first putting it down, letting it trickle into the pan. This, for a season, checks the escape of the juices, and allows the meat to get warmed through before the top cries by said escape. If there is much fat upon the upper surface, cover with a paste of flour and water until it is nearly done. Baste frequently, at first with salt and water, afterward with the drippings. Allow about a quarter of an hour to a pound, if you like your meat rare; more, if you prefer to have it well done. Some, when the meat is almost done, dredge with flour and baste with butter—only once.

Remove the beef, when quite ready, to a heated dish; skim the drippings; add a teacupful of boiling water, boil up once, and send to table in a gravy-boat. Many reject made gravy altogether, and only serve the red liquor that runs from the meat into the dish as it is cut. This is the practice with some—indeed most of our best housekeepers. If you have madegravy in a sauce-boat, give your guest his choice between that and the juice in the dish.

Serve with mustard, or scraped horse-radish and vinegar.

ROAST BEEF, WITH YORKSHIRE PUDDING. \$

Set a piece of beef to roast upon a grating, or several sticks laid across a dripping-pan. Three-quarters of an hour before it is done, mix the pudding and pour into the pan. Continue

it

go

a

si

pu th ch

for

gri

gri

a h

and

upo

first

too

fast whe

" ra

lofty

on b

· A

time

porte

estee

servi

porte

next 1

sirloi

Pre

three drippi

T

I

to roast the beef, the dripping meanwhile falling upon the bat ter below. When both are done, cut the pudding into squares, and lay around the meat when dished. If there is much fat in the dripping pan before the pudding is ready to be put in, drain it off, leaving just enough to prevent the batter from sticking to the bottom.

Receipt for Pudding.

- r pint of milk.
- 4 eggs, whites and yolks beaten separately.
- 2 cups of flour.
- r teaspoonful salt.

Be careful, in mixing, not to get the batter too stiff.

This pudding, which the cook who introduced it into my family persisted in calling "Auction pudding," is very palatable and popular, and not so rich as would be thought from the manner of baking. It should be a yellow-brown, when done.

BEEF-STEAK.

It is not customary to fry beef-steaks for people who know what really good cookery is. To speak more plainly, a steak, killed by heat and swimming in grease, is a culinary solecism, both vulgar and indigestible.

Cut the steak thick, at least three-quarters of an inch in thickness, and if you cannot get tender meat for this purpose, it is best to substitute some other dish for it. But since tender meat is not always to be had, if the piece you have purchased is doubtful, lay it on a clean cloth, take a blunt heavy carvingknife, if you have not a steak mallet, and hack closely from one end to the other; then, turn and repeat the process upon the other side. The knife should be so dull you cannot cut with it, and the strokes not the sixtieth part of an inch apart. Wipe, but not wash, and lay on a buttered gridiron over a clear fire, turning very often as it begins to drip. Do not season until

e bat

uares.

ch fat

ut in,

from

my

ible

the

ıe.

OW

ak,

nı,

in

se,

er

d

g-

ıe

ie

h

it is done, which will be in about twelve minutes, if the fire is good and the cook attentive. Rub your hot chafing-dish with a split raw onion, lay in the steak, salt and pepper on both sides, and put a liberal lump of butter upon the upper. Then put on a hot cover, and let it stand for five minutes to draw the juices to the surface before it is eaten. If you have neither chafing-dish nor cover, lay the steak between two hot platters for the same time, sending to table without uncovering. A gridiron fitting under the grate is better than any other. If a gridiron is not at hand, rub a little butter upon the bottom of a hot, clean frying-pan, put in the meat, set over a bright fire, and turn frequently. This will not be equal to steak cooked upon a gridiron, but it is infinitely preferable to the same fried.

I shall never forget the wondering distrust with which my first cook, a sable "professional," watched me when I undertook to show her how to prepare a steak for the third breakfast over which I presided as mistress of ceremonies. And when, at the end of twelve minutes, I removed the meat, "rare and hot," to the heated dish in readiness, her sniff of lofty contempt was eloquent as indescribable.

"Call dat cooked! Folks 'bout here would 'a had dat steak on by day-break!"

· A remark that has been recalled to my mind hundreds of times since at the tables of so-called capital housewives.

The best—nay, the only pieces for steak are those known as porter-house and sirloin. The former is the more highly esteemed by gourmands; but a really tender sirloin is more serviceable where there are several persons in the family, the porter-house having a narrow strip of extremely nice meat lying next the bone, while the rest is often inferior to any part of the sirloin.

BEEF-STEAK AND ONIONS.

Prepare the steak as above directed. While it is boiling put three or four chopped onions in a frying-pan with a little beefdripping or butter. Stir and shake them briskly until they are done, and begin to brown. Dish your steak and lay the onions thickly on top. Cover and let all stand five or six minutes, that the hot onions may impart the required flavor to the hot meat. In helping your guests, inquire if they will take onions with the slices of steak put upon their plates. I need hardly remind the sensible cook how necessary it is to withdraw the gridiron from the fire for an instant, should the fat drip upon the coals below, and smoke or blaze. Yet those who have eaten steaks flavored with creosote may thank me for the suggestion.

BEEF A-LA-MODE. ‡

Take a round of beef; remove the bone from the middle, and trim away the tougher bits about the edges, with such gristle, &c., as you can reach. Set these aside for soup-stock.

Bind the beef into a symmetrical shape by passing a strip of stout muslin, as wide as the round is high, about it, and stitching the ends together at one side. Have ready at least a pound of fat salt pork, cut into strips as thick as your middle finger, and long enough to reach from top to bot om of the trussed round. Put a half pint of vinegar over the fire in a tin or porcelain saucepan; season with three or four minced shallots or button onions, two teaspoonfuls made mustard, a teaspoonful nutmeg, one of cloves, half as much allspice, halfspoonful black pepper, with a bunch of sweet herbs minced fine, and a tablespoonful brown sugar. Let all simmer for five minutes, then boil up once, and pour, while scalding hot, upon the strips of pork, which should be laid in a deep dish. Let all stand together until cold. Remove the pork to a plate, and mix with the liquor left in the dish enough bread crumbs to make a tolerably stiff force-meat. If the vinegar is very strong, dilute with a little water before moistening the crumbs. With a long, thin-bladed knife, make perpendicular incisions in the meat, not more than half an inch apart, even nearer is better; thrust into these the strips of fat pork, so far down that the upper ends are just level with the surface, and work into the

bit spi to ste hou bet wat hou half

the

bast befo bane W

the rable Carvethe of marb

and a week rator-

Cut inch le to cov next m or sum lay the

or six

avor to

ill take

I need

with-

the fat

se who

or the

iddle.

h gris-

rip of

titch-

east a

iddle

f the

a tin

nced

rd, a

half-

aced

five

pon

Let

and s to

ng,

7ith

ıhe

er;

the

be

k.

it'es with them a little of the force-meat. Proceed thus ntil the meat is fairly riddled and plugged with the pork. Fill the hole from which the bone was taken with the dressing and bits of pork; rub the upper side of the beef well with the spiced force-meat. Put into a baking-pan, with a little water to prevent burning; turn a large pan over it to keep in the steam, and roast slowly for five or six hours, allowing half an hour to each pound of meat. If the beef be tough, you had better stew the round by putting it in a pot with half enough water to cover it. Cover tightly and stew very slowly for six hours; then set in the oven with the gravy about it, and brown half an hour, basting frequently.

If you roast the round, do not remove the cover, except to baste (and this should be done often), until fifteen minutes before you draw it from the oven. Set away with the muslin band still about it, and pour the gravy over the meat.

When cold, lift from the gravy,—which, by the way, will be excellent seasoning for your soup-stock,—cut the stitches in the muslin girdle, and remove carefully and send the meat to table, cold, garnished with parsley and nasturtium blossoms. Carve horizontally, in slices thin as a shaving. Do not offer the outside to any one; but the second cut will be handsomely marbled with the white pork, which appearance should continue all the way down.

I cannot too highly commend this as a side-dish at dinner, and a supper and breakfast stand-by. In winter it will keep a week and more, and as long in summer, if kept in the refrige rator—except when it is on the table.

BREAKFAST STEW OF BEEF. ‡

Cut up two pounds of beef—not too lean—into pieces an inch long; put them into a saucepan with just enough water to cover them, and stew gently for two hours. Set away until next morning, when season with pepper, salt, sweet marjoram or summer savory, chopped onion, and parsley. Stew half an

hour longer, and add a teaspoonful of sauce or catsup, and a tablespoonful of browned flour wet with cold water; finally, if you wish to have it very good, half a glass of wine. Boil up once, and pour into a covered deep dish.

This is an economical dish, for it can be made of the commoner parts of the beef, and exceedingly nice for winter break fasts. Eaten with corn-bread and stewed potatoes, it will soot win its way to a place in the "stock company" of every judicious housewife.

ANOTHER BREAKFAST DISH.

Cut thin slices of cold roast beef, and lay them in a till saucepan set in a pot of boiling water. Cover them with a gravy made of three tablespoonfuls of melted butter, one of walnut catsup, a teaspoonful of vinegar, a little salt and pepper, a spoonful of currant jelly, a teaspoonful made mustard, and some warm water. Cover tightly, and steam for half an hour keeping the water in the outer vessel on a hard boil.

If the meat is under-done, this is particularly nice.

BEEF HASH.

To two parts cold roast or boiled corned beef, chopped fine, put one of mashed potatoes, a little pepper, salt, milk, and melted butter. Turn all into a frying-pan, and stir until it is heated through and smoking hot, but not until it browns. Put into a deep dish, and if stiff enough, shape as you would mashed potatoes, into a hillock.

Or, you can cease stirring for a few minutes, and let a brown crust form on the under side; then turn out whole into a flat dish, the brown side uppermost.

Or, mould the mixture into flat cakes; dip these in beaten eggs and fry in hot drippings.

The remains of beef à la-mode are very good prepared in any of these ways. A little catsup and mustard are an improvement to plain cold beef thus hashed

bone
is hal
anoth
—line
the re
and p
sliced
so on,
the me
thicker
the low

Cu

3 tab

the the

r teas Work

Wash
Stew the
Salt the
away as
the liquo
onion, a
celery ch
butter.
tablespoo
serve.

BEEF-STEAK PIE.

Cut the steak into pieces an inch long, and stew with the bone (cracked) in just enough water to cover the meat until it is half done. At the same time parboil a dozon potatoes in another pot. If you wish a bottom crust-a doubtful question -line a pudding-dish with a good paste, made according to the receipt given below. Put in a layer of the beef, with salt and pepper, and a very little chopped onion; then one of sliced potatoes, with a little butter scattered upon them, and so on, until the dish is full. Pour over all the gravy in which the meat is stewed, having first thrown away the bone and thickened with browned flour. Cover with a crust thicker than the lower, leaving a slit in the middle.

CRUST FOR MEAT-PIES. 1

t quart of flour.

and a

lly, ir

il u

com

reak

5001

judi

tir

th A

e ol per.

and

our,

ne.

nd is ut

ld

vn

at

n

- 3 tablespoonfuls of lard.
- 21/2 cups milk.
- z teaspoonful of soda wet with hot water, and stirred into the milk.
- 2 teaspoonfuls of cream-tartar sifted into the dry flour.
- I teaspoonful of salt.

Work up very lightly and quickly, and do not get too stiff.

BEEF'S HEART.

Wash the heart well, and cut into squares half an inch long Stew them for ten minutes in enough water to cover them. Salt the water slightly to draw out the blood, and throw it away as it rises in scum to the top. Take out the meat, strain the liquor, and return the chopped heart to it, with a sliced onion, a great spoonful of catsup, some parsley, a head of celery chopped fine, and cayenne pepper, with a large lump o butter. Stew until the meat is very tender, when add a tablespoonful of browned flour to thicken. Boil up once, and

To CORN BEEF.

Rub each piece of beef well with salt mixed with one-tenth part of saltpetre, until the salt lies dry upon the surface. Put aside in a cold place for twenty-four hours, and repeat the process, rubbing in the mixture very thoroughly. Put away again until the next day, by which time the pickle should be ready.

5 gallons of water.

r gallon of salt.

4 ounces saltpetre.

1 1/2 lb. brown sugar.

Boil this brine ten minutes; let it get perfectly cold; then pour over the beef, having wiped the latter entirely dry.

fc

fc

sŀ

pe

m

Se

ten

vou

wat

I de

mea

the met

Examine the pickle from time to time to see if it keeps well; if not, take out the meat without delay, wipe it, and rub in dry salt, covering it well until you can prepare new and stronger brine.

BOILED CORNED BEEF.

If your piece is a round, skewer it well into shape, and tie it up with stout tape or twine when you have washed it in three or four waters and removed all the salt from the outside. Put into a pot, and cover with cold water. Allow, in boiling, about twenty minutes to a pound. Turn the meat three times while cooking.

When done, drain very dry, and serve with drawn butter in a sauce-boat. Send around mashed turnips with the meat. They should be boiled in a separate pot, however, or they will impart a disagreeable taste to the beef.

The brisket is a good piece for a family dinner.

BEEF TONGUE.

Soak over night in cold water when you have washed it well. Next morning put into a pot with plenty of cold water, and boil slowly until it is tender throughout. This you can determine by testing it with a fork.

When it is cold, pare off the thick skin, cut in round slices, and dish for tea, garnishing with fresh parsley.

Tongue sandwiches are generally held in higher esteem than those made of ham.

DRIED BEEF.

The most common way of serving dried or smoked beef is to shave it into thin slices or chips, raw; but a more savory relish may be made of it with little trouble.

Put the slices of uncooked beef into a frying-pan with just enough boiling water to cover them; set them over the fire for ten minutes, drain off all the water, and with a knife and fork cut the meat into small bits. Return to the pan, which should be hot, with a tablespoonful of butter and a little pepper. Have ready some well-beaten eggs, allowing four to a half-pound of beef; stir them into the pan with the minced meat, and toss and stir the mixture for about two minutes. Send to table in a covered dish.

MUTTON AND LAMB.

ROAST MUTTON.

The parts which are usually roasted are:—
The shoulder,

The saddle, or chine, and

The loin and haunch (a leg and part of the loin).

The leg is best boiled, unless the mutton is young and very tender. Wash the meat well, and dry with a clean cloth. Let your fire be clear and strong; put the meat on with a little water in the dripping-pan. If you think well of the plan (and I do), let this be a cupful of boiling water dashed over the meat when it is first put down to roast, and let it trickle into the pan. I have elsewhere explained the advantages of the method. Allow, in roasting, about twelve minutes per pound,

d; then

one-tenth

ce. Put

the pro-

ut away

nould be

ps well; rub in stronger

nd tie it
n three
e. Put
boiling,
e times

tter in meat. ey will

it well. r, and deterif the fire is good. Baste often—at first with salt and water, afterward with the gravy. If it is in danger of browning too fast, cover with a large sheet of white paper. Roast lamb in the same manner, but not so long. Skim the gravy well, and thicken very slightly with browned flour. Serve with currant jelly.

Boiled Mutton.

Wash a leg of mutton clean, and wipe dry. Do not leave the knuckle and shank so long as to be unshapely. Put into a pot with hot water (salted) enough to cover it, and boil until you ascertain, by probing with a fork, that it is tender in the thickest part. Skim off all the scum as it rises. Allow about twelve minutes to each pound. Take from the fire, drain perfectly dry, and serve with melted butter, with capers, or nasturtium seed; or, if you have neither of these, some cucumber or gherkin-pickle stirred into it. If you wish to use the broth for soup, put in very little salt while boiling; if not, salt well, and boil the meat in a cloth.

MUTTON STEW. ‡

Cut up from three to four pounds of mutton,—the inferior portions will do as well as any other,—crack the bones, and remove all the fat. Put on the meat—the pieces not more than an inch and a half in length—in a pot with enough cold water to cover well, and set it where it will heat gradually. Add nothing else until it has stewed an hour, closely covered; then throw in half a pound of salt pork cut into strips, a chopped onion, and some pepper; cover and stew an hour longer, or until the meat is very tender. Make out a little paste, as for the crust of a meat-pie; cut into squares, and drop in the stew. Boil ten minutes, and season further by the addition of a little parsley and thyme. Thicken with two spoonfuls of flour stirred into a cup of cold milk. Boil up once, and serve in a tureen or deep covered dish.

b

in

pl

If green corn is in season, this stew is greatly improved by

adding, an hour before it is taken from the fire, the grains of nalf a dozen ears, cut from the cob.

water,

ing too

amb in

ell, and

currant

leave

it into

l until

in the

about

n per-

rs, or

to use

f not

ferior

and

more

cold

ıally.

red:

s, a

hour little and by

two

up

by

Try it for a cheap family dinner, and you will repeat the experiment often. Lamb is even better for your purpose than mutton.

MUTTON CHOPS.

If your butcher has not done it,—and the chances are that he has not, unless you stood by to see it attended to,—trim off the superfluous fat and skin, so as to give the chops a certain litheness and elegance of shape. Dip each in beaten eggs, roll in pounded cracker, and fry in hot lard or dripping. If the fat is unsalted, sprinkle the chops with salt before rolling in the egg. Serve up dry and hot.

MUTTON CUTLETS. (Baked.)

Cut them from the neck, and trim neatly. Lay aside the bits of bone and meat you cut off, to make gravy. Pour a little melted butter over the cutlets, and let them lie in it for fifteen minutes, keeping them just warm enough to prevent the butter from hardening; then dip each in beaten egg, roll in cracker-crumbs, and lay them in your dripping-pan with a very little water at the bottom. Bake quickly, and baste often with butter and water. Put on the bones, &c., in enough cold water to cover them; stew, and season with sweet herbs, pepper, and salt, with a spoonful of tomato catsup. Strain when all the substance is extracted from the meat and bones; thicken with browned flour, and pour over the cutlets when they are served.

VEAL.

Despite the prejudice, secret or expressed, which prevails in many minds againt veal,—one which the wise and witty "Country Parson" has as surely fostered among reading people, as did Charles Lamb the partiality for roast pig,—the

excellent and attractive dishes that own this as their base are almost beyond number. For soups it is invaluable, and in entries and rechauff's it plays a distinguished part. From his head to his feet, the animal that furnishes us with this important element of success in what should be the prime object of cookery, to wit, to please while we nourish, has proved himself so useful as an ally that it behoves us to lift the stigma from the name of "calf," provided he be not too infantine. In that case he degenerates into an insipid mass of pulpy muscle and gelatine, and deserves the bitterest sneers that have been flung at his kind.

SC

C

al

th sh

fa

wi

bι

an

ho

litt

thi a l

Ar

Tr

bea

mi

out

ROAST TEAL

LOIN.

Veal requires a longer time to roast than mutton or lamb. It is fair to allow at least a quarter of an hour to each pound. Heat gradually, baste frequently—at first with salt and water, afterward with gravy. When the meat is nearly done, dredge lightly with flour, and baste once with melted butter. Skim the gravy; thicken with a teaspoonful of flour, boil up, and put into the gravy-boat.

Should the meat brown too fast, cover with white paper. The juices, which make up the characteristic flavour of meat, are oftener dried out of veal than any other flesh that comes to our table.

BREAST.

Make incisions between the ribs and the meat, and fill with a force-meat made of fine bread crumbs, bits of pork or ham chopped "exceedingly small," salt, pepper, thyme, sweet marjoram, and beaten egg. Save a little to thicken the gravy. Roast slowly, basting often, and the verdict of the eaters will differ from theirs who pronounce this the coarsest part of the veal. Dredge, at the last, with flour and baste well once with butter, as with the loin.

FILLET.

Make ready a dressing of bread-crumbs, chopped thyme, and parsley; a little nutmeg, pepper and salt, rubbed together with some melted butter or beef suit; moisten with milk or hot water, and bind with a beaten egg.

Take out the bone from the meat, and pin securely into a round with skewers; then pass a stout twine several times about the fillet, or a band of muslin. Fill the cavity from which the bone was taken with this stuffing, and thrust between the folds of the meat, besides making incisions with a thin, sharp knife to receive it. Once in a while slip in a strip of fat pork or ham. Baste at first with salt and water, afterward with gravy. At the last, dredge with flour and baste with butter.

SHOULDER.

Stuff as above, making horizontal incisions near the bone to receive the dressing, and roast in like manner.

VEAL CUTLETS.

Dip in beaten egg when you have sprinkled a little pepper and salt over them; then roll in cracker-crumbs, and fry in hot dripping or lard. If you use butter or dripping, add a little boiling water to the gravy when the meat is dished; thicken with browned flour, boil up once, sending to table in a boat.

VEAL CHOPS.

Are more juicy and less apt to be tough and solid than cutlets. Trim the bone as with mutton chops, and fry, dipping in beaten egg and cracker-crumbs. Add a little parsley and a minced shallot to the gravy.

VEAL STEAK.

This should be thinner than beef-steak, and be done throughout. Few persons are fond of rare veal. Broil upon a wellgreased gridiron over a clear fire, and turn frequently while

iect of l himstigma . In uuscle been

ase are

and in

om his

mport-

amb. ound, oter, edge Skim and

per. leat, es to

vith
nam
veet
nvy.
will
the

the steaks are cooking. Put into a saucepan four or five young onions minced fine, a great teaspoonful of tomato catsup, or twice the quantity of stewed tomato, a lump of butter the size of an egg, and a little thyme or parsley, with a small teacupful of hot water. Let them stew together while the steaks are broiling, thicken, before you turn the gravy out, with a spoonful of browned flour. Add, if you please, a halfglass of wine. Boil up once hard, and when the steaks are dished, with a small bit of butter upon each, pour the mixture over and around them.

Spinach is as natural an accompaniment to veal as are green peas to lamb.

VEAL PIES.

,h

tv

al

C

p

fl

in

pe

cr

lit

ro

di wa

sa

or

in

ba

lai

an

Let your veal be juicy and not too fat. Take out all the bone, and put with the fat and refuse bits, such as skin or gristle, in a saucepan, with a large teacupful of cold water to make gravy. Instead of chopping the veal, cut in thin, even slices. Line a pudding-dish with a good paste and put a layer of veal in the bottom; then one of hard boiled eggs sliced, each piece buttered and peppered before it is laid upon the veal; cover these with sliced ham or thin strips of salt pork. Squeeze a few drops of lemon juice upon the ham. Then another layer of veal, and so on until you are ready for the gravy. This should have been stewing for half an hour or so, with the addition of pepper and a bunch of aromatic herbs. Strain through a thin cloth and pour over the pie.

STEWED FILLET OF VEAL.

Stuff, and bind with twine as for roasting. Then cover the top and sides with sliced ham which has been already boiled, securing with skewers, or twine crossing the meat in all directions. Lay in a pot, put in two large cups of boiling water, cover immediately and closely, and stew gently—never letting it cease to boil, yet never boiling hard, for four or five hours.

A large fillet will require nearly five hours. Remove the cover as seldom as possible, and only to ascertain whether the water has boiled away. If it is too low, replenish from the boiling kettle. Take off the strings when the meat is done; arrange the ham about the fillet in the dish, and serve a bit with each slice of veal. Strain the gravy, thicken with flour, boil up once, and send in a boat.

Serve with stewed tomatoes and spinach.

STEWED KNUCKLE OF VEAL.

Put the meat into a pot with two quarts of boiling water, half a pound of salt pork or ham cut into strips, a carrot, two onions, a bunch of parsley and one of summer savory—all cut fine—two dozen whole pepper-corn, and stew, closely covered, for three hours. When done, take the meat from the pot and lay in the dish. Strain the gravy, thicken with riceflour, boil up once, and pour over the meat.

VEAL SCALLOP. ‡

Chop some cold roast or stewed veal very fine, put a layer in the bottom of a buttered pudding-dish, and season with pepper and salt. Next have a layer of finely powdered crackers. Strew some bits of butter upon it and wet with a little milk; then more veal seasoned as before, and another round of cracker-crumbs, with butter and milk. When the dish is full, wet well with gravy or broth, diluted with warm water. Spread over all a thick layer of cracker seasoned with salt, wet into a paste with milk and bound with a beaten egg or two, if the dish be large. Stick butter-bits thickly over it; invert a tin pan so as to cover all and keep in the steam and bake—if small, half an hour; three-quarters will suffice for a large dish. Remove the cover ten minutes before it is served, and have.

This simple and economical dish should be an acquaintance with all who are fond of yeal in any shape. Children gene-

mixture as are

r or five

f tomato

lump of

ley, with

ner while

ravy out.

e, a half-

eaks are

all the skin or vater to n, even a layer sliced, on the t pork.

for the our or omatic

oiled, direc vater, etting

ours,

rally like it exceedingly, and I have heard more than one gentleman of excellent judgment in culinary affairs declare that the best thing he knew about roast veal was that it was the harbinger of scallop on the second day.

Try it, and do not get it too dry.

VEAL PATÉS.

Mince the veal as above, and roll three or four crackers to powder. Also, chop up some cold ham and mix with the veal in the proportion of one-third ham and two-thirds veal. Then add the cracker, and wet well with gravy and a little milk. If you have no gravy, stir into a cup of hot milk two tablespoonfuls of butter and a beaten egg. Season well to your taste, and bake in pâté pans lined with puff-paste. If eaten hot, send to table in the tins. If cold, slip the pâtés out and pile upon a plate, with sprigs of parsley between. A little oysterliquor is a marked improvement to the gravy.

STEWED CALF'S-HEAD.

Wash the head in several waters, and taking out the brains, set them by in a cool place. Tie the head in a floured cloth and boil it two hours in hot water slightly salted. Wash the brains carefully, picking out all the bits of skin and membrane, cleansing them over and over until they are perfectly white. Then stew in just enough water to cover them. Take them out, mash smooth with the back of a wooden spoon, and add gradually, that it may not lump, a small teacupful of the water in which the head is boiled. Season with chopped parsley, a pinch of sage, pepper, salt, and powdered cloves, with a great spoonful of butter. Set it over the fire to simmer in a saucepan until you are ready. When the head is tender, take it up and drain very dry. Score the top, and rub it well over with melted butter; dredge with flour and set in the oven to brown. Or, you can use beaten egg and cracker-crumbs in place of the butter and flour.

A l

C

Boil it of their butt which rem seas beat the an h

narr puri fryir to a

Pagridi plate then

and Pour than one declare at it was

ckers to
the veal
Then
ilk. If
espoonr taste,
in hot,
ind pile
oyster-

orains, cloth h the orane, white. them add vater ey, a great ucet up with

wn.

the

When you serve the head, pour the gravy over it.

Never skin a calf's-head. Scald as you would that of a pig.

Little lye in the water will remove the bair, as will also

A little lye in the water will remove the hair—as will also pounded rosin, applied before it is put into the water.

CALF'S-HEAD. (Scalloped.) \$

Clean the head, remove the brains, and set in a cool place. Boil the head until the meat slips easily from the bones. Take it out and chop fine, season with herbs, pepper, and salt: then put in layers into a buttered pudding dish, with bits of butter between each layer. Moisten well with the liquor in which the head was boiled. Wash the brains very thoroughly, removing all the membrane. Beat them into a smooth paste, season with pepper and salt, and stir in with them two eggs beaten very light. Spread this evenly over the scallop, dredge the top with a little flour, and bake to a delicate brown. Half an hour will be long enough.

SWEET-BREADS. (Fried.) \$

Wash very carefully, and dry with a linen cloth. Lard with narrow strips of fat salt pork, set closely together. Use for this purpose a larding-needle. Lay the sweet-breads in a clean, hot frying pan, which has been well buttered or greased, and cook to a fine brown, turning frequently until the pork is crisp.

SWEET-BREADS. (Broiled.) \$

Parboil, rub them well with butter, and broil on a clean gridiron. Turn frequently, and now and then roll over in a plate containing some hot melted butter. This will prevent them from getting too dry and hard.

SWEET-BREADS. (Stewed.) \$

When you have washed them, and removed all bits of skin and fatty matter, cover with cold water, and heat to a boil. Pour off the hot water, and cover with cold until the sweet-

breads are firm. If you desire to have them very tich, fard as for frying before you put in the second water. They are more delicate, however, if the pork be left out. Stew in a very little water the second time. When they are tender, add for each sweet-bread a heaping teaspoonful of butter, and a little chopped parsley, with pepper, and salt, and a little cream. Let them simmer in this gravy for five minutes, then take them up. Send to table in a covered dish, with the gravy poured over them.

If you lard the sweet-breads, substitute for the cream in the gravy a glass of good wine. In this case, take the sweet-breads out before it is put into the gravy. Boil up once and pour over them.

MINCED VEAL.

Take the remains of a cold roast of veal fillet, shoulder or breast, and cut all the meat from the bones. Put the latter, with the outside slices and the gristly pieces, into a saucepan, with a cup of cold water, some sweet herbs, pepper, and salt. If you have a bit of bacon convenient, cr a ham-bone, add this and omit the salt. Stew all together for an hour, then strain, thicken with flour, return to the fire, and boil five minutes longer, stirring in a tablespoonful of butter.

Meanwhile, mince the cold veal, and when the gravy is ready put this in a little at a time. Let it almost boil, when add two tablespoonfuls of cream, or three of milk, stirring all the while. Lastly, squeeze in the juice of a lemon, and a moment later half a glass of sherry or Maderia wine.

The mince-meat should be dry enough to heap into a shape in a flat dish or chafing-dish. Lay triangles of buttered toast about the base of the mound, and on the top a poached egg.

The remains of cold roast beef treated in this manner, substituting for the toast balls of mashed *potato*, will make a neat and palatable dish.

Sen

Soa blood of bre shallo and, i melte In ord narrow the bl enlarg or ske and ro afterw

Slice into do it well pepper ful Wo an hour browner juice a dish.

Roa

At the

Send around spinach or stewed tomatoes with minced veal; scraped horseradish steeped in vinegar with the beef.

CALF'S LIVER (Roasted).

Soak the liver in salt and water an hour to draw out the blood. Wipe perfectly dry, and stuff with a forcemeat made of bread-crumbs, two slices of fat salt pork, chopped small, a shallot, pepper, salt, and nutmeg; sweet marjoram and thymel and, if you choose, a little sage. Moisten this with butter melted in a very little hot water, and two raw eggs, well beaten. In order to get this into the liver, make an incision with a narrow sharp knife, and without enlarging the aperture where the blade entered, move the point dexterously to and fro, to enlarge the cavity inside. Stuff this full of the forcemeat, sew or skewer up the outer orifice; lard with strips of salt pork, and roast for an hour, basting twice with butter and water, afterward with the gravy in the dripping-pan. Pour the gravy over the liver when done.

Roasted liver is very good cold, cut into slices like tongue.

CALF'S LIVER. (Stewed.)

Slice the liver and lay in salt and water a our. Then cut into dice and put over the fire, with enough cold water to cover it well. Cover and stew steadily for an hour, when add salt, pepper, a little mace, sweet marjoram, parsley, and a teaspoonful Worcestershire sauce. Stew again steadily, not fast, for half an hour longer, when put in a tablespoonful of butter, two of browned flour—wet with cold water, a tablespoonful of femonjuice and one of currant jelly. Boil five minutes longer, and dish. A little wine is an improvement.

PORK.

At the South, where, in spite of the warm climate, the consumption of pork is double that of the North, the full-grown

e more ry little or each

little
n. Let
em up.
d over

in the breads I pour

er or atter, epan, salt. I this rain, outes

y is then all

red red

ubeat

hog is seldom represented by any of his parts at the table fresh or pickled, unless it be during killing-time; then fresh spare-ribs, chine, and steak, with other succulent bits, are wel come upon the choicest bills of fare. The rest of the animal -ham, shoulders, and middlings-is consigned to the pack ing-barrel, and ultimately to the smoke-house. But, in cool weather, "shoat"—i. e., pig under six months of age—is abun dantly displayed in market, and highly esteemed by all classes. The meat is fine and sweet, and, unless too fat, nearly as deli. cate as that of chicken-a very different looking and tasting dish from the gross, oleaginous joint and "chunks" offered for sale in many other regions as "nice young pork." Those of my readers who can command "shoat" are to be heartily con-Those whose butchers dispense only portions of the mature porker will do well, in my opinion, if they rarely admit him to their families before he has been salted, and been thereby purged of many unwholesome properties. stomachs, save those of out-door laborers, can digest the fresh meat of a two or three, or even one year old hog. This is the truthful, but, to unaccustomed ears, offensive name for him at the South and West, where his qualities and habits are best known.

The parts of a properly dissected hog are the hams, shoulders, griskin or chine, the loin, middlings, spare-ribs, head, feet, liver, and haslet. The choice portions are hams, shoulders, and, for roasting, the loin. All hogs should be kept up and well fed for three weeks, at least, before they are killed; their styes be frequently cleaned, and furnished with abundance of water, renewed every day. Sir Grunter would be a more cleanly creature if he were allowed more extensive water privileges. If it were possible—and in the country this may sometimes be done—to build his pen on the bank of a running stream, he would specdily redeem his character from the stain cast upon it by the popular verdict, and the superior quality of the meat repay the thoughtful kindness of his owner

It i swi ani of t cep the mai that SCO in n acti hav decl of fl all, porl and. Rea sant and the heal of h

> hour shou more of pe able,

soph

large Score he table

en fresh

are wel

e anima!

he pack in cool

is abun-

classes.

tasting ered for

hose of

ily con-

ions of

rarely

d been

e fresh

is the

him at

e best

hams.

e-ribs,

hams,

e kept

illed;

abun-

be a

water may

run-

n the

erior

vner

Few

It is a disgrace to humanity, hardly second to the barbarities of swill-milk manufactories, this compulsory filth of any domestic animal. Those who, like myself, have been loathing witnesses of the pig-pens upon the premises of well-to-do farmers—the receptacle of the vilest slops and offal, never cleaned except during the yearly removal of manure from barn-yard to field-cannot marvel at the growing prejudice against pork in all its varieties that pervades our best classes. We feed the hog with the offscourings (this is literal) of house, garden, and table; bed him in mire, and swell him with acetous fermentation, not to say active decomposition, and then abuse him for being what we have made him. I am persuaded-and wiser people than I declare-that hog-scrofula and cholera, and the rest of the train of fleshy ills that are the terror of pork-raisers, have, one and all, their root in this unseemly inhumanity. Eschew fresh pork we may, but we cannot dispense with hams, shoulders, and, most valuable of all to the cook, lard and pickled pork. Real sausage, porcine and home-made, is still sweet and pleasant to the unpampered palate; and of roast pig, the gentlest and most genial of English essayists did not disdain to become the eulogist. In memory of his usefulness, in belief of the healthfulness which should be his birthright, and the safeguard of his consumers, let us treat Bristle well-I do not say philosophically, but sensibly and kindly.

A pig should not be allowed to eat anything for twenty-four hours before he is killed. After he is butchered, great care should be exercised to keep the pork from tainting; it spoils more readily, when fresh, than any other meat. Cook all kinds of pork thoroughly. When underdone it is not only unpalatable, but exceedingly unwholesome.

ROAST LEG OF PORK.

One weighing about seven pounds is enough, even for a large family. If the pig is young, the leg will be even smaller. Score the skin in squares, or parallel lines running from side

to side, for the convenience of the carver. Put it down to roast with a very little water in the pan below. Heat gradually until the fat begins to ooze from the meat, when quicken the fire to a red, steady glow. Baste only with its own gravy, and do this often, that the skin may not be hard or tough. When done take it up, skim the gravy thoroughly, put in half a cup of boiling water, thicken with brown flour, add pepper, salt, and the juice of a lemon, and serve in a boat.

to

th

W

bo

qı

kr:

th.

SC

the wa

off

clo

to

tak

the

nex

sid

col

be

tru

oni

rael

hali ingi

moi

egg:

him

und

proj

I

LOIN OF PORK.

Cook as you would a leg, allowing twenty minutes to a pound in roasting. This is a good rule for fresh pork, the meat being coarser and of closer grain than are more delicate meats.

A shoulder is roasted in the same way.

ROAST SPARE-RIB.

When first put down to the fire, cover with a greased paper until it is half done. Remove it then, and dredge with flour. A few minutes later, baste once with butter, and afterward, every little while, with its own gravy. This is necessary, the spare rib being a very dry piece. Just before you take it up, strew over the surface thickly with fine bread-crumbs seasoned with powdered sage, pepper, and salt, and a small onion minced into almost invisible bits. Let it cook five minutes and baste once more with butter. Skim the gravy, add a half-cupful of hot water, thicken with brown flour, squeeze in the juice of a lemon, strain, and pour over the meat in the dish.

Send tomato catsup around with it, or if you prefer, put a liberal spoonful in the gravy, after it is strained.

ROAST CHINE.

A chine is treated precisely as is the spare-rib, except that the strip of skin running along the back is scored closely. If you wish, you can omit the bread-crumb crust, the onion and sage. In carving, cut thin horizontal slices from the ribs.

Chine is best cold. The meat next the ribs is delicious when scraped off and made into sandwiches, or laid upon buttered toast.

ROAST PIG.

A month-old pig, if he be well-grown and plump, is best for this purpose. It is hardly possible that any lady housekeeper will ever be called upon to do the butcher's work upon the bodies of full-grown hogs, or even "shoat"—a task that requires the use of hatchet or cleaver. It is well that she should know how to clean and dress the baby pig, which is not larger than a Thanksgiving turkey.

As soon as it is really cold, make ready a large boiler of scalding water. Lay the pig in cold water for fifteen minutes; then, holding it by the hind leg, plunge it into the boiling water, and shake it about violently until you can pull the hair off by the handful. Take it out, wipe it dry, and with a crash cloth or whisk broom rub the hair off, brushing from the tail to the head, until the skin is perfectly clean. Cut it open, take out the entrails, and wash very thoroughly with cold water, then with soda and water, to remove any unpleasant odor; next with salt and water. Rinse with fair water and wipe inside. Then wrap in a wet cloth, and keep this saturated with cold water until you are ready to stuff it. If these directions be followed implicitly, the pig will be fair and white, as if intrusted to a professional butcher.

For stuffing, take a cupful of bread-crumbs, half a chopped onion, two teaspoonfuls powdered sage, three tablespoonfuls raelted butter, a saltspoonful of pepper, half a grated nutmeg, half a teaspoonful of salt, two well-beaten eggs. Mix all these ingredients, except the egg, together, incorporating them well; moisten with half a cup of warm water (or milk), beat in the eggs, and stuff the pig into his natural size and shape. Sew him up, and bend his fore-feet backward, his hind-feet forward, under and close to the body, and skewering them into the proper position. Dry it well, and dredge with flour. Put it

a pound at being ts.

down to

v. Heat

at, when with its

be hard

roughly,

brown

serve in

I paper I flour. Erward, Try, the E it up, asoned minced I baste oful of e of a

put a

that
If
and
tibs.

to roast with a little hot water, slightly salted, in the dripping-pan. Baste with butter and water three times, as the pig gradually warms, afterward with the dripping. When it begins to smoke or steam, rub it over, every five minutes or so, with a cloth dipped in melted butter. Do not omit this precaution if you would have the skin tender and soft after it begins to brown. A month-old pig will require about an hour and three quarters or two hours—sometimes longer—to roast, if the fire be brisk and steady.

Should you or your guests dislike onion, prepare your stuffing without it. The following is a good receipt for rich and savory fore-meat for a pig:—

One cup of bread-crumbs, an ounce of suet, a bunch of parsley minced fine, teaspoonful of powdered sage, pepper, salt, and nutmeg, a little thyme, half a glass Madeira or sherry, juice of a lemon, two tablespoonfuls melted butter, a cup of oysterliquor, and two well-beaten eggs. For a Christmas pig, it is worth one's while to take the trouble to prepare this stuffing.

aı

W

30

ar ov

th

sa

the

on

or

usi

froi

an :

the cov

If your pig is large, you can cut off his head and split him down the back before sending to table. Do this with a sharp knife, and lay the backs together. But it is a pity! I have before me now the vision of a pig I once saw served whole on the table of a friend, that forbids me ever to mutilate the innocent before the guests have a chance to feast their eyes upon the goodly picture. He was done to a turn—a rich, even brown, without a seam or crack from head to tail, and he knelt in a bed of deep-green parsley, alternately with bunches of whitish-green celery tops (the inner and tender leaves); a garland of the same was about his neck, and in his mouth was a tuft of white cauliflower, surrounded by a setting of curled parsley. Very simple, you see; but I never beheld a more ornamental roast.

Skini your gravy well; add a little hot water, thicken with brown flour, boil up once, strain, and, when you have added rippingthe pig t begins so, with caution egins to d three

r stuffch and

the fire

nch of er, salt, r, juice oysterg, it is ing.

sharp
have
le on
the
e the
eyes
ich,
nd he
nches

s); a n was urled more

with dded half a glass of wine and half the juice of a lemon, serve in a tureen.

In carving the pig, cut off his head first; then split down the back, take off hams and shoulders, and separate the ribs. Serve some of the dressing to each person.

I have been thus minute in describing the preparation of this holiday dish, because it is erroneously considered a difficult task. Any cook with a moderate degree of judgment and experience can undertake it with a reasonable expectation of success.

PORK STEAKS.

Those from the loin are best, but they can be cut from the neck. Remove the skin and trim neatly. Season with pepper and salt, and broil over a clear fire. Some excellent housewives broil without seasoning, adding pepper, salt, a pinch of sage, another of minced onion, and a lump of butter after they are put into the hot dish. Then cover closely and set in the oven for five minutes, until the aroma of the condiments flavors the meat. Try this method. You can cook spare-rib in the same manner.

PORK CHOPS.

Remove the skin, trim them, and dip first in beaten egg, then in cracker-crumbs seasoned with salt, pepper, minced onion, and a little sage. Fry in hot lard or drippings twenty or thirty minutes, turning often. The gravy of this dish is usually too rich or fat to accompany the meat.

Pork cutlets are cooked in like manner. Send apple-sauce to the table with them, and season with tomato catsup.

STEWED PORK.

Take some tolerably lean slices from the leg, or bits left from trimming the various pieces into shape. Cut into dice an inch square, put into a pot with enough cold water to cover them, and stew gently for three quarters of an hour, closely covered. Meanwhile parboil half a dozen Irish potatoes, cut in thick slices, in another vessel. When the pork has stewed the allotted time, drain off the water from these and add to the meat. Season with pepper, salt, a minced shallot, a spoonful of pungent catsup, and a bunch of aromatic herbs. Cover again, and stew twenty minutes longer, or until the meat is tender throughout.

If your meat be not too fat, this stew will be very good, especially on a cold day.

V

y fo

ta

n

CI

th

sh

lig

to

on

wa

ou

the

an

fro

the

bo

dis

it, a r

You can stew cutlets in the same way.

Pig's HEAD (Roasted).

Take the head of a half-grown pig; clean and split it, taking out the brains and setting these aside in a cool place. Parboil the head in salted water, drain off this, wipe the head dry, and wash all over with beaten egg; dredge thickly with bread-crumbs, seasoned with pepper, sage, and onion, and roast, basting twice with butter and water; then with the liquor in which the head was boiled; at last with the gravy that runs from the meat. Wash the brains in several waters until they are white; beat to a smooth paste, add one-quarter part fine bread-crumbs, pepper, and salt; make into balls, binding with a beaten egg; roll in flour and fry in hot fat to a light brown. Arrange about the head when it is dished. Skim the gravy left in the dripping-pan, thicken with brown flour, add the juice of a lemon, and boil up once. Pour it over the head.

·HEAD-CHEESE (or Souse).

This is made of the head, ears, and tongue. Boil them in salted water until very tender. Strip the meat from the bones and chop fine. Season with salt, pepper, sage, sweet marjoram, a little powdered cloves, and half a cup of strong vinegar. Mix all together thoroughly, taste to see that it is flavored sufficiently, remembering that the spice tends to keep it, and pack hard in moulds or bowls, interspersing the layers with bits of the tongue cut in oblongs, squares, and triangles not

less than an inch in length. Press down and keep the meat in shape by putting a plate on the top of each mould (first wetting the plate) and a weight upon this. In two days the cheese will be ready for use. Turn out from the shapes as you wish to use it; or, should you desire to keep it for several weeks, take the cheese from the moulds and immerse in cold vinegar in stone jars. This will preserve it admirably, and you have only to pare away the outside, should it be too acid for your taste.

This is generally eaten cold for tea, with vinegar and mustard; but it is very nice cut in slices, seasoned slightly with mustard, and warmed in a frying-pan with enough butter to prevent burning. Or, you may dip in beaten egg, then cracker-crumbs, and fry for breakfast.

If the tongue is arranged judiciously, the slices will be prettily marbled.

PORK POT-PIE.

You can make this of lean pork cut from any part of the pig, but the chine is best. Crack the bones well, and cut up the chine into riblettes two inches long. Line your pot, which should be round at the bottom and well greased, with a good light paste; put in the meat, then a layer of parboiled potatoes, split in half, seasoning with pepper and salt as you go on. When the pot is nearly full, pour in a quart or cold water and put on the upper crust, cutting a small round hole out of the middle, through which you can add hot water should the gravy boil away too fast. Slips of paste may also be strewed among the meat and potatoes. Put on the pot lid, and boil from one hour and a half to two hours. When done, remove the upper crust carefully, turn out the meat and gravy into a bowl, that you may get at the lower. Lay this upon a hot dish, put the meat, etc., in order upon it, pour the gravy over it, and cover with the top crust. This can be browned with a red-hot shovel, or oven-lid.

stewed add to spoon-Cover neat is

good,

lit it, place. head with and in the gravy aters

arter
calls,
to a
Skim
lour,
the

n in ones am, gar. eled and with not

SAUSAGE.

6	lbs. lean	fresh	pork.
3	" fat	"	"
12	teaspoon	fuls p	owdered sage.
6	·u	h	olack pepper.
6	"	salt.	
2	66	-	owdered mace.
2	66	P	" cloves
-			CIUVES

I grated nutmeg.

Grind the meat, fat and lean, in a sausage-mill, or chop it very fine. The mill is better, and the grinding does not occupy one-tenth of the time that chopping does, to say nothing of the labor. One can be bought for three or four dollars, and will repay the purchaser. Mix the seasoning in with your hands, taste, to be sure all is right, and pack down in stone jars, pouring melted lard on top. Another good was of preserving them is, to make long narrow bags of stout muslin, large enough to contain, each, enough sausage for a family dish. Fill these with the meat, dip in melted lard, and hang from the beams of the cellar.

be

th

he

tal

SW

me

to

up

Th

and

lik

is t

It i

fied out

If you wish to pack in the intestines of the hog, they should be carefully prepared as follows: Empty them, cut them in lengths, and lay for two days in alt and water. Turn them inside out, and lay in soak one day longer. Scrape them, rinse well in soda and water, wipe, and blow into one end, having tied up the other with a bit of twine. If they are whole and clear, stuff with the meat; tie up and hang in the store-room or cellar.

These are fried in the cases, in a clean, dry frying-pan, until brown. If you have the sausage-meat in bulk, make into small, round flat cakes, and fry in the same way. Some dip in egg and pounded cracker—others roll in flour before cooking. Their own fat will cook them. Send to table dry and hot, but do not let there fry hard. When one side is done,

turn the other. The fire should be very brisk. Ten minutes, or twelve at the outside, is long enough to cook them.

BOLOGNA SAUSAGE (Cooked).

2 lbs. lean beef.

2 " " veal.

2 " " pork.

" fat salt pork-not smoked.

I lb. beef suet.

10 teaspoonfuls powdered sage.

4 lbs. marjoram, parsley, savory, and thyme-mixed.

2 teaspoonfuls cayenne pepper, and the same of black.

r grated nutmeg.

1 teaspoonful cloves.

I minced onion.

Salt to taste.

Chop or grind the meat and suet; season, and stuff into beef-skins; tie these up; prick each in several places to allow the escape of the steam; put into hot—not boiling water, and heat gradually to the boiling-point. Cook slowly for one hour, take out the skins and lay them to dry in the sun, upon clean, sweet straw or hay. Rub the outside of the skins with oil or melted butter, and hang in a cool, dry cellar. If you mean to keep it more than a week, rub pepper or powdered ginger upon the outside. You can wash it off before sending to table. This is eaten without further cooking. Cut in round slices, and lay sliced lemon around the edge of the dish, as many like to squeeze a few drops upon the sausage before eating.

LARD.

Every housekeeper knows how unfit for really nice cooking is the pressed lard sold in stores as the "best and cheapest." It is close and tough, melts slowly, and is sometimes diversified by fibrous lumps. And even when lard has been "tried out" by the usual process, it is often mixed with so much

chop it occupy ling of ad will hands, e jars,

large dish. from

erving

they
i, cut
Turn
crape
one
they
ig in

into dip ookand one, water as to remind us unpleasantly that it is bought by weight.

The best way of preparing the "leaf lard," as it is called, is to skin it carefully, wash, and let it drain; then put it, cut into bits, into a large tin kettle or bucket, and set this in a pot of boiling water. Stir from time to time until it is melted; throw in a very little salt, to make the sediment settle; and when it is hot—(it should not boil fast at any time, but simmer gently until clear)—strain through a coarse cloth into jars. Do not squeeze the cloth so long as the clear fat will run through, and when you do, press the refuse into a different vessel, to be used for commoner purposes than the other.

Most of the lard in general use is, however, made from the fatty portions of pork lying next the skin of the hog, and are left for this purpose by the butcher. Scrape from the rind, and cut all into dice. Fill a large pot, putting in a teacupful of water to prevent scorching, and melt very slowly, stirring every few minutes. Simmer until there remains nothing of the meat but fibrous bits. Remove these carefully with a perforated skimmer; throw in a little salt, to settle the fat, and when it is clear, strain through a fine cullender, a sieve, or a coarse cloth. Dip the latter in boiling water, should it become clogged by the cooling lard. Observe the directions about squeezing the strainer. If your family is small, bear in mind that lard keeps longer in small than large vessels. Set away the jars, closely covered, in a cool, dry cellar or store-room.

In trying out lard, the chief danger is of burning. Simmer gently over a steady fire, and give it your whole attention until it is done. A moment's neglect will ruin all. Stir very often—almost constantly at the last—and from the bottom, until the salt is thrown in to settle it, when withdraw to a less hot part of the fire. Bladders tied over lard jars are the best protection; next to the paper, and outside of this, cloths dipped in melted grease.

Clean a cold water move the while it is with cold shape of mas feast

Hams, the hog w soon as m moderate hours afte severe end

Put into ming off th it lie for a This is i

use.

Soak in coarse cloth

BRAWN.

Pig's head weighing 6 lbs.

r lb. lean beef.

r teaspoonfui salt.

½ teaspoonful pepper (black or white).

½ teaspoonful cayenne pepper.

1/2 teaspoonful mace.

A pinch of cloves.

A small onion minced very fine.

Clean and wash the head, and stew with the beef in enough cold water to cover. When the bones will slip out easily, remove them, after draining off the liquor. Chop the meat finely while it is hot, season, and pour all into a mould, wet inside with cold water. If you can have a tin mould made in the shape of a boar's head, your brawn will look well at a Christmas feast.

To PICKLE PORK.

Hams, shoulders, chines, and "middlings," are the parts of the hog which are usually pickled. This should be done as soon as may be after the meat is fairly cold—especially in moderate weather. When you can pack down pork twenty-four hours after butchering, it is best to do so, unless the cold be severe enough to preserve it longer

41/2 lbs. salt.

I lb. brown sugar.

1 oz. saltpetre in 3 gallons of water.

Put into a large saucepan and boil for half an hour, skimming off the scum. When cold, pour over the meat, and let it lie for a few days.

This is intended to corn a small quantity of meat for family use.

BOILED HAM.

Soak in water over night. Next morning wash hard with a coarse cloth or stiff brush, and put on to boil with plenty of

E

tiı

pa

wi

th

m

sp

aε

be

bei

dri

to

bbi

wit

the

for

mil

bro

a li

is s

the

7

of c

cold water. Allow a quarter of an hour to each pound in cooking, and do not boil too fast. Do not remove the skin until cold; it will come off easily and cleanly then, and the juices are better preserved than when it is stripped hot. Send to table with dots of pepper or dry mustard on the top, a tuft of fringed paper twisted about the shank, and garnish with parsley.

Cut very thin in carving.

GLAZED HAM. 1

Brush the ham—a cold boiled one, from which the skin has been taken—well, all over with beaten egg. To a cup of powdered cracker allow enough rich milk or cream to make into a thick paste, salt, and work in a teaspoonful of melted butter. Spread this evenly a quarter of an inch thick over the ham, and set to brown in a moderate oven.

STEAMED HAM.

This is by far the best way of cooking a ham. Lay in cold water for twelve hours; wash very thoroughly, rubbing with a stiff brush, to dislodge the salt and smoke on the outside. Put into a steamer, cover closely, and set it over a pot of boiling water. Allow at least twenty minutes to a pound. Keep the water at a hard boil.

If you serve ham hot, skin, and immediately strew thickly with cracker or bread-crumbs, to prevent the waste of the essence. Put a frill of paper about the knuckle.

Send around cabbage or other green vegetables with it.

BAKED HAM.

Soak for twelve hours. Trim away the rusty part from the under side and edges, wipe very dry, cover the bottom with a paste made of flour and hot water, and lay it upside down in the dripping-pan, with enough water to keep it from burning. Bake five hours, or allow fully twenty-five minutes to a pound

Baste now and then, to prevent the crust from cracking and scaling off. When done, peal off this and the skin, and glaze as you would a cold ham.

Put cut paper about the knuckle, and garnish with parlsey and sliced red beet—pickled.

ROAST HAM.

Soak for two days in lukewarm water, changing at least six times a day. Take it out, wash very well, scrubbing the under part hard, and trimming away the black and rusty edges. Skin with care, lest you mangle the meat and spoil the symmetry of the shape. Lay in a dish and sponge with a cloth dipped in a mixture of wine, vinegar, sugar, and mustard-about a tablespoonful of white sugar, a saltspoonful of made mustard, and a glass of wine to half a gill of vinegar. Do this at intervals of an hour, washing every part of the ham well, all day and until bed-time. Renew the process next morning until six hours before you need the meat. Put it upon the spit or in the dripping-pan, with a cup of hot water to prevent burning. Add to the mixture—or what is left of it in the dish—a cupful of bbiling water. Keep this on the stove and baste continually with it until the liquor flows freely from the ham as it cooks. then substitute the gravy. When done (you must test with a fork), cover with cracker-crumbs, worked to a paste with milk, butter, and a beaten egg, and return to the oven to brown.

Skim the gravy; add a glass of good wine, a tablespoonful of catsup,—walnut, if you have it,—the juice of a lemon, and a little nutmeg. Boil up, and send to table in a boat.

Troublesome as the mode of cooking it may seem, roast ham is so delicious—especially when cold—as fully to recompense the housekeeper who may be tempted to try it.

BROILED HAM.

Cut in slices. Wash well. and soak in scalding water in a

skin has
of powke into a
butter.
am, and

pound in

the skin

, and the

ot. Send

he top, a


rnish with


in cold with a de. Put boiling cep the

thickly of the

it.

from with own in trning.





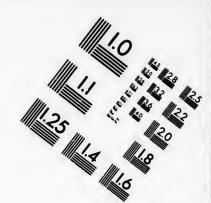
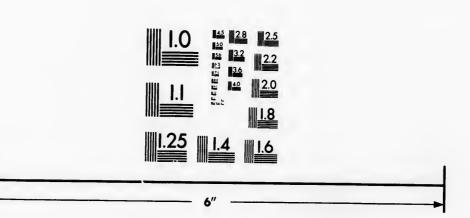


IMAGE EVALUATION TEST TARGET (MT-3)



Photographic Sciences Corporation

23 WEST MAIN STREET WEBSTER, N.Y. 14580 (716) 872-4503 STIME STATE OF THE STATE OF THE

covered vessel for half an hour. Pour off the water and add more boiling water. Wipe dry when the ham has stood half an hour in the second water, and lay in cold for five minutes. Wipe again and broil over (or under) a clear fire.

Cold boiled ham, that is not too much done, is better for broiling than raw. Pepper before serving.

bo

gr

no a i

wł

ab

an

or

an

gra

be

is l

thi

cru

per

use ven

size

bes

pie.

C

qui

don

in th

they will

BARBECUED HAM. I

If your ham is raw, soak as above directed; then lay the slices flat in a frying-pan; pepper each and lay upon it a quarter of a teaspoonful of made mustard. Pour about them some vinegar, allowing half a teaspoonful to each slice. Fry quickly and turn over. When done to a fine brown, transfer to a hot dish; add to the gravy in the pan half a glass of wine and a very small teaspoonful of white sugar. Boil up and pour over the meat.

Underdone ham is nice barbec jed.

FRIED IIAM.

If raw, soak as for broiling. Cook in a hot frying-pan turning often until done. Serve with or without gravy, as you please. In some parts of the country it is customary to take the meat first from the pan, and add to the gravy a little cream, then thicken with flour. Boil up once and pour over the ham. A little chopped parsley is a pleasant addition to this gravy.

HAM SAFDWICHES.

Cut some slices of bread in 2 neat shape, and trim off the crust, unless it is very tender. Butter them and lay between every two some thin slices of cold boiled ham. Spread the meat with a little mustard if you like.

Ground ham makes delicious sandwiches. Cut the bread very thin, and butter well. Put in a good layer of ham, and press the two sides of the sandwiches firmly, but gently, together. Then roll lengthwise, and pile in a plate or basket

and add tood half for five ear fire.

lay the pon it a put them ce. Fry transfer s of wine and pour

ving-pan
v, as you
v to take
a little
our over
ition to

off the etween ad the

HAM AND CHICKEN SANDWICHLA

Mince some cold roast chicken, and a like quantity of cold boiled ham. Put the mixture into a saucepan, with enough gravy—chicken or veal—to make a soft paste. If you have no gravy, use a little hot water, a few spoonfuls of cream, and a fair lump of butter. Season with pepper to your taste. Stir while it heats almost to boiling, working it very smooth. In about five minutes after it begins to smoke, take from the fire and spread in a dish to cool. With a good-sized cake-cutter, or a plain thin-edged tumbler, cut some rounds of cold bread, and butter one side of each. Sprinkle the buttered sides with grated cheese, and, when the chicken is cold, put a layer between these.

These sandwiches are simple and very good.

HAM AND CHICKEN PIE.

Cut up and parboil a tender young chicken—a year old one is best. Line a deep dish with a good pie-crust. Cut some thin slices of cold boiled ham, and spread a layer next the crust; then arrange pieces of fowl upon the ham. Cover this, in turn, with slices of hard-boiled eggs, buttered and peppered. Proceed in this order until your materials are used up. Then pour in enough veal or chicken gravy to prevent dryness. Unless you have put in too much water for the size of the fowl, the liquor in which the chicken was boiled is best for this purpose. Bake one hour and a quarter for a large pie.

HAM AND EGGS.

Cut your slices of ham of a uniform size and shape. Fry quickly, and take them out of the pan as soon as they are done. Have the eggs ready, and drop them, one at a time, in the hissing fat. Have a large pan for this purpose, that they may not touch and run together. In three minutes they will be done. The meat should be kept hot, and when the

eggs are ready, lay one upon each slice of ham, which should have been cut the proper size for this. Do not use the gravy.

PORK AND BEANS.

Parboil a piece of the middling of salt pork, and score the skin. Allow a pound to a quart of dried beans, which must be soaked over night in lukewarm water. Change this twice for more and warmer water, and in the morning put them on to boil in cold. When they are soft, drain off the liquor, put the beans in a deep dish, and half-bury the pork in the middle adding a very little warm water. Bake a nice brown.

This is a favorite dish with New England farmers and many others. Although old-fashioned, it still makes its weekly appear ance upon the tables of hundreds of well-to-do families.

PORK AND PEAS PUDDING.

Soak the pork, which should not be a fat piece, over night in cold water; and in another pan a quart of dried split peas. In the morning put on the peas to boil slowly until tender. Drain and rub through a cullender; season with pepper and salt, and mix with them two tablespoonfuls of butter and two beaten eggs. Beat all well together. Have ready a floured pudding-cloth, and put the pudding into it. Tie it up, leaving room for swelling; put on in warm, not hot water, with the pork, and boil them together an hour. Lay the pork in the centre of the dish, turn out the pudding, slice and arrange about the meat.

GAME.

VENISON.

HAUNCH OF VENISON.

If the outside be hard, wash off with lukewarm water; then rub all over with fresh butter or lard. Cover it on the top

and inc par in 1 a 1 and mea the Abo and pass to a clar dred be a arou

raw
a procaye
quan
have
curra
and t

Th of an

The pand to get dr

h should he gravy.

core the ch must his twice em on to put the middle

d many appear s.

r night it peas. tender. er and doured eaving th the in the trange

then e top

and sides with a thick paste of flour and water, nearly half an inch thick. Lay upon this a large sheet of thin white wrappingpaper well buttered, and above this thick foolscap. Keep all in place by greased pack-thread; then put down to roast with a little water in the dripping-pan. Let the fire be steady and strong. Pour a few ladlefuls of butter and water over the meat now and then, to prevent the paper from scorching. If the haunch is large, it will take at least five hours to roast. About half an hour before you take it up, remove the papers and paste and test with a skewer to see if it is done. If this passes easily to the bone through the thickest part, set it down to a more moderate fire and baste every few minutes with claret wine and melted butter. At the last, baste with butter, dredge with flour to make a light froth, and dish. It should be a fine brown by this time. Twist a frill of fringed paper around the knuckle.

For gravy, put into a saucepan a pound or so of scraps of raw venison left from trimming the haunch, a quart of water, a pinch of cloves, a few blades of mace, half a nutmeg, cayenne and salt to taste. Stew slowly to one-half the original quantity. Skim, strain, and return to the saucepan when you have rinsed it with hot water. Add three tablespoonfuls of currant jelly, a glass of claret, two tablespoonfuls of butter, and thicken with browned flour. Send to table in a tureen.

Send around currant jelly with venison always.

NECK.

This is roasted precisely as is the haunch, allowing a quarter of an hour to a pound.

SHOULDER.

This is also a roasting-piece, but may be cooked without the paste and paper. Baste often with butter and water, and toward the last, with claret and butter. Do not let it get dry for an instant.

To STEW A SHOULDER.

Extract the bones through the under-side. Make a stuffing of several slices of fat mutton, minced fine and seasoned smartly with cayenne, salt, allspice, and wine, and fill the holes from which the bones were taken. Bind firmly in shape with broad tape. Put in a large saucepan with a pint of gravy made from the refuse bits of venison, add a glass of Madeira or port wine, and a little black pepper. Cover tightly and stew very slowly three or four hours, according to the size. It should be very tender. Remove the tapes with care; dish, and when you have strained the gravy, pour over the meat.

This is a most savory dish.

VENISON STEAKS. I

These are taken from the neck or haunch. Have your gridiron well buttered, and fire clear and hot. Lay the steaks on the bars and broil rapidly, turning often, not to lose a drop of juice. They will take three or four minutes longer to broil than beef-steaks. Have ready in a hot chafing-dish a piece of butter the size of an egg for each pound of venison, a pinch of salt, a little pepper, a tablespoonful currant-jelly for each pound, and a glass of wine for every four pounds. This should be liquid, and warmed by the boiling water under the dish by the time the steaks are done to a turn. If you have no chafing-dish, heat in a sauce-pan. Lay each steak in the mixture singly, and turn over twice. Cover closely and let all heat together, with fresh hot water beneath—unless your lamp is burning-for five minutes before serving. If you serve in an ordinary dish, cover and set in the oven for the same time.

VENISON CUTLETS. .

Trim the cutlets nicely, and make gravy of the refuse bits in the proportion of a cup of cold water to half a pound of venison. Put in bones, scraps of fat, etc., and set on in a sauce-

pan i of fa iligh strain few p or fiv Scatt layer the p in all not h and l butte quick dryin the g done to the jelly, half a well a hot d fat or

The should faction bones with a button three return roast,

after

stuffing seasoned the holes ape with of gravy Madeira thly and the size. The; dish, meat.

ve your
e steaks
e a drop
to broil
piece of
a pinch
for each
s should
dish by
have no
the mixl let all
our lamp

e bits in of venisauce-

ve in an ime.

pan to stew while you make ready the cutlets. Lard with slips of fat salt pork a quarter of an inch apart, and projecting slightly on either side. When the gravy has stewed an hour, strain and let it cool. Lay the cutlets in a saucepan, with a few pieces of young onion on each. Allow one onion to four or five pounds. It should not be flavored strongly with this. Scatter also a little minced parsley and thyme between the layers of meat, with pepper, and a very little grated nutmeg. the pork lardoons will salt sufficiently. When you have put in all your meat, pour in the gravy, which should be warmnot hot. Stew steadily twenty minutes, take up the cutlets and lay in a frying-pan in which you have heated just enough butter to prevent them from burning. Fry five minutes very quickly, turning the cutlets over and over to brown, without drying them. Lay in order in a chafing-dish, and have ready the gravy to pour over them without delay. This should be done by straining the liquor left in the saucepan and returning to the fire, with the addition of a tablespoonful of currantjelly, a teaspoonful Worcestershire or other piquant sauce, and half a glass of wine. Thicken with browned flour, boil up well and pour over the cutlets. Let all stand together in a hot dish five minutes before serving. Venison which is not fat or juicy enough for roasting makes a relishable dish cooked after this receipt.

HASHED VENISON. ‡

The remains of cold roast venison—especially a stuffed shoulder—may be used for this dish, and will give great satisfaction to cook and consumers. Slice the meat from the bones. Put these with the fat and other scraps in a saucepan, with a large teacupful of cold water, a small onion—one of the button kind, minced, parsley and thyme, pepper and salt, and three or four whole cloves. Stew for an hour. Strain and return to the saucepan, with whatever gravy was left from the roast, a tablespoonful currant jelly, one of tomato or mush-

room catsup, a teaspoonful of anchovy sauce, and a little browned flour. Boil for three minutes; lay in the venison, cut into slices about an inch long, and let all heat over the fire for eight minutes, but do not allow the hash to boil. Stir frequently, and when it is smoking hot, turn into a deep covered dish.

VENISON PASTY. 1

d

0

aı

th

th

kn

WC

lig

ou

ne

Ha

cal

ade

a t

the

wit

del

size

This is a name dear to the heart of the Englishman since the days when Friar Tuck feasted the disguised Cœur de Lion upon it in the depths of Sherwood Forest, until the present generation. In this country it is comparatively little known; but I recommend it to those who have never yet been able to make venison "tolerably eatable."

Almost any part of the dear can be used for the purpose but the neck and shoulders are generally preferred.

Cut the raw venison from the bones, and set aside these, with the skin, fat and refuse bits, for gravy. Put them into a saucepan with shallot, pepper, salt, nutmeg and sweet herbs, cover well with cold water, and set on to boil. Meanwhile, cut the better and fairer pieces of meat into squares an inch long, and cook in another saucepan until three-quarters done. Line a deep dish with good puff-paste. That for the lid should be made after the receipt appended to this. Put in the squares of venison, season with pepper, salt, and butter, and put in half a cupful of the liquor in which the meat was stewed, to keep it from burning at the bottom. Cover with a lid of the prepared pastry an inch thick. Cut a round hole in the middle, and if you have not a small tin cylinder that will fit this, make one of buttered paper; stiff writing-paper is best. The hole should be large enough to admit your thumb. Bake steadily, covering the top with a sheet of clean paper so soon as it is firm, to prevent it from browning too fast. While it is cooking prepare the gravy. When all the substance has been extracted from the bones, etc., strain the liquor back into the

d a little venison, over the boil. Stir to a deep

nan since ir de Lion e present e known; en able to

: purpose

de these,

em into a et herbs. eanwhile, an inch ers done. or the lid Put in the itter, and meat was er with a id hole in that will er is besí. b. Bake r so soon Vhile it is

has been

into the

saucepan; let it come to a boil, and when you have skimmed carefully, add a glass of port wine, a tablespoonful of butter, the juice of a lemon, and some browned flour to thicken. Boil up once, remove the plug from the hole in the pastry, and pour in through a small funnel, or a paper horn, as much gravy as the pie will hold. Do this very quickly; brush the crust over with beaten egg, and put back in the oven until it is a delicate brown, or rather, a golden russet. The pie should only be drawn to the door of the oven for these operations, and everything should be in readiness before it is taken out, that the crust may be light and flaky. If you have more gravy than you need for the dish, serve in a tureen.

CRUST OF PASTY.

1½ lb. of flour.
12 oz. butter.
3 eggs.
Salt.
Ice-water.

Dry and sift the flour and cut up half the butter in it with a knife or chopper until the whole is fine and yellow; salt and work up with ice-water, lastly adding the eggs beaten very light. Work out rapidly, handling as little as possible, roll out three times very thin, basting with butter, then into a lid nearly an inch thick, reserving a thinner one for ornaments. Having covered in your pie, cut from the second sheet with a cake-cutter, leaves, flowers, stars, or any figures you like to adorn the top of your crust. Bake the handsomest one upon a tin plate by itself and brush it over with egg when you glaze the pie. After the pasty is baked, cover the hole in the centre with this.

If these directions be closely followed the pasty will be delicious. Bake two or three hours, guiding yourself by the size of the pie. It is good hot or cold.

VENISON HAM.

th

flo

yo

wi

or

cu

be

for

par

ste

and

off

pep

lem pou wari tabl

C

and

wate

of m

pork

the r

co th

stirre

Boil

cold :

the ju

rabbi

These are eaten raw, and will not keep so long as other smoked meats.

Mix together in equal proportions, salt and brown sugar, and rub them hard into the hams with your hands. Pack them in a cask, sprinkling dry salt between them, and let them lie eight days, rubbing them over every day with dry salt and sugar. Next mix equal parts of fine salt, molasses, and a tea spoonful of saltpetre to every two hams. Take the hams out of the pickle, go over them with a brush dipped in cider vinegar, then in the new mixture. Empty the cask, wash it out with cold water, and repack the hams, dripping from the sticky bath, scattering fine salt over each. Let them lie eight days longer in this. Wash off the pickle first with tepid water, until the salt crystals are removed; then sponge with vinegar, powder them with bran while wet, and smoke a fortnight, or, if large, three weeks. Wrap in brown paper that has no unpleasant odor, stitch a muslin cover over this, and whitewash, unless you mean to use at once. Chip or shave for the table.

RABBITS OR HARES.

ROAST RABBIT.

Clean, wash, and soak in water slightly salted for an hour and a half, changing it once during this time. It is best to make your butcher or hired man skin it before you undertake to handle it. Afterward, the task is easy enough. Parboil the heart and liver, chop fine, and mix with a slice of fat pork, also minced. Make a force-meat of bread-crumbs, well seasoned and quite moist, using the water in which the giblets were boiled, and working in the minced meat. Stuff the body with this, and sew it up. Rub with butter and roast, basting with butter and water until the gravy flows freely, then with

other

sugar, them lie lt and a tea as out r vineit out sticky

days; until negar, or, if upleadwash, table.

hour est to ertake arboil of fat , well iblets body

with

the dripping. It should be done in an hour Dredge with flour a few minutes before taking it up, then froth with butter. Lay in a hot dish, add to the gravy a little lemon-juice, a young onion minced, a tablespoonful of butter, and thicken with browned flour. Give it a boil up, and serve in a tureen or boat.

Garnish the rabbit with sliced lemon, and put a dot of currant jelly in the centre of each slice. Cut off the head before sending to table.

RABBITS STEWED WITH ONIONS.

Clean a pair of nice rabbits; soak in cold salt and water for an hour, to draw out the blood; put on in a large sauce-pan with cold water enough to cover them, salt slightly, and stew until tender. Slice in another pot half a dozen onions, and boil in a very little water until thoroughly done. Drain off the water, and stir the onions into a gill of drawn butter, pepper to taste, and when it simmers, add the juice of a lemon. Cut off the heads of the hares, lay in a hot dish, and pour over them the onion sauce. Let the dish stand in a warm place, closely covered, five minutes before sending to table.

FRICASSEED RABBIT (White). \$

Clean two young rabbits, cut into joints, and soak in salt and water an hour. Put into a saucepan with a pint of cold water, a bunch of sweet herbs, an onion finely minced, a pinch of mace, one of nutmeg, pepper, and half a pound of fat salt pork, cut into slips. Cover and stew until tender. Take out the rabbits and set in a dish where they will keep warm. Add to the gravy a cup of cream (or milk), two well-beaten eggs stirred in a little at a time, and a tablespoonful of butter. Boil up once—when you have thickened with flour wet in cold milk—and take the saucepan from the fire. Squeeze in the juice of a lemon, stirring all the while, and pour over the rabbits. Do not cook the head or neck.

LARDED RABBIT.

gre

ge:

sec

fan kn

for

ind

soa

abl

Sti

and

squ cut

oni

and

win

turi

(

ove

disl

salt

lie 1

tabl

PH

fire

Cut off the head and divide the body into joints. Lard with slips of fat pork; put into a clean hot frying-pan and fry until half done. Have ready some strained gravy made of veal or beef—the first is better; put the pieces of rabbit into a saucepan, with a bunch of sweet herbs, a minced onion, and some pepper. Stew, closely covered, half an hour, or until tender; take out the rabbits and lay in a het covered dish. Strain the gravy, add a tablespoonful of butter, the juice of a lemon, and thicken with flour. Boil up and pour over the meat.

FRIED RABBIT.

They must be very tender for this purpose. Cut into joints; soak for an hour in salt and water; dip in beaten egg, then in powdered cracker, and fry brown in nice sweet lard or dripping. Serve with onion sauce. Garnish with sliced lemon.

RABBIT PIE.

Cut a pair of rabbits into eight pieces each, soak in salted water half an hour, and stew until half done in enough water to cover them. Cut a quarter of a pound of fat pork into slips, and boil four eggs hard. Lay some bits of pork in the bottom of a deep dish and upon these a layer of the rabbit. Upon this spread slices of boiled egg, peppered and buttered. Sprinkle, moreover, with a little powdered macc, and squeeze a few drops of lemon-juice upon each piece of meat. Proceed in this order until the dish is full, the top layer being pork. Pour in the water in which the rabbit was boiled, when you have salted it and added some lumps of butter rolled in flour. Cover with puff paste, cut a slit in the middle, and bake one hour, laying paper over the top should it brown too fast.

SQUIRRELS.

The large gray squirrel is seldom eaten at the North, but in

great request in Virginia and other Southern States. It is generally barbecued, precisely as are rabbits; broiled, fricasseed, or—most popular of all—made into a Brunswick stew. This is named from Brunswick County, Virginia, and is a famous dish—or was—at the political and social pic-nics known as barbecues. I am happy to be able to give a receipt for this stew that is genuine and explicit, and for which I am indebted to a Virginia housekeeper.

RAGOUT OF SQUIRRELS.

Skin, clean, and quarter a pair of fine young squirrels, and soak in salt and water to draw out the blood. Slice a tolerably large onion and fry brown in a tablespoonful of butter. Stir into the frying-pan five tablespoonfuls of boiling water, and thicken with two teaspoonfuls of browned flour. Put the squirrels into a saucepan, with a quarter of a pound of bacon cut into slips; season with pepper and salt to taste, add the onions and their gravy, and half a cupful of tepid water. Cover and stew for forty minutes, or until tender; pour in a glass of wine and the juice of half a lemon, shake around well, and turn into a deep covered dish.

BROILED SQUIRRELS.

Clean and soak to draw out the blood. Wipe dry and broil over a hot, clear fire, turning often. When done, lay in a hot dish and anoint with melted butter, seasoned with pepper and salt. Use at least a tablespoonful for each squirrel, and let it lie between two hot dishes five minutes before sending to table.

PHEASANTS, PARTRIDGES, QUAILS, GROUSE, ETC.

ROAST.

Clean, truss, and stuff as you do chickens; roast at a hot fire and baste with butter and water until brown; sprinkle

oints;
hen in

non.

Lard

n and

made

rabbit

onion.

ur, or

overed er, the

salted water into in the abbit. tered.

Probeing when led in e, and

but in

n too

with salt, dredge lightly at the last with flour to froth the birds, and serve hot. Thicken the gravy with browned flour, boil up, and serve in a boat. Wash the inside of all game—prairie fowls in particular—with soda and water, rinsing out carefully afterward with fair water.

BROILED.

Clean, wash, and split down the back. Lay in cold water half an hour. Wipe carefully, season with salt and pepper, and broil on a gridiron over a bright fire. When done, lay in a hot dish, butter on both sides well, and serve at once.

Broiled quails are delicious and nourishing fare for invalids.

GROUSE ROASTED WITH BACON. \$

Clean, truss, and stuff as usual. Cover the entire bird with thin slices of corned ham or pork, binding all with buttered pack-thread. Roast three-quarters of an hour, basting with butter and water three times, then with the dripping. When quite done, dish with the ham laid about the body of the bird. Skim the gravy, thicken with browned flour, season with pepper and the juice of a lemon. Boil up once.

ha

po

in

re pa

lid

tak

par

and

bu

fine Ma

war

han

thes

Stra

glas: with

QUAILS ROASTED WITH HAM. I

Proceed as with the grouse, but cover the ham or pork with a sheet of white paper, having secured the slices of meat with pack-thread. Stitch the papers on, and keep them well basted with butter and water, that they may not burn. Roast three-quarters of an hour, if the fire is good. Remove the papers and meat before sending to table, and brown quickly. This is the nicest way of cooking quails.

SALMI OF GAME.

Cut cold roast partridges, grouse, or quails into joints and lay aside while you prepare the gravy. This is made of the bones, dressing, skin, and general odds and ends, after you have selected the nicest pieces of the birds. Put these—the

he birds, , boil up, -prairie carefully

ld water peoper, e, lay in invalids.

ird with outtered ng with When he bird. pepper

rk with at with basted t threepapers This

ts and of the r you --the

scraps-into a saucepan, with one small onion minced, and a bunch of sweet herbs; pour in a pint of water, and whatever gravy you may have, and stew, closely covered, for nearly an hour. A few bits of pork should be added if you have no gravy. Skim and strain, return to the fire, and add a little brown sherry and lemon-juice, with a pinch of nutmeg; thicken with brown flour, if the stuffing has not thickened it sufficiently, boil up, and pour over the reserved meat, which should be put into another saucepan. Warm until all is smoking-hot, but do not let it boil. Arrange the pieces of bire is a symmetrical heap upon a dish, and pour the gravy over them.

GAME PIE- (Very fine.)

This may be made of any of the birds named in the foregoing receipts. Grouse and quails together make a delightful Christmas pie. Clean and wash the birds; cut the quails in half, the grouse into four pieces. Trim off bits of the inferior portions, necks, lower ribs, etc., and put them with the giblets into a saucepan, with a pint and a half of water, if your pie requires six birds. While this is stewing make a good puffpaste and line a large pudding-dish, reserving enough for a lid at least half an inch thack. When the livers are tender, take them out, leaving the gravy to stew in the covered saucepan. Lard the breasts of the birds with tiny strips of salt pork, and mince a couple of slices of the same with the livers, a bunch of parsley, sweet marjoram, and thyme, also chopped fine, the juice of a lemon, pepper, and a very small shallot. Make a force-meat of this, with bread-crumbs moistened with warm milk. Put some thin strips of cold corned (not smoked) ham in the bottom of the pie, next to the crust; lay upon these pieces of the bird, peppered and buttered, then a layer of the force-meat, and so on, until you are ready for the gravy. Strain this, return to the fire, and season with pepper and a glass of wine. Heat to a boil, pour into the pie, and cover with the upper crust, cutting a slit in the middle. Ornament

with pastry leaves, arranged in a wreath about the edge, and in the middle a pastry bird, with curled strips of pastry about These last should be baked separately and laid on when the pie is done, to cover the hole in the middle.

Bake three hours if your pie is large, covering with paper if it threatens to brown too fast.

QUAIL PIE.

Clean, truss, and stuff the birds. Loosen the joints with a penknife, but do not separate them. Parboil them for ten minutes, while you prepare a puff-paste. Line a deep dish with this; put in the bottom some shreds of salt pork or ham; next, a layer of hard-boiled egg, buttered and peppered · then the birds, sprinkled with pepper and minced parsley. Squeeze some lemon-juice upon them, and lay upon the breasts pieces of butter rolled in flour. Cover with slices of egg, then with shred ham; pour in some of the gravy in which the quails were parboiled, and put on the lid, leaving a hole in the middle. Bake over an hour.

sa

th

th ŗo

lay

se

br

wa

ha

al

in

in

Cu

SOI the

WILD PIGEONS (Stewed) 1

Clean and wash very carefully, then lay in salt and water for an hour. Rinse the inside with soda and water, shaking it well about in the cavity; wash out with fair water and stuff with a force-meat made of bread-crumbs and chopped salt pork, seasoned with pepper. Sew up the birds, and put on to stew in enough cold water to cover them, and allow to each a fair slice of fat bacon cut into narrow strips. Season with pepper and a pinch of nutmeg. Boil slowly in a covered saucepan until tender; take from the gravy and lay in a covered dish to keep warm. Strain the gravy, add the juice of a lemon and a tablespoonful of currant jelly, thickening with browned flour. Boil up and pour over the pigeons.

WILD PIGEON PIE. \$

This is made precisely as in quail pie, except that the

pigeons are cut into four pieces each, and not stuffed. Parboil and lay in the dish in alternate layers with the bacon and boiled eggs. Make the gravy richer than for the quails, by the addition of a good lump of butter, rolled in flour, stirred in and boiled up to thicken before you put it on the fire. Wild pigeons are usually tougher and leaner than tame.

WILD DUCKS.

Nearly all wild ducks are liable to have a fishy flavor, and when handled by inexperienced cooks, are sometimes uneatable from this cause. Before roasting them, guard against this by parboiling them with a small carrot, peeled, put within each. This will absorb the unpleasant taste. An onion will have the same effect; but, unless you mean to use onion in the stuffing, the carrot is preferable. In my own kitchen I usually put in the onion, considering a suspicion of garlic a desideratum in roast duck, whether wild or tame.

ROAST DUCK (Wild.)

Parboil as above directed; throw away the carrot or onion, lay in fresh water half an hour; stuff with bread-crumbs seasoned with pepper, salt, sage, and onion, and roast until brown and tender, basting for half the time with butter and water, then with the drippings. Add to the gravy, when you have taken up the ducks, a tablespoonful of currant jelly, and a pinch of cayenne. Thicken with browned flour and serve in a tureen.

WILD DUCKS (Stewed). \$

Parboil ten minutes, when you have drawn them, and put in a raw carrot or onion. Lay in very cold water half an hour. Cut into joints, pepper, salt, and flour them. Have ready some butter in a frying-pan, and fry them a light brown. Put them in a saucepan and cover with gravy made of the giblets,

on when

edge, and

r paper

ts with a for ten eep dish or ham; ed then Squeeze ts pieces nen with ails were

middle.

water for aking it nd stuff bed salt at on to each a on with covered by in a

hat the

juice of

ng with

necks, and some bits of lean veal. Add a minced shallot, a bunch of sweet herbs, salt, and pepper. Cover closely and stew half an hour, or until tender. Take out the duck, strain the gravy when you have skimmed it; put in a half-cup of cream or rich milk in which an egg has been beaten, thicken with browned flour, add a tablespoonfu' of wine and the juice of half a lemon, beaten in gradually not to curdle the cream; boil up and pour over the ducks. This is about the best way of cooking wild ducks.

WILD TURKEY.

This stately stalker of Southern forests and Western prairies is eagerly sought after by the lovers of good eating in those regions. The dark meat and game flavor proclaim his birthright of lordly freedom as truly after he is slain and cooked, as did his lithe grace of figure, lofty carriage, and bright eye while he trod his native wilds. I have heard sportsmen declare that when they have inveigled him up to a blind by imitating the call of his harem or younglings, they have stood in covert, gun at shoulder and finger on the trigger, spell-bound by pitying admiration of his beauty. But I have never seen that sensibility curbed appetite while they told the story at the table adorned by the royal bird; have noted, indeed, that their mouths watered rather than their eyes, as he crumbled, like a dissolving view, under the blade of the carver.

Draw and wash the inside very carefully, as with all game. Domestic fowls are, or should be, kept up without eating for at least twelve hours before they are killed; but we must shoot wild when we can get the chance, and of course it often happens that their crops are distended by a recent hearty meal of rank or green food. Wipe the cavity with a dry soft cloth before you stuff. Have a rich force-meat, bread-crumbs, some bits of fat pork, chopped fine, pepper, and salt. Moisten with

dripj well begin many Toas

m

m

th

tir

to

ba

tit

no

bu gra che

tur

but

disi

a d

5

Th roast.

each.

the g

while

birds

shallot, a sely and k, strain lf-cup of thicken he juice cream; pest way

prairies n those is birthcooked, ght eye nen delind by e stood r, spelle never he story indeed, as he of the

game.
ing for
t shoot
en hapneal of
cloth
some
n with

milk, and beat in an egg and a couple of tablespoonfuls of melted butter. Baste with butter and water for the first hour, then three or four times with the gravy; lastly, five or six times with melted butter. A generous and able housekeeper told me once that she always allowed a pound of butter for basting a large wild turkey. This was an extravagant quantity, but the meat is drier than that of the domestic fowl, and not nearly so fat. Dredge with flour at the last, froth with butter, and when he is of a tempting brown, serve. Skim the gravy, add a little hot water, pepper, thicken with the giblets chopped fine and browned flour, boil up, and pour into a turcen. At the South the giblets are not put in the gravy, but laid whole, one under each wing, when the turkey is dished. Garnish with smalled fried sausages, not larger than a dollar, crisped parsley between them.

Send around currant jelly and cranberry sauce with it.

SMALL BIRDS.

ROAST SNIPE OR PLOVERS.

Clean and truss, but do not stuff. Lay in rows in the dripping-pan, or tie upon a spit, sprinkle with salt, and baste well with butter, then with butter and water. When they begin to brown, which will be in about ten minutes, cut as many rounds of bread (without crust) as there are birds. Toast quickly, butter, and lay in the dripping-pan, a bird upon each. When the birds are done, serve upon the toast, with the gravy poured over it. The toast should lie under them while cooking at least five minutes, during which time the birds should be basted with melted butter seasoned with pepper.

The largest snipe will not require above twenty minutes to roast.

WOODCOCK.

This is the most delicious of small birds, and may be either roasted or broiled.

Roast.

The English do not draw woodcock, regarding the *trail* as a *bonne bouche*, and I have known American housekeepers who copied them in this respect. In this case, roast precisely as you would snipe or plover, only putting the toast under the birds so soon as they begin to cook, to catch the trail.

t1

n

re

CC

ar

26

th

of

Pu

wat

mo

is e

Boi

Wat

To my taste, a better, and certainly to common sense people a less objectionable plan, is to fill the birds with a rich forcemeat of bread-crumbs, peppered and salted, moistened with cream until it is very soft, and shortened with melted butter. Sew up and roast, basting with butter and water, from twenty minutes to half an hour. When half done, put circular slices of buttered toast beneath, and serve upon these when you take them up.

Broiled.

Split down the back, and broil over a clear fire. Butter, pepper, and salt when done, and let them lie between two hot dishes for five minutes before sending to table. Small snipe are nice broiled in this way; also robins and doves.

SALMI OF WOODCOCK OR SNIPE.

Clean and half-roast the birds; cut in quarters, and put in a saucepan with gravy made of the giblets, necks, and some bits of fat pork, stewed in a little water. Add a minced button onion, salt, and a pinch of cayenne, and stew fifteen minutes or until tender, closely covered. Take out the birds, and pile neatly upon buttered toast in a chafing-dish. Strain the gravy and return to the fire, adding some small pieces of butter rolled in flour, the juice of a lemon, and a little wine. Boil up, and pour over the salmi.

be either

e trail as epers who ecisely as nder the

se people ich forcened with d butter. m twenty lar slices when you

Butter, veen two e. Small oves.

d put in nd some minced w fifteen he birds, . Strain pieces of ttle wine.

SAUCES.

SAUCES FOR MEATS AND FISH.

These are no longer the appendages of the rich man's bill of fare only. A general knowledge of made sauces, as well as the more expensive ones imported from abroad and sold here at high prices, is a part of every intelligent housekeeper's culinary education. Few are so ignorant as to serve a fish sauce with game, or vice versa. From the immense number of receipts which I have collected and examined, I have selected comparatively few but such as I consider "representative" articles. The ingenious housewife is at liberty, as I have said pefore, elsewhere, to modify and improve upon them.

First, par excellence, as the most important, and because it is the groundwork of many others, I place

MELTED OR DRAWN BUTTER.

2 teaspoonfuls flour.

11/2 ounce butter.

I teacupful water or milk.

A little salt.

Put the flour and salt in a bowl, and add a little at a time of the water or milk, working it very smooth as you go on. Put into a tin cup or saucepan, and set in a vessel of boiling water. As it warms, stir, and when it has boiled a minute or more, add the butter by degrees, stirring all the time until it is entirely melted and incorporated with the flour and water. Boil one minute.

Mix with milk when you wish to use for puddings, with water for meats and fish.

EGG SAUCE. ‡

3 hard-boiled eggs.

A good teacupful drawn butter.

A little salt.

Chop the yolks only of the eggs very fine, and beat into the hot drawn butter, salting to taste.

This is used for boiled fowls and boiled fish. For the former, you can add some minced parsley; for the latter chopped pickles, capers, or nasturtium seed. For boiled beef a small shallot minced fine.

SAUCE FOR BOILED OR BAKED FISH.

the

col

(if

sha

S

piec

half

follo

I he

heat

Se

Bea

salt, a

small:

The bi

- 4 ounces butter.
- 1 tablespoonful flour.
- 2 anchovies.
- t teaspoonful chopped capers, or nasturtium seed, or green pickle.
- I shallot.

Pepper and salt to taste.

1 tablespoonful vinegar.

I teacupful hot water.

Put the water into the inner saucepan, chop the anchovies and shallot, and put in with the pepper and salt. Boil two minutes, and strain back into the saucepan when you have rinsed with hot water. Now add the flour wet smooth with cold water, and stir until it thickens; put in the butter by degrees, and, when it is thoroughly melted and mixed, the vinegar: lastly, the capers and a little nutmeg.

WHITE SAUCE FOR FISH. ‡

Make drawn butter with three teaspoonfuls of flour, 2 ounces butter, 1 teacupful of the liquor in which the fish was boiled. Add four tablespoonfuls of milk, in which a shallot and a head of celery or a pinch of celery seed has been boiled, then strained out. Boil one minute, and stir in a teaspoonful of chopped parsley.

OYSTER SAUCE. 1

r pint oysters.

into the

For the e latter ed beef

eed, or

chovies oil two u have h with itter by ed, the

ounces boiled. a head i. then nful of 2 tablespoonfuls butter.

r teaspoonful flour.

r teacupful milk or cream.

Cayenne and nutmeg to taste.

Stew the oysters in their own liquor five minutes, and add the milk. When this boils, strain the liquor and return to the saucepan. Thicken with the flour when you have wet it with cold water; stir well in; put in the butter, next the cayenne (if you like it), boil one minute; squeeze in the lemon-juice, shake it around well, and pour out.

ANCHOVY SAUCE.

6 anchovies.

A teacupful drawn butter.

A wine-glass pale sherry.

Soak the anchovies in cold water two hours; pull them to pieces, and simmer in just enough water to cover them for half an hour. Strain the liquor into drawn butter, made as follows: 3 ounces butter, half-pint water (hot), a beaten egg, 1 heaping teaspoonful of flour, boil a minute, add the wine; heat gradually to a boil, and stew five minutes longer.

Serve with boiled fish.

SAUCE FOR LOBSTERS.

5 tablespoonfuls fresh butter.

Teacupful vinegar.

Salt and pepper to taste, with a heaping teaspoonful white sugar.

I teaspoonful made mustard.

Minced parsley.

Beat the butter to a cream, adding gradually the vinegar, salt, and pepper. Boil a bunch of parsley five minutes, chop small; beat into the butter; lastly the sugar and mustard. The butter must be light as whipped egg.

BREAD SAUCE.

r pint milk.
r cup bread-crumbs (very fine).
r onion, sliced.
A pinch of mace.
Pepper and salt to taste.
r tablespoonfuls butter.

Simmer the sliced onion in the milk until tender; strain the milk and pour over the bread-crumbs, which should be put into a saucepan. Cover and soak half an hour; beat smooth with an egg-whip, add the seasoning and butter; stir in well, boil up once, and serve in a tureen. If it is too thick, add boiling water and more butter.

This sauce is for roast poultry. Some people add some of the gravy from the dripping-pan, first straining it and beating it well in with the sauce.

· WHITE CELERY SAUCE.

2 large heads of celery.

I teacupful of broth in which the fowl is boiled.

" cream or milk.

Salt and nutmeg.

Heaping tablespoonful flour, and same of butter.

Boil the celery tender in salted water; drain and cut into bits half an inch long. Thicken the gravy from the fowl—a teacupful—with the flour; add the butter, salt, and nutmeg, then the milk. Stir and beat until it is smooth; put in the celery; heat almost to boiling, stirring all the while; serve in a tureen, or, if you prefer, pour it over the boiled meat or fowls.

ONION SAUCE.

4 white onions.

I teacupful hot milk.

3 tablespoonfuls butter.

Salt and pepper to taste.

thr to d

to t

roas

Ch and minu

Peel the onions, boil tender, press the water from them, and mince fine. Have ready the hot milk in a saucepan; stir in the onions, then the butter, salt, and pepper. Boil up

If you want to have it particularly good, make nice melted or drawn butter, as follows: 3 ounces butter, half-pint water (hot), a beaten egg, 1 heaping teaspoonful flour; beat the mashed onion into it; add a teacupful of cream or new milk;

Maître d'Hôtel Sauce. ‡

I teacupful drawn butter.

r teaspoonful minced parsley.

I lemon.

Cayenne and salt to taste.

Draw the butter, as follows: 11/2 teaspoonful of flour, 2 ounces butter, I teacupful (small) hot water; boil the parsley three minutes; take it out and lay in cold water five minutes, to cool; chop and stir into the butter; squeeze in the lemonjuice, the pepper and salt; beat hard with an egg-whip, return to the fire, and boil up once.

This is a "stock" sauce, being suitable for so many dishes, roast or boiled.

MINT SAUCE FOR ROAST LAMB.

2 tablespoonfuls green mint, chopped fine.

r tablespoonful powdered sugar. Half a teacupful cider vinegar.

Chop the mint, put the sugar and vinegar in a sauce-boat, and stir in the mint. Let it stand in a cool place fifteen minutes before sending to to table.

MUSHROOM SAUCE.

r teacupful young mushrooms.

4 tablespoonfuls butter.

be put smooth n well, k, add of the ting it

ain the

it into owl-a utmeg, in the serve eat or n teacupful cream or milk.
n teaspoonful flour.
Nutmeg, mace, and salt to taste.

Stew the mushrooms in barely enough water to cover them until tender. Drain, but do not press them, and add the cream, butter, and seasoning. Stew over a bright fire, stirring all the while until it begins to thicken. Add the flour wet in cold milk, boil up and serve in a boat, or pour over boiled chickens, rabbits, etc.

CAULIFLOWER SAUCE.

- I small cauliflower.
- 3 tablespoonfuls butter, cut in bits, and rolled in flour.
- I onion.
- 1 small head of celery.
- Mace, pepper, and salt.
- I teacupful water.
- I teacupful milk or cream.

Boil the cauliflower in two waters, changing when about half done, and throwing away the first, reserve a teacupful of the last. Take out the cauliflower, drain and mince. Cook in another saucepan the onion and celery, mincing them when tender. Heat the reserved cupful of water again in a saucepan, add the milk; when warm put in the cauliflower and onion, the butter and seasoning—coating the butter thickly with flour; boil until it thickens.

This is a delicious sauce for boiled corned beef and mutton.

sa

ur

ha

SW CO

set

ove

bro

awa to k

K

ASPARAGUS SAUCE.

A dozen heads of asparagus.

e teacupfuls drawn butter.

sggs.

The mice of half a lemon. Sait and white pepper.

Boil the tender heads in a very little salted water. Dram

and chop them. Have ready a pint of drawn butter, with two raw eggs beaten into it; add the asparagus, and season, squeezing in the lemon-juice last. The butter must be hot, but do not cook after putting in the asparagus heads. This accompanies boiled fowls, stewed fillet of veal, or boiled mutton.

APPLE SAUCE.

Pare, core, and slice some ripe tart apples, stew in water enough to cover them until they break to pieces. Feat up to a smooth pulp, stir in a good lump of butter, and sugar to taste.

Apple sauce is the invariable accompaniment of roast pork—or fresh pork cooked in any way. If you wish, you can add a little nutmeg.

PEACH SAUCE.

Soak a quart of dried peaches in water four hours. Wash them, rubbing them against one another by stirring around with a wooden spoon. Drain, and put into a saucepan with just enough water to cover them. Stew until they break to pieces. Rub to a soft smooth pulp, sweeten to taste with white sugar. Send to table cold, with roast game or other meats.

CRANBERRY SAUCE.

Wash and pick a quart of ripe cranberries, and put into a saucepan with a teacupful water. Stew slowly, stirring often until they are thick as marmalade. They require at least an hour and a half to cook. When you take them from the fire, sweeten abundantly with white sugar. If sweetened while cooking, the color will be bad. Put them into a mould and set aside to get cold.

To BROWN FLOUR.

Spread upon a tin plate, set upon the stove, or in a very hot oven, and stir continually after it begins to color, until it is brown all through.

Keep it always on hand. Make it at odd minutes, and paway in a glass jar, covered closely. Shake up every few days to keep it light and prevent lumping.

them
d the
irring
r wet
ooiled

ur.

t half
of the
ok in
when
auceand
nickly

itton.

Oram

TO BROWN BUTTER.

Put a lump of butter into a hot frying-pan, and toss it around over a clear fire until it browns. Dredge browned flour over it, and stir to a smooth batter until it begins to boil. Use it for roloring gravies, such as brown fricassees, etc.; or make into sauce for baked fish and fish-steaks, by beating, in celery or onion vinegar, a very little brown sugar and some cayenne.

CATSUPS AND FLAVORED VINEGARS.

MADE MUSTARD. T

4 tablespoonfuls best English mustard.

2 teaspoonfuls salt.

white sugar

I " white pepper.

salad oil

Vinegar to mix to a smooth paste—celery or Tarragon vine gar if you have it

aı

01

m

se

an

co

Bu

and

a c

Me

qua

ging

caye

of b

it of

hou

1 small garlic, minced very small.

Put the mustard in a bowl and wet with the oil, rubbing it with a silver or wooden spoon until it is absorbed. Wet with vinegar to a stiff paste; add salt, pepper, sugar, and garlic, and work all together thoroughly, wetting little by little with the vinegar until you can beat it as you do cake-batter. Beat five minutes very hard; put into wide-mouthed bottles—empty French mustard bottles, if you have them—pour a little oil on top, cork tightly, and set away in a cool place. It will be mellow enough for use in a couple of days.

Having used this mustard for years in my own family, I can safely advise my friends to undertake the trifling labor of preparing it in consideration of the satisfaction to be derived from the condiment. I mix in a Wedgewood mortar, with pestle of the same; but a bowl is nearly as good. It will keep for weeks.

HORSE-RADISH.

Scrape or grind, cover with vinegar, and keep in wide mouthed bottles. To eat with roast beef and cold meats.

WALNUT CATSUP.

Choose young walnuts tender enough to be pierced with a pin or needle. Prick them in several places, and lay in a jar with a handful of salt to every twenty-five, and water enough to cover them. Break them with a billet of wood or wooden beetle, and let them lie in the pickle a fortnight, stirring twice a day. Drain off the liquor into a saucepan, and cover the shells with boiling vinegar to extract what juice remains in them. Crush to a pulp and strain through a cullender into the saucepan. Allow for every quart an ounce of black pepper and one of ginger, half an ounce of cloves and half an ounce of nutmeg, beaten fine. Put in a pinch of cayenne, a shallot minced fine for every two quarts, and a thimbleful of celery seed tied in a bag for the same quantity. Boil all together for an hour, if there be a gallon of the mixture. Bottle when cold, putting an equal quantity of the spice in each flask. Butternuts make delightful c .sup.

MUSHROOM CATSUP.

2 quarts of mushrooms. 1/4 lb. of salt.

Lay in an earthenware pan, in alternate layers of mushrooms and salt; let them lie six hours, then break into bits. Set in a cool place three days, stirring thoroughly every morning. Measure the juice when you have strained it, and to every quart allow half an ounce of allspice, the same quantity of ginger, half a teaspoonful of powdered mace, a teaspoonful of cayenne. Put into a stone jar, cover closely, set in a saucepan of boiling water over the fire, and boil five hours hard. Take it off, empty into a procelain kettle, and boil slowly half an hour longer. Let it stand all night in a cool place, until

ı vine

around

ur over Use it make

celery

yenne.

c, and th the at five empty oil on will be

I can
of pred from
stle of
weeks.

settled and clear. Pour off carefully from the sediment, and bottle, filling the flasks to the mouth. Dip the corks in melted rosin, and tie up with bladders.

The bottles should be very small, as it soon spoils when exposed to the air.

TOMATO CATSUP. 1

1 peck ripe tomatoes.

I ounce salt.

mace.

tablespoonful black pepper.

t teaspoonful cayenne.

1 tablespoonful cloves (powdered).

7 " ground mûstard.

celery seed (tied in a thin muslin bag).

Cut a slit in the tomatoes, put in a bell-metal or porcelain kettle, and boil until the juice is all extracted and the pulp dissolved. Strain and press through a cullender, then through a hair sieve. Return to the fire, add the seasoning, and boil at least five hours, stirring constantly for the last hour, and frequently throughout the time it is on the fire. Let it stand twelve hours in a stone jar on the cellar floor. When cold, add a pint of strong vinegar. Take out the bag of celery seed, and bottle, sealing the corks. Keep in a dark, cool place.

Tomato and walnut are the most useful catsups we have for general purposes, and either is in itself a fine sauce for roast meat, cold fowl, game, etc.

LEMON CATSUP.

111

St

Fi

ro

12 large, fresh lemons.

4 tablespoonfuls white mustard-seed.

" turmeric.

white pepper.

r teaspoonful cloves.

mace.

ment, and in melted

when ex

saltspoonful cayenne.tablespoonfuls white sugar.

grated horse-radish.

4 shallot, minced fine.

Juice of the lemons.

2 tablespoonfuls table-salt.

Grate the rind of the lemons; pound or grind the roices, and put all together, including the horse-radish. Strew the salt over all, add the lemon-juice, and let it stand three hours in a cool place. Boil in a porcelain tettle half an hour. Pour into a covered vessel—china or stone—and let it stand a fortnight, stirring well every day. Then strain, bottle, and seal.

It is a fine seasoning for fish sauces, fish soups, and game ragoûts.

"EVER-READY" CATSUP. \$

2 quarts cider vinegar.

12 anchovies, washed, soaked, and pulled to pieces.

12 small onions, peeled and minced.

1 tablespoonful mace.

3 "fine salt.

3 "white sugar.

" cloves.

3 "whole black pepper.

ground ginger.

cayenne.

r quart mushrooms, minced, or

ripe tomatoes, sliced.

Put into a preserving kettle and boil slowly four hours, or until the mixture is reduced to one-half the original quantity. Strain through a flannel bag. Do not bettle until next day. Fill the flasks to the top, and dip the corks in beeswax and rosin.

This catsup will keep for years. Mixed with drawn butter,

n bag). porcelain the pulp through

and boil our, and it stand en cold, of celery

irk, cool
we have
auce foi

it is used as a sauce for boiled fish, but it is a fine flavoring essence of gravies of almost any kind.

MOCK CAPERS, 1

Gather green nasturtium seed when they are full grown, but not yellow; dry for a day in the sun; put into small jars or wide-mouthed bottles, cover with boiling vinegar, slightly spiced, and when cool, cork closely. In six weeks they will be fit for use. They give an agreeable taste to drawn butter for fish, or boiled beef and mutton.

ELDERBERRY CATSUP.

I quart of elderberries.

" of vinegar.

6 anchovies, soaked and pulled to pieces.

th

th

m

Half a teaspoonful mace.

A pinch of ginger.

2 tablespoonfuls white sugar.

r teaspoonful salt.

1 tablespoonful whole peppers.

Scald the vinegar and pour over the berries, which must be picked from the stalks and put into a large stone jar. Cover with a pane of glass, and set in the hot sun two days. Strain off the liquor, and boil up with the other ingredients, stirring often, one hour, keeping covered, unless while stirring. Let it cool; strain and bottle.

This is used for flavoring brown gravies, soups, and ragouts, and, stirred into browned butter, makes a good piquant sauce for broiled or baked fish.

PEPPER VINEGAR.

6 pods red peppers broken up.

3 dozen black pepper-corns.

2 tablespoonfuls white sugar.

I quart of best vinegar.

flavoring

l grown, to small vinegar, ix weeks taste to

must be Cover Strain stirring

ragoûts, it sauce Scald the vinegar in which the sugar has been dissolved; pour over the pepper, put into a jar, and steep a fortnight. Strain and bottle.

This is eaten with boiled fish and raw oysters, and is useful in the preparation of salads.

SALADS.

"The dressing of the salad should be saturated with oil, and seasoned with pepper and salt before the vinegar is added. It results from this process that there never can be too much vinegar; for, from the specific gravity of the vinegar compared with oil, what is more than useful will fall to the bottom of the bowl. The salt should not be dissolved in the vinegar, but in the oil, by which means it is more equally distributed throughout the salad."—Chaptal, a French chemist.

The Spanish proverb says, that "to make a perfect salad, there should be a miser for oil, a spendthrift for vinegar, a wise man for salt, and a madcap to stir the ingredients up and mix them well together."

SYDNEY SMITH'S RECEIPT FOR SALAD DRESSING.

Two boiled potatoes, strained through a kitchen sieve Softness and smoothness to the salad give; Of mordant mustard take a single spoon—Distrust the condiment that bites too soon; Yet deem it not, thou man of taste, a fault, To add a double quantity of salt. Four times the spoon with oil of Lucca crown, And twice with vinegar procured from town; True taste requires it, and your poet begs The pounded yellow of two well-boiled eggs. Let onions' atoms lurk within the bowl, And, scarce suspected, animate the whole;

And lastly, in the flavored compound toss A magic spoonful of anchovy sauce. Oh, great and glorious! oh, herbaceous meat! 'Twould tempt the dying anchorite to eat. Back to the world he'd turn his weary soul, And plunge his fingers in the salad bowl.

At least twenty-five years ago I pasted the above doggerel in my scrap-book, and committed it to memory. The first salad I was ever trusted to compound was dressed in strict obedience to the directions of the witty divine, and to this day these seem to me pertinent and worthy of note. The anchovy sauce can be omitted if you like, and a spoonful of Harvey's or Worcestershire substituted. This is best suited for chicken or turkey salad.

LOBSTER SALAD. \$

tŀ

SĮ

01

fu

vi

th

use

int

tha

cur

the

Pick out every bit of the meat from the body and claws of a cold boiled lobster. Lay aside the coral for the dressing, mince the rest. For the dressing you will need—

4 eggs, boiled hard.

2 tablespoonfuls salad oil.

I teaspoonful made mustard.

I " salt.

white sugar.

cayenne pepper. Vinegar at discretion.

of Harvey's, Worcestershire, or anchovy sauce.

Rub the yolks to a smooth paste in a mortar or bowl, with a Wedgewood pestle, a silver or wooden spoon, until perfectly free from lumps. Add gradually, rubbing all the while, the other ingredients, the coral last. This should have been worked well upon a plate with a silver knife or wooden spatula. Proceed slowly and carefully in the operation of amalgamating the various ingredients, moistening with vinegar as they stiffen. Increase the quantity of this as the mixture grows smooth, un-

til it is thin enough to pour over the minced lobster. You will need a teacupful at least. Then stir long and well, that the meat may be thoroughly impregnated with the dressing. Some mix chopped lettuce with the salad; but unless it is to be caten within a few minutes, the vinegar will wither the tender leaves. The better plan is to heap a glass dish with the inner leaves of several lettuce heads, laying pounded ice among them, and pass with the lobster, that the guests may add the green salad to their taste.

When lettuce is out of season, the following dressing, the receipt for which was given me by a French gourmand, may be used.

Prepare the egg and coral as above, with the condiments there mentioned, but mix with the lobster-meat four table-spoonfuls of fine white cabbage, chopped small, with two small onions, also minced into almost indivisible bits, a teaspoonful of anchovy or other sauce, and a tablespoonful of celery vinegar.

All lobster salad should be eaten as soon as possible after the dressing is added, else it becomes unwholesome. If you use canned lobster, open and turn out the contents of the can into a china dish several hours before you mix the dressing, that the close, airless smell may pass away.

Garnish the edges of the dish with cool white leaves of curled lettuce, or with a chain of rings made of the whites of the boiled eggs.

CHICKEN SALAD. ‡

The white meat of a cold boiled or roasted chicken (or turkey)

Three-quarters the same bulk of chopped celery.

- 2 hard-boiled eggs.
- 1 raw egg, well-beaten.
- 1 teaspoonful of salt.
- I " pepper.
- made mustard.

ve doggerel The first

ed in strict to this day he anchovy of Harvey's for chicken

nd claws of e dressing,

retion. anchovy

owl, with a il perfectly while, the nave been in spatula. Ilgamating they stiffen, nooth, un-

3 teaspoonfuls salad oil.

white sugar.

1/2 teacupful of vinegar.

Mince the meat well, removing every scrap of fat, gristle, and skin; cut the celery into bits half an inch long, or less, mix them, and set aside in a cold place while you prepare the

dressing.

Rub the yolks of the eggs to a fine powder, add the salt, pepper, and sugar, then the oil, grinding hard, and putting in but a few drops at a time. The mustard comes next, and let all stand together while you whip the raw egg to a froth. Beat this into the dressing, and pour in the vinegar spoonful by spoonful, whipping the dressing well as you do it. Sprinkle a little dry salt over the meat and celery; toss it up lightly with a silver fork; pour the dressing over it, tossing and mixing until the bottom of the mass is as well saturated as the top; turn into the salad-bowl, and garnish with white of eggs (boiled) cut into rings or flowers, and sprigs of bleached celery-tops.

If you cannot get celery, substitute crisp white cabbage, and use celery vinegar in the dressing. You can also, in this case, chop some green pickles, gherkins, mangoes, or cucumbers, and stir in.

Turkey makes even better salad than chicken.

You can make soup of the liquor in which the fowl is cooked since it need not be boiled in a cloth.

LETTUCE SALAD. 1

Two or three heads white lettuce.

2 hard-boiled eggs.

2 teaspoonfuls salad oil.

1/2 salt.

white sugar.

made mustard.

pepper.

4 tablespoonfuls vinegar.

Rub the yolks to a powder, add sugar, pepper, salt, mustard, and oil. Let it stand five minutes, and beat in the vinegar. Cut the lettuce up with a knife and fork,—a chopper would bruise it,-put into a bowl, add the dressing, and mix by tossing with a silver fork.

WATER-CRESSES.

Wash and pick over the cresses carefully, pluck from the stems, and pile in the salad bowl, with a dressing of vinegar. pepper, salt, and sugar, well stirred in.

CABBAGE SALAD, OR COLD SLAW. ‡

- 1 head of fine white cabbage, minced fine.
- 3 hard-boiled eggs.
- 2 tablespoonfuls salad oil.
- 2 teaspoonfuls white sugar.
- I teaspoonful salt.
- pepper.
- made mustard.
- I teacupful vinegar.

Mix as for lettuce and pour upon the chopped calbage.

TOMATO SALAD. ‡

- 12 medium-sized tomatoes, peeled and sliced.
- 4 hard-boiled eggs.
- 1 raw egg, well beaten.
- 1 teaspoonful salt.

½ spoonful cayenne pepper.

- 1 teaspoonful white sugar.
- r tablespoonful salad oil.
- 2 teaspoonfuls made mustard.
- I teacupful vinegar.

Rub the yolks to a smooth paste, adding by degrees the ealt, pepper, sugar, mustard, and oil. Beat the raw egg to a roth and stir in.—lastly the vinegar. Peel the tomatoes, slice

fat, gristle, ong, or less, repare the

the salt, putting in xt, and let o a froth. spoonful

Sprinkle up lightly and mixed as the

e of eggs bleached

bage, and this case, cumbers,

cooked

them a quarter of an inch thick, and set the dish on ice, while you are making ready the dressing. Stir a great lump of ice rapidly in this—the dressing—until it is cold; take it out, cover the tomatoes with the mixture, and set back on the ice until you send to table.

This salad is delicious, especially when ice-cold.

CELERY SALAD. 1

1 boiled egg.

I raw egg.

r tablespoonful salad oil.

I teaspoonful white sugar.

I saltspoonful salt.

r " pepper.

4 tablespoonfuls vinegar.

I teaspoonful made mustard.

Prepare the dressing as for tomato salad; cut the celery into bits half an inch long, and season. Eat at once, before the vinegar injures the crispness of the vegetable.

CHEESE, SALAD, OR MOCK CRAB.

1/2 lb. pickled shrimps.

1/4 lb. good old cheese.

i tablespoonful salad oil.
i teaspoonful cayenne pepper.

ı " salt.

white sugar.

I teaspoonful made mustard.

4 tablespoonfuls celery or onion vinegar.

Mince the shrimps and grate the cheese. Work into the latter, a little at a time, the various condiments enumerated above, the vinegar last. Let all stand together ten minutes before adding the shrimps. When this is done, stir well for a minute and a half and serve in a glass dish, garnished with lemon, or (if you can get one) in a clean crab-shell

sil

for

5 6 neit

7

form the he sprink side, v

minute

Pare much of lost

ice, while mp of ice ke it out, on the ice

e celery e, before

into the merated minutes ell for a ed with

VEGETABLES.

RULES APPLICABLE TO THE COOKING OF ALL VEGETABLES.

- 1. Have them as fresh as possible. Stale and withered ones are unwholesome and unpalatable. Summer vegetables should be cooked on the same day they are gathered, if possible.
- 2. Pick over and wash well, cutting out all decayed or unripe parts.
- 3. Lay them, when peeled, in cold water for some time before cooking.
 - 4. If you boil them, put a little salt in the water.
 - 5. Cook them steadily after you put them on.
- 6. Fe sure they are thoroughly done. Rare vegetables are neither good nor fashionable.
 - 7. Drain well.
 - 8. Serve hot.

POTATOES.

Boiled Potatoes (with the skins on).

Boil in cold water with a pinch of salt. Have them of uniform size, and cook steadily until a fork will pierce easily to the heart of the largest. Then pour off the water, every drop; sprinkle with salt and set back on the range, a little to one side, with the lid of the pot off. Let them dry three or four minutes; peel very quickly and serve in an uncovered dish.

(Without the Skins.)

Pare very thin. The glory of a potato is its mealiness, and much of the starch, o meal, lies next the skin-consequently s lost by slovenly paring, which likewise defaces the shape.

Lay in cold water for half an hour, have ready a pot of boiling water slightly salted, drop in the potatoes, and keep at a rapid boil until tender. Drain off the water, sprinkle with fine salt, and dry as just directed.

MASHED POTATOES. 1

Old potatoes are best mashed. Pare, and let them lie in cold water from half to three-quarters of an hour. A longer time will not hurt them. Boil in hot or cold water according to the toughness of texture. A coarse, waxy potato is best cooked in cold water. In either case, put in a pinch of salt Drain thoroughly when done, sprinkle with salt, and mash them in the pot with a potato-beetle, working in a tablespoonful of butter and enough milk to make the paste about the consistency of soft dough Leave no lumps in it, and when smooth, dish. Form into a mound with a wooden spoon, and leave dots of pepper here and there on the surface, as large as a half-dime

To BOIL NEW POTATOES.

If very young, rub the skin off with a rough towel. It almost ripe, scrape with a blunt knife. Lay in cold water an hour, cover with cold water slightly salted, boil half an hour. Drain, salt, and dry for two or three minutes. Send to table plain.

To STEW OLD POTATOES. \$

This is a good way to cook potatoes which are so rank and tough as hardly to be eatable in any other form.

Pare and quarter, if large. Soak in cold water one hour. Put into a pot with enough cold salted water to cover them. When almost done, turn off the water, add a like quantity of milk, and bring to a boil. Before taking up, stir in a heaping tablespoonful of butter, a little salt, a handful of chopped parsley, and thicken slightly with flour previously wet in cold milk. Boil one minute, and pour all into a deep dish.

Ta two to before whipp

of

qui

an]

on.

a bi

quick will co

Po

to tasi

Slice put into two or parsley. ooil, wh

of boiling at a rapid fine salt,

em lie in A longer according o is best ch of salt ind mash blespoonabout the nd when poon, and is large as

towel. If water an an hour. d to table

rank and

one hour. ver them. uantity of a heaping chopped et in cold sh.

STEWED POTATOES FOR BREAKFAST.

Pare, quarter, and soak in cold water half an hour. Stew in enough cold salted water to cover them. Before taking up, and when they are breaking to pieces, drain off half the water, and pour in a cupful of milk. Boil three minutes, stirring well; put in a lump of butter the size of an egg, a little salt and a pinch of pepper; thicken slightly with flour, boil up well and turn into a covered dish.

This is an excellent family dish. Children are usually fond of it, and it is very wholesome.

BAKED POTATOES.

Wash and wipe some large ripe potatoes, and bake in a quick oven until tender, say from three-quarters of an hour to an hour, if of a good size. Serve in a napkin with the skins on. Tear or cut a hole in the top when you eat them, put in a bit of butter with salt and pepper. They are good for boys' cold fingers at supper-time on winter nights.

POTATO PUFF. 1

Take two cupfuls of cold mashed potatoes, and stir into it two tablespoonfuls of melted butter, beating to a white cream before adding anything else. Then put with this two eggs whipped very light and a teacupful of cream or milk, salting to taste. Beat all well, pour into a deep dish, and bake in a quick oven until it is nicely browned If properly mixed it will come out of the oven light, puffy and delectable.

POTATOES WARMED OVER-alias au Mâitre d'Hôtel.

Slice cold boiled potatoes a quater of an inch thick and put into a saucepan with four or five tablespoonfuls of milk, two or three of butter, pepper, salt, and some chopped parsley. Heat quickly, stirring all the time until ready to ooil, when stir in the juice of half a lemon. This last ingredient entitles the dish to the foreign title. Pour into a deep dish, and serve very hot.

POTATO CROQUETTES. 1

Season cold mashed potato with pepper, salt, and nutmeg. Beat to a cream, with a tablespoonful of melted butter to every cupful of potato. Bind with two or three beaten eggs, and add some minced parsley. Roll into oval balls, dip in beaten egg, then in bread crumbs, and fry in hot lard or drippings.

Pile in a pyramid upon a flat dish, and serve.

FRIED POTATOES. ‡

Pare, wash, and slice some raw potatoes as thin as wafers. This can be done with a sharp knife, although there is a little instrument for the purpose, to be had at the house-furnishing stores, which flutes prettily as well as slices evenly. Lay in ice-water for half an hour, wipe dry in two cloths, spreading them upon one, and pressing the other upon them. Have ready in the frying-pan some boiling lard or nice dripping, fry a light brown, sprinkle with salt, and serve in a napkin laid in a deep dish and folded over the potatoes. To dry them of the fat, take from the frying-pan as soon as they are brown, with a perforated skimmer, put into a cullender and shake for an instant. They should be crisp and free from grease.

POTATOES A LA CREME. ‡

Put into a saucepan three tablespoonfuls of butter, a small handful of parsley chopped small, salt and pepper to taste. Stir up well until hot, add a small teacupful of cream or rich milk, thicken with two teaspoonfuls of flour, and stir until it boils. Chop some cold boiled potatoes, put into the mixture, and boil up once before serving.

STUFFED POTATOES. ‡

Take large, fair potatoes, bake until soft, and cut a round

nutmeg. outter to ten eggs, s, dip in l or drip-

ur into a

s wafers.
Is a little
crinishing
Lay in
preading
Have
ping, fry
n laid in
them of
brown,
hake for

a small to taste. or rich until it mixture,

se.

a round

piece off the top of each. Scrape out the inside carefully, so as not to break the skin, and set aside the empty cases with the covers. Mash the inside very smoothly, working into it while hot some butter and cream—about half a teaspoonful of each for every potato. Season with salt and pepper, with a good pinch of grated cheese for each; work it very soft with min, and put into a saucepan to heat, stirring to prevent burning. When scalding hot, stir in one well beaten egg for six large potatoes. Boil up once, fill the skins with the mixture, replacing the caps, return them to the oven for three minutes; arrange upon a napkin in a deep dish, the caps uppermost; cover with a fold of the napkin, and eat hot.

BROWNED POTATOES-(Whole).

Boil and peel some large, ripe potatoes, and three-quarters of an hour before a piece of roast beef is removed from the fire, skim the fat from the gravy; put the potatoes in the dripping-pan, having dredged them well with flour. Baste them, to prevent, scorching, with the gravy, and when quite brown, drain on a sieve. Lay them about the meat in the dish.

Browned Potato-(Mashed).

This is also an accompaniment to roast beef or mutton. Mash some boiled potatoes smoothly with a little milk, pepper, salt, and a boiled onion (minced); make into small cones or balls; flour well, and put under or beside the meat, half an hour or so before you take it up. Skim off all the fat from the gravy before putting them in. Drain them dry when brown, and lay around the meat when dished.

These are nice with roast spare rib, or any roast pork that is not too fat.

BROILED POTATOES.

Cut whole boiled potatoes, lengthwise, into slices a quarter of an inch thick, and lay upon a gridiron over a hot, bright

fire. Brown on both sides, sprinkle with pepper and salt, lay a bit of butter upon each, and eat very hot.

POTATO CAKES.

Make cold mashed potato into flat cakes; flour and fry in lard, or good sweet dripping, until they are a light-brown.

ROAST SWEET POTATOES.

Select those of uniform size, wash, wipe, and roast until you can tell, by gently pressing the largest between the finger and thumb, that it is mellow throughout. Serve in their jackets.

Sweet, as well as Irish potatoes, are very good for picnic luncheon, roasted in hot ashes. This, it will be remembered, was the dinner General Marion set before the British officer as "quite a feast, I assure you, sir. We don't often fare so well as to have sweet potatoes and salt."

The feast was cleansed from ashes by the negro-orderly's shirt-sleeve, and served upon a natural trencher of pine-bark.

BOILED SWEET POTATOES.

Have them all as nearly the same size as possible; put into cold water, without any salt, and boil until a fork will easily pierce the largest. Turn off the water, and lay them in the oven to dry for five minutes. Peel before sending to table.

FRIED SWEET POTATOES. 1

Parboil them, skin, and cut lengthwise into slices a quarter of an inch thick. Fry in sweet dripping or butter.

th

di

as

Cold boiled potatoes may be cooked in this way. Or you can chop them up with an equal quantity of cold Irish potatoes, put them into a frying-pan with a good lump of butter, and stir until they are hot and slightly brown.

d salt, lay

nd fry in own.

until you nger and ackets. for picnic embered, officer as

orderly's oine-bark.

so well as

put into ill easily m in the table.

quarter

Or you potatoes, , and stir

CABBAGE.

BOILED CABBAGE.

Pick off the outer green leaves, quarter, examine carefully to be sure there are no insects in it, and lay for an hour in cold water. Then put into a pot with plenty of boiling water, and cook fifteen minutes. Throw away the water, and fill up the pot from the boiling tea-kettle. Cook until tender all through. Three-quarters of an hour will do for a good-sized cabbage when young. Late in the season you must be guided by the tenderness of the stalk. Drain well, chop, and stir in a tablespoonful of butter, pepper, and salt. Serve very hot. If you boil corned beef or pork to eat with cabbage, let the second water be taken from the pot in which this is cooking. It will flavor it nicely.

Always boil cabbage in two waters.

BACON AND CABBAGE.

This, I need hardly say, is a favorite country dish at the South. The old-fashioned way of preparing it was to boil meat and cabbage together, and serve, recking with fat, the cabbage in quarters, soaking yet more of the essence from the ham or middling about which it lay. In this shape it justly earned a reputation for grossness and indigestibility that banished it, in time, from many tables.

Yet it is a savory and not unwholesome article of food in winter, if the cabbage be boiled in two waters, the second being the "pot-liquor" from the boiling meat. Drain thoroughly in a cullender, pressing out every drop of water that will flow, without breaking the tender leaves; and when the meat is dished, lay the cabbage neatly about it, and upon each quarter a slice of hard-boiled egg.

When you eat, season with pepper, salt, and vinegar.

LADIES' CABBAGE. 1

Boil a firm white cabbage fifteen minutes, changing the

water then for more from the boiling tea-kettle. When tender, drain and set aside until perfectly cold. Chop fine, and add two beaten eggs, a tablespoonful of butter, pepper, salt, three tablespoonfuls rich milk or cream. Stir all well together, and bake in a buttered pudding-dish until brown. Eat very hot.

I can conscientiously recommend this dish even to those who are not fond of any of the ordinary preparations of cabbage. It is digestible and palatable, more nearly resembling cauliflower in taste than its coarser and commoner cousin-German.

SAUERKRAUT.

Shred or chop the cabbage fine. Line a barrel, keg or jar with cabbage-leaves on the bottom and sides. Put in a layer of the cut cabbage, three inches in depth; press down well and sprinkle with four tablespoonfuls of salt. When you have packed five layers in this way, press hard with a board cut to fit loosely on the inside of the barrel or jar. Put heavy weights on this, or pound with a wooden beetle until the cabbage is a compact mass, when remove the board and put in more layers of salt and shred tabbage, repeating the pounding every four or five layers, until the vessel is full. Cover with leaves, and put the board on the top of these with a heavy weight to keep it down. Set all away to ferment. In three weeks remove the scum, and if need be, cover with water. Keep in a cool dry cellar. It can be eaten raw or boiled, and seasoned with pork.

This is the mode simple if not pur of preparing this, to nostrils unaccustomed to it, malodorous compound. Some add to the salt whole black peppers, cloves, garlic, and mace—"then put it away," as a mild, motherly Teuton dame once told me, "in the cellar to r—"—"Rot!" interpolated a disgusted bystander, anticipating her deliberate utterance. "No, my dear," drawled the placid Frau, "to ripen."

en tender, and add salt, three ether, and very hot. In to those as of cab-

r cousin-

eg or jar n a layer own well hen you a board out heavy t the cabt in more ing every h leaves, reight to e weeks Keep in

this, to
. Some
ad mace
me once
d a dis.
. "No,

seasoned

CAULIFLOWER, &c.

BOILED CAULIFLOWER.

Pick off the leaves and cut the stalk close to the bottom of the bunch of flowers. Lay in cold water for half an hour. Unless very large, do not cut it; if you do, quarter it neatly. Tie a close net of coarse bobbinet lace or tarlatan about it to prevent breaking or bruising; put into boiling water, salted, and cook until tender. Undo and remove the net, and lay the cauliflower in a hot dish. Have ready a large cupful of nice drawn butter and pour over it.

Cut with a silver knife and fork in helping it out, and give a little of the sauce to each person. Take it out of the water as soon as it is done, serve quickly, and eat hot. It darkens with standing.

STEWED CAULIFLOWERS.

Use for this dis't the smaller and more indifferent cauliflowers. Cut them into small clusters; lay in cold salt and water half an hour, and stew fifteen minutes in boiling water. Turn most of this off, leaving but half a teacupful in the saucepan. Add to this a half-cupful of milk thickened with a very little rice or wheat flour, and two tablespoonfuls of melted butter, pepper and salt. Shake the saucepan over the fire gently until it boils; take out the cauliflowers with a perforated skimmer, lay in order upon a dish, and pour the sauce over them.

SCALLOPED CAULIFLOWER.

Boil until tender, clip into neat clusters, and pack—the stems downward—in a buttered pudding-dish. Beat up a cupful of bread crumbs to a soft paste with two tablespoonfuls of melted butter and three of cream or milk; season with pepper and salt, bind with a beaten egg, and with this cover the cauliflower. Cover the dish closely and bake six minutes in a

quick oven; brown in five more, and serve very hot in the dish in which they were baked.

MASHED TURNIPS.

Peel and lay in cold water, slightly salted, until the water boils in the saucepan intended for them. Put them in and boil until very tender. The time will depend upon their age. Drain and mash in the cullender with a wooden spoon, stirring in at the last a tablespoonful of butter, with pepper and salt to taste, and serve hot.

If eaten with boiled corned beef, you may take a little of the liquor from the pot in which the meat is cooking; put it into a saucepan, boil up once to throw off the scum, skim clean, and cook the turnips in this.

YOUNG TURNIPS BOILED WHOLE.

Pare smoothly, and trim all into the same size and shape. Lay in cold water half an hour. Put on in boiling water, with a tablespoonful of butter, and stew until tender. Drain, dry, without crushing or breaking them; pile in a deep dish, and cover with a white sauce made of butter drawn in milk. Turnips should be eaten very hot always.

BOILED SPINACH.

In respect to quantity, spinach is desperately deceitful. I never see it drained after it is boiled without bethinking myself of a picture I saw many years since, illustrative of the perils of innocent simplicity. A small (lucky) boy and big (unlucky) one have been spending their holiday in fishing. While the former, well satisfied with the result of his day's sport, is busy putting up his rod and tackle, the designing elder dexterously substitutes his own string of minnows for the other's store of fine perch. The little fellow, turning to pack it up, without a suspicion of the cruel cheat, makes aterus

tl

hot in the

the water nem in and their age. on, stirring and salt to

ittle of the out it into im clean,

nd shape. ater, with rain, dry, lish, and in milk.

itful. It ing mye of the and big fishing, is day's esigning to for the to pack the aus

round eyes at his fellow, ejaculating, "How they have swhrunk!"

A young housekeeper of my acquaintance, ordering a spring dinner for herself and husband, purchased a quart of spinach. When it should have appeared upon the table, there came in its stead a platter of sliced egg, she having given out one for the dressing. "Where is the spinach?" she demanded of the maid of all work. "Under the egg, ma'am!" And it was really all there.

Moral.—Get enough spinach to be visible to the naked eye. A peck is not too much for a family of four or five.

Pick it over very carefully; it is apt to be gritty. Wash in several waters, and let it lie in the last half an hour at least. Take out with your hands, shaking each bunch well, and put into boiling water, with a little salt. Boil from fifteen to twenty minutes. When tender, drain thoroughly, chop very fine; put into a saucepan with a piece of butter the size of an egg, and pepper to taste. Stir until very hot, turn into a dish and shape into a flat-topped mound with a silver or wooden spoon; slice some hard-boiled eggs and lay on top.

SPINACH A LA CRÈME.

Boil and chop very fine, or rub through a cullender. Season with pepper and salt. Beat in, while warm, three table-spoonfuls melted butter (this is for a large dish). Put into a saucepan and heat, stirring constantly. When smoking hot, add three tablespoonfuls of cream and a teaspoonful white sugar. Boil up once, still stirring, and press firmly into a hot bowl or other mould. Turn into a hot dish and garnish with boiled eggs.

GREEN PEAS.

Shell and lay in cold water until you are ready to cook them. Put into salted boiling water, and cook from twenty minutes to half an hour. If young and fresh, the shorter time will suffice. If just gathered from your own vines and tender season only with salt. Market peas are greatly improved by the addition of a small lump of white sugar. It improves taste and color. The English always put it in, also a sprig of mint, to be removed when the peas are dished. Drain well, and dish, with a great lump of butter stirred in, and a little pepper Keep hot.

PEA FRITTERS OR CAKES. I

Cook a pint or three cups more peas than you need for dinner. Mash while hot with a wooden spoon, seasoning with pepper, salt, and butter. Put by until morning. Make a batter of two whipped eggs, a cupful of milk, quarter teaspoonful soda, a half teaspoonful cream tartar, and half a cup of flour. Stir the pea-mixture into this, beating very hard, and cook as you would ordinary griddle-cakes.

I can testify, from experience, that they make a delightful morning dish, and hereby return thanks to the unknown friend to whom I am indebted for the receipt.

ASPARAGUS (boiled.)

Cut your stalks of equal length, rejecting the woody or lower portions, and scraping the white part which remains. Throw into cold water as you scrape them. Tie in a bunch with soft strings—muslin or tape—and put into boiling water slightly salted. If very young and fresh, it is well to tie in a piece of coarse net to protect the tops. Boil from twenty to forty minutes, according to the age. Just before it is done, toast two or three slices of bread, cutting off the crust; dip in the asparagus liquor, butter, and lay in a hot dish. When you take off the asparagus, drain, unbind the bundle, and heap it upon the toast, with bits of butter between the stalks.

d

th

lit

od

re

ou

res

esp

the

ASPARAGUS AND EGGS.

Cut twenty-five or thirty heads of asparagus into bits half an inch long, and boil fifteen minutes. Have a cupful of rich drawn butter in a saucepan, and put in the asparagus when you have drained it dry. Heat together to a boil, seasoning with pepper and salt, and pour into a buttered bake-dish. Break five or six eggs carefully over the surface; put a bit of butter upon each; sprinkle with salt, and pepper, and put in the oven until the eggs are set.

BOILED ONIONS.

Cut off tops and tails, and skin them. Lay in cold water half an hour, then put into a saucepan with enough boiling water to cover them. Cook fifteen minutes and drain off the water, re-covering them with more from the boiling tea-kettle. Boil until a straw will pierce them; drain and put into a dish with pepper, salt, and plenty of butter. Send around drawn butter with them. Never cook onions in an iron pot.

STEWED ONIONS. ‡

Young onions should always be cooked in this way. Top, tail, and skin them, lay them in cold water half an hour or more, then put into a saucepan with hot water enough to cover them. When half done, throw off all the water, except a small teacupful—less, if your mess is small; add a like quantity of milk, a great spoonful of butter, with pepper and salt to taste. Stew gently until tender, and turn into a deep dish.

If the onions are strong and large, boil in three waters, throwing away all of the first and second, and reserving a very little of the third to mix with the milk.

It ought to be more generally known that the disagreeable odor left by any of the onion family upon the breath may be removed by chewing and swallowing a few grains of roasted coffee. No more nutritious vegetable ever finds its way to our tables, and it is greatly to be regretted that the unpleasant result just named should deter so many from eating it. It is especially beneficial to brain workers and nervous invalids—the very people who are least likely to taste it.

improved by mproves taste sprig of mint, ain well, and little pepper

you need for asoning with g. Make a er teaspoonalf a cup of y hard, and

a delightful nown friend

e woody or ch remains. in a bunch wiling water to tie in a a twenty to it is done, crust; dip sh. When andle, and the stalks.

bits half cupful of asparagus

BAKED ONIONS.

The large Spanish or Bermuda onions are the only kinds which are usually baked. Wash clean, but do not remove the skins. Boil an hour—the water should be boiling when they are put in, and slightly salt. Change it twice during this time, always replenishing with more, boiling-hot. Turn off the water, take the onions out and lay upon a cloth, that all the moisture may be absorbed or evaporate. Roll each in a round piece of buttered tissue-paper, twisting it at the top to keep it closed, and bake in a slow oven nearly an hour. When tender all through, peel them, put them into a deep dish, and brown slightly, basting with butter freely. This will take perhaps a quarter of an hour more. Serve in a vegetable dish, and pour over the melted butter, when you have sprinkled with pepper and salt.

STEWED TOMATOES. ‡

t

56

th

thi

sui

sea

ful

eac

Wh

boi.

the

E

Loosen the skins by pouring scalding water upon them; peel and cut them up, extracting the cores or hard part of the stem-end, and removing all unripe portions. Stew in a saucepan (tin or porcelain) half an hour, when add salt and pepper to taste, a teaspoonful of white sugar. and a tablespoonful of butter. Stew gently fifteen minutes longer, and serve.

Some cooks thicken the tomatoes with a little grated bread. A minced onion—a small one—improves the flavor. Another pleasant variety is to put a quarter as much green corn as you have tomatoes into the saucepan when it is first set on the fire, and stew gently.

STUFFED BAKED TOMATOES. ‡

Choose large, smooth tomatoes, and cut a thin slice from the blossom end of each, laying it aside for further use. Scoop out the inside, and chop fine with a little grated bread, some green corn, salt, pepper, a teaspoonful white sugar, and a tablespoonful butter. Mix well, and stuff the hollowed tomatoes. Fit the top on neatly, place in circular rows in a deep dish and bake three-quarters of an hour, to a light brown. Fill the interstices with the fore-meat if you have any left, before you bake. Do not peel them.

SCALLOPED TOMATOES. 1

Peel and cut in slices a quarter of an inch thick. Pack in a pudding-dish in alternate layers, with a force-meat made of bread-crumbs, butter, salt, pepper, and a little white sugar. Spread thickly upon each stratum of tomatoes, and when the dish is nearly full, put tomatoes uppermost, a good bit of butter upon each slice. Dust with pepper and a little sugar Strew with dry bread crumbs, and bake covered half an hour; remove the lid and bake brown.

SCALLOP OF TOMATOES AND GREEN CORN. \$

This is made as above, substituting for the bread-crumbs in the fore-meat, green corn cut from the cob, and seasoning with some fat pork chopped very fine, a minced shallot, pepper, salt, and sugar. Let the top layer be tomatoes, butter and season, and sift grated bread-crumbs over it to brown the scallop. Bake covered half an hour; uncover and leave in the oven as much longer. This time is for a large dishful.

BROILED TOMATOES.

Select large, firm ones, and do not peel. Slice half an inch thick, and broil upon an oyster gridiron. A few minutes wil suffice to cook them. Have ready in a cup some hot butter, seasoned with pepper, salt, a little sugar, and a half a teaspoonful of made mustard. As soon as the tomatoes are done, dip each piece in this mixture and lay upon a hot chafing-dish. When all are dished, heat what remains of the seasoning, to a boil, pour upon them, and serve at once.

Broiled tomatoes are much liked by those who have eaten them cooked in this manner.

our. When dish, and I take pertable dish, sprinkled on them;

only kinds

remove the when they

g this time,

rn off the

that all the

each in a

the top to

part of the in a saucend pepper poonful of ve. ted bread. Another

orn as you

on the fire.

slice from se. Scoop ead, some ar, and a wed tomain a deep

BAKED TOMATOES (Plain).

Peel and slice a quarter of an inch thick. Pack in a pudding-dish, seasoning each layer with salt, pepper, butter, and a very little white sugar. Bake covered half an hour, remove the lid, and brown for fifteen minutes. Five minutes before taking from the oven, pour over the top three or four table-spoonfuls of cream whipped up for a few minutes with melted butter.

RAW TOMATOES.

Do not loosen the skins with scalding water. It impairs the flavor and destroys the crispness. Pare with a keen knife, slice and lay in a glass dish. Season with pepper, salt, and vinegar, stirring a piece of ice rapidly around in the dressing before pouring it over the tomatoes, and setting the dish in the refrigerator until wanted.

There is no salad, excepting, perhaps, lettuce and cucumbers, that is more improved by the use of ice than tomatoes.

RAW CUCUMBERS.

to

se

m

mi

car

thi

froi

eno

unt

Pot

Stev

stir

cold

into and

Pare neatly from end to end, and lay in ice-water one hour. Wipe them and slice thin. Season with pepper, salt, and vinegar—and oil, if you wish—laying some bits of ice among them, with thin slices of onion. Cucumbers should be gathered while the dew is on them, and eaten the same day. Leave them in a cool place until you are ready to pare them.

FRIED CUCUMBERS. 1

Pare and lay in ice-water half an hour. Cut lengthwise into slices nearly half an inch thick, and lay in ice-water ten minutes longer. Wipe each piece dry with a soft cloth, sprinkle with pepper and salt, and dredge with flour. Fry to a delicate brown in sweet clarified dripping, nice lard, or butter.

Many declare that cucumbers are never fit to eat unless fried, and they are assuredly far more wholesome than when served raw.

Pack in a pudar, butter, and a hour, remove ninutes before four tables with melted

It impairs the a keen knife, per, salt, and the dressing the dish in

and cucumtomatoes.

er one hour.
er, salt, and
f ice among
should be
same day.
pare them.

elengthwise ele-water ten th, sprinkle a delicate tter.

eat unless than when

Boiled GREEN CORN.

Choose young sugar-corn, full grown, but not hard; test with the nail. When the grain is pierced, the milk should escape in a jet, and not be thick. Clean by stripping off the outer leaves, turn back the innermost covering carefully, pick off every thread of silk, and recover the ear with the thin husk that grew nearest it. Tie at the top with a bit of thread, put into boiling water salted, and cook fast from twenty minutes to half an hour, in proportion to size and age. Cut off the stalks close to the cob, and send whole to the table wrapped in a napkin.

Or, you can cut from the cob while hot, and season with butter, pepper, and salt. Send to table in a root or vegetable dish.

CORN AND TOMATOES.

Take equal quantities of green corp cut from the cob, and tomatoes sliced and peeled. Stew together half an hour; season with pepper, salt, and a very little sugar. Stew fifteen minutes longer, and stir in a great lump of butter. Five minutes later, pour out and serve.

SUCCOTASH.

This is made of green corn and Lima beans, although you can substitute for the latter string or butter beans. Have a third more corn than beans, when the former has been cut from the cob and the beans shelled. Put into boiling water enough to cover them—no more—and stew gently together until tender—perhaps half an hour—stirring now and then. Pour off nearly all the water, and add a large cupful of milk. Stew in this, watching to prevent burning, for an hour; then stir in a great lump of butter, a teaspoonful of flour wet with cold milk, pepper and salt to taste. Boil up once, and pour into a deep vegetable-dish. If you use string-beans, string and cut up into half-inch lengths before cooking.

GREEN CORN PUDDING. 1

I quart milk.

5 eggs.

2 tablespoonfuls melted butter.

white sugar.

I dozen ears of corn-large ones.

Grate the corn from the cob; beat the whites and yolks of the eggs separately. Put the corn and yolks together, stir hard, and add the butter; then the milk gradually, beating all the while; next the sugar and a little salt; lastly the whites. Bake slowly at first, covering the dish, for an hour. Remove the cover, and brown finely.

16

as

de

it:

pie

to

wat

this

bits

onc

Oyst

SI

piec

the t

crack

brown

Wa

This is a most delicious accompaniment to a meat course, when properly mixed and baked. Warm up what is left from dinner for breakfast, by moistening it with a little warm milk and stirring in a saucepan until smoking hot. You can make this pudding from canned corn in winter.

GREEN CORN FRITTERS OR CAKES. 1

Grate the corn, and allow an egg and a half for every cupful, with tablespoonful of milk or cream. Beat the eggs well, add the corn by degrees, beating very hard; salt to taste; put a tablespoonful of melted butter to every pint of corn; stir in the milk, and thicken with just enough flour to hold them together—say a tablespoonful for every two eggs. You may fry in hot lard, as you would fritters, but a better plan is to cook upon a griddle, like batter cakes. Test a little first, to see that it is of the right consistency.

Eaten at dinner or breakfast, these always meet with a cordial welcome.

STEWED GREEN CORN.

Cut from the cob, and stew fifteen minutes in boiling water. Turn off most of this, cover with cold milk, and stew until very tender, adding, before you take it up, a large lump of butter cut into bits and rolled in flour. Season with pepper and salt to taste. Boil five minutes, and serve.

Cold corn left from dinner should be cut from the cob and stewed a few minutes in a little milk, adding seasoning as above. Or, you can mix it with chopped cold potatoes—Irish or sweet; heat a piece of butter or beef-dripping in a fryingpan, and stir in the mixture until smoking hot. Never throw away a good ear of sweet corn.

ROASTED GREEN CORN.

Turn back the husks upon the stalk, pick off the silk, secover with the husks closely as possible, and roast in the hot ashes of a wood-fire. Eat with butter, salt, and pepper, out of doors, in the forest, or on the beach.

SALISFY OR OYSTER-PLANT. (Stewed.) ‡

Scrape the roots, dropping each into cold water as soon as it is cleansed. Exposure to the air blackens them. pieces an inch long, put into a saucepan with hot water enough to cover them, and stew until tender. Turn off nearly all the water, and add a cupful of cold milk. Stew ten minutes after this begins to boil; put in a great lump of butter, cut into bits, and rolled in flour; pepper and salt to taste. Boil up once, and serve. The taste is curiously like that of stewed

FRIED EGG-PLANT. 1

Slice the egg-plant at least half an inch thick; pare each · piece carefully, and lay in salt and water, putting a plate upon the topmost to keep it under the brine, and let them alone for an hour or more. Wipe each slice, dip in beaten egg, then in cracker-crumbs, and fry in hot lard until well done and nicely

BOILED CARROTS.

Wash and scrape well, and lay in cold water half an hour.

es and yolks of s together, stir ally, beating all tly the whites. our. Remove

meat course, hat is left from tle warm milk You can make

or every cupful, the eggs well, It to taste; put f corn; stir in to hold them You may S. ter plan is to

. 1

meet with a

little first, to

boiling water. nd stew until arge lump of If large, split them, or cut across in two or three pieces. Put into boiling water, slightly salted, and boil until tender. Large ones will require nearly an hour and a half to cook. Young carrots should only be washed before they are boiled, and the skin be rubbed off with a cloth afterward. Butter well, and serve hot.

STEWED CARROTS.

Scrape, and lay in cold water half an hour or more. Boil whole three-quarters of an hour, drain, and cut into round slices a quarter of an inch thick. Put on in a saucepan with a teacupful of broth—veal, or beef, or mutton; pepper and salt to taste, and stew gently half an hour. Just before they are done, add four tablespoonfuls cream or milk and a good lump of butter cut into bits, and rolled in flour. Boil up and serve.

If you have not the broth, use water, and put in a tablespoonful of butter when the saucepan is set on the fire, in addition to the quantity I have specified.

MASHED CARROTS.

Wash, scrape, and lay in cold water a while. Boil very tender in hot water, slightly salted. Drain and mash with a beetle or wooden spoon, working in a large spoonful of butter, with pepper and salt. A little cream will improve them. Mound as you would mashed potatoes, and stamp a figure upon them, or mark in squares with a knife.

FRENCH, OR STRING OR "SNAP" BEANS.

Break off the tops and bottoms and "string" carefully. Then pare both edges with a sharp knife, to be certain that no remnant of the tough fibre remains. Not one cook in a hundred performs this duty as deftly and thoroughly as it should be done. I have heard several gentlemen say that they could always tell, after the first mouthful, whether the mistress or the hireling had "strung" the beans. It is a tedious and

fif pa gro cul a g

0

pi

the It n

SI

with

until

boiling well well

small

nearly

Wash several two ho firmly, h in a gre

Wash,
If cut w

ee pieces. Put l tender. Large cook. Young boiled, and the utter well, and

or more. Boil cut into round saucepan with ; pepper and st before they k and a good Boil up and

out in a tableon the fire, in

oil very tender ith a beetle or of butter, with nem. Mound re upon them,

INS. g" carefully.

ertain that no e cook in a roughly as it a say that they er the mistress a tedious and disagreeable business, this pulling bits of woody thread out of one's mouth when he wants to enjoy his dinner.

Cut the beans thus cleared of their troublesome attachés, ir pieces an inch long, and lay in cold water with a little salt for fisteen or twenty minutes. Drain them, and put into a sauce pan of boiling water. Boil quickly, twenty minutes if wen grown-less if small-at any rate, until tender. Drain in a cullender until the water ceases to drip from them. Dish with a great spoonful of butter stirred in.

To my taste, beans need to have a bit of bacon boiled with them—whole, or chopped into bits that dissolve in the boiling. It mellows the rank tacks you seek to remove by boiling.

LIMA AND BUTTER BEANS.

Shell into cold water; let them lie awhile; put into a pot with plenty of boiling water and a little salt, and cook fast until tender. Large ones sometimes require nearly an hour's boiling. The average time is forty minutes. Drain and butter well when dished, peppering to taste.

KIDNEY AND OTHER SMALL BEANS.

Shell into cold water, and cook in boiling until tender. A small piece of fat bacon boiled with them is an advantage to nearly all. If you do this, do not salt them.

DRIED BEANS.

Wash and soak over night in lukewarm water, changing it several times for warmer. If this is done they will require but two hours' boiling. Drain very thoroughly, pressing them firmly, but lightly, in the cullender with a wooden spoon; mix in a great lump of butter when they are dished.

BOILED BEETS.

Wash, but do not touch with a knife before they are boiled. If cut while raw, they bleed themselves pale in the hot water.

Boil until tender— if full-grown at least two hours. When done, rub off the skins, slice round if large, split if young, and butter well in the dish. Salt and pepper to taste.

A nice way is to slice them upon a hot dish, mix a great spoonful of melted butter with four or five of vinegar, pepper and salt, heat to boiling, and pour over the beets.

Instead of consigning the cold ones "left over" to the swill pail, pour cold vinegar upon them and use as pickles with cold or roast meat.

STEWED BEETS.

Boil young, sweet beets, until nearly done; skin and slice them. Put into a saucepan with a minced shallot and parsley, two tablespoonfuls melted butter, a little quantity of vinegar, some salt and pepper. Set on the fire and simmer twenty minutes, shaking the saucepan now and then. Serve with the gravy poured over them.

BCILED PARSNIPS.

fe

bo in

pl

ha

th

ru

tre

wh

If young, scrape before cooking. If old, pare carefully, and if large, split. Put them into boiling water, salted, and boil, if small and tender, from half to three-quarters of an hour, if full-grown, more than an hour. When tender, drain and slice lengthwise, buttering well when you dish.

FRIED PARSNIPS. 1

Boil until tender, scrape off the skin, and cut in thick lengthwise slices. Dredge with flour and fry in hot dripping or lard, turning when one side is browned. Drain off every drop of fat; pepper and serve hot.

PARSNIP FRITTERS. \$

Boil tender, mash smooth and fine, picking out the woody bits. For three large parsnips allow two eggs, one cup rich milk, one tablespoonful butter, one teaspoonful salt, three When done, ig, and butter

mix a great legar, pepper

over" to the se as pickles

kin and slice t and parsley, ty of vinegar, mmer twenty Serve with the

carefully, and lted, and boil, of an hour, if train and slice

d cut in thick n hot dripping Orain off every

out the woody s, one cup rich aful salt, three tablespoonfuls flour. Beat the egg light, stir in the mashed parsnips, beating hard; then the butter and salt, next the milk, lastly the salt. Fry as fritters, or as griddle-cakes.

MASHED PARSNIPS.

Boil and scrape them, mash smooth with the back of a wooden spoon, or a potato-beetle, picking out the fibres; mix in three or four spoonfuls of cream, a great spoonful of butter, pepper and salt to taste. Heat to boiling in a saucepan, and serve. Heap in a mound as you would potato cooked in the same way.

BUTTERED PARSNIPS.

Boil tender and scrape. Slice a quarter of an inch thick lengthwise. Put into a saucepan with three tablespoonfuls melted butter, pepper and salt, and a little chopped parsley. Shake over the fire until the mixture boils. Lay the parsnips in order upon a dish, pour the sauce over them, and garnish with parsley. It is a pleasant addition to this dish to stire few spoonfuls of cream into the sauce after the parsnips are taken out; boil up, and pour upon them.

ARTICHOKES.

Strip off the outer leaves, and cut the stalks close to the bottom. Wash well and lay in cold water two hours. Immerse in boiling water, the stalk-ends uppermost, with an inverted plate upon them to keep them down. Boil an hour and a half, or until very tender. Arrange in circles upon a dish, the tops up, and pour drawn butter over them.

SUMMER SQUASH OR CYMBLING.

There are many varietics of this vegetable, but the general rules for cooking them are the same. Unless they are extremely tender, it is best to pare them, cutting away as little as possible besides the hard outer rind. Take out the seeds, when you have quartered them, and lay the pieces in cold

water. Boil until tender throughout. Drain well, pressing out all the water; mash soft and smooth, seasoning with butter, pepper, and salt. Do this quickly, that you may serve up hot.

WINTER SQUASH.

Pare, take out the seeds, cut into small pieces, and stew until soft and tender. Drain, press well, to rid it of all the water, and mash with butter, pepper, and salt. It will take much longer to cook than the summer squash, and before you put it into hot water, should lie in cold at least two hours.

STEWED PUMPKIN.

Cut in two, extract the seeds, slice, and pare. Cover with cold water for an hour; put over the fire in a pot of boiling water and stew gently, stirring often, until it breaks to pieces. Drain and squeeze, rub through a cullender, then return to the saucepan with a tablespoonful of butter, pepper, and salt to taste. Stir rapidly from the bottom until very hot, when dish, rounding into a mound, with "dabs" of pepper on the top.

BAKED PUMPKIN.

Choose the richest pumpkin you can find; take out the seeds, cut in quarters or eighths, pare, and slice lengthwise half an inch thick. Arrange in layers—not more than two or three slices deep—in a shallow but broad baking-dish. Put a very little water in the bottom, and bake very slowly until not only done, but dry. It requires a long time, for the heat should be gentle. Butter each strip on both sides when you dish, and eat hot with bread and butter for tea.

n

0

d

SC

ar

w

al

If yo

po

Bu

I have been assured, by people who have tried it, that this is a palatable dish to those who are fond of the flavor of pumpkin. I insert it here upon their recommendation—not my own.

POKE STALKS.

When the young stalks are not larger than a man's little

pressing with butmay serve

and stew of all the will take before you hours.

Cover with of boiling to pieces. urn to the ud salt to when dish, he top.

e out the engthwise an two or h. Put a until not the heat when you

that this is pumpkin. own.

an's little

finger, and show only a tust of leaves at top a sew inches above ground, is the time to gather them. They are unsit for table use when larger and older. Scrape the stalks, but do not cut off the leaves. Lay in cold water with a little salt, for two hours. Tie in bundles, as you do asparagus, put into a saucepan of boiling water, and cook for three-quarters of an hour. Lay buttered toast in the bottom of a dish, untie the bundles, and pile the poke evenly upon it, buttering very well, and sprinkling with pepper and salt. This is a tolerable substitute for asparagus.

MUSHROOMS.

Imprimis.—Have nothing to do with them until you are an excellent judge between the true and false. That sounds somewhat like the advice of the careful mother to her son, touching the wisdom of never going near the water until he learned how to swim-but the caution can hardly be stated too strongly. Not being ambitious of martyrdom, even in the cause of gastronomical enterprise, especially if the instrument is to be a contemptible, rank-smelling fungus, I never eat or cook mushrooms; but I learned, years ago, in hill-side rambles, how to distinguish the real from the spurious article. Shun low, damp, shady spots in your quest. The good mushrooms are mostly plenty in August and September, and spring up in the open, sunny fields or commons, after low-lying fogs or soaking dews. The top is a dirty white, -par complaisance, pearl-color, -the underside pink or salmon, changing to russet or brown soon after they are gathered. The poisonous sport all colors, and are usually far prettier than their virtuous kindred. Those which are dead white above and below, as well as the stalk are also to be let alone.

Cook a peeled white onion in the pot with your mushrooms. If it turn black, throw all away, and be properly thankful for your escape. It is also deemed safe to reject the mess of wild pottage, if, in stirring them, your silver spoon should blacken. But I certainly once knew a lady who did not discover until

hers was eaten and partially digested, that the silver had come to grief in the discharge of duty. It was very dark, and required a deal of rubbing to restore cleanliness and polish; but the poison—if death were, indeed, in the pot—was slow in its effects, since she lived many years after the experiment. It is as well, perhaps, though not to repeat it too often.

To re-capitulate.—The eatable ones are round when they first show their heads in a critical world. As they grow, the lower part unfolds and reveals a lining of salmon fringe, while the stalk and top are dirty white. When the mushroom is more than twenty-four hours old, or within a few hours after it is gathered, the salmon changes to brown. The skin can also be more easily peeled from the edges than in the spurious kinds.

STEWED MUSHROOMS.

Choose button mushrooms of uniform size. Wipe clean and white with a wet flannel cloth, and cut off the stalks. Put into a porcelain saucepan, cover with cold water, and stew very gently fifteen minutes. Salt to taste; add a tablespoonful of cream whipped up with an egg, stir two minutes without letting it boil, and serve.

BAKED MUSHROOMS.

Take fresh ones,—the size is not very important,—cut off nearly all the stalks, and wipe off the skin with wet flannel. Arrange neatly in a pie dish, pepper and salt, sprinkle a little mace among them, and lay a bit of butter upon each. Bake about half an hour, basting now and then with butter and water, that they may not be too dry. Serve in the dish in which they were baked, with maître d'hôtel sauce poured over them.

BROILED MUSHROOMS.

Peel the finest and freshest you can get, score the under

side, and cut the stems close. Put into a deep dish and anoint well, once and again, with melted butter. Salt and pepper, and let them lie in the butter an hour and a half. Then broil over a clear, hot fire, using an oyster-gridiron, and turning it over as one side browns. Serve hot, well buttered, pepper and salt, and squeeze a few drops of lemon-juice upon each.

CELERY.

Wash and scrape the stalks when you have cut off the roots. Cut off the green leaves and reject the greenest, toughest stalks. Retain the blanched leaves that grow nearest the heart. Keep in cold water until you send to the table. Serve in a celery glass, and let each guest dip in salt for himself. (See Celery Salad.)

RADISHES.

A friend of mine, after many and woful trials with "the greatest plague of life," engaged a supercilious young lady who "only hired out in the best of families as a professed cook." She arrived in the afternoon, and was told that tea would be a simple affair-bread and butter, cold meat, cake, and a dish of radishes, which were brought in from the garden as the order was given. The lady was summoned to the parlor at that moment, and remarked in leaving-"You can prepare those now, Bridget." Awhile later she peeped into the kitchen, attracted by the odor of hot fat. The frying-pan hissed on the fire, the contents were half a pound of butter, and the "professional" stood at the table with a radish topped and tailed in one hand, a knife in the other. "I'm glad to see ye," thus she greeted the intruder. "Is it paled or onpaled ye'll have them radishes? Some of the quality likes'em fried wid the skins on-some widout. I thought I'd wait and ask yerself."

My readers can exercise their own choice in the matter of peeling, putting the frying pan out of the questio r. sh

hen they grow, the ge, while proom is ours after skin can he spuri-

lver had

ry dark,

ness and

ie pot-

after the

repeat it

lks. Put and stew lespoonwithout

cut off flannel. e a little a. Bake tter and dish in ared over

e under

and lay them in ice-water so soon as they are gathered. Cut off the tops when your breakfast or supper is ready, leaving about an inch of the stalks on; scrape off the skin if you choose, but the red ones are prettier if you do not; arrange in a tall glass or a round glass saucer, the stalks outside, the points meeting in the centre; lay cracked ice among them and send to table. Scrape and quarter the large white ones.

Good radishes are crisp to the teeth, look cool, and taste hot.

BOILED HOMINY.

The large kind, made of cracked, not ground corn, is erroneously termed "samp" by Northern grocers. This is the Indian name for the fine grained. To avoid confusion, we will call the one large, the other small. Soak the large over night in cold water. Next day put it into a pot with at least two quarts of water to a quart of the hominy, and boil slowly three hours, or unti' it is soft. Drain in a cullender, heap in a root-dish, and stir in butter, pepper and salt.

Soak the small bominy in the same way, and boil in as much water, slowly, stirring very often, almost constantly at the last. It should be as thick as mush, and is generally eaten at breakfast with sugar, cream, and nutmeg. It is a good and exceedingly wholesome dish, especially for children. The water in which it is boiled should be slightly salt. If soaked in warm water, and the same be changed once or twice for warmer, it will boil soft in an hour. Boil in the last water.

FRIED HOMINY.

If large, put a good lump of butter or dripping in the frying-pan and heat. Turn in some cold boiled hominy, and cook until the under-side is browned. Place a dish upsidedown on the frying-pan and upset the latter, that the brown crust may be uppermost.

Eat with meat.

Cut the small hominy in slices and fry in hot lard or drip

Cut eaving if you rrange e, the m and

taste

m. is his is ision, lårge ith at boil nder.

in as ly at eaten and The aked e for

r.

the and sideown.

irip

pings. Or, moisten to a soft paste with milk; beat in some melted butter, bind with a beaten egg, form into round cakes with your hands, dredge with flour and fry a light brown.

HOMINY CROQUETTES. 1

To a cupful of cold boiled hominy (small-grained) add a tablespoonful melted butter and stir hard, moistening, by degrees, with a cupful of milk, beating to a soft light paste. Put in a teaspoonful of white sugar, and lastly, a well-beaten egg. Roll into oval balls with floured hands, dip in beaten egg, then cracker-crumbs, and fry in hot lard.

Very good !

BAKED HOMINY. \$

To a cupful of cold boiled hominy (small kind) allow two cups of milk, a heaping teaspoonful of butter, a teaspoonful of white sugar, a little salt and three eggs. Beat the eggs very light, yolks and whites separately. Work the yolks first into the hominy, alternately with the melted butter. thoroughly mixed, put in sugar and salt, and go on beating while you soften the batter gradually with the milk. Be careful to leave no lumps in the hominy. Lastly stir in the whites, and bake in a buttered pudding dish until light, firm, and delicately browned.

This can be eaten as a dessert, but it is a delightful vegetable, and the best substitute that can be devised for green corn pudding.

RICE CROQUETTES. !

Half a cup of rice.

I pint milk.

2 tablespoonfuls sugar.

3 eggs.

A little grated lemon-peel.

r tablespoonful melted butter.

A saltspoonful salt.

Soak the rice three hours in warm water enough to cover it. Drain almost dry, and pour in the milk. Stew in a ferina-kettle, or one saucepan set in another of hot water, until the rice is very tender. Add the sugar, butter, and salt, and simmer ten minutes. Whisk the eggs to a froth, and add cautiously, taking the saucepan from the fire while you whip them into the mixture. Return to the range or stove, and stir while they thicken, not allowing them to boil. Remove the saucepan, and add the grated lemon-peel; then turn out upon a well-greased dish to cool. When cold and stiff, flour your hands and roll into oval or pear-shaped balls; dip in beaten egg, then in fine cracker-crumbs, and fry in nice lard.

BOILED RICE.

Pick over carefully and wash in two waters, letting it stand in the last until you are ready to boil. Have ready some boiling water slightly salted, and put in the rice. Boil it just twenty minutes, and do not put a spoon in it, but *shake* up hard and often, holding the cover on with the other hand. When done, drain off the water, and set the sauce-pan uncovered upon the range, where the rice will dry, not burn, for five minutes.

Eat with boiled mutton or fowls.

BAKED MACARONI, 1

Break half a pound of pipe macaroni in pieces an inch long and put into a saucepan of boiling water slightly salted. Stew gently twenty minutes. It should be soft, but not broken or split. Drain well and put a layer in the bottom of a buttered pie or pudding-dish; upon this grate some mild, rich cheese, and scatter over it some bits of butter. Spread upon the cheese more macaroni, and fill the dish in this order, having macaroni at the top, buttered well, without the cheese. Add a few spoonfuls of cream or milk, and a very little salt. Bake covered half an hour, then brown nicely, and serve in the bake-dish.

MACARONI A LA CRÈME. ‡

Cook the macaroni ten minutes in boiling water. Drain this off, and add a cupful of milk, with a little salt. Stew until tender. In another saucepan beat a cup of milk to boiling, thicken with a teaspoonful of flour, stir in a tablespoonful of butter, and lastly, a beaten egg. When this thickens, pour over the macaroni after it is disl ed.

This is a simple and good dessett, eater with butter, sugar, and nutmeg, or sweet sauce. If set o with meat, grate cheese thickly over it, or send around a saucer of grated cheese

EGGS.

To guess I do not say determine) whether an egg is good, shut one eye; frame the egg in the hollow of the hand, telescope-wise, and look at the sun through it with the open eye. If you can distinctly trace the outline of the yolk and the white looks clear around it, the chances are in favor of the egg and the buyer. Or, shake it gently at your ear. If addled, it will gurgle like water; if there is a chicken inside, you may disguish a slight "thud" against the sides of the egg. Or, still again you may try eggs from your own poultry-yard by putting them into a pan of cold water. The freshest sink first. Those that float are questionable-generally worse,

The best plan is to break them. In making cake, or anything that requires more than one, break each over a saucer, that it may be alone in its condemnation, if bad. doubtful ones without hesitation. Yield implicit trust, or none

Keep eggs in a cool, not cold place. Pack in bran or salt, with the small end downward, if you wish to use within two or three weeks; and furthermore, take the precaution to grease them well with linseed oil, or wash them over with a weal;

it stand dy some oil it just shake up ier hand. -pan un-

burn, for

cover it.

a ferina-

until the

and sim-

and add you whip

e, and stir nove the

out upon

our your

n beaten

nch long d. Stew roken or buttered cheese, e cheese nacaroni d a few covered e-dish.

solution of gum tragacanth or varnish. This excludes the air. Another way is to make some pretty strong lime-water, allowing a pound of lime to a gallon of boiling water. When perfectly cold, fill a large jar with it in which you have packed the eggs, small end downward; lay a light saucer upon the top to keep them under water, and keep in a cool place. Renew the lime-water every three weeks. You may add an ounce of saltpetre to it.

Eggs for boiling may be "canned" as follows: So soon as they are brought in from the nests, put two or three dozen at a time in a deep pan; pour scalding water over them; let it stand thirty seconds, and turn it all off. Cover immediately with more scalding water, and repeat the process yet the third time. Wipe dry, and pack in bran or salt when they cool. This hardens the albumen into an air-tight case for the yolk. Of course, you cannot use these eggs for cake or syllabubs, or anything that is prepared with whipped eggs. Pack with the small end down.

tl

te

po

th

sti

so

A

tha

the

dro

of i

car

and

Gar

in th

and

BOILED EGGS.

Put into a saucepan of boiling water with a tablespoon, not to break or crack them. Only a slovenly cook, or a careless one, drops them in with her fingers. Boil steadily three minutes, if you want them soft—ten, if hard.

Another way is to put them on in cold water, and let it come to a beil, which will be in ten minutes. The inside, white and yoke, will be then of the consistency of custard. Many gourmands like them best thus. Still another is to put them in one of the silver egg-boilers used on the breakfast-table (a covered bowl will do as well); cover them with boiling water, and let them stand three minutes. Pour this off, and refill with more, also boiling hot, and leave them in it five minutes longer. Wrap in a napkin in a deep dish, if you have not a regular egg-dish.

DROPPED OR POACHED EGGS.

strain some boiling water into a frying-pan, which must also

oe perfectly clean. The least impurity will mar the whiteness of the eggs. When the water boils, break the eggs separately into a saucer. Take the frying-pan off, and slip the eggs, one by one, carefully upon the surface. When all are in, put back over the fire and boil gently three minutes Take out with a perforated skimmer, drain, and lay upon slices of buttered toast in a hot dish. Garnish with parsley, and dust with pep per and salt.

POACHED EGGS A LA CRÈME. \$

Nearly fill a clean frying-pan with strained water boilinghot; strain a tablespoonful of vinegar through double muslin, and add to the water with a little salt. Slip your eggs from the saucer upon the top of the water (first taking the pan from the fire). Boil three minutes and a half, drain, and lay on buttered toast in hot dish. Turn the water from the pan and pour in half a cupful of cream or milk. If you use the latter, thicken with a very little corn-starch. Let it heat to a boil, stirring to prevent burning, and add a great spoonful of butter, some pepper and salt. Boil up once, and pour over the eggs A better way still is to heat the milk in a separate saucepan, that the eggs may not have to stand. A little broth improves the sauce.

HAM AND EGGS.

Fry the eggs in a little very nice salted lard; drain off every drop of grease, and lay them upon a hot dish. with neat slices of fried ham around the edger half the size of the slice at first carved from the ham. Trim off the rough edges of the eggs, and cut the ham evenly in oblong pieces before dishing. Garnish with parsley.

FRIED EGGS.

Melt some butter in a frying pan, and when it hisses drop in the eggs carefully. Fry three minutes; dust with pepper and salt, and transfer to a hot dish.

ay add an o soon as dozen at

des the air.

ater, allow-

When per-

ive packed

upon the

cool place.

m; let it mediately the third they cool. the yolk. labubs, or with the

poon, not a careless lily three

t it come white and iny gourm in one a covered r, and let ith more, s longer. a regular

nust also

FRICASSEED EGGS. T

Boil the eggs hard, cut in half crosswise, and take out the yolks. Chop these fine, or rub to a paste, with a little ground tongue or ham or cold fowl, some minced parsley, some melted butter, and a very little made mustard. Work well together and fill the whites with it, setting them close together in a deep covered dish, the open ends up. Have ready some veal gravy or chicken broth; heat to boiling in a saucepan with a half teaspoonful chopped parsley, salt pepper, and lastly three tablespoonfuls of cream to a cup of broth. Boil up; pour smoking hot over the eggs, let them stand five minutes, closely covered, and send to table

This is not an expensive dish. Eggs are always a cheaper breakfast-dish for a small family than meat, even at fifty cents a dozen. Six will make a nice quantity of the fricassee, and it is a delicious relish. Always drop hard-boiled eggs into cold water as soon as they are done, to prevent the yolks from turning black.

BREADED EGGS. \$

Boil hard, and cut in round thick slices. Pepper and salt; dip each in beaten raw egg, then in fine bread-crumbs or powdered cracker, and fry in nice dripping or butter, hissing hot. Drain off every drop of grease, and serve on a hot dish for breakfast, with sauce, like that for fricasseed eggs, poured over them.

SCRAMBLED EGGS. \$

Put a good piece of butter in a frying-pan, and when it is not drop in the eggs, which should be broken whole into a bowl. Stir in with them a little chopped parsley, some pepper and salt, and keep stirring to and fro, up and down, without cessation, for three minutes. Turn out at once into a hot dish, or upon buttered toast, and eat without delay.

SCALLOPED EGGS. 1

Make a force-meat of chopped ham-ground is better-fine

bread-crumbs, pepper, salt, a little minced parsley, and some melted butter. Moisten with milk to a soft paste, and half fill some patty-pans or scallop-shells with the mixture. Break an egg carefully upon the top of each, dust with pepper and salt, and sift some very finely powdered cracker over all. Set in the oven, and bake until the eggs are well set—about eight minutes. Eat hot. They are very nice. You can substitute ground tongue for the ham.

POACHED EGGS, WITH SAUCE. \$

Make the sauce by putting half a cupful of hot water in a saucepan, with a teaspoonful of lemon-juice, three tablespoonfuls of veal or chicken broth (strained), pepper, salt, mace, and a tablespoonful of butter, with a little minced parsley. Boil slowly ten minutes, and stir in a well-whipped egg carefully, lest it should curdle. Have ready some poached eggs in a deep dish, and pour the sauce over them.

EGGS UPON TOAST. 1

Put a good lump of butter into the frying-pan. When it is hot, stir in four or five well-beaten eggs, with pepper, salt, and a little parsley. Stir and toss for three minutes. Have ready to your hand some slices of buttered toast (cut round with a tin cake-cutter before they are toasted); spread thickly with ground or minced tongue, chicken, or ham. Heap the stirred egg upon those in mounds, and set in a hot dish garnished with parsley and pickled beets.

OMELETTE (plain). \$

Beat six eggs very light, the whites to a stiff froth that will stand alone, the yolks to a smooth thick batter. Add to the yolks a small cupful of milk, pepper and salt, lastly stir in the whites lightly. Have ready in a hot frying-pan a good lump of butter. When it hisses, pour in your mixture gently and set over a clear fire. It should cook in ten minutes at most. Do

take out the ittle ground ome melted rell together er in a deep e veal gravy oan with a and lastly. Boil up; we minutes,

s a cheaper t fifty cents cassee, and gs into cold s from turn-

er and salt;
-crumbs or
tter, hissing
a hot dish
ggs, poured

when it is whole into a ome pepper wn, without a hot dish,

petter—fine

not stir, but contrive, as the eggs "set," to slip a broad-bladed knife under the omelette to guard against burning at the bottom. The instant "hiss" of the butter as it flows to the hottest part of the pan will prove the wisdom and efficacy of the precaution. If your oven is hot, you may put the frying-pan in it as soon as the middle of the omelette is set. When done, lay a hot dish bottom upward on the top of the pan, and dexterously upset the latter to bring the browned side of the omelette uppermost. Eat soon, or it will fall.

I know these directions to be worthy of note. I have never seen lighter or better omelettes anywhere than an households where these have been the rule for years in the manufacture of this simple and delightful article of food.

CAULIFLOWER OMELETTE.

Chop some cold cauliflower very fine, and mix in when your omelette is ready to go into the pan. Season highly with cayenne pepper and salt.

ASPARAGUS OMELETTE

Is made of the tops only, minced and seasoned, and stirred in as is the cauliflower. *Tomato omelette* has stewed tomato spread over the surface, and is then doubled in half.

EGG-BALLS FOR SOUP. :

Rub the yolks of three or four hard-boiled eggs to a smooth paste with a very little melted butter, pepper, and salt. To these add two raw ones, beaten light, and enough flour to hold the paste together. Make into balls with floured hands and set in a cool place until just before your soup comes off, when put in carefully and boil one minute.

OMELETTE AUX FINES HERBES.

After the yolks and whites are mixed together with the milk, stir in, with two or three strokes of the spoon or whisk,

two tablespoonfuls of chopped parsley, green thyme, and sweet marjoram, with pepper and salt. Fry instantly.

CHEESE OMELETTE.

Grate some rich old cheese, and having mixed the omelette as usual, stir in the cheese with a swift turn or two of the whisk, and at the same time some chopped parsley and thyme. If you beat long the cheese will separate the milk from the eggs. Cook at once.

SWEET OMELETTES.

Omelette Soufflee-(Fried).

6 eggs.

4 tablespoonfuls sugar (powdered).

r teaspoonful st vanilla.

2 tablespoonfuls butter.

Beat the whites and yolks separately. Add the sugar to the yolks, a little at a time, beating very thoroughly, until they are smooth and thick. The whites should stand alone. Put two tablespoonfuls of butter in a frying-pan, heat to boiling, and when you have added the vanilla to the omelette, pour it in and cook very quickly, as you would a plain one. Slip the knife frequently under it, to loosen from the sides and bottom. It is more apt to scorch than an omelette without sugar. Turn out upon a very hot dish, sift powdered sugar over the top, and serve instantly, or it will fall and become heavy.

Omelette Soufflee-(Baked.)

6 eggs.

6 tablespoonfuls of powdered sugar.

Juice of a lemon and half the peel, grated.

Beat yolks and whites separately and very well. Add to the yolks by degrees the powdered sugar, and beat until it ceases to froth, and is thick and smooth. The whites should be stiff enough to cut with a knife. Stir together lightly with

seholds Ifacture

e never

l-bladed

the bots to the

icacy of

frying-

When

he pan,

side of

when highly

rred in tomato

mooth
t. To
o hold
ds and
when

th the whisk, the seasoning, pour into a well-buttered dish, and bake in a quick oven five or six minutes. The dish should be warmed when it is buttered, not to chill the eggs. Send around with a spoon, and let each one help himself before it can fall.

APPLE OMELETTE, I

- 6 large pippins.
- I tablespoonful butter.
- 3 eggs,
- 5 or 6 tablespoonfuls sugar.

Nutmeg to taste.

r teaspoonful rosewater.

Stew the apples, when you have pared and cored them, as for apple-sauce. Beat them very smooth while hot, adding the butter, sugar and nutmeg. When perfectly cold, put with the eggs, which should be whipped light, yolks and whites separately. Put in the yolks first, then the rosewater, lastly the whites, and pour into a d 'p bake-dish, which has been warmed and buttered. Bake in a moderate oven until it is delicately browned. Eat warm—not hot—for tea, with Graham bread. It is better for children—I say nothing of their elders—than cake and preserves.

OMELETTE WITH JELLY

Currant or other tart jelly.

- 5 eggs.
- 4 tablespoonfuls cream, or the same of milk, thickened with a teaspoonful of rice-flour or arrowroot.
- 2 tablespoonfuls powdered sugar.
- r teaspoonful bitter almond or vanilla flavoring.

Beat whites and yolks separately, adding to the latter the sugar and milk after they are chick and smooth. Next, the in the seasoning; lastly, so in the whites with a few exist strokes. Put a large spoonful of butter in the frying-par.

and, when it is hot, pour in the omelette. Spread upon it when done, which will be in a very few minutes, some nice jelly. Take the pan from the fire to do this, spread quickly, slip your knife or tin spatula under one-half of the omelette, and double it over. Turn over on a hot platter, sift powdered sugar upon it, and eat at once.

MILK, BUTTER, CHEESE, ETC.

A cool cellar is the best place in which to keep milk, if you have no dairy or milk-room. Strain it into broad shallow pans, which are lukewarm from recent scalding. You can get them made in one piece, with no seams in which sour cream or dirt may lurk unsuspected. Set upon swing shelves, to avoid the possibilities of drowned mice, and keep the cellar dark to save it from flies. In twelve hours skim for the table, and, unless you have need of the milk, let it stand twelve hours more for the second rising of cream. Put this into the stone jar or crock in which the cream is kept for churning. Even in butter-making, I have found it a good plan to take off at night the cream clean from the morning churning, instead of letting it stand twenty-four hours, as is the usual custom. The "second rising" will repay one for the additional trouble. Churn as soon as convenient after the cream "loppers" or thickens. If it stand too long, it becomes bitter or musty. The churn should be well scalded and aired between the churnings. Scrupulous cleanliness should be the unbending rule of dairy arrangements. All strongly-flavored substances must be kept from the neighborhood of milk and butter. They are ready absorbents, and when they contract odor or taste, never get rid of it. Have earthen and tin milk vessels, and never allow them to be put to any other use.

Scald the churn, and cool with ice or spring water; pour in

d them, adding old, put ks and sewater,

ake in a

warmed

d with a

ch has en until ea, with hing of

kened

ter the cocp rewite g-pan.

the thick cream. Churn rather fast, until the butter-flakes, left by the dasher upon the top, show that the end to be gained is near-then more slowly. The motion should always be regular. In warm weather pour a little cold water into the churn, should the butter come slowly. Take it up with the perforated dasher, turning it dexterously just below the surface of the butter milk, to catch every stray bit. Have ready some clean, very cold water, in a deep wooden tray, and into this plunge the dasher when you draw it from the churn. The butter will float off, leaving the dasher free. Having collected every particle, gather behind a wooden butter-shovel and drain off the water, squeezing and pressing the butter with the shovel. Set in a cool place for an hour to harden-a necessary measure in summer-then work and knead it with a wooden ladle until not another drop of water exudes, and the butter is like yellow marble in polish and closeness of pores. When you have worked out the butter-milk, add by degrees fine salt, in the proportion of a dessertspoonful to every pound of butter. Then, set aside for some hours, always in a cool place. The last working is a slight affair, comparatively Still using the paddle, and never, from beginning to end of the operation, touching with your hands, mould into rolls or pound "pats." Mark with grooves or checkers with the ladle, or stamp with a print. Wrap each roll in a clean wet linen cloth, which has no touch of soap or starch about it, and pack in a stone jar, sprinkling a little salt between the layers.

If you wish to keep it a long time, work with especial care, and pack down hard in a perfectly clean stone jar. Do not, above all things, take one that has ever been used for pickles. You may not detect the faintest odor lingering about it, but the butter will, and absorb it, too. Some cover the butter with strong brine, but a better way is to press a fine linen cloth closely to the surface, and cover this with a thick layer of

to ad pla

pla but Cur cres set not F

with

man

you)
Whe
a day
or br
hour
turne
break
some
get th

Tal wine i clean fine salt. Set in a cool, dry place, and keep the cloth over it all the time; also a tightly-fitting lid. When you begin to use it, take out enough to last a week, and re-cover. If you admit the air every day, it is apt to grow strong. A pretty plate of butter for the table is made of balls half the size of an egg, rolled in the little fluted paddles sold for the purpose.

BONNY-CLABBER, OR LOPPERED MILK. \$

Set a china or glass dish of skimmed milk away in a warm place, covered. When it turns, i. e., becomes a smooth, firm, but not tough cake, like blanc-mange, serve in the same dish. Cut out carefully with a large spoon, and put in saucers, with cream, powdered sugar, and nutmeg to taste. It is better, if set on the ice for an hour before it is brought to table. Do not let it stand until the whey separates from the curd.

Few people know how delicious this healthful and cheap dessert can be made, if eaten before it becomes tart and tough, with a liberal allowance of cream and sugar. There are not many jellies and creams superior to it.

RENNET.

Clean the stomach of a calf (or have your butcher do it for you) so soon as it is killed, scouring inside and out with salt. When perfectly clean, tack upon a frame to dry in the sun for a day. Cut in squares, and pack down in salt, or keep in wine or brandy. When you wish to use the salted, soak half an hour in cold water, wash well, and put into the milk to be turned, tied to a string, that it may be drawn out without breaking the curd. The liquor rennet sold by druggists is sometimes good, quite as often worthless. You can, however, get the dried or salted in the markets, and often in the drugston.

MOUNTAIN CUSTARD, OR JUNKET. ‡

Take a piece of rennet an inch long, or teaspoonful of the wine in which rennet is kept, to each quart of milk. Season

r-flakes, to be always

nto the ith the surface

some o this The

lected l and r with

en—a t with s, and

ess of

ul to ours, Mair,

egin. nds,

s or each p or

salt

are, not, les.

but ter oth

of

with vanilla or lemon, a little nutmeg, and a tablespoonful of sugar to each quart. More will retard the formation. Set in a warm place—near the fire, or on the kitchen table—closely covered. Look at it from time to time, and if in the course of an hour, there are no signs of stiffening, add more rennet. When it is firm, like blanc mange, and before the whey separates from the curd, remove the rennet, and set upon ice until it is wanted. Serve with powdered sugar and cream.

THICKENED MILK.

Boil a quart of milk, add a very little salt, and two tablespoonfuls of rice or wheat flour wet in cold milk. Stir in smoothly, and let it thicken in a vessel of boiling water, keeping the outer saucepan at a hard boil for half an hour. Eat with butter and sugar, or with cream and sugar. For invalids, or children who are suffering with summer disorders, boil at least an hour, stirring very often.

BREAD.

YEAST (Hop). 1

an

us

in

to

wh

ma

4 large potatoes, or six small.

2 quarts cold water.

Double-handful hops, tied in a coarse muslin bag.

4 tablespoonfuls flour.

2 white sugar.

Peel the potatoes, and put them with the hop-bag into a saucepan containing two quarts of cold water. Cover and boil until the potatoes break and fall apart. Take these out with a perforated skimmer, leaving the water still boiling, mash them fine with a potato-beetle, and work in the flour and

lespoonful of tion. Set in able-closely in the course more rennet. whey sepapon ice until ım.

two tableilk. Stir in water, keephour. Eat For invalids, lers, boil at

Moisten this gradually with the boiling hop tea, stirring it to a smooth paste. When all the tea has been mixed in, set it aside to cool. While still slightly warm, add four tablespoonfuls of lively yeast, and turn all into a large open vessel to "work." Keep this in a warm place until it ceases to bubble up, or until next day. In summer it will work well in a few hours. When quite light, put in earthen jars with small mouths, in which fit corks, or bottle it, and remove to ice-house or cellar. It will keep good for a fortnight-longer in winter.

When you wish to use it for baking, send a small vessel to the cellar for the desired quantity, and re-cork at once. A half-hour in a hot kitchen may spoil it.

YEAST (Potato). 1

6 potatoes.

2 quarts cold water.

4 tablespoonfuls flour.

white sugar.

Peel and boil the otatoes until they break. Leaving the water on the fire, take them out and mash fine with the flour and sugar, wetting gradually with the hot water until it is all used. When lukewarm, add a gill of good yeast, and set aside in an open vessel and warm place to ferment. When it ceases to effervesce, bottle and set in ice-house.

This yeast is very nice and white, and is preferred by many who dislike the bitter taste of hops. It is also convenient to make when hops cannot be obtained.

BREAD SPONGE (Potato). }

6 potatoes, boiled and mashed fine while hot.

6 tablespoonfuls baker's yeast.

white sugar,

lard.

tablespoonful soda.

ag into a r and boil out with ng, mash lour and

1

q

jı

tì

It

ha

w. of

lig

th

If ou

wa

abi

hai

the

flou

tray

tow

turi

late

regu

tale

an l gran

into

the t

table

sum often

treble

Knea

as ma

t quart warm—not hot—water.
3 cups flour.

Mash the potatoes, and work in the lard and sugar. Stir to a cream, mixing in gradually a quart of the water in which the potatoes were boiled, which should have been poured out to cool down to blood warmth. Beat in the flour, already wet up with a little potato-water to prevent lumping, then the yeast, lastly the soda. Cover lightly if the weather is warm, more closely in winter, and set to rise over night in a warm place.

BREAD SPONGE (Plain). 1

r quart warm water.

6 tablespoonfuls baker's yeast.

2 " lard.

white sugar.

1 tablespoonful soda.

Flour to make a soft batter.

Melt the lard in the warm water, add the sugar, then the four by degrees, stirring in smoothly. A quart and a pint of flour will usually be sufficient if the quality is good. Next comes the yeast, lastly the soda. Beat up hard for several minutes, and set to rise as above.

Bread mixed with potato-sponge is more nutritious, keeps fresh longer, and is sweeter than that made with the plainer sponge. But there are certain seasons of the year when good old potatoes cannot be procured, and new ones will not do for this purpose.

The potato-sponge is safer, because surer for beginners in the important art of bread-making. After using it for fifteen years, I regard it as almost infallible—given the conditions of good flour, yeast, kneading, and baking.

FAMILY BREAD (White). \$

Having set your sponge over night, or, if you bake late in the afternoon, early in the morning, sift dry flour into a deep ugar. Stir to in which the oured out to lready wet up on the yeast, warm, more arm place.

r, then the nd a pint of ood. Next for several

ous, keeps the plainer when good not do for

ginners in for fifteen aditions of

ke late in to a deep

bread-tray, and strew a few spoonfuls of fine salt over it. The question of the quantity of flour is a delicate one, requiring judgment and experience. Various brands of flour are so unequal with respect to the quantity of gluten they contain, that it is impossible to give any invariable rule on this subject. It will be safe, however, to sist two quarts and a pint, if you have set the potato sponge; two quarts for the plain. This will make two good-sized loaves. Make a hole in the middle of the heap, pour in the risen sponge (which should be very light and seamed in many places on the top), and work down the flour into it with your hands. If too soft, add more flour. If you can mould it at all, it is not too soft. If stiff, rinse out the bowl in which the sponge was set with a little lukewarm water,, and work this in. When you have it in manageable shape, begin to knead. Work the mass into a ball-your hands having been well floured from the first; detach it from the tray, and lift it with your left hand, while you sprinkle flour with the right thickly over the bottom and sides of the tray. Toss back the ball into this, and knead hard-always toward the centre of the mass, which should be repeatedly turned over and around, that every portion may be manipulated. Brisk and long kneading makes the pores fine and regular. Gaping holes of diverse sizes are an unerring telltale of a careless cook. Spend at least twenty minutes-half an hour is better-in this kind of useful gymnastics. It is grand exercise for arms and chest. This done, work the dough into a shapely ball in the centre of the tray, sprinkle flour over the top; throw a cloth over all and leave it on the kitchentable to rise, taking care it is not in a draught of cold air. In summer, it will rise in four or five hours-in winter, six are often necessary. It should come up steadily until it at least trebles its original bulk, and the floured surface cracks all over. Knead again for ten or fifteen minutes. Then, divide it into as many parts as you wish loaves, and put these in well-greased pans for the final rising. In a large household baking, it is

customary to mould the dough into oblong rolls, three or four, according to the number of loaves you desire, and to lay these close together in one large pan. The second kneading is done upon a floured board, and should be thorough as the first, the dough being continually shifted and turned. Set the pans in a warm place for an hour longer, with a cloth thrown over them to keep out the air and dust. Then bake, heeding the directions set down in the article upon bread in general. If your ovens are in good condition, one hour should bake the above quantity of breac But here again experience must be your guide. Note carefully for yourself how long a time is required for your first successful baking, as also how much dry flour you have worked into your sponge, and let these data regulate future action. I have known a variation of two quarts in a large baking over the usual measure of flour. I need not tell you that you had better shun a brand that requires such an excessive quantity to bring the dough to the right con sistency. It is neither nutritious nor economical. When you make out the loaves, prick the top with a fork.

Do not make your first baking too large. Practice is requisite to the management of an unwieldy mass of dough. Let your trial loaf be with say half the quantity of sponge and flour I have set down, and increase this as skill and occasion require, carefully preserving the proportions. Seven or eight quarts of flour will be needed for the semi-weekly baking of a family of moderate size.

If I have seemed needlessly minute in the directions I have laid down, it is because I wish to be a guide, not a betrayer, and because I am deeply impressed with the worth of such advice as may tend to diminish the number of those who know not for themselves the comfort and delight of eating from day to day, and year to year, good family bread.

FAMILY BREAD (Brown). \$

I wish it were in my power, by much and earnest speaking

and bre flou dec whe a se unti leav and the o clear eat b the t men paris virtu fewer stoma

Preflour.
spong
into a
every
spoon
mixed
The d
sponge
blc idrise so
Let it
set dow
kneade

do not

popul

rolls, three or four, re, and to lay these d kneading is done igh as the first, the . Set the pans in cloth thrown over bake, heeding the ad in general. If r should bake the xperience must be ow long a time is also how much dry and let these data variation of two asure of flour. I orand that requires h to the right con mical. When you rk.

Practice is requisite dough. Let your conge and flour I doccasion require, or eight quarts of ting of a family of

e directions I have le, not a betrayer, the worth of such of those who know of cating from day

‡ 1 earnest speaking

and writing, to induce every housekeeper to make brown bread—that is, bread made of unbolted, usually called Graham flour—a staple article of diet in her family. I only repeat the declaration of a majority of our best chemists and physicians when I say that our American fondness for fine white bread is a serious injury to our health. We bolt and rebolt our flour until we extract from it three-quarters of its nutritive qualities, leaving little strength in it except what lies in gluten or starch, and consign that which makes bone and tissue, which regulates the digestive organs, and leaves the blood pure, the brain clear, to the lower animals. Growing children especially should eat brown bread daily. It supplies the needed phosphate to the tender teeth and bones. If properly made, it soon commends itself to their taste, and white becomes insipid in comparison. Dyspeptics have long been familiar with its dietetic virtues, and, were the use of it more general, we should have fewer wretches to mourn over the destroyed coats of their stomachs. It is wholesome, sweet, honest, and should be

Prepare a sponge as for white bread, using potatoes or white flour. My rule is to take out a certain quantity of the risen sponge on baking day, and set aside for brown bread. Put into a tray two parts Graham flour, one-third white, and to every quart of this allow a handful of Indian meal, with a teaspoonful of salt. Wet this up with the sponge, and when it is mixed, add, for a loaf of fair size, half a teacupful of molasses. The dough should be very soft. If there is not enough of the sponge to reduce it to the desired consistency, add a little bload-warm water. Knead it diligently and long. It will not rise so rapidly as the white flour, having more "body" to carry. Let it take its time; make into round, comfortable loaves, and set down again for the second rising, when you have again kneaded it. Bake steadily, taking care it does not burn, and do not cut while hot. The result will well repay you for your

trouble. It will take longer time to bake than white bread. Brown flour should not be sifted.

MILK BREAD.

r quart of milk.

1/2 teacupful of yeast.

1/4 lb. butter, one tablespoonful white sugar.

Stir into the milk, which should be made blood-warm, a pint of flour, the sugar, lastly the yeast. Beat all together well, and let them rise five or six hours. Then melt the butter, and add with a little salt. Work in flour enough to make a stiff dough; let this rise four hours, and make into small loaves. Set near the fire for half an hour, and bake.

In warm weather, add a teaspoonful soda, dissolved in warm water, to the risen sponge, as all bread mixed with milk is apt to sour.

FRENCH ROLLS.

I quart milk; new, warm milk is best.

I teacup yeast.

r quart and a pint flour.

When this sponge is light, work in a well-beaten egg and two tablespoonfuls melted butter, with a teaspoonful of salt, half a teaspoonful soda dissolved in hot water, one tablespoon ful white sugar and enough flour to make a soft dough. Let this stand four or five hours, roll out into round cakes and fold, not quite in the centre, like turn-overs, or shape with your hands into balls. Set these closely together in the baking-pan; let them rise one hour, and just before putting them into the oven, cut deeply across each ball with a sharp knife. This will make the cleft roll, so familiar to us in French restaurants. Bake half an hour.

tog

lard

pou

as fe

If p

the !

the f

cut i

oven.

SALLY LUNN. \$

1 quart of flour.

4 eggs.

ite bread.

ırm, a pint r well, and r, and add tiff dough; Set near

ed in warm nilk is apt

egg and il of salt, ablespoon ugh. Let cakes and hape with ner in the re putting h a sharp in French

1/2 cup melted butter, r cup warm milk.

I cup warm water,

4 tablespoonfuls yeast

I teaspoonful salt.

1/2 soda, dissolved in hot water.

Beat the eggs to a stiff froth, add the milk, water, butter, soda, and salt; stir in the flour to a smooth batter, and beat the yeast in well. Set to rise in a buttered pudding-dish, in which it must be baked and sent to table. Or, if you wish to turn it out, set to rise in a well-buttered mould. It will not be fight under six hours. Bake steadily three-quarters of an hour, or until a straw thrust into it comes up clean. Eat while

This is the genuine old-fashioned Sally Lunn, and will hardly give place even yet to the newer and faster compounds known under the same name.

MRS. E-'s BISCUIT (Soda). \$

I quart flour.

2 heaping tablespoonfuls of lard.

2 cups sweet—if you can get it—new milk

I teaspoonful of soda.

cream-tartar.

r saltspoonful of salt.

Rub the soda and cream-tartar into the flour, and sift all together before they are wet; then put in the salt; next the lard, rubbed into the prepared flour quickly and lightly; lastly, pour in the milk. Work out the dough rapidly, kneading with as few strokes as possible, since handling injures the biscuit, If properly prepared the dough will have a rough surface and the biscuit be flaky. The dough should also be very soft. If the flour stiffen it too much, add more milk. Roll out lightly, cut into cakes at least half an inch thick, and bake in a quick The biscuits made by the friend from whom I had this

receipt were marvels of lightness and sweetness. I have often thought of them since with regretful longing, when set down to so-called "soda-biscuit," marbled with greenish-yellow streaks, and emiting, when split, an odor which was in itself an eloquent dissuasive to an educated appetite. Few cooks make really good, quick biscuit—why, I am unable to say, unless upon the principle of "brains will tell." I have had more than one in my kitchen, who, adm rable in almost every other respect, were absolutely unfit to be intrusted with this simple yet delicate manufacture. The common fault is to have too "heavy a hand" with soda, and to "guess at" the quantities, instead of measuring them. Eat while warm.

GRAHAM BISCUIT. \$

3 cups Graham flour.

I cup white.

3 cups nilk.

2 tablespoonfuls lard.

I heaping tablespoonful white sugar.

r saltspoonful salt.

teaspoonful soda.

2 teaspoonfuls cream-tartar.

Mix and bake as you do the white soda-biscuit (Mrs. E—'s). They are good cold as well as hot.

MINUTE BISCUIT.

r pint sour, or buttermilk.

z teaspoonful soda.

2 teaspoonfuls melted butter.

Flourto make soft dough—just stiff enough to handle. Mix, roll, and cut out rapidly, with as little handling as may be, and bake in a quick oven.

GRAHAM WHEATLETS.

s pint Graham flour.

Nearly a quart of boiling water or milk. r teaspoonful salt.

Scald the flour, when you have salted it, into as soft dough as you can handle. Roll it nearly an inch thick, cut in round cakes, lay upon a hot buttered tin or pan, and bake them in the hottest oven you can get ready. Everything depends upon heat in the manufacture of these. Some cooks spread them on a hot tin, and set this upon a red-hot stove. Properly scalded and cooked, they are light as puffs, and very good; otherwise they are flat and tough. Split and butter while hot.

SWEET RUSK. I

r pint warm milk.

½ cup of butter.

r cup of sugar.

2 eggs.

I teaspoonful salt.

2 tablespoonfuls yeast.

Make a sponge with the milk, yeast, and enough flour for a thin batter, and let it rise over night. In the morning add the butter, eggs, and sugar, previously beaten up well together, the salt, and flour enough to make a soft dough. Mould ... li the hands into balls of uniform size, set close together in a pan, and let them rise until very light. After baking, wash the tops with a clean soft cloth dipped in molasses and water.

BUTTER CRACKERS.

guart of flour.

3 tablespoonfuls butter.

½ teaspoonful soda, dissolved in hot water.

saltspoonful salt.

a cups sweet milk.

Rub the butter into the flour, or, what is better, cut it up with a knife or chopper, as you do in pastry; add the salt, milk, and soda, mixing well. Work into a ball, lay upon a

cuit (Mrs.

ave often

set down

ish-vellow

in itself

ew cooks

e to say,

have had

ost every with this

ault is to

ss at" the arm.

dle. Mix. s may be, floured board, and beat with the rolling-pin half an hour, turning and shifting the mass often. Roll into an even sheet, a quarter of an inch thick, or less, prick deeply with a fork, and bake hard in a moderate oven. Hang them up in a muslin bag in the kitchen for two days to dry.

Wafers. ‡
1 pound of flour.
2 tablespoonfuls butter.
A little salt.

Mix with sweet milk into a stiff dough, roll out very thin, cut into round cakes, and again roll these as thin as they can be handled. Lift them carefully, lay in a pan, and bake very quickly.

These are extremely nice, especially for invalids. They should be hardly thicker than writing-paper. Flour the baking pan instead of greasing.

CRUMPETS (Flain.) 1

3 cups warm milk.

½ cup yeast.

2 tablespoonfuls melted butter.

I saltspoonful salt, and the same of soda, dissolved in howater.

Flour to make good batter.

Set these ingredients—leaving out the butter and soda—as a sponge. When very light, beat in the melted butter, with a very little flour, to prevent the butter from thinning the batter too much; stir in the soda lard, fill pattypans or muffin-rings with the mixture, and let them stand fifteen minutes before baking.

This is an excellent, easy, and economical receipt.

GRAHAM MUFFINS. ‡
3 cups Graham flour.
1 cup white flour.

our, turnsheet, a fork, and a muelin

very thin, they can oake very

s. They e baking.

d in hot

soda—as r, with a he batter ffin-rings es before I quart of milk.

34 cup yeast.

tablespoonful lard or butter.

I teaspoonful salt.

2 tablespoonfuls sugar.

Set to rise over night, and bake in muffin-rings twenty minutes in a quick oven. Eat hot.

QUEEN MUFFINS. 1

I quart of milk.

3/4 cup of yeast.

2 tablespoonfuls white sugar.

r tablespoonful of lard or butter,

r teaspoonful salt.

Flour to make a good batter.

2 eggs.

Set the batter—leaving out the eggs—to rise over night. In the morning beat the eggs very light, stir into the batter. and bake in muffin rings twenty minutes in a quick oven.

"MOTHER'S" MUFFINS. 1

I pint milk.

I egg.

r tablespoonful lard.

1/2 cup yeast.

Flour for stiff batter.

I teaspoonful sait.

Set to rise over night.

CHARLOTTE MUFFINS. \$

I quart of flour.

3 eggs-the whites and yolks beaten separately and until

3 cups of milk. If sour, no disadvantage, if soda be added A little salt.

The excellence of these depends upon thorough beating and quick baking.

Receipts for Bread made of Northern Indian Meal.

NONPAREIL CORN BREAD. 1

- a heaping cups of Indian meal.
- s cup of flour.
- 3 eggs.
- 21/2 cups milk.
- 1 tablespoonful lard.
- white sugar.
- teaspoonful soda.
- cream-tartar.
- salt.

Beat the eggs very thoroughly—whites and yolks separately—melt the lard, sift the cream-tartar and soda into the meal and flour while yet dry, and stir this in at the last. Then, to borrow the direction scribbled by a rattle-tongued girl upon the above receipt, when she sent it to me—"beat like mad!" Bake quickly and steadily in a buttered mould. Less than half an hour will usually suffice. In cutting corn bread hold the knife perpendicularly and cut toward you.

E

b

th

CI

or

fiv

qu

CORN MEAL MUFFINS.

Mix according to the foregoing receipt, only a little thinner, and bake in rings or small pattypans. All kinds of corn bread should be baked quickly and eaten while hot.

STEAMED CORN BREAD.

- 2 cups Indian meal.
- r cup flour.
- 2 tablespoonfuls white sugar.
- 21/2 cups "loppered" milk, or buttermilk.
- teaspoonful soda.

g and

rately : meal

en, to

upon ad I" than 1 hold

nner bread r teaspoonful salt.

r heaping tablespoonful lard, melted.

Beat very hard and long, put in buttered mould, tie a coarse cloth tightly over it, and if you have no steamer, fit the mould in the top of a pot of boiling water, taking care it does not touch the surface of the liquid. Lay a close cover over the cloth tied about the mould, to keep in all the heat. Steam one hour and a half, and set in an oven ten minutes. Turn out upon a hot plate, and eat while warm.

This will do for a plain dessert, eaten with pudding-sauce.

Receipts for Corn Bread made of Southern Indian Meal.

JOHNNY CAKE.

I teacupful sweet milk.

buttermilk.

r teaspoonful salt.

soda.

I tablespoonful melted butter.

Enough meal to enable you to roll it into a sheet half an inch thick. Spread upon a buttered tin, or in a shallow pan, and bake forty minutes. As soon as it begins to brown, baste it with a rag tied to a stick and dipped in melted butter. Repeat this five or six times until it is brown and crisp. Break-not cut it up-and eat for luncheon or tea, acompanied by sweet or buttermilk.

RISEN CORN BREAD.

Mix a tolerably stiff dough of corn-meal and boiling water, a little salt, and a tablespoonful butter. Let it stand four or five hours until light; make into small loaves and bake rather

CORN-MEAL PONE.

r quart Indian meal.

I teaspoonful salt.

A little lard, melted.

Cold water to make a soft dough.

Mould with the hands into thin oblong cakes, lay in a well-

greased pan, and bake very quickly.

The common way is to mould into oval mounds, higher in the middle than at the ends, shaping these rapidly and lightly with the hands, by tossing the dough over and over. This is done with great dexterity by the Virginia cooks, and this corn-meal pone forms a part of every dinner. It is broken, not cut, and eaten very hot.

ASH CAKE

Is mixed as above. A clean spot is swept upon the hot hearth, the bread put down and covered with hot wood ashes. It must be washed and wiped dry before it is eaten. A neater way is to lay a cabbage leaf above and below the pone. The bread is thus steamed before it is baked, and is made ready for eating by stripping off the leaves.

BUCKWHEAT CAKES. 1

- I quart buckwheat flour.
- 4 tablespoonfuls yeast.
- r teaspoonful salt.
- r handful Indian meal.
- 2 tablespoonfuls molasses-not syrup.

Warm water enough to make a thin batter. Beat very well and set to rise in a warm place. If the batter is in the least sour in the morning, stir in a very little soda dissolved in hot water.

Mix in an earthern crock, and leave some in the bottom each morning—a cupful or so—to serve as sponge for the next night, instead of getting fresh yeast. In cold weather this plan can be successfully pursued for a week or ten days without setting a new supply. Of course you add the usual quantity of flour, &c., every night, and beat up well.

B

Do not make your cakes too small. Buckwheats should be of generous size. Some put two-thirds buckwheat, onethird oatmeal, omitting the Indian.

FLANNEL CAKES. \$

- I quart milk.
- 3 tablespoonfuls yeast.
- 1 tablespoonful butter, melted.
- 2 eggs, well beaten.
- I teaspoonful salt.

Flour to make a good batter. Set the rest of the ingredients as a sponge over night, and in the morning add the melted butter and eggs.

CORN-MEAL FLAPJACKS.

- I quart sour or buttermilk.
- 2 eggs, beaten light.
- I teaspoonful salt.
- soda, dissolved in hot water.
- 2 tablespoonfuls molasses.
- lard, melted. 1/2 cup flour.

Meal to make a batter a trifle thicker than flannei cakes.

GRAHAM CAKES. 1

- 2 cups brown flour.
- I cup white
- 3 cups sour or buttermilk.
- r full teaspoonful soda, dissolved in hot water.
- r teaspoonful salt.
- 1 heaping tablespoonful lard,
- 3 eggs, beaten very light.

If you use sweet milk, add two teaspoonfuls cream-tartar. Bake as soon as they are mixed.


n a well-


nigher in d lightly This is and this broken,

the hot d ashes. A neater e. The le ready

ery well he least d in hot

bottom for the weather en days e usual





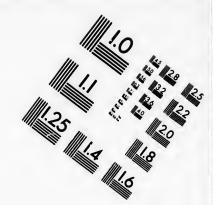
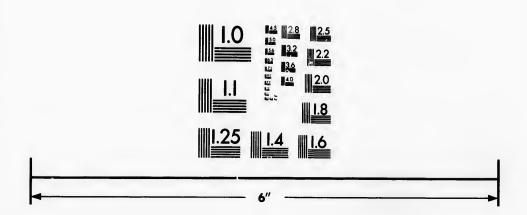


IMAGE EVALUATION TEST TARGET (MT-3)



Photographic Sciences Corporation

23 WEST MAIN STREET WEBSTER, N.Y. 14580 (716) 872-4503

STATE OF THE PARTY OF THE PARTY



AUNTIE'S (.KES (without Eggs).

- r quart sour or buttermilk.
- * teaspoonfuis soda (small ones).
- t " salt.

Flour to make a tolerably thick batter.

Etir until smooth-no longer-and bake immediately.

GRANDPA'S FAVORITES. 1

- I quart milk.
- 2 cups stale bread-crumbs.
- I good handful of flour.
- I tablespoonful melted butter.
- 3 eggs, well beaten.
- 1 teaspoonful salt.

Work the bread and milk smooth, stir in the butter and eggs, then the salt, lastly just enough flour to bind the mixture. If too thick, add milk. These are wholesome and good. Take care they do not stick to the griddle.

CREAM CAKES. I

- pint cream and same quantity of milk, slightly sour.
- 4 eggs, whites and yolks whipped separately.
- 1 teaspoonful soda dissolved in boiling water.
- salt.

Flour to make a good batter, well beaten in.

VELVET CAKES.

- quart new unskimmed milk—half cream and half milk is preferable.
- 3 eggs, whites and yolks beaten separately and very stiff,
- r teaspoonful salt.

Rice flour.

Mix the beaten yolks with the milk, add the salt, then rice sour to make a batter thick as that for flannel cakes; lastly,

whip in the stiffened whites very lightly, and bake immedi-

" MOTHER'S" WAFFLES. 1

2 cups milk.

2 eggs.

3 cups flour.

r teaspoonful cream-tartar.

1/2 soda.

r saltspoonful salt.

r tablespoonful melted butter.

Sift the cream-tartar into the flour with the salt. Dissolve the soda in a little hot water. Beat the eggs very well. Add the flour the last thing. If the batter is too stiff, put in more

RICE WAFFLES.

r cup boiled rice.

r pint milk.

2 eggs.

Lard, the size of a walnut.

½ teaspoonful soda.

cream-tartar.

salt.

Flour for a thin batter.

QUICK WAFFILES.

1 pint milk.

3 cggs, beaten very light.

1 tablespoonful melted butter.

teaspoonful cream-tartar sifted in the flour.

1/2 soda.

salt.

A heaping pint of flour, or enough to make soft batter

SHORTCAKE, &C.

Sunnybank Shortcake (for fruit.) \$

guarts flour.

itely.

utter and e mixture. nd good.

ly sour.

half milk

very stiff.

then rice s; lastly, 2 tablespoonfuls lard."

" butter.

- 2½ cups sour or buttermilk. "Loppered" cream is still better.
- 2 eggs, well beaten.
- 1 teaspoonful soda, dissolved in hot water.
- I " salt.

Chop up the shortening in the salted flour, as for pastry. Add the eggs and soda to the milk; put all together, handling as little as may be. Roll lightly and quickly into two sheets, the one intended for the upper crust fully half an inch thick, the lower less than this. Lay the latter smoothly in a well-greased baking-pan, strew it thickly with raspberries, blackberries, or, what is better yet, huckleberries: sprinkle four or five tablespoonfuls of sugar over these, cover with the thicker crust, and bake from twenty to twenty-five minutes, until nicely browned, but not dried. Eat hot for breakfast with butter and powdered sugar.

If sweet milk be used, add two teaspoonfuls cream-tartar sifted into the dry flour. It should be mixed as soft as can be rolled. This shortcake is very nice made with the common "black-caps" or wild raspberries.

STRAWBERRY SHORTCAKE. 1

- quart flour.
- 3 tablespoonfuls butter.
- I large cup sour cream or very rich "loppered" milk.
- I egg
- 1 tablespoonful white sugar.
- I teaspoonful soda, dissolved in hot water.
- r saltspoonful salt.

Proceed, in mixing and baking, as with the huckleberry short-cake, except that, instead of putting the berries between the crust, you lay one sheet of paste smoothly upon the other, and bake until done. While warm—not hot—separate these.

cream is still

as for pastry.
her, handling
o two sheets,
n inch thick,
hly in a wellerries, blacknkle four or
h the thicker
inutes, until
reakfast with

cream-tartar s soft as can the common

ed" milk.

huckleberry ries between n the other, parate these. They will come apart easily, just where they were joined. Lay upon the lower a thick coating, several deep, of strawberries, sprinkle powdered sugar among and over them; cover with the upper crust. It is best to bake strawberry shortcake in round jelly-cake tins, or round pans a little deeper than these as they should be sent to the table whole, while the hot shortcake is generally cut into square slices, and piled upon a plate.

Strawberry shortcake is esteemed a great delicacy in its season. It is eaten at tea, cut into triangles like pie, and sweet cream poured over each slice, with more sugar sisted over it, if desired.

SCOTCH SHORT-BREAD.

2 lbs. flour.

I lb. best butter.

1/2 lb. powdered sugar.

Chop the flour and butter together, having made the butter quite soft by setting it near the fire. Knead in the sugar, roll into a sheet half an inch thick, and cut in shapes with a cakecutter. Bake upon buttered paper in a shallow tin until crisp and of a delicate yellowish brown.

EASTER BUNS ("Hot Cross"). 1

3 cups sweet milk.

I cup yeast.

Flour to make thick batter.

Set this as a sponge over night. In the morning add-

I cup sugar.

1/2 cup butter, melted.

1/2 nutmeg.

I saltspoonful salt.

Flour enough to roll out like biscuit. Knead well, and set to rise for five hours. Roll half an inch thick, cut into round cakes, and lay in rows in a buttered baking-pan. When they

have stood half an hour, make a cross upon each with a knife, and put instantly into the oven. Bake to a light brown, and brush over with a feather or soft bit of rag, dipped in the white of an egg beaten up stiff with white sugar.

These are the "hot cross-buns" of the "London cries."

CAKES.

ICING. 1

Whites of 4 eggs.,
I pound powdered white sugar.
Lemon vanilla, or other seasor ing.

Break the whites into a broad, clean, cool dish. Throw a small handful of sugar upon them, and begin whipping it in with long, even strokes of the beater. A few minutes later, throw in more sugar, and keep adding it at intervals until it is all used up. Beat perseveringly—always with a regular sweeping movement of the whisk—until the icing is of a smooth, fine, and firm texture. Half an hour's beating should be sufficient, if done well. If not stiff enough, put in more sugar. A little practice will teach you when your end is gained. If you season with lemon-juice, allow, in measuring your sugar, for the additional liquid. Lemon juice, or a very little tartaric acid whitens the icing. Use at least a quarter of a pound of sugar for each egg.

This method of making icing was taught me by a confectioner, as easier and surer than the old plan of beating the eggs first and alone. I have used no other since my first trial of it. The frosting hardens in one-fourth the time required under the former plan, and not more than half the time is consumed in the manufacture. I have often iced a cake but two hours before it was cut, and found the sugar dry all through.

with a knife, brown, and in the white

n cries."

pping it in nutes later, s until it is tular sweep a smooth, ald be suffle sugar. A d. If you sugar, for the tartaric pound of

a conferng the eggs: trial of it. I under the asumed intwo hours Pour the icing by the spoonful on the top of the cake and near the centre of the surface to be covered. If the loaf is of such a shape that the liquid will settle of itself to its place, it is best to let it do so. If you spread it, use a broad-bladed knife, dipped in cold water. If it is as thick with sugar as it should be, you need not lay on more than one coat. You may set it in a moderate oven for three minutes, if you are in great haste. The better plan is to dry in a sunny window, where the air can get at it, and where there is no dust.

Color icing yellow by putting the grated peel of a lemon or orange in a thin muslin bag, straining a little juice through it, and squeezing it hard into the egg and sugar.

Strawberry-juice colors a pretty pink, as does also cranberry-syrup.

ALMOND ICING.

Whites of four eggs.

I pound sweet almonds.

I powdered sugar.

A little rose-water.

Blanch the almonds by pouring boiling water over them and stripping off the skins. When dry, pound them to a paste, a few at a time, in a Wedgewood mortar, moistening it with rose-water as you go on. When beaten fine and smooth, beat gradually into icing, prepared according to the foregoing receipt.

Put on very thick, and, when nearly dry, cover with plain icing.

This is very fine.

MARTHA'S CAKE (For Jelly).

3 eggs.
I cup sugar.
Butter, the size of an egg.
I cup flour.

I teaspoonful cream-tartar, sifted in the flour.

1/2 teaspoonful soda, dissolved in a tablespoonful milk.

Bake in jelly-cake tins, and spread, when cold, with fruit jelly.

This is, although so simple and inexpensive, an admirable foundation for the various kinds of jelly, cream, and méringue cake, which are always popular It seldom fails, and when well mixed and baked, is very nice.

MRS. M.'S CUP CARE. 1

- I cup butter.
- a cups sugar.
- 3 cups flour.
- 4 eggs.
- r cup sweet milk.
- r teaspoonful soda.

Bake in a loaf, or as jelly-cake.

CREAM-CAKE.

- 2 cups powdered sugar.
- 3/3 cupful butter.
- 4 eggs.
- 1/2 cupful milk.
- 1/2 teaspoonful soda.
- r " cream-tartar.
- 3 cups flour.

Bake in thin layers as for jelly-cake, and spread between them when cold the following mixture:—

- 1/2 pint of milk.
- 2 small teaspoonius com-starch.
 - r egg.
- I teaspoonful vanilla.
- 1/2 cup sugar.

Heat the milk to boiling, and stir in the corn-starch wet with

ul milk, with fruit

admirable. d méringue ! and wher

a little cold milk; take out a little and mix gradually with the beaten egg and sugar; return to the rest of the custard, and boil, stirring constantly until quite thick. Let it cool before you season, and spread on cake. Season the icing also with

COCOANUT-CAKE. \$

2 cups powdered sugar.

1/2 cup butter.

3 eggs.

I cup milk.

3 cups flour.

2 teaspoonfuls cream-tartar.

1 teaspoonful soda.

Bake as for jelly-cake.

Filling.

I grated cocoaput.

To one half of this add whites of 3 eggs beaten to a froth, and roup of powdered sugar. Lay this between the

Mix with the other half of the grated cocoanut four tablespoonfuls powdered sugar, and strew thickly upon top of cake.

LOAF COCOANUT CAKE

r lb. sugar.

1/2 lb. butter.

6 eggs.

1/2 lb. flour.

" finely grated cocoanut, stirred lightly in the last

Bake immediately.

"ONE, TWO, THREE, FOUR" COCOANUT-CARE

I cup butter.

2 cups sugar.

" flour,

d between

4 eggs (the whites only).

r cup milk.

r teaspoonful cream-tartar, sifted into the flour.

3/2 small cocoanut, stirred in at the last.

COCOANUT-CAKES (Small).

r cocoanut, carefully skinned and grated. Milk of the same.

1 1/2 lb. powdered sugar.

As much water as you have cocoanut milk. Whites of three eggs.

Dissolve one pound of sugar in the milk and water. Stew until it becomes a "ropy" syrup, and turn out into a buttered dish. Have ready the beaten white of egg, with the remaining half-pound of sugar whipped into it; mix with this the grated cocoanut, and little by little, beating all the while the boiled syrup, so soon as it cools sufficiently not to scald the eggs. Drop in tablespoonfuls upon buttered papers. Try one first, and if it runs, beat in more sugar. Bake in a very moderate oven, watching to prevent scorching. They should not be suffered to brown at all.

These will keep some time, but are best quite fresh.

LEE CAKE. ‡

10 eggs. 1 lb. sugar.

1/2 lb. flour.

2 lemons.

Beat whites and yolks separately; add to all the yolks and the whites of seven eggs the sugar, the rind of two lemons, and juice of one. Bake as for jelly-cake.

To the whites of three eggs allow a pound and a quarter of powdered sugar; beat stiff as for icing, take out enough to cover the top of the cake and set aside. Add to the rest the

juice and half the grated rind of a large orange. When the cake is nearly cold, spread this between the layers. Beat into the icing reserved for the top a little lemon-juice, and, if needed, more sugar. It should be stiffer than that spread between the cakes.

You can make a very delightful variation of this elegant cake, by spreading the orange icing between layers made according to the receipt given for "Martha's Jelly-cake" several pages back, and frosting with lemon méringue, as abové.

FRENCH CAKE.

I lb. sugar.

1/2 lb. butter.

r lb. currants, washed clean and dredged with flour.

3 cups flour. 4 eggs.

Nutmeg and cinnamon to taste.

1/2 teaspoonful soda dissolved in three tablespoonfuls milk.

LEMON CAKE.

r cup butter (packed).

2 scant cups of sugar.

10 eggs, yolks and whites beaten separately.

I small cup of milk.

Juice and rind of a lemon.

I small teaspoonful soda.

· Flour to make tolerably thin batter (between two and three cups). Of some qualities of flour three cups will be needed. Bake in a quick oven.

LADY-CAKE.

1/2 lb. butter.

" flour.

8 eggs.

t teaspoonful cream-tartar.

⅓ soda.

the grated the boiled d the eggs. one first, moderate ld not be

a buttered

remaining

Stew

UT.

iter.

sh.

olks and nons, and

uarter of nough to rest the

I lb. sugar.

SISTER MAG'S CAKE. 1

2 1/2 cups powdered sugar.

34 cup of butter.

I " sweet milk.

3 cups flour.

4 eggs.

r lemon, juice and rind.

r small teaspoonful soda.

Bake in a square or oblong tin, and frost with whites of two eggs beaten stiff with powdered sugar.

DOVER CAKE. \$

I lb. flour.

I " white sugar.

1/2 lb. butter, rubbed with the sugar to a very light cream.

6 eggs.

1 cup sweet milk,

n teaspoonful soda dissolved in vinegar.

powdered cinnamon.

I tablespoonful rose-water.

Flavor the frosting with lemon-juice.

CHOCOLATE CAKE. \$

2 cups of sugar.

r cup butter.

The yolks of five eggs and whites of two.

z cup of milk.

3½ cups flour.

1/2 teaspoonful soda.

Bake in jelly-cake tins.

Mixture for filling.

White of three eggs.

1 1/2 cup sugar.

3 tablespoonfuls grated chocolate.

r teaspoonful vanilla.

ake well together, spread between the layers and on top take.

CARAMEL CAKE. \$

3 cups sugar.

11/2 cups butter.

r cup milk.

4½ cups flour.

5 eggs.

Small teaspoonful soda.

2 teaspoonfuls cream-tartar

Caramel for filling.

1 1/2 cup brown sugar.

1/2 cup milk.

I cup molasses.

r teaspoonful butter.

r tablespoonful flour.

Boil this mixture five minutes, add half a cake Baker's chocolate (grated), boil until it is the consistency of rich custard. Add a pinch of soda, stir well, and remove from fire.

When cold, flavor with a large teaspoonful vanilla, and spread between the layers of cake, which should be baked as for jelly-cake. Cover the top with the same, and set in an open, sunny window to dry.

The above quantity will make two large cakes.

MARBLE CAKE,

Light.

r cup white sugar. % cup butter.

es of two

1/2 cup milk. Whites of 3 eggs. I teaspoonful cream-tartar. 34 soda. 2 cups flour.

1 Dark.

1/2 cup brown sugar. butter. molasses. milk. 1/2 nutmeg. I teaspoonful cinnamon. 1/2 allspice. 1/2 soda. cream-tartar, 2 cups flour. Yolks of three eggs.

Butter your mould, and put in the dark and light batter in alternate tablespoonfuls.

MARBLED CAKE. \$

s cup butter.

2 cups powdered sugar.

" flour.

4 eggs.

I cup sweet milk.

1/2 teaspoonful soda.

cream-tartar sifted with the flour.

When the cake is mixed take out about a teacupful of the latter, and stir into this a great-spoonful of grated chocolate, wet with a scant tablespoonful of milk. Fill your mould about an inch deep with the yellow batter, and drop upon this, in two or three places, a spoonful of the dark mixture. Give to

the brown spots a slight stir with the tip of your spoon, spreading it in broken circles upon the lighter surface. Pour in more yellow batter, then drop in the brown in the same manner as before, proceeding in this order until it is all used up. When cut, the cake will be found to be handsomely variegated.

CHOCOLATE ICING (Simple.)

4 cake chocolate.

2 cup sweet milk.

1 tablespoonful corn-starch.

I teaspoonful vanilla.

Mix together these ingredients, with the exception of the vanilla; boil it two minutes (after it has fairly come to a boil), flavor, and then sweeten to taste with powdered sugar, taking care to make it sweet enough.

CARAMELS (Chocolate).

2 cups brown sugar.

1 cup molasses.

1 tablespoonful (heaping) of butter.

3 tablespoonfuls flour.

Boil twenty-five minutes; then stir in half a pound of grated chocolate wet in one cup of sweet milk, and boil until it hardens on the spoon, with which you must stir it frequently. Flavor with a teaspoonful of vanilla.

ELLIE'S CAKE. 1

I cup of sugar.

½ " butter.

3 eggs.

1/2 cup sweet milk.

I teaspoonful cream-ta-tar.

½ " soda.

21/2 cups flour.

Bake in jelly-cake tins, and fill with jelly or chocolate. A simple and excellent cake.

batter in

l of the ocolate, d about this, in Give to

MRS. M.'s SPONGE-CAKE. ‡

12 eggs.

The weight of the eggs in sugar. Half their weight in flour.

I lemon, juice and rind.

Beat yolks and whites very light, the sugar into the former when they are smooth and stiff; next, the juice and grated peel of the lemon, then the flour; lastly, the beaten whites, very lightly.

The lady from whom I had this admirable receipt was celebrated among her acquaintances for her beautiful and delicious sponge-cake.

"Which should always be baked in tins like these," she said to me once, sportively, "or it does not taste just right."

The moulds were like a large brick in shape, with almost perpendicular sides. I instantly gave an order for a couple precisely like them, and really fancied that cake baked in them was a little better than in any other form. But you can hardly fail of success if you prepare yours precisely as I have directed, bake in whatever shape you will. Be careful that your oven is steady, and cover the cake with paper, to prevent

It is a good plan to line the pans in which sponge-cake is baked with buttered paper, fitted neatly to the sides and

POUND CAKE

1 lb. sugar.

r " flour.

3/4 " butter.

9 eggs.

2 teaspoonfuls cream-tartar.

soda.

Cream the butter and sugar with great care; beat the yolks and whites separately; sift the cream-tarter well through the flour. Add the flour last.

WASHINGTON CAKE.

3 cups sugar.

2 " butter.

5 eggs.

I cup milk

4 cups flour.

2 teaspoonfuls cream-tartar.

1 teaspoonful soda.

Mix as usual and stir in, at the last,

½ lb. currants well washed and dredged.

1/4 " raisins seeded and chopped fine, then floured.

A handful of citron sliced fine.

Cinnamon and nutmeg to taste.

Fruit-cake takes longer to bake than plain, and the heat must be kept steady.

LINCOLN CAKE

I lb. butter.

ı " sugar.

" flour.

6 eggs.

2 cups sour cream or milk.

I grated nutmeg.

1 teaspoonful powdered cinnamon,

1 tablespoonful rose-water.

I teaspoonful soda dissolved in hot water, and stirred into the milk just before adding the latter to the cake.

Cream the butter and sugar, put with them the yolks whipped light, then the cream and spice, next the flour, then the rose-water, and a double-handful of citron cut in slips and dredged; finally, the beaten whites of the eggs. Stir all well, and bake in a loaf or in a "card," using a square shallow baking-pan.

This is a good cake and keeps well.

and grated aten whites, ipt was celeful and deli-

to the former

se," she said ight." with almost

or a couple e baked in lut you can y as I have areful that to prevent

ige-cake is sides and

he yolks ough the

BLACK OR WEDDING CAKE.

1 lb. powdered sugar.

I " butter.

r " flour.

12 eggs.

1 lb. currants, well washed and dredged.

I " raisins seeded and chopped.

1/2 " citron cut into slips.

1 tablespoonful cinnamon.

2 teaspoonfuls nutmeg.

cloves.

1 wineglass brandy.

Cream the butter and sugar, add the beaten yolks of the eggs, and stir all well together before putting in half of the flour. The spice should come next, then the whipped whites stirred in alternately with the rest of the flour, lastly the

The above quantity is for two large cakes. Bake at least two hours in deep tins lined with well buttered paper.

The icing should be laid on stiff and thickly. This cake, if kept in a cool, dry place, will not spoil in two months.

I have eaten wedding-cake a year old.

Test the cakes well, and be sure they are quite done before taking them from the oven.

FRUIT-CAKE (plainer).

1 lb. powdered sugar.

I " flour.

3/4 " butter.

7 eggs.

1/2 lb. currants-washed, picked over, and dredged.

" raisins—seeded and chopped, then dredged.

1/4 " citron cut into slips.

r teaspoonful nutmeg.

cinnamon.

I glass brandy.

Cream butter and sugar; add the beaten yolks, then the spice and the whipped whites alternately with the flour: the fruit and brandy last.

GOLD CAKE. I

1 lb. sugar.

½ lb. butter.

I lb. flour.

Yolks of ten eggs-well beaten.

Grated rind of one orange, and juice of two lemons.

1 teaspoonful soda dissolved in hot water.

Cream the butter and sugar, and stir in the yolks. very hard for five minutes before putting in the flour. soda next, and lastly the lemon-juice, in which the grated orange-peel should have been steeped and strained out in a piece of thin muslin, leaving the flavoring and coloring matter

Flavor the icing also with lemon.

SILVER. CAKE. 1

I lb. sugar.

3/4 lb. flour. 1/2 lb. butter.

Whites of ten eggs-whipped very stiff.

1 large teaspoonful essence bitter almonds.

Cream butter and sugar; put next the whites of the eggs; then the flour, lastly the flavoring.

Make gold and silver cake on the same day; bake them in tins of corresponding size, and lay them in alternate slices in the cake-basket. Flavor the icing of silver cake with rose-water.

ALMOND MACAROONS.

Prepare the almonds the day before you make the cakes, y blanching them in boiling water, stripping off the skins, and pounding them when perfectly cold—a few at a time—in Wedgewood mortar, adding from time to time a little rose-

ged.

yolks of the n half of the hipped whites ur, lastly the

Bake at least aper. This cake, if ontns.

done before

edged. lged.

water. When beaten to a smooth paste, stir in. to a pound of the sweet almonds, a generous tablespoonful of essence of bitter almonds; cover closely, and set away in a cold place until the morrow. Then to a pound of the nuts allow:-

1 lb. powdered sugar.

The beaten whites of eight eggs, and

I teaspoonful nutmeg.

Stir the sugar and white of egg lightly together; then whip in gradually the almond-paste.

Line a broad baking-pan with buttered white paper; drop upon this spoonfuls of the mixture at such distances apart as shall prevent their running together. Sift powdered sugar thickly upon each, and bake in a quick oven to a delicate

Try the mixture first, to make sure it is of the right consistency, and if the macaroons run into irregular shapes, beat in more sugar. This will hardly happen, however, if the mixture is already well beaten.

CORN-STARCH CAKE, I

- 2 cups sugar, rubbed to a cream.
- t cup milk.
- 2 cups flour.
- 3 eggs, whites and yolks beaten separately.
- 1/2 cup corn-starch.
- 2 teaspoonfuls cream-tartar, sifted well through the flour.
- soda, dissolved in hot water.

Sift the corn-starch with the flour, and add the last thing. Bake in small tins and eat while fresh. They dry in two or three days and become insipid, but are very nice for twentyfour hours after they are baked.

WHITE CAKE.

I cup butter.

stir in, to a pound onful of essence of ay in a cold place nuts allow:—

, and

gether; then whip

hite paper; drop distances apart as powdered sugar ven to a delicate

of the right conular shapes, beat however, if the

ough the flour.

y.

the last thing.

dry in two or ice for twenty.

s cups sugar.

I cup sweet milk. Whites of five eggs.

3 cups flour.

2 teaspoonfuls cream-tartar.

" soda.

NEW YEAR'S CAKES. (Very nice.) 1

11/4 lb. sugar.

I lb. butter.

1/2 pint cold water.

2 eggs.

31/4 lbs. flour.

I teaspoonful soda dissolved in hot water.

4 tablespoonfuls caraway seed sprinkled through the flour.

Rub the butter, or, what is better, chop it up in the flour; dissolve the sugar in the water; mix all well with the beaten eggs, cut in square cakes, or with an oval mould, and bake quickly.

"MOTHER'S" COOKIES.

I cup butter.

2 cups sugar.

3 eggs, well beaten.

1/4 teaspoonful soda dissolved in boiling water.

" nutmeg.

Flour to make soft dough, just stiff enough to roll out. Try two cups to begin with, working it in gradually. Cut in round cakes, stick a raisin or currant in the top of each, and bake quickly.

MOLASSES COOKIES. (Good.)

I cup butter.

2 cups molasses.

I teaspoonful cloves.

1 tablespoonful ginger.

Sufficient flour to make stiff batter, not dough. with the hands into small cakes, and bake in a steady rather than quick oven, as 'hey are apt to burn.

GINGER-SNAPS. ‡

- I large cup butter and lard mixed.
- r coffee-cup sugar.
- r cup molasses.

1/2 cup water.

- r tablespoonful ginger.
- cinnamon.
- cloves.
- r teaspoonful soda dissolved in hot water. Flour for pretty stiff dough.

Roll out rather thinner than sugar cakes, and bake quickly These ginger-snaps will keep for weeks, if locked up.

AUNT MARGARET'S JUMBLES.

- r cup butter.
- 2 cups sugar.
- r teacup milk.
- 5 eggs.
- r teaspoonful soda dissolved in boiling water.
- nutmeg.

Sufficient flour to make soft dough. Roll out, cut into shapes, and sift sugar over them before they go into the oven.

LEMON JUMBLES.

- r egg.
- I teacupful sugar.
- butter.
- 3 teaspoonfuls milk.
- cream-tartar.
- soda.
- 2 small lemons, juice of two and grated rind of one. Mix rather stiff. Roll and cut out with a cake-cutter.

dough. Mould a steady rather

CURRANT CAKES.

I lb. flour.

1/2 lb. butter.

3/4 lb. sugar.

4 eggs.

½ lb. currants, well washed and dredged.

1/2 teaspoonful soda, dissolved in hot water.

1/2 lemon, grated rind and juice.

r teaspoonful cinnamon.

Drop from a spoon upon well-buttered paper, lining a Laking-pan. Bake quickly.

DROP SPONGE-CAKE.

1/2 lb. powdered sugar.

1/4 lb. flour.

4 eggs—yolks and whites separate, and beaten very stiff.

I lemon-all the juice, and half the grated rind.

Drop upon buttered paper, not too near together. Try one, and if it runs, heat the mixture some minutes longer hard, adding a very little flour. Your oven should be very quick, and the cakes a delicate yellow brown.

LADY'S FINGERS

Are mixed like drop sponge-cakes, but disposed upon the paper in long, narrow cakes. They are very nice dipped in chocolate icing, or caramel.

AUNT MARGARET'S CRULLERS. 1

I lb. butter.

11/2 lb. powdered sugar.

12 eggs.

Mace and nutmeg to taste.

Flour to roll out stiff.

This is for a large quantity of crullers. Roll out in a thin sheet, cut into shapes with a jagging-iron, and fry in plenty of

t water.

ł bake quickly dup.

water.

out, cut into ato the oven.

of one. utter.

boiling lard. Test the heat first by dropping in one. should rise almost instantly to the surface. Crullers and doughnuts soak in fat at the bottom of the kettle. These should be a fine yellow.

The most delicious and the nicest looking crullers I have ever seen were made by the dear old lady from whom I had this receipt. They were as pretty and perfect a picture of their kind as she was of hers.

Crullers are better the second day than the first. If the fat becomes so hot that the crullers brown before they puff out to their full dimensions, take the kettle from the fire for a few minutes. Have enough cut out before you begin to fry them. to keep a good supply all the while on the fire. If you under take the task alone, cut out all before cooking one.

"MOTHER'S" CRULLERS.

1 1/2 teacup sugar.

1/2 teacup sour cream or milk.

1/3 butter.

I egg.

1 small teaspoonful soda dissolved in hot water Flour to roll out a tolerably stiff paste.

OUICK DOUGHNUTS.

I cup butter. 2 cups sugar.

4 eggs.

I cup sour milk or cream.

I tablespoonful soda dissolved in hot water.

I teaspoonful nutmeg.

1/2 cinnamon

Flour to roll out in pretty soft dough. Cut into shapes, and fry in hot lard.

SOFT GINGERBREAD. I

I cup butter.

g in one. Crullers and kettle. These

rullers I have whom I had picture of their

st. If the fat ey puff out to fire for a few to fry them. If you under

ater

r cup molasses.

sugar.

sour or buttermilk.

I teaspoonful soda dissolved in boiling water.

1 tablespoonful ginger.

t teaspoonful cinnamon.

2 eggs.

About five cups of flour-enough to make it thick as cupcake batter, perhaps a trifle thicker. Work in four cups first, and add very cautiously.

Stir butter, sugar, molasses, and spice together to a light cream, set them on the range until slightly warm; beat the eggs light; add the milk to the warmed mixture, then the eggs, the soda, and lastly the flour. Beat very hard ten minutes, and bake at once in a loaf, or in small tins. Half a pound raisins, seeded and cut in half, will improve this excellent gingerbread. Dredge them well before putting them in. Add them at the last.

PLAIN GINGERBREAD.

2 cups molasses.

½ cup lard.

1/2 cup butter.

2 teaspoonfuls soda dissolved in hot water.

2 tablespoonfuls ginger.

z cup sour milk.

Thicken with flour to a soft dough.

Warm the molasses, lard, butter, and ginger, and beat them ten minutes before adding the milk, soda, and flour. Roll out, cut into shapes, and bake in a quick, but not too hot oven. Keep in a tight tin box. Brush over with white of egg while hot.

GINGERBREAD LCAF.

I cup butter.

r cup molasses.

r cup seigar.

1/2 cup cold water.

1 tablespoonful ginger.

1 teaspoonful cinnamon.

soda, dissolved in boiling water.

Flour to make stiff batter.

Melt the butter, slightly warm the molasses, spice, and sugar, and beat together ten minutes. Then put in the water, soda, and flour. Stir very hard, and bake in three small loaves. Brush them over with syrup while hot, and eat fresh.

BREAD CAKE.

On baking-day, take from your dough, after its second rising—2 cups risen dough. Have ready, also—

2 cups white sugar.

r cup butter, creamed with the sugar.

3 eggs.

I teaspoonful soda, dissolved in hot water.

2 tablespoonsuls sweet milk-cream is better.

1/2 lb. currants, well washed and dredged.

r teaspoonful nutmeg.

t " cloves.

Beat the yolks very light, add the creamed butter and sugar, the spice, milk, soda, and dough. Stir until all are well mixed; put in the beaten whites, lastly the fruit. Beat hard five minutes, let it rise twenty minutes in two well-buttered pans, and bake half an hour or until done.

FRUIT GINGERBREAD.

2 lbs. flour.

3/4 lb. stter.

r lb. sage

t lb. raising specied and chopped.

I lb. current, well washed

a cups molasses.

1/2 cup sour cream.

6 eggs.

r heaping teaspoonful soda dissolved in hot water.

a tablespoonfuls ginger.

r teaspoonful cinnamon.

cloves.

Cream the butter and sugar, warm the molasses slightly, and beat these together; then the beaten yolks, next the milk and spice, the soda, the flour and whites, well whipped; lastly the fruit, which must be thickly dredged. Beat well before baking.

A little citron, shred fine, is an improvement. Bake in two broad pans, in a moderate oven. This cake will keep a long time.

SWEET WAFERS.

6 eggs.

I pint flour.

2 oz. melted butter.

11/2 cup powdered sugar.

z cup milk.

r teaspoonful nutmeg.

Beat whites and yolks separately and very stiff, rub the sugar and butter together, and work in first the yolks, then the milk, then the flour and whites. Bake in well-buttered wafer or waffle irons, very quickly, browning as little as possible. Roll them while hot upon a smooth, round stick not larger than your little finger, slipping it out carefully when the cake takes the right shape.

These little cakes are an acceptable addition to any tea or supper table, and look well among fancy cakes in a basket.

BOSTON CREAM CAKES. I

1/2 lb. butter.

3/4 lb. flour.

8 eggs.

r pint water.

ng water.

isses, spice, and put in the water, hree small loaves. at fresh.

r its second rising

ar.

water. is better. edged.

med butter and runtil all are well fruit. Beat hard two well-buttered Stir the butter into the water, which should be warm, set it on the fire in a saucepan, and slowly bring to a boil, stirring it often. When it boils, put in the flour, boil one minute, stirring all the while; take from the fire, turn into a deep dish, and let it cool. Beat the eggs very light, and whip into this cooled paste, first the yolks, then the whites.

Drop, in great spoonfuls, upon buttered paper, taking care not to let them touch or run into each other, and bake ten minutes.

Cream for filling.

- I quart milk.
- 4 tablespoonfuls corn-starch.
- 2 eggs.
- 2 cups sugar.

Wet the corn-starch with enough milk to work it into a smooth paste. Boil the rest of the milk. Beat the eggs, add the sugar and corn-starch to these, and so soon as the milk boils pour in the mixture gradually, stirring all the time until smooth and thick. Drop in a teaspoonful of butter, and when this is mixed in, set the custard aside to cool. Then add vanilla or lemon seasoning; pass a sharp knife lightly around the puffs, split them, and fill with the mixture.

The best cream cakes I have ever tasted were made by this somewhat odd receipt.

NOUGAT.

I lb. sweet almonds.

3/4 " fine white sugar.

r tablespoonful rose-water.

Blanch the almonds in boiling water. When stripped of their skins, throw them into ice-water for five minutes. Take them out and dry between two cloths. Shave with a small knife into thin slips. Put them into a slow oven until they are very slightly colored. Meanwhile, melt the sugar—without adding water—in a porcelain kettle over the fire, stirring it all the

while to keep it from burning. When it bubbles up and is be warm, set it quite melted take off the kettle and instantly stir in the hot a boil, stirring almonds. Have ready a tin pan or mould, well buttered oil one minute, and slightly warmed. Pour in the nougat; press it thin and nto a deep dish, flat to the bottom of the pan if you mean to cut it into strips; whip into this to all sides of the mould if you intend to fill it with syllabub or macaroons. Let it cool in the mould, for the latter purpose, withdrawing it carefully when you want it. If you cut it up, do it while it is still warm-not hot.

The syrup should be a bright yellow before putting in the almonds.

PIES.

FAMILY PIE-CRUST. 1

I quart flour. 1/2 lb. lard, sweet and firm. 1/2 " butter. 1 small teacup ice-water.

Sift the flour into a deep wooder owl. With a broad bladed knife, or a small keen "chopper," cut up the lard into the flour until it is fine as dust. Wet with ice-water in a stiff dough, working it with a wooden spoon until obliged to make it into a roll or ball with your hands. Flour these, and knead the paste into shape with as few strokes as will effect your end. Lay the lump upon a floured kneading-board and roll it out into a thin sheet, always rolling from you with quick, light action. When thin enough, stick bits of butter in regular close rows all over the sheet, using a knife for this purpose rather than your hands. Roll up the paste into close folds as you would a sheet of music. Flatten it that your rolling-pin can take hold, and roll out again as thin as before. Baste, roll up and then out, until your butter is gone. It is a good plan to sprinkle the inside of each sheet with a little flour after

er, taking care and bake ten

it into a smooth s, add the sugar nilk boils pour itil smooth and d when this is add vanilla or ound the puffs,

e made by this

tripped of their s. Take them a small knife il they are very without adding ring it all the

buttering it, before making it into a roll. Finally, make out your crust; butter your pie-plates, lay the paste lightly within them, cut it off evenly about the edges after fitting it neatly; gather up the scraps left from cutting, and make into another sheet. If the pies are to have a top crust, fill the plates with fruit or whatever you have ready, lay the paste on this, cut it to fit, and press down the edges to prevent the escape of the juice, with a spoon, knife, or jagging-iron, ornamenting it in a regular figure.

Bake in a moderate oven until a light brown. Be particularly careful to have your heat as great at the bottom as at the top, or the lower crust will be clammy and raw.

Pastry is always best when fresh.

It is well, when you can spare the time, to lay the roll, when all the butter is used up, in a very cold place for fifteen minutes or so before rolling it into crust. Indeed, some good housewives let it stand on the ice an lour in hot weather. They say it tends to make it flaky as well as firm.

Touch as little with your hands as may be practicable.

PUFF-PASTE.

I pint flour.

1/2 lb. butter.

1 egg, well beaten. Use the yolk only.

1 gill ice-water.

Mix the flour, a tablespoonful of butter, the beaten egg and ice-water into a paste with a wooden spoon. Flour your pastry-board, and roll out the crust very thin. Put the rest of the butter, when you have washed it, in the centre of this sheet, in a flat cake. Turn the four corners of the paste over it, and roll out carefully, not to break the paste. Should it give way, flour the spot, that it may not stick to the roller. When very thin, sprinkle lightly with flour, fold up, and roll out four times more. Set in a cool place for an hour, roll out again, and cut into tartlet-shells or top crust for pies.

The bottom crust of pies may often be made of plainer pastry than the upper.

TRANSPARENT CRUST. (Very rich.)

- I lb. flour.
- 1 lb. butter.
- I egg-the yolk only.

Wash the butter, dry, and then melt it in a vessel set in another of boiling water, stirring gently all the while to prevent oiling. Take off the salty scum from the top, and when almost cold beat up the butter little by little will the eggwhich should be previously whipped light. When these are thoroughly incorporated work in the flour, roll out twice, sprinkling lightly with flour before you fold it up; let it stand folded five minutes in a cold place, and make out for tartlets or pâtés. It is not suitable for large pies. Bake before you fill them, and brush over with a beaten egg while hot.

MINCE PIES. ‡

- 2 lbs. lean fresh beef, boiled, and when cold, chopped fine.
- 1 lb. beef-suet, cleared of strings and minced to powder.
- 5 lbs. apples, pared and chopped.
- 2 lbs. raisins, seeded and chopped.
- r lb. sultana raisins, washed and picked over.
- 2 lbs. currants, washed and carefully picked over.
- 3/4 lb. citron, cut up fine.
- 2 tablespoonfuls cinnamon.
- 1 powdered nutmeg.
- 2 tablespoonfuls mace.
- 1 tablespoonful cloves. 1 tablespoonful allspice.
- I tablespoonful fine salt,
- 21/2 lbs. brown sugar.
- 1 quart brown sherry.
- r pint best brandy.

y the roll, when

inally, make out

te lightly within

fitting it neatly;

ke into another the plates with

te on this, cut it

ne escape of the

amenting it in a

n. Be particu-

ottom as at the

lace for fifteen eed, some good n hot weather.

racticable.

only.

. Flour your Put the rest of centre of this e paste over it, Should it give roller. When

beaten egg and

nd roll out four roll out again,

Mince-meat made by this receipt will keep all winter in a cool place. Keep in stone jars, tied over with double covers. Add a little more liquor (if it should dry out), when you make up a batch of pies. Let the mixture stand at least twenty-four hours after it is made before it is used.

Lay strips of pastry, notched with a jagging-iron, in a crossbar pattern, upon the pie, instead of a top-crust.

I take this opportunity of warning the innocent reader against placing any confidence whatever in dried currants. I years ago gave over trying to guess who put the dirt in them. It is always there I gravel-stones lurking under a specious coating of curranty-looking paste, to crucify grown people's nerves and children's teeth; mould that changes to mud in the mouth; twigs that prick the throat, not to mention the legs, wings, and bodies of tropical insects—a curious study to one interested in the entomology of Zante. It is all dirt! although sold to us at currant prices.

Wash your currants, therefore, first in warm water, rolling up your sleeves, and rubbing the conglomerate masses apart, as you would scrub a muddy garment. Drain them in a cullender, and pass them through three more waters—cold now, but cleansing. Then spread them upon a large dish, and enter seriously upon your geological and entomological researches. "Sultanas"—sweet and seedless—are nearly as troublesome, but their specialty is more harmless, being stickiness and stems.

Nevertheless, since John has a weakness for mince-pies (I never saw an un-dyspeptic man who had not), it is worth your while to make them, having this consolation, that if you are wise you need not engage in the manufacture oftener than once, or at most, twice in a winter. But let the children taste them sparingly, and never at night, if you value their health and your own sound slumbers.

all winter in a double covers. out), when you stand at least used.

iron, in a crossst.

inocent reader ed currants. I he dirt in them. a specious coatpeople's nerves o mud in the ention the legs, us study to one dirt / although

water, rolling masses apart, in them in a waters-cold large dish, and omological reare nearly as s, being sticki-

mince-pies (I is worth your at if you are oftener than children taste their health

APPLE MINCE-MEAT.

2 lbs. apples-pared and chopped.

34 lb. beef-suet-cleared of strings and powdered.

1 lb. currants.

1/2 lb. raisins, seeded and chopped.

1/2 lb. sultana raisins.

1/2 lb. citron, cut into shreds.

I lemon-juice and grated rind.

1 tablespoonful cinnamon.

1 teaspoonful cloves.

mace.

1 tablespoonful allspice.

2 lbs. brown sugar.

Half-pint best brandy.

A glass of wine.

2 teaspoonfuls salt.

Pack down in a stone jar, with close cover and keep in a cool place.

MOCK MINCE-MEAT. \$

6 soda crackers-rolled fine.

2 cups cold water.

r cup molasses.

1 cup brown sugar.

r cup sour cider.

11/2 cup melted butter.

r cup raisins—seeded and chopped.

r cup currants.

2 eggs-beaten light.

r tablespoonful cinnamon and allspice mixed.

1 teaspoonful nutmeg.

cloves.

salt.

black pepper

wineglass of brandy.

"Mince-pie in summer is a pleasant rarity," was the remark of a party of hungry travellers, in semi-apology for the fact that every plate made a return journey to the comely landlady, who was dispensing generous triangles of pie. She smiled gratifiedly, but said nothing in reply, until, when the gentleman had strolled off to the woods with their cigars, she came upon me, seated alone on the piazza, and grew confidential under the influence of that sort of free-masonic understanding housekeepers have with one another, almost at sight.

"I had to laugh," said the good soul, "when they praised my mince-pies. They're healthfuller in summer time than the real thing."

I took down the receipt on the spot from her lips. If any one doubts the merits of the counterfeit, let her do as I did—try it.

APPLE PIE. I

Stew green or ripe apples when you have pared and cored them. Mash to a smooth compote, sweeten to taste, and, while hot, stir in a teaspoonful butter for each pie. Season with nutmeg. When cool, fill your crust, and either cross-bar he tops with strips of paste or bake without cover.

Eat cold, with powdered sugar strewed over it.

APPLE CUSTARD PIE. ‡
3 cups stewed apple.
Nearly a cup white sugar.
6 eggs.
1 quart milk.

Make the stewed apple very sweet, and let it cool. Beat the eggs light, and mix the yolks well with the apple, seasoning with nutmeg only. Then stir in gradually the milk, beating as you go on; lastly add the whites; fill your crust and bake without cover.

APPLE MERINGUE PIES. ‡

Stew and sweeten ripe, juicy as ples, when you have pared

was the remark gy for the fact e comely landof pie. until, when the heir cigars, she grew confidennasonic underalmost at sight. en they praised mer time than

r lips. If any do as I did-

red and cored to taste, and, pie. Season ither cross-bar er.

cool. Beat le, seasoning k, beating as st and bake

have pared

and sliced them. Mash smooth, and season with nutmeg. If you like the flavor, stew some lemon-peel with the apple, and remove when cold. Fill your crust, and bake until just done. Spread over the apple a thick méringue, made by whipping to a stiff iroth the whites of three eggs for each pie, sweetening with a tablespoonful of powdered sugar for each Flavor this with rose-water or vanilla; beat until it will stand alone, and cover the pie three-quarters of an inch thick. Set back in the oven until the méringue is well "set." Should it color too darkly, sift powdered sugar over it when cold.

They are very fine.

Peach pies are even more delicious, made in this manner.

PUMPKIN PIE. I

- 1 quart stewed pumpkin-pressed through a sieve.
- 9 eggs-whites and yolks beaten separately.
- 2 quarts milk.
- 1 teaspoonful mace.
- cinnamon, and the same of nutmeg.
- 1 1/2 cup white sugar, or very light brown.

Beat all well together, and bake in crust without cover.

SQUASH PIE

Is made precisely like pumpkin pie, except that, being less rich, it requires one more egg for each pie.

SWEET POTATO PIE. ‡

I lb. mealy sweet potatoes. The firm yellow ones are best. 1/2 cup butter.

3/4 " white sugar.

- 1 tablespoonful cinnamon.
- r teaspoonful nutmeg.
- 4 eggs-whites and yolks beaten separately.
- 1 lemon, juice and rind, and glass of brancy.

Parboil the potatoes, and grate them when quite cold. If grated hot, they are sticky and heavy. Cream the butter and sugar; add the yolk, the spice, and lemon; beat the potato in by degrees and until all is light; then the brandy, and stir in Bake in dishes lined with good paste-without the whites. cover.

You may make a pudding of this by baking in a deep dish -well buttered, without paste. Cool before eating.

IRISH POTATO PIE (or Pudding). \$

lb. mashed potato, rolled through a cullender.

1/2 lb. butter—creamed with the sugar 6 eggs-whites and yolks separately.

1 lemon-squeezed into the potato while hot.

1 teaspoonful nutmeg, and same of mace. 2 cups white sugar.

Mix as you do sweet potato pudding, and bake in open shells of paste. To be eaten cold.

LEMON PIE (or Transparent Pudding). \$

1/2 .b. butter.

1 lb. sugar.

6 eggs-whites and yolks separately.

Juice of one lemon.

Grated rind of two.

I nutmeg.

½ glass brandy.

Cream, butter and sugar, beat in the yolks, the lemon, spice and brandy, stirring in the whites at the last.

Bake in pie-crust, open.

You may, if you wish to have these very nice, beat up the whites of but four eggs in the mixture, and whip the whites of four more into a méringue with four tablespoonfuls sugar and a little lemon-juice, to spread over the top of each pie.

Eat cold. They are very nice baked in pattypans.

hen quite cold. eam the butter and beat the potato in brandy, and stir in od paste-without

ng in a deep dish e eating.

cullender.

ile hot. ice.

d bake in open

2g). I

e lemon, spice

e, beat up the the whites of onfuls sugar f each pie. ans.

LEMON PIR.

3 eggs. I- great spoonful butter. 3/4 cup white sugar. Juice and grated peel of lemon Bake in open shells of paste.

Cream the sugar and butter, stir in the beaten yolks and the lemon, and bake. Beat the whites to a stiff méringue with three tablespoonfuls powdered sugar and a little rosewater. When the pies are done, take from the oven just long enough to spread the méringue over the top, and set back for three minutes. This mixture is enough for two small, or one good-sized pie. Eat cold.

ORANGE PIE.

3 eggs. 3/4 cup of white sugar. 2 tablespoonfuls butter. I orange-juice and half the grated rind. 1/2 lemon—juice and grated peel. Nutmeg to taste.

Cream the butter and sugar, beating in the orange and lemon until very light; add the beaten yolks, fill two pastry shells and bake. Beats the whites stiff with two tablespoonfuls powdered sugar, and when the pies are done, spread over them, returning to the oven for three or four minutes.

LEMON TART.

1 cup sugar.

2 lemons—all the juice, and a teaspoonful grated peel. ½ teaspoonful corn-starch, dissolved in a little cold water. A dozen raisins stewed, cut in two and seeded.

Beat up well, and bake with upper and lower crust.

ORANGE TARTLETS.

a fine Havana oranges, juice of both, and grated peel of one.

34 cup of sugar-1/2 cup if the oranges are very sweet. 1 tablespoonful of butter.

½ lemon—juice only, to wet I teaspoonful corn-starch. Beat all well together, and bake in tartlet shells without cover.

CHOCOLATE TARTS.

4 eggs, whites and yolks.

½ cake of Baker's chocolate, grated.

t tablespoonful corn-starch dissolved in water.

milk

white sugar.

2 teaspoonfuls vanilla. r saltspoonful salt.

1/2 teaspoonful cinnamon.

butter, melted.

Rub the chocolate smooth in the milk and heat to boiling over the fire, then stir in the corn-starch. Stir five minutes until well thickened, remove from the fire, and pour into a bowl. Beat all the yolks and whites of two eggs well with the sugar, and when the chocolate mixture is almost cold, put all together with the flavoring, and stir until light. Bake in open shells of pastry. When done, cover with a méringue made of the whites of two eggs and two tablespoonfuls of sugar flavored with a teaspoonful of lemon-juice. Eat cold.

These are nice for tea, baked in pattypans.

COCOA-NUT PIE.

■ lb. grated cocoa-nut.

1/2 lb. butter.

1/2 lb. powdered sugar.

glass of brandy.

2 teaspoonfuls lemon-juice.

4 eggs-white and yolks separated.

z teaspoonfuls vanilla.

are very sweet.

ful corn-starch. rtlet shells without

d. ed in water.

d heat to boiling Stir five minutes and pour into a ggs well with the nost cold, put all Bake in open éringue made of uls of sugar flacold.

Rub the butter and sugar together; beat light with the brandy and lemon-juice; stir in the beaten yolks; lastly the cocoa-nut and the whites, alternately. Bake in open shells. Eat cold, with powdered sugar sifted over it.

COCOA-NUT CUSTARD PIE.

I lb. cocoa-nut, grated.

1/2 lb. powdered sugar.

I quart milk, unskimmed.

6 eggs beaten to a froth.

r teaspoonful nutmeg.

2 teaspoonfuls vanilla or rose-water.

Boil the milk, take it from the fire, and whip in gradually the beaten eggs. When nearly cold season; add the cocoanut, and pour into paste-shells. Do not boil the egg and milk together. Bake twenty minutes.

Some put the custard quite raw into the pie-dishes, but the cocoa-nut is apt, in that case, to settle at the bottom.

You may, however, pour the raw mixture into cups, and bake by setting in a pan of boiling water, stirring well once, as they begin to warm. This is cocoa-nut cup-custard, and is

CORN-STARCH CUSTARD PIE. \$

6 eggs.

3 pints milk.

6 tablespoonfuls white sugar.

corn-starch.

2 teaspoonfuls essence bitter almonds.

Boil the milk, stir in the corn-starch wet in a little cold milk, and boil one minute. When nearly cold, stir in the sugar, the yolks of all the eggs, and the whites of two; flavor, and pour into your paste-shells. Whip the remaining whites to a méringue, with two tablespoonsfuls white sugar and a teaspoonful of vanilla, and when the custard is just "set,"

draw your pies to the edge of the oven to spread this over them. Do it quickly, lest the custard fall by exposure to the air.

You may bake this as a pudding by omitting the pastry. Eat cold.

If you have not corn-starch, substitute arrow-root or

CUSTARD PIE.

4 eggs.

I quart of milk.

4 tablespoonfuls white sugar.

Flavor with vanilla or other essence.

Beat the yolks and sugar light, and mix with the milk; flavor, whip in the whites, which should be already a stiff froth, mix well, and pour into shells. Grate nutmeg upon the top.

Bake this as cup-custard, or a custard pudding, in cups or a deep dish set in a pan of boiling water.

PEACH PIE. ‡

Peel, stone, and slice the peaches. Line a pie-plate with a good crust, and lay in your fruit, sprinkling sugar liberally over them in proportion to their sweetness. Very ripe peaches require comparatively little. Allow three peach kernels, chopped fine, to each pie; pour in a very little water, and bake with an upper crust, or with cross-bars of paste across the top.

Some simply pare the peaches and put in whole, packing them well, and sweetening freely. In this case they should be covered entirely with crust.

For one of the most delightful pies that can be made of any fruit, look for apple méringue pie, and substitute peaches. I can peaches expressly to have peach méringues in winter-time.

CHERRY PIE.

Line the dish with a good crust, and fill with ripe cherries,

oread this over exposure to the

ing the pastry.

arrow-root or

with the milk; dy a stiff froth, upon the top. ng, in cups or

ie-plate with a sugar liberally y ripe peaches each kernels, le water, and f paste across

hole, packing they should

made of any eaches. I can nter-time.

ripe cherries,

regulating the quantity of sugar you scatter over them by their sweetness. Cover and bake.

Eat cold, with white sugar sifted over the top.

BLACKBERRY, RASPBERRY, AND PLUM PIES Are made in the same manner.

CURRANT AND RASPBERRY TART. 1

To three cups of currants allow one of raspberries. Mix well together before you fill the crust, and sweeten abundantly. Cover with crust and bake.

Eat cold, with white sugar sifted over it.

CURRANT TART

Is made as above, with more sugar The most common fault of currant pie is extreme sourness. Small fruits should be looked over carefully before they are cooked. Currants are troublesome, but they must nevertheless be looked after warily on account of their extreme stemminess.

GREEN GOOSEBERRY TART. I

Top and tail the gooseberries. Put in a porcelain kettle with enough water to prevent burning, and stew slowly until they break. Take them off, sweeten well, and set aside to cool. When cold pour into pastry shells, and bake with a top crust of puff-paste. Brush all over with beaten egg while hot, set back in the oven to glaze for three minutes.

Eat cold.

RIPE GOOSEBERRY PIE.

Top and tail the berries. Line your dish with crust, and fill with berries, strewing white sugar among them. Cover and bake.

DAMSON TART.

Pick over the fruit, put in a dish lined with pastry, sweeten very freely, cover and bake. Brush with beaten egg when done, and return to the oven for a few minutes to glaze.

CRANBERRY TART.

Wash and pick over the berries. Put into a porcelain saucepan with a very little water, and simmer until they burst open and become soft. Run through a cullender to remove the skins, and sweeten to taste. Bake in pastry shells, with a crossbar of pastry over the top.

STRAWBERRY PIE.

Cap and pick over the berries, arrange in layers, besprinkle with a good coating of sugar, in a shell pastry. Fill it very full, as strawberries shrink very much in cooking. Cover with crust and bake.

Huckleberry pie is made in the same way.

CREAM RASPBERRY TART. 1

Line a dish with paste and fill with raspberries, made very sweet with powdered sugar. Cover with paste, but do not pinch it down at the edges. When done, lift the top crust, which should be thicker than usual, and pour upon the fruit the following mixture:—

I small cup of milk—half cream, if you can get it, heated to boiling.

Whites of two eggs, beaten light and stirred into the boiling milk.

1 tablespoonful white sugar.

½ teaspoonful corn starch wet in cold milk.

Boil these ingredients three minutes; let them get perfectly cold before you put them into the tart. Replace the top crust, and set the pie aside to cool. Sprinkle sugar over the top before serving.

You make strawberry cream tart in the same manner.

RHUBARB TART. (Open.)

Skin the stalks with care, cut into small pieces; put into a saucepan with very little water, and stew slowly until soft

to a porcelain saucentil they burst open oder to remove the shells, with a cross-

n layers, besprinkle pastry. Fill it very oking. Cover with

berries, made very paste, but do not lift the top crust.

oour upon the fruit

ed into the boiling

ilk. them get perfectly

place the top crust, sugar over the top

ame manner.

pieces; put into a slowly until soft Sweeten while hot, but do not cook the sugar with the fruit. It injures the flavor, by making it taste like preserves. Have ready some freshly-baked shells. Fill up with the fruit and they are ready to serve.

RHUBARB PIE. (Covered.)

Skim the staks, cut in lengths of half an inch; strew lavishly with sugar, and fill the crusts with the raw fruit. Some scatter seedless raisins among the rhubarb. Cover, and bake nearly three-quarters of an hour. Brush with egg while hot, and return to the oven to glaze.

Eat cold, as you do all fruit-pies.

PUDDINGS.

APPLE MERINGUE PUDDING.

I pint stewed apples.

3 eggs-white and yolk separate.

1/2 cup white sugar, and one teaspoonful butter.

I teaspoonful nutmeg and cinnamon mixed.

essence bitter almond (for the méringue).

Sweeten and spice, and, while the apple is still very hot, stir in the butter, and, a little at a time, the yolks. Beat all light, pour into a buttered dish, and bake ten minutes. Cover, without drawing from the oven, with a méringue made of the beaten whites, two tablespoonfuls white sugar, and the bitter almond seasoning. Spread smoothly and quickly, close the oven again, and brown very slightly.

Eat cold, with white sugar sifted over the top, and send around cream to pour over it instead of sauce.

SWEET APPLE PUDDING.

I quart milk.

4 eggs.

3 cups chopped apple.

I lemon-all the juice and half the rind.

Nutmeg and cinnamon.

teaspoonful of soda dissolved in a little vinegar.

Flour for a stiff batter.

Beat the yolks very light, add the milk, seasoning and flour Stir hard five minutes, and beat in the apple, then the whites lastly the soda, well mixed in.

Bake in two square shallow pans one hour, and eat hot, with sweet sauce. Much of the success of this pudding depends upon the mixing—almost as much upon the baking. Cover with paper when half done, to prevent hardening.

PIPPIN PUDDING. ‡

8 fine pippins, pared, cored, and sliced, breaking them as little as possible.

½ cup very fine bread-crumbs.

2 tablespoonfuls butter-melted.

5 eggs-whites and yolks separate.

3/4 cup sugar.

I oz. citron, shred finely.

I teaspoonful nutmeg, and a dozen whole cloves.

1 cup milk or cream.

Soak the bread-crumbs in the milk, cream the butter and sugar, and beat into this the yolks. Next, adding the milk and soaked bread, stir until very smooth and light. Put in the nutmeg and citron, and whip in the whites lightly. Butter a deep dish, and put in your sliced apple, sprinkling each piece well with sugar, and scattering the cloves among them. Pour the custard you have prepared over them, and bake three quarters of an hour.

Sift powdered sugar over the top, and eat cold.

Brown Betty, ‡ cup bread-crumbs.

ind.

little vinegar.

seasoning and flour ple, then the whites

hour, and eat hot, of this pudding dech upon the baking. ent hardening.

d, breaking them as

ole cloves.

eam the butter and dding the milk and light. Put in the lightly. Butter a rinkling each piece nong them. Pour , and bake three

cold.

2 cups chopped apples-tart.

1/2 cup sugar.

I teaspoonful cinnamon.

2 tablespoonfuls butter cut into small bits.

Butter a deep dish, and put a layer of the chopped apple at the bottom; sprinkle with sugar, a few bits of butter, and cinnamon; cover with bread-crumbs; then more apple. Proceed in this order until the dish is full, having a layer of crumbs at top. Cover closely, and steam three-quarters of an hour in a moderate oven; then uncover and brown quickly.

Eat warm with sugar and cream, or sweet sauce.

This is a homely but very good pudding, especially for the children's table. Serve in the dish in which it is baked.

APPLE AND PLUM PUDDING

3/4 lb. fine tart apples, pared and chopped.

3/4 15. sugar.

34 lb. flour.

1/2 lb. beef suet, rubbed fine.

3/4 lb. raisins, seeded and chopped.

6 eggs.

1 teaspoonful nutmeg and the same powdered cloves.

salt.

½ glass brown sherry and the same of brandy.

Stir the beaten yolks and sugar very light, add the suet and apples with the spice; then the raisins, well dredged with flour; next the flour, and, when this is all in, the liquor; lastly, the whites beaten very stiff. Bake in two buttered moulds, in a moderate oven, an hour and a half at least. Eat hot, with sauce.

You may boil this pudding if you like.

APPLE AND TAPIOCA PUDDING. 1

r teacupful tapioca.

6 apples—juicy and well-flavored pippins—pared and cored.

I quart water.

I teaspoonful salt.

Cover the tapioca with three cups of lukewarm water, and set it in a tolerably warm place to soak five or six hours, stirring now and then. Pack your apples in a deep dish, adding a cup of lukewarm water; cover closely and steam in a moder ate oven until soft all through, turning them as they cook at bottom. If the dish is more than a third full of liquid, turn some of it out before you pour the soaked tapioca over all. Unless your apples are very sweet, fill the centre with sugar and stick a clove in each, just before you cover with the tapioca. Indeed, I always do this. It softens the hard acid of the fruit. Bake, after the tapioca goes in, one hour.

Eat warm, with sweet hard sauce.

BAKED APPLE DUMPLINGS. I

I quart flour.

2 tablespoonfuls lard-or half butter is better.

2 cups of milk.

I teaspoonful soda, dissolved in hot water

cream-tartar, sifted into the dry flour.

1 saltspoonful salt.

Chop the shortening into the flour after you have sifted this and the cream-tartar together; put in the soda and wet up quickly—just stiff enough to roll into a paste less than half an inch thick. Cut into squares, and la; in the centre of each a juicy, tart apple, pared and cored; bring the corners of the squares neatly together and pinch them slightly. Lay in a buttered baking-pan, the joined edges downward, and bake to a fine brown. When done, brush over with beaten egg, and set back in the oven to glaze for two or three minutes. Sift powdered sugar over them, and eat hot with rich

I greatly prefer the above simple crust for all kinds of

li

dumplings, to the rich paste which becomes heavy so soon as it begins to cool. It is also more quickly and easily made, and far more wholesome than pastry.

TAPIOCA PUDDING. 1

- I cup tapioca.
- I quart milk.
- 5 eggs-whites and yolks beaten separately.
- 2 tablespoonfuls butter, melted.
- 2 " sugar.

Soak the tapioca, in enough cold water to cover it, two hours; drain off the water, if it be not all absorbed; soak two hours longer in the milk, which should be slightly warmed! When the tapioca is quite soft, beat the sugar and butter together; add the yolks, the milk and tapioca, lastly the whites. Stir very well, and bake in a buttered dish. Eat warm with sweet sauce.

You may make a sago pudding in the same way.

CORN-STARCH MÉRINGUE. 1

- 4 eggs.
- I quart of milk.
- 3/4 cup sugar.
- 4 teaspoonfuls corn-starch.
- 1/2 cup fruit-jelly or jam.

Heat the milk to boiling, and stir in the corn-starch, which has previously been dissolved in a little cold milk. Boil fifteen minutes, stirring all the while. Remove from the fire, and while still hot, add gradually the yolks of the eggs beaten up with the sugar and seasoned with vanilla, lemon, or bitter almond. Pour this into a buttered pudding dish and bake fifteen minutes, or until the custard begins to "set." Without withdrawing it further than the door of the oven, spread lightly and quickly upon this a méringue of the whites whipped up stiff with a half-cup jelly—add gradually. Use crab-apple

r six hours, stirring appears of the property of the property

ewarm water, and

better.

dry flour.

you have sifted a soda and wet paste less than in the centre of ing the corners a slightly. Lay downward, and are with beaten or three mint hot with rich

or all kinds of

jelly, if bitter almond has been put into the custard; currant, for vanilla; strawberry or other sweet conserve, if you season the custard with lemon. Bake, covered, for five minutes. Then remove the lid, and brown the méringue very slightly.

Eat cold, with powdered sugar sifted thickly over the top.

ARROW-ROOT PUDDING

Is made according to either of the foregoing receipts, substituting arrow-root for corn-starch. Farina puddings also.

FRUIT BREAD PUDDING. :

ı quart milk.

5 eggs

2 tablespoonfuls melted butter.

(heaping) sugar.

1/4 lb. raisins, seeded and chopped.

4 currants, well washed and picked over.

Handful of shred citron, and I teaspoonful soda dissolved in hot water.

a scant cups fine bread-crumbs, from a stale loaf.

Beat the yolks light with the sugar, add the bread-crumbs when they have been well soaked in the milk, and stir until smooth. Next put in the fruit well dredged with flour, the soda, and finally the whites whipped to a stiff froth.

This will require longer and steadier baking than if the fruit were not in. Cover it if it threatens to harden too soon on top. Send to table hot in the dish in which it was baked, or turn out very carefully upon a hot plate. Eat warm, with pudding-sauce.

BREAD-AND-BUTTER PUDDING.

4 eggs.

3 cups milk.

3/4 cup sugar.

Vanilla or other extract.

Nutmeg to taste,

Bread and butter.

ustard; currant, for if you season the e minutes. Then s slightly. ly over the top.

g receipts, substiddings also.

soda dissolved in

loaf.

ne bread-crumbs

k, and stir until

with flour, the
froth.

than if the fruit en too soon on it was baked, or Eat warm, with Cut thin slices of bread (stale), spread thickly with butter, and sprinkle with sugar. Fit them neatly and closely into a buttered pudding-dish until it is half full. Lay a small, heavy plate upon them to prevent them from floating, and saturate then gradually with a hot custard made of the milk heated almost to boiling, then take from the fire, add the beaten eggs and sugar stirred in with the seasoning. Let the bread soak in this fifteen minutes or so, adding by degrees all the custard. Just before you put the pudding in the oven, take up the plate gently. If the bread still rise to the top, keep down with a silver fork or spoon, laid upon it from the side of the dish, until the custard thickens, when slip it out. Eat cold.

BREAD-AND-MARMALADE PUDDING 1

Is made precisely as above, except that each slice is spread with marmalade or jam besides the butter.

Either of these puddings is good boiled.

THE QUEEN OF PUDDINGS. 1

1 1/2 cup white sugar.

2 cups fine dry bread-crumbs.

5 eggs.

1 tablespoonful of butter.

Vanilla, rose-water, or lemon seasoning.

r quart fresh rich milk, and one half cup jelly or jam.

Rub the butter into a cup of sugar; beat the yolks very light, and stir these together to a cream. The bread-crumbs, soaked in milk, come next, then the seasoning. Bake this in a buttered pudding-dish—a large one and but two-thirds full—until ".e custard is "set." Draw to the mouth of the oven, spread over with jam or other nice fruit-conserve. Cover this with a méringue made of the whipped whites and half a cup of sugar. Shut the oven and bake until the méringue begins to color.

Eat cold, with cream.

You may, in strawberry season, substitute the fresh fruit for preserves. It is then truly delightful.

DORCHESTER CRACKER PLUM PUDDING.

- 2 quarts milk.
- 6 Boston crackers-split and buttered.
- 8 eggs-beaten very light.
- 2 cups sugar. Nutmeg, cloves, and cinnamon to taste.
- I teaspoonful salt.
- I lb. raisins, seeded and cut in two.

Make a custard of the milk, eggs, and sugar, seasoned with the spices, by heating the milk almost to boiling, then taking it from the fire and adding gradually the yolks, sugar, season. ing, and whites. Do not boil it again. Butter a pudding dish; put a layer of crackers in the bottom, moistening with a few spoonfuls of the hot custard. On this lay some of the raisins—a thick stratum; cover with crackers—the buttered side downward; moisten with the custard, and proceed in this order until your crackers and fruit are used up. Pour in custard until only the top of the upper layer is visible, but not enough to float them; cover closely and set in the cellar over night. In the morning add the rest of the custard, at intervals of five or six minutes between the cupfuls.

Bake two hours in a moderate oven. Cover with paper if it should seem likely to harden too fast.

Eat hot, with sauce.

CRACKER SUET PUDDING. \$

1/2 lb. beef suet, freed from strings, and powdered.

I cup fine cracker-crumbs.

2 tablespoonfuls sugar.

4 eggs.

3 cups milk.

Pinch of soda.

r teaspoonful salt.

e fresh fruit for

DING,

non to taste.

seasoned with g, then taking sugar, seasoner a pudding bistening with some of the the buttered roceed in this ip. Pour in sible, but not e cellar over l, at intervals

ith paper if

ered.

Beat the yolks with the sugar; add to these the milk in which the cracker has been soaked for half an hour; work into a smooth paste before putting in the suet and soda. Whip the whites in last, and bake nearly, if not quite an hour. Cover, should the crust form too rapidly. Eat hot, with wine sauce.

You may also steam or boil this pudding.

RICE AND TAPIOCA PUDDING.

½ cup rice.
½ cup tapioca.
¾ cup sugar.
3 pints milk.

Cinnamon to taste.

Soak the tapioca in a cup of the milk three hours; wash the rice in several waters, and soak in another cup of milk as long as you do the tapioca. Sweeten the remaining quart of milk; put all the ingredients together, and bake two hours in a slow oven. Eat cold.

RICE PUDDING WITH EGGS. \$

r quart milk.

4 eggs.

1/2 cup rice.

34 cup sugar.

r tablespoonful butter.

Handful of raisins, seeded and cut in two.

Soak the rice in a pint of the milk an hour, then set the saucepan containing it where it will slowly heat to a boil. Boil five minutes; remove and let it cool. Beat the yolks, add the sugar and butter, the rice and the milk in which it was cooked, with the pint of unboiled; the beaten whites, and finally the raisins. Grate nutmeg on the top, and bake three-quarters of an hour, or until the custard is well set and of a light brown. Eat cold.

BATTER PUDDING. \$

- r pint of milk.
- 4 eggs-whites and yolks beaten separately.
- 2 even cups flour.
- I teaspoonful salt.
- I pinch of sode.

Bake in a buttered dish three-quarters of an hour. Serve in the pudding-dish as soon as it drawn from the oven, and eat with rich sauce.

GERMAN PUFFS. I

- 3 cups flour.
- 3 " milk.
- 3 eggs-whites and yolks beaten separately and very light
- 3 teaspoonfuls melted butter.
- 1 saltspoonful salt.

Pour in nine well-buttered cups of same size as that used for measuring, and bake to a fine brown. Eat as soon as done, with sauce.

LEMON PUDDING. ‡

- r cup of sugar.
- 4 eggs.
- 2 tablespoonfuls corn starch.
- 2 lemons-juice of both and rind of one.
- I pint milk.
- 1 tablespoonful butter.

Heat the milk to boiling, and stir in the corn-starch, wet with a few spoonfuls of cold water. Boil five minutes, stirring constantly. While hot mix in the butter and set it away to cool. Beat the yolks light, and add the sugar, mixing very thoroughly before putting in the lemon-juice and grated rind. Beat this to a stiff cream and add gradually to the corn-starch milk, when the latter is cold. Stir all smooth, put in a buttered dish, and bake. Eat cold.

LEMON MÉRINGUE PUDDING (very nice).

- I quart milk.
- 2 cups bread-crumbs.
- 4 eggs.
- 1/2 cup butter.
- r cup white sugar.
- I large lemon—juice and half the rind, grated.

Soak the bread in the milk; add the beaten yolks, with the butter and sugar rubbed to a cream, also the lemon. Bake in a buttered dish until firm and slightly brown. Draw to the door of the oven and cover with a méringue of the whites whipped to a froth with three tablespoonfuls powdered sugar, and a little lemon-juice. Brown very slightly; sift powdered sugar over it, and eat cold.

You may make an orange pudding in the same way.

COCOANUT PUDDING.

1/2 lb. grated cocoanut.

½ cup stale sponge cake, crumbled fine.

- I cup sugar.
- I large cup rich milk-cream, if you can get it.
- 6 eggs.
- 2 teaspoonfuls vanilla, or rose-water.

Cream the butter and sugar, and add the beaten yolks. When these are well mixed, put in the cocoanut; stir well before adding the milk, cake-crumbs, flavoring; and lastly, the whites of three eggs. Whip the other whites stiff with three tablespoonfuls of powdered sugar; flavor with vanilla and just before taking the pudding from the oven, spread this méringue over the top, and close the oven until the icing is slightly browned.

Bake in all three-quarters of an hour.

ORANGE MARMALADE PUDDING.

ately.

an hour. Serve

and very light

e as that used as soon as done,

ne.

rn-starch, wet nutes, stirring et it away to mixing very grated rind. te corn-starch th, put in a 1/2 cup sugar.

r cup milk or cream.

4 eggs.

2 teaspoonfuls butter.

I cup orange or other sweet marmalade.

Rub the butter and sugar together; add the yolks well beaten, the milk, bread-crumbs, and the whites whipped to a froth. Put a layer of this in the bottom of a well-buttered mould, spread thickly with some pretty stiff marmalade—orange is nicest—then another layer of the mixture, and so on until the mould is full, having the custard mixture at the top. Bake in a moderate oven about an hour, turn out of the mould upon a dish and serve, with sweetened cream or custard.

MACARONI PUDDING. ‡

r cup macaroni broken into inch lengths.

I quart milk.

4 eggs.

1/2 lemon—juice and grated peel.

2 tablespoonfuls butter.

3/4 cup sugar.

Simmer the macaroni in half the milk until tender. While hot stir in the butter, the yolks, well beaten up with the sugar, the lemon, and lastly the whipped whites. Bake in a buttered mould about half an hour, or until nicely browned.

VERMICELLI PUDDING.

May be made according to the foregoing receipt.

NEAPOLITAN PUDDING .- (Very fine.) \$

1 large cup fine bread-crumbs soaked in milk. 34 cup sugar.

t lemon-juice and grated rind.

6 eggs.

16 lb. stale sponge-cake.

1/2 lb. macaroons—almond.

1/2 cup jelly or jam, and one small tumbler of sherry wine

1/2 cup milk poured upon the bread-crumbs.

I tablespoonful melted butter.

Rub the butter and sugar together; put the beaten yolks in next; then the soaked bread-crumbs, the lemon, juice, and rind, and beat to a smooth, light paste before adding the whites. Butter your mould very well, and put in the bottom a light layer of dry bread-crumbs; upon this one of the macaroons, laid evenly and closely together. Wet these with wine, and cover with a layer of the mixture; then with slices of sponge-cake, spread thickly with jelly or jam; next macaroons, wet with wine, more custard, sponge-cake, and jam, and so on until the mould is full, putting a layer of the mixture at the top. Cover closely, and steam in the oven three-quarters of an hour; then remove the cover to brown the top. Turn out carefully into a dish, and pour over it a sauce made of currant jelly warmed, and beaten up with two tablespoonfuls melted butter and a glass of pale sherry.

A plain round mould is best for the pudding, as much of its comeliness depends upon the manner in which the cake and macaroons are fitted in.

It is a pretty and good pudding, and will well repay the trifling trouble and care required to manage it properly.

It is also nice boiled in a butted mould.

RHUBARB PUDDING.

Prepare the stalks as for pies; cover the bottom of a buttered pudding-dish with slices of bread and butter; cover with rhubarb cut into short pieces; sprinkle abundantly with sugar; then put on another layer of bread and butter, and so on until your dish is full. Cover and steam, while baking for half an hour. Remove the lid and bake ten minutes, or until browned.

Eat hot with sauce.

de.

the yolks well s whipped to a a well-buttered f marmalade ture, and so on ture at the top. out of the mould or custard.

ths.

ender. While with the sugar, e in a buttered ed.

11

ipt.

)‡

ilk.

NEWARK PUDDING.

- 1 cup fine bread-crumbs soaked in a pint of the milk.
- I quart of milk.
- 5 eggs.
- 2 tablespoonfuls rice-flour.
- 1/2 lb. raisins seeded, cut in two, and dredged with flour. Vanilla or bitter almond extract.
- 2 tablespoonfuls melted butter, and a half-teaspoonful soda.

Beat the yolks light; add the soaked bread-crumbs and milk; stir to a smooth batter, put in the rice-flour, wet up first with cold milk; the reserved pint of milk, the seasoning, butter, the fruit, lastly the whites whipped stiff. Bake an hour in a buttered mould; turn out and pour sauce over it, serving hard sauce also with it.

BELLE'S DUMPLINGS.

- I quart prepared flour.
- 21/2 tablespoonfuls lard and butter mixed.
- 2 cu, s of milk, or enough to make a soft dough.

Roll out a quarter of an inch thick, cut into oblong pieces, rounded at the corners; put a great spoonful damson, cherry, or other tart preserve in the middle and roll into a dumpling. Bake three-quarters of an hour, brush over with beaten egg while hot, set back in the oven three minutes to glaze.

Eat hot with brandy or wine sauce.

BERRY PUDDING.

cle

vo

on

clo

- I pint of milk.
- 2 eggs.
- r saltspoonful salt.
- 1/4 teaspoonful soda dissolved in hot water.
- cream-tartar, sifted through a cup of flour, and added to enough flour to make a thick batter.

oint of the milk.

redged with flour.

a half-teaspoonful

bread-crumbs and rice-flour, wet up ilk, the seasoning, tiff. Bake an hour ice over it, serving

red. soft dough.

to oblong pieces, l damson, cherry, into a dumpling. with beaten egg s to glaze.

hacup of flour, after.

r pint blackberries, raspberries, currants, or huckleberries, well dredged with flour-stirred in at the last. Boil one hour in buttered mould.

HUCKLEBERRY PUDDING. 2

r pint milk.

2 eggs.

r quart flour-or enough for thick batter.

1 gill baker's yeast.

r saltspoonful salt.

r teaspoonful soda dissolved in boiling water.

Nearly a quart of berries-well dredged with flour.

Make a batter of eggs, milk, flour, yeast, salt, and soda, and set it to rise in a warm place about four hours. When you are ready to boil it, stir in the dredged fruit quickly and lightly. Boil in a buttered mould or a floured cloth for two hours.

This will be found lighter and more wholesome than boiled pastry.

Eat hot with sweet sauce.

APPLE DUMPLINGS. 1

. I quart flour.

1/4 lb. suet.

I teaspoonful sait.

1/2 teaspoonful soda dissolved in hot water

cream-tartar sifted in the flow.

Cold water enough to make into a tolerably stift

Roll out, cut into squares, put in the middle of each a fine, juicy apple, pared and cored. Fill the hole left by the core with marmalade, or with sugar, wet with lemon-juice. Stick a clove in the sugar. Close the paste, tie up in the cloths, when you have wet them with hot water and floured them, and boil one hour.

A pleasing idea for dumpling cloths is to crochet them in a close stitch with stout tidy cotton. They are easily done, wash and wear well, and leave a very pretty pattern upon the paste when they are opened. Crochet them round, with a cord for drawing run into the outer edge.

BOILED FRUIT PUDDING.

Prepare a paste in accordance with either of the foregoing receipts, but roll into one sheet. Lay apples, peaches, or berries in the centre, paring and slicing the fruit; sprinkle with sugar, and close the paste over them as you would a dumpling. Dip a stout cloth in hot water, flour the inside, put in the pudding, tie tightly, and boil two hours and a half.

Eat hot with sauce.

RICE DUMPLINGS.

t lb. rice boiled without stirring, until soft, and at the top dry.

12 pippins, pared and cored.

Strawberry marmalade or crab-apple jelly.

Let the rice cool upon a sieve or coarse cloth, that it may dry at the same time. Dip your dumpling cloths in hot water; wring them out and flour well inside. Put a handful of the cold rice upon each, spreading in out into a smooth sheet. Lay in the centre an apple; fill the hole left by the core with marmalade or jelly; draw up the cloth carefully to enclose the apple with a coating of rice; tie, and boil one hour.

Turn out with care; pour sweet sauce or rich sweetened cream over them, and send around more in a boat with them.

SUET DUMPLINGS (plain).

- 2 cups fine bread-crumbs, soaked in a very little milk.
- I cup beef suet, freed from strings, and powdered.
- 4 eggs, whites and yolks separated, and beaten very light.
- a tablespoonful sugar.
- r teaspoonful cream-tartar, sifted into the flour.
- soda dissolved in hot water.
- I " salt.

ttern upon the paste ound, with a cord for

IG.

her of the foregoing ples, peaches, or berfruit; sprinkle with ou would a dumpling. he inside, put in the and a half.

soft, and at the top

ly.

se cloth, that it may g cloths in hot water; but a handful of the to a smooth sheet. eft by the core with carefully to enclose boil one hour.

or rich sweetened in a boat with them.

ery little milk. powdered. beaten very light.

he flour. er. Enough milk to mix into a stiff paste.

Make into large balls with floured hands; put into dumpling cloths dipped into hot water and floured inside; leave room to swell, and tie the strings very tightly.

Boil three quarters of an hour. Serve hot with wine juice.

Boiled Indian Meal Pudding.

I quart milk.

I " Indian meal.

3 eggs.

3 heaping tablespoonlies agar, and I teaspoonful salt.

1/4 lb. beef suet, chopped into powder.

Scald the milk, and while boiling hot stir in the meal and suet with the salt. When cold add the yolks, beaten light with the sugar, then the whites. Dip your bag in hot water, flour it, and fill half full with the mixture, as it will swell very much. Boil five hours.

Eat very hot with butter and sugar.

CABINET PUDDING.

½ lb. flour.

1/4 lb. butter.

5 eggs.

1 1/2 lb. sugar.

1/2 lb. raisins, seeded and cut in three pieces each.

1/4 lb. currants, washed and dried.

1/2 cup cream or milk.

1/2 lemon—juice and rind grated.

Cream the butter and sugar; add the beaten yolks; then the milk and the flour, alternately with the whites. Lastly, stir in the fruit, well dredged with flour, turn into a buttered mould, and boil two hours and a half at least.

Serve hot, with cabinet pudding sauce over it. (See Sweet

Eve's Pudding.

- r heaping cup of fine dry bread-crumbs.
- ½ lb. pared and chopped apples.
- ½ lb. raisins, seeded and chopped.
- 6 oz. currents, washed and dried.
- 6 eggs.
- r teaspoonful nutmeg, and same of allspice.
- I glass brandy.
- r cup sugar, and r teaspoonful salt.
- ½ lb. suet, chopped to powder.

Work the sugar into the beaten yolks; then the suet and crumbs, with the chopped apples; next the brandy and spice, then the whipped whites; lastly the fruit, well dredged with flour.

Boil in a buttered bowl or mould three hours. Eat hot with sauce.

THE QUEEN OF PLUM PUDDINGS.

- I lb. butter.
- I lb. of suet, freed from strings and chopped fine.
- I lb. of sugar.
- 2½ lbs. of flour.
- 2 lbs. of raisins, seeded, chopped, and dredged with flour.
- 2 lbs. of currants, picked over carefully after they are washed.
- 1/4 lb, of citron, shred fine.
- 12 eggs, whites and yolks beaten separately.
- I pint of milk.
- I cup of brandy.
- 1/2 oz. of cloves.
- 1/2 oz. of mace.
- 2 grated nutmegs.

Cream the butter and sugar; beat in the yolks when you have whipped them smooth and light; next put in the milk; then the flour, alternately with the beaten whites; then the

brandy and spice; lastly the fruit, well dredged with flour. Mix all thoroughly; wring out your pudding-cloth in hot water; flour well inside, pour in the mixture, and boil five hours.

I can confidently recommend this as the best plum pudding I have ever tasted, even when the friend at whose table I had first the pleasure of eating it imitated the example of "good King Arthur's" economical spouse, and what we "couldn't eat that night," "next day fried," by heating a little butter in a frying-pan, and laying in slices of her pudding, warmed them into almost their original excellence. It will keep a long time-in a locked closet or safe.

ORANGE ROLEY-POLEY.

Make alight paste as for apple dumplings or valise pudding, roll in an oblong sheet, and lay oranges (sweet ones), peeled, sliced, and seeded, thickly all over it. Sprinkle with white sugar; scatter a teaspoonful or two of the grated yellow peel over all and roll up closely, folding down the end to secure the syrup. Boil in a pudding-cloth one hour and a half.

Eat with lemon sauce.

CHERRY OR CURRANT PYRAMID.

Wash and stone the cherries, or pick the currants from their stems. Make some good light crust, roll it out a quarter of an inch thick, and cut for the bottom a round piece about the size of a tea-plate. You can use the top of a tin pail for a cutter. Spread your fruit upon this, and sprinkle with sugar, leaving a half inch margin all around. Roll out a second sheet an inch less in diameter than the first, lay it carefully upon the fruit, and turn up the margin of the lower piece over the edge of this. Spread this in turn with fruit and sugar, and cover with a third and lessening round; proceeding in this order until the sixth and topmost cover is not more than three inches across. Have ready a conical cap of

-crumbs. ed.

L

of allspice.

alt.

then the suct and e brandy and spice, well dredged with

ree hours. Eat hot

DINGS.

hopped fine.

dredged with flour. ully after they are

rately,

he yolks when you t put in the milk; whites; then the

stout muslin adapted to the proportions and dimensions of your pile dip it in boiling water, flour inside, and draw gently over all. It should be large enough to meet and tie under the base without cramping the pyramid.

Boil two hours, and eat with sweet sauce.

FRITTERS, PANCAKES, Eis.

FRITTERS. \$

- r pint flour.
- 4 eggs.
- r teaspoonful salt.
- 1 pint boiling water.

Stir the flour into the water by degrees, and stir until it has boiled three minutes. Let it get almost cold, when beat in the yolks, then the whites of the eggs, which must be previously whipped stiff.

APPLE FRITTERS. ‡

- A batter according to the preceding receipt
- 6 large juicy apples, pared and quartered.
- glass brandy.
- 1 tablespoonful white sugar.
- r teaspoonful cinnamon.

Put the brandy, a very little water, the sugar, and the spice into a covered saucepan with the apples. Stir gently until half done; drain off the liquor, every drop; mince the apple when cold, and stir into the batter.

JELLY FRITTERS.

- scant cup sponge-cake crumbs-very fine and dry
- I cup boiling milk.
- 4 eggs.
- 2 tablespoonfuls powdered sugar.

nd dimensions of e, and draw gently et and tie under

d stir until it has old, when beat in th must be previ-

g reccip**t** artered.

gar, and the spice ir gently until half ce the apple when

fine and dry

1 teaspoonful corn starch, wet in a little cold milk.
2 tablespoonfuls currant or cranberry jelly.

Soak the cake-crumbs in the boiling milk, and stir in the corn-starch. Heat all together to a boil, stirring all the time. Beat the yolks light, and add to this as it cools, with the sugar. Whip in the jelly, a little at a time, and put in the whites—beaten to a stiff froth—at the last.

Fry immediately.

QUEEN'S TOAST.

Fry slices of stale baker's bread—aërated, if you can get it—in boiling lard to a fine brown. Dip each slice quickly in boiling water to remove the grease. Sprinkle with powdered sugar, and pile upon a hot plate. Before toasting, cut out the slices with a round cake-cutter, taking off all the crust. They look better when piled up. Pour sweet wine sauce over them when hot, and serve at once.

JELLY-CAKE FRITTERS (very nice). 1

Some stale sponge, or plain cup cake, cut into rounds with a cake cutter.

Hot lard.

Strawberry or other jam, or jelly.

A little boiling milk.

Cut the cake carefully and fry a nice brown. Dip each slice for a second in a bowl of boiling milk, draining this off on the side of the vessel; lay on hot dish and spread thickly with strawberry jam, peach jelly, or other delicate conserve. Pile them neatly and send around hot, with cream to pour over them.

This is a nice way of using up stale cake, and if rightly prepared, the dessert is almost equal to Neapolitan pudding.

PANCAKES.

I pint of flour.

6 eggs.

I saltspoonful salt, and same of soda dissolved in vinegar.

Milk to make a thin batter. Begin with two cups and add until the latter is of the right consistency. Beat the yolks light, add the salt, soda, and two cups of milk, then the flour and beaten whites alternately, and thin with more milk.

SWEET, OR PUDDING SAUCES.

HARD SAUCE. ‡

Stir to a cream I cup of butter.

3 cups of powdered sugar.

When light, beat in 3/4 teacup of wine.

Juice of a lemon.

2 teaspoonfuls nutmeg.

Beat long and hard until several shades lighter in color than at first and creamy in consistency. Smooth into shape with a broad knife dipped in cold water, and stamp with a wooden mould, first scalded and then dipped in cold water. Set upon the ice until the pudding is served.

BEE-HIVE SAUCE. ‡

Mix a hard sauce according to the previous receipt, and when light, set aside three or four tablespoonfuls in a plate. To the larger quantity left add gradually, cherry, currant, or cranberry juice enough to color it a good pink. Red jelly will do if berries are out of season. Beat the coloring matter in thoroughly, and shape into a conical mound. Roll half a sheet of note-paper into a long, narrow funnel, tie a string about it to keep it in shape, and fill with the uncolored sauce. Squeeze it out gently through the small end in a ridge, beginning at the base of the cone and winding about it to the top, filling your funnel as it is emptied, and guiding it carefully. The effect of the alternate white and pink lines is very pretty.

olved in vinegar.

two cups and add

Beat the yolks

ilk, then the flour

more milk,

CES.

i sugar.

neg. hter in color than into shape with a IP with a wooden

water. Set upon

ous receipt, and onfuls in a plate. nerry, currant, or pink. Red jelly coloring matter nd. Roll half a nnel, tie a string uncolored sauce. in a ridge, beguiding it careink lines is very

If the pudding is one to which chocolate would be a pleasant addition, color with grated chocolate, rubbed smooth in a little of the wine, and ridge with white. Set upon the ice or upon the cellar-floor until firm. Stick a colored almond or other ornamental candy upon the top.

This bee-hive is easily made, and will set off even a plain pudding handsomely.

BRANDY SAUCE (hard) ‡

1/2 cup butter.

2 cups powdered sugar.

I wineglass brandy.

I teaspoonful mixed cinnamon and mace.

Warm the butter very slightly, work in the sugar, and, when this is light, the brandy and spice. Beat hard—shape into a mould and set in a cold place until wanted.

WHITE WINE SAUCE (liquid). ‡

½ cup butter.

21/2 cups powdered sugar.

2 wineglasses pale sherry or white wine.

1/2 cup boiling water.

t teaspoonful nutmeg.

Work the butter into the sugar, moistening, as you go on, with boiling water. Beat long and hard until your bowl is nearly full of a creamy mixture. Then add gradually the wine and nutmeg, still beating hard. Turn into a tin pail, set within a saucepan of boiling water, and stir frequently until the same is hot, but not until it boils. Take the saucepan from the fire and leave the pail standing in the water, stirring the contents now and then, until you are ready to serve the pudding.

If rightly made, this sauce will be nearly as white as milk.

LEMON SAUCE. I

I large cup of sugar.

Nearly half a cup of butter.

- ı egg.
- r lemon-all the juice and half the grated peel.
- I tablespoonful nutmeg.
- 3 tablespoonfuls boiling water.

Cream the butter and sugar and beat in the egg whipped light; the lemon and nutmeg. Beat hard ten minutes, and add, a spoonful at a time, the boiling water. Put in a tin pail and set within the uncovered top of the tea-kettle, which you must keep boiling until the steam heats the sauce very hot, but not to boiling. Stir constantly.

MILK PUDDING SAUCE.

- 2 eggs, beaten stiff.
- I large cup of sugar.
- 5 tablespoonfuls boiling milk.
- 1/2 teaspoonful arrow-root or corn-starch, wet with cold milk.
- I teaspoonful nutmeg or mace.
- r tablespoonful butter.

Rub the butter into the sugar, add the beaten eggs, and work all to a creamy froth. Wet the corn-starch and put in next with the spice—finally pour in by the spoonful the boiling milk, beating well all the time. Set within a saucepan of boiling water for five minutes, stirring all the while, but do not let the sauce boil.

This is a good sauce for bread and other simple puddings

FRUIT PUDDING SAUCE. \$

- ½ cup butter.
- 21/2 cups sugar.
- 1 dessert spoonful corn-starch wet in a little cold milk.
- I lemon—juice and half the grated peel.
- T glass of wine.
- I cup boiling water.

Cream the butter and sugar well; pour the corn-starch into the boiling water and stir over a clear fire until it is well thickened; put all together in a bowl and beat five minutes before returning to the saucepan. Heat once, almost to the boiling point, add the wine, and serve.

CUSTARD SAUCE.

I pint of milk.

2 eggs, beaten very light.

1/2 wineglass of brandy.

I cup powdered sugar, stirred into the eggs.

Nutmeg to taste.

1 teaspoonful vanilla.

Heat the milk to boiling, and add by degrees to the beaten eggs and sugar; put in the nutmeg, and set within a saucepan of boiling water. Stir until it begins to thicken. Take it off and add the brandy gradually. Set, until it is wanted, within a pan of boiling water.

Pour over the pudding when it comes from the mould.

JELLY SAUCE. 1

1/2 cup currant jelly.

I tablespoonful butter, melted.

½ dessert spoonful arrow-root or corn-starch; wet with cold water.

I glass pale sherry.

3 tablespoonfuls boiling water

Stir the arrow-root into the boiling water and heat, stirring all the time, until it thickens; add the butter, and set aside until almost cool, when beat in, spoonful by spoonful, the jelly to a smooth pink paste. Pour in the wine, stir hard, and heat in a tin vessel, set within another of boiling water, until very hot.

Pour over and around Neapontan, bread-and-marmalade puddings, cake-fritters, and Queen's toast.

t with cold milk.

ated peel.

he egg whipped

en minutes, and Put in a tin pail

ettle, which you

sauce very hot,

eaten eggs, and rch and put in spoonful the chin a saucepan while, but do

ple puddings

cold milk.

SWEETENED CREAM (cold).

- r pint of cream.
- 4 tablespoonfuls powdered sugar.
- I teaspoonful of nutmeg.
- vanilla.

Mix all well together, stirring until the sugar is dissolved. Eat with jam puddings, queen of all puddings, Alice's pudding, and peach roley-poley.

CREAM SAUCE (hot).

- 1 pint cream.
- 4 tablespoonfuls powdered sugar.
- Whites of two eggs, beaten stiff.
- Extract of vanilla or bitter almonds, one teaspoonful.
- r teaspoonful nutmeg.

Heat the cream slowly in a vessel set in a saucepan of boiling water, stirring often. When scalding, but not boiling hot, remove it from the fire, put in the sugar and nutmeg; stir three or four minutes and add the whites. Mix thoroughly and flavor, setting the bowl containing it in a pan of hot water antil the pudding is served, stirring now and then.

CUSTARDS, BLANC-MANGE, JELLIES, AND CREAMS.

BOILED CUSTARD.

- I quart of milk.
- Yolks of five eggs and the whites of seven-(two for the
- 6 tablespoonfuls sugar.
- Vanilla flavoring-I teaspoonful to a pint.

Heat the milk to almost to boiling; beat the yolks light and stir in the sugar. Add the milk in the manner described in

er is dissolved. s, Alice's pud-

gar.

poonful.

cepan of boilot boiling hot, neg; stir three oroughly and of hot water n.

S, AND

two for the

ks light and escribed in

the following general directions :- "In heating the milk for custard, do not let it quite boil before adding the yolks. My plan, which has proved a safe one thus far, is to take the scalding milk from the fire, and instead of pouring the beaten eggs into it, to put a spoonful or two of the milk to them, beating well all the while, adding more and more milk as I mix, until there is no longer danger of sudden curdling. Then, return all to the fire and boil kently until the mixture is of the right consistency. From ten to fifteen minutes should thicken a quart. Stir constantly." Then stir in five whites whipped stiff; return to the fire and stir until thick, but not until it breaks. Season it with vanilla, pour into glass cups; whip the whites of two eggs to a méringue with a heaping tablespoonful of powdered sugar, and when the custard is cold, pile a little of this upon the top of each cup. You may lay a preserved strawberry or cherry, or a bit of melon sweet meat, or a little bright jelly upon each.

ALMOND CUSTARDS.

I pint milk (half cream).

1/2 lb. almonds, blanched and pounded to a paste, a few at a time in a Wedgewood mortar, adding gradually-

2 tablespoonfuls of rose-water.

Yolks of three eggs and whites of four-(two for méringue). 4 tablespoonfuls sugar.

1 teaspoonful extract bitter almond in méringue.

Scald the milk, add the beaten yolks, the sugar, the almond paste, and the whites of two eggs. Boil, stirring constantly until it thickens. Stir up well when almost cold and pour into cups. Make a méringue of the whites of two eggs and two tablespoonfuls powdered sugar, flavored with bitter almond, and heap upon each cup.

QUAKING CUSTARD. 1

3 cups milk.

Yolks of four eggs-reserving the whites for méringue.

½ package Cooper's or Coxe's gelatine. 6 tablespoonfuls sugar.

Vanilla or lemon flavoring. Juice of a lemon in meringue. Soak the gelatine in a cup of the cold milk two hours. Then heat the rest of the milk to boiling, add that in which the gelatine is, and stir over the fire until the latter is quite dissolved. Take from the fire, and let it stand five minutes before putting in the beaten yolks and sugar. Heat slowly until it begins to thicken perceptibly, not boil-say seven or eight minutes, stirring constantly. When nearly cold, having stirred it every few minutes during the time, flavor it, wash out out your mould in cold water, and without wiping it, pour in the custard and set on the ice or in a cold place to harden. When quite firm, turn into a cold dish, loosening it by wrapping about the mould a cloth wrung out in hot water, or dipping the mould for an instant in warm, not boiling water. Have ready the whites whipped to a froth with three tablespoonfuls powdered sugar and juice of a lemon. Heap neatly about the base of the custard, like snow-drifts. If you like, you may dot this with minute bits of currant jelly.

This is a pleasing dish to the eye and taste.

FLOATING ISLAND. \$

- I quart of milk.
- 4 eggs—whites and yolks beaten separately.
- 4 tablespoonfuls (heaping) white sugar.
- 2 teaspoonfuls extract bitter almond or vanilla.

½ cup currant jelly.

Beat the yolks well, stir in the sugar, and add the hot, not boiling milk, a little at a time. Boil until it begins to thicken. When cool, flavor and pour into a glass dish, first stirring it up well. Heap up on it a méringue of the whites into which you have beaten, gradually, half a cup of currant, cranberry, or other bright tart jelly; dot with bits of jelly cut into rings or stars, or straight slips laid on in a pattern.

non in méringue. milk two hours. dd that in which he latter is quite and five minutes ar. Heat slowly il—say seven or arly cold, having avor it, wash out iping it, pour in place to harden. ng it by wrapping ater, or dipping g water. Have tablespoonfuls ap neatly about

f you like, you

tely.

vanilla.

d the hot, not gins to thicken. it stirring it up nto which you cranberry, or into rings or Spanish Cream. †

½ box of gelatine.

I quart of milk.

Yolks of three eggs.

I small cup of sugar.

Soak the gelatine an hour in the milk; put on the fire and stir well as it warms. Beat the yolks very light with the sugar, add to the scalding milk, and beat to boiling point, stirring all the while. Strain through thin muslin or tarlatan, and when almost cold, put into a mould wet with cold water. Flavor with vanilla or lemon.

BAVARIAN CREAM. (Very fine).

I quart sweet cream.

Yolks only of four eggs.

½ oz. of gelatine or isinglass.

I cup (small) of sugar.

2 teaspoonfuls vanilla or bitter almond extract.

Soak the gelatine in just enough cold water to cover it, for an hour. Drain, and stir into a pint of the cream made boiling hot. Beat the yolks smooth with the sugar, and add the boiling mixture beaten in a little at a time. Heat until it begins to thicken, but do not actually boil; remove it from the fire, savor, and while it is still hot stir in the other pint of cream, whipped or churned in a syllabub churn to a stiff froth. Beat in this "whip," a spoonful at a time, into the custard until it is the consistency of sponge-cake batter. Dip a mould in cold water, pour in the mixture, and set on the ice to form.

SNOW CUSTARD. 1

½ package Coxe's gelatine.

3 eggs.

I pint milk.

2 cups of sugar.

Juice of ore lemon.

Soak the gelatine one hour in a teacupful of cold water. To this, at the end of this time, add one pint boiling water. Stir until the gelatine is thoroughly dissolved; add two-thirds of the sugar and the lemon-juice. Beat the whites of the eggs to a stiff froth, and when the gelatine is quite cold, whip it into the whites, a spoonful at a time, for at least an hour. Whip steadily and evenly, and when all is stiff, pour into a mould, previously wet with cold water, and set in a cold place. In four or five hours turn into a glass dish.

Make a custard of the milk, eggs, and remainder of the sugar, flavor with vanilla or bitter almond, and when the méringue is turned out of the mould, pour this around the base.

BAKED CUSTARD.

I quart of milk,

4 eggs, beaten light-whites and yolks separately.

5 tablespoonfuls sugar, mixed with the yolks.

Nutmeg and vanilla.

Scald but not boil the milk; add by degrees to the beaten yolks, and when well mixed, stir in the whites. Flavor, and pour into a deep dish, or custard-cups of white stone-china. Set these in a pan of hot water, grate nutmeg upon each, and bake until firm. Eat cold from the cups.

FRENCH TAPIOCA CUSTARD.

5 dessert spoonfuls tapioca.

I quart of milk.

I pint of cold water.

r teaspoonful vanilia, or other essence.

I heaping cup of sugar.

A pinch of salt.

Soak the tapioca in the water five hours. Let the milk come to a boil; add the tapioca, the water in which it was boiled, and a good pinch of salt. Stir until hoiling hot, and add gradually to the beaten yolks and sugar. Boil again

(always in a vessel set within another of hot water), stirring constantly. Let it cook until thick, but not too long, as the custard will break. Five minutes after it reaches the boil will suffice. Pour into a bowl, and stir gently into the mixture the whites of the eggs, beaten to a stiff froth. Flavor, and set aside in a glass dish until very cold.

Eat with an accompaniment of light cake and brandied or canned peaches or pears. This will be found a very delightful dessert.

CORN-STARCH BLANC-MANGE. 1

I quart of milk.

4 tablespoonfuls corn-starch, wet in a little cold water.

3 eggs, well beaten-whites and yolks separately.

t cup of sugar.

Vanilla, lemon, or other essence.

1 saltspoonful salt.

Heat the milk to boiling; stir in the corn-starch and salt, and boil together five minutes (in a farina-kettle), then add the yolks, beaten light, with the sugar; boil two minutes longer, stirring all the while; remove the mixture from the fire, and beat in the whipped whites while it is boiling hot. Pour into a mould wet with cold water, and set in a cold place. Eat with sugar and cream.

FARINA BLANC-MANGE

is made according to the above receipt, but boiled fifteen minutes before the eggs are added. You may omit the eggs if you like, and only want a plain dessert.

ARROWROOT BLANC-MANGE. 1

3 cups of new milk.

21/2 tablespoonfuls of arrowroot, wet up with cold milk.

- 3/4 cup of sugar.

Vanilla, lemon, or bitter almond flavoring, with a little white wine.

l of cold water. at boiling water. ; add two-thirds e whites of the quite cold, whip least an hour. tiff, pour into a in a cold place.

mainder of the and when the round the base.

eparately. volks.

to the beaten . Flavor, and e stone-china. pon each, and

ce.

Let the milk which it was ling hot, and Boil again

Mix the arrowroot to a smooth batter with one cup of the milk. Heat the remainder to boiling; add the arrowroot, stirring constantly. When it begins to thicken put in the sugar, and cook ten minutes longer, still stirring it well from the sides and bottom. Take it off; heat well five minutes; flavor with the essence and a small wineglass of white wine. Give a hard final stir before putting it into a mould wet with cold water.

This is very nourishing for invalids and young children. For the latter you may omit the wine.

ALMOND BLANC-MANGE. 1

I quart of milk.

t oz. Cooper's gelatine.

3 ozs. of almonds, blanched and pounded in a mortar, with a tablespoonful of rose-water, added to prevent oiling.

34 cup sugar.

Heat the milk to boiling, having previously soaked the gelatine in a cup of it for an hour. Turn in this when the milk is scalding hot; add the pounded almond-paste, and stir all together ten minutes before putting in the sugar. When the gelatine has dissolved, remove the blanc-mange from the vessel of boiling water in which you have cooked it, and strain through a thin muslin bag, pressing it well to get out the flavor of the almonds. There should be three or four bitter ones among them. Wet a mould with cold water, put in the blanc-mange, and set in a cold place until firm.

You may make blanc-mange without the almonds, although it will not be so nice—and substitute vanilla for the rose-water.

JAUNE-MANGE. ‡

t oz. Coxe's gelatine, soaked in half a cup cold water one hour.

t cup of boiling water.

Yolks of four eggs beaten very light.

one cup of the the arrowroot, ten put in the g it well from five minutes; of white wine. ould wet with

oung children.

a mortar, with nt oiling.

ly soaked the when the milk is, and stir all it. When the inge from the in it, and strain out the flavor is bitter ones in the blanc-

nds, although he rose-water.

ld water one

orange, juice and half the grated peel.

I lemon, juice and one-third the grated peel.

r cup white wine or clear pale sherry.

r cup powdered sugar and a good pinch of cinnamon.

Stir the soaked gelatine in the boiling water until dissolved; take from the fire and beat, a little at a time, into the yolks; return to the inner saucepan with the sugar, orange, lemon, and cinnamon. Stir over a clear fire until it is boiling hot; put in the wine and strain through a hair-sieve or a piece of tarlatan. Set away in a mould wet with cold water.

The success of this dish depends much upon the stirring and the watchfulness of the cook. The mixture should not be allowed to boil at any moment.

CHOCOLATE BLANC-MANGE.

I quart of milk.

1 oz. Cooper's gelatine, soaked in a cup of the milk one hour.

4 heaping tablespoonfuls of grated chocolate, rubbed up with a little milk.

3 eggs, whites and yolks beaten separately. 34 cup sugar and 2 teaspoonfuls of vanilla.

Heat the milk to boiling; pour in the gelatine and milk, and stir until it is dissolved; add the sugar to the beaten yolks and stir until smooth; beat the chocolate into this, and pour in, spoonful by spoonful, the scalding milk upon the mixture, stirring all the while until all is in. Return to the inner saucepan and beat gently, stirring faithfully until it almost boils. Remove from fire turn into the inner saucepan and beat gently.

boils. Remove from fire, turn into a bowl, and whip in lightly and briskly the beaten whites with the vanilla. Set to form in moulds wet with cold water.

CHARLOTTE RUSSE. I

I lb. of lady's-fingers.

r quart rich sweeteream.

3/4 cup powdered sugar. 2 teaspoonfuls vanilla or other extract.

Split and trim the cakes, and fit neatly in the bottom and sides of two quart moulds. Whip the cream to a stiff froth in a syllabub-churn when you have sweetened and flavored it; fill the moulds, lay cakes closely together on the top, and set upon the ice until needed.

A TIPSY CHARLOTTE. 2

- I large stale sponge-cake.
- I pint rich sweet cream.
- 1 cup sherry wine.
- ½ oz. Cooper's gelatine, soaked in a cup of cold water two hours.
- r teaspoonful vanilla or bitter almond extract.
- 3 eggs, whites and yolks beaten together, but very light.
- r pint milk.
- I cup sugar.

Heat the cream almost to boiling; put in the soaked gelatine and half a cup of sugar, and stir until dissolved. Remove from the fire, flavor, and, when cool, beat or churn to a standing froth. Cut off the top of the cake in one piece, and scoop out the middle, leaving the sides and bottom three quarters of an inch thick. Over the inside of these pour the wine in spoonfuls, that all may be evenly moistened. Fill with the whipped cream, replace the top, which should also be moistened with wine and set in a cold place until needed.

Serve with it, or pour around it, a custard made of the eggs, milk, and the other half cup of sugar.

CHOCGLATE CHARLOTTE RUSSE.

1/2 oz. Cooper's gelatine, soaked in a very little cold water. 3 tablespoonfuls grated chocolete subbed smooth in a little milk.

1/2 cup powdered sugar.

4 eggs.

1/2 lb. sponge-cake.

r teaspoonful vanilla.

I pint cream.

Heat the cream to boiling, slowly, stirring frequently; add the sugar, chocolate, and gelatine, and, when these are dissolved, add a spoonful at a time, to the beaten yolks. Set back in the saucepan of boiling water, and stir five minutes, until very hot, but do not let it boil. Take it off, flavor, and whip or churn to a standing froth, adding the beaten whites toward the last. Line a mould with sponge-cake, fill with the mixture, and set upon the ice.

GELATINE CHARLOTTE RUSSE. (Very nice.)

r pint of cream, whipped light.

½ oz. gelatine, dissolved in r gill of hot milk.

Whites of 2 eggs, beaten to a stiff froth.

I small tea-cup of powdered sugar.

Flavored with bitter almond and vanilla.

Mix the cream, eggs, and sugar; flavor, and beat in the gelatine and milk last. It should be quite cold before it is added.

Line a mould with slices of sponge-cake, or with lady's fingers, and fill with the mixture.

Set upon the ice to cool.

WHIPPED SYLLABUBS.

I pint of cream, rich and sweet

½ cup sugar, powdered.

I glass of wine.

Vanilla or other extract, 1 large teaspoonful.

Sweeten the cream, and, when the sugar 's thoroughly dissolved, stir in the wine carefully with the flavoring extract, and churn to a strong froth.

Heap in glasses, and eat with cake,

ld water two

e bottom and

stiff froth in

flavored it;

top, and set

ery light.

the soaked it dissolved. For churn to a one piece, ottom three ese pour the ed. Fill with uld also be needed. of the eggs,

old water. h in a little

GOOSEBERRY FOOL.

I quart of gooseberries, ripe.

r tablespoonful butter.

I cup of sugar.

Yolks of four eggs.

Méringue of whites, and 3 tablespoonfuls sugar.

Stew the gooseberries in just water enough to cover them. When soft and broken, rub them through a sieve to remove the skins. While still hot beat in the butter, sugar, and the whipped yolks of the eggs. Pile in a glass dish, or in small glasses, and heap upon the top a méringue of the whipped whites and sugar.

CREAM MERINGUES.

4 cggs (the whites only), whipped stiff, with 1 lb. powdered sugar.

Lemon or vanilla flavoring.

When very stiff, heap in the shape of half an egg upon stiff letter-paper lining the bottom of your baking-pan. Have them half an inch apart. Do not shut the oven-door closely, but leave a space through which you can watch them. When they are a light yellow-brown, take them out and cool quickly. Slip a thin-bladed knife under each; scoop out the soft inside, and fill with cream whipped as for Charlotte Russe.

They are very fine. The oven should be very hot.

CALF'S-FOOT JELLY.

4 calf's feet, cleaned carefully.

4 quarts of water.

I pint of wine.

3 cups of sugar-or sweeten to taste.

Whites of 3 eggs, well beaten.

2 teaspoonfuls of nutmeg.

Juice of 1 lemon, and half the grated peel.

Boil the calf's feet in the water until it is reduced one-half

strain the liquor, and let it stand ten or twelve hours. Skim off every particle of the fat, and remove the dregs; melt slowly in a porcelain or bell-metal kettle, add the seasoning, sugar, and the whipped whites of the eggs, and boil fast about twelve minutes, skimming well. Strain through a double flannel bag suspended between the four legs of an upturned high stool or backless chair, the bowl set beneath. Do not squeeze or shake it, until the jelly ceases to run freely; then slip out the bowl, and put under another, into which you may gently press what remains. The first will be the clearer jelly, although the second dripping will taste quite as well. Wet your moulds, put in the jelly, and set in a cool place.

There are still some housekeepers who insist that the jellies made from the modern gelatine are not comparable in beauty and flavor to those prepared from the genuine feet. Seeing means taste as well as belief with them, and when they handle and behold the beloved feet, they know what they are about. Gelatine, they will darkly and disgustfully assert, is made of horn-shavings and hoofs and the like, and no more fit to be used for cooking purposes than so much glue.

Nevertheless, while gelatine is so clean, bright, and convenient, housewives who find the days now but half as long as did their mothers, despite labor-saving machines, will turn a deaf ear to these alarmists, and escape the tedious process above-described by using the valuable substitute.

WINE JELLY. I

2 lbs. sugar.

1 pint of wine-pale sherry or white.

r pint of cold water.

1 package Coxe's gelatine.

Juice of two lemons and grated peel of one.

r quart of boiling water.

1 good pinch of cinnamon.

Soak the gelatine in the cold water one hour. Add to this

s sugar.

to cover them.
eve to remove
sugar, and the
sh, or in small
f the whipped

lb. powdered

egg upon stiff. Have them r closely, but to When they quickly. Slip oft inside, and

hot.

el. • ed one-half

the sugar, lemons, and cinnamon; pour over all a quart of boiling water, and stir until the gelatine is thoroughly dissolved. Put in the wine, strain through a double flannel bag, without squeezing, wet your moulds with cold water, and set the jelly away in them to cool.

WINE JELLY (boiled).

I box Coxe's gelatine, soaked in I pint of cold water one

h

a

b

si

n

O

fii

st

wit

we

it t

asid Wh

- I quart of boiling water poured over this, and stirred until the gelatine is dissolved.
- 11/2 lbs. white sugar.
- 2 lemons-juice and peel.
- I pint wine.

Put all over the fire, boil up once well, and strain through a double flannel bag into moulds.

ORANGE JELLY.

- 2 oranges—juice of both and grated rind of one.
- r lemon-juice and peel.
- 1 package Coxe's gelatine, soaked in a very little water, one
- 1 pint boiling water.
- 11/2 cup sugar, and one small cup of wine.
- 1 good pinch of cinnamon.

Squeeze the juice of the fruit into a bowl, and put with them the grated peel and the cinnamon. Pour over them the boiling water, cover closely, and let them stand alf an hour. Strain, add the sugar, let it come to a boil, stir . the elatine, and, when this is well dissolved, take the sauccipan from the fire. Strain through a double flannel bag into moulds.

VARIEGATED JELLY. ‡

r quart of clear jelly.

l a quart of croughly disflannel bag, acer, and set

water one

tirred until

through a

water, one

with them
the boilan hour.
elatine,
rom the

½ teaspoonful prepared cochineal or red currant juice. I cup white blanc-mange.

Divide the jelly into two equal portions, and color one with a very little prepared cochineal, leaving the other as it is, of a pale amber. Wet a mould with cold water and pour in a little of the latter. Set the mould in the ice, that the jelly may harden quickly, and so soon as it is firm pour in carefully some of the red. Set back upon the ice to get ready for the amber, adding the two colors in this order until you are ready for the base, which should be wider than the other stripes, and consist of the white blanc-mange. Keep both jelly and blanc-mange near the fire until you have filled the mould—I mean, of course, that intended for the last layers. Let all get very firm before you turn it out.

You may vary two moulds of this jelly by having the blancmange base of one colored with chocolate, a narrow white stripe above relieving the grave effect of the brown.

CHOCOLA ICE-CREAM. 1

1 quart of cream.

I pint new milk.

2 cups sugar.

2 eggs beaten very light.

5 tablespoonfuls chocolate rubbed smooth in a little milk,

Heat the milk almost to boiling, and pour, by degrees, in with the beaten egg and sugar. Stir in the chocolate, beat well three minutes, and return to the inner kettle. Heat until it thickens well, stirring constantly; take from the fire and set aside to cool. Many think a little vanilla an improvement. When the custard is cold, beat in the cream. Freeze.

COFFEE ICE-CREAM.

3 pints of cream.

1 cup black coffee-very strong and clear.

2 cups sugar.

2 tablespoonfuls arrowroot, wet up with cold milk.

Heat half the cream nearly to boiling, stir in the sugar, and, when this is melted, the coffee; then the arrowroot. Boil all together five minutes, stirring constantly. When cold, beat up very light, whipping in the rest of the cream by degrees. Then

I cannot say certainly that this can be frozen without turning, although I see no reason why it should not, since the arrowroot gives it the consistency of custard.

ITALIAN CREAM.

2 pints of cream.

2 cups of sugar.

2 lemons-juice and grated peel

2 tablespoonfuls of brandy.

Sweeten the cream and beat in the lemons gradually, not to curdle it; add the brandy and freeze in a patent freezer, or by turning quickly. In turning the freezer, open twice during the operation, to stir and beat the contents smooth.

LEMON ICE-CREAM. I

I quart of cream.

2 lemons—the juice of one and the grated peel of one-and-

2 cups of sugar.

Sweeten the cream, beat the lemon gradually into it, and put at once into the freezer. Freeze rapidly in a patent freezer, or the acid is apt to turn the milk.

You may make orange ice-cream in the same way.

PINE-APPLE ICE-CREAM. I

1 quart of cream.

I large ripe pine-apple.

1 lb. powdered sugar.

Slice the pine-apple thin, and scatter the sugar between the slices. Cover it, and let the fruit steep three hours. Then cut, or chop it up in the syrup, and strain it through a hair sieve or bag of double coarse lace. Beat gradually into the cream, and freeze as rapidly as possible.

You may, if you like, reserve a few pieces of pine apple, unsugared, cut into square bits, and stir them through the cream when half frozen.

RASPBERRY OR STRAWBERRY ICE-CREAM. 1

I quart ripe sweet berries.

1 lb. sugar.

r quart fresh cream.

Scatter half the sugar over the berries and let them stand three hours. Press and mash them, and strain them through a thin muslin bag. Add the rest of the sugar, and when dissolved beat in the cream little by little. Freeze rapidly, opening the freezer (if it is not a patent one) several times to beat and stir.

FROZEN CUSTARD WITH THE FRUIT FROZEN IN. 1

I quart milk.

r quart cream.

6 eggs, and 3 cups of sugar beaten up with the yolks.

1 pint fresh peaches, cut up small, or fresh ripe berries.

Heat the quart of milk almost to boiling, and add gradually to the beaten yolks and sugar. Whip in the frothed whites, return to the custard-kettle, and stir until it is a thick, soft custard. Let it get perfectly cold, beat in the cream and freeze. If you let it freeze itself, stir in the fruit after the second beating; if you turn the freezer, when the custard is like congealed mush.

LEMON ICE. ‡

6 lemons-juice of all, and grated peel of three.

radually, not to

cold milk.

n the sugar, and,

owroot. Boil all

hen cold, beat up

y degrees. Then

n without turn-

not, since the

el of one-and-

into it, and in a patent

vay.

oth.

- r large sweet orange-juice and rind.
- r pint of water.
- I pint of sugar.

Squeeze out every drop of juice, and steep in it the rind ot orange and lemons one hour. Strain, squeezing the bag dry; mix in the sugar, and then the water. Stir until dissolved, and freeze by turning in a freezer-opening three time, ?; beat all up together.

ORANGE ICE. 1

- 6 oranges-juice of all, and grated peel of thre-
- 2 lemons—the juice only.
- I pint of sugar dissolved in I pint of water.

Prepare and freeze as you would lemon ice.

PINEAPPLE ICE.

su of

se

lie

tra

CO

CO

or

- I juicý ripe pineapple-pecled and cut small. Juice and grated peel of 1 lemon.
- r pint of sugar.
- 1 pint of water, or a little less.

Strew the sugar over the pineapple and let it stand an hour. Mash all up together, and strain out the syrup through a hairsieve. Add the water and freeze.

CHERRY ICE.

- 1 quart cherries, with half the stones pounded in a Wedge wood mortar.
- 2 lemons—the juice only.
- r pint of water, in which dissolve r pint of sugar.
- I glass of fine brandy.

Squeeze out the bruised cherries and stones, in a bag over the sugar; add the water, then the brandy, and freeze.

It will require a longer time to freeze than other ices on account of the brandy.

CURRANT AND RASPBERRY ICE. (Finc).

- I quart red currants.
- 1 pint raspberries—red or white.
- r pint of water.
- 11/2 pints of sugar.

Squeeze out the juice; mix in the sugar and water, and freeze.

STRAWBERRY OR RASPBERRY ICE.

- I quart berries. Extract the juice and strain.
- 1 pint sugar, -dissolved in the juice.
- 1 lemon-juice only.
- ½ pint of water.

RIPE FRUIT FOR DESSERT.

SALADE D'ORANGE,

Pare and slice large sweet oranges; sprinkle powdered sugar thickly over each slice, and pour a couple of glasses of wine on the top. Sprinkle powdered sugar over all, and serve at once, or the fruit will lose its freshness.

You may omit the wine if you like,

Do not let any fruit intended to be eaten fresh for dessert lie in the sugar longer than is absolutely necessary. It extracts the flavor and withers the pulp.

AMBROSIA.

8 fine sweet oranges, peeled and sliced.

1/2 grated cocoanut.

1/2 cup powdered sugar.

Arrange the orange in a glass dish, scatter the grated cocoanut thickly over it, sprinkle this lightly with sugar, and cover with another layer of oranges. Fill up the dish in this order, having cocoanut and sugar for the top layer. Serve at once.

n it the rind of g the bag dry; ntil dissolved, hree time, ?,

of thre

ter.

all.

ind an hour. ough a hair-

n a Wedge

a bag over

eze. er ices on

PEACHES AND PEARS.

Pick out the finest, handling as little as may be, and pile upon a salver or flat dish, with bits of ice between them, and ornament with peach leaves or fennel sprigs.

One of the prettiest dishes of fruit I ever saw upon a dessert-table was an open silver basket, wide at the top, heaped with rich red peaches and yellow Bartlett pears, interspersed with feathery bunches of green, which few of those who admired it knew for *carrot-tops*. Wild white clematis wreathed the handle and showed here and there among the fruit, while scarlet and white verbenas nestled amid the green.

Send around powdered sugar with the fruit, as many like to dip peaches and pears in it after paring and quartering them.

CURRANTS AND RASPBERRIES.

Pick the currants from the stems, and mix with an equal quantity of raspberries. Put into a glass bowl, and eat with powdered sugar.

FROSTED CURRANTS.

Pick fine even bunches, and dip them, one at a time, into a mixture of frothed white of egg, and a very little cold water. Drain them until nearly dry, and roll in pulverised sugar. Repeat the dip in the sugar once of twice, and lay them upon white paper to dry. They make a beautiful garnish for jettles or charlottes, and look well heaped in a dish by themselves or with other fruit.

Plums and grapes are very nice frosted in the same way.

PRESERVES AND FRUIT JELLIES.

If jellies are not so firm after six or eight hours as you would have them, set them in the sun, with bits of window glass over them to keep out the dust and insects. Remove

iy be, and pile een them, and

r saw upon a e at the top, tt pears, interfew of those white clematis ere among the mid the green. , as many like nd quartering

with an equal and eat with

a time, into a le cold water. verised sugar, ay them upon hish for jellies themselves or

same way.

ES.

hours as you ts of window cts. Remove these at night and wipe off the moisture collected on the under side. Repeat this every day until the jelly shrinks into firmness, filling up one cup from another as need requires. This method is far preferable to boiling down, which both injures the flavor and darkens the jelly.

PRESERVED PEACHES.

Weigh the fruit after it is pared and the stones extracted, and allow a pound of sugar to every one of peaches. Crack one quarter of the stones, extract the kernels, break them to pieces and boil in just enough water to cover them, until soft, when set aside to steep in a covered vessel. Put a layer of sugar at the bottom of the kettle, then one of fruit, and so on until you have used up all of both; set it where it will warm slowly until the sugar is melted and the fruit ho through. Then strain the kernal-water and add it. Boil steadily until the peaches are tender and clear. Take them out with a perforated skimmer and lay upon large flat dishes, crowding as little as possible. Boil the syrup almost to a jelly—that is, until clear and thick, skimming off all the scum. Fill your jars two-thirds full of the peaches, pour on the boiling syrup, and, when cold, cover with brandy tissue-paper, then with cloth, lastly, with thick paper tied tightly over them.

The peaches should be ready to take off after an hour's boiling; the syrup be boiled fifteen minutes longer, fast, and often stirred, to throw up the scum. A few slices of pineapple cut up with the peaches flavor them finely.

PRESERVED PEARS

Are put up precisely as are peaches, but are only pared, not divided. Leave the stems on.

PEACH MARMALADE. I

Pare, stone, and weigh the fruit; heat slowly to draw out the juice, stirring up often from the bottom with a wooder

spoon. After it is hot, boil quickly, still stirring, three quarters of an hour. Add, then, the sugar, allowing three quarters of a pound to each pound of the fruit. Boil up well for five minutes, taking off every particle of scum. Add the juice of a lemon for every three pounds of fruit, and the water in which the kernels have been boiled and steeped. Stew all together ten minutes, stirring to a smooth paste, and take from the fire. Put up hot in air-tight cans, or, when cold, it small stone or glass jars, with brandied tissue-paper fitted neatly to the surface of the marmalade.

A large ripe pineapple, pared and cut up fine, and stirred with the peaches, is a fine addition to the flavor.

th

pi

th sp

th

yo

qu

mi

pu

qua

inte

a fl

the

side

stev

the

let i

dow

soft plea

K

wint

PRESERVED QUINCES. \$

Choose fine yellow quinces. Pare, quarter, and core them, saving both skins and cores. Put the quinces over the fire with just enough water to cover them, and simmer until they are soft, but not until they begin to break. Take them out carefully, and spread them upon broad dishes to cool. Add the parings, seed, and cores, to the water in which the quinces were boiled, and stew, closely covered, for an hour. Strain through a jelly-bag, and to every pint of this liquor allow a pound of sugar. Boil up and skim it, put in the fruit and boil fifteen minutes. Take all from the fire and pour into a large deep pan. Cover closely and let it stand twenty-four hours. Drain off the syrup and let it come to a boil; put in the quinces carefully and boil another quarter of an hour. Take them up as dry as possible, and again spread out upon dishes, setting these in the hottest sunshine you can find. Boil the svrup until it begins to jelly; fill the jars two-thirds full and cover with the syrup. The preserves should be of a fine red. Cover with brandied tissue-paper.

PRESERVED APPLES.

Firm, well-flavored pippins or bell-flower apples make an

three quarters of well for five the juice of vater in which all together from the fire. call stone or to the surface

e, and stirred

d core them, over the fire er until they ke them out cool, Add h the quinces our. Strain quor allow a fruit and boil into a large y-four hours. ; put in the hour. Take upon dishes, d. Boil the irds full and of a fine red.

les make an

excellent preserve, prepared in the same manner as quinces. A few quinces cut up among them, or the juice of two lemons to every three pounds of fruit improves them.

QUINCE MARMALADE. I

Pare. core, and slice the quinces, stewing the skins, cores, and seed in a vessel by themselves, with just enough water to cover them. When this has simmered long enough to extract all the flavor, and the parings are broken to pieces, strain off the water through a thick cloth. Put the quinces into the preserve-kettle when this water is almost cold, pour it over them and boil, stirring and mashing the fruit with a wooden spoon as it becomes soft. The juice of two oranges to every three pounds of the fruit imparts an agreeable flavor. When you have reduced all to a smooth paste, stir in a scant three-quarters of a pound of sugar for every pound of fruit; boil ten minutes more, stirring constantly. Take off, and when cool put into small jars, with brandied papers over them.

APPLE BUTTER.

This is generally made by the large quantity.

Boil down a kettleful of cider to two-thirds the original quantity. Pare, core, and slice juicy apples, and put as many into the cider as it will cover. Boil slowly, stirring often with a flat stick, and when the apples are tender to breaking, take them out with a perforated skimmer, draining well against the sides of the kettle. Put in a second supply of apples and stew them soft, as many as the cider will hold. Take from the fire, pour all together into a tub or large crock; cover and let it stand twelve hours. Then return to the kettle and boil down, stirring all the while until it is the consistency of soft soap, and brown in color. You may spice to taste if you please.

Keep in stone jars in a dry, cool place. It should keep all winter.

PRESERVED CRAB-APPLES. 1

The red Siberian crab is best for this purpose. Pick out those that are nearly perfect, leaving the stems on, and put into a preserve-kettle, with enough warm water to cover them. Heat this to boiling, slowly, and simmer until the skins break. Drain and skin them; then, with a penknife, extract the coxes through the blossom ends. Weigh them; allow a pound and a quarter of sugar and a teacupful of water to every pound of fruit. Boil the water and sugar together until the scum ceases to rise; put in the fruit, cover the kettle, and simmer until the apples are a clear red, and tender. Take out with a skimmer; spread upon dishes to cool and harden; add to the syrup the juice of one lemon to three pounds of fruit, and boil until clear and rich. Fill your jars three-quarters full of the apples, pour the syrup in, and, when cool, tie up.

PRESERVED GREEN-GAGES AND LARGE PURPLE PLUMS. \$

Weigh the fruit and scald in boiling water to make the skins come off easily. Let them stand in a large bowl an hour after they are peeled, that the juice may exude. Drain this off, lay the plums in the kettle, alternately with layers of sugar, allowing pound for pound; pour the juice over the top and heat slowly to a boil. Take out the plums at this point, very carefully, with a perforated skimmer, draining them well through it, and spread upon broad dishes in the sun. Boil the syrup until thick and clear, skimming it faithfully. Return the plums to this, and boil ten minutes. Spread out again until cool and firm; keeping the syrup hot on the fire, fill your jars three-quarters full with the fruit; pour on the scalding syrup, cover to keep in the heat, and, when cold, tie up.

DAMSONS

po

an

fla

Are put up in the same manner as plums, but pricked, instead of skinned.

PRESERVED ORANGE PEEL. (Very nice.)

Weigh the oranges whole, and allow pound for pound. Peel the oranges neatly and cut the rind into narrow shreds. Boil until tender, changing the water twice, and replenishing with hot from the kettle. Squeeze the *strained* juice of the oranges over the sugar; let this heat to a boil; put in the shreds and boil twenty minutes.

Lemon peel can be preserved in the same way, allowing more sugar.

PRESERVED CITRON OR WATER-MELON RIND.

Pare off the green skin, and the soft, white, inner rind. Cut into strips or into fanciful shapes. Allow a pound and a quarter of sugar to each pound of rind. Line your kettle with vine-leaves and fill with the rind, scattering a little pulverized alum over each layer. Cover with vine-leaves, three thick; pour on water enough to reach and wet these, and lay a close lid on the top of the kettle. Let all steam together for three hours; but the water must not actually boil. Take out your rind, which should be well greened by this process, and throw at once into very cold water. It should lie in soak, changing the water every hour, for four hours.

For the syrup, allow two cups of water to a pound and a quarter of sugar. Boil, and skim it until no more scum comes up; put in the rind, and simmer gently nearly an hour. Take it out, and spread upon the dishes in the sun until firm and almost cool. Simmer in the syrup for half an hour; spread out again, and, when firm, put into a large bowl, and pour over it the scalding syrup.

Twelve hours later put the syrup again over the fire, adding the juice of a lemon and a tiny strip of ginger-root for every pound of rind. Boil down until thick; pack the rind in jars and pour over it the syrup. Tie up when cool.

A very handsome sweetmeat, although rather insipid in flavor. The reader can judge whether, as the charity boy

RPLE PLUMS. ‡

up.

pose. Fick out

on, and put into

to cover them.

the skins break.

extract the cores

ow a pound and

every pound of

the scum ceases

out with a skim-

en; add to the

of fruit, and boil

rters full of the

o make the skins owl an hour after Drain this off, layers of sugar, wer the top and this point, very ning them well the sun. Boil ithfully. Return pread out again the fire, fill your on the scalding old, tie up.

pricked, instead

said of the alphabet, and the senior Weller of matrimony, it is worth while to go through so much and get so little.

PRESERVED CHERRIES. \$

ar

ge

sk

it

th

sy

Ta

up

jar

Po

the

wa

set

Po

coc

the

bal

flav

par

Stone the cherries, preserving every drop of juice. Weigh the fruit, allowing pound for pound of sugar. Put a layer of fruit for one of sugar until all is used up; pour over the juice and boil gently until the syrup begins to thicken.

The short-stem red cherries or the Morrellas are best for preserves. Sweet cherries will not do.

STRAWBERRY JAM. \$

For every pound of fruit three-quarters of a pound of sugar.

1 pint of red currant juice to every 4 pounds strawberries.

Boil the juice of the currants with the strawberries half an hour, stirring all the time. Add the sugar, and boil up rapidly for about twenty minutes, skimming carefully. Put in small jars, with brandied tissue-paper over the top.

You can omit the currant juice, but the flavor will not be so fine.

RASPBERRY JAM.

3/4 lb. sugar to every lb. fruit

Put the fruit on alone, or with the addition of a pint of currant juice to every four pounds of fruit. Boil half an hour, mashing and stirring well. Add the sugar, and cook twenty minutes more. Blackberry jam is very nice made as above, leaving out the currant juice.

GOOSEBERRY JAM

Is made in the same manner as raspberry, only the currant juice is omitted, and the gooseberries boiled one hour without the fruit, and another after it is put in. The fruit sust be ripe

RIPE TOMATO PRESERVES ‡
7 lbs. round yellow, or egg tomatoes—peeled.

matrimon**y,** so little.

nice. Weigh ut a layer of ver the juice

are best for

and of sugar. trawberries. erries half an oil up rapidly Put in small

will not be

a pint of curhalf an hour, cook twenty ade as above,

the currant hour without

peeled.

7 lbs. sugar, and juice of 3 lemons.

Let them stand together over night. Drain off the syrup and boil it, skimming well. Put in the tomatoes and boil gently twenty minutes. Take out the fruit with a perforated skimmer, and spread upon dishes. Boil the syrup down until it thickens, adding, just before you take it up, the juice of three lemons. Put the fruit into the jars and fill up with hot syrup. When cold, seal or tie up.

GREEN TOMATO PRESERVES. (Good.)

8 lbs. small green tomatoes. Pierce each with a fork.

7 lbs. sugar.

4 lemons-the juice only.

1 oz. ginger and mace mixed.

Heat all together slowly, and boil until the fruit is clear. Take it from the kettle in a perforated skimmer, and spread upon dishes to cool. Boil the syrup thick. Put the fruit into jars and cover with hot syrup.

BAKED APPLES. \$

Cut out the blossom end of sweet apples—Campfields of Pound Sweets—with a sharp penknife; wash, but do not pare them; pack them in a large pudding-dish; pour a cupful of water in the bottom, cover closely with another dish or pan; set in a moderate oven, and steam until tender all through. Pour the liquor over them while hot, and repeat this as they cool. Sct on the ice several hours before tea, and, when you are ready, transfer them to a glass dish, pouring the juice over them again. Eat with powdered sugar and cream. Apples baked in this way are more tender and digestible, and better flavored, than those baked in an open vessel. Campfields are particularly good.

APPLES STEWED WHOLE I

Pare, and with a small knife extract the cores of fine juicy

apples that are not too tart; put in a deep dish with just enough water to cover them; cover and bake, or stew, in a moderate oven, until they are tender and clear; take out the apples, put in a bowl, and cover to keep hot; put the juice into a saucepan, with a cupful of sugar for twelve apples, and boil half an hour. Season with mace, ginger, or whole cloves, adding the spice ten minutes before you remove the syrup from the fire. Pour scalding over the apples, and cover until cold.

Eat with cream.

FRUIT JELLIES.

CURRANT, BLACK MERRY, STRAWBERRY, ETC. 1

Put the fruit into a stone jar; set this in a kettle of tepid water, and put it upon the fire. Let it boil, closely covered. until the fruit is broken to pieces; strain, pressing the bag (a stout coarse one) hard, putting in but a few handfuls at a time. and between each squeezing turning it inside out to scald off the pulp and skins. To each pint of juice allow a pound of sugar. Set the juice on alone to boil, and while it is warming divide the sugar into several different portions, and put into shallow pie-dishes or pans that will fit in your ovens; heat in these, opening the ovens now and then to stir it and prevent burning. Boil the juice just twenty minutes from the moment it begins fairly to boil. By this time the sugar should be so hot you cannot bear your hand in it. Should it melt around the edges, do not be alarmed. The burned parts will only form into lumps in the syrup, and can easily be taken out. Throw the sugar into the boiling juice, stirring rapidly all the while. It will "hiss" as it falls in, and melt very quickly. Withdraw your spoon when you are sure it is dissolved. Let the jelly just come to a boil, to make all certain, and take the kettle instantly from the fire. Roll your glasses or cups in

deep dish with just d bake, or stew, in a d clear; take out the p hot; put the juice or twelve apples, and ager, or whole cloves, u remove the syrup pples, and cover until

BERRY, ETC. \$

in a kettle of tepid boil, closely covered, , pressing the bag (a ew handfuls at a time, side out to scald off ce allow a pound of d while it is warming ortions, and put into your ovens; heat in o stir it and prevent tes from the moment sugar should be so nould it melt around rned parts will only easily be taken out. irring rapidly all the melt very quickly. it is dissolved. Let certain, and take the r glasses or cups in

hot water, and fill with the scalding liquid. If these directions be strictly followed, and the fruit is at the proper state of ripeness, there need be no dread of failure. I have often had the jelly "form" before I filled the last glass.

I wish it were in my power, by making known the advantages of the process I have described, to put an end to the doubts and anxieties attendant upon the old-fashioned method of boiling jelly into a preserve. This plan is so simple and safe, the jelly made so superior in flavor and color to that produced by boiling down juice and fruit, that no one who has ever tried both ways can hesitate to give it the preference. I have put up jelly in no other way for twelve years, and have never failed once.

Strawberry jelly should have a little lemon-juice added to that of the fruit. Both it and blackberry, and very ripe rasp-berry jelly, are apt to be less firm than that made from more tart fruits; still, do not boil it. Set it in the sun, as I have directed at the beginning of the section upon preserves and fruit jellies, filling one cup from another as the contents shrink. The sun will boil it down with less waste, and less injury to color and taste, than the fire will. Cooking jelly always darkens it.

Put brandied tissue-paper over the top of each glass when cold and firm, paste a thick paper over it, and keep in a dry place.

RASPBERRY AND CURRANT JELLY. 1


To two parts red raspberries or "Blackcaps," put one of red currants, and proceed as with other berry jelly.

The flavor is exquisite. This jelly is especially nice for cake.

PEACH JELLY. \$

Crack one-third of the kernels and put them in the jar with the peaches, which should be pared, stoned, and sliced. Heat in a pot of boiling water, stirring from time to time until the fruit is well broken. Strain, and to every pint of peach juice





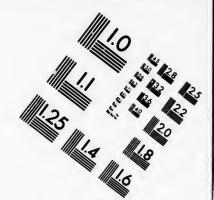
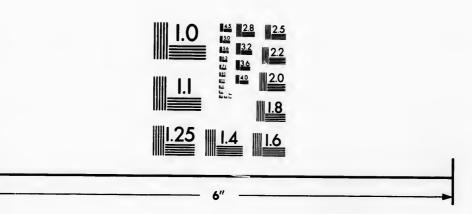



IMAGE EVALUATION TEST TARGET (MT-3)



Photographic Sciences Corporation

23 WEST MAIN STREET WEBSTER, N.Y. 14580 (716) 872-4503

STATE OF THE STATE



add the juice of a ler on. Measure again, allowing a pound of sugar to a pint of liquid. Heat the sugar very hot, and add when the juice has boiled twenty minutes. Let it come to a boil, and take instantly from the fire.

This is very fine for jelly-cake.

GREEN FOX GRAPE JELLY !

Is made after the receipt for currant jelly, only allowing a pound and a half of sugar to a pint of juice.

Ripe grapes require but pound for pint.

QUINCE JELLY. ‡

Pare and slice the quinces, and add for every five pounds of fruit a cup of water. Put peelings, cores, and all into a stone jar; set this in a pot of boiling water, and, when the fruit is soft and broken, proceed as with other jellies.

CRAB-APPLE JELLY. \$

Cut Siberian crab-apples to pieces, but do not pare or remove the seeds. The latter impart a peculiarly pleasant flavor to the fruit. Put into a stone jar, set in a pot of hot water, and let it boil eight or nine hours. Leave in the jar all night, covered closely. Next morning, squeeze out the juice, allow pound for pint, and manage as you do currant jelly.

Should the apples be very dry, add a cup of water for every six pounds of fruit.

There is no finer jelly than the in appearance and in taste

CANNED FRUITS AND VEGETABLES.

Within a few years canned fruits have, in a great measure, superseded preserves. They are cheaper, more wholesome, and far more difficult to prepare. Attention to a few general rules will insure success to every housekeeper who sensibly

llowing a pound ery hot, and add Let it come to a

only allowing a

ry five pounds of I all into a stone when the fruit is

o not pare or rely pleasant flavor pot of hot water, the jar all night, the juice, allow t jelly.

f water for every

nce and in taste

ABLES.

a great measure, nore wholesome, to a few general er who sensibly prefers to put up her own season's supply of these to purchasing those for double the cost, which are not nearly so good.

First, examine cans and elastics narrowly before you begin operations. See that the screw is in order, the can without crack or nick, the elastic firm and closely fitting.

Secondly, have the fruit boiling hot when sealed. Have upon the range or stove a pan in which each empty can is set to be filled after it is rolled in hot water. Lay elastic and top close to your hand, fill the can to overflowing, remembering that the fruit will shrink as it cools, and that a vacuum invites the air to enter; clap on the top without the loss of a second, screw as tightly as you can, and as the contents and the can cool, screw again and again to fit the contraction of metal and glass.

Thirdly, if you use glass cans (they are cheapest in the end, for you can use them year after year, getting new elastics when you need them) keep them in a cool, dark place, and dry as well as cool. The light will cause them to ferment, and also change the color.

CANNED PEACHES. 1

Pare, cut in half and stone, taking care not to break the fruit; drop each piece in cold water as soon as it is pared. The large, white freestone peaches are nicest for this purpose. Firmness of texture is a desideratum. The fruit should be ripe, but not soft. Allow a heaping tablespoonful of sugar to each quart of fruit, scattering it between the layers. Fill your kettle and heat slowly to a boil. Boil three minutes, just to assure yourself that every piece of fruit is heated through. Can and seal. It is safe to put a cupful of water in the bottom of the kettle before packing it with fruit, lest the lower layer should burn.

CANNED PEARS, 1

For the finer varieties, such as the Bartlett and Seckel, prepare a syrup, allowing a pint of pure water and a quarter

of a pound of sugar to a quart of fruit. While this is heating, peel the pears, dropping each, as it is pared, into a pan of clean water, lest the color should change by exposure to the air. When the syrup has come to a fast boil, put in the pears carefully, not to bruise them, and boil until they look clear and can be easily pierced by a fork. Have the cans ready, rolled in hot water, pack with the pears and fill to overflowing with the scalding syrup, which must be kept on the fire all the while, and seat.

The tougher and more common pears must be boiled in water until tender; thrown while warm into the hot syrup, then allowed to boil ten minutes before they are canned.

Apples may be treated in either of the above ways as their texture may seem to demand.

CANNED PLUMS. I

Prick with a needle to prevent bursting; prepare a syrup allowing a gill of pure water and a quarter of a pound of sugar to every three quarts of fruit. When the sugar is dissolved and the water blood-warm, put in the plums. Heat slowly to a boil. Let them boil five minutes—not fast or they will break badly, fill up the jars with plums, pour in the scalding syrup until it runs down the sides, and seal.

Green-gages are very fine put up in this way; also damsons for pies.

CANNED TOMATOES. 1

"I don't hold with any of these new-fangled notions," said an old lady to me, when I mentioned that my canning was over for the summer. "I was beguiled, two years ago, into putting up some tomaytesses in cans, and if I'm forgiven for that folly I'll never tempt Providence in the same manner again."

"They didn't keep, then?"

"Keep! they sp'iled in a week! 'Twas no more'n I expected and deserved for meddling with such a humbug."

his is heating, into a pan of posure to the it in the pears ey look clear e cans ready, to overflowing the fire all the

be boiled in he hat syrup, canned.

ways as their

pare a syrup f a pound of sugar is displums. Heat of fast or they in the scald

also damsons

otions," said canning was ars ago, into forgiven for ame manner

more'n I ex-

"Perhaps you did not follow the directions closely."

"Indeed I did! I cooked the tormented things, and seasoned 'em with butter and salt, all ready for the table, and screwed the tops down tight. But, in course, they sp'iled!"

"Were you careful to put them into the cans boiling hot?"

"'Twould have cracked the glass! I let 'em get nice ana cold first. I didn't suppose it made any difference about such a trifle as that!"

Poor old lady! I think of her and her mighty temptation of Providence whenever I can tomatoes, tor heat *does* make a difference—all the difference in the world in this sort of work.

Pour boiling water over the tomatoes to loosen the skins. Remove these; drain off all the juice that will come away without pressing hard; put them into a kettle and heat slowly to a boil. Your tomatoes will look much nicer if you remove all the hard parts before putting them on the fre, and rub the pulp soft with your hands. Boil ten minutes, dip out the surplus liquid, pour the tomatoes, boiling hot, in the cans, and seal. Keep in a cool, dark place.

PRESERVED GREEN CORN. ±

Boil on the cob until the milk ceases to flow when the grain is pricked. Cut off the corn and pack in stone jars in the following order:—A layer of salt at the bottom, half an inch deep. Then one of corn two inches in depth, another half-inch of salt, and so on until the jar is nearly filled. Let the topmost layer of salt be double the depth of the others, and pour over all melted—not hot—lard. Press upon this, when nearly hard, thick white paper, cut to fit the mouth of the jar. Keep in a cool place. Soak over night before using it.

Green corn is difficult to can, but *I know* it will keep well if put up in this way. And, strange to tell, be so fresh after the night's soaking as to require salt when you boil it for the

table. Should the top layer be musty, dip lower still, and you will probably be rewarded for the search.

BRANDIED FRUITS.

BRANDIED PEACHES OR PEARS. 1

4 lbs. fruit.

4 lbs. sugar.

1 pint best white brandy.

Make a syrup of the sugar and enough water to dissolve it. Let this come to a boil; put the fruit in and boil five minutes. Having removed the fruit carefully, let the syrup boil fifteen minutes longer, or until it thickens well; add the brandy, and take the kettle at once from the fire; pour the lot syrup over the fruit, and seal.

If, after the fruit is taken from the fire, a reddish liquor oozes from it, drain this off before adding the clear syrup. Put up in glass jars.

Peaches and pears should be peeled for brandying. Plums should be pricked and watched carefully for fear of bursting.

BRANDIED CHERRIES OR BERRIES. 1

Make a syrup of a pound of sugar and a half gill of water for every two lbs. of fruit. Heat to boiling, stirring to prevent burning, and pour over the berries while warm—not hot. Let them stand together an hour; put all into a preserving-kettle, and heat slowly; boil five minutes, take out the fruit with a perforated skimmer, and boil the syrup twenty minutes. Add a pint of brandy for every five pounds of fruit; pour over the berries hot, and seal.

er still, and you

to dissolve it. boil five minthe syrup boil vell; add the fire; pour the

eddish liquor ear syrup. Put

lying. Plums of bursting.

gill of water irring to prearm—not hot. a preservingout the fruit venty minutes. uit; pour over

CANDIES.

MOLASSES CANDY. 1

t quart good molasses.

½ cup vinegar.

t cup sugar.

Butter the size of an egg. 1 teaspoonful saleratus.

Dissolve the sugar in the vinegar, mix with the molasses, and boil, stirring frequently, until it hardens when dropped from the spoon into cold water; then stir in the butter and soda, the latter dissolved in hot water. Flavor to your taste, give one hard final stir, and pour into buttered dishes. As it cools, cut into squares for "taffey," or, while soft enough to handle, pull white into sticks, using only the buttered tips of your fingers for that purpose.

SUGAR-CANDY. ‡

6 cups of sugar.

1 cup of vinegar.

1 cup of water.

Tablespoonful of butter, put in at the last, with

r teaspoonful saleratus dissolved in hot water.

Boil, without stirring, half an hour, or until it crisps in cold water. Pull white with the tips of your fingers.

Since children must eat candy, this is the best you can give them. It is very nice. Flavor to taste.

PICKLES.

Use none but the best cider vinegar; especially avoid the sharp colorless liquid sold under that name. It is weak sulphuric acid, warranted to riddle the coat of any stomach, even that of an ostrich, if that bird were so bereft of the

instinct of self-preservation as to make a lunch of bright green cucumber-pickle seven times a week.

If you boil pickles in bell-metal, do not let them stand in it one moment when it is off the fire; and see for yourself that it is perfectly clean and newly scoured before the vinegar is put in.

Keep pickles in glass or hard stoneware; look them over every month; remove the soft ones, and if there are several of these, drain off and scald the vinegar, adding a cup of sugar for each gallon, and pour hot over the pickles. If they are keeping well, throw in a liberal handful of sugar for every gallon, and tie them up again. This tends to preserve them, and mellows the sharpness of the vinegar. This does not apply to sweet pickle.

Pickle, well made, is better when a year old than at the end of six months. I have eaten walnut pickle ten years old that was very fine.

Keep your pickles well covered with vinegar.

If you use ground spices, tie them up in thin muslin bags.

CUCUMBER OR GHERKIN PICKLE. †

Choose small cucumbers, or gherkins, for this purpose. They are more tender, and look better on the table. Reject all over a finger in length, and every one that is misshapen or specked, however slightly. Pack in a stone jar or wooden bucket, in layers, strewing salt thickly between these. Cover the top layer out of sight with salt, and pour on cold water enough to cover all. Lay a small plate or round board upon them, with a clean stone to keep it down. You may leave them in the brine for a week or a month, stirring up from the bottom every other day. If the longer time, be sure your salt and water is strong enough to bear up an egg. If you raise your own cucumbers, pick them every day, and drop in the pickle. When you are ready to put them up, throw away the brine, with any cucumbers that may have softened under

nı stand in for yourself the vinegar

of bright

at them over are several g a cup of pickles. If of sugar for to preserve This does

at the end

uslin bags.

s purpose.
e. Reject
sshapen or
or wooden
e. Cover
cold water
oard upon
may leave
o from the
sure your
c. If you
d drop in
arow away

ed under

the process, and lay the rest in cold fresh water for twenty four hours. Change the water then for fresh, and leave it for another day. Have a kettle ready, lined with green vineleaves, and lay the pickles evenly within it, scattering powdered alum over the layers. A bit of alum as large as a pigeon-egg will be enough for a two-gallon kettleful. Fill with cold water, cover with vine-leaves, three deep; put a close lid or inverted pan over all, and steam over a slow fire five or six hours, not allowing the water to boil. When the pickles are a fine green, remove the leaves and throw the cucumbers into very cold water. Let them stand in it while you prepare the vinegar. To one gallon allow a cup of sugar, three dozen whole black peppers, the same of cloves, half as much allspice. one dozen blades of mace. Boil five minutes; put the cucumbers into a stone jar, and pour the vinegar over them scalding hot. Cover closely. Two days afterward scald the vinegar again and return to the pickles. Repeat this process three times more, at intervals of two, four, and six days. Cover with a stoneware or wooden top; tie stout cloth over this, and keep in a cool, dry place. They will be ready for eating in two months. Examine every few weeks.

PICKLED MANGOES. 1

Young musk or nutmeg melons.
English mustard-seed, two handfuls, mixed with
Scraped horseradish, one handful.
Mace and nutmeg pounded, t teaspoonful.
Chopped garlic, 2 teaspoonfuls.
A little ginger.

Whole pepper-corns, I dozen.

1/2 tablespoonful of ground mustard to a pint of the mixture.

sugar to the same quantity.

best salad oil to the same.

1 teaspoonful celery-eed.

Cut a slit in the side of the melon; insert your finger and

extract all the seeds. If you cannot get them out in this way, cut a slender piece out, saying it to replace,—but the slit is better. Lay the mangoes in strong brine for three days. Drain off the brine, and freshen in pure water twenty-four hours. Green as you would cucumbers, and lay in cold water until cold and firm. Fill with the stuffing; sew up the slit, or tie up with packthread; pack in a deep stone jar, and pour scalding vinegar over them. Repeat this process three times more at intervals of two days, then tie up and set away in a cool, dry place.

They will not be "ripe" under four months, but are very fine when they are. They will keep several years.

Pepper Mangoes 1

Are put up in the same way, using green peppers that are full-grown, but not tinged with red.

They are very good, but your fingers will smart after thrusting them into the peppers to pull out the seeds. For this purpose I have used, first, a small penknife, to cut the core from its attachment to the stem-end of the pepper, then a smooth bit of stick, to pry open the slit in the side and work out the loose core or bunch of seed. By the exercise of a little ingenuity you may spare yourself all suffering from this cause. Should your fingers burn badly, anoint them with sweet-oil and wear gloves that night Cream will also allay the smart.

PICKLED CABBAGE (Yellow).

- 2 gallons vinegar.
- r pint white mustard-seed.
- 4 oz. ginger.
- 3 oz. pepper-corns.
- v oz. allspice.
- 2 oz. cloves.
- I oz. mace.
- 1 oz. nutmeg.
- 2 Oz. turmeric.

pounded fine,

ut in this way, but the slit is or three days. er twenty-four in cold water up the slit, or jar, and pour ss three times

t are very fine

set away in a

that are full-

rt after thrust-For this purthe core from hen a smooth work out the of a little inm this cause. sweet-oil and he smart.

îne.

r large handful of garlic, chopped.

I handful scraped horseradish.

4 lbs. sugar.

2 oz. celery seed.

3 lemons, sliced thin.

Mix all and set in the sun for three days.

To prepare the cabbage, cut in quarters—leaving off the outer and green leaves—and put in a kettle of boiling brine. Cook three minutes. Take out, drain, and cover thickly with salt. Spread out in the sun to dry; then shake off the salt, and cover with cold vinegar in which has been steeped enough turmeric to color it well. Leave it in this two weeks, to draw out the salt and to plump the cabbage. They are then ready to pack down in the seasoned vinegar. Do not use under six weeks or two months.

PICKLED ONIONS.

Peel the onions, which should be fine white ones—not too large. Let them stand in strong brine for four days, changing it twice. Heat more brine to a boil, throw in the onions, and boil three minutes. Throw them at once into cold water, and leave them there four hours. Pack in jars, interspersing with whole mace, white pepper-corns, and cloves. Fill up with scalding vinegar in which you have put a cupful of sugar for every gallon. Cork while hot.

They will be ready for use in a month, but will be better at the end of three months.

GREEN BEANS AND RADISH PODS.

Take young French or "string" beans, and radish pods just before they change color; green and pickle as you do cucumbers and gherkins.

PICKLED CAULIFLOWERS. 1

Pick the whitest and closest bunches. Cut into small sprays or clusters. Plunge into a kettle of scalding brine and boil

three minutes. Take them out, lay upon a sieve or a cloth, sprinkle thickly with salt, and, when dry, brush this off. Cover with cold vinegar for two days, setting the jar in the sun. Then pack carefully in glass or stoneware jars, and pour over them scalding vinegar seasoned thus:

To one gallon allow a cup of white sugar, a dozen blades of mace, a tablespoonful of celery-seed, two dozen white peppercorns and some bits of red pepper pods, a tablespoonful of coriander-seed, and the same of whole mustard. Boil five minutes. Repeat the scalding once a week for three weeks tie up and set away. Keep the cauliflowers under the vinegar by putting a small plate on top.

GREEN TOMATO SOY. 1

- 2 gallons tomatoes, green, and sliced without peeling.
- 12 good-sized onions, also sliced.
- 2 quarts vinegar.
- I quart sugar.
- 2 tablespoonfuls salt.
- ground mustard.
- 2 " black pepper, ground.
- I tablespoonful allspice.
- r " cloves.

Mix all together and stew until tender, stirring often lest they should scorch. Put up in small glass jars.

This is a most useful and pleasant sauce for almost every kind of meat and fish.

SWEET TOMATO PICKLE (Very good.) 1

7 lbs. ripe tomatoes, peeled and sliced,

31/2 lbs. sugar.

1 oz. cinnamon and mace mixed.

r " cloves.

I quart of vinegar.

Mix all together and stew an hour.

SWEET PICKLE -PLUMBS, PEARS, PEACHES, OR OTHER FRUITS. \$ eve or a cloth, his off. Cover 7 lbs. fruit, pared. the sun. Then

4 " white sugar.

1 pint strong vinegar.

Mace, cinnamon, and cloves.

Pare peaches and pears; prick plums and damsons, toma toes, "globes" or husk tomatoes (otherwise known as groundplums), put into the kettle with alternate layers of sugar. Heat slowly to a boil; add the vinegar and spice; boil five minutes; take out the fruit with a perforated skimmer and spread upon dishes to cool. Boil the syrup thick; pack the fruit in glass iars, and pour the syrup on boiling hot.

Examine every few days for the first month, and should it show signs of fermenting set the jars (uncovered) in a kettle of water, and heat until the contents are scalding.

Husk tomatoes-a fruit which looks like a hybrid between the tomato and plumb-are particularly nice put up in this way.

PICKLED PEACHES.

10 lbs. fruit-pared. 41/2 " sugar. r quart vinegar.

Mace, cinnamon, and cloves to taste.

Lay the peaches in the sugar for an hour; drain off every drop of syrup, and put over the fire with about a cup of water. Boil until the scum ceases to rise. Skim; put in the fruit and boil five minutes. Take out the peaches with a perforated skimmer, and spread upon dishes to cool. Add the vinegar and spices to the syrup. Boil fifteen minutes longer, and pour over the fruit in glass jars.

PICKLED CHERRIES. 1

Morella, or large red tart cherries, as fresh as you can get them. To every quart allow a large cup of vinegar and two

t peeling.

our over them

ozen blades of

white pepper

olespoonful of

rd. Boil five

three weeks

er the vinegar

ng often lest

almost every

() t d.

tablespoonfuls of sugar, with a dozen whole cloves and half a dozen blades of mace.

Put the vinegar and sugar on to heat with the spices. Boil five minutes; turn out into a covered stoneware vessel, cover, and let it get perfectly cold. Strain out the spices, fill small jars three-quarters of the way to the top with fruit, and pour the cold vinegar over them. Cork or cover tightly. Leave the stems on the cherries.

DRINKS.

To MAKE COFFEE (boiled).

I full coffee-cup (½ pint) of ground coffee.
I quart of boiling water.
White of an egg, and crushed shell of same.

1/2 cup of cold water to settle it.

Stir up the eggshell and the white (beaten) with the coffee, and a very little cold water, and mix gradually with the boiling water in the coffee-boiler. Stir from the sides and top as it boils up. Boil pretty fast twelve minutes; pour in the cold water and take from the fire, setting gently upon the hearth to settle. In five minutes, pour it off carefully into your silver, china, or Britannia coffee-pot, which should be previously well scalded.

Send to table hot.

CAFÉ AU LAIT.

1 pint very strong-made coffee-fresh and hot.

T " boiling milk.

The coffee should be poured off the grounds through a fine strainer (thin muslin is the best material) into the table coffeepot. Add the milk, and set the pot where it will keep hot for five minutes before pouring it out.

s and half a

pices. Boil essel, cover, es, fill small it, and pour tly. Leave

itly. Leav

e. ne.

the coffee,

the boiling id top as it in the cold e hearth to your silver,

viously well

ot.

ough a fine able coffeeeep hot for

TEA.

2 tablespoonfuls of tea to one large cupful of boiling water.

Scald the teapot well, put in the tea, and, covering close, set it on the stove or range one minute to warm; pour on enough boiling water to cover it well, and let it stand ten minutes to "draw." Keep the lid of the pot shut, and set in a warm place, but do not let it boil. Fill up with as much boiling water as you will need, and send hot to the table, after pouring into a heated china or silver pot.

The bane of tea in many households is unboil water. It can never extract the flavor as it should, although it steeps for hours. The kettle should not only steam, but bubble and puff in a hard boil before you add water from it to the tea-leaves.

Boiling after the tea is made, injures the flavor, either by deadening or making it rank and "herby."

CHOCOLATE.

6 tablespoonfuls grated chocolate to each pint of water. As much milk as you have water.

Sweeten to taste.

Put on the water boiling hot. Rub the chocolate smooth in a little cold water, and stir into the boiling water. Boil twenty minutes; add the milk and boil ten minutes more, stirring trequently. You can sweeten upon the fire or in the cups.

COCOA NIBS, OR SHELLS. \$

I quart of boiling water.

2 ozs. of cocoa nibs.

r quart fresh milk.

Wet the shells or nibs up with a little cold water; add to the boiling, and cook one hour and a half; strain, put in the milk, let it heat almost to boiling, and take from the fire.

This is excellent for invalids.

PREPARED COCOA. 1

r quart of water, boiling.

2 ozs. prepared cocoa—Baker's is best.

I quart of milk.

Make as you do chocolate—only boil nearly an hour before you add the milk, afterward heating *almost* to boiling. Sweeten to taste.

MILK TEA (FOR CHILDREN).

I pint fresh mink and the same of boiling water. Sweeten to taste.

RASPBERRY ROYAL.

4 quarts ripe berries.

1 quart best cider vinegar.

1 lb. white sugar.

1 pint fine brandy.

Put the berries in a stone jar, pour the vinegar over them, and the sugar, and pound the berries to a paste with a wooden pestle, or mash with a spoon. Let them stand in the sun four hours; strain and squeeze out all the juice, and put in the brandy. Seal up in bottles; lay them on their sides in the cellar, and cover with sawdust.

Stir two tablespoonfuls into a tumbler of ice-water when you wish to use it.

RASPBERRY VINEGAR. \$

Put the raspberries into a stone vessel and mash them to a pulp. Add cider-vinegar—no specious imitation, but the genuine article—enough to cover it well. Stand in the sun twelve hours, and all night in the cellar. Stir up well occasionally during this time. Strain, and put as many fresh berries in the jar as you took out; pour the strained vinegar over them; mash and set in the sun all day. Strain a second time next day. To each quart of this juice allow

I pint of water.

5 lbs. of sugar (best white) for every 3 pints of this liquid, juice and water mingled.

Place over a gentle fire and stir until the sugar is dissolved. Heat slowly to boiling, skimming off the scum, and as soon as it fairly boils take off and strain. Bottle while warm, and seal the corks with sealing-wax, or bees' wax and rosin.

A most refreshing and pleasant drink.

CURRANT WINE.

Pick, stem, mash, and strain the currants, which should be very ripe.

To 1 quart of juice add 3/4 lb. white sugar. 1/2 pint of water.

Stir all together long and well; put into a clean cask, leaving out the bung, and covering the whole with a bit of lace or mosquito net. Let it ferment about four weeks—rack off when it is quite still, and bottle.

ROMAN PUNCH.

- 3 coffee cups of lemonade—(strong and sweet)
- r glass champagne.
- I " rum.
- 2 oranges—juice only.
- 2 eggs-whites only-well whipped.

½ lb. powdered sugar, beaten into the stiffened whites. You must ice abundantly—or, if you prefer, freeze.

SHERRY COBBLER.

Several slices of pineapple, cut in quarters.

A lemon, sliced thin.

An orange,

''

''

cup of powdered sugar.

I tumbler of sherry wine.

Ice-water.

Pounded ice.

Take a wide-mouthed quart-pitcher and lay the sliced fruit

hour before 1g. Sweeten

Sweeten to

over them, h a wooden he sun four put in the sides in the

r when you

them to a i, but the in the sun well occay fresh beringar over econd time

this liquid.

in order in the bottom; sprinkling sugar and pounded ice be tween the layers. Cover with sugar and ice, and let all stand together five minutes. Add then two tumblers of water and all the sugar, and stir well to dissolve this. Fill the pitchen nearly full of pounded ice, pour in the wine, and stir up from the bottom until the ingredients are thoroughly mixed. In pouring it out put a slice of each kind of fruit in each goblet before adding the liquid.

It is best sucked through a straw or glass tube.

NECTAR. ‡

Make as above, substituting a little rose-water for the pine apple, and squeezing out the juice of the orange and lemon, instead of putting in the slices. Sprinkle nutmeg on the top This forms a delicious and refreshing drink for invalids.

EGG Nogg. ‡

6 eggs—whites and yolks beaten separately and very stiff.

1 quart rich milk.

1/2 cup of sugar.

1/2 pint best brandy.

Flavor with nutmeg.

Stir the yolks into the milk with the sugar, which should first be beaten with the yolks. Next comes the brandy. Lastly whip in the whites of three eggs.

THE SICK ROOM.

BEEF TEA. \$

I lb. lean beef, cut into small pieces.

Put into a jar without a drop of water; cover tightly, and set in a pot of cold water. Heat gradually to a boil, and continue this steadily for three or four hours, until the meat is like white rags, and the juice all drawn out. Season with salt to

ded ice be let all stand f water and the pitcher stir up from mixed. In each goblet

or the pine and lemon, on the top nvalids.

very stiff.

ich should dy. Lastly

ightly, and l, and conneat is like with salt to taste, and when cold, skim. The patient will often prefer this ice-cold to hot. Serve with Albert biscuit or thin "wafers," unleavened, or made by a receipt under the head of BREAD.

MUTTON BROTH. \$

- 1 lb. lean mutton or lamb, cut small.
- 1 quart water-cold.
- 1 tablespoonful rice, or barley, soaked in a very little warm water.
- 4 tablespoonfuls milk.

Salt and pepper, with a little chopped parsley.

Boil the meat, unsalted, in the water, keeping it closely covered, until it falls to pieces. Strain it out, add the soaked barley or rice; simmer half an hour, stirring often; stir in the seasoning and the milk, and simmer five minutes after it heats up well, taking care it does not burn.

Serve hot, with cream crackers.

CHICKEN BROTH ‡

Is excellent made in the same manner as mutton, cracking the bones well before you put in the fowl.

VEAL AND SAGO BROTH.

- 2 lbs. knuckle of veal, cracked all to pieces.
- 2 quarts of cold water.
- 3 tablespoonfuls best pearl sago, soaked in a cup of cold water.
- r cup cream, heated to boiling. Yolks of two eggs, beaten light.

Boil the veal and water in a covered saucepan very slowly until reduced to one quart of liquid; strain, season with salt, and stir in the soaked sago (having previously warmed it by setting for half an hour in a saucepan of boiling water, and stirred from time to time). Simmer half an hour, taking care

it does not burn; beat in the cream and eggs; give one goot boil up, and turn out.

This is excellent for consumptives.

BEEF AND SAGO BROTH.

2 lbs. of beef-cut up small.

2 quarts of water.

r cup of sago, soaked soft in a little lukewarm water.

Yolks of three eggs.

Salt to taste.

Stew the beef until it falls to pieces; strain it out, salt the liquid and stir in the sago. Simmer gently one hour, stirring often. Add the beaten yolks; boil up well and serve.

This is a strengthening and nice soup. Eat with dry toast.

ARROWROOT JELLY (plain). \$

r cup boiling water.

2 heaping teaspoonfuls of best Bermuda arrowroot.

r teaspoonful lemon juice.

2 teaspoonfuls of white sugar.

Wet the arrowroot in a little cold water, and rub smooth. Then stir into the hot, which should be on the fire and actually boiling at the time, with the sugar already melted in it. Stir until clear, boiling steadily all the while, and add the lemon. Wet a cup in cold water, and pour in the jelly to form. Eat cold with sugar and cream flavored with rosewater.

An invaluable preparation in cases where wine is forbidden.

ARROWROOT WINE JELLY. I

r cup boiling water.

2 heaping tablespoonfuls arrowroot.

2 " white sugar.

r tablesponful brandy, or 3 tablespoonfuls of wine.

An excellent corrective to weak bowels.

ve one goot

a water.

out, salt the our, stirring erve.

wroot.

rub smooth.
and actually
in it. Stir
the lemon.
form. Eat

s forbidden.

wine.

ARROWROOT BLANC-MANGE. 1

r cup boiling milk.

2 dessert spoonfuls best arrowroot, rubbed smooth in cold water.

2 tablespoonfuls white sugar.

Vanilla or other essence.

Boil until it thickens well, stirring all the while. Eat cold with cream, flavored with rosewater, and sweetened to taste.

Indian Meal Gruel \$

2 quarts of boiling water.

r cup of Indian meal, and

I tablespoonful flour, wet up with cold water.

Salt to taste-and, if you like, sugar and nutmeg.

Wet the meal and flour to a smooth paste, and stir into the water while it is actually boiling. Boil slowly half an hour, stirring up well from the bottom. Season with salt to taste. Some sweeten it, but I like it better with a little pepper added to the salt.

If a cathartic is desired, omit the wheat flour altogether.

OATMEAL GRUEL

Is made in the same way.

MILK AND RICE GRUEL.

1 quart boiling milk.

2 tablespoonfuls (heaping) of ground rice, wet with cold milk.

I saltspoonful of salt.

Stir in the rice-paste and boil ten minutes, stirring all the while. Season with sugar and nutmeg, and eat warm with cream.

You may use Indian meal instead of rice-flour, which is an astringent. In this case, boil half an hour.

TAPIOCA JELLY. (Very good.) \$

1 cup of tapioca.
3 cups of cold water.

Juice of a lemon, and a pinch of the grated peel.

Sweeten to taste.

Soak the tapioca in the water four hours. Set within a saucepan of boiling water; pour more luke-warm water over the tapioca if it has absorbed too much of the liquid, and heat, stirring frequently. If too thick after it begins to clear, put in a very little boiling water. When quite clear, put in the sugar and lemon. Pour into moulds. Eat cold, with cream flavored with rosewater and sweetened.

TAPIOCA BLANC-MANGE. \$

r cup of tapioca soaked in 2 cups cold water.

3 cups boiling milk.

3 tablespoonfuls white sugar.

Rosewater or vanilla.

Soak the tapioca four hours, and stir, with the water in which it was soaked, into the boiling milk. Sweeten and boil slowly, stirring all the while, fifteen minutes. Take off, flavor and pour into moulds.

Eat cold with cream. Wash tapioca well before soaking.

ARROWROOT CUSTARD. (Nice.)

2 cups of boiling milk.

3 heaping teaspoonfuls arrowroot, wet up with a little cold milk.

2 tablespoonfuls white sugar, beaten with the egg.

r egg, very well beaten.

Mix the arrowroot-pasie with the boiling milk; stir three minutes; take from the fire and whip in the egg and sugar. Boil two minutes longer, flavor with vanilla or rosewater, and pour into moulds,

SAGO MILK. I

3 tablespoonfuls sago, soaked in a large cup cold water one hour.

3 cups boiling milk.

Sweeten and flavor to taste.

Simmer slowly half an hour. Eat warm.

TAPIOCA MILK

Is made in the same way.

BOILED RICE. 1

½ cup whole rice, boiled in just enough water to cover it.

A little salt.

One egg, beaten light.

When the rice is nearly done, turn off the water, add the milk and simmer—taking care it does not scorch—until the milk boils up well. Salt, and beat in the egg.

Eat warm with cream, sugar, and nutmeg.

CHICKEN JELLY. (Very nourishing.) ‡

Half a raw chicken, pounded with a mallet, bones and meat together.

Plenty of cold water to cover it well—about a quart.

Heat slowly in a covered vessel, and let it simmer until the meat is in white rags and the liquid reduced one half. Strain and press, first through a cullender, then through a coarse cloth. Salt to taste, and pepper, if you think best; return to the fire, and simmer five minutes longer. Skim when cool. Give to the patient cold—just from the ice—with unleavened wafers. Keep on the ice. You can make into sandwiches by putting the jelly between thin slices of bread spread lightly with butter.

CALVES' FEET BROTH.

a calves' feet.

d peel.

Set within a m water over le liquid, and legins to clear, clear, put in at cold, with

vater.

the water in eten and boil ike off, flavor

re soaking.

a little cold

gg.

k; stir three g and sugar. osewater, and 2 quarts cold water.

1 egg beaten up with two tablespoonfuls milk for each cupful of broth.

Pepper and salt.

Boil the feet to shreds; strain the liquor through a double muslin bag; season to taste, and set by for use as you need it. Warm by the small quantity, allowing to each cupful a beaten egg and two tablespoonfuls of milk. Give a good boil up to cook these, and serve with thin, crisp toast. If the patient can take it, a dash of lemon-juice improves the broth.

TOAST WATER. \$

Slices of toast, nicely browned, without a symptom of burning. Enough boiling water to cover them.

Cover closely, and let them stand until cold. Strain the water, sweeten to taste, and put in a piece of ice in each glassful. If the physician thinks it safe, add a little lemon juice.

JELLY WATER, \$

r large teaspoonful currant or cranberry jelly.

r goblet ice-water.

Beat up well for a fever-patient.

Wild cherry or blackberry jelly is excellent, prepared in like manner for those suffering with summer complaint.

FLAX-SEED LEMONADE. \$

4 tablespoonfuls flax-seed (whole).

I quart boiling water poured upon the flax-seed. Juice of two lemons, leaving out the peel.

Sweeten to taste.

Steep three hours in a covered pitcher. If too thick, put in cold water with the lemon-juice and sugar. Ice for drinking. It is admirable for colds.

SLIPPERY-ELM BARK TEA.

Break the bark into bits, pour boiling water over it, cover and let it infuse until cold. Sweeten, ice, and take for summer disorders, or add lemon-juice and drink for a bad cold.

MILK PUNCH. 1

- I tumbler milk, well sweetened.
- 2 tablespoonfuls best brandy, well stirred in.

I have known very sick patients to be kept alive for days at a time by this mixture, and nothing else, until Nature could rally her forces. Give very cold with ice.

EGG AND MILK PUNCH \$

Is made by the preceding receipt, with an egg beaten very light with the sugar, and stirred in before the brandy is added.

DRT TOAST.

Pare off the crust from stale light bread; slice half an inch thick and toast quickly. Graham bread is very nice toasted. Butter lightly if the patient can eat butter.

MILK TOAST ‡

Toast as just directed; dip each slice, as it comes from the toaster, in boiling water; butter, salt lightly, and lay in a deep covered dish. Have ready in a saucepan enough boiling milk to cover all well. When your slices are packed salt this very slightly; melt in it a bit of butter and pour over them. Cover closely and let it stand five minutes before using it. It is excellent when made of Graham bread.

This is a good dish for a family tea as well as for invalids.

HERB TEAS

Are made by infusing the dried or green leaves and stalks in boiling water, and letting them stand until cold. Sweeten to taste,

or each cup-

gh a double you need it. ful a beaten I boil up to e patient can

of burning.

Strain the ce in each little lemon

ly.

pared in like t.

seed.

o thick, put for drinking,

Sage tea, sweetened with honey, is good for a sore throat, used as a gargle, with a small bit of alum dissolved in it.

Catnup tea is the best panacea for infant ills, in the way of cold and colic, known to nurses.

I CE

z la

2 t

A Sti

farin

with

it is

ally.

chile Y

war a co

wer

COC

inf

art

be

Pennryoyal tea will often avert the unpleasant consequences of a sudden check of perspiration, or the evils induced by ladies' thin shoes.

Chamomile and gentian teas are excellent tonics taken either cold or hot.

The tea made from blackberry root is said to be good for summer disorders. That from green strawberry leaves is an admirable and soothing wash for a cankered mouth.

Tea of parsley-root scraped and steeped in boiling water, taken warm, will often cure strangury and kindred affections, as will that made from dried pumpkin-seed.

Tansy and rue teas are useful in cases of colic, as are fennel seeds steeped in brandy.

A tea of damask-rose leaves, dry or fresh, will usually subdue any simple case of summer complaint in infants.

Mint tea, made from the green leaves, crushed in cold or hot water and sweetened, is palatable and healing to the stomach and bowels.

MINT JULEP. \$

Some sprigs of green mint, slightly bruised in a tumbler with a teaspoon. Put in a generous teaspoonful of white sugar; add gradually, stirring and rubbing lightly, enough water to fill the glass three-quarters of the way to the top. Fill up with pounded ice; stir hard; pour into a large glass that you may shake well, and put in two tablespoonfuls fine brandy.

This he called a " hail-storm julep."

a sore throat, ved in it. , in the way of

t consequences ils induced by

nics taken either

to be good for erry leaves is an mouth.

in boiling water, indred affections,

colic, as are fennel

, will usually subinfants.

crushed in cold or d healing to the

ed in a tumbler with ful of white sugar; enough water to fall e top. Fill up with glass that you may uls fine brandy.

THE NURSERY.

FARINA. 1

I cup boiling water.

I cup fresh milk.

I large tablespoonful Hecker's Farina, wet up with cold

2 teaspoonfuls white sugar.

A pinch of salt.

Stir the farina into the boiling water (slightly salted) in the farina kettle (i.e., one boiler set within another, the latter filled with hot water). Boil fifteen minutes, stirring constantly until it is well thickened. Then add the milk, stirring it in gradually, and boil fifteen minutes longer. Sweeten and give to the child so soon as it is cool enough.

You may make enough in the morning to last all day; warming it up with a little hot milk as you want it. Keep in a cold place. Some of the finest children I have ever seen were reared upon this diet. Do not get it too sweet, and cook it well. Be sure the farina is sweet and dry.

BARLEY.

It sometimes happens that milk disagrees with a delicate infant so seriously that it is necessary to substitute some other article of diet for a few days. I have known barley water to be used, in such cases, with great success.

2 cups boiling water.

2 tablespoonfuls pearl barley—picked over and washed.

A pinch of salt.

2 teaspoonfuls white sugar-not heaping.

Soak the barley half an hour in a very little lukewar. water, and stir, without draining, into the boiling water, salted very slightly. Simmer one hour, stirring often, and strain before sweetening.

ARROWROOT. 1

I cup of boiling water.

I cup fresh milk.

2 teaspoonfuls best Bermuda arrowroot, wet with cold water.

I small pinch of salt.

2 even teaspoonfuls white sugar, dissolved in the milk.

Stir the arrowroot paste into the salted boiling water; stir and boil five minutes, or until it is clear; add the sweetened

milk, and boil ten minutes, slowly, still stirring.

If the child has fever, or cannot digest milk, substitute hot water for it. It is, however, a dangerous experiment to forbid milk altogether for an infant. I should rather diminish the quan tity, putting in, say, one-third or one-fourth as much as the receipt names, and filling up with boiling water.

RICE JELLY. \$

1/2 cup whole rice, well washed and soaked two hours in a little warm water; then added, with the water, to that in the kettle.

3 pints cold water.

I small pinch of salt, put into the water,

Sweeten to taste with loaf sugar.

Simmer the rice half an hour; then boil until it is a smooth paste, and the water is reduced one-half. Strain through double tarlatan, sweeten and give to the child.

This is an admirable preparation for an infant suffering with weakness of the bowels. If there is no fever, you may put one-third part milk, boiled with the rice. Give a few spoonfuls every hour or half hour.

MILK AND BREAD. 1

1/2 cup boiled milk. 2 tablespoonfuls stale Graham bread.

A very little sugar.

Crumble the bread into the boiled milk, sweeten, and when cool enough, feed to the child with a spoon.

with cold water.

n the milk. ling water; stir the sweetened

k, substitute hot riment to forbid minish the quan as much as the

two hours in a he water, to that

ntil it is a smooth
Strain through

ant suffering with er, you may put live a few spoon-

bread.

weeten, and when

HOMINY AND MILK. \$

½ cup small hominy.

I scant quart of cold water.

Pinch of salt.

Boil one hour, stirring often. While hot, mix some soft with new milk, sweeten to taste and feed to baby with a spoon.

This is also relaxing to the bowels, and should not be given if the child is disposed to summer complaint.

MILK PORRIDGE.

r tablespoonful Indian meal \ wet to taste with cold

white flour 🕒 water.

2 cups boiling water.

2 " milk.

A good pinch of salt.

Boil the paste in the hot water twenty minutes; add the milk and cook ten minutes more, stirring often.

Eat with sugar and milk, stirred in while hot.

SUNDRIES.

TO CLEAN CARPETS.

Sprinkle the carpet with tea leaves; sweep well; then use soap and soft, warm water for the grease and dirt spots. This freshens up old carpets marvellously. Rub the wet spots dry with a clean cloth.

TO CLEAN PAINT.

Scour with a flat brush, less harsh than that used for floors, using warm soft such; before it dries wash off with old flannel dipped in clean and water, and wipe dry with a linen towel or cloth. Go through the whole process quickly, that the water may not dry upon and streak the paint.

TO KEEP WOOLENS.

Beat out all the dust, and sun for a day; shake very hard fold neatly and pin—or, what is better, sew up—closely in muslin or linen cloths, putting a small lump of gum-camphor in the centre of each bundle. Wrap newspapers about all, pinning so as to exclude dust and insects.

These are really all the precautions necessary for the safety even of furs, if they are strictly obeyed. But you may set moths at defiance if you can, in addition to these, secure, as a packing-case, a whiskey or alcohol barrel but lately emptied, and still strongly scented by the liquor. Have a close head, and fit it in neatly. Set away in the garret, and think no more of your treasures until next winter.

TO CLEAN A CLOTH COAT.

В

BA

Т

P

M

M

G C V

C

Rub soap upon the wristbands and collar; dip them in boiling-hot suds—and scrub with a stiff clean brush. Treat the grease and dirt spots in the same way. Change the suds for clean and hot as it gets dirty. Wet and brush the whole coat, the right way of the cloth, with fresh suds, when you have scoured out the spots, adding three or four tablespoonfuls of alcohol to the water. Stretch the sleeves, pocket-holes, wristbands, and collar into shape, folding the sleeves as if they had been ironed, also the collar. Lay upon a clean cloth, spread upon the table or floor, and let it get perfectly dry in the shade, turning over three or four times without disturbing the folds.

whe very hard in up—closely in gum-camphor pers about all,

y for the safety at you may set ese, secure, as a lately emptied, e a close head, d think no more

dip them in boilrush. Treat the inge the suds for h the whole coat, when you have tablespoonfuls of cket-holes, wristwes as if they had ean cloth, spread dry in the shade, urbing the folds.

PA	GE		46.4
Soups	5	Cat-fish soup	19
		Eel soup	20
Vegetable Soups	6	Lobster soup	20
-		Green turtle soup	21
Pea and Tomato	6		
Bean (dried)	6	Fish	22
Bean and corn	7		
Asparagus (green)	7	Boiled codfish (fresh)	22
Tomato (winter soup)	8	Rock fish	23
" (summer ")	8	Boiled codfish (salt)	23
Turnip	8	Codfish balls	23
Potato	9	Boiled mackerel (fresh)	24
Graham soup	9	" " (salt)	25
Ochra or Gumbo	10	Boiled Halibut	25
		Baked Halibut	25
Meat Soups	IO	Halibut steak	26
-		Boiled salmon (fresh)	26
Beef soup, à la Julienne	10	Baked "	27
Veal soup, with macaroni	I 2	Salmon steaks	28
Mutton or lamb broth	13	Pickled salmon (fresh)	2 8
Vermicelli soup	13	" (salt)	19
Mock turtle or calf's-head		Smoked " (broiled).	30
soup	14	Boiled shad (fresh)	30
Giblet soup	15	" (salt)	31
Chicken soup	16	Broiled " (fresh)	31
Venison soup	16	" (salt)	31
Hare or rabbit soup	17	Baked "	31
Ox-tail soup	17	Boiled sea bass	32
		Fried " "	32
Fish Soups	18	Sturgeon steak	32
		Baked sturgeon	32
Oyster soup	18		33
Clam soup	18	Baked salmon trout	33

PAGE	1702
Boiled salmon trout 34	Ragoût of turkey 51
solled samon double	Roast chickens 51
	Boiled chickens 52
	Ericassee chicken 52
Tream " 35	Broiled " 53
Fried perchand other pan-	Fried " 53
fish 35	Chicken not pie 54
Fried catfish 35	
Stewed eels 36	
Fried " 36	Chicken and ham 55
Chowder 36	Roast ducks 55
Chowder 36	To use up cold duck 55
	Stewed duck 50
Shell Fish 37	Roast goose 56
	Goose pie 57
To boil a lobster 37	15 1 5/
Lobster croquettes 38	Stewed " 58
Dovilled crab 3°	
Crab salad 38	Broiled " or squabs 58
Stewed oysters 38	Pigeon pie 58
Fried " 39	
Oyster fritters 39	MEATS
Oyster mitters 49	
	- Donet beef
	Roast beef, with Yorkshire
Cream oysters on the half	pudding 59
shell T	- Reef steak
Oyster omelet 4	" and onions or
" nie 4	D C \ la mode 62
Dickled ovsters 4	The state of the s
Post "	brookfast dish 04
Dow	Beef hash
Steamed "	44 Beet Bash
Oyster pâtés	
Mixture	
Mixture	16 Beef's heart
	6 To corn beef
Liam Hillera	16 Boiled corned beet 00
" chowder	Reef tongue
	1 1 1 1 1 1 1 1 1 1 1 1 1 1 1 1 1 1 1 1
Poultry	
	Mutton and Lamb 6
Roastturkey	40
Boiled "	49 Roast mutton 6
Turkey scallop	50 Roast matter

PAGI		PAGE	PAGR
y 51			Sausage 86
51			Bologna Sausage 87
52		Mutton chops 69	Lard 87
n 52		" cutlets 69	Brawn 89
53			To pickle pork 89
53		Veal 69	Boiled ham 89
e 54			Glaced ham 90
pie 54		Roast veal 70	Steamed ham 90
am 55			Baked ham 90
55		Fillet 71	Roast ham 91
duck 55		Shoulder 71	Broiled ham 91
56		Veal cutlets 71	Barbecued ham 92
56		" chops 71	Fried ham 92
57		" steak 71	Ham Sandwiches 92
57		" pies 72	" and Chicken Sand-
58		Stewed fillet of veal 72	wiches 93
or squabs 58		" knuckle of veal 73	Ham and chicken pie 93
58		Veal scallop 73	" and eggs 93
		Veal pâtés 74	Pork and beans 94
ATS 59		Stewed calf's head 74	" and peas pudding 94
A15		Calf's head (scalloped) 75	and peas padamg 34
59		Sweet breads (fried) 75	GAME 94
th Yorkshire			GAMBITITI 94
59	•		Venison 94
60			7 000000 000000000000000000000000000000
d onions 61		Minced veal	Haunch of venison 94
ode 62		Calf's liver (roasted) 77	
Juc		" (stewed) 77	Neck
W 02 13 C C C		D	
IRIAGE CITE		Pork 77	To stew a shoulder 96 Venison steaks 96
		m 11 (C1	
		Roast leg of pork 79	
		Loin of Pork 80	1
		Roast spare rib 80	Venison pasty 98
		" chine 80	
ed beer		" pig 87	
		Pork steaks83	
67		" chops	
		Stewed pork 83	D
and Lamb 67		Pig's head (roasted) 84	Roast rabbit100
		Head-cheese (or soure) 84	Rabbits stewed with onions. 100
on 6'		Pork pot-pie 85	Fricasseed rabbit (white) 101

PAGE	PAGE
Larded rabbit102	White sauce for fish112
Fried rabbit102	Oyster sauce112
Rabbit pie102	Anchovy sauce113
tubbit protition	Sauce for lobsters113
Squirrels 102	Bread sauce114
Squiii ii	White celery sauce114
Ragoût of squirrels103	
Broiled squirrels 103	Maître d'Hôtel sauce 115
Dioned squires	Mint sauce for roast lamb15
Pheasants, partridges, quails,	Cauliflower sauce116
Theasunis, paririages, quais,	Asparagus sauce116
grouse, etc103	Apple sauce117
T	Peach sauce
Roast103	
Broiled104	Cranberry sauce117
Grouse roasted with bacon. 104	To brown flour117
Quails roasted with ham 104	a t t t dament deine
Salmi of game104	Catsups and flavored vine-
Game pie (very fine)105	gars118
Quail pie106	
Wild pigeons (stewed) 106	Made mustard118
Wild pigeon pie	Horse radish119
Wild ducks 107	Walnut catsup119
Roast duck (wild)107	Mushroom catsup119
Wild duck (stewed) 107	Tomato catsup120
Wild turkey 108	Lemon catsup120
•	Ever-ready catsup121
Small birds109	Mock capers122
•	Elderberry catsup122
Roast snipe or plovers109	Pepper vinegar122
Woodcock	11 0
Roast and broiled110	Salads 123
Salmi of woodcock or snipe. 110	
Saim of woodcostors and	Lobster salad124
SAUCESIII	Chicken salad125
DAUCES	Lettuce salad126
Sauces for meats and fish 111	Water cresses127
Sauces for means and fish	Cabbagesalador cold slaw. 127
Melted or drawn butter111	Tomato salad127
	Celly salad
Egg sauce	Cheese salad or mock crab. 128
Sauce for boiled or baked	CHECSE SAIAU OF HIOCK CLAD. 120
fish	

	1		010
PAGE h112		PAGE	
112	ł.	VEGETABLES129	Boiled onions.
113	E)S	Detates	Stewed "
•	Λ	Potatoes129	Baked "
113	/1	Mashed potatoes130	Stewed tomatoes
114	11	10 Doll new potatoes 120	Stillied baland tomaster.
114	13	10 stew old potatoes 120	Scalloped tomatoes 142
114	11	potatoes for meak.	Scallop of tomatoes and
e 115	77	fast	green corn
lamb115	7	Daked potatoes	green corn143 Broiled tomatoes143
116		Potato Duff	Baked tomatoes (plain)
116		Potatoes warmed over131	Baked tomatoes (plain)144
117	*	Potato croquettes132	Raw tomatoes144
117		Fried potatoes132	Raw cucumbers144 Fried "
117		Potatoes à la creme 132	
117		Stuffed potatoes132	Boiled green corn145
		Brown "	Corn and tomatoes145
d vine-			Succotash145
118		Potato cakes133	Green corn pudding
	7	Roast sweet potatoes134	inittersor cakes, 146
8	1	Fried " " "	Stewed green corn. 746
119	ŀ	Fried "134	Roasted "
119		Cabbana	Saisily or oyster plant. 147
119	0 0	Cabbage135	Fried egg plant.
120		Doiled ask!	Doned carrots
120	1	Boiled cabbage135	
121		Bacon and cabbage 135	Masiicu TAR
122		Ladies' cabbage135	French, or string, or snap
122		Sauerkraut	Deans
122	7		
		Cauliflower, &c137	Kidney and other small
700			beans149
123		Boiled cauliflower137 Stewed "	Direct Deans
		Stewed "	Boiled beets149
124		Scalloped "137	Stewed "
125	1	Masiled filthing - a 0 !	D. 1. 1
126	1	Youngturnipsboiledwhole.138 Boiled spinach	Fried paramins
127		Boiled spinach138 Spinach à la crème130	Parenin fritte
ld slaw. 127			
127	1	Green peas.	Buttered "
128	:	Pea fritters or cakes	And 1
ck crab. 128	(Pea fritters or cakes140 Asparagus (wild)140	Summer of the state of the stat
	en .	Asparagus (wild)140	Winter squash
			Winter squash151
	. 1		•

PAGE	PAGE
Stewed pumpkins152	Apple omelette166
Baked "152	Omelette with jelly166
Baked "152 Poke-stalks152	•
Mushrooms153	Milk, butter, cheese, etc 167
	2.23.10, 0.11.101
Stewed mushrooms 154	Bread170
Baked "154 Broiled "154	DREAD/O
Broiled "154	** . /1 \
Celery	Yeast (hop)170
Radishes155	" (potato)171
Boiled hominy156	Bread sponge (potato)171
Fried "	" (plain) 172
Hominy croquettes157	Family bread (white)172 " (brown)174
Baked hominy 157	" " (brown)174
	Milk bread
Rice croquettes 157	French rolls
Boiled rice158	Sally Lunn
Baked macaroni158	Mar Ele (node)
Macaroni à la crème159	Mrs. E.'s (soda)177
	Graham biscuit178
Eggs 159	Minute "
86	Graham wheatlets178
Boiled eggs60	Sweet rusk
Dropped or peached eggs. 160	Butter crackers179
Poached eggs à la crème 161	Wafers 180
Poached eggs a ta tremt	Crumpets (plain)180
Ham and eggs161	Graham muffins180
Fried eggs161	Ouser " 181
Fricasseed eggs162	Queen "181 Mother's "181
Breaded eggs162	Wotners
Scrambled eggs162	Charlotte "181
Scalloped eggs162	Nonpareil com bread 182
Poached eggs with sauce 163	Corn-meal muffins 182
Eggs upon toast163	Steamed corn-bread 182
Omelette (plain)163	Johnny-cake 183
Cauliflower omelette164	Risen corn-bread 183
Caulinower officience 1.1.124	Corn-meal pone183
Asparagus omelette164	
Egg-balls for soup164	
Omelette aux fines herbes 164	Flannel cakes185
Cheese omelette165	Corn-meal flapjacks185
Sweet omelettes 165	Graham cakes185
	Auntie's cakes (without
Omelette soufflée (baked). 165	eggs)186
· · · · · · · · · · · · · · · · · · ·	

	\		2112	810
PAGE	1	•	PAGE	l nine
166			Grandpa's favorite 186	Lincoln cakePAGE
y166			Cream cakes 186	Black or wedding cake202
	ra		Velvet "186	Fruit cake (plainer)202
, etc 167	- 1		Mother's waffles187	Gold cake
•	1		Rice waffles187	Silver cake203
170			Quick "187	Almond macaroons203
		•		Corn-starch cake204
170			Shortcake, etc187	White cake204
	4	•	, , , , , , , , , , , , , , , , , , , ,	New year's cakes (very nice). 205
otato)171			Strawberry shortcake188	Mother's cookies205
ain)172			Scotch short-bread189	Molasses cookies (good) 205
ite)172			Easter buns (hot cross)189	Ginger snaps206
wn)174			(2.223/11129	Aunt Margaret's jumbles 206
176			CAKES, &C190	Lemon jumbles206
176				Currant cakes207
176			Icing	Drop sponge cake207
			Almond icing191	Lady's fingers207
			Martha's cake (for jelly)191	Aunt Margaret's crullers 207
178	- 4		Mrs. M.'s cup cake192	Mother's crullers208
3 178			Cream cake 192	Quick doughnuts208
179	- 1		Cocoanut cake93	Soft gingerbread208
179			Loaf cocoanut cake193	
180	•	0	"One, two, three, four"	Gingerbread loaf209
180			oocoanut cake193	Bread cake210
180	1		Cocoanut cakes (small)194	Fruit gingerbread210
181	1		Lee cake194	Sweet wafers211
181			French cake195	Boston cream cales
181			Lemon cake195	Boston cream cakes211
read 182			Lady cake195	Nougat212
s182			Sister Mag's cake196	Diag
ad182			Dover	Pies 213
183			Chocolate	Family nie awat
183			Caramel	Family pie-crust213
183			Marble cake197	Puff-paste214
184	7		Marbled cake	Transparent crust215
184	1		Chocolate icing (simple)199	Mince pies215
185	`		Caramels (chocolate) 199	Mock mince meat217
ks185			Ellie's cake199	Apple pie
185				Apple custard pie218
(without				Apple méringue pie219
186			Washington cake	Pumpkin pie219
	7		Washington cake201	oquash pre210

PAGE	PAGE
Sweet potato pie219	Dorchester cracker plum
Irish potato pie, or pud-	pudding 234
ding220	Cracker suet pudding 234
Lemon pie, or transparent	Rice and tapioca pudding.235
pudding220	Rice pudding with eggs235
Lemon pie221	Batter puddings236
Orange pie 221	German puffs236
Lemon tart221	Lemon puddings236
Orange tartlets221	Lemon méringue pudding.237
Chocolate tarts222	Cocoanut pudding237
Cocoanut pie222	Orange marmalade237
" custard pie223	Macarorni and vermicelli
Corn-starch custard pie223	puddings238
Custard pie224	Neapolitan pudding38
Peach pie224	Rhubarb pudding 220
Cherry pie 224	Newark "240
Currant and raspberry tart.225	Belle's dumplings240
Currant tart225	Berry pudding240
Green gooseberry tart225	Huckleberry pudding 241
Green gooseberry tart225 Ripe "pie225	Apple dumplings241
Damson tart225	Boiled fruit pudding242
Cranberry tart226	Rice dumplings242
Strawberry pie 226	Suet "
Cream raspberry tart226	Boiled Indian meal pud-
Rhubarb tart226	ding243
" pie227	Cabinet pudding243
•	Eve's pudding244
Puddings227	The queen of plum rud-
g	dings244
Apple méringue pudding227	Orange roley-poley 245
Sweet apple pudding227	Cherry or currant pyramid. 245
Pippin pudding228	F)
Brown Betty228	Fritters, pancakes, etc246
Apple and plum pudding 229	, , , , , , , , , , , , , , , , , , , ,
" tapioca " 229	Fritters246
Baked apple dumplings230	Apple fritters 246
Tapioca puddings231	Jelly "246
Corn starch méringue231	Queen's toast247
Fruit bread pudding 232	Jelly-cake fritters247
Bread and butter pudding. 232	Pancakes247
The queen of puddings233	

	V 0		,
PAGE	0.00	Sweet, or pudding sauces 248	
lum		7 348163248	Orange jelly
234	20	Hard sauce248	Chocolate ice cream265
234	- 1	Bee-hive sauce 248	Teolies "
ing.235		Brandy sauce249	
S235		White wine sauce249	Lemon "266
236		Lemon sauce	Raspberry or strawbery ice
236		Lemon sauce249	cream 267
236	1	Milk pudding sauce250 Fruit " " 250	Frozen custard with the
ing. 237	¥	Custard saves	fruit frozen in267
237		Custard sauce251	Lemon ice
237	d d	Jelly sauce251	Orange 1ce
relli		Sweetened cream252	Pineapple ice268
238		Cream sauce252	Cherry ice
238		C 4 1 11	Currant and raspberry ice. 269
239		Custards, blanc-mange, jellies	1 - ,,
		and creams252	Ripe fruit for dessert 269
240			2 2
240	1	Boiled custard252	Salade d'orange269
240	7	Almond "25?	Ambrosia269
241		Quaking "	Peaches and pears270
241		Floating island254	Currants and raspberries. 270
243		Spanish cream255	Frosted currants270
242 .	• 0	Bavarian cream255	270sted cuitants270
242		Snow custard255	Preserves and fruit jellies 270
oud-	4	Baked custard256	1 reserves una fruit fetties270
243		French tapioca custard256	Preserved peaches
243	-	Corn-starch blanc-mange257	Preserved peaches271
244		Farina "257	Peach pears271
oud-	7	A-mo	Peach marmalade271
244		Almond "	Preserved quinces272
?45		Jaune mange258	Apples 272
mid. 245		Chocolate blanc-mange259	Quince marmalade273
13		Charlotte russe	Apple butter273
246		Charlotte russe259	Preserved crab apples274
40		A Tipsy Charlotte260 Chc colate "russe260	" green-gages and
246			large purple plums274
246		Gelatine " "261	Damsons 274
246		Whipped syllabubs261	Preserved orange peel275
240		Gooseberry fool262	Preserved citron, or water-
• •		Cream méringues262	melon rind275
247		Calf's foot jelly262	Preserved cherries276
247	4	Wine jelly263	Strawberry jam

Datubanus iana	PAGE
Raspberry jam276	Pickled onions289
Gooseberry jam276	Green beans and radish
Ripe tomato preserves276	pods
Green " "277	Pickled cauliflowers289
Baked apples277	Green tomato, soy 290
Apples stewed whole 277	Sweet " pickle290
Tappies stemes wholever	Sweet pickle plane
English dellies and	Sweet pickle, plums, pears,
Fruit jellies 278	peaches, or other fruits291
C	Pickled peaches 291
Currant, blackberry, Straw-	" cherries291
berry, etc	,
Peach279	DRINKS297
Crab-apple280	
*	To make coffee292
Canned Fruits and Vegeta-	Café au lait292
bles 28c	Tea
	Tra293
Canned peaches281	Chocolate293
	Cocoa-nibs, or shells293
" pears281	Prepared cocoa294
piums 202	Kaspberry royal204
" tomatoes282	vinegar
Preserved green corn283	Currant wine
	Roman punch295
Brandied Fruits 284	Sherry cobbler
	Nectar296
Brandied peaches or pears. 284	Egg-nogg296
" cherries or ber-	
ries284	The Sich Poor
	The Sick-Room 296
Candies285	Doof to
Canares205	Beef tea296
Molonoo andu o	Mutton protn
Molasses candy285	Unicken broth
Sugar candy285	Veal and sago broth
	Deer " " 208
Pickles285	ATTOWIOUT JEHV 208
	wine jelly298
Cucumber or gherkin pic-	" blanc,mango
kle286	blanc-mange299 Indian-meal gruel299
Pickled mangoes287	Oatment gruel
Pepper "288	Oatmeal gruel299
Pickled cabbage 288	Milk and rice gruel 299
- Louise Cabbage	Tapioca jelly300

319 PAGE

E	
0	The Nursery 305
0	3°5
I	Farina.
1	Farina305
	Barley305
	Arrowroot305
	Rice jelly306
	Milk and bread306
	Hominy and milk307
	Milk porridge307
i	
1	SUNDRIES307
	To clean com
ı	To clean carpets307
l	To clean paint307
1	TO Keep Woolens
1	To clean a cloth coat308

