BULLETIN (Special).

Toronto, March, 1898.

# ONTARIO DEPARTMENT OF AGRICULTURE.

# INSTRUCTIONS IN SPRAYING.

# SOLUTIONS RECOMMENDED.

1. BORDEAUX MIXTURE.

Copper sulphate	 4 pounds.
Lime (fresh	 4
Water	 40 gallons.

Suspend the copper sulphate in five gallons of water. This may be done by putting it in a bag of coarse material, and hanging it so as to be covered by the water. Slake the lime in about the same quantity of water. Then mix the two and add the remainder of the 40 gallons of water.

Warm water will dissolve the copper sulphate more readily than cold water. If the lime is at all dirty strain the lime solution.

If the lime is good the above amount is likely to be sufficient. It is an easy matter to know how much lime is required by using what is termed the ferrocyanide of potassium test. This substance can be got at any druggist's, and very little is required. Take a small bottle (2 oz.) and get it filled with a saturated solution of this compound. If there is not plenty of lime in your mixture, a drop of the test added to it, turns brown. Add more lime and stir. As soon as the test fails to color in coming in contact with your mixture, it indicates there is sufficient lime present to neutralize the effects of the copper sulphate. Use wooden vessels in preparing the Bordeaux mixture.

2. AMMONIACAL COPPER CARBONATE SOLUTION ("Cupram").

 Oopper carbonate.
 1 ounce.

 Strong ammonia sufficient to dissolve the copper carbonate.

 Water
 10 gallons.

This solution is not much used, and is recommended only in cases where the fruit is so far advanced that it would be disfigured by using the Bordeaux mixture.

# 3. PARIS GREEN MIXTURE.

			1 pound.
Water	• •	 	 200 to 300 gallons.
Milk of lime		 	 4 " "

Use 200 gallons water in a mixture for apple trees, 250 for plum trees, and 300 for peach trees. When Paris green is added to Bordeaux mixture, so as to form a combined insecticide and fungicide, add four ounces to every 40 gallons of the Bordeaux mixture.

4. HELLEBORE.

White hellebore (fresh)	1	ounce.
Water	3	gallons.

#### 5. PYRETHRUM.

Pyrethrum	powder (fresh)4.	l ounce.
Water		4 gallons.

#### **6.** KEROSENE EMULSION.

Hard soap $\frac{1}{2}$ pound, or soft soap,	1	quart.
Boiling water (soft)	1	gallon.
Coal oil	<b>2</b>	gallons.

After dissolving the scap in the water, add the coal oil and stir well for 5 to 10 minutes. When properly mixed, it will adhere to glass without oiliness. A syringe or pump will aid much in this work. In using, dilute with from 9 to 15 parts of water. Kerosene emulsion may be prepared with sour milk (1 gallon), and coal oil (2 gallons), no scap being required. This will not keep long.

#### Notes.

1. When there is danger of disfiguring fruit with the Bordeaux mixture use the ammoniacal copper carbonate solution.

2. Experience in spraying during the past three years indicates that it is best to use the combined insecticide and fungicide, commencing as soon as the buds begin to swell, again when the leaves appear, and continue it at intervals of 10 to 15 days, until the trees have been sprayed 3 to 5 times, which will depend upon the weather. In the case of a rainy season, it may be necessary to spray at least five times, while if dry, and the mixtures have been allowed to remain on the foliage, then three or four times may be sufficient.

In no case spray while the trees are in bloom, but immediately after. It is contrary to law, and punishable by a fine of from \$1.00 to \$5.00.

3. The combined insecticide and fungicide, containing Paris green and Bordeaux mixture, is to be used for insects that chew, and injurious fungi but aphis, 4. pared s One gal slake 2 contain copper s not bein Now fill 5. thorough done is 1 properly the plan applied i

kerosei

falls to the falls to the sheet falls to the sheet

can be do

8. To other cove

> 9. An working w abrasion of settle on t absorption resemble nausea, eru which are s Paris green danger of p proper prec

in diameter

from reaching

When much

exposed par

sulphate of

be had at fro

20c. per lb.

entire season

10. Th

kerosene emulsion alone for those insects that suck the juices of plants, such as aphis, thrip, red spider, clover mite, oyster shell bark louse, San Jose scale, etc.

4. A stock solution for the preparation of Bordeaux mixture may be prepared as follows: Dissolve 25 pounds of copper sulphate in 25 gallons of water. One gallon of this contains one pound of the copper sulphate. In another barrel slake 25 pounds of good lime, and add 12½ gallons of water. One gallon of this contains two pounds of lime. To make the mixture, take four gallons of the copper sulphate solution and two of the lime. If there is any doubt about there not being sufficient lime try the test already referred to under Bordeaux mixture. Now fill up the amount to 40 gallons with water.

5. Prepare the mixture well, apply them at the proper time, and be as thorough as possible in the work. Three fourths of the so called spraying done is not spraying at all. The trees are only drenched. When spraying is properly done, the mixture is broken up like a mist and settles on every part of the plant. A great deal more of the mixture will remain on the plant when applied in this way, and there is also a saving of material, as every drop which falls to the ground is lost.

6. No mixture should be left in the pump or barrel, and, after using, clean water should be pumped so as to clean the outfit. This is important, as some of the mixtures act chemically on the metal of the pump.

7. Use a Y and two nozzles, or a triple head and three nozzles. The work can be done just as well and much more expeditiously.

8. To keep Bordeaux mixture off horses and harness use coarse linen or other cover.

9. As most of the spraying mixtures are poisonous, care should be taken in working with them. They should not be used when there is any wound or abrasion of the skin exposed, and care should be taken not to allow the spray to settle on the hands or face, or to be inhaled. Arsenites taken into the system by absorption or inhalation produce symptoms of poisoning. In mild cases they resemble the symptoms produced by poisoning; in severe cases, headaches, nausea, eruptions, boils and ulcers are said to result. The danger from arsenites, which are soluble in water, such as London purple, are much greater than from Paris green, which contains very little water soluble arsenic. There is more danger of poisoning by absorption when perspiring freely. However, by taking proper precaution, there need be little fear. A leather washer about four inches in diameter should be fitted just below the nozzle which will prevent the drip from reaching the hands. As far as possible keep to windward of the nozzle. When much work is to be done, rubber gloves should be worn. The face and exposed parts should be washed immediately after spraying.

10. The cost of spraying with Bordeaux mixture is not very great. Copper sulphate of the best quality (which is the only kind which should be used) can be had at from  $4\frac{1}{2}$ c. to 5c. per lb. by the barrel, and Paris green at from 15c. to 20c. per lb. The cost for material to properly spray an average apple tree for the entire season should not exceed from 4c. to 5c.

rees, so as llons

> 5 to A o 15 lon),

9 USO

best buds of 10 pend pray nain

It is

and

# TREATMENT.

# 1. APPLE.

Treatment for destroying codling moth, bud moth, tent caterpillar, canker worm, apple spot, leaf blight, pistol case bearer and powdery mildew.

First spraying : Bordeaux mixture and Paris green (4 oz. to the barrel of the mixture) when the buds are swelling.

Second spraying : Bordeaux mixture and Paris green before the blossoms open.

Third spraying : Bordeaux mixture and Paris green when the blossoms have fallen.

Fourth and fifth sprayings : Bordeaux mixture and Paris green at intervala of ten to fifteen days, if necessary.

No definite date can be named after which it would be safe to cease spraying for apple scab. The orchard should be watched after the third or fourth application, and the treatment again applied if scab appears on the fruit or leaves.

Many apple growers who sprayed in 1897 until the end of June, and neglected to watch their orchards atterward, lost heavily. The scab appeared very late in the season last year, and all the experimental orchards were given an extra application in the early part of July, which largely accounts for the splendid results obtained.

# 2. PEAR.

Leaf blight, scab and codling moth, the same treatment as for the apple.

#### 3. PLUM.

Curculio, brown rot and leaf blight.

First spraying: Bordeaux mixture before the flower buds open.

Second spraying : Bordeaux mixture and Paris green as soon as the petals have fallen.

Third spraying : Bordeaux mixture and Paris green in seven to ten days after.

Fourth spraying : Bordeaux mixture in ten to fifteen days after.

#### 4. РЕАСН.

Brown truit rot, leaf blight, plum curculio and peach curl (Excascus sp.)

First and second sprayings : Same as for the treatment of the plum.

Third spraying : Bordeaux mixture in two or three weeks."

Fourth spraying : Ammoniacal copper carbonate, if any danger of disfiguring the fruit with Bordeaux mixture.

#### 5. CHERRY.

Aphis, slug, brown rot and leaf blight.

First spraying: Bordeaux mixture as the buds are breaking; if the aphie appears use kerosene emulsion alone.

Se soms fa Th

Mi Fir in diam Sec fallen. Thi

days. Par

Ant Fire Sect blossoms Thiu

Wor Firs soon as ti Seco For

Rot a Spra times, if r

Bligh First gallons of Secon inches hig Third days, if ne

Pyret dusted on 5

Second spraying : Bordeaux mixture and Paris green as soon as the blossoms fall.

Third spraying : Bordeaux mixture and Paris green ten to fifteen days after.

# 6. GRAPES.

Mildew, black rot, flea beetle and leaf eating insects.

First spraying : Bordeaux mixture and Paris green when leaves are one inch in diameter.

Second spraying : Bordeaux mixture and Paris green when flowers have fallen.

Third and fourth sprayings : Bordeaux mixture at intervals of ten to fifteen days.

Paris green alone when the beetle is attacking the buds in the spring.

# 7. RASPBERRY.

Anthracnose, leaf blight and saw fly larva.

First spraying : Bordeaux mixture and Paris green just before growth begins-Second spraying : Bordeaux mixture and Paris green about when first blossoms open.

Third spraying : Bordeaux mixture when the fruit is gathered.

8. CURRANT AND GOOSEBERRY.

Worms and mildew.

First spraying: Potassium sulphide, Bordeaux mixture and Paris green as soon as the leaves expand.

Second spraying : The same ten to fifteen days later.

For worms alone, hellebore or Paris green will be effective.

#### 9. Томато.

Rot and blight.

Spray with Bordeaux mixture, as soon as rot or blight appears, for three times, if necessary, at intervals of ten to fifteen days.

#### 10. Ротато.

Blight and beetles.

First spraying: Paris green as soon as the beetles appear (one pound to 100 gallons of water).

Second spraying : Bordeaux mixture and Paris green when plants are six inches high.

Third and fourth sprayings: Bordeaux mixture at intervals of ten to fifteen days, if necessary.

#### 11. CABBAGE.

Pyrethrum applied in solution (one ounce to four gallons of water) or dusted on (one part pyrethrum to seven parts flour) for the cabbage worm.

days

ker

the

ma

ave

rals

ay-

rth

ves.

and

red

ven the

igur-

aphis

#### 12. STRAWBERRY.

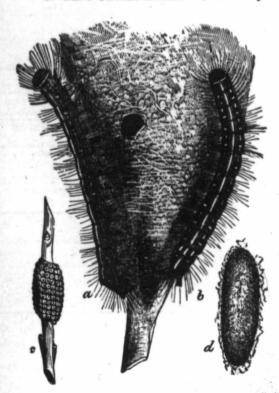
#### The rust or leaf-blight.

Bordeaux mixture, when "it can be applied without disfiguring the fruit, will control this disease. Apply at intervals of two or three weeks on 'new beds after they begin to make runners.

#### INJURIOUS INSECTS.

The following are some of the most common injurious insects that are troublesome in the garden and orchard. To destroy these, spraying as directed will be effective. To destroy insects use only an insecticide, but if treating for a fungoid pest at the same time use a combined fungicide and insecticide.

1. TENT OATERPILLARS. - Clisiocampa Americana, and C. Sylvatica.



**Tent Caterpillar**: a and b, caterpillars; c, egg cluster; d, cocoon.

Remedy.-1 Collect the egg clusters in winter. 2. Crush the "tents" when full of caterpillars. 3. Apply Paris green with lime or with Bordeaux mixture.



Tent Caterpillar Moth.

These insects weave large webs in the branches of the apple tree and do much damage feeding upon the foliage of the trees. They also attack the plum and cherry. The eggs-200 to 300-are laid in rings upon the twigs of the trees and can be readily seen, so that many of them might easily be destroyed during the winter. The caterpillars grow rapidly. Americana has a white strip down the back. and Sylvatica a series of white spots, and thus they are readily distinguished from each other. Both develop into brown moths. The accompanying cut represents the different stages of the insects. A mericana.

The on the it is tu the larv it feeds apples fa tain the arc frequ sheltered

The n trees are worst pea

Remed apples wh with Pari ment of t





Canker


loop-like m from a tree A. ver: is ash colore appear in t to lay their These i illustrate A. Remedg material aro 2. Paris 3. Tree

# 2. CODLING MOTH.—Carpocapsa pomonella.

The eggs of this tiny moth are laid on the calyx of the young apple, while it is turned up. As soon as hatched the larva burrows into the apple, where it feeds until fully developed. Affected apples fall to the ground, and often contain the worm in them. The coccons are frequently under the bark and in other sheltered spots.

The moth appears about the time the trees are in bloom, and is one of the worst pests that attacks the apple.

Remedy.—1. Feed to hogs the fallen apples which may contain larva. 2. Spray with Paris green, as directed for the treatment of the apple.



Codling Moth: a, burrow; b, entrance, hole; d, pupa; e, larva; f, moth.

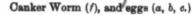
3. CANKER WORMS. - Anisopteryx vernata and A. pometaria.

The spring canker-worm was very common in 1896. Both worms are much alike, about an inch long, of a darkish brown color, slender, and move with a



Canker Moths: a, male ; b, female.





loop-like motion, hence, sometimes called "measuring worms." They can drop from a tree by a silken thread.

A. vernata, the moths, appear in spring; the female is wingless, the male is ash colored and has wings. A. pometaria is much the same, but the moths appear in the fall. The wingless females in both species crawl up the trunks to lay their eggs upon the twigs.

These insects attack the plum, cherry and apple. The accompanying cuts illustrate *A. vernata*.

*Remedy.*—The females may be trapped by putting a band of some adhesive material around the tree.

2. Paris green is an effective remedy, as directed in the treatment of the apple.

3. Tree collars]

uit, eds

> be oid

> > rge ple edthe um to the be of

> > > er-

na

ck,

ite

ily

er.

hs.

nts

ts.

ts"

ux

ble-

#### 4. OYSTER SHELL BARK LOUSE. - Mytilaspis pomorum.

This insect appears in the form of minute brown scale upon the bark of the apple tree, and being much the same color is difficult to distinguish. The

eggs are beneath the scales. They hatch about the end of May or the beginning of June. The young lice are almost invisible; they seek the ends of the young twigs, where they become fixed, and continue to suck the juice from the twigs. Soon a scale



Oyster-Shell Bark-Louse.

forms over them. All under scales, the shape of an oyster-shell, are females, and their eggs are laid under the scale. The scale of the male is more oblong and is rarely seen.

Remedy. -1. In winter, or early spring, scrape off the rough bark from the trunk and large limbs, and rub in with a scrubbing brush the following solution: One quart soft soap, or one-quarter pound hard, in two quarts boiling water; take seven parts of this and add one part carbolic acid; then, when the young lice are moving (May or June), spray with keresene emulsion, diluted with ten parts water.

#### 5. PEAR TREE SLUG.—Eriocampa cerasi.

This insect may be found attacking the pear, plum and cherry.



Pear tree slug, various sizes.

The eggs are laid about June. The larva is about one-half inch in length and is thicker towards the head, of a somewhat greenish-black color and slimy. It has many legs. The pupa stage is spent in the ground and lasts two weeks. The imago is a small, four-winged black fly. The slug feeds on the upper surface of the leaf. It was quite common during 1896.

*Remedy* — Spraying with Paris green, hellebore or pyrethrum, in the common proportions.

There is a second brood about the middle of July which is quite as destructive as the first brood. Spray with mixture of Bordeaux and Paris green first week in June and middle of July.

# 6. PLUM CURCULIO.—Conotrachelus nenuphar.

There is no insect better known than this little beetle. The egg is deposited in the plum, where it hatches. The affected fruit soon falls to the ground, and the larvæ leave the plums, pass into the ground, where they remain for about six weeks. The imago is a small grayish beetle, one-fifth of an inch long, with a black hump on the middle of each wing case. It has a curved snout and a stout body. The beetles hide themselves during the winter, in sheltered This ins works o

Remea evening. and may

2. G as they fa

3. S treatment applied al if the the Spray onc the foliage petals fall.

Take the consist gallons of t where the little to ms



This inse lays its eggs e


8

sheltered spots, and appear in spring about the time the trees are in bloom. This insect is also found upon the cherry, peach, and even apple. The curculio works on the fruit for about eighteen days only.

Remedy.—1. Jarring the trees morning and evening. At this time many beetles will drop and may be collected upon a sheet placed below.

2. Gather and destroy the affected plums, as they fall.

3. Spray Paris green as directed for the treatment of the plum, or Paris green may be applied alone (1 pound to 150 gallons of water, if the the foliage is tender add 2 lbs. of lime). Spray once before the trees bloom, as soon as the foliage is well started, again as soon as the petals fall, and repeat about a week after.




Plum Curculio: a, grub; b and c, beetle; d, egg laying on plum.

7. TO PROTECT THE PEACH TREE FROM THE BORER.

Take equal parts of hardwood ashes and fresh lime, add water until it has the consistency of paint; to this add one ounce of crude carbolic acid to each four gallons of the mixture. Apply with a brush to the trees from the limbs down to where the roots join the trunk. It is necessary to clear the ground away a little to make a perfect job. Apply last week in May.

#### 8. OURRANT WORM.—Nematus ribesii.



Currant Worms and the Saw Flies to which they change.

This insect is very troublesome upon currant and gooseberry bushes. It lays its eggs early in the spring, on the under side of the leaves, in rows along

The gth of a and upa asts all, eds It

of

The

les,

ong

the

on :

er;

ung

ten

rucirst

om-

ited and for nch ved , in the veins. These hatch in about ten days, and the young worms appear. The larva, when full grown, is about three-quarters of an inch in length, of a greenish color, with dark spots, and has many legs. It spins a brown coccon, of paper-like texture, which is found sometimes on the ground among the dried leaves, or on the bush, attached to the stems or leaves. This represents the pupa condition.

The image appears in about two weeks after the pupa stage has been entered. The male is much smaller than the female, the body black, with some yellow spots above, while in the female the body is mostly yellow. Both have four membranous wings. A second brood is of common occurrence.

*Remedies.*—1. Hellebore, one ounce in three gallons of water. It may also be applied as a dry powder, mixing it with three or four parts of flour.

2. Paris green for the first brood, but care must be taken not to continue this if the fruit is likely to be affected.

#### 9. GRAPE-VINE BEETLE.—Haltica chalybea.

The eggs are deposited on the

under side of the leaves. Th larva is about one-third of an inch long, brownish, with several black dots on the body. The pupa condition is passed in the ground, and continues for about three weeks.

The imago is a small, polished beetle, about one-fifth of an inch long. It passes the winter in sheltered spots, under leaves, or around the roots, and is very destructive in the spring to the young buds, and afterwards, in the larval condition, to the leaves.


*Remedies.*—1. Paris green, three ounces to fifty gallons of water, or combined with Bordeaux mixture as directed under treatment of the grape.

2. Dust pyrethrum powder upon the vines attacked.

3. Jarring the vines in the morning and collecting the beetles.

#### 10. ROUND-HEADED BORER (Saperda candida).

The eggs are deposited about June, near the base of the trunk of the apple tree. The larva eats its way through the outer bark to the inner, and takes about three years to develop. It works in the sapwood, where it forms flat



shallow bark, an cuts a p

Round In this chi it is an inc borer, which The *in* on the wing

This in up the tree t



Flat Headed Ap Borer, Chrysoboth rata Fabr: a, 1 beetle.

2. About of the tree: C heat to boiling, in three weeks. in. The greenon, of dried ts the

> been some have

y also

tinue

K

akes flat shallow cavities, filled with sawdust-like castings. These are often seen on the bark, and indicate where the "borer" is at work. As it reaches maturity, it cuts a passage upwards into the solid wood, and then curves towards the bark.



Round-beaded Apple Tree Borer, Saperda candida: a, larva; b, pupa; c, beetle.

In this channel it enters the *pupa* stage about spring. When fully developed, it is an inch long, with a round head that distinguishes it from the flat-headed borer, which also affects the apple tree.

The imago is a slender beetle, one inch long, with two broad, whitish stripes on the wing covers, and long jointed antennæ. It appears about June.

# 11. FLAT HEADED BORER (Chrysobothris femorata).

This insect also attacks the trunk of the apple tree, but lays its eggs higher up the tree than the preceding one. The larva is a pale yellow, an inch long,



Flat Headed Apple Tree Borer, Chrysobothris femorata Fabr: a, larva; b, beetle.

and has a well-marked flat head, much wider than the oody. It is sometimes found even in the limbs, and is not so long in developing as the round-headed borer. It cuts flat channels in the sapwood, and sometimes girdles the tree. Castings and discolored bark indicate its presence. It finally bores into the solid wood, and becomes a *pupa* for about two weeks, and then emerges as an *imago* about half an inch long, somewhat flat, and of a greenish black color, with three raised lines on each wing-cover. The legs and under side of the body present a coppery lustre.

Remedies.—1. Examine the trees in autumn, and where the sawdust-like castings indicate the presence of the "borer," a stiff wire may be pushed in and the larva killed, or sometimes the larva can be cut out with a knife.

2. About the beginning of June, apply the following mixture to the trunk of the tree: One pound of hard soap, or one quart soft, in two gallons of water; heat to boiling, and add one pint crude carbolic acid; make a second application in three weeks. This can be well done by using an old scrubbing-brush to rub it in.

#### 12. BUD MOTH (Tmetocera ocellana).

This insect is found attacking both leaf and flower buds upon the apple, and sometimes proves very injurious. The half-grown *larva* winters over, and appears



in spring as a small brown caterpillar, just about the time the buds begin to open, and feeds upon them. It measures about half an inch when full grown. By rolling up one side of a leaf, and securely fastening it with silken threads, it forms a tube in which it enters the *pupa* stage, having lined the ltttle chamber with a closely woven layer of silk. This condition lasts ten days. The *imago* is a small moth, resembling the codling moth in

size and form. It is of an ash-gray color. The

Apple Tree Bud Moth, *Tmetocera* ocellana: a, moth; b, larva; c, pupa.

pupa. front wings have a whitish gray band across the middle; the hind wings are a dusty brown. The expanded wings measure half an inch across. It also attacks pear, plum, cherry, quince and peach trees, and blackberry buds.

Remedy — Paris green added to Bordeaux mixture as directed for the treatment of the apple.

### 13. THE GRAPE-LEAF HOPPER OR THRIP (Erythroneura vitis).

This small insect, about an eighth of an inch long, of a white color, marked by three dark bands, is sometimes troublesome on grape vines.

It feeds upon the juices of the plant, and is usually upon the underside of the leaf, where it is difficult to reach in spraying.

Remedy.—1. Remove fallen foliage at the close of the season, so that the insects cannot find shelter during the winter.

2. Spray with kerosene emulsion diluted with ten parts water, on the under side of the leaves in the cooler part of the day.

#### 14. RED SPIDER ( Tetranychus telarius).

The red spider is a very small insect—a true mite—and in some places is very destructive. It sucks the juices of the plants attacked, and causes the color of the leaf to change from green to a grayish white It flourishes in a dry atmosphere and in sunny places; shade and moisture are not favorable to its development.

Remedy.—Spray with clear water, and keep the atmosphere about the plants moist.

2. Spraying with kerosene emulsion should also be followed by good results.

Apl They inj especially cracks of a greenis

They locate the which soc with great shoots.

Reme careful to t

During crotches, au round, redd numerous in of May. Ti unhealthy ye In Colc the principal cherry, etc.

Remedy. kerosene emu

The follow of the garden an cation of Borde The usual which is micros which penetrate ment. Upon th which the fungu plants attacked.

# 15. PLANT LICE (Aphidos).

Aphides are a numerous class of insects which infest many plants and trees. They injure the leaves by sucking the sap. The green aphis, *aphis mali*, is especially injurious to the apple tree. The eggs are deposited in the autumn in cracks of the bark of the twigs and around the buds. When deposited they are a greenish color but grow gradually darker until they are a shining black.

They hatch in the spring just as the buds are swelling, and the tiny lice locate themselves upon the buds and upon the underside of the young leaves, which soon curl over them, making it difficult to treat them. They multiply with great rapidity and cause considerable damage to the foliage and young shoots.

Remedy. Spray with kerosene emulsion as soon as the lice hatch, being careful to touch every one of them, as the emulsion kills only by contact.

# 16. THE OLOVEB MITE (Bryobia pratensis, Gorman).

During the winter there may be seen upon the branches, around the crotches, and sometimes covering the trunks of trees, masses of rather large, round, reddish eggs. These are the eggs of the clover mite, and are very numerous in some Ontario orchards this year. The mites hatch about the month of May. Their presence on the leaves of fruit trees causes them to assume an unhealthy yellow appearance.

In Colorado and other western mountain states it is reported as one of the principal enemies of deciduous fruit trees, such as apple, pear, peach, plum, cherry, etc.

Remedy. The eggs may be destroyed by spraying the trees in winter with kerosene emulsion diluted with five parts water.

# INJURIOUS FUNGI.

The following are among the most injurious fungi that affect the products

s the a dry to its

lants

sults.

of the garden and orchard. They can be readily controlled by the proper application of Bordeaux mixture, as directed. The usual life history of a parasitic fungus is, that it arises from a spore which is microscopic; this germinates and gives rise to thread-like structures

which is microscopic; this germinates and gives rise to thread-like structures which penetrate the plant upon which the fungus grows and derives its nourishment. Upon these structures in time spores are produced, as new sources from which the fungus may develop and continue to be injurious to the vitality of the plants attacked.

13

le, and ppears about upon en full f, and forms having having having haver imago oth in The ss the re half s, and

treat-

#### arked

erside

at the

ander

# 1. APPLE SPOT OR "SCAB" (Fusicladium dendriticum).

"This fungue attacks the leaves and fruit of the apple, causing the "spots" on the fruit. The vegetative portion of the fungue is chiefly around the edge of the spots where the spores are produced in great numbers.

# 2. LEAF SPOT (Entomosporium maculatum).

This disease attacks the pear, causing the leaves to show reddish spots with small pimples in the centre. When the fruit is attacked it cracks and appears stunted.

# 3. "BROWN ROT" (Monilia fructigena).

Attacks plums, cherries and peaches. The fruit affected becomes brownish at first, then shrivels and appears dried. In this condition it is termed "mummified," and is often seen upon the trees in that form. All "mummified" fruit should be gathered and burned, as they contain spores that will perpetuate the disease.

#### 4. "ANTHRACNOSE" (Gloeosporium venetum).

This fungus appears on the canes of raspberries as small round or oval patches, with a purple border, and sometimes upon the leaves as small yellowish spots with dark border. The affected canes should be cut out and destroyed by burning.

# 5. "LEAF-BLIGHT," "SUNBURN" Sphærella fragariæ).

This disease produces very conspicuous spots on the upper surface of the leaves of the strawberry. The spots are reddish at first, then the centre becomes somewhat grayish. Destroy by plowing up plants after first crop or prevent and check by Bordeaux spraying.

# 6. "POWDERY MILDEW" (Sphaerotheca mors uvae).

This mildew is the well-known blight on the gooseberry. It thrives in a warm, dry atmosphere, and sometimes is very destructive.

At first the berries are covered with a grayish substance, and later assume a brown color. Early spraying with Bordeaux mixture will prevent.

# 7. "POTATO BLIGHT" (Phytophthora infestans).

This fungue attacks the poteto, commencing with the leaves and finally affecting the tubers.

Thi it perfec Rer branch t the knot ture to p

(1) This by a min weather. leaf on the pear again cultivation the foliage

It is a suds. Som Good pruni:

# 8. BLACK-KNOT (Plowrightia morbosa).

This fungus attacks plum and cherry trees. The name black-knot describes it perfectly.

Remedy. Out out and burn every knot as soon as found, removing the branch two or three inches below the affected part. Make a thorough search for the knot after the leaves drop in the fall. Spray the trees with Bordeaux mixture to prevent new spores from becoming established.

#### 9. PEACH CURL (Exoascus deformans.)

#### PLUM POCKETS (Exoascus pruni.)

This "occurs during the early part of the season and appears to be caused by a minute internal fungus in the pores of the leaf, developed by cold weather. As soon as the leaves show any sign of curl, pick every affected leaf on the tree and on the ground and burn them. Sometimes it will not appear again. The only permanent remedy is a thrifty growth, imparted by good cultivation and pruning back. When the disease is severe, it destroys most of the foliage and impairs and sometimes kills the tree."

(Thomas' American Fruit Culturist.)

#### 10. MILDEW OF THE PEACH.

It is a fungus of the tips of shoots and young leaves. Syringe with soapsuds. Some mix lime water with the soapsuds and afterwards dust with sulphur. Good pruning and good growth are generally sufficient to prevent.

of the comes event

in a

sume

inally

s with

pots "

dge of

ppears

wnish mumified " etuate

> r oval owish ed by

# DO NOT SPRAY TREES WHEN IN FULL BLOOM.

1. It is not the right time to spray.

2. It may destroy insects that are then fertilizing the blossoms.

3. It is destructive to bees.

4. It is forbidden by law.

# AN ACT FOR THE FURTHER PROTECTION OF BEES.

# Passed 1892.

1. No person in spraying or sprinkling fruit trees, during the period within which trees are in full bloom, shall use or cause to be used any mixture containing Paris green or any other poisonous substance *injurious to bees*.

2. Any person contravening the provisions of this Act, shall, on summary conviction thereof before a justice of the peace, be subject to a penalty of not less than \$1 or more than \$5, with or without costs of prosecution, and in case of a fine or a fine and costs being awarded, and of the same not being upon conviction forthwith paid, the justice may commit the offender to the common gaol, there to be imprisoned for any term not exceeding thirty days unless the fine and costs are sooner paid.