

CIHM Microfiche Series (Monographs)

0

64

ICMH Collection de microfiches (monographies)



Canadian Institute for Historical Microreproductions / Institut canadian de microreproductions historiques



Fechnical and Bibliographic Notes / Notes techni	ques et bibliographiques
--	--------------------------

The Institute has attempted to obtain the best original copy available for filming. Features of this copy which may be bibliographically unique, which may alter any of the images in the reproduction, or which may significantly change the usual method of filming, are checked below.

L'Institut a microfilmé le meilleur exemplaire qu'il lui a été possible de se procurer. Les détails de cet exemplaire qui sont peut-être uniques du point de vue bibliographique, qui peuvent modifier une image reproduite, ou qui peuvent exiger une modification dans la méthode normale de filmage sont indiqués ci-dessous.

12X	16X		20 X		24X		28 ¥	
			J					
xor	14X	18X		22X		26 X	30 ×	
This item is filmed at Ce document est film	the reduction ratio (é au taux de réduction	checked belo on indiqué ci	w/ -dessous.					
Commentaires s	upplénientaires:							
Additional com	ments:/					- (Failogidnes)	as la liviai300	
					Masthead Génériqu	•	de la livraison	
pas été filmées.	ela était possible, ces	pages n'ont		Ľ.	Titre de c	lépart de la livi	raison	
lors d'une resta	uration apparaissent	dans le texte	h.	Г	Caption			
been omitted fi Il se peut que c	om filming/ ertaines pages blancl	nes aioutées		L	Page de t	itre de la livrais	son	
within the text	Whenever possible,			Г	Title page	e of issue/		
Blank leaves a d	ded during restoration					le l'en-tête pro		
	ng de la marge intérie				Title on I	neader taken fr	om:/	
along interior n	nargin/ e peut causer de l'on	abre ou de la		L	Compren	id un (des) inde	ex	
	nay cause shadows o	r distortion		Г	Includes	index(es)/		
Relié avec d'au	tres documents			L		n continue		
Bound with ot				Г	Continue	ous pagination/	,	
Planches et/ou	illustrations en coul	eur		L	Qualité i	négale de l'imp	ression	
	s and/or illustrations			Г	Quality	of print varies/		
Encre de coule	ur (i.e. autre que ble	ue ou noire)		L	Transpar	ence		
Coloured ink (.e. other than blue o	or black)/		Г	Showthr	ough/		
Cartes géograp	hiques en couleur			L	Pages dé	tachées		
Coloured maps				Г	Pages de	tached/		
Le titre de cou	verture manque			L	Pages dé	colorées, tache	tées ou piquées	
Cover title mis	sing/			Г	Pages dis	coloured, stair	ned or foxed/	
Couverture res	taurée et/ou pellicul	će		L	Pages res	staurées et/ou j	pelliculées	
Covers restored	d and/or laminated/			г	Pages re	stored and/or I	aminated/	
Couverture en	dommagée			L	Pages en	dommagées		
Covers damage				ſ	Pages da	maged/		
Couverture de	couleur			ι	Pages de	couleur		
Coloured cove				ſ	Coloure	d pages/		

28X

32 X

The to 1

1,5

The pos of t film

Orig beg the sior oth firs sior or i

The sha TIN whi

Map diff enti begi righ requ met

The copy filmed here has been reproduced thanks to the generosity of:

National Library of Canada

The images appearing here are the best quality possible considering the condition and legibility of the original copy and in keeping with the filming contract specifications.

'il

e vue

on

s

Original copies in printed paper covers are filmed beginning with the front cover and ending on the last page with a printed or illustrated impression, or the back cover when appropriate. All other original copies are filmed beginning on the first page with a printed or illustrated impression, and ending on the last page with a printed or illustrated impression.

The last recorded frame on each microfiche shall contain the symbol → (meaning "CON-TINUED"), or the symbol ▼ (meaning "END"), whichever applies.

Maps, plates, charts, etc., may be filmed at different reduction ratios. Those too large to be entirely included in one exposure are filmed beginning in the upper left hand corner, left to right and top to bottom, as many frames as required. The following diagrams illustrate the method:

1 2 3

L'exemplaire filmé fut reproduit grâce à la générosité de:

Bibliothèque nationale du Canada

Les images suivantes ont été raproduites avec le plus grand soin, compte tenu de la condition et de la netteté de l'exemplaire filmé, et en conformité avec les conditions du contrat de filmage.


Los exemplaires originaux dont la couverture en papier est imprimée sont filmés en commençant par le premier plat et en terminant soit par la dernière page qui comporte une empreinte d'impression ou d'illustration, soit par le second plat, selon le cas. Tous les autres exemplaires originaux sont filmés en commençant par la première page qui comporte une empreinte d'impression ou d'illustration et en terminant par la dernière page qui comporte une telle empreinte.


Un des symboles suivants apparaîtra sur le dernière image de chaque microfiche, selon le cas: le symbole → signifie "A SUIVRE", le symbole ▼ signifie "FIN".


Les cartes, planches, tableaux, etc., peuvent être filmés à des taux de réduction différents. Lorsque le document est trop grand pour être reproduit en un seul cliché, il est filmé à partir de l'angle supérieur gauche, de gauche à droite, et de haut en bas, en prenant le nombre d'images nécessaire. Les diagrammes suivants illustrent la méthode.




1	2	3			
4	5	6			











HYDE'S SERIES IN ENGLISH.

PRACTICAL LESSONS IN THE USE OF ENGLISH.

Book 1. For Primary and Intermediate Grades.

Book II. For Grammar Grades. Covers such Technical Grammar as is essential to a correct use of English.

BOOK II. WITH SUPPLEMENT. Contains 118 pages more of Technical Grammar than Book II.

The Supplement is also bound separately.

PRACTICAL LESSONS IN ENGLISH GRAMMAR.

For Upper Grammar Grades. or for other classes requiring a brief, practical, progressive course in English Grammar.

DERIVATION OF WORDS.

CCMBINED EDITIONS.

Book II. with Practical Crammar,

Book II. with Supplement and Derivation of Words.

In Preparation.

A Composition for Upper Grammar and High School Grades.

PRACTICAL LESSONS

IN THE

USE OF ENGLISH

BY

MARY F. HYDE

FORMERLY TEACHER OF COMPOSITION IN THE STATE NORMAL SCHOOL, ALBANY, N.Y.

ADAPTED TO

THE USE OF CANADIAN SCHOOLS

DR. FRED. W. KELLEY OF THE PROTESTANT HIGH SCHOOL

AND

P. J. LEITCH of the catholic commercial academy MONTREAL QUE

TORONTO THE COPP, CLARK COMPANY, LIMITED. 1896 Entered according to Act of the Parliament of Canada, in the year one thousand eight hundred and ninety-six, by THE COPP, CLARK COMPANY, LIMITED, Toronto, Ontario, in the Office of the Minister of Agriculture

.11

1- 2-1

11-1-12

F

ar ha les fu

th lai ce

for ste

of con be: tio and of dec

PREFACE.

PUPILS whose school-life ends with the common school or the grammar school should receive su_{rec} training in those schools as will best fit them for every-day life. Pupils who are to receive r more extended course of instruction should have a good foundation laid for future work. The following lessons in language have been planned with reference to the future needs of both classes.

Careful attention should be given to the language used by the pupil in all recitations — every lesson, in fact, should be a language lesson. But special training must also be given upon certain points.

Throughout this work the aim is to lead the pupil to see for himself—to cultivate his powers of observation at every step.

From the first, the learner's attention is directed to the use of language as the expression of thought. His study is not confined to detached sentences. Selections from some of the best writers are introduced, that, from the study of these selections, he may learn certain facts about the English language, and at the same time form a taste for good literature. Many of the lessons are designed to awaken a love of nature or to deepen some moral impression.

ndred ice of

ij

PREFACE.

Each new topic is brought out by means of oral instruction. This is followed by a written exercise, aiding the pupils to remember the facts learned, and also training them to habits of independent work.

In every lesson, a definite task is laid out for the pupil. As the child remembers best that which interests him most, care has been taken to bring each exercise as near as possible to the child's own experience.

The *reasons* why certain forms are right and others wrong are, for the most part, omitted. The aim is to lead the pupil to use habitually the right expression.

Incorrect forms for correction are not given. It is believed that incorrect forms should not be placed before children. The child is led to avoid common errors by being trained from the first to use the correct forms.

While nearly every lesson is a lesson in oral or in written composition, or in both, special lessons in composition are also given. In these lessons, the pupil is led to see clearly, before he is required to express his thoughts in writing.

Special attention is given to letter-writing and to business forms. Care has been taken to make this part of the work practical.

Thanks are returned to the several publishers who have kindly permitted selections from their publications to be used. Particular acknowledgments are offered to Messrs. Houghton, Mifflin, & Co. for permission, by special arrangement, to use selections from the works of Longfellow, Whittier, and Lucy Larcom.

M. F. H.

C

ti

a

p

re

h

g

w

se

 \mathbf{fr}

se

re

w

no

va

iv

pupils to to habits

upil. As nost, care ossible to

rs wrong he pupil

believed n. The rom the

written are also before

usiness e work

b have used. ghton, to use Lucy

SUGGESTIONS TO TEACHERS.

T is not expected that the exact amount of work laid out in each lesson will be all that is required for every class. Such additional exercises should be given as the needs of the class may demand. Much of the work, particularly in composition, is meant to be suggestive merely. All school studies afford material for good work in composition. Whatever the pupil is interested in, whether it be a topic connected with his reading, geography, history, or some other lesson, will afford him a good subject for composition. Topics of local or of general interest will have a new meaning to the pupil if he writes about them.

Never ask a pupil to express a thought in writing until he sees clearly what he is trying to express. If one is trained from the first to express only those thoughts which are clearly seen, he will acquire greater accuracy of expression.

In dictation exercises, read each sentence slowly *once*, then require the class to write. Pupils must be trained not only to write correctly, but also to *hear* correctly.

Require all written work to be carefully done. Accept nothing but the pupil's best work.

The sentences in large type are to be used in developing the various subjects. The pupil should read these sentences from

SUGGESTIONS TO TEACHERS.

the book, and should answer orally such questions on them as may be asked. The questions in smaller type are for the use of the teacher, but they should not be followed too closely. The teacher should add such questions of her own as may be needed to make the subject clear. After the pupil has been led, by means of questions, to see the truth presented, he should, without assistance, write the exercise which follows.

2

X XV X

X

vi

them as the use of ely. The be needed a led, by ald, with-

LESSON

CONTENTS.

PART FIRST.

I.	The Sentence						PAGE
II.	Statements	•	•	•	•	•	I
III.	Ouestions	·	•		•	•	2
IV.	Names	•	•	•	•	·	3
v.	A Picture Lesson	·	•	•	•	•	4
VI.	How to Write Names .	•	•	•	•	•	6
VII.	Is and Are	•	•	•	•	•	7
VIII.	Review	•	•	•	•	•	8
IX.	The Word /	•	•	•	•	•	9
X.	Composition	•	•	•	•	•	10
XI.	Selection to be Memorized .	·	•	•	•	•	II
XII.	Was and Were	•	•	•	,	•	II
XIII.	Dictation Exercise	•	·	٠	•	•	I 2
XIV.	Review	•	•	•	•	•	13
XV.	Names of Cities and of Streets	•	•	·	•	·	13
XVI.	Composition	·	•	•	•	•	14
XVII.	Christian Names and Surnames	·	·	·	•	•	15
WIII.	A Picture Lesson	·	•	•	•	•	16
XIX.	How to Write Initials .	•	•	•	•	•	17
XX.	Selection to be Memorized .	·	•	•	•	•	18
XXI.	A Picture Lesson	•	•	٠	•	•	19
XXII.	The Words Uncle and Aunt	•	·	•	•	•	21
	and and onthe and Aunt	,	•	•	•	•	22
					vii		

4

LESSON						B De 1916 geleger - States	an degra a deve dan registerio.	· · · · · ·	-design and the second second second
XXIII. Mr. and	Mrs.								PAGE
XXIV. Compositi		•	•	•	•	•	•	• •	23
XXV. Names of		ave			•	•	• •	• •	24
XXVI. Written E	xereis	-uy3	•		•	•	• •	•	25
XXVII. Has and		•••	•		•	•	• •	•	26
XXVIII. Compositi		•	•		•	• •	•		26
XXIX. Words to I					•	•	•	,	28
XXX. A Picture	Story		04.		• •	•	•	•	29
XXXI. Review .		•	•			• •	•		31
XXXII. Selection to	o be N		orizo		•	•	•	~	32
XXXIII. Names of t	be Me	nthe		u.	•	•	•	•	33
XXXIV. The Season	ns .	ł	•••	•	•	•	•	•	34
XXXV. A Picture S		•	·	•	•	•	•	•	35
XXXVI. Song of the		· Pla	daa	•	•	•	•	•	36
XXXVII. How to Wr	ite Da	tec	ues	.*	•	•	•	•	37
XXXVIII. A Letter		103	•	•	•	•	•	•	38
XXXIX. Composition	• n .	•	•	*	•	•	•	•	39
XL. Addresses	•	•	•	•	•	•	0	•	39
XLI. Composition		•	•	•	•	•	•	•	41
XLII. The Comma		•	·	•	•	•	•		43
XLIII. The Comma		•	·	•	•	•	•	•	44
XLIV. Dictation Ex			•	•	•	•	•	•	45
XLV. A Picture St			•	•	•	•	•	•	46
XLVI. Quotation M		•	•	•	•	•	,	•	48
XLVII. Quotations	an Ko	•	•	•	•	•	•	°.	48
XLVIII. Composition	•	•	•	•	•	•	•	•	49
XLIX. Contractions		•	•	•	3	•	•	•	51
L. Dictation Ex		•	•	•	•	•	ø	•	51
LI. Composition	-		•	•	•	•	•		53
LII. Review,	•	•	•	•	•	•	•		53
	•	•	٠	*	•	•	•		55

I

1 L: L: L: L:

LX

viii

PAGE

.

.

.

.

.

•

•

•

•

•

.

•

•

ANI SECOND.	PART	SECOND.
-------------	------	---------

LESSON					
1.11	I. The Two Parts of a Statemer				
LIV	/ Namu		•	•	•
LA		•			•
LV	When to Use Capital Letters	•	;	•	•
LVI	IN A AT AN A		•	·	•
LVIII		•	•	•	•
LIX	. Words Derived from Proper N . A Picture Story	lanes		•	•
LX	A Picture Story	·	•		
LXI		•	•	•	
LXII		•	•		•
	and mean More than i	One	•	•	
	Names that Mean More than	One	– Co	ntinue	el.
LXIV.	Names that Change F or Fe t Review.	o Ves			
LXV.	• • • • •	•		•	
LXVI.	composition	•	•	•	
LXVI.	Plural Forms of Names ending	in Y	•	•	
LXVII.	Other Plural Forms		•		
	A Picture Lesson		•		
LXIX.	Review .	•			
LXX.	Composition				
LXXI.	Words that Denote Possession				
LXXH.	Possessive Forms of Plural Nour	is en/	ling	in C	
LXXIII.	1 ossessive Forms of Plural Nouns	not e	nding	r in . 9	•
LXXIV.	A Picture Lesson .			,	•
LXXV.	Study of Selection		•	•	•
LXXVI.	Dictation Exercise		•	•	•
XXVII.	Words Used for Nouns		•	•	•
				•	

ix

LESSON						
LXXVIII	. Words that Describe					PAGE
LXXIX		•	U)	۰		. 89
LXXX	-	•	•	•	•	90
LXXXI	. This and That	•	•	•	•	91
LXXXII	• •	•	•	·	•	93
LXXXIII	Composition	•	•	•	•	94
LXXXIV		•	•	•	•	96
LXXXV.		•	•	•	•	97
LXXXVI.	and that had the	•	•	•	•	98
LXXXVII.	Singular and Plural Forms of V		•	•	•	100
LXXXVIII.	Balan and Fiular Forms of	verbs	•	•	•	101
LXXXIX.	Compositi	•	•	٥	0	103
XC.	Words that Show <i>How</i>	•	•	۰	٥	104
XCI.	•	۰	ç	•	Ð	104
XCII.	words that blow when	۰	•	•	•	106
XCIII.	Composition	•	•	•	,	107
XCIV.	•	•	•	•	•	108
XCV.	A Picture Story	•	•	•	•	109
XCVI.	Review	•	•	•	•	111
XCVII.	Words that Show Relation .	•	•	•	0	112
XCVIII.		• -	•	•	,	113
XCIX.	Nominative Forms of Pronouns	·	•	•	•	115
C.	Objective Forms of Pronouns	•	•	٠	•	116
CI.	Possessive Forms of Pronouns Dictation Exercise	•	•	•	•	117
CII.		•	•	•	•	118
CIII.	Words after Is and Was .	•	,	a	•	119
CIV.	Composition	•		•	e	120
	Words that Connect			•	•	121
Uv.	A Picture Lesson					123

C.

C C CX

X

-1

	the manufacture of the second	Anno anterios anno an								xi
	PAGE	LESSON								
•	89	CVI.	Composition .							PAGE
•	90	CVII.		•	•	•	•	•	•	124
•	91	CVIII.		•	•	•	•	•	•	124
•	93	CIX.		•	•	•	•	•	•	126
•	94	CX.	Review	•	•	•	•	·	•	127
	96	CXI.	· · ·	•	•	•	•	•	•	128
•	97	· CXII.	The Heading .	•	•	•	•	•	•	131
•	98	CXIII,	The Salutation	•	•	•	•	•	•	133
	100	CXIV,	The Conclusion	•	•	•	•	•	•	136
	101	CXV.	The Address	•	•	•	•			137
•	103	CXVI.	The Body of a Letter	•	•	•	•	•		140
0	104	CXVII.	The Supervisit	•	•	•	• `			143
e	104	CXVIII,	The Superscription . A Business Letter .	•	•	•		•		145
	106	CXIX.		•	•	•		•	•	147
,	107	CXX.	Letters Ordering Periodi	icals	•	•	•	•		148
	108	CXXI.	Change of Address	•	•	•				148
•	109	CXXII.	Exercises in Composition	1	•	•	•	•		149
	111	CXXIII.	Study of Selection .	•	•	•	0			152
,	112	CAAIII.	Composition	•	•					156
	113		List of Abbreviations	•	•	•	•		,	157
	115	•	Index	•	•	•				159
	116	5							·	159
	117									
	117									
	119	100								
	120	2								


121 123

•

ĸ

.

•



PART FIRST.

FOR THIRD YEAR PRIMARY.

LESSON I.

THE SENTENCE.

Tell something about your book. Tell something about your pencil. Tell something about your desk.

Think of some object at your home. Tell something about the object. Think of something that you saw on your way to school. Tell what you saw.

Tell what you think about the weather to-day. Ask something that you would like to know about the weather to-morrow.

When you use words to express a thought, you make a sentence; as, -

1. The table stands in the corner.

2. Has the table a drawer?

Read the sentences. What is the first sentence about? What is the second sentence about?

Make a sentence about birds; about a dog; about a knife; about roses; about the sun.

WRITTEN EXERCISE.

Copy these sentences. Write your very best : ---

amouse Vanah

LESSON II.

STATEMENTS.

- 1. The river is deep.
- 2. The robin has flown away.

3. Henry has a new ball.

About what does the first sentence tell something? What is told about it?

About what does the second sentence tell something? What is told about it?

About whom does the third sentence tell something?

Give a sentence telling something about your hat. Give a sentence telling what you like to do. Give a sentence that will tell your age. Give one that will tell where you live.

an

do

A sentence that tells or star ~ something is called a statement.

With what kind of letter does the first statement in this lesson begin? the second statement? the third statement?

2

QUESTIONS.

What mark is placed after the first statement? after the second statement? after the third statement?

A statement should begin with a capital letter.

A period should be placed after every complete statement; thus, ---

wind blows the leaves

WRITTEN EXERCISE.

- 1. Write a statement about a dog.
- 2. Write a statement about a fish.
- 3. Write a statement about oranges.
- 4. Write a statement about a rose.
- 5. Write a statement about a boy.

LESSON III.

QUESTIONS.

1. The horses ran away. 3. Did they run far?

2. What made the horses run? 4. Was any one hurt?

What is the first sentence about? What is said about the horses? What is the second sentence about? Does the second sentence tell anything about the horses? What does it do?

What does the third sentence do? What does the fourth sentence do?

Ask something about a watch; about a kite; about a butterfly. What is a sentence that asks something called?

hat is told

TATAN

hat is told

live a senat will tell

nent. this lesson

With what kind of letter does the first question begin? the second question? the third question?

What mark is placed after the first question? after the second question? after the third question?

The mark ? is called an interrogation point.

A question should begin with a capital letter.

An interrogation point should be placed at the end of a question; thus, —

more avina to rider

WRITTEN EXERCISE.

- I. Write a question about a house.
- 2. Write a question about a girl.
- 3. Write a question about the cars.
- 4. Write a question about the wind.
- 5. Write a question about trees.

LESSON IV.

NAMES.

All persons and things have names by which tney are known. What is your name? What is your father's name? Mention the name of some great man of whom you have heard. Tell the name of some place that you have visited. What is the name of the river nearest your home? Name five objects that you see in your schoolroom. Give the names of two kinds of flowers; of two kinds of trees; of two animals; of two parts of a house; of two pieces of furniture. the second

the second

end of a

9----

nown.

we heard.

of trees; of ture.

NAMES.

WRITTEN EXERCISES.

I.

Write in columns the names of -

- I. Five things that you eat.
- 2. Five things that you wear.
- 3. Five things that you play with.
- 4. Five things that you saw on your way to school.

11.

Write the names of -

- 1. Two trees used for shade.
- 2. Two animals used for food.
- 3. Two things made of iron.
- 4. Two things that grow in the fields.
- 5. Two things that are found in the earth.
- 6. Two things that you see in the sky.

III.

Use these names in statements : ---

coat,	tree,
hat,	apple,

knife, kite.

Example. - My coat is warm.

IV.


Use these names in questions :--

ball,	dog,	rabbit,
horse,	top,	drum.

Example. - Is your ball hard?

LESSON V.

A PICTURE LESSON.



na

kii

of

What are these children playing? Which boy is the captain? What has he for a gun?

How many children are marching together in the second row? What has the little girl over her shoulder? What have the boys over their shoulders?

How many children are there in the last row? What is the boy carrying? What does the girl carry?

What music do you think the children are keeping step to?

Look at the picture carefully, then write answers to the questions above. Make each answer a complete statement.

PLAYING SOLDIER.

HOW TO WRITE NAMES.

LESSON VI.

HOW TO WRITE NAMES.

- 1. Charles Adams is skating.
- 2. Where is George Moore going?
- 3. Will you go, Alice?

Read the sentences above. Which words in these sentences are names? Tell what each is the name of.

What boy's name do you find in the first sentence? With what kind of letter does his first name begin? His last name?

What girl's name do you see in the sentences? With what kind of letter does that name begin?

Copy the names in the sentences.

Write your name. Write the name of a child in your class.

Each word in the name of a person should begin with a capital letter.

DICTATION EXERCISE.*

- I. Do you go home to dinner?
- 2. He gave the picture to Henry Brown.
- 3. Fanny and Ruth are coming.
- 4. Where is my hat?
- 5. May Fred go home with me?

* To the Teacher. - Read each sentence slowly once, then have pupils write it.



e captain?

ie second /hat have

nat is the

tep to? the ques-

LESSON VII.

IS AND ARE.

- **1**. Herbert is in the house.
- 2. Herbert and Alfred are in the house.
- **3**. My pencil is dull.
- 4. Those pencils are sharp.

Who is spoken of in the first statement? Who are spoken of in the second statement?

tei

aft

ar

In which of the two statements do we use is ? In which do we use are? Why do we use is in the first statement and are in the second statement?

What is the third statement about? How many pencils are spoken of?

What is the fourth statement about?

Tell whether we use is or are in stating something about one pencil.

What word is used instead of *is* in speaking of more than one pencil?

Look again at the sentences given in this lesson, and tell when we use *is*. Tell when we use *are*.

WRITTEN EXERCISE.

Copy the following sentences, and fill the blanks with is or are. Be careful to use is in statements about one, and are in statements about more than one : —

- 1. The bird in the cage. 3. The boys happy.
- Clarence my friend. 4. The sweet apples ripe.
 The bell ringing.

REVIEW.

LESSON VIII.

REVIEW.

Use is in a statement about a sled; about a hat. Use is in a question about a horse; about a carriage. Use are in a statement about the trees; about two girls. Use are in a question about the cars; about the clouds. When should you use is? When should you use are? What is a sentence that states something called? What is a sentence that asks something called? What mark should be placed after a statement? What mark should be placed after a question?

WRITTEN EXERCISE.

Copy the following sentences, and fill the blanks with is or are: _

- I. The birds singing.
- 2. ---- your knife sharp?
- 3. Alice and Bertha going?
- 4. The soldiers marching.
- 5. My hat ---- torn.
- 6. Papa at home.
- 7. Papa and Mamma at home.
- 8. your brother here?
- 9. your sisters here?
- 10. These books ---- new.

ie.

poken of in

which do we 1 *are* in the

are spoken

t one pencil. re than one

d tell when

with is or and are in

happy. s —— ripe.

LESSON IX.

THE WORD I.

- 1. My name is James Gray.
- 2. I live in the city.
- 3. Willie and I are playmates.

ac

H best

C

4. Willie is larger than I am.

What name do you see in the first sentence? With what kind of letter does the word *James* begin? What is the first letter of James's last name? What kind of letter is that?

When you speak of yourself, do you use your own name? What word do you use instead of your own name?

Who is supposed to speak in the first sentence?

What word is used instead of James's name in the second sentence? in the third sentence? in the fourth sentence? With what kind of letter is I written in those sentences?

When you write your name, with what kind of letter should you begin each word in it? When you write the word I instead of your name, what kind of letter should you use?

Copy the following sentences : -

SELECTION TO BE MEMORIZED.

LESSON X.

COMPOSITION.

Write answers to the following questions. Make each answer a complete statement : —

Ι.	What is your name?	3. Where do you live?
2.	How old are you?	4. What is your father'

ou? 4. What is your father's name? 5. Who is your teacher?

11

LESSON XI.

SELECTION TO BE MEMORIZED.

Do your best, your very best, And do it every day_ the bous and little air hat is the wisest wa

How can you do your best at home?* How can you do your best at school? How often should you do your best?

Copy the lines above, and commit them to memory.

* Pupils should answer these questions orally, in complete sentences.

what kind of er of James's

ame? What

second sen-With what

r should you tead of your

LESSON XII.

WAS AND WERE.

- 1. Agnes was in the garden.
- 2. Agnes and Alice were in the garden.
- з. The bird was shy.
- 4. The birds were shy.

Who is spoken of in the first sentence? Who are spoken of in the second sentence? In which sentence is was used? What word is used instead of was in the second sentence? Why is was used in the first sentence and were in the second sentence?

What is the third sentence about? How many birds are spoken of? Tell whether we use *was* or *were* to state something about one bird.

U

U

U

U

U

W W

name

С

was

Men

What is the fourth sentence about? What word is used instead of *was* in stating something about the birds?

In which of the sentences above is *was* used? How many things are spoken of in each of those sentences? What word do we use instead of *was* when we speak of more than one?

WRITTEN EXERCISE.

Copy the following sentences, and fill the blanks with was or were: —

- 1. Carlo lonesome. 3. those marbles yours?
- Fred and Harry away. 4. The snow flying.
 Our hands cold.

REVIEW.

LESSON XIII.

DICTATION EXERCISE.

- I. I walked with Kitty White.
- 2. Did you see my brother?
- 3. Have you been to the woods?
- 4. Did you find any flowers?
- 5. Did you hear the birds sing?

LESSON XIV.

REVIEW.

ORAL.

Use is in asking a question about an animal; about a flower. Use are in making a statement about yourself and a playmate. Mention yourself last.

Use *was* in asking a question about a river; about the wind. Use *were* in asking a question about the stars. Use *were* in making a statement about two boys. When should you use *was*? When should you use *were*? With what kind of a letter should you begin each word in your name? How should you write the word *I*?

WRITTEN EXERCISE.

Copy the following sentences, and fill the blanks with is, are, was, or were: -

- 1. The boy waiting for the basket.
- 2. The leaves —— falling.

rden.

ooken of in the What word is is was used in

rds are spoken hing about one

is used instead

ow many things ord do we use

with was or

arbles yours ? — flying.

- 3. Harry ---- going to the post-office.
- 4. Harry and James ---- going to the post-office.
- 5. —— that a honey-bee?
- 6. The snow very deep.
- 7. The snow-drifts ---- high.
- 8. —— the horses afraid?
- 9. Helen and I ---- going to ride.
- 10. We ---- not afraid of the cold.

LESSON XV.

NAMES OF CITIES AND OF STREETS.

- 1. Harry Graham lives in Quebec.
- 2. He lives in Garden Street.
- 3. My cousin lives in Port Hope.

What does the first statement tell? What is the name of the city in which Harry lives? With what kind of letter does the word *Quebec* begin? Copy the word *Quebec*.

What does the second statement tell? With what kind of letter does the word *Garden* begin? With what kind of letter does the word *street* begin? Copy the name of the street in which Harry lives.

What city is mentioned in the third statement? How many words are there in the name of that city? With what kind of letter does each word in the name begin? Write *Port Hope*.

W a com In live? home

l

I,

2. 3.

are

4.

COMPOSITION.

e. e post-office. Copy the following names, and tell what each is the name of : --

Clawa, Montreal, Taranta,

Wellington Street, Victoria Square, Ming Street.

15

Hochelaga, Frontenac Streel,

EXERCISE II.

1. Write the name of the city or town in which you live.

2. Write the names of the leading business streets in your place.

3. Write the names of three streets in your city or town, which are desirable for residence.

4. Write the name of the largest city that you have visited.

LESSON XVI.

COMPOSITION.

Write answers to the following questions. Make each answer a complete statement : ---

In what city or town is your home? In what street do you live? What school do you attend? How far is it from your home to the school? Do you walk or ride to school?

rs.

c.

ame of the city the word Quebec

nd of letter does the word street es.

ow many words letter does each

LESSON XVII.

CHRISTIAN NAMES AND SURNAMES.

1. That boy is Charles Taylor.

2. His brother's name is Henry Arthur Taylor.

3. He has a sister named Edith Taylor.

4. John Henry Taylor is their father.

What is the name of the boy spoken of in the first statement? Whose name is given in the second statement? What is the last name of both boys?

What girl is mentioned in the third statement? What is her last name? Who is spoken of in the last statement? Who is John Henry Taylor? How does it happen that all the persons mentioned in the sentences have the same last name?

What is your last name? What is your father's last name? Which part of your name belongs to your parents and to your brothers and sisters, as well as to yourself?

The name that belongs to all members of the same family is called the family name or surname.

Tell the first name of each of the boys mentioned above. Why are their first names not alike? Who gave them these names?

The part of a name given to a child by its parents is called the **Christian name**. The Christian name is sometimes made up of two words.

What Christian name do you see in the first sentence? What one in the second sentence? What one in the third sentence? What one in the fourth sentence?

What surname do you find in the sentences?

With what kind of letter should each word in a name begin?

V Wh F thir V V V

ac

A PICTURE LESSON.

17

WRITTEN EXERCISE.

Write answers to the following questions. Make each answer a complete statement : --

- 1. What is your father's surname?
- 2. What was your mother's surname before she was married?
- 3. What are the surnames of five families that live near you?
- 4. What is your father's Christian name?
- 5. What is your mother's Christian name?
- 6. What is your full name?

LESSON XVIII.

A PICTURE LESSON.



What is this little boy doing? What are the goats drawing? What kind of wagon is it? Why does not the boy ride? How can such a small boy manage two goats? Who do you think harnesses them?

What do you think the boy carries in his wagon?

Write answers to these questions. Make each answer a complete statement.

.

Taylor.

ement? Whose t name of both

Vhat is her last Who is John sons mentioned

name? Which ar brothers and

family is called

bove. Why are es? ts is called the made up of two

ice? What one ice? What one

: begin?

LESSON XIX.

HOW TO WRITE INITIALS."

- 1. My father's name is James Richard Wilson.
- 2. He writes his name James R. Wilson.

3. My uncle's name is Charles Henry Ford.

4. He writes his name C. H. Ford.

What does the first sentence tell? What does the second sentence tell? What does R stand for? What kind of letter is used? What mark is placed after the letter?

Whose name is given in the third sentence? Read the name.

What does the fourth sentence tell? What does C. stand for? What mark is placed after the letter C? What does H. stand for? What mark is placed after the letter H?

The first letter of a word is called its initial letter. What is the initial letter of the name *Richard*? of the name *Charles*? of the name *Henry*?

When, instead of a word in a name, you write the initial of that word, use a capital letter.

Place a period after each initial.

WRITTEN EXERCISE.

Copy these names, and, instead of the words in italics, write the initials of those words : —

> Example.- Edith Hart Carter. Edith H. Carter.

W WOOd

rain

C begi C

sente

SELECTION TO BE MEMORIZED.

Edith Hart Carter. Mary Elizabeth Watkins. Alice Carr Williams. Ellen Gertrude Lyon. Fanny Lee Robinson.

Frank *Richard* King. Charles *Frank* Sherwood. Ernest *Page* Dalton. *John* Howard Miller. *Arnold Brooks* Sanford.

EXERCISE II.

Write the full names of ten persons whom you know.
 Write each of those names as the owner writes it.

LESSON XX.

SELECTION TO BE MEMORIZED.

Read the following lines :--

What do happy birdies say, Flitting through the gloomy wood? "We must sing the gloom away — Sun or shadow, God is good."

M. M. D., in St. Nicholas.

What do the birdies say they must do when they are in the dark wood, without any sunshine?* What can little children do when it is rainy, or when they are unhappy?

Copy these lines. Notice the arrangement of the lines, and begin each line with a capital letter. Commit the lines to memory.

* To the Teacher. - The pupils should answer these questions orally, in complete sentences.

Wilson. n. Ford.

second sentence is used? What

ie name.

and for? What and for? What

What is the s? of the name

ite the initial

italics, write



From Harper's Young People.

pap she

wh

tl ir

a

na go

to

A PICTURE LESSON.

LESSON XXI.

A PICTURE LESSON.

What are this little girl and her dog doing? Where do you think they came from? Is the little girl's home in the city or in the country?

What time of the year is it? What shows you this? Is it a sunny or a cloudy day? How do you know?

What kind of dog is it — large or small, cross or goodnatured? Do you think that the little girl and the dog like to go out together?

Write answers to the questions.

II.

Write a story suggested by this picture. Call your story Going to Meet Papa. Call the little girl by some name that you like.

HINTS.

Where does this little girl live? What kind of home has she? What is her papa's business? Where does he work, and at what time in the day does he come home?

What kind of day was it when the little girl w_nt to meet her papa? What did she take with her? What did she do when she saw her papa? What did Carlo do?

LESSON XXII.

THE WORDS UNCLE AND AUNT.

I. Aunt Clara brought me a watch.

2. It was a present from Uncle George.

What is told in the first sentence? Who brought the watch? Copy the name Aunt Clara.

Read the second sentence. Who sent the watch? Copy the name Uncle George. With what kind of letter does the word uncle begin?

Give the name of one of your uncles. When you speak to your uncle, what do you call him? Write that name. Mention the name of one of your aunts. What do you call her? Write that name.

When you write the word *uncle*, or the word *aunt*, as part of a name, begin it with a capital letter.

WRITTEN EXERCISE.

Write about a visit to one of your aunts. Begin as follows : --

My Visit to Aunt ----'s.

Fill the blank with the name of your aunt.

- I. Tell where your aunt lives.
- 2. Tell when you visited her.
- 3. Tell what you did when you were there.

REVIEW EXERCISE.

Read these sentences, mention every word used as the name of anything, and tell what it is the name of : --

I.

2.

3

6

78

Ģ

IC

W befo: If Wha *M*

a ma

THE WORDS MR. AND MRS.

Example. - Church is the name of a building used for worship.

- I. This church is closed.
- 2. My hat was bought in Longueuil.
- 3. We spent our vacation at Aunt Fanny's.
- 4. We rode in Uncle John's new carriage.
- 5. The horses are afraid to cross the bridge.
- 6. Laura is learning to sew.
- 7. Herbert took the letter, and ran into the house.
- 8. Grace opened the window, and the little birds flew away.
- 9. Do you hear the bells?
- 10. The sun is shining.

LESSON XXIII.

MR. AND MRS.

Mister White. Mistress White. Mr. White. Mrs. (mis'sis) White.

I. Mr. White told his wife that he had bought a new horse.

2. Mrs. White asked whether the horse was gentle.

What man is spoken of in the first sentence? What letters are used before his surname? For what word is Mr. used?

If you were to speak to Mr. White's wife, what would you call her? What does *Mrs.* stand for? How is *Mrs.* pronounced?

Mr. and Mrs. are placed before the names of men and women as a mark of respect,

Сору

e name gin? to your ame of

int, as

zes : ----

ame of

Name the two words of which Mr. and Mrs. are the shortened forms. What letters are used instead of the word *Mister?* What letters are used instead of the word *Mistress?* What mark is placed after each?

When a word is shortened, it is said to be abbreviated. The shortened form of a word is called an abbreviation.

A period should be placed after an abbreviation,

DICTATION EXERCISE.

- I. Mr. Brown has a new house.
- 2. Mr. and Mrs. Brown live alone.
- 3. Mr. John I. Wood is a grocer.
- 4. Papa had a letter from Uncle Frank.
- 5. I am going to visit Aunt Laura.

LESSON XXIV.

COMPOSITION.

Read this story : --

THE LION AND THE MOUSE.

One day, as a lion lay sleeping, a mouse ran across his nose and woke him up. The lion laid his paw on the mouse, and was about to crush him. But the mouse begged so hard for his life that the lion let him go. Not long after, the lion was caught in a net laid by some hunters. He roared and struggled, but his struggles only fastened him more firmly in the net. Just then up came the little mouse. He went to work gnawing the ropes, and in a short time set the lion free. lic ha ne

th

w

ma

sent

NAMES OF THE DAYS.

shortened r? What is placed

The short-

What took place once when a lion was sleeping?* What did the lion do when he saw the mouse? Why did he let the mouse go? What happened to the lion afterward? How did the mouse repay the kindness of the lion?

WRITTEN EXERCISE.

Write the story of The Lion and the Mouse. First write the subject of the story, and then write the story in your own words.

LESSON XXV.

NAMES OF THE DAYS.

Monday.

Sunday.

ursday. day,

With what kind of letter does the name of each day begin? How many days are there in a week? Name the days of the week.

Copy the names of the days of the week.

* To the Teacher. — The pupils should answer these questions orally, in complete sentences.

† The pupils should read their stories to the class.

his nose use, and hard for lion was d strugin the co work

LESSON XXVI.

WRITTEN EXERCISE.

Write seven statements, telling in each one thing that you did on some day of last week; as, -

- I. Last Sunday I went to church.
- 2. I lost my knife on Monday.

EXERCISE II.

Write the names of the days, and opposite each write its abbreviation, as follows : ---

Sunday Sun.

Tuesday Tues. Friday Fri. Wednesday . . . Wed.

Monday Mon. Thursday . . . Thurs. Saturday Sat.

W

tł

fi

is

01

he

LESSON XXVII.

HAS AND HAVE.

- 1. A squirrel has sharp teeth.
- 2. Squirrels have sharp teeth.
- **3**. The boy has gone home.
- 4. The boys have gone home.

Read the first two sentences. What is the first statement about? What is said about the squirrel? What is the second statement about?

Which of these sentences states something about one thing? Which of them states something about more than one? Why is *has* used in the first statement and *have* in the second?

Read the third and fourth sentences. In which of these sentences is *has* used? Why? In which is *have* used? Why?

Change the following sentences, making each state something or ask something about more than one thing : --

- I. The book has a red cover.
- 2. The car has started.
- 3. Has the girl come?
- 4. A spider has eight legs.
- 5. Your friend has been here."
- 6. Has the clock stopped?

Example. - The books have red covers.

WRITTEN EXERCISE.

Copy the following sentences, and fill the blanks with has or have: -

- I. The cow horns.
- 2. The cow and the horse hoofs.
- 3. Carrie a new slate.
- 4. The girls —— learned a new song.
- 5. John and Frank been here.
- 6. Your mother gone to ride.
- 7. Uncle Edward come?
- 8. —— the men finished their work?
- 9. Emma —— lost her gloves.
- 10. The table ---- square corners,

you did

abbre-

ırs.

about? about?

LESSON XXVIII.

COMPOSITION.

Write something about your pets.* If you have pigeons, or a canary bird, or a dog, or a cat, or rabbits, write answers to the questions given on those subjects. But if you have none of the pets named in this lesson, write about the ones you have.

Write carefully, and be sure to begin every sentence with a capital letter.

I.

MY PIGEONS.

How many pigeons have you? Where do they stay? What kind of house do they live in? Where is it? What do they eat? Are they tame? Will they eat out of your hands, and light on your shoulders? How do the old pigeons teach the young ones to fly? What kind of noise do pigeons make?

II.

MY CANARY BIRD.

Have you a canary bird? How old is it? Of what color is it? What is its name? Who takes care of it? What do you do for it? What does it eat? How often does it take a bath? How does the bird answer when you talk to it? Where do you keep its cage? In what part of the day does it sing most? How does it sit when it sleeps?

* To the Teacher. — Before taking up this lesson, talk with the children about their pets. Find out what pets they have, and lead the pupils to tell about them. Then let each child write about his or her own pets.

The pupils should read their exercises to the class.

W co do tri

wh doe it k like litt

Ho Ho kee the

WORDS TO USE WITH YOU.

III.

OUR DOG.

Have you a large or a small dog? What is its name? Where does it sleep at night? Is it glad to see you when you come home from school? What makes you think so? How does it act when strangers come to the house? Has it any tricks? What are they?

IV.

OUR CAT.

What is your cat's name? Of what color is the cat? With what do you feed it? What food does it get for itself? How does it catch a mouse? What does it do with the mouse before it kills it? Does your cat stay in the house? Where does it like to lie best? What does it do when it is happy? Tell any little story about your cat.

v.

MY RABBITS.

How many rabbits have you? Where did you get them? How old are they? What do you call them? Where do you keep them? What do they like to eat? How did you tame them? How do they play with you?

LESSON XXIX.

WORDS TO USE WITH YOU.

- 1. Has John a pencil?
- 2. Have the boys pencils?

ns, or a wers to none of e. with a

What to they ds, and ch the ?

olor is nat do take a Where t sing

in about it them.

About whom is the first question asked? If you should speak to John, and ask him the question, what would you say?

Read the second question. What would you say if you were asking the boys that question?

Did you use *has* or *have* with *you* when it meant one person? When it meant more than one?

- 1. Where is John going?
- 2. Where are the boys going?

Change these questions. Do not speak about the boys, but speak to them. Write the questions that you would ask.

Did you use *is* or *are* in your first question? Which of those words did you use in your second question?

- 1. Where was John last night?
- 2. Where were the boys last night?

What would you say in asking John the first question? In asking the boys the second question? Did you use *was* or *were* with *you* in your first question? In your second question?

With the word you should we use has or have? is or are? was or were?

Use have, are, and were with the word you, whether it means one or more than one.

WRITTEN EXERCISE.

- 1. Write a statement, using you with have.
- 2. Write a statement, using you with are.
- 3. Write a statement, using you with were.
- 4. Write a question, using you with have.
- 5. Write a question, using you with are.
- 6. Write a question, using you with were.

30

kit Wł V you win

F

ŀ

st

speak to re asking ? When

speak to se words

n asking h you in

was or

ether it



Who are these boys? What is each boy doing? Whose kite is it? Who made the kite, and what did he draw on it? What must Frank do to make his kite go higher?

What building do you see in the picture? Whose home do you think it is? Who may be watching the kite from the window ?

Write answers to the questions.

LESSON XXXI.

REVIEW.

State something about ----

a chair,	bread,	birds,	a picture,	horses,
the street,	grass,	morning,	papers,	the fire.

What is a sentence that states something called? What mark should be placed at the close of a statement?

Think of something that you would like to know about a river. Ask three things about a river. Ask something about —

a boat,	a rat,		oranges,	the moon,
a house,	an owl,	ł	a violet,	the stars.

What is a sentence that asks something called? What mark should be placed after a question?

Write a statement about your school.

Write a question about your school.

WRITTEN EXERCISES.

I. Copy the following sentences, and fill the blanks with is, are, was, or were : ---

1. Ralph — a good writer.

2. You — a good speller.

- 3. —— the pony lome?
- 4. you going to school to-morrow?

5. My hat ---- too small.

6. You —— singing a new song.

7. — you in Broadway yesterday?

8. The girls — playing.

9. You — in the wrong street.

10. — your father at home?

Wi little

R

Co

l ask

SELECTION TO BE MEMORIZED.

II. Change these scattences, making each state something or ask something about more than one thing : ---

- 1. The robin is singing.
- 2. Was the boy at home?
- 3. Is the peach ripe?
- 4. The paper has not come.
- 5. The door was locked.
- 6. The car has started.
- 7. Has the plant dark green leaves?
- 8. The girl is making an apron.

LESSON XXXII.

SELECTION TO BE MEMORIZED.

Read these lines : --

Little hands, little heart, Keep them pure and white, Fit for heavenly errands, And the angels' sight.

SUSAN COOLIDGE, in St. Nicholas.

33

Will little hands be *pure* and *white* if they strike in anger? Will little hearts be *pure* and *white* if their owners say naughty words?

Copy the lines, and commit them to memory.

ses, fire.

k should

er. Ask

100n, ars.

should

s, are,

LESSON XXXIII.

NAMES OF THE MONTHS.

34

menna

With what kind of letter does the name of each month begin? Name the spring months; the summer months; the autumn months; the winter months.

I.

Copy the names of the months.

II.

- 1. Write the names of the spring months.
- 2. Write the names of the summer months.
- 3. Write the names of the autumn months.
- 4. Write the names of the winter months.

5. Write the name of the month you like best, and tell why you like it best.

Wh you bec V the of t

1. 1

2. 1

3. I

4. \

ally b

THE SEASONS.

35

Learn these abbreviations of the names of the months : ---

January Jan.	July * Jul.
February Feb.	August Aug.
March* Mar.	September Sept.
April* Apr.	October Oct.
May *	November Nov.
June*Jun.	December Dec.

LESSON XXXIV.

THE SEASONS.

What flowers blossom in spring? † What do you see on fruit-trees? What do the birds do in spring?

What kind of weather do we have in summer? What insects do you see flying about? What fruits ripen in the summer months?

What are the colors of the leaves in the early part of autumn? What becomes of the leaves later? What does the farmer harvest in autumn?

What kind of weather do we have in winter? What sometimes covers the ground? Why are the little streams said to be asleep? Name some of the winter sports.

WRITTEN EXERCISE.

Write answers to the following questions. Begin the words spring, summer, outumn, and winter with small letters : —

- 1. What three signs of spring have you noticed?
- 2. What ripe fruits have you seen in the summer months?
- 3. What insects have you heard chirp in autumn?
- 4. What have you noticed about the length of the days in winter?


* May is never abbreviated; and March, April, June, and July should generally be written in full.

+ Pupils should answer these questions orally, in complete statements.

n? months;

ber,

ell why



A LITTLE ARTIST.

What is the little artist doing? Upon what is he drawing a picture? Whose picture is he drawing?

Describe the little girl, and tell where she is sitting. How is the larger boy helping about the picture? What kind of picture do you think it will be?

81

hav wor (me

ca

SONG OF THE GRASS BLADES.

37

Write a story about these children. Give them names, and call them by those names. Tell —

Who they are; Where they live; What they do for amusement; What led the boy to draw the little girl's picture.

LESSON XXXVI.

SONG OF THE GRASS BLADES.

"Peeping, peeping, here and there, In lawns and meadows everywhere, Coming up to find the spring, And hear the robin redbreast sing; Creeping under children's feet, Glancing at the violets sweet, Growing into tiny bowers, For the dainty meadow flowers:— We are small, but think a minute Of a world with no grass in it!"

At what time of the year does the grass come up?

What is meant by the grass blades' *peeping* here and there? Where have you seen the grass blades come up? Do you like to think of a world with no grass in it?

Copy the Song of the Grass Blades, and commit it to memory.

awing a

LESSON XXXVII.

HOW TO WRITE DATES.

1. Sir John A. Macdonald was Prime Minister of Canada.

2. He was born in Glasgow, January 11, 1815.

3. He died June 6, 1891.

Read the sentences. Who was Sir John A. Macdonald?

In what month was he born? On what day of the month? In what year?

In what year did he die? How do you know, from the third sentence, on what day of the month he died? How is the day of the month written? How is the year written? What mark separates the figures which tell the day of the month from those which give the year?

In the dates above, 11 and 6 are abbreviations of eleventh and sixth. These dates should be read not January eleven and June six; but January eleventh and June sixth.

Read the following dates :----

October 12, 1834. December 20, 1620. September 3, 1808. July 4, 1776. February 22, 1732. January 1, 1878. June 17, 1800. May 30, 1887. par slat E they

V T B pag U live,

COMPOSITION.

WRITTEN EXERCISE.

Copy the following sentences, and fill the blanks : --

- 1. This letter was written May 4, 1880.
- 2. Next Christmas will be December 25, 18-
- 3. School began September 1, 18-.
- 4. I was born —, —,
- 5. To-day is ----, ----.

LESSON XXXVIII.

A LETTER.

Copy the letter on the $n_{i}x^{i}$ page. Notice how the different parts are arranged, and place them in the same way on your slate or paper.

Be careful to use capital letters and marks of punctuation as they are used in the letter given.

LESSON XXXIX.

COMPOSITION.

Write a letter to one of your playmates. Tell about something that you have at home. Begin and close your letter like the model given on the next page.

Use in your letter the name of the city or town in which you live, your own name, and the name of one of your friends.

ister of

315.

In what

third senay of the arates the give the

enth and and June

Albany, New York, October 14. 1884 Dear Mellie Chave two little kittens Their names are Buff and Gold. Cuff follows me wherever Jao When I sit down she climbs into mu lah and hurs softhy. Gold is alraid to come without an invitation. She rubs against mu feet, and looks up into my face longingly. Then Isar, Come. Gold I and she jumps into my lah, and curls down by Buff. Will not you come and see my kitties? Your firend. Emily Hall:

res

40

ADDRESSES.

41

LESSON XL.

ADDRESSES.

The Address of a person is made up of his name and his residence; as ---

1. Stamp Master Walter 6. King 60 Victoria St .. Valleyfield, Que.

2. Stamp Miss Margaret S. Barton, Cornwall. Stormont Co., Ont.

le; 184.

ms. d. no. no. not

me,

V

ny

Ŋ

When the words *street*, *avenue*, and *county* occur in addresses, they are usually abbreviated, as follows: —

Street	•		•	St.
Avenue				Av.
County				Co.

NOTE. --- Sometimes the name of the state is abbreviated also. But unless the name of the state is long, it is better to write it in full.

Read the first address in this lesson. Whose address is it? What word is placed before Walter's name? In what street does Walter live? What is the number of his house? In what city does he live? In what state?

Read the second address. What word is placed before Margaret Barton's name? What does the second line of the address tell? What does the third line tell? Why is a period placed after Co? What does the fourth line tell? What mark is placed after the first, the second, and the third line? What mark is placed after the last line?

ea

Ju

Gi wi

ta

ca

bo

hii

bec

Alv eas

If you were writing your mother's address on an envelope, what would you place before her name? If you were writing your father's address, what would you place before his name?

WRITTEN EXERCISE.

1. Draw on your slate two figures, each of the shape and size of an envelope. Make each figure about 5½ inches long, and 3¼ inches wide. Or, lay an envelope on your slate, and mark around it.

2. Copy, in those figures, the two addresses given at the head of this lesson. In each, write the first line of the address near the middle of the figure, and be careful to place the other lines just as they are placed in the models given. Use commas and periods as they are used in the addresses given.

3. Mark the place for the postage-stamp.

COMPOSITION.

EXERCISE II.

1. Write your own address as it should be written on an envelope. Write your real name, not your pet name.

2. Write the address of your father or of your guardian.

3. Write the addresses of five of your playmates.

LESSON XLI.

COMPOSITION.*

Write letters from the hints given below. Begin and close each letter like the model given on page 40.

HINTS FOR LETTERS.

I.

JULIAN TO LOUIS.

If to-morrow is a pleasant day, Willis and Julian are going to take their tent and camp out in the Maple Grove. They would like to have Louis go with them. Willis will carry their dinner in his father's old knapsack. Julian will take along his new book, "Hans Brinker."

Will Louis please take his bow and arrow with him ?

LOUIS TO JULIAN.

11.

Louis would like nothing better than to camp out with Julian and Willis. He will go, and will take his bow and arrow with him. His mother has promised to give him a nice lunch, to put into Willis's knapsack.

dresses,

unless the

? What ter live ? ve? In

Aargaret What hat does second,

e, what father's

nd size g, and mark

e head s near r lines as and

^{*} To the Teacher. — Pupils should write letters as often as once a week, until they become so familiar with the proper form of a letter that they use it unconsciously. Always suggest to the pupil a subject that will interest him, so that he may write easily and naturally.

RUTH TO BERTHA.

III.

So warm to-day that Ruth went to look at her pansy-bed. Found the snow all gone, and the pansies in blossom. Sends some pansies to Bertha by Frank.

IV.

BERTHA TO RUTH.

Thanks Ruth for the pansies. Thinks they are beautiful. Has put them into her little Japanese cup. Sends Ruth her last number of "St. Nicholas."

v.

Suppose that your uncle has sent you a book for a birthday present. Write a letter to your uncle, thanking him for the gift, and telling him how you like the book.

VI.

Write a letter to one of your playmates, and ask him or her to spend next Saturday afternoon with you. Tell your friend of something that you will do together, if he or she will come.

LESSON XLII.

THE COMMAND.

Give a command that you might use in speaking to a dog; as, Lie down.

Give a command that you might use in speaking to a person; as, Close the door.

Give a command about a ball; about a bell; about a chair.

lor

WO

Ple

par

THE COMMA.

Give a request that you might make of one of your playmates; as, Please hold my books.

What request might you make of your teacher? of one of your parents?

WRITTEN EXERCISE.

- 1. Copy these commands and requests : --
 - I. Lay the book on the table-
 - 2. Ring the bell softly.
 - 3. Go with your friends.
 - 4. Wear your warm coat.
 - 5. Please open the box.
 - 6. Bertha, please play for us.
 - 7. Form the habit of standing erect.

2. Write commands or requests, using in each, one of the following words: --

apples,	fire,	paper,	drum,	pictures,
water,	horses,	roses,	flag,	hats.

LESSON XLIII.

THE COMMA.

- 1. Papa, may I ride with you?
- 2. Your box, Ellen, is on the table.
- 3. Hang up your hat, Robert.

Read these sentences, and tell what each sentence does. Who is spoken to in the first sentence? What mark separates the word *Papa* from the rest of the sentence?

to look pansies

Thinks se cup.

irthday for the

or her friend

as, Lie

ion; as,

What is the name of the person spoken to in the second sentence? How many commas are used to separate the word *Ellen* from the rest of the sentence?

What is the name of the person spoken to in the third sentence? How is this name separated from the rest of the ...ntence?

When you speak to a person, you are said to address him.

The name of a person addressed should be separated from the rest of the sentence by a comma or commas.

WRITTEN EXERCISE.

Copy the following sentences. Insert commas where they are needed, and place the proper mark at the end of each sentence : —

- I. Look at this tree John
- 2. Mother will you go with us
- 3. Good-night Arthur

46

- 4. Hear the birds sing
- 5. Your book Carrie is very interesting
- 6. Walter where is the hammer

7. Did you have a pleasant walk Fanny

8. Be kind to the unfortunate

LESSON XLIV.

DICTATION EXERCISE.

- I. Good-morning, Charles.
- 2. Clara, where is your mother?
- 3. Please open the blinds, Harry.
- 4. Here is your paper, Mr. Hunt.
- 5. Wait, Edith, for your sister.





From Our Little Ones.

ntence? the rest

ntence?

arated

hey are nce:—

٢

LESSON XLV.

A PICTURE STORY.*

Who is this little girl? † What is she doing? What kind of home do you think she has? Write a story about her.

LESSON XLVI.

1. "Come and see the morning-glories," said Henry.

2. "Do they blossom every morning?" asked Ida.

3. "Yes," answered Henry.

4. "Let us count the blossoms," said Ida.

Whose words are repeated in the first sentence? Read the part of the sentence that tells what Henry said.

What question did Ida ask? Read her exact words.

When the exact words of a person are repeated by another, they are said to be quoted. The words repeated are called quotations.

What words are quoted in the second sentence? Notice the little marks that are placed before and after Ida's words. How are they made?

* To the Teacher. — Give additional exercises of this kind from time to time. For this purpose, select attractive pictures of artistic merit. Each picture should represent objects familiar to the child, and should in itself suggest some story.

† See page 47.

T are o R W word W othe

No tion i

I.

2. they 1. 2. 3. 4. moth

5.

6.

1. 2. time

QUOTATIONS.

The little marks [""] that enclose the exact words used by another are called quotation marks.

Read the third sentence. Why is yes enclosed by quotation marks? Whose words are repeated in the fourth sentence? Read Ida's words. What are the marks called that enclose her words?

When the exact words of a person are repeated by another, they should be enclosed by quotation marks.

NOTE. — In a later lesson, examples of quotations are given, in which the quotation is divided by other words.

WRITTEN EXERCISE.

1. Copy the four sentences at the head of this lesson.

2. Copy these sentences, and place quotation marks wherever they are needed: --

1. Here are your gloves, said Thomas.

2. Uncle George, please tell us a story, said Elsie.

3. How do cats walk so softly? asked Fred.

4. Because they have cushions on their feet, replied his mother.

5. Where shall we hang the hammock? asked the boys.

6. Under the old elm-tree, said Mrs. Wood.

LESSON XLVII.

QUOTATIONS.

1. George said to Robert, "Where is Bruno?"

2. Robert replied, "He was out by the barn a short time ago."

enry. la.

part of

they are s. he little are they

to time. e should y.

To whom did George speak? What did he say?

Read the second sentence. Whose words are repeated in this stence? What shows that the words are quoted?

What mark is placed before the quotation in each sentence? With what kind of letter does the first word of each quoted sentence begin?

A quoted sentence that gives the exact words of another should begin with a capital letter.

Copy the following story. Tell which of the sentences are quotations: —

THE FARMER AND THE STORK.

A farmer set a net in his field, to catch the cranes which came to feed on his corn. He caught several cranes, and with them a stork. The stork begged the farmer to let him go. He said, "I am not a wicked crane, but a poor, harmless stork." The farmer replied, "That may be true. But I have caught you with the cranes, and you must die with them."

What does this story teach about bad company? Tell the story in your own words.

DICTATION EXERCISE.

- I. Frank cried, "Throw me the rope."
- 2. "Here it is," said John.
- 3. "The bells are ringing," said Mrs. May.
- 4. "Look at this leaf," said Clara.
- 5. "Where did you find it?" asked the girls.

spa face J beg vex was

l the L wor

W W in I'

CONTRACTIONS.

LESSON XLVIII.

COMPOSITION.

Read this story : ---

THE CAT AND THE SPARROW.

A cat caught a sparrow and was about to eat it, when the sparrow said, "No gentleman eats till he has first washed his face."

The cat, struck with this remark, set the sparrow down, and began to wash his face. The spacrow then flew away. This vexed Tom, and he said, "As long as I live, I will eat first, and wash my face afterward."

Tell the story in your own words.

WRITTEN EXERCISE.

Write the story of The Cat and the Sparrow. First write the name of the story.

Do not forget to use the quotation ma. ' if you give the exact words of the cat and the sparrow.

LESSON XLIX.

CONTRACTIONS.

- 1. I've torn the book.
- 2. Don't be careless.

What does I've mean in the first sentence? Write I have. Write I've. What letters are in I have that are not in I've?

this ,

e? With sentence

another

nces are

s which nd with go. He stork." caught

story in

In writing I've, what do you place where the letters h and a are left out?

The mark ['] is called an apostrophe.

From what two words is *don't* made? Why is the apostrophe used? Words, like *I've* and *don't*, made from two words by omitting a letter or letters, are called contractions.

An apostrophe should be used in a contraction wherever a letter or letters are left out.

Mention the contractions in these sentences, tell from what words each is formed, and name the letters that are left out :--

> There's Fred. He's behind time. Isn't your brother coming ? They'll be here soon. I'm glad to see you. I'll try to solve the problem. He said 'twas a mistake. Doesn't your brother sing ? Wouldn't Paul come ? I can't read this letter. They're painting the house. It's a cold morning.

WRITTEN EXERCISE.

I. Copy the sentences above, writing the contracted words in full.

Example. — There is Fred.

2. Compose sentences containing the following contractions : -

it's,	I'll,	doesn't,	'twas,
I've,	he's,	there's,	I'm,
don't,	can't,	wouldn t,	they're.

COMPOSITION.

LESSON L.

DICTATION EXERCISE.

1. Don't walk so fast.

2. There's the car.

3. Isn't that your dog?

4. He's following us.

5. Doesn't the wind blow hard ?

6. Harry can't open the gate.

7. It's too heavy.

8. I'm learning to draw.

9. Wouldn't you like to see my drawings ?

10. They're in the next room.

LESSON LI.

COMPOSITION.

THE BROWN THRUSH.

I.

There's a merry brown thrush sitting up in the tree; "He's singing to me! he's singing to me!" And what does he say, little girl, little boy ? "Oh, the world's running over with joy! Don't you hear? Don't you see? Hush! look! in my tree. I'm as happy as happy can be;"

nd a are

e used? aitting a

herever

it words

in full.

ons : --

e.

II.

And the brown thrush keeps singing, "A nest do you see,
And five eggs hid by me in the juniper-tree ?
Don't meddle ! don't touch ! little girl, little boy,
Or the world will lose some of its joy:
Now I'm glad ! now I'm free !

And I always shall be, If you never bring sorrow to me."

111.

So the merry brown thrush sings away in the tree, To you and to me, to you and to me; And he sings all the day, little girl, little boy, "Oh, the world's running over with joy!

> But long it won't be, Don't you know? don't you see? Unless we are as good as can be."

> > LUCY LARCOM.

What is sitting in the tree? What is he doing? What does the thrush say in his song?

To whom does the thrush sing? What does he say to everybody? Name all the contractions in this poem, and tell for what each stands.

Write in your own words the story of The Brown Thrush.

54

4 sign

2

3

5 wri

REVIEW.

55

LESSON LII.

REVIEW.

I. Use these words in statements : --

dollar,	stars,	river,	blacksmith,
flag,	boy,	merchant,	garden.

2. Use the following words in questions :-

is,	was,	has,
are,	were,	have.

3. Write a command or a request about -

a horse,	your hat,	a fire,
a door,	your book,	the tea-table.

4. Write the names of the seasons of the year, and tell some sign of each scason.

5. Copy these abbreviations, and opposite each abbreviation write the word for which it is used: —

St.	Aug.	Jul.	Mon.
Av.	Sun.	Oct.	Mr.
Co.	Dec.	Sat.	Apr.
Jan.	Wed.	Feb.	Tues.
Fri.	Nov.	Mar.	Jun.
Sept.	Thurs.	Mrs.	

lo you

ody? it each

sh.

SUMMARY OF RULES.

NOTE. - The pupil should apply these rules in all written exercises.

56

1.5

Every sentence should begin with a capital letter. Each word in the name of a person should begin with a capital letter.

The word I should be written with a capital letter.

The name of a city or of a street should begin with a capital letter.

The names of the days of the week should begin with capital letters.

The names of the months should begin with capital letters.

The names of the seasons should begin with small letters.

A period should be placed after every complete statement and after every command.

An interrogation point should be placed after a question. A period should be placed after an abbreviatior. two

bel

Wł

su

is o

bei

The name of a person addressed should be separated from the rest of the sentence by a comma or commas.

When the exact words of a person are repeated, they should be enclosed by quotation marks.

An apostrophe should be used in a contraction, wherever a letter or letters are left out.

PART SECOND.

LESSON LIII.

THE TWO PARTS OF A STATEMENT.

1. Plants need sunshine.

2. Two trains crossed the bridge.

3. The bell is ringing.

What are spoken of in the first statement? What is said about plants? What are spoken of in the second statement? What is said about two trains?

What is spoken of in the third statement? What is said about the bell?

How many parts has each statement? What does one part show? What does the other part tell?

The part of a sentence that shows what is spoken of is called the subject.

The part of a sentence that tells something about the thing spoken of is called the **predicate**.

WRITTEN EXERCISE.

Copy the following statements, and draw a short vertical line bei een the subject and the predicate in each : --

n with er. n with

n with

capital

small

state-

estion.

parated nas. 1, they

erever

Example. - Oranges | grow in Florida.

I. Oranges grow in Florida.

2. The ground is covered with snow.

3. Walter is sweeping the walk.

4. Two little sparrows came to my window.

5. Emily gave the birds some crumbs.

6. This apple is hard.

7. Your pencil has a sharp point.

8. A small boy opened the gate.

9. The room has three windows.

10. The old clock stands in the hall.

LESSON LIV.

NAMES.

1. John harnessed the horse.

2. Flour is made into bread.

3. The robin is building a nest.

Tell what is spoken of in each statement, and what is said about the thing spoken of.

Point out each word used as a name, and tell what it is the name of. A word used as a name is called a noun.

Write scatences containing the following words used as nouns: —

table,	river,	lily,	barn,	grass,	
carpet,	pond,	potato,	post-office,	clouds,	

pr

лŝ

an

co

PROPER AND COMMON NAMES.

59

WRITTEN EXERCISE.

Write sentences containing the name of -

I. A flower.

2. A body of water.

3. An article of furniture.

4. A kind of grain.

5. A musical instrument.

6. A timepiece.

7. A vegetable used for food.

8. A building used for residence.

9. A building used for worship.

10. A material of which stoves are made.

Example. - The dandelion grows by the roadside.

LESSON LV.

PROPER AND COMMON NAMES.

Give the name of a boy; of a city; of a river.

A name that belongs to an individual person or thing is called a proper name; as, Frank, Charleston, Red River.

Give a name applied to animals of the same kind — to a class of animals; as, *cow*.

Give a name applied to each bird of some class; to each tree of some class; to each building of some class.

A name that all things of the same class have in common is called a common name; as, man, house, horse.

out the

ame of.

sed as

, IŞ,

house,	school,	boy,	Germany,
city,	Yale College,	Robert,	month,
London,	state,	girl,	January,
church,	Manitoba,	Helen,	day,
Trinity Church,	river,	country,	Tuesday.

With what kind of letters do the examples of common names begin? With what kind of letters do the examples of proper names begin?

Begin a proper name with a capital letter; as, James, Broadway.

When a proper name is made up of two or more words, each word should generally begin with a capital letter; as, *Three Rivers, Niagara Falls.*

WRITTEN EXERCISES.

I.

Copy these sentences, and draw lines under the words that name special persons or things: —

1. Oranges grow in Florida.

2. Edward is learning to play the flute.

3. Pierre Lemoine d'Iberville was brave and courageous.

4. Umbrellas were introduced into England from China.

5. Sir George E. Cartier was a great Canadian statesman.

6. Yellowstone Park contains some of the most wonderful geysers in the world.

7. Our friends are staying at the Holland House.

8. The concert was held in Queen's Hall.

9. Lake George is noted for its beautiful scenery,

poi

th

dre

Ab

Wa

61

II.

Tell some interesting fact about --

the city or town, the county, and the state, — in which you live.

Example. - Immense herds of cattle and sheep are raised in Texas.

LÉSSON LVI.

WHEN TO USE CAPITAL LETTERS.

I.

Tell which words in the following sentences are used as titles, and point out each title that is applied to an individual: ---

1. The boy was welcomed by aunts, uncles, and cousins.

2. He stood by Uncle William.

3. Cardinal Richelieu founded the company of One Hundred Associates in 1628.

4. Here are your slippers, Father.

5. Senator Brown made a speech.

6. Two generals were on the train.

7. General Wolfe was killed at the battle on the Plains of Abraham.

8. Sir J. O. Chapleau is Lieutenant-Governor of Quebec.

9. The Pope lives at Rome.

10. The eldest son of Queen Victoria is called the Prince of Wales.

or things ings : -

rmany, nth, nuary, 7, esday.

es begin? in? , *James*,

words, ter; as,

rds that

ous. ina. man. onderful

When a title is applied to an individual, or when it is used as part of a name, it should begin with a capital letter; as, —

The Mayor of Chicago, President Lincoln, Aunt Mildred.

II.

1. The Conservatives held a meeting last evening.

2. Mr. Brown is a Patron.

3. Parliament meets the first Monday in December.

What is *Conservatives* the name of? What is *Patron* the name of? What is *Parliament* the name of?

Begin with a capital letter the name of an association, of a political party, or of any special body of men; as, --

Royal Society,

62

Liberal,

Parliament.

of

as

eac

III.

Find in these sentences the name of a document of special importance, the name of an important event, and the title of a book : —

1. The law is contrary to the Constitution of the Dominion of Canada.

2. In November, 1837, the first battle of the Rebellion was fought at St. Denis.

3. Have you read "Tom Brown's School Days at Rugby"?

Begin with capital letters words naming particular things or events of special importance; as,—

The Confederation of the Provinces,

The Revolution.

DICTATION EXERCISE.

63

Begin with capital letters the important words in the title of a book, of a newspaper, or of any other composition; as, —

> Robinson Crusse, Harper's Young People, My Trip to the Mountains.

> > IV.

Mention in the following any name or title of God : ---

I. The Lord is my shepherd.

2. Remember now thy Creator in the days of thy youth.

Begin with a capital letter any name or title of God; as,-

Lord, Creator, Father, the Supreme Being.

Tell where capital letters are used in the following stanza : ---

"All things bright and beautiful, All creatures great and small, All things wise and wonderful, The Lord God made them all."

Begin with a capital letter every line of poetry.

WRITTEN EXERCISE.

Copy all the numbered sentences in this lesson, and tell why each capital letter is used.

LESSON LVII.

DICTATION EXERCISE.

- I. Alice is reading "Little Women."
- 2. All the Liberals voted against the bill.

en it is capital

red.

.

er. ame of?

tion, of nt.

impor-

minion

on was

by"?

things

ion.

3. The Natural Bridge is in Virginia.

64

10.

4. The meeting was opened by Mayor Green.

5. We shall attend St. Paul's Church.

6. How did you spend New Year's Day?

7. The Governor-General gave a public reception at Rideau Hall last Wednesday.

8. Why is the Confederation of the Provinces celebrated on the First of July?

9. The Pilgrims landed at Plymouth in December, 1620.

Howe'er it be, it seems to me,

'Tis only noble to be good.

Kind hearts are more than coronets,

And simple faith than Norman blood.

TENNYSON.

LESSON LVIII.

WORDS DERIVED FROM PROPER NAMES.

Read the following sentences, and give the meaning of each word printed in Italics : ---

I. We speak the English language.

2. He works in a Chinese laundry.

3. The woman bought a Japanese fan.

4. The British flag is respected abroad.

5. These table-cloths are made of Irish linen.

6. Have you ever seen a Mexican pony?

7. The *Canadian* winters are enlivened by many outdoor sports.

T kind E pro

> Use E R

> > R S

IC

Was

WORDS DERIVED FROM PROPER NAMES.

- 8. The German band will play at the exercises.
- 9. Robert Burns was a Scottish poet.
- 10. Do not be too quick to follow Oriental fashions.

The words in Italics are derived from proper names. With what kind of letter does each of those words begin?

Begin with a capital letter every word derived from a proper name.

WRITTEN EXERCISES.

1.

Use each of these words in a sentence : ---

English;	Mexican,	Italian,	German,
Russian,	French,	Irish,	African,
Roman,	Norwegian,	British,	Chinese,
Scottish,	Canadian,	American,	Alaskan.

II.

DICTATION EXERCISE.

- 1. He bought a Swiss watch.
- 2. Who wrote "The Barefoot Boy"?
- 3. The English sparrow is not a general favorite.
- 4. The schools were closed on Arbor Day.
- 5. Columbus made four voyages to the New World.
- 6. The Saskatchewan flows into Lake Winnipeg.
- 7. The Russian winter is long and cold.
- 8. Horses were introduced into Mexico by the Spaniards.
- 9. Defoe's best known work is "Robinson Crusoe."

10. America has furnished to the world the character of Washington.

Rideau ated on 20.

SON.

h word

utdoor

LESSON LIX.

A PICTURE STORY.



THE NEW PUPIL.

Write a story about "Hetty." Tell where she went one day; what she saw there; and how she was received.

yo the Giv sam

6. 7. shoi

REVIÉW.

LESSON LX.

REVIEW.

I.

Make a statement about —

your book, a chain, the clock, the window.

5.

a small boy, bright faces, cold weather, kind words.

How many parts has a sentence? What are these parts called? What is the office of each part?

What is a word used as a name called?

What is a name called that belongs to an individual person or thing? Give an example.

What is a name called that belongs to every person or thing of the same class? Give an example.

With what kind of letter should a proper name begin?

n.

Point out the nouns in these statements, and tell which are common names and which are proper names : ---

1. The basket was filled with grapes.

2. Valuable minerals are found in the Rocky Mountains.

3. A fisherman hastened along the beach.

4. The robin and the wren are flown.

Listen, my children, and you shall hear Of the midnight ride of Paul Revere.

6. I stood on the bridge at midnight.

7. My rambles soon led me to the church, which stood at a short distance from the village.

ent one

111.

Tell why each capital letter is used in the following : --

1. This chair was made by the Shakers.

-2. The tea-plant is cultivated in China.

3. Sir Walter Scott had a great affection for animals.

4. England is separated from France by the English Channel.

5. The Legislature will be in session on Monday evening.

6. The Governor has issued a Thanksgiving proclamation.

7. Charles is reading "The Old Curiosity Shop."

8. O Harry, see what I have found.

9. The chimney-piece is set round with Dutch tiles, representing scenes from Scripture.

10. On Alpine heights the love of God is shed; He paints the morning red, The flowerets white and blue,

And feeds them with his dew.

On Alpine heights a loving Father dwells.

IV.

Write statements containing ---

I. The name of a large city.

2. The name of a lake.

3. The name of a railroad.

4. The name of an express company.

5. The name of a hotel.

6. The name of a bank.

7. The name of a newspaper.

8. The name of a book.

COMPOSITION.

LESSON LXI.

COMPOSITION.

THE FOUR SUNBEAMS.

I.

Four little sunbeams came earthward one day, Shining and dancing along on their way,

Resolved that their course should be blest. "Let us try," they all whispered, "some kindness to do, Not seek our own pleasuring all the day through,

Then meet in the eve at the west."

II.

One sunbeam ran in at a low cottage door, And played "hide-and-seek" with a child on the floor, Till baby laughed loud in his glee, And chased with delight his strange playmate so bright, The little hands grasping in vain for the light That ever before them would flee.

III.

One crept to the couch where an invalid lay, And brought him a dream of the sweet summer day, Its bird-song and beauty and bloom; Till pain was forgotten and weary unrest,

And in fancy he roamed through the scenes he loved best, Far away from the dim, darkened room.

. hannel. ning. ation.

, repre-

IV.

One stole to the heart of a flower that was sad, And loved and caressed her until she was glad

And lifted her white face again, For love brings content to the lowliest lot, And finds something sweet in the dreariest spot, And lightens all labor and pain.

v.

And one, where a little blind girl sat alone Not sharing the mirth of her play-fellows, shone

On hands that were folded and pale, And kissed the poor eyes that had never known sight, That never would gaze on the beautiful light

Till angels had lifted the veil.

VI.

At last, when the shadows of evening were falling, And the sun, their great father, his children was calling,

Four sunbeams sped into the west. All said, "We have found that in seeking the pleasure Of others, we fill to the full our own measure," —

Then softly they sank to their rest.

M. K. B., in St. Nicholas.

What did the four little sunbeams resolve to do? What did the first sunbeam do? How did the second sunbeam amuse an invalid? What did the third sunbeam do to make a little flower happy? sor 1 ma

Do

ן sin call ע ע ע

> 1 2001

NAMES THAT MEAN MORE THAN ONE.

71

How did the fourth sunbeam show the little blind girl that he felt sorry for her?

What did all the little sunbeams say, when they went home at night? The parts into which a poem is divided are called stanzas. How many stanzas are in this poem?

Write in your own words the story of The Four Sunbeams. Do not forget to begin every new sentence with a capital letter.

LESSON LXII.

NAMES THAT MEAN MORE THAN ONE.

What do you say when you speak of more than one -

clock? book? slate? chair?

The form of a word used in speaking of one thing is called the singular form.

The form of a word used in speaking of more than one thing is called the plural form.

Write the words clock, book, slate, and chair.

Write the words that mean more than one *clock*, *book*, *slate*, and *chair*. What did you add to each word, to make it mean more than one?

Add s to the singular of most nouns, to form the plural.

WRITTEN EXERCISE.

Write sentences containing the plural forms of the following words : -

marble,	basket,	mile,	hat,
tree,	pailful,	hour,	coat,
bird,	cupful,	week,	paper,
car,	spoonful,	pencil,	flag.


ıt,


re

ling.

as.

py?







LESSON LXIII.

NAMES THAT MEAN MORE THAN ONE.

What do you say when you speak of more than one ---

dress? box? watch? dish?

Write the words that mean more than one *dress*, *box*, *watch*, and *dish*. What did you add to each word to make it mean more than one? Add s to each of the names above, and try to pronounce the words thus formed. Why is *es* instead of s added to each of these words?

When the singular ends in a sound that does not unite easily with the sound of s, some nouns add es to the singular, to form the plural.

WRITTEN EXERCISES.

Write sentences containing the plural forms of these names: -

church,	wish,	class,	match,
glass,	fox,	peach,	dish,
dress,	tax,	house,	watch,
brush,	grass,	bush,	-ditch.

Example. - There are five churches in the village.

NAMES THAT CHANGE F OR FE TO VES.

leaf, loaf, leaves, loaves,

, ves, knife, knives. m

Name the words in the foregoing list that mean one thing. Name the words that mean more than one.

Tell how the words are changed to make each mean more than one.

Some nouns ending in f or fe, change f or fe to ves, to form the plural.

WRITTEN EXERCISE.

Use the plural forms of these names in sentences : --

shelf,	half,	calf,	loaf,
wolf,	beef,	life,	sheaf,
leaf,	thief,	wife,	knife.

Example. — The shelves were filled with books.

LESSON LXIV.

REVIEW.

1. Read these statements, tell what is spoken of in each statement, and what is said about it : --

- 1. The birds were sitting on posts.
- 2. The farmer sold his calves.

3. A child bought two loaves of bread.

4. The taxes were paid.

- 5. George brought three pailfuls of water.
- 6. The leaves are green.
- 7. Two bridges were burned.
- 8. The trains were delayed.
- 9. Foxes have long bushy tails.
- 10. The thieves were sent to prison.

?

and *dish*. one? he words ords?

ot unite ingular,

mes:—

1,

•

2. Copy the numbered sentences, and use singular nouns for the plural nouns.

Make such other changes in the sentences as may be necessary.

Example. — The birds were sitting on posts. A bird was sitting on a post.

LESSON LXV.

COMPOSITION.

THE BOY AND THE WOLF.

A boy who was tending sheep ran to his neighbors and told them that a wolf was carrying off his lambs. The men left their work and went to help him, but found that no wolf had been there. The boy deceived them in this way several times.

At last, a wolf really came. The boy went again to the men, and begged them, with many tears, to come to the rescue of his flock. But they thought that he was in sport as before, and paid no attention to his cries and tears. So he lost his lambs.

b

d

a

1

01

What is this story about?* What was the boy doing? How did he amuse himself? What did his neighbors find when they came to help him?

What happened when a wolf really came?

What does this story teach?

WRITTEN EXERCISE.

Write in your own words the story of The Boy and the Wolf.

^{*} To the Teacher. - Pupils should answer these questions and write the story, without referring to their books.

PLURAL FORMS OF NAMES ENDING IN Y. 75

LESSON LXVI.

PLURAL FORM. OF NAMES ENDING IN Y.

Write the words -

lady,

cherry.

With what letter does each of these words end?

What word means more than one lady? more than one city? more than one cherry?

city,

Write the words that mean more than one *lady, city,* and *cherry.* • How did you change each word, to make it mean more than one?

Some nouns ending in y, change y to ies, to form the plural; as, fly, flies; city, cities; army, armies.

Write the words ----

day,

boy.

With what letter does each of these words end? What letter comes before y in day? in key? in boy?

key,

Write the words that mean more than one day, key, and boy. What did you add to each word?

When a noun ends in y, if a, e, or o comes before the y, add s to the singular, to form the plural; as, day, days; journey, journeys; toy, toys.

WRITTEN EXERCISE.

1. Copy the singular forms of the following words, and write opposite each name its plural form : --

Example. - Lily, lilies; valley, valleys.

ouns for

ecessary.

and told nen left volf had l times. he men, escue of ore, and lambs.

w did he elp him?

e Wolf.

he story,

lily, dais fly, mon	valley,	baby, pony, donkey,	body, city, duty,	
mon	. ,,	tidy,	lady.	
	-),	uuy,	lady.	

2. Write sentences containing the plural forms of the names above.

LESSON LXVII.

OTHER PLURAL FORMS.

What word means more than one ----

man ?	tooth ?	mouse ?	foot?
goose?	ox?	woman ?	child ?
Some nound	forme that		

Some nouns form their plurals in irregular ways; as, man, men; mouse, mice; child, children.

1. The farmer counted his sheep.

2. One sheep was missing.

3. There are five deer in the park.

4. Have you ever seen a wild deer?

Read the sentences above. What word is used to denote one sheep? To denote more than one?

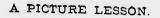
What is the singular form of the word *deer*? What is the plural form?

Some words have the same form in the singular and the plural; as, sheep, deer, trout, cannon.

Write sentences containing the plural forms of these words : --

woman,	ox,	man,	foot,
child,	tooth,	mouse,	goose,
sheep,	deer,	trout,	cannon.

th



0

77

LESSON LXVIII.

A PICTURE LESSON.



THE SWING.

Where is the swing? Why do the children like to go there? What happened one afternoon while they were there?

dy, y, y, y. *he names*

? ys; as,

sheep?

e plural

nd the

rds : —

•

LESSON LXIX.

REVIEW.

When is a word said to be in the singular form? When is a word said to be in the plural form?

How is the plural form of most names made? Mention five words that form the plural by adding s to the singular.

If a name ends in a sound that does not unite easily with s, how is the plural formed? Give five words that form the plural by adding es to the singular.

2.

3.

4.

5.

How do some nouns ending in f or fe form the plural? Give examples.

In how many ways do nouns ending in y form the plural? Give examples of each way, and tell how the plural is formed in each case.

Mention five words that form the plural irregularly.

Mention three words in which the singular and the plural form are the same.

WRITTEN EXERCISES.

1. Copy the following nouns, and opposite each noun write its plural: -

		L.		
basket, flower, boat, turkey, brother,	Monday, gulf, cuff, day, chimney,	roof, chief, scarf, cupful, valley,	lasso, solo, piano, spoonful, monkey.	

II.

dish,	<i>Miss</i> Smith, * potato,	hero,	tomato,
bench,		motto,	mosquito
			,

* Misses Smith or Miss Smiths.

			REVIEW			
	story, city,		111. lily, enemy,		arn nav	•
	leaf,	knife,	ıv. half,	thie	f, life	
	woman,	tooth,	v. fo	ot,	<i>Mr</i> . Brown.	*
2.	Write stater	nents contain	ing the pla			
	ox, deer,	half, chimney,	family,	Amer	ican, lif	e, ty.
3. i	Use in a qui	estion the plu	ral form o	<i>f</i> —		
	day, knife,	valley, path,	lea lil	af,	journey, woman.	
4. U	Isc in a con	umand the pla	ural form	of_		
	pony, cherry,	baby, child,	ma tur	atch, key,	sponge, toy.	
5. I	Vrite from	dictation —			-	
0. 7.	Two famil The thieve The chim The hills a Monkeys a I bring free	s have short l ies have alres es escaped. neys of three and valleys an are found in t esh showers f e timbers wit	ady engag cities are e bright v he forests or the thi	in sigh with aut s of Cer rsting fl	t. umn leaves. utral Americ	
	······································	* Messrs. Bro				

and the space

.

ve words

s, how is adding es

? Give

l? Give a case.

form are

vrite its

ful, ∍y.

o, ito.

LESSON LXX.

COMPOSITION.

WHAT MAKES THE OCEAN SALT?

He who sails upon the sea must carry fresh water in his ship or perish with thirst, for he will find

"Water, water everywhere, but not a drop to drink."

What is the secret of the saltness of the sea? Its water was not always so. Every drop of it, at some time, came from the clouds, and was just as fresh as any rain-water. I will tell you the simple story. Raindrops patter upon hilltops and meadows everywhere. They sink into the soil and run over the rocks, all the time dissolving many things in their way; but they find more of salt than of any other one thing. Springs and rivulets gush from the hillside, rivers run from the highlands, and, swollen by others from the plains and valleys, at last pour their floods into the sea. Next comes in the work of the sunshine. The heat lifts the water, in the form of vapor, into the clouds, but it leaves the salt behind. Year after year this work goes on. Water loaded with an easy burden of salt, travelling by easy stages to the sea, leaves its burden there, while it climbs the sunbeam up to the sky again to form the floating clouds. The clouds, wafted by the winds, fly away over the continents to drop upon forest and field their rattling rain, which must travel its oft-repeated journey to the sea again. In this way the ocean has received its salt.

LE ROY C. COOLEY.

the it is ses

b

V web V show

WORDS THAT DENOTE POSSESSION.

81

WRITTEN EXERCISE.

Tell in your own words What Makes the Ocean Salt.

HINTS.

Describe the course of the raindrops on their way to the sea. Tell what they bear to the ocean, what becomes of their burden, and how they reach the sky again.

LESSON LXXI.

WORDS THAT DENOTE POSSESSION.

1. Henry has a sled.

2. Henry's sled is broken.

Who is spoken of in the first statement? What is said about Henry? What is said about the sled in the second statement? What does the word *Henry's* show?

In the statements above, how many forms has the word Henry?

When a word is used to show to whom or to what something belongs, it is said to denote possession. The form of a word that denotes possession is called the **possessive form**.

1. The boy's hat is too large.

2. The doctor's horse ran away.

3. Here is a spider's web.

Whose hat is too large? Whose horse ran away? To what did the web belong?

What has been added to each of the words boy, doctor, and spider, to show that they denote possession?

his ship

vater was from the tell you meadows he rocks. they find rivulets ds, and, our their unshine. clouds, ork goes lling by t climbs clouds. ntinents ch must his way

COOLEY.

Add the apostrophe (') and s to a singular noun, to form the possessive.

WRITTEN EXERCISE.

Write sentences containing the following : -

Helen's letter,	the day's work,
a girl's hat,	· a squirrel's teeth,
the boy's hand,	a man's voice,
a dog's bark,	the grocer's wagon,
a lady's glove,	the lawyer's office.

Example. - Helen's letter is interesting.

U

th

8

II.

Use the possessive forms of these words in sentences : --

boy,	bird,	pony,	father,	Milly,
child,	merchant,	mother,	sister,	Mr. Smith.

Example. - The boy's hat was too large.

LESSON LXXII.

POSSESSIVE FORMS OF PLURAL NOUNS ENDING IN S.

- 1. Boys' boots have thick soles.
- 2. The packages were left in the ladies' room.
- 3. The birds' nests are deserted.

Read the statements. Tell what each statement is about, and what is said about the thing spoken of.

Which words in these sentences denote possession?

POSSESSIVE PLURAL NOUNS ENDING IN S. 83

, to form

Write the words boys, ladies, and birds. With what letter does each word end? What is added to each of these words in the foregoing sentences, to show that they denote possession?

Add the apostrophe (') to a plural noun ending in s, to form the possessive.

WRITTEN EXERCISES.

T.

Write sentences containing the possessive plural forms of these words : -

soldier,	boy,	pony,	teachan	
sister,	A.,		teacher,	fox,
	fly,	horse,	merchant,	wolf

Example. - The soldiers' knapsacks are heavy.

II.

Change these sentences, so that the words in Italics shall have the possessive form.

> Example. - The voice of the singer was sweet. The singer's voice was sweet.

IN S.

lilly, r. Smith.

oom.

and what

- 1. The voice of the singer was sweet.
- 2. The wings of the bird were black.
- 3. It was the house owned by your father.
- 4. I did not hear the name of the lady.
- 5. The back of a toad is rough.
- 6. Place these flowers in the room belonging to your mother.
- 7. Have you ever seen the track of a fox?
- 8. The arm of the blacksmith is strong.

LESSON LXXIII.

POSSESSIVE FORMS OF PLURAL NOUNS NOT ENDING IN S.

1. Men's voices were heard.

84

2. Did you see the children's presents?

What does the first sentence do? Whose voices were heard?

What does the second sentence do? What is the use of the word children's?

Mention the words in these sentences that denote possession. What has been added to each of the words, to show that they denote possession?

Add the apostrophe (') and s to a plural noun not ending in s, to form the possessive:

WRITTEN EXERCISES.

1.

1. Copy the following possessive forms. Tell which of the words mean one, and which mean more than one: --

boy's,	sister's,	- ladies',
men's,	boys',	teachers',
girls',	man's,	women's,
bee's,	birds',	Herbert's.

2. Use these possessive forms in sentences.

11.

Write sentences containing the possessive plural forms of the following words : ---

doctor,	woman,	lady,	child,	pupil,
horse,	ox,	brother,	gentleman,	dog.

W tha A PICTURE LESSON.

85

LESSON LXXIV. A PICTURE LESSON.



PONTO RINGING THE BELL.

Who was "Ponto"? How did he look? What did he do? Who was watching him? Tell a true story about some dog that you have known.

IG IN S.

l? the word

n. What ossession?

t ending

h of the

ns of the

pupil, dog.

LESSON LXXV.

STUDY OF SELECTION.

Copy these lines : --

When beechen buds begin to swell,

And woods the bluebird's warble know,

The yellow violet's modest bell

Peeps from the last year's leaves below.

BRYANT.

What flower is spoken of? What is meant by the violet's *bell*? What is the use of the word *yellow*? From under what leaves does the violet come?

When does the violet come? On what kind of tree do *beechen buds* grow? At what time in the year do beechen buds swell?

What bird is heard in the woods when the violet comes? What is meant by the bluebird's *warble*?

Which words in these lines have the possessive form? Tell how the possessive form is made in each case, and give the name of the thing possessed.

Tell in your own words when the yellow violet blossoms.

Learn the stanza, and then write it from memory.

LESSON LXXVI.

DICTATION EXERCISE.

I. Yonder is a robin's nest.

2. Call at the grocer's, and order some potatoes.

3. We have new styles in ladies' and children's suits.

sa

it

pe

se

WORDS USED FOR NOUNS.

- 4. Where is the yesterday's paper?
- 5. See whether the word is in Webster's dictionary.
- 6. Edith's and Emma's exercises are neatly written.
- 7. Where is James's hat?
- 8. Charles's brother has gone to Montreal.

LESSON LXXVII.

WORDS USED FOR NOUNS.

- 1. "I will go," said Merton.
- 2. Robert, will you go to the river?
- 3. George stopped when he heard the train.
- 4. Nelly plays, but she does not sing.
- 5. Look at this fern. It grew in the shade.

Whose words are repeated in the first sentence? Who is meant by *I*? Who is addressed in the second sentence? Who is meant by *you*? Who is spoken of in the third sentence? For what word is *he* used? What is the first thing said about Nelly? What is the second thing said? For what word is *she* used?

How many statements are there in the last example? To what does *it* refer? Which words in these sentences are used instead of nouns?

A word used for a noun is called a **pronoun**.

A pronoun that denotes the person speaking is said to be in the first person.

A pronoun that denotes a person spoken to is said to be in the second person.

A pronoun that denotes a person or a thing spoken of is said to be in the third person,

et's *bell*? ves does

т.

hen buds

What is

l how the thing

WRITTEN EXERCISES.

I.

Copy these sentences, and underline the pronouns: --

I. They are building a new house.

2. You knocked at the wrong door.

3. He wrote a letter to his brother.

4. We took our friends to see the painting.

5. He is older than your son.

6. The fishermen are mending their nets.

7. She laughed merrily.

88

8. Do you enjoy your work'?

9. I looked for the book, but could not find it.

10. She invited us to ride with her.

11. The snow froze as it fell.

12. Do with all your might whatever you have to do, without thinking of the future.

13. He had been a hunter and trapper for over forty years.

14. Our canoe was not finished when we first saw it.

15. Here we passed the night, and were lucky in having a good roof over our heads.

16. You must wake and call me early.

17. Amidst the storm they sang.

18. The doe lifted her head a little with a quick motion, and turned her ear to the south. Had she heard something?

II.

Write statements or questions containing the following pronouns: —

I, we, you, he, she, they, it.

w

01

of

to

tc

Iı

th

WORDS THAT DESCRIBE.

89

III.

Wrue two statements about each person or thing named below. In the first statement use the name of the person or thing, and in the second statement use a pronoun referring to that name.

camel,	horse,	cotton,	Emma,
Ralph,	man,	coal,	Rover.

Example.—The camel is used to cross the desert. It can go without water for a week.

LESSON LXXVIII.

WORDS THAT DESCRIBE.

- **1.** This bird has black wings.
- 2. An old sword hung above the door.
- 3. The boy carried a large basket.

Read the first statement. What is the use of the word *black?* What is the second statement about? What is the use of the word *old?*

What does the third statement tell? What word limits the meaning of the noun *boy* to some particular boy?

Mention words in the sentences above used to describe something or to limit the meaning of nouns.

A word that describes or limits the meaning of another word is said to modify that word; as, *kind* words; *this* week; *the* boy.

A word used to modify the meaning of a noun is called an **adjective**. Mention adjectives that can be used to describe —

a knife,	an apple,	a hat,
a house,	a book,	a cat.

lo, with-

years.

aving a

motion, hing?

ing pro-

WRITTEN EXERCISES.

I.

Use each of the following words in a sentence, to describe something : --

tall,	busy,	large,	obedient,
amusing.	straight,	cool,	sunny,
true,	slender,	smiling,	old.
	Example. – A tall b	oy held the horse.	

п.

Write sentences containing the following words used as adjectives : -

each,	few,	these,	both,
this,	many,	some,	no.
	Example Each	boy carried a flag.	

LESSON LXXIX.

COMPOSITION.

Suppose that you have lost something. Describe the lost article. Be careful to use words that will show exactly what thing is meant.

Describe a lost -

knife,	hat,	horse,
purse,	dog,	cow.

Example. - Lost. - A small pocket knife with a pearl handle. It has *two* blades, one *long* and *broad*, the other *short* and *slender*. The *small* blade has a *broken* point.

STUDY OF WORDS THAT DESCRIBE.

LESSON LXXX. study of words that describe.

SOMEBODY'S MOTHER.

I.

The woman was old and ragged and gray, And bent with the chill of a winter's day; The street was wet with a recent snow, And the woman's feet were aged and slow. She stood at the crossing and waited long, Alone, uncared for, amid a throng.

II.

Past the woman so old and gray Hastened some children on their way, Nor offered a helping hand to her, So meek, so timid, afraid to stir Lest the carriage wheels or horses' feet Should crowd her down in the slippery street.

111.

At last came one of the merry troop — The gayest laddie of all the group; He paused beside her and whispered low, "I'll help you across if you wish to go."

IV.

Her aged hand on his strong young arm She placed; and so, without hurt or harm, He guided the trembling feet along, Proud that his own were firm and strong.

Harper's Weekly.

91

he some-

nt,

s udjec-

article. hing is

It has ne *small*

Read the first stanza. What is the first line about? Mention the words that describe the woman. Which word tells her age? Which word describes her clothing? What does the word gray describe? What is the third line about? What is the use of wet? of recent? What is stated in the fourth line? What do aged and slow describe? What is the use of the word woman's? What is the meaning of this line? Where we the woman waiting? What does the last line tell us about the poor woman? What is a throng?

Read the second stanza. Who went past the woman? How many children were there? What does the third line tell? Who was *meek?* Who was *timid?* What kind of person is a timid person? Why was the woman afraid to stir? What is the use of the word *carriage?* Of the word *horses'?* What does *slippery* show?

Read the third stanza. What is a troop? What kind of troop was it? What "laddie" came to the woman? What did he say to her?

Read the last stanza. What does this stanza tell? Point out the words in the first line that describe things. What does the third line tell? What does *trembling* describe? Whose feet were trembling? What is meant by *his own*, in the last line — his. own what? What do the words *firm* and *strong* describe? Which word shows how the boy felt on account of his own strength? Why do you think he was glad to be strong?

WRITTEN EXERCISES. I.

Copy the poem, and draw a line under each word that is used to describe something.

11.

Copy these sentences, writing other words of similar meaning in place of those in Italics : —

- 1. The woman felt the *chill* of a winter's day.
- 2. She stood amid a throng.

.

3. The street was wet with a recent snow.

THIS AND THAT.

93

- 4. One of the merry troop came to the woman.
- 5. He was the gayest laddie of all the group.
- 6. He paused beside her.
- 7. She was afraid to stir.

LESSON LXXXI.

THIS AND THAT.

- 1. This orange is sweet.
- 2. These oranges are sweet.
- 3. Did you see that bird?
- 4. It flew over those trees.

Read the first sentence. For what is this used? What word in the second statement shows which oranges are meant? What does the third sentence do? What is the use of that? Where did the bird fly? What is the use of those? In the sentences above, what word is used to point out one thing

near by? What word is used to point out two or more things near by? What word is used to point out one thing at a distance? What

word is used to point out two or more things at a distance? Use this to point out one thing near by. Use these to point out two or more things near by. Use that to point out one thing at a distance.

Use those to point out two or more things at a distance.

WRITTEN EXERCISE.

Copy the following sentences, using these in place of this, and those in place of that. Make such other changes as may be necessary : --

ention the e? Which describe? of recent? describe? ing of this line tell us

How many vas meek? Why was age? Of

troop was o her? t out the third line rembling? What do the boy was glad

is used

meaning

Example. — These knives are sharp.

1. This knife is sharp.

2. Look at that chimney.

3. Is this glove yours?

4. That horse has a heavy load.

5. Did you find that key?

6. That star is bright.

7. Jack Frost drew this picture.

8. Have you read that magazine?

9. This leaf has a notched edge.

LESSON LXXXII.

THE, AND AN OR A.

- 1. A boy stood by the window.
- 2. The boy had light hair.
- s. An apple fell from the tree.

4. The apple was large.

Read the sentences. Was it any particular boy that stood by the window? What boy had light hair?

Are we told what apple fell from the tree? What apple is spoken of in the fourth sentence? If you should say, "Bring me *an* apple," would you mean any apple in particular? What would you mean if you should say, "Bring me *the* apple"?

The is used when some particular thing is meant. An or A is used when no particular thing is meant.

95

- 1. A birch tree has smooth bark.
- 2. An apple lay on the table.
- 3. We passed an old house.
- 4. The boys are learning a new game.

What kind of tree is spoken of in the first sentence? What is the second sentence about? Give the first sound in the word *birch*; in the word *apple*. What word is used before birch? What one before apple?

What word describes *house*? What word describes *game*? Give the first sound in the word *old*. What word is used before *old*? Give the first sound in the word *new*. What word is used before *new*?

Which of the words *birch*, *apple*, *old*, and *new* begin with vowel* sounds? What word is used before each of those words? What word is used before the other words?

An is used before words beginning with vowel sounds; a is used before other words.

Pronounce these words, and use an before the words beginning with vowel sounds, and use a before the other words : ---

orange,	owl,	ax,	oak,	wonder,
inch,	unit,	honor,	ewe,	one,
boat,	hour,	yoke,	maple,	apple,
year,	horn,	ear,	island,	egg.

Examples. - An orange; a boat.

NOTE. — Always notice the first sound of a word, not its first letter. We say an hour (\hbar is silent), many *a* one (*one* begins with the consonant sound of *w*), *a* useful ar'icle (*useful* begins with the consonant sound of *y*).

* The sounds of the letters a, e, i, o, and u are vowel sounds; the sounds of the other letters are consonant sounds.

l by the

ooken of ," would u should

. nt.

WRITTEN EXERCISE.

Copy the following sentences, and fill the blanks with an or a: -

- 1. The window is shaded by ---- large tree.
- 2. Please lend me ---- pencil.
- 3. old man entered the door.
- 4. He wore new coat.
- 5. You may stay --- hour.
- 6. He was riding in ---- carriage.
- 7. Can you catch ball?
- 8. ---- narrow path led to the river.
- 9. They took early train.
- 10. Do not make ---- unkind remark.

LESSON LXXXIII.

COMPOSITION.

Write about some walk that you have taken.

HINTS.

What kind of day was it when you took your walk?

If your walk was in the city, did you go through quiet or noisy streets? What kind of carriages passed you? What did you see in the windows? What kind of men, women, and children did you meet? What else did you and?

If your walk was in the country, did you walk at the road or in the fields? What was growing in the fields? What flowers did you see? What trees were in sight? What animals did you see, and what were they doing?

REVIEW.

LESSON LXXXIV.

REVIEW

I. ORAL EXERCISE.

Mention a word that will tell the color of -

the sky, the grass, the snow.

What word may be used to tell-

the shape of an orange? the size of an orange? the taste of an orange? the number of oranges?

Mention a word that may be used to point out one thing near by; one thing at a distance.

Mention a word that may be used to point out two or more things near by; two or more things at a distance.

For what is the used? Give an example.

For what is an or a used? When should we use an? When should we use a?

II. WRITTEN EXERCISE.

Use each of these words in a sentence, to describe or point out something : --

interesting,	an,	the.	sleepy,
smooth,	red,	heavy,	thirsty,
this,	these,	those,	large,
cold,	honest,	small,	kind,
pretty,	tired,	long,	pleasant.

Example. - I am reading an interesting book.

III. DICTATION EXERCISE.

I. I did not hear the man's reply.

2. Where is Charles's hat?

quiet or Vhat did en, and

nora:-

ee.

read or flowers nals did

- 3. The dog's name is Prince.
- 4. These look like robins' eggs.
- 5. Next Wednesday will be Alice's birthday.
- 6. It sounds like the tramp of horses' feet.
- 7. Tea is brought from China.
- 8. The March winds are cold.

LESSON LXXXV.

WORDS THAT ASSERT.

Tell some of the things that birds do. What do dogs do? What do cats do? What do bees do?

- 1. Lions roar.
- 2. Soldiers march."
- 3. Rabbits have long ears.
- 4. The apple is red.

What word tells what lions do? What word tells what soldiers do?

What is said about rabbits? Read the third sentence, leaving out the word *have*, and see if the remaining words tell anything about the rabbits.

What is told about the apple? What is the use of the word red? If you take away is, do the remaining words form a sentence? Why not?

je

In every sentence, some word is used to tell or assert.

A word that asserts is called a verb; as, The sun shines.

The word that denotes the person or thing about which the assertion is made is called the **subject** of the verb ; .as, The *sun* shines.

[.]thday. feet.

What do

oldiers do? , leaving out ng about the

ord *red*? If ? Why not?

. the assertion nes. Mention each verb in the following sentences, and name its subject :----

- I. Plants need sunshine.
- 2. The dog welcomed his master.
- 3. The bluebird comes in early spring.
- 4. A small stream flows through the field.
- 5. We gathered pebbles on the beach.
- 6. The parrot's name is Polly.
- 7. Two men stepped from the carriage.
- 8. He opened the gate.
- 9. We entered the city at ten o'clock.
- 10. The hunter raised his gun.

WRITTEN EXERCISES.

I.

Write sentences, using each of the following as verbs : -

rises,	have,	forgot,	walked,
looked,	has,	flew,	built,
wrote,	is,	received,	grows,
was,	were,	opened.	live

II.

Write sentences, using each of the following words as the subject of a verb. Underline the verbs : --

> artist, soldier, boy, **he,**

they, clock, slippers, carpenters,

door, carriage, flowers, clouds.

LESSON LXXXVI.

TRANSITIVE AND INTRANSITIVE VERBS.

- 1. The wind blows.
- 2. The bell rang.
- **3**. Henry threw the ball.
- 4. The kitten caught a mouse.

Mention the verb in each sentence, and name its subject.

What is asserted of Henry? Which word tells what Henry threw? Which word tells what the kitten caught, or limits the action expressed by the verb?

The noun or pronoun that limits the action expressed by a verb is called the **object** of the verb. Some verbs take objects to complete their meaning.

A verb that takes an object is called a transitive verb.

A verb that does not take an object is called an intransitive verb.

WRITTEN EXERCISE.

Copy these sentences. Underline the verbs, the subjects of the verbs, and the objects of the transitive verbs : ---

- I. The cat caught a mouse.
- 2. John lost his ticket.
- 3. Grocers sell butter.
- 4. The teacher rang the bell.
- 5. The wheel moved.
- 6. Birds build nests.

- 8. Artists paint pictures.
- 9. Newsboys sell papers.
- 10. She sat by the table.
- 11. Grace brought the paper.
- 12. Walter gathered the pears.

H

th

si

fo

ad

su

fol

- 13. The captain left the boat.
- 7. The horse broke his halter. 14. I met a little cottage girl,

SINGULAR AND PLURAL FORMS OF VERBS. 101

LESSON LXXXVII.

SINGULAR AND PLURAL FORMS OF VERBS.

- 1. The camel bears heavy burdens.
- 2. Camels bear heavy burdens.
- 3. The boat moves slowly.
- 4. The boats move slowly.

Mention the verb in each sentence and name its subject.

Which verbs have singular subjects? Which have plural subjects? How do the verbs used with the singular subjects differ in form from those used with the plural subjects?

The form of a verb used with a singular subject is called the singular form.

The form of a verb used with a plural subject is called the plural form.

Most verbs used with singular subjects in the third person add s or es, to form the singular; as, walk, walks; go, goes.

A few verbs have special forms for singular and plural subjects; as, —

He *is* here. They *are* here.

He was there. They were there.

He *has* the book. They *have* the book.

WRITTEN EXERCISES.

I.

Point out the singular and the plural forms of the verbs in the following sentences, and tell why each form is used : --

:. nry threw? ne action ex-

by a verb is to complete

sitive verb.

bjects of the

ctures. apers. able. he paper. l the pears. the boat. ctage girl.

S.

- - 1. The stockings hang by the chimney.
 - 2. The shadows dance upon the wall.
 - 3. Man wants but little here below.
 - 4. The birds have gone to rest.
 - 5. This stream flows rapidly.
 - 6. The exercises begin at eight o'clock.
 - 7. The house stands on the side of a hill.
 - 8. A sycamore grows by the door.
 - 9. His voice is soft and gentle.
 - 10. The ships were loaded with tea.
 - 11. These timbers are valuable.
 - 12. The spring comes slowly up this way.
 - 13. The walls are high, and the shores are steep, And the stream is strong, and the water deep.
 - 1.4. Too many cooks spoil the broth.
 - 15. He goes on Sunday to the church.

II.

Use the following verbs correctly in sentences : -

live,	comes,	rides,	are,	were,
tells,	make,	hears,	moves,	go,
builds,	come,	has,	was,	goes.

III.

Write sentences containing the following, used correctly as subjects of singular verbs : —

September,	wind,	chair,
window,	path,	forest,
nephew,	night,	street.

u h

it

uj fii ha it m T th

sta

IV.

Write sentences containing the following, used correctly as subjects of plural verbs : --

caterpillars, houses, railroads,

trees, swallows, brothers, stars, merchants, Americans.

LESSON LXXXVIII.

STUDY OF A DESCRIPTION.

HOW FLIES WALK.

You have often seen a fly walking on the ceiling or running up a smooth pane of glass, and have wondered how it could hold on.

By examining the foot of a fly with a powerful microscope, it has been found that a fly's foot is made up of two little pads, upon which grow very fine short hairs. These hairs are so very fine that there are more than a thousand on each foot-pad. The hairs are hollow, with trumpet-shaped mouths. Back of the pad is a little bag filled with liquid glue. When the fly steps, it presses the liquid through these hollow hairs out of the little mouths. The moment the glue reaches the air it hardens. Thus we see that at every step the fly takes, it glues itself to the surface. When the fly lifts its foot, it draws it up gently in a slanting direction, just as you might remove a moist postagestamp, by beginning at one corner and gently drawing it back.

ep, ep.

were, go, goes.

rectly as

chair, forest, street.

Of what two parts is a fly's foot made up? How was this found out? What grow on each foot-pad? Describe the hairs. Mention a flower that is *trumpet-shaped*. What is back of the pad? What takes place each time that the fly steps? How does the fly lift its foot?

WRITTEN EXERCISE.

Make sentences containing the following words : -

ceiling, smooth, microscope, hollow, glue, surface,

examine, trumpet, slanting, powerful, liquid, moist.

b

LESSON LXXXIX.

COMPOSITION.

HOW FLIES WALK.

HINTS. – Describe a fly's foot. Tell what takes place each time that the fly steps. Tell how the fly lifts its foot.

LESSON XC.

WORDS THAT SHOW HOW.

- 1. He spoke kindly.
- 2. The boat moved slowly.
- 3. Charles writes well.
- 4. The wind blows gently.

WORDS THAT SHOW HOW.

found out? on a flower akes place

erful, d, t.

steps.

Read the first sentence. What is the use of kindly?

What is the second statement about? What word asserts something of the *boat*? What is the use of the word *slowly*?

What word asserts an action of *Charles*? What is the use of the word *well*?

What word asserts something of the *wind*? What does *gently* show? In the foregoing sentences, which words are used with verbs to modify their meanings?

A word that modifies the meaning of a verb is called an **adverb**. Use words to tell *how* —

The snow falls. The river runs. The children laughed. The man worked. Anna sang.

The soldiers marched. The tired child sleeps. The boy waited. The cricket chirps. The gloves were mended.

WRITTEN EXERCISES.

I.

Copy the following sentences, underline the verbs, and fill the blanks with words showing how the actions are performed : —

- I. The man walks ------
- 2. Ruth reads ----.
- 3. The bell rings -----.
- 4. Horace crossed the street —
- 5. The snow falls -----.
- 6. She speaks and —
- 7. The door swings —____.
- 8. The children play —
- 9. Laura thinks ——.
- 10. Snails move -----.

п.

Use each of the following words in a sentence, to show how some action is performed : —

easily,	quickly,	quietly,
generously,	plainly,	fast,
patiently,	carefully,	noisily,
distinctly,	brightly,	neatly,
pleasantly,	merrily,	carelessly.
	,	

LESSON XCI.

WORDS THAT SHOW WHEN.

1. I wrote four letters yesterday.

2. Alice rides often.

- 3. The magazine is published monthly.
- 4. He seldom spoke of the war.

What word in the first sentence asserts an action? What is the use of the word *yesterday*?

What word asserts something of Alice ? What does often do?

What is the third statement about? What word shows how often the magazine is published?

What word asserts something of he? What is the use of seldom? Name the words in the sentences above that show when or how often actions were performed.

WRITTEN EXERCISES.

I.

Copy the following sentences, and underline the words that show when :-

WORDS THAT SHOW WHERE.

107

how how

y.

s the use

o? *often* the

'dom? how often

rds that

- 1. They went home early.
- 2. I saw the picture yesterday.
- 3. The paper came to-day.
- 4. Always speak the truth.
- 5. I will go presently.
- 6. Cross the bridge, then follow the crowd.

7. Never be discouraged.

II.

Use the following words in sentences, to show when something was done. Underline the verbs : --

often,	soon,	never,	afterward,	always,
now,	yesterday,	quickly,	early,	late.

LESSON XCII.

WORDS THAT SHOW WHERE.

- 1. The man stood here.
- 2. Your friends were there.
- 3. Charles threw the ball down.

What word asserts something of *man?* What does *here* show? What word asserts, in the second sentence? What is the use of the word *there*?

What did Charles do? What is the use of the word down?

WRITTEN EXERCISES.

Add words to the following statements, to show where -

- I. The tree stood.
- 6. We see the stars.
- 2. The boy jumped.
- 3. The train moved.
- 4. The man looked.
- 5. A sailor fell.

- 7. He threw the box.
 8. The family moved.
- 9. The children ran.
- 10. A bird flew.

Example. — The tree stood yonder.

11.

Use these words in sentences, to show where actions were performed : —

away,	hither,	forth,	back,	forward,
backward,	overhead,	here,	there,	down.

LESSON XCIII.

COMPOSITION.

Tell, as clearly as you can, how to do any one of the following things : ---

How to Pop Corn.How to Harness a Horse.How to Make Molasses Candy.How to Make a Kite.How to Make a Bed.How to Catch a Crab.

HOW TO POP CORN.

HINTS.

What kind of corn is best for popping? How do you prepare it? How much corn do you put into the corn-popper at a time? Where do you hold the corn-popper? Do you hold it still or keep it moving? Why? How will the corn look when it is done?

USE OF NEGATIVES.

LESSON XCIV.

USE OF NEGATIVES.

Tell which of these sentences affirm, and which deny : ---

The articles will be found. The articles will never be found.

These grapes are ripe. These grapes are not ripe.

He knows something about the matter. He knows little about the matter. He does not know anything about the matter.

I told one person. I never told you that. I did not tell anybody.

Our climate is warmer than theirs. Our climate is not warm.

A sentence that affirms is called affirmative, and one that denies is called negative.

Which of the foregoing sentences are affirmative? Which are negative?

A word that denies is called a negative.

Name the negatives in the sentences above.

Do not use two negatives in the same sentence, unless you wish to express an affirmation.

urs. box. oved. ran. 50

were per-

ward, vn.

following

a Horse. Kite. Crab.

you preper at a 1 hold it 0k when

WRITTEN EXERCISES.

Change these sentences, making each express a meaning opposite to the meaning given : --

1. Your mail has come.

2. The boy is better.

3. He will pay something for the use of the carriage.

4. I did not give him anything.

5. Don't tell anybody.

6. Speak to the child.

7. It will do no good.

8. He did not put anything into the box.

9. The nurse followed the directions given.

10. They said something to the owner of the boat.

11. He will arrive before night.

12. The matter was not explained.

13. I saw nothing like this.

14. I did not learn anything about the accident.

15. They never found the watch.

Example. - Your mail has not come.

II.

Use the following words in affirmative sentences: -

somebody, anybody, something, anything, anywhere.

III.

Use the following words in negative sentences : --

not, didn't, never, cannot, don't.

A PICTURE STORY.

111

LESSON XCV.

A PICTURE STORY.



JOHN'S NEW PONY.

Write a story about "John's New Pony."

ning oppo-

iage.

nywhere.

LESSON XCVI.

What is a proper name?

With what kind of letter should a proper name begin? Tell for what each of the following words in Italics is used : —

- I. Your watch is too slow.
- 2. Sailors watch the sky.
- 3. The rose is fragrant.
- 4. Edith rose from the chair.
- 5. The house is built on a rock.
- 6. The waves rock the vessel.

Give a sentence containing an adjective used to point out something, an adjective used to describe something; an adverb used to show how something is done.

Read these sentences, and tell for what each word in Italics is used : ---

- I. We came on the fast train.
- 2. Do not talk so fast.
- 3. The woman has a *patient* face.
- 4. He performed task patiently.
- 5. We had a *pleasant* ride.
- 6. Speak pleasantly.

WRITTEN EXERCISES.

1. Use each of these words in a sentence, as the name of something: --

ride,	ring,	plant,	saw,	plough,	
iron, .	roof,	carpet,	light,	rose,	

the thi

WORDS USED INSTEAD OF NAMES.

113

2. Use eac	ch of these we	ords in a sent	ence, to asser	t an action :
iron,	carpet,	plant,	plough,	light,
	ring,	saw,	walk,	speak.
3. Use each	h of these wor	ds in a senten	ce, to describe	something:
kind,	white,	strange,	bright,	soft,
tall,	deep,	rapid,	light,	shrill.

4. Use each of these words in a sentence, to show how, when, or where something was done : ---

well, fast, often, here, gently, now, far, slowly, kindly, lightly.

5. a. Use each of the words below, to describe a person or a thing. b. Add by to each of these words, and use each new word, to show how an action was performed.

neat,	mild,	rough,	quiet,	loving,
slow,	quick,		. ,	ioving,
····,	quick,	harsh,	frequent,	certain.

LESSON XCVII.

WORDS THAT SHOW RELATION.

Hold your slate so that it will take the following different positions : ----

On the desk. Above the desk. In the desk.

What word shows the first position that the slate has in relation to the desk? What word shows the second position? What one the third position?

d : ---

something, o show how

n Italics is

e of some-

ough, se.

Look around your schoolroom, notice different things, and tell what relation they have to other things; as, --

- 1. The chair is by the desk.
- 2. The flowers are in the vase.

Read these sentences, point out the words that show relation, and tell between what words they show a relation : ---

1. The man walked across the bridge.

su

us

the

we

hin

- 2. One oar fell into the water.
- 3. The child ran to its mother.
- 4. These oranges came from Florida.
- 5. My hat is on the table.
- 6. The cherries on this tree are ripe.
- 7. They passed through the city.
- 8. His coat was lined with silk.

A word placed before a noun or pronoun to show its relation to some other word in the sentence is called a **preposition**. The noun or pronoun that is used after a preposition is called its object.

Name the object of each preposition, in the sentences above.

WRITTEN EXERCISES.

Use each of these words in a sentence, to show relation : --

to,	for,	into,	with,	under,
from,	at,	of,	between,	upon,
on,	by,	over,	against,	above.

use the following words as objects of prepositions : -

house,	tree,	street,	him,
windows,	fur,	river,	them.

NOMINATIVE FORMS OF PRONOUNS.

nd tell what

tion, and tell

.

relation to The noun ct. ove.

on:—

under, 1pon, 1bove.

m, em.

LESSON XCVIII.

NOMINATIVE FORMS OF PRONOUNS.

- 1. We walked to the beach.
- 2. She joined the children.
- 3. They are gathering pebbles.

What word makes the assertion in the first sentence? What is the subject of the verb *walked*?

Who joined the children? What is the subject of *joined*?

What does the third sentence tell? What is the subject of the verb? The words *I*, we, he, she, and they take the place of nouns used as the subjects of verbs.

The form of a pronoun that is used as the subject of a verb is called the nominative form.

WRITTEN EXERCISES.

Copy the following sentences, filling the blanks with 1, he, she, we, or they. In sentences like these, the speaker should mention himself last.

- 1. Frank and are going to ride.
- 2. and have read the book.
- 3. Clara and will do your errand.
- 4. ----, and ---- are going together.
- 5. missed our train.
- 6. Edward and did the work.
- 7. Hear the children. —— are singing.
- 8. and went to Central Park.
- 9. Edith and were invited.
- 10. and were invited.

LESSON XCIX.

OBJECTIVE FORMS OF PRONOUNS.

Read these sentences, and tell which words are used as objects : ---

- I. I saw Henry.
- 2. I saw him.
- 3. He went with the boys.
- 4. He went with them.
- 5. She gave the flowers to Fanny and me.

Sŧ

I.

2.

3.

4.

5.

б.

se

wh

der

- 6. She gave the flowers to her and me.
- 7. She gave the flowers to us.

Mention the pronouns, and tell for what word each is used.

The words mc_{i} us, him, her, and them take the place of nouns used as objects.

The form of a pronoun used as the object of a verb or of a preposition is called the objective form.

WRITTEN EXERCISE.

Copy the following sentences, and fill the blanks with me, us, him, her, or them : --

- I. Grace called, and Lucy went home with ——--
- 2. That book was given to and —.
- 3. Our friends did not wait for —.
- 4. The hunters took their guns with —.
- 5. These things are common with —
- 6. His friends could not please ——.
- 7. The picture hung directly in front of ——.
- 8. 'She will be glad to have you visit -----.

POSSESSIVE FORMS OF PRONOUNS.

LESSON C

POSSESSIVE FORMS OF PRONOUNS.

Read the following sentences, and tell which words denote possession : ----

- 1. I have lost my pencil.
- 2. This pencil is mine.
- 3. This is her fan.
- 4. This fan is hers.
- 5. They did not see *their* mistakes.
- 8. We lost our way. 9. This carriage is ours.

7. Here is his hat.

- 10. Are these bees yours?
- II. Are these your bees?
- 6. These cabins are theirs.
- 12. The bird fell from its nest.

The form of a pronoun used to denote possession is called the possessive form.

Which forms above are used with nouns, and which forms are used when no noun follows the possessive?

WRITTEN EXERCISES.

T.

Copy these sentences, and draw a line under each word that denotes possession : --

- I. Her eyes were blue.
- 2. These coats are theirs.
- 3. My horse stood near me.
- 4. We lost our way in the wood.
- 5. Are these slippers yours?
- 6. The drooping flower raised its head,
- 7. The black hat is mine.

bjects : ---

e place of

of a prepo-

ith me. us.

me.

ed.

- 8. They pitched their tents near our dwelling.
- 9. Are these trunks yours?
- 10. Two of them are ours.

11.

Use each of the following words in a sentence. Never use the apostrophe with these possessive forms.

my,	yours,	hers,	their,
mine,	his,	our,	theirs,
your,	her,	ours,	its.

LESSON CI.

DICTATION EXERCISE.

I. Here are the girls' hats.

2. Here are their hats.

3. These hats are theirs.

4. Every day brings its duties.

5. Charles stopped at his uncle's.

6. The animal raised its head.

7. The picture is not hers.

8. Mr. Green's son is here.

9. Is this book yours?

10. The carriage stopped at our door.

11. Some birds build their nests on the ground.

12. He that is slow to anger is better than the mighty.

WORDS AFTER IS AND WAS.

ing.

ever use the

their. theirs. its.

LESSON CII.

WORDS AFTER IS AND WAS.

Use the words it is with I, he, she, we, or they, in answering the following questions : ---

I. Who is knocking at my door?

2. Is that Harold in the boat?

3. Is that your sister?

4. Is it you and Walter that wish to go?

5. Is it your cousins who are singing?

Example. - Question. Who is knocking at my door? Answer. It is I.

Use the words it was with I, he, she, we, or they, in answering the following questions : ---

- 1. Was it your father and mother that entered the house?
- 2. Was it the postman that rang the bell?
- 3. Was it you that left the book?

4. Was it Helen that drew this picture?

5. Was it you and Florence that called to see me?

Change these statements to questions : ----

It is I.	It was I.
It is he.	It was he.
It is she.	It was she.
It is we.	It was we.
It is they.	It was they.
It is we that must go.	It was he or she.
It is he or they.	It was he that spoke.

nd. he mighty.

WRITTEN EXERCISE.

Copy the following sentences, and fill the blanks with I, we, he, she, or they : ___

- 1. Who raised the window? It was -----.
- 2. Who is there? It is ——.

3. Was that your brother? It was -----.

4. It is —— who are reciting.

5. It was ---- that brought the flowers.

6. Was it the boys? It was -----.

7. Was it the Mayor in the first carriage? It was -----

s

e

te

is

n

m

hi

- 8. Was it —_? It is ____.
- 9. Is it —__? It was —__.

10. It was —— that replied.

11. It was either — or —.

12. If — were —, — would go.

LESSON CIII.

COMPOSITION.

THE RAINBOW.

HINTS. — What kind of weather brings the rainbow? When did you see one? At what time of day did you see it? Where was the sun? Where did you look for the rainbow? What did you see? What are the colors of the rainbow, and in what order do they appear? Tell any story that you have heard about the rainbow.

120

WORDS THAT CONNECT.

th I, we,

was —

? When see it? rainbow? bow, and you have

LESSON CIV.

WORDS THAT CONNECT.

1. The passengers took their seats, and the train started.

2. He owns the house, but he does not live in it.

3. The basket contained apples and oranges.

4. The pupils march and sing.

How many statements are made in the first sentence? Read each statement. What word joins the two statements?

How many sentences can you form from the second sentence? Read each. What word joins the two sentences?

What does and connect in the third sentence? In the fourth sentence?

A word that connects sentences or similar parts of the same sentence is called a conjunction.

Mention the conjunctions in these sentences, and tell what each connects : ---

1. The door opened, and the boy came in.

2. Walking and rowing expand the chest and strengthen the muscles.

3. The kettle was singing, and the clock was ticking.

4. Shall we walk or ride?

5. The notes of the wren are sharp and shrill.

6. He did not like the man's appearance, so he dismissed him.

7. We called at the house, but we did not see our friends.

8. The boy seemed pleased, yet he would not speak.

WRITTEN EXERCISES.

I.

Copy the following sentences, and underline the conjunctions : --

1. Now stir the fire, and close the shutters fast.

2. Is this a time to be cloudy and sad?

3. Days brightly came and calmly went.

4. She trimmed the lamp and made it bright, And left it swinging to and fro.

5. Our band is few, but true and tried.

6. Sink or swim, live or die, survive or perish, I give my hand and my heart to this vote.

7. They came, but they did not stay.

8. She must weep or she will die.

9. Speak clearly if you would be understood.

11.

Write sentences containing the following : --

I. And connecting two nouns.

2. And connecting two adjectives.

3. And connecting two verbs.

4. And connecting two statements.

5. But connecting two statements.

6. Or connecting two nouns.

7. Or connecting two statements.

8. Yet connecting two statements.

9. For connecting two statements.

10. Unless connecting two statements.

A PICTURE LESSON.

LESSON CV.

A PICTURE LESSON.



DISCONTENTED HARRY.

Write a story about "Harry."

unctions: ---

e my hand

LESSON CVI.

COMPOSITION.

OUR FLAG.

HINTS. — Describe the Union Jack. Tell its shape and color. What cross is on it? Does it contain stripes? Of what is the Canadian Coat of Arms composed? Tell what each object represents.

"No change of flag; no change of name,

Do I e'er want to see; For the flag that's waved a thousand years Is good enough for me."

LESSON CVII.

STUDY OF SELECTION.

[The following lines are taken from the poem called "The Children's Hour." The poet is describing his own children on their way to his study.]

I hear in the chamber above me The patter of little feet, The sound of a door that is opened, And voices soft and sweet.

From my study, I see in the lamplight, Descending the broad hall stair, Grave Alice and laughing Allegra * And Edith with golden hair.

LONGFELLOW.

* Allegra: pronounced Al-le'-gra.

STUDY OF SELECTION.

125

Who wrote these lines? Read the first stanza.

What is the first thing that the poet says? Where does he hear something? Who is meant by me?

Between what words does *in* show a relation? What word shows the relation between the chamber and the poet?

What is the first thing that 'he poet hears? Of what does he hear the patter? Do children run or walk when their feet patter? What is the second thing that the poet hears? What is the third thing? What words describe the voices?

Read the second stanza. From what place does the writer see something? In what light does he see something? What does he see? What are they doing?

What does *descending* mean? What does the word *hall* show? What is the use of *broad*?

What kind of girl was Alice? What is the meaning of grave? What word describes Allegra? What words describe Edith? Do they describe something about her appearance or her character?

Tell in your own words what the poet heard. Tell what he saw.

WRITTEN EXERCISES.

1. Copy the two stanzas above, and commit them to memory.

2. Copy the following sentences, writing other words of similar meaning in place of the words in Italics : --

I. I hear the patter of little feet.

2. The voices are soft.

3. The children are descending the stairs.

4. The stair is broad.

5. Alice is grave.

6. Edith has golden hair.

nd color. at is the h object

Children's s study.]

LLOW.

LESSON CVIII.

THE EXCLAMATION.

1. Hark! what is that?

2. Hush! they will hear us.

What does *hark* express in the first sentence above? What does *hush* express?

What word do you sometimes use to express the feeling of pain when somebody hurts you?

A word used to express sudden feeling is called an exclamation; as,-

oh! hark! pshaw! halloo!

What mark is placed after each exclamation?

The mark [!] is called an exclamation point.

Copy these sentences, and draw a line under each exclamation: --

- I. Alas! what have I done?
- 2. Hurrah! our side has won.

3. There! I have spilled my ink.

4. Halloo! where are you going?

5. Halt ! .who goes there ?

6. Ah! there he is.

Tell how each of these sentences is used : ---

I. The sunset is beautiful.

2. What a beautiful sunset it is!

I

- 3. The children are happy.
- 4. How happy the children are!

A sentence that expresses sudden feeling is called an exclamation.

STUDY OF SELECTION.

What mark is placed after each statement? What mark is placed after each exclamation?

A word or a sentence expressing feeling should be followed by the exclamation point.

WRITTEN EXERCISE.

Change the following sentences from statements to exclamations: Place the right mark after each.

- 1. The moonlight is beautiful.
- 2. It is a cold day.
- 3. I should like to go.
- 4. He rides well.
- 5. This knife is dull.
- 6. This room is cold.
- 7. The stars are bright.
- 8. He must be a wonderful man.
- 9. The sun is warm.
- 10. This is a beautiful world.

Examples. — How beautiful the moonlight is ! What a cold day it is !

LESSON CIX.

STUDY OF SELECTION.

It is summer! it is summer! how beautiful it looks ! There is sunshine on the gray hills, and sunshine on the brooks, A singing bird on every bough, soft perfumes on the air, A happy smile on each young lip, and gladness everywhere. MARY HOWITT.

What does

pain when

amation;

0!

exclama-

mation.

Read the stanza. Of what does the writer speak?

Into how many parts is the first line divided? What is the use of each part?

Read the first statement. What words show where the sunshine is? Read the second statement, and supply words to make it complete.

Ans. There is sunshine on the brooks. What is the meaning of this statement?

Supply words to complete the next statement, and read the statement. What is the use of the word *singing*? sŗ

sp

sp

no

the

Supply words to complete the second statement in the third line. What is meant by *perfumes on the air*? Mention some of the different things that make the perfumes of summer.

Complete the first statement in the fourth line. What is meant by a happy smile on each young lip?

Complete the last statement. What makes the gladness?

Copy the lines above, and commit them to memory.

LESSON CX.

REVIEW.

ŀ.

Point out the statements, the questions, the commands, and the exclamations, in the following : --

1. The box was filled with old coins.

2. What did you see?

- 3. How refreshing the rain is !
- 4. How much farther must we go?
- 5. The car was loaded with wheat.

REVIEW.

the use of

nshine is? complete. ung of this

staten.ent.

third line. he different

s meant by

s, and the

6. Look at that butterfly.

7. What a long day it has been !

8. Make a good use of your time.

What is a pronoun?

Mention five pronouns that may be used for the name of the person speaking.

II.

What two pronouns may be used for the name of a woman or a girl spoken of?

What two pronouns may be used for the matter of a man or a boy . spoken of?

Mention twelve pronouns that may be used to denote possession.

WRITTEN EXERCISE.

Copy the following sentences, filling the blanks with pronouns: —

- 1. Ellen and —— will gather the flowers.
- 2. basket is larger than —
- 3. asked Harry and to water the plants.
- 4. Say to the man that —— do not wish to see ——.
- 5. It was not ---- that came last night.

6. Do not forget to send — an account of — journey.

- 7. Was it —— that called ——?
- 8. Who is walking so softly ? It is -----.
- 9. The box was sent to and —
- 10. Neither nor heard the bell.

III.

Copy these sentences, and fill the blanks with words showing the right relations : -

1. The brook ran — the bridge.

2. The water is —— the pitcher.

3. Did you put ice —— the water ?

4. Wild horses are caught ----- a lasso.

5. Is Mr. Hunter — home?

6. He has gone ----- his office.

7. The family sat —— the table.

8. The strangers walked —— the streets —— the city.

9. The habits ----- the cuckoo are very interesting.

10. The soldiers marched —— the camp.

IV.

DICTATION EXERCISE.

I. Is this hat yours or Ruth's?

2. Hark! I hear a drum.

3. Charles, where are you going?

4. How cold the water is!

5. "This tr in is often late," said the boy.

6. The bell rings at eight o'clock.

7. What a clatter the horses' feet make!

8. The bird is singing to its mate.

 * 9. "There is no glory in star or blossom Till looked upon by a loving eye;
 There is no fragrance in April breezes Till breathed with joy as they wander by." 1

ti

tl

o

le

* To the Teacher. — Read one line of the stanza at a time, and tell the pupils what mark to place at the close of the second line.

PART THIRD.

LESSON CXI.

THE PARTS OF A LETTER.

A Letter is made up of five parts. (See Form on next page.) If a letter fills a page or more, it should begin about an inch and a half from the top of the page. But if it occupies only a few lines, it should begin lower down, so that the margins above and below the letter may be about equal. The first line of the heading should begin a little to the left of the middle of the page.

A margin should be left on the left-hand side of each page. The width of this margin should be about one-quarter of an inch on note-paper, and about half an inch on large letter-paper.

The address is usually placed at the beginning of a business letter and at the close of a familiar letter.

When the address is placed at the close of a letter, the salutation should begin at the marginal line, on the first line below the heading, and the body of the letter should begin at the end of the salutation, on the first line below.

WRITTEN EXERCISE.

I. Copy on note-paper the following letter-form. Leave on the left-hand side of each page a margin one-quarter of an inch wide,

ie city. ig.

bv."

tell the pupils

132 LESSONS IN ENGLISH. [HEADING.] St. Ayacinthe, Que., Dec. 6, 1895. [SALUTATION.] My dear Brother,-[BODY OF LETTER.] [CONCLUSION.] your loving sister, Grace E. Holmes. [ADDRESS.] Mr. Frank S. Molmes, Pembroke, Ont.

P.

f

n

to h

THE HEADING.

S.

One.

Imes.

and arrange the different parts as they are arranged in the model given.

2. Write a letter-form similar to the one given in this lesson, using in it your own name and address, and the name and address of one of your friends. Draw dotted lines to represent the body of the letter.

LESSON CXII.

THE HEADING,

The Heading of a letter shows where the letter was written and when it was written.

If the letter is written from a city, the heading should contain the number of the house, the name of the street, the name of the city, and the name of the province.

NOTE. — Sometimes the number of the post-office box is used instead of the number of the house and the name of the street.

If the letter is written from a small town, the heading should contain not only the name of the town and the name of the province, but the name of the county also.

If the letter is written from a large school, from a hotel, or from any well-known institution, the name of the institution may take the place of the street and number.

The heading should begin about an inch and a half from the top of the page, and a little to the left of the middle. If the heading is short, it may be written on one line. If it occupies two or three lines, the second line should begin a little farther

134

to the right than the first, and the third line should begin a little farther to the right than the second.

FORMS OF HEADING.

Rimouski, Que., May 8, 1894.

Ormstown, Chateauquay Co., Que., March 2, 1895.

116 Martin St., Milwaukee, Wis., Feb. 22, 1887.

P.O. Box 725, Cobourg, Ont., Sept 25, 1890.

Bishop's College, Lennoxville, Que.,

Dec. 13, 1895.

M

e

le

G

a H

th

nι

di

the

1.

2. 3.

THE HEADING.

d begin a

1894.

Mis

Int.

1895.

Mention the different items in each heading. What mark is used to separate those parts? What mark is placed at the close of each heading?

Separate by commas the different items in the heading, and place a period at the close of the heading.

NOTE. — If any of the words in the heading of a letter are abbreviated, the different items must be separated by commas the same as if the words were written in full. A period must be placed after each abbreviation.

Do not omit the name of the province from the heading of a letter; thus, not *Hudson*, July 24, 1895.

Do not abbreviate the name of a city; not H.G. for Harbor Grace.

Do not abbreviate the distinguishing word in the name of a county; thus, not Hoch. Co. for Hochelaga Co., Hun. Co. for Huntingdon Co.

Do not write st, d, or th after the number denoting the day of the month, when that number is immediately followed by the number denoting the year; not Jan. 1st, 1876, for Jan. 1, 1876; May 3d, 1870, for May 3, 1870; Dec. 25th, 1885, for Dec. 25, 1885.

WRITTEN EXERCISES.

1. Copy the foregoing Headings. Be careful to arrange the different parts as they are arranged in the forms given.

II.

Write heading for letters from the items given below. Arrange the items like those in the foregoing forms.

1. Halifax, Nova Scotia, May 3, 1895.

2. 839 City Hall Avenue, Montreal, Que., November 15, 1895.

3. Cooperstown, Otsego County, New York, August 26, 1874.

4. Yale College, New Haven, Connecticut, February 22, 1891.

5. P.O. Box 947, Philadelphia, Pennsylvania, January 17, 1896.

III.

Write a heading for a letter to be sent from your home to-day.

LESSON CXIII.

THE SALUTATION.

The Salutation consists of the opening words of respect or affection.

FORMS OF SALUTATION.

To relatives or friends -

Sear Father, - My dear Clara, -Dear Edward :-

To strangers ----

Madam:-Lin:-Dear Madam:-

My dear Mother, _ Dear Uncle Henry, _ My dear Sister, — Dear Miss Edwards, — Dear Mr. Harper:-

L 2.

3.

4.

of

Dear Sir:-Sins:-Gentlemen:-

With what kind of letter does each salutation begin? Mention the words that are used for the names of the persons addressed. By what marks are some of the salutations followed? By what are others follcwed?

THE CONCLUSION.

7 22, 1891. 7 17, 1896.

e to-day.

espect or

ention the By what others folWhen the words *father*, *mother*, *sister*, *cousin*, etc., are used in the salutation of a letter, they should begin with capital letters.

The salutation may be followed by a comma and a dash, or by a colon and a dash.

NOTE. — Some writers do not use the dash in the salutation unless the body of the letter begins on the same line as the salutation.

When the address is placed at the close of a letter, the salutation should begin at the marginal line, on the first line below the heading; but when the address is placed at the beginning of a letter, the salutation should be placed on the first line below the address. (See p. 188, and pp. 196 and 197, Ex. 1 and 2.)

WRITTEN EXERCISES.

Copy the foregoing Forms of Salutation.

п.

Write a salutation for a letter to

- 1. Your mother or your guardian.
- 2. A lady who is a stranger.
- Your teacher.
 Your aunt.
- 3. A gentleman who is a stranger.
- 4. A business firm.

- One of your classmates.
 Your cousin.
- LESSON CXIV.

THE CONCLUSION.

The Conclusion of a letter is made up of the closing words of respect or affection and the signature of the writer.

LESSONS IN ENGLISH.

FORMS OF CONCLUSION.

Lovingly yours, Alice S. Martin.

Most sincerely yours, George A. Reynolds.

your loving daughter, Fanny S. Austin.

Respectfully yours,

Charles R. Thompson.

th

5

С

0

THE CONCLUSION.

With what kind of letter does each conclusion begin? What mark separates the closing words from the name of the writer? What mark is placed after the signature?

The first word of the conclusion should begin with a capital letter.

The closing words should be separated from the signatuse of the writer by a comma.

A period should be placed after the signature of the writer.

Some of the forms used in closing familiar letters are -

Your friend.	
Lovingly yours.	
Affectionately yours.	
Most sincerely yours.	

Your affectionate father. Your loving son. Ever yours. Very sincerely. 139

The most common forms for closing business letters are ----

Yours respectfully.	
Respectfully yours.	
Yours very truly.	

Yours truly. Very truly yours. Very respectfully yours.

When the words, sister, brother, friend, etc., are used in the conclusion of a letter, they should begin with small letters. (See Form 3, p. 194.)

WRITTEN EXERCISES.

Copy the foregoing Forms of Conclusion.

II.

Write five different forms for closing familiar letters.
 Write five different forms for closing business letters.

12

artin

nolds

ustin.

hson.

LESSON CXV.

THE ADDRESS.

The address is made up of the name, the title, and the residence or place of business of the person written to.

NOTE. — If the letter is an important one, the address should contain not only the name of the place where the letter is to be sent, but the street and number, the county, or such other items as make up the full address. But in ordinary letters the name of the city or town and the name of the state will be sufficient. Many persons omit the address altogether in familiar letters.

In business letters, the address of the person written to is usually placed at the beginning of the letter; but in letters to relatives or intimate friends, it is written at the close of the letter. When the address is placed at the beginning of a letter, it should begin at the marginal line, on the first line below the heading (see Business Letter, p. 203); but when it is placed at the close of a letter, it should begin at the marginal line, on the first line below the signature (see p. 188).

FORMS OF ADDRESS.

1.-Business Letter.

Aon. Wilfred Laurier,

Ottawa, Ont.

Dear Sir : - Your favor

of Feb. 27th, requesting us, etc.

are

an

So

THE ADDRESS.

2. - Business Letter.

Messrs. D. C. Heath & Co., 110 Boylston Street,

Poston, Mass.

Gentlemen :- In reply to yours of the 28th inst., etc.

3. - Familiar Letter.

your loving daughter,

Edith S. Brown.

141

Dr. Lansing N. Brown, Ann Arbor, Mich.

Mention the different items in each address and tell how those parts are separated. What mark is placed at the close of each address?

Separate the different parts of the address by commas, and place a period at its close.

Do not forget to use a title when writing a person's address. Some of the most common titles used in addresses are —

nd the resi-

ontain not only nd number, the inary letters the nt. Many per-

ritten to is n letters to close of the g of a letter, e below the is placed at line, on the

r favor

	I. — Before	THE NAMES OF	Persons.	
Mrs.,*	Miss,	Mr.,	Rev.,	Prof.,
Master,	Misses,	Messrs.,	Dr.,	Hon.

Prefix Mrs. to the name of a married woman; Miss to the name of an unmarried woman; Mr. to the name of a man who has no higher title; and Master to the name of a boy. In writing to two or more gentlemen, use the title Messrs.; to two or more young ladies, the title Misses. Prefix Rev. to the name of a clergyman, or Rev. Mr. if the Christian name is not known; Dr. to the name of a physician; Prof. to the name of one who has been elected to a professorship in a college or other institution of learning; and Hon. to the name of a cabinet officer, a member of Congress, a judge, a mayor, and to the names of some others of similar rank.

NOTE. — When a lady writes to a stranger, she should prefix *Miss* or *Mrs.* to her name, so that the person who answers the letter may know how to address the reply.

ti

a: 0: (S

re

w

01

fir

ad

na

II. - AFTER THE NAMES OF PERSONS.

Esq.,*	́М.D.,	D.D.,
А.М.,	Ph.D.,	LL.D.

Esq. is added to the name of a member of the legal profession, and to the names of civil officers not entitled to the prefix *Hon.* A.M., M.D., Ph.D., D.D., and LL.D. are titles conferred by universities, colleges, or other institutions of learning.

Do not prefix Mr. to a name when Esq., A.M., or some similar title is added to the name; and do not prefix Dr. to a name

* The meanings of these titles are given in the list of abbreviations on pages 151 and 152.

THE BODY OF A LETTER.

Prof., Hon.

Tiss to the a man who v. In writto two or the name not known; of one who other instinet officer, names of

Mrs. to her cess the reply.

gal profesthe prefix conferred ing. ome simito a name

ons on pages

that is followed by one of the titles, M.D., Ph.D., D.D., or LL.D.; thus, not Dr. John Brown, M.D., but Dr. John Brown, or John Brown, M.D. Not Rev. Dr. Henry S. White, D.D., but Rev. Dr. Henry S. White, or Rev. Henry S. White, D.D.

WRITTEN EXERCISE.

Write addresses to be used in letters for-

a married lady, an unmarried lady, a member of Congress,

a boy, an editor, a business firm, a clergyman, a physician, a lawyer.

143

LESSON CXVI.

THE BODY OF A LETTER.

The Body of a letter usually begins at the end of the salutation, on the first line below it (see p. 188); but when the address and salutation together occupy more than two lines, the body of the letter may begin on the same line with the salutation. (See pp. 196 and 203.)

Adapt the style of the letter to the subject. In writing to relatives or to intimate friends, be unreserved — write as you would talk if your friends were present. In writing to superiors or to strangers, be respectful.

Begin at once with what you wish to say, and when you have finished do not try to think of something to fill the sheet, but add the closing words of respect or affection, and sign your name.

Do not write a succession of short sentences with the subjects

omitted; as, Had a pleasant journey. Found my friends well. Shall expect to hear from you soon.

Do not begin a new paragraph under the last word of the preceding paragraph, but leave a space the width of the margin at the beginning of the first line in every paragraph, except the first.

Do not rule a line for the margin of a letter.

When you use the letters st, d, or th after the day of the month, do not write them above the line, but on the line; as, *Dec.* 16th, not Dec. $16\frac{th}{\tau}$.

Do not place periods after 1st, 2d, 3d, 4th, etc.

Do not place two periods at the close of a sentence when the last word is abbreviated; as, *His address is Springfield*, *Ill.* Not, *His address is Springfield*, *Ill.*

Do not forget to enclose a postage stamp when you write requesting an answer for your own benefit.

Do not send a letter carelessly written. Pay particular attention to penmanship, capital letters, and marks of punctuation.

WRITTEN EXERCISES.

I.

Write a letter to one of your cousins or to some other friend, describing your school. Tell the number of pupils, the number of teachers, and such other things about the school as interest you most. Follow the form given on page 188. Give your full address in the heading, and sign your own name to the letter.

II.

Suppose you are away from home attending school. Write a letter to some member of your family, vequesting to have some article that you need sent to you.

ends well.

ord of the ne margin except the

ay of the line; as,

when the field, Ill.

ou write

lar attenuation.

r friend, umber of you most. address

Write a ve some

THE SUPERSCRIPTION.

LESSON CXVII.

THE SUPERSCRIPTION.

The address on the envelope is called the Superscription. FORMS OF SUPERSCRIPTION.

STAMP. Miss Elizabeth S. Howard, 95 King Street, St. John, New Brunswick. STAMP. Rev. Finry M. Porter, D.D., Winnipeg, P.Q. Bax \$17. Manitoba.

Write the first line of the address near the middle of the envelope, making the right and left margins equal. Begin each of the other lines a little fatther to the right than the preceding line.

Do not rule the envelope with a pin, or with a pencil, even if you erase the mark.

Be careful not to address the envelope upside down. Write the address so plainly that it cannot be misunderstood,

Place the stamp at the upper right-hand corner of the envelope.

To fold a sheet of ordinary note-paper so that it will fit an envelope a little longer than the width of the sheet, lay the sheet before you with the first page up, and the double edge toward your left hand. Then turn the lower third of the sheet up, fold the upper third down over this, and press the folds.

If a large square envelope is used, only one fold should be made. Place the sheet before you in the manner described, turn the lower part of the sheet up until the lower and upper edges meet, and press the fold.

Insert the letter in the envelope in such a manner that it may be right side up when it is taken from the envelope and unfolded.

WRITTEN EXERCISE.

1. Copy on envelopes the foregoing superscriptions.

2. Write on envelopes the superscriptions of letters to be sent to —

- 1. Your father or guardian.
- 3. Your teacher.

2. One of your classmates. 4. A business firm.

5. Your uncle in a distant city.

V does the

BUSINESS LETTER.

dle of the Begin each preceding

cil, even if

n. Write

of the en-

vill fit an t, lay the uble edge the sheet folds. should be lescribed, nd upper

er that it clope and

to be sent

r. irm,

LESSON CXVIII.

A BUSINESS LETTER.

FORM OF BUSINESS LETTER.

619 Campbell St., Louisville, Ky., Seeember 23, 1889. Messrs. Harper & Brothers, Franklin Square, New York. Sirs: - Enclosed is a money order for two dollars (\$2), for which please send to my address a copy of "Harper's Young Seople" for one year, beginning with the next number.

> yours respectfully, James E. Turner.

What is the first thing spoken of in the body of the letter? What does the letter ask to have sent? Where is it to be sent? When is the subscription to begin?

Copy the foregoing letter. Pay particular attention to capital letters, marks of punctuation, and arrangement of the different parts.

LESSON CXIX.

LETTERS ORDERING PERIODICALS.

I.

Write a letter ordering "St. Nicholas," "Youth's Companion," "Le Monde Illustré," or some other magazine or paper that you would like to take.

Use your own name and address in the letter, and write as carefully as if the letter. were to be sent.

II.

Write a letter ordering some newspaper that is published near your home.

LESSON CXX.

CHANGE OF ADDRESS.

Suppose you are a subscriber for some magazine or paper, and that you wish to have the address changed. Write to the publishers and request to have the paper sent to your new address. Mention in your letter the name of the periodical, and give the old address as well as the new, T

ar

eg

ha be

son cur

I 2. 1 to v keep 3. I

EXERCISES IN COMPOSITION.

149

to capital to capital to capital

mpanion," r that you

write as

shed near

aper, and the pubaddress. give the

LESSON CXXI.

EXERCISES IN COMPOSITION.

To the Teacher. — Give frequent exercises in composition similar to the following. The written exercise should be preceded by an oral discussion of the subject.

EXERCISE I.

OUR SONG BIRDS.

1. Tell what the most common song birds are in your locality, and show how they aid man and give him pleasure.

2. Mention some of the enemies of birds, such as cats, owls, egg-collectors, etc.

3. Show what the effect of using birds for millinery purposes has been, and tell what you know about the societies that have been formed to prevent their destruction.

EXERCISE II.

YELLOWSTONE PARK.

1. Tell where Yellowstone Park is, give its area, and tell something of its surface. 2. Describe some of its great natural curiosities.

EXERCISE III.

A WESTERN RANCH.

Tell what a ranch is, and how it differs from a farm.
 Describe the way in which the cattle and sheep are allowed to wander about from place to place, tell how the herdsmen keep track of them, and how a ranchman knows his own stock.
 Describe the buildings and the manner of life on a ranch.

EXERCISE IV.

MIGRATION OF BIRDS.

Find out what you can about the Migration of Birds, and then tell in your own words -

1. What the migration of a bird is.

2. Mention the common migratory birds in your locality, and tell at what time they arrive in spring, and when they depart in autumn.

3. Tell why these birds migrate. State whether they feed upon insects, worms, fruit, seeds, fish, or other food, and show what effect the cold weather has upon their supply of food.

4. Tell how they migrate. Tell at what season and in what direction they take their flight; whether they travel in the daytime or at night, alone or in flocks; and how far they go.

EXERCISE V.

USES OF FORESTS.

1. Tell how forests affect the water courses; how they prevent floods and drouths; how they affect soil and climate; and mention any other uses of forests that occur to you.

EXERCISE VI.

THE SIGNAL SERVICE.

I. Tell what the object of the Signal Service is; how the warning of the approach of storms is given; how these weather reports aid people on shipboard and on land.

S

ye be

fa at

yo fri reį

asl the

EXERCISES IN COMPOSITION.

151

EXERCISE VII.

THE HUMAN SKIN.

Describe the structure of the skin. 2. State its uses.
 Tell what care it needs.

EXERCISE VIII.

MY FAVORITE BOOKS.

I. Tell which your favorite books are. 2. State your reasons for liking each.

EXERCI ... IX.

Write a letter to one of your friends, giving an account of your school work, and telling what part of the work you like best.

EXERCISE X.

You are obliged to leave school on account of illness in your family. Write a letter to your teacher stating the cause of your absence from school.

EXERCISE XI.

You promised to spend last evening at the home of one of your friends, but you were unable to do so. Write to your friend, giving a reason for your absence, and expressing your regret at not being able to keep the appointment.

EXERCISE XII.

Write to Messrs. J. C. Wilson & Co., 698 Craig St., Montreal, asking them to send you samples of their letter-paper sold by the pound.

Birds, and

cality, and depart in

they feed and show food. d in what the daygo.

they preate; and

how the weather

LESSON CXXII.

STUDY OF SELECTION.

ROBERT OF LINCOLN.

I.

Merrily swinging on brier and weed, Near to the nest of his little dame, Over the mountain-side or mead, Robert of Lincoln' is telling his name : Bob-o'-link, bob-o'-link, Spink, spank, spink ; Snug and safe is that nest of ours, Hidden among the summer flowers. Chee, chee, chee.

п.

Robert of Lincoln is gayly drest, Wearing a bright black wedding coat; White are his shoulders and white his crest, Hear him call in his merry note: Bob-o'-link, bob-o'-link, Spink, spank, spink; Look, what a nice new coat is mine, Sure there was never a bird so fine. Chee, chee, chee.

III.

Robert of Lincoln's Quaker wife, Pretty and quiet, with plain brown wings,

STUDY OF SELECTION.

Passing at home a patient life, Broods in the grass while her husband sings: Bob-o'-link, bob-o'-link, Spink, spank, spink; Brood, kind creature; you need not fear Thieves and robbers while I am here. Chee, chee, chee.

IV.

Modest and shy as a nun is she; One weak chirp is her only note. Braggart and prince of braggarts is he, Pouring boasts from his little throat: Bob-o'-link, bob-o'-link, Spink, spank, spink; Never was I afraid of man; Catch me, cowardly knaves, if you can. Chee, chee, chee.

v.

Six white eggs on a bed of hay, Flecked with purple, a pretty sight! There as the mother sits all day, Robert is singing with all his might: Bob-o'-link, bob-o'-link, Spink, spank, spink; Nice good wife, that never goes out, Keeping house while I frolic about. Chee, chee, chee.

VI.

Soon as the little ones chip the shell, Six wide mouths are open for food; Robert of Lincoln bestirs him well, Gathering seeds for the hungry brood. Bob-o'-link, bob-o'-link, Spink, spank, spink; This new life is likely to be Hard for a gay young fellow like me. Chee, chee, chee.

V11.

Robert of Lincoln at length is made Sober with work, and silent with care; Off is his holiday garment laid, Half-forgotten that merry air, — Bob-o'-link, bob-o'-link, Spink, spank, spink; Nobody knows but my mate and I Where our nest and our nestlings lie. Chee, chee, chee.

i

p

W

W

lin

VIII.

Summer wanes; the children are grown; Fun and frolic no more he knows; Robert of Lincoln's a humdrum crone; Off he flies, and we sing as he goes: Bob-o'-link, bob-o'-link, Spink, spank, spink;

STUDY OF SELECTION.

When you can pipe that merry old strain, Robert of Lincoln, come back again. Chee, chee, chee.

WILLIAM CULLEN BRYANT.

What is the poem about?

Read the first stanza. Where was Robert of Lincoln? What was he doing? What word would be used in prose instead of *mead*? What do the fifth and sixth lines tell? What are the two following lines about? What is meant by the nest's being *snug*? What is meant by its being *safe*? What are the closing words of the song?

Read the second stanza. What does the first line tell? What is the use of the second and third lines? What is meant by *his crest?* What is the hearer requested to do in the fourth line? What is the song about?

Read the third stanza. What are the first four lines about? Why is she called a *Quaker* wife? Which words describe her appearance? What does the wife do? Where does she brood? What does her husband sing to her?

Read the fourth stanza. What are contrasted in the first four lines? To what is the wife compared? What is said about her singing? What is the husband called? What are his words?

Read the fifth stanza. How many eggs are spoken of? Of what color were they? What did the mother do all day? What did Robert do?

Read the sixth stanza. What is the meaning of *chip*? What happened when the shells were chipped? What did Robert do then? What was his song now?

Read the seventh stanza. How did the work and care affect Robert? What is meant by *laying off his holiday garment*?

Ans. Changing his color.

What was half-forgotten? What is meant by *mate* in the seventh line? By *nestlings* in the eighth line?

Read the last stanza. What is the first statement? What is the meaning of *wanes*? What is the second statement? The third? To what does *he* refer in the second line? What is Robert called in the third line? Where does he go? When shall we welcome him back?

WRITTEN EXERCISE.

Copy the poem. Arrange the lines as they are arranged in your book.

LESSON CXXIII.

A

A

A

в

C: C:

C

Co Co Co D. De De De Dr E. Eso Fel Fla Fri

COMPOSITION.

Write about Robert of Lincoln.

HINTS. — Tell where Robert of Lincoln sings, and what he says in his song. Describe his appearance. Describe his wife, and tell what she does. Tell about the little ones. Tell about Robert's work and his departure.

hat is the hird? To led in the n back?

anged in

A 1a

what he his wife, ell about

LIST OF ABBREVIATIONS.

Ala Alabama.	10
	, , , , , , , , , , , , , , , , , , ,
Alg. Alberta.	General
Alg Algoma.	Gov Governor
A.M., Before noon (ante meridiem).	Hon Honorable
Ark Arkansas.	Idaho
Ariz Arizona.	III.
Assin Assiniboia.	Ind. Indiana
Ath Athabasca.	Ind. T Indian Territory.
Aug August.	Iowa or Ia Iowa.
Ave Avenue.	Jan January.
B.C. British Columbia.	Jr. or Jun.
California	Kans. or Kan Kansas.
Capt Captain	Kee Kansas.
Co Company	Ky Keewatin. Kentucky.
Counter	T.a. Kentucky.
Colonal	La Louisiana.
Colo, or Col.	Lab Labrador.
Conn. Connections	L.I. Long Island.
D.C District of Columbia	Lieut Lieutenant.
D.D Doctor of Divinity	LL.D Doctor of Laws.
Dec. December	M Noon (meridies).
Del Delaware.	Man Manitoba.
Dr Doctor.	Mass Massachusetts.
P: 1	M.C Member of Congress.
Esq. Esquire.	MI.D Doctor of Medicine
Feb February.	Md Maryland
Fla. February.	Maine
riona.	Mesars Gentlemen (Messieurs)
Fri Friday.	Mich Michigan,

Minn Minnesota.	P.M. Postmaster.
Miss Mississippi.	P.O. Post-office.
Mo Missouri.	Pres President.
Mon Monday.	Prof Professor.
Mont Montana.	P.S Postcript (post scriptum).
Mr. Mister.	Que. Quebec.
Mrs Mistress.	Rev Reverend.
Mt Mount.	R.I Rhode Island.
N North.	R.R Railroad.
N.A North America.	S South.
N.B. New Brunswick.	Sas Saskatchewan.
Nebr. or Neb Nebraska.	Sat Saturday.
Nev Nevada.	Sept September.
N.F.L Newfoundland.	Sr. or Sen Senior.
N.C. North Carolina.	S.C. South Carolina.
N. Dak Morth Dakota.	S. Dak South Dakota.
N.H. New Hampshire.	St Street.
N.J. New Jersey.	Sun Sunday.
N. Mex New Mexico.	Supt Superintendent.
No Number.	Tenn
Nov November.	Tex.
N.S. Nova Scotia.	Thurs Thursday.
N.Y New York.	Tues Tuesday.
N.W.T Northwest Territories.	U.S United States.
Ohio or O Ohio.	Utah Utah.
Oct October.	Va Virginia.
Okla. T Oklahoma Territory.	Vt. Vermont.
Ont Ontario.	W West.
Or Oregon.	Wash Washington.
p Page.	Wed Wednesday.
Pa. or Penn Pennsylvania.	Wis Wisconsin.
P.E.I Prince Edward Island.	Wyo Wyoming.
Ph.D Doctor of Philosophy.	W. Va West Virginia.
P.M Afternoon (post meridiem).	i i i i i i i i i i i i i i i i i i i
••	

A Ad Ad Ad Ad

> Ch Ch Co Co Co

Ca

Cor Cor Dic

Exc Exc *Has* How

INDEX.

President. Professor. scriptum). . Quebec. Reverend. ode Island. Railroad. · · South. katchewan. . Saturday. September. Senior. h Carolina. th Dakota. Street. . Sunday. rintendent. **Fennessee**. Texas. Thursday. . Tuesday. ted States. . . Utah. Virginia. . Vermont. . West. ashington. ednesday. Visconsin. Wyoming. t Virginia.

Postmaster. Post-office.

> Abbreviations, 24, 26, 35, 42, 157, 158. Addresses, 41-43; forms of, 41. Adjectives, 89. Adverb, 105. Apostrophe, 52, 56; in contractions, 52; in possessives, 81-84. Capital letters, use of, 3, 4, 7, 14, 16, 25, 34, 50, 56, 60, 62-63, 65. Change of address, 148. Christian names and surnames, 16. Comma, in address, 45, 46. Command, 44. Composition, 6, 11, 15, 17, 21, 24, 28, 31, 36, 39, 43, 48, 51, 53, 66, 69, 74, 77, 80, 85, 90, 96, 104, 108, 111, 120, 123, 124, 149-151, 156. Conjunctions, 121. Contractions, 51. Dictation exercises, 7, 13, 24, 46, 50, 53, 63, 65, 79, 86, 97, 118, 130. Exclamations, 126. Exclamation point, 126; use of, 127. Has and have, 26. How to write, addresses, 41; dates, 38; initials, 18; Mr. and Mrs., 23; the word I, 10; the words Uncle and Aunt, 22; the names of persons, 7; the names of cities, 14; the names of streets, 14; the names of the days, 25; the names

of the months, 34; the names of the seasons, 34. Initials, 18. Interrogation point, 4.

Intransitive verb, 100.

Is and are, 8.

It is I, etc., 119.

- Letter-Writing, 39-44, 131-148. Parts of a letter, 131; heading, 132, 133, 134; address, 132, 140-143; salutation, 132, 136, 137; body of letter, 132, 143, 144; conclusion, 132, 137-139.
 - Heading of letter, 132, 133; items in, 133; position of, 133; arrangement of parts, 133; punctuation of, 135; forms of, 134; cautions about, 135.
 - Address in letter, 132, 140; items in, 140; position of, 140; punctuation of, 141; use of titles in, 141-143: forms of, 140, 141.
 - Salutation, 132, 136; position of, 137; capitalization of, 137; punctuation of, 137; forms of, 136.
 - Body of letter, 132, 143; style of, 143; position of, 143; forms of, 40, 147; cautions about, 143, 144.

INDEX.

- Conclusion of letter, 132, 137– 139; capitalization of, 139; punctuation of, 139; forms of, 138.
- Superscription, 145, 146; position of, 146; arrangement of parts, 146; forms of, 145; cautions about, 146.

Folding a letter, 146.

Inserting letter in envelope, 146.

Position of postage-stamp, 146.

Forms of letters, 40, 132, 1471

Exercises in letter-writing, 39, 42,

43, 44, 131, 132, 135, 136, 137,

139, 143, 144, 146, 148, 151. List of abbreviations, 157, 158.

Names, 4, 58; proper and common, 59; Christian and surname, 16.

Negatives, 109; use of, 109.

Nominative forms of pronouns, 115.

- Object, of verb, 100; of preposition, 114.
- Objective forms of pronouns, 116.

Person, of pronouns, 87.

Picture lessons, 6, 17, 21, 31, 36, 48, 66, 77, 85, 111, 123.

Possessive forms, 81; of nouns, 81-84; of pronouns, 117.

Predicate, 57.

Prepositions, 114; object of, 114.

Pronouns, 87; nominative forms of, 115; objective forms of, 116; possessive forms of, 117.

Questions, 3.

Quotations, 48-50.

Quotation marks, 48, 49.

Review, 9, 13, 32, 55, 67, 68, 73, 78, 79, 97, 112, 113, 128-130.

Rules, for the use of capital letters, 3, 4, 7, 50, 56, 60, 62, 63, 65; for marks of punctuation, 3, 4, 18, 24, 46, 49, 56, 127; for plural forms, 71, 72, 73, 75, 76; for possessive forms, 82, 83, 84.

Script exercises, 2, 3, 4, 10, 11, 15, 25, 34, 40, 41, 132, 134, 136, 138, 140, 141, 145, 147.

- Selections, for reproduction, 24, 50, 51, 53, 69, 74, 80, 103; for study, 91, 103, 124, 127, 152; to be memorized, 11, 19, 33, 37, 86, 124, 127.
- Sentence, I; subject of, 57; predicate of, 57.

Singular and plural forms, of nouns, 71-73, 75, 76; of verbs, 101, 102.

Stanza, 71.

Statement, 1; form of, 3; parts of, 57. Study of selection, 91, 103, 124, 127, 152. Subject, of sentence, 57; of verb, 98. Summary of rules, 56.

The and an or a, 94; use of, 95.

This and that, 93.

Transitive verb, 100.

Verb, 98; subject of, 98; object of, 100; transitive, 100; intransitive, 100; singular and plural forms of, 101.

Was and were, 12.

Words, used as names, 58; derived from proper names, 64; used for nouns, 87; used with you, 29; used after *is* and *was*. 119; that assert, 98; describe, 89; point out, 93, 94; show *how*, when, or *where*, 104-108; show relation, 113; connect, 121.

apital letters, 3, 62, 63, 65; for ion, 3, 4, 18, 24, or plural forms, for possessive

, 10, 11, 15, 25, 1, 136, 138, 140,

uction, 24, 50, 103; for study, 2; to be memo-7, 86, 124, 127. 57; predicate

rms, of nouns, verbs, 101, 102.

3; parts of, 57. 3,124,127,152. 7; of verb, 98.

se of, 95.

8; object of, ; intransitive, lural forms of,

58; derived 64; used for vith you, 29; as, 119; that e, 89; point cow, when, or how relation,

