doc CA1 EA 77I51 ENG

DOCS
CA1 EA 77I51 ENG
International affairs: final
report
16771576

INTERNATIONAL AFFAIRS



- Final Report -

Submitted To:

Foreign Affairs & International Trade

March, 1997

16711576

INTRODUCTION AND METHODOLOGY

The Angus Reid Group was commissioned by the Department of Foreign Affairs and International Trade (DFAIT) to measure Canadians' support for humanitarian and development assistance. At the same time, respondents were also surveyed on attitudes regarding the ability of export and trade policy and programs to encourage employment growth. Between the dates of February 19 and 24, 1997, a random sample of 1,500 Canadians were interviewed.

The actual number of completed interviews in each region was as follows: B.C. - 200; Alberta - 135; Manitoba/Saskatchewan - 120; Ontario - 525; Quebec - 400; Atlantic - 120. These data were statistically weighted to ensure the sample's regional and age/sex composition reflects that of the actual Canadian population according to the 1991 Census data.

With a national sample of 1,500, one can say with 95 percent certainty that the results are within ± 2.5 percentage points of what they would have been had the entire adult Canadian population been polled. The margin of error will be larger within regions and for other sub-groupings of the survey population.

TABLE OF CONTENTS

| INTRODUCTION AND METHODOLOGY , | 1 |
|--|----|
| DETAILED FINDINGS | 2 |
| Section I: Canada's International Relations | 2 |
| Human Rights Violations | 2 |
| Canada's international policy | 2 |
| Support for Dialogue and engagement over isolation | 3 |
| Anti-Personnel Landmines | 6 |
| Awareness of International Treaty Initiative | 6 |
| Should Canada Take the Lead in Signing the Treaty? | 7 |
| Peace Building | 8 |
| Child Labour In Developing Countries | 9 |
| Perceived Causes of Child Labour in Developing Countries | 9 |
| What should the Canadian Government do about child labour in developing I countries? | 10 |
| Section I I: Trade, Jobs And Growth | П |
| Benefits Of Exports To Canadians | П |
| Job Creation Strategies | 12 |
| APPENDIX - QUESTIONNAIRE | 3 |
| APPENDIX II - DETAILED TABLES | 8 |

DETAILED FINDINGS

SECTION I: CANADA'S INTERNATIONAL RELATIONS

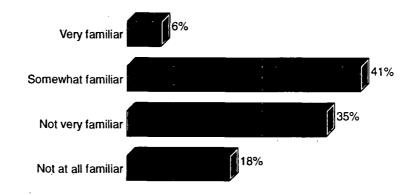
HUMAN RIGHTS VIOLATIONS

Canada's International Policy

While a plurality (41%) of Canadians are "somewhat familiar" with Canada's international policy when it comes to human rights violations by governments in other countries, most (53%) are either "not very familiar" (35%) or "not at all familiar" (18%) with it. Only six percent (6%) of respondents claim to be "very familiar" with Canada's policy.

Canada's International Policy for Human Rights Violations of Foreign Governments

"How familiar are you with Canada's international policy when it comes to human rights violations by governments in other countries: very familiar, somewhat familiar, not very familiar or not at all familiar?"



Base: All respondents: 1500

Across all socio-economic sub-groupings of respondents, there is very little variation with regard to those who are "very familiar" with Canada's international policy when it comes to human rights violations. Overall, there is only a small percentage (ranging from 3% of Quebec residents to 11% of both Albertans and university graduates) of the Canadian population that fit into this category.


I Least likely to be familiar with the policy (that is, respondents who say they are "not at all familiar" with it) include residents of Saskatchewan/Manitoba and Quebec (22%), Canadians aged 18 to 34 (22%), those who do not have a high school diploma (32%) and less affluent Canadians (20% of those with an annual income of less than \$30k).

Support For Dialogue And Engagement Over Isolation

In a preamble to the question, survey respondents were told by the Angus Reid Group that Canada now has a policy to use dialogue and engagement, rather than isolation, with respect to human rights violations in other countries. Almost four fifths (79%) of Canadians are in favour of this policy (31% strongly, 48% somewhat). One sixth (16%) are opposed to this policy (5% strongly, 11% somewhat), and the remaining five percent (5%) of the population doesn't know.

Dialogue and Engagement Vs. Isolation

"With respect to human rights violations in other countries, Canada now has a policy to use dialogue and engagement, rather than isolation, to influence governments to respect human rights. Do you strongly favour, somewhat favour, somewhat oppose or strongly oppose this policy?"



Base: All respondents: 1500


There are some groups of the Canadian population that are more likely than others to favour the nation's policy of dialogue and engagement. These groups are as follows:

- 84% of Quebecers (35% strongly, 49% somewhat)
- 83% of Albertans (25% strongly, 58% somewhat)
- 83% of university graduates (35% strongly, 48% somewhat)
- 83% of Canadians with an annual income of more than \$60k (33% strongly, 50% somewhat)
- 82% of Canadians aged 18 to 34 (25% strongly, 57% somewhat)

Support for Canada's policy toward Cuba is widespread and is only opposed by a small minority. A plurality (44%) of Canadians "somewhat support" Canada's current policy of maintaining relations with Cuba to promote good government and respect for human rights in that country while continuing to trade with them. A further two fifths (39%) of the population "strongly support" this policy. One in ten (10%) are "somewhat opposed" and half that number (5%) are "strongly opposed" to this policy.

Support for Current Canadian Policy toward Cuba

"Canada's policy towards Cuba is to maintain relations to promote good government and respect for human rights in that country while continuing to trade with them. Do you strongly support, somewhat support, somewhat oppose, or strongly oppose the current Canadian policy toward Cuba?"



Base: All respondents: 1500

There is some variation within sub-groups of the Canadian population as to who is most likely to support Canada's current policy towards Cuba. These groups are as follows:

- 90% of university graduates (49% strongly, 41% somewhat)
- 87% of those earning more than \$60k (44% strongly, 43% somewhat)
- 86% of British Columbians (43% strongly, 43% somewhat)
- 86% of Quebecers (36% strongly, 50% somewhat)
- 85% of Saskatchewan/Manitoba residents (34% strongly, 51% somewhat)
- 86% of Canadians over the age of 55 (48% strongly, 38% somewhat)
- 85% of men (45% strongly, 40% somewhat)

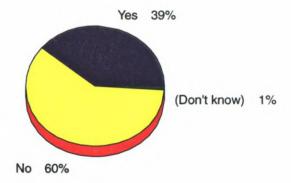
ANTI-PERSONNEL LANDMINES

Awareness Of International Treaty Initiative

Two fifths (39%) of Canadians are aware of a Canadian initiative to negotiate and sign an international treaty that would ban anti-personnel landmines all over the world by the end of this year.

Awareness of International Treaty to Ban Anti-Personnel Landmines

"Have you seen heard or read anything about a Canadian initiative to negotiate and sign an international treaty that would ban anti-personnel landmines all over the world by the end of this year?"



Base: All respondents: 1500

Some segments of the Canadian population are more likely than others to have heard of this country's initiative. The groups most likely to be aware of the initiative are British Columbians (47%), residents of Saskatchewan or Manitoba (45%), Canadians over the age of 55 (56%), men (49%), university graduates (53%) and more affluent Canadians (43%).

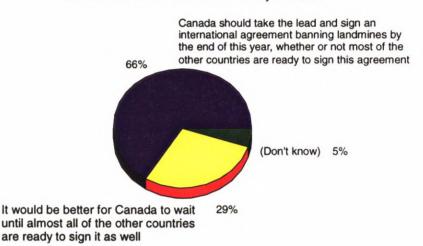
Least likely to have heard of the landmine initiative are Quebecers (70%), Canadians aged 18 to 34 (72%), women (69%), and those without a high school diploma (67%).

Should Canada Take The Lead In Signing The Treaty?

Two thirds (66%) of Canadians think that Canada should take the lead and sign an international agreement banning landmines by the end of this year, whether or not most of the other countries are ready to sign this agreement. Three in ten (29%) feel that it would be better for Canada to wait until almost all of the other countries are ready to sign it as well. Five percent (5%) of Canadians aren't sure which option they prefer.

Views of Signing Ban for Anti-Personnel Landmines

Which of these two views is closer to your own?"



Base: All respondents: 1500

Canadians most likely to support Canada taking the lead include British Columbians (77%), men (70%), university graduates (76%) and more affluent Canadians (76%).

PEACE BUILDING

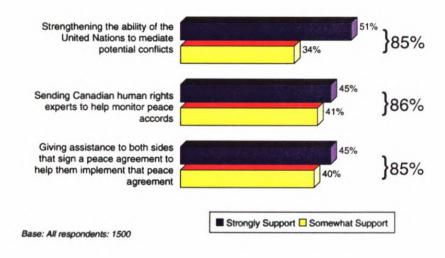
Respondents were asked whether or not they support Canada's participation in three types of peace building initiatives, as follows:

- Sending Canadian human rights experts to help monitor peace accords
- Strengthening the ability of the United Nations to mediate potential conflicts
- Giving assistance to both sides that sign a peace agreement to help them implement that peace agreement

All three received support from at least eighty-five percent (85%) of the population (total proportion of respondents who either strongly or somewhat support the type of assistance).

Support for Peace Building Initiatives

"Would you support Canada's participation in ...?"



"Strengthening the ability of the United Nations to mediate potential conflicts" received the greatest proportion of strong support (51%), while the other two types of assistance both received strong support from slightly fewer Canadians (45% each).

In terms of opposition, "Sending Canadian human rights experts to help monitor peace accords" and "Strengthening the ability of the United Nations to mediate potential conflicts" both received opposition (strongly or somewhat) from about one eighth (13%) of the population, while just over one in ten (11%) opposed "Giving assistance to both sides that sign a peace agreement to help them implement that peace agreement".

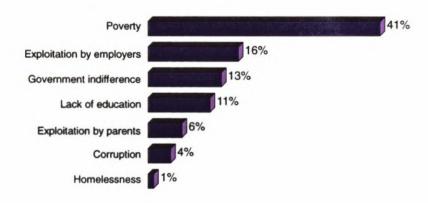
CHILD LABOUR IN DEVELOPING COUNTRIES

Perceived Causes Of Child Labour In Developing Countries

Poverty was the most commonly (41%) cited cause of child labour in developing countries. Other perceived causes include exploitation by employers (16%), government indifference (13%), lack of education (11%), exploitation by parents (6%), corruption (4%) and homelessness (1%).

Causes of Child Labour

"The problem of child labour in developing countries has been in the news lately. What do you think are the most important causes of this problem in developing countries?"



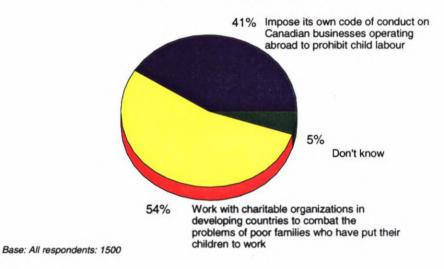
Base: All respondents: 1500

What Should The Canadian Government Do About Child Labour In Developing Countries?

More than half (54%) of Canadians think the Canadian government should work with charitable organizations in developing countries to combat the problems of poor families who have to put their children to work. Two fifths (41%) think Canada should impose its own code of conduct on Canadian businesses operating abroad to prohibit child labour.

Responsibilities of the Canadian Government

"Should the Canadian government ...?"



Across all demographic sub-groups of the population, Canadians show stronger support for Canada working with charitable organizations as a means of combating child labour. This option received its highest levels of support from residents of Saskatchewan/Manitoba (61%), Canadians aged 35 to 54 (57%), those without a high school diploma, and middle income households (59% of those earning \$30 to \$59k).

SECTION II: TRADE, JOBS AND GROWTH

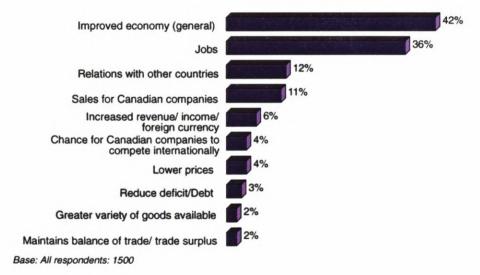
Respondents to the survey were asked to think for a moment about Canadian exports, trade and job creation.

BENEFITS OF EXPORTS TO CANADIANS

A plurality (42%) of Canadians see an improved economy as a benefit of exports. Jobs (36%) received the second highest number of mentions. Other cited benefits include relations with other countries (12%), sales for Canadian companies (11%), increased revenue/income (6%), a chance for Canadian companies to compete internationally (4%) and lower prices (4%).

Benefits of Exports to Canadians

"Thinking about exports and trade, what are the benefits of exports to Canadians?"



JOB CREATION STRATEGIES

Respondents were asked to judge the effectiveness of four activities to promote employment creation through international business and trade. Almost nine in ten (87%) see "encouraging small and medium-sized companies to export more" as an effective method for creating new jobs (41% very effective, 46% moderately effective). "Encouraging foreign companies to build new plants in Canada" was also seen as a very effective strategy to create jobs.

The following table summarizes the ratings for each of the activities:

| Strategy | Very Effective | Moderately Effective | Total |
|---|-------------------|-------------------------|-------|
| Encouraging small and medium-sized | 41% | 46% | 87% |
| companies to export more | | | |
| Encouraging foreign companies to build new plants in Canada | 41% | 43% | 84% |
| Trade Missions by Prime Minister Chrétien and other government and business leaders to other countries to promote new business | 23% | 52% | 75% |
| Provide more services to Canadian businesses abroad at Canadian embassies around the world | 16% | 47% | 63% |

| | Foreign | Affairs | & | International | Trade |
|--|---------|----------------|---|---------------|-------|
|--|---------|----------------|---|---------------|-------|

APPENDIX I - QUESTIONNAIRE

Section 3: International Affairs

Now let's switch to a different topic.

I. How familiar are you with Canada's international policy when it comes to human rights violations by governments in other countries: very familiar, somewhat familiar, not very familiar or not at all familiar?

Very familiar

Somewhat familiar

Not very familiar

Not at all familiar

2. With respect to human rights violations in other countries, Canada now has a policy to use dialogue and engagement, rather than isolation, to influence governments to respect human rights. Do you strongly favour, somewhat favour, somewhat oppose or strongly oppose this policy?

Strongly favour

Somewhat favour

Somewhat oppose

Strongly oppose

3. Canada's policy towards Cuba is to maintain relations to promote good government and respect for human rights in that country while continuing to trade with them. Do you strongly support, somewhat support, somewhat oppose or strongly oppose the current Canadian policy toward Cuba?

Strongly support

Somewhat support

Somewhat oppose

Strongly oppose

4. Have you seen, heard or read anything about a Canadian initiative to negotiate and sign an international treaty that would ban anti-personnel landmines all over the world by the end of this year?

Yes

No

(ROTATE STATEMENTS)

5. (Some/Other) people say that Canada should take the lead and sign an international agreement banning landmines by the end of this year, whether or not most of the other countries are ready to sign this agreement.

(Some/Other) people say that it would be better for Canada to wait until almost all of the other countries are ready to sign this agreement as well.

Which of these two views is closer to your own?

Sign agreement by the end of the year

Wait for other countries

Canada is considering undertaking the following activities to help build peace in war-torn parts of the world. Would you strongly support, somewhat support, somewhat oppose or strongly oppose Canada's participation in the following activities? (READ STATEMENTS)

Statements

- 6. Sending Canadian human rights experts to help monitor peace accords
- 7. Strengthening the ability of the United Nations to mediate potential conflicts, such as the recent one in Zaire (zaa-eer) in Africa, before they become major conflicts.
- 8. Giving assistance to both sides that sign a peace agreement to help them implement that peace agreement.

Responses

Strongly support

Somewhat support

Somewhat oppose

Strongly oppose

9. The problem of child labour in developing countries has been in the news lately. What do you think are the most important causes of this problem in developing countries? (DO NOT READ) (ACCEPT ALL RESPONSES)

Poverty

Lack of education

Exploitation by employers Corruption

Exploitation by parents

Government indifference

Homelessness

Other

10. Some people have suggested that Canadian companies should follow a code of conduct which would prohibit buying any goods or services that use child labour. Other people say a code would be impossible to enforce, and would do nothing to solve the social causes of the problem. Should the Canadian government (ROTATE STATEMENTS):

Impose its own code of conduct on Canadian businesses operating abroad to prohibit child labour? or

Work with charitable organizations in developing countries to combat the problems of poor families who have put their children to work?

11. Thinking about exports and trade, what are the benefits of exports to Canadians? (DO NOT READ LIST) (RECORD ALL MENTIONED)

Jobs

Lower prices

Reduce deficit/Debt

Improved economy (general)

Sales for Canadian companies

Relations with other countries

Other (SPECIFY)

Nothing - No benefits

Thinking about jobs, a number of proposals have been made to create more jobs in Canada. For each, I would like you to tell me how effective each one would be in creating new jobs: not at all effective, not very effective, moderately effective, or very effective. How about (READ ITEMS)

Items

- 12. Encouraging foreign companies to build new plants in Canada
- 13. Encouraging small and medium-sized companies to export more
- 14. Provide more services to Canadian businesses abroad at Canadian embassies around the world
- 15. Trade Missions by Prime Minister Chretien and other government and business leaders to other countries to promote new business

Responses

Not at all effective

Not very effective

Moderately effective

Very effective

| Foreign Affairs & International Trad | Foreign | Affairs | & | International | Trad |
|--------------------------------------|---------|----------------|---|---------------|------|
|--------------------------------------|---------|----------------|---|---------------|------|

18

APPENDIX II - DETAILED TABLES

i1. How familiar are you with Canada's international policy when it comes to human rights violations by governments in other countries: very familiar, somewhat familiar, not very familiar or not at all familiar?

| | | | | PROV | INCE | | | | AGE | | GEN | IDER | | EDUC | ATION | | II | NCOME | |
|---|-------------------------|-------------------------|--------------------------|-------------------------|-------------------------------|-------------------------|-------------------------|-------------------------|------------------------------|-------------------------|-------------------------|-------------------------|--|-------------------------------|-------------------------|-------------------------------|-------------------------------|-------------------------|-------------------------|
| | Total | ВС | AB S | SK/MB | ON | PQ | ATL. | 18-34 | 3 5 - 54 | 55+ | Male F | emale | <hs f<="" th=""><th></th><th>ome t Sec.</th><th>Univ</th><th><\$30K \$3</th><th>30-59K</th><th>\$60K+</th></hs> | | ome t Sec. | Univ | <\$30K \$3 | 30-59K | \$60K+ |
| Base: All respondents | | | | | | | | | | | | | | | | | | | |
| Unweighted Weighted | 1500 1500 | 200 18 3 | 135 135 | 120 111 | 525 559 | 400 385 | 120 126 | 499 55 3 | 704 537 | 296 409 | 749 730 | 751 770 | 214 219 | 399 397 | 505 514 | 379 367 | 371 395 | 5 3 2 527 | 453 423 |
| Very familiar Somewhat familiar Not very familiar Not at all familiar (DK/NS) | 6% 41% 35% 18% | 5% 45% 34% 16% | 11% 39% 32% 18% | 4% 41% 33% 22% | 7% 48% 30% 14% 1% | 3% 32% 43% 22% | 5% 36% 40% 19% | 5% 35% 37% 22% | 5% 43% 35% 17% * | 7% 47% 31% 13% | 7% 47% 30% 15% | 4% 36% 39% 20% | 5% 26% 38% 32% | 4% 38% 35% 22% 1% | 4% 42% 38% 16% | 11% 53% 28% 7% 1% | 5% 34% 41% 20% 1% | 6% 40% 35% 19% | 6% 49% 31% 14% |

i2. With respect to human rights violations in other countries, Canada now has a policy to use dialogue and engagement, rather than isolation, to influence governments to respect human rights. Do you strongly favour, somewhat favour, somewhat oppose or strongly oppose this policy?

| | | | | PROV | INCE | | | | AGE | | GEN | DER | | EDUC | CATION | | 1 | NCOME | |
|---|-------------------------------|-------------------------------|-------------------------------|-------------------------------|-------------------------------|-------------------------------|-------------------------------|-------------------------------|-------------------------------|---------------------------------|-------------------------------|-------------------------------|---|------------------|-------------------------------|-------------------------------|------------------------------|-------------------------------|-------------------------------|
| | Total | вс | AB S | SK/MB | ON | PQ | ATL. | 18-34 | 35-54 | 55+ | Male F | emale | <hs< th=""><th></th><th>Some st Sec.</th><th>Univ</th><th><\$30K \$</th><th>30-59K</th><th>\$60K+</th></hs<> | | Some st Sec. | Univ | <\$30K \$ | 30-59K | \$60K+ |
| Base: All respondents | | | | | | | | <u> </u> | | · · · · · · · · · · · · · · · · | | | | | | (| <u> </u> | | |
| Unweighted Weighted | 1500 1500 | 200 183 | 135 135 | 120 111 | 525 559 | 400 385 | 120 126 | 499 553 | 704 537 | 296 409 | 749 730 | 751 770 | 214 219 | 399 397 | 505 514 | 379 367 | 371 395 | 532 527 | 453 423 |
| Strongly favour Somewhat favour Somewhat oppose Strongly oppose (DK/NS) | 31% 48% 11% 5% 5% | 31% 49% 11% 4% 5% | 25% 58% 10% 5% 2% | 26% 52% 12% 3% 7% | 32% 44% 13% 5% 6% | 35% 49% 10% 4% 2% | 31% 45% 13% 5% 6% | 25% 57% 11% 4% 3% | 32% 45% 13% 6% 5% | 39% 38% 11% 4% 7% | 31% 48% 12% 6% 3% | 32% 48% 11% 3% 6% | 30% 43% 12% 7% 9% | 51% 10% 7% | 33% 47% 13% 3% 4% | 35% 48% 10% 3% 3% | 32% 46% 9% 5% 8% | 28% 51% 13% 4% 4% | 33% 50% 11% 4% 2% |

i3. Canada's policy towards Cuba is to maintain relations to promote good government and respect for human rights in that country while continuing to trade with them. Do you strongly support, somewhat support, somewhat oppose or strongly oppose the current Canadian policy toward Cuba?

| | | | | PROV | INCE | | | | AGE | | GEN | DER | | EDUC | ATION | | IN | COME | |
|---|-------------------------------|------------------------------|------------------------------|-------------------------------|-------------------------------|------------------------------|-------------------------------|-------------------------------|------------------------------|------------------------------|------------------------------|-------------------------------|--|-------------------------------|-------------------------------|------------------------|-------------------------------|-------------------------------|------------------------------|
| | Total | ВС | AB S | SK/MB | ON | PQ | ATL. | 18-34 | 35-54 | 55+ | Male F | emale | <hs h<="" th=""><th></th><th>ome t Sec.</th><th>Univ</th><th><\$30K \$3</th><th>80-59K</th><th>\$60K+</th></hs> | | ome t Sec. | Univ | <\$30K \$3 | 80-59K | \$60K+ |
| Base: All respondents | | | | | | | | | | | | | | | | | | | |
| Unweighted Weighted | 1500 1500 | 200 183 | 135 135 | 120 111 | 525 559 | 400 38 5 | 120 126 | 499 553 | 704 537 | 296 409 | 749 730 | 751 770 | 214 219 | 399 397 | 505 514 | 379 367 | 371 395 | 532 527 | 453 423 |
| Strongly support Somewhat support Somewhat oppose Strongly oppose (DK/NS) | 39% 44% 10% 5% 2% | 43% 43% 7% 4% 3% | 37% 45% 9% 4% 4% | 34% 51% 10% 3% 3% | 41% 39% 11% 8% 2% | 36% 50% 8% 3% 3% | 37% 43% 12% 5% 3% | 35% 47% 12% 5% 2% | 36% 45% 9% 6% 3% | 48% 38% 8% 5% 2% | 45% 40% 8% 6% 2% | 33% 47% 12% 4% 3% | 34% 41% 12% 9% 5% | 33% 48% 12% 4% 3% | 38% 44% 10% 6% 2% | 49% 41% 6% 3% | 36% 45% 10% 5% 4% | 37% 45% 11% 5% 1% | 44% 43% 8% 5% 1% |

i4. Have you seen, heard or read anything about a Canadian initiative to negotiate and sign an international treaty that would ban anti-personnel landmines all over the world by the end of this year?

| | | | | PROV | INCE | | | 1 | AGE | | GEN | DER | | EDU | CATION | | I | NCOME | |
|------------------------|------------------|-----------------|------------------|------------|------------------|------------------|------------------|-----------------|------------------|-----------------|-----------------|------------------|---|------------------|-----------------|------------------|------------------|------------------|-----------------|
| | Total | BC | AB | SK/MB | ON | PQ | ATL. | 18-34 | 35-54 | 55+ | Male F | emal e | <hs i<="" th=""><th></th><th>Some st Sec.</th><th>Univ</th><th><\$30K \$</th><th>30-59K</th><th>\$60K+</th></hs> | | Some st Sec. | Univ | <\$30K \$ | 30-59K | \$60K+ |
| Base: All respondents | | | | | | | | | | | | <u></u> | | | | | | | |
| Unweighted Weighted | 1500 1500 | 200 183 | 135 135 | 120 111 | 525 559 | 400 385 | 120 126 | 499 553 | 704 537 | 296 409 | 749 730 | 751 770 | 214 219 | 399 397 | 505 514 | 379 367 | 371 395 | 532 527 | 453 423 |
| Yes No (DK/NS) | 39% 60% 1% | 47% 53% - | 41% 59% 1% | | 42% 58% 1% | 29% 70% 1% | 39% -61% - | 27% 72% * | 38% 61% 1% | 56% 44% - | 49% 51% * | 30% 69% 1% | 33% 67% - | 33% 66% 1% | 37% 63% * | 53% 46% 1% | 34% 65% 1% | 37% 62% 1% | 43% 57% * |

i5. Which of these two views is closer to your own?

| | | | | PROV | INCE | | | | AGE | | GEN | DER | | EDU | CATION | | 11 | NCOME | |
|--|------------------|------------------|------------------|------------------|------------------|------------------|------------------|------------------|------------------|------------------|------------------|------------------|--|------------------|------------------|------------------|------------------|------------------|------------------|
| | Total | ВС | AB : | SK/MB | DN | PQ | ATL. | 18-34 | 35-54 | 55+ | Male F | ema l e | <hs i<="" th=""><th></th><th>Some st Sec.</th><th>Univ</th><th><\$30K \$3</th><th>30-59K</th><th>\$60K+</th></hs> | | Some st Sec. | Univ | <\$30K \$3 | 30-59K | \$60K+ |
| Base: All respondents | | | | | | | | | | | | | | | | | | | |
| Unweighted Weighted | 1500 1500 | 200 183 | 135 135 | 120 111 | 525 559 | 400 385 | 120 126 | 499 553 | 704 537 | 296 409 | 749 730 | 751 770 | 214 219 | 399 397 | 505 514 | 379 367 | 371 395 | 532 527 | 453 423 |
| Sign agreement by the end of the year Wait for other countries (DK/NS) | 66% 29% 5% | 77% 19% 3% | 70% 25% 5% | 65% 32% 3% | 71% 24% 5% | 55% 39% 6% | 62% 33% 5% | 64% 33% 3% | 71% 23% 7% | 64% 31% 5% | 70% 25% 5% | 63% 32% 5% | 50% 44% 6% | 64% 31% 4% | 68% 28% 4% | 76% 18% 6% | 59% 37% 4% | 67% 28% 6% | 76% 21% 3% |

i6. Would you support Canada's participation in ...?

| | | | | PROV | INCE | | | | AGE | | GEN | DER | | EDU | CATION | | I | NCOME | |
|---|------------------------------|------------------------------|------------------------------|-------------------------|------------------------------|------------------------------|------------------------------|------------------------------|------------------------------|-------------------------------|------------------------------|------------------------------|--|------------------------------|------------------------------|------------|------------------------------|------------------------|-----------------------------|
| | Total | ВС | AB S | K/MB | ON | PQ | ATL. | 18-34 | 35-54 | 55+ | Male F | emale | <hs h<="" th=""><th></th><th>Some st Sec.</th><th>. Univ</th><th><\$30K \$3</th><th>30-59K</th><th>\$60K+</th></hs> | | Some st Sec. | . Univ | <\$30K \$3 | 30-59K | \$60K+ |
| Sending Canadian human rights ex | perts to help mor | nitor pe | ace ac | cords. | | | | | | | | | | | | | | | |
| Base: All respondents | | | | | | | - | | | | | • | | | | | | | |
| Unweighted Weighted | 1500 1500 | 200 183 | 135 135 | 120 111 | 525 55 9 | 400 385 | 120 126 | 499 553 | 704 537 | 296 409 | 749 730 | 75 1 770 | 214 219 | 399 397 | 505 514 | 379 367 | 371 395 | 532 527 | 453 423 |
| Strongly support Somewhat support Somewhat oppose Strongly oppose (DK/NS) | 45% 41% 8% 5% 1% | 43% 39% 9% 7% 2% | 40% 46% 6% 7% 1% | 41% 42% 14% 3% | 45% 41% 6% 6% 2% | 46% 41% 7% 5% 1% | 57% 32% 9% 1% 1% | 48% 40% 7% 4% 1% | 45% 42% 6% 5% 1% | 42% 40% 10% 6% 2% | 47% 39% 7% 6% 1% | 43% 42% 9% 5% 2% | 41% 40% 8% 9% 3% | 41% 45% 8% 6% 1% | 45% 41% 8% 3% 2% | 6% | 42% 40% 9% 7% 3% | 45% 43% 6% 5% | 50% 39% 7% 3% * |

i6. Would you support Canada's participation in ...?

| | | | | PROV | INCE | | | | AGE | | GEN | DER | | EDU | CATION | | I | NCOME | |
|---|------------------------------|------------------------------|------------------------------|-------------------------------|------------------------------|------------------------------|------------------------------|-------------------------------|------------------------------|------------------------------|------------------------------|-------------------------------|--|------------------------------|------------------------------|------------------------------|------------------------------|------------------------------|------------------------------|
| | Total | ВС | AB S | SK/MB | ON | PQ | ATL. | 18-34 | 35-54 | 55+ | Male F | emale | <hs h<="" th=""><th></th><th>Some st Sec.</th><th>Univ</th><th><\$30K \$3</th><th>30-59K</th><th>\$60K+</th></hs> | | Some st Sec. | Univ | <\$30K \$3 | 30-59K | \$60K+ |
| Strengthening the ability of the United | Nations | to media | te pot | ential | confl | icts | | | | | | | | | | · • · · · · · | | | |
| Base: All respondents | | | | | | | | | | | | | | | | | | | |
| Unweighted Weighted | 1500 1500 | 200 183 | 135 135 | 120 111 | 525 559 | 400 385 | 120 126 | 499 553 | 704 5 3 7 | 296 409 | 749 730 | 751 770 | 214 219 | 399 397 | 505 514 | 379 367 | 371 395 | 532 527 | 453 423 |
| Strongly support Somewhat support Somewhat oppose Strongly oppose (DK/NS) | 51% 34% 8% 5% 2% | 51% 34% 9% 5% 1% | 47% 41% 6% 3% 3% | 49% 34% 11% 5% 1% | 53% 30% 7% 7% 3% | 48% 39% 8% 4% 2% | 58% 29% 7% 2% 3% | 47% 38% 10% 4% 2% | 55% 32% 6% 5% 2% | 51% 31% 8% 7% 4% | 53% 33% 6% 6% 2% | 48% 35% 10% 4% 3% | 41% 37% 9% 9% 4% | 50% 34% 8% 6% 2% | 53% 34% 8% 4% 2% | 56% 33% 6% 4% 2% | 46% 35% 9% 6% 4% | 54% 32% 8% 3% 2% | 55% 36% 5% 4% 1% |

i6. Would you support Canada's participation in ...?

| | | | | PROV | INCE | | | | AGE | | GEN | DER | | EDUC | CATION | | | INCOME | |
|---|------------------------------|------------------------------|-------------------------------|------------------------------|------------------------------|------------------------------|------------------------------|---------------------------------------|------------------------------|-------------------------------|------------|------------------------------|---|------------------------------|------------------------------|------------------------------|------------------------------|------------------------------|------------------------------|
| | Total | BC | AB S | K/MB | ON | PQ | ATL. | 18-34 | 35-54 | 55+ | Male F | emale | <hs f<="" th=""><th>-</th><th>Some st Sec.</th><th>Univ</th><th><\$30K !</th><th>\$30-59K</th><th>\$60K+</th></hs> | - | Some st Sec. | Univ | <\$30K ! | \$30-59K | \$60K+ |
| Giving assistance to both sides that si | gn a peac | e agreem | ent to | help | them i | mpleme | nt tha | t peace | agreem | ent. | | | · | | | | | | |
| Base: All respondents | | | | | | | | · · · · · · · · · · · · · · · · · · · | | | | | | | | | | | |
| Unweighted Weighted | 1500 1500 | 200 183 | 135 135 | 120 111 | 525 559 | 400 385 | 120 126 | 499 553 | 704 537 | 296 409 | 749 730 | 751 770 | 214 219 | 399 397 | 505 514 | 379 367 | 371 395 | 532 527 | 453 423 |
| Strongly support Somewhat support Somewhat oppose Strongly oppose (DK/NS) | 45% 40% 7% 4% 3% | 47% 36% 8% 6% 3% | 36% 47% 10% 4% 3% | 37% 49% 9% 5% 1% | 46% 38% 7% 5% 4% | 47% 42% 7% 3% 2% | 48% 36% 7% 3% 6% | 47% 42% 7% 3% 1% | 47% 38% 6% 5% 3% | 39% 40% 10% 5% 5% | | 44% 40% 8% 4% 4% | 34% 46% 11% 6% 3% | 47% 39% 9% 3% 2% | 45% 41% 5% 5% 3% | 49% 38% 6% 3% 4% | 46% 38% 9% 5% 2% | 43% 42% 6% 4% 5% | 48% 41% 6% 4% 1% |

i7. The problem of child labour in developing countries has been in the news lately. What do you think are the most important causes of this problem in developing countries?

| | | | | PROV | INCE | | | | AGE | | GEN | DER | | EDUC | CATION | | 11 | NCOME | |
|---|--|--|--|--|---|--|---|---|---|--|---|--|--|--|---|--|--|--|--|
| | Total | вс | AB S | K/MB | ON | PQ | ATL. | 18-34 | 35-54 | 55+ | Male F | emale | <hs i<="" th=""><th></th><th>Some st Sec.</th><th>Univ</th><th><\$30K \$3</th><th>30-59K</th><th>\$60K+</th></hs> | | Some st Sec. | Univ | <\$30K \$3 | 30-59K | \$60K+ |
| Base: All respondents | | | | ÷ | | | | | | | | | | | | | | | |
| Unweighted Weighted | 1500 1500 | 200 183 | 135 135 | 120 111 | 525 559 | 400 385 | 120 126 | 499 553 | 704 537 | 296 409 | 749 730 | 751 770 | 214 219 | 399 397 | 505 514 | 379 367 | 371 395 | 532 527 | 453 423 |
| Poverty Exploitation by employers Exploitation by parents Homelessness Lack of education Corruption Government indifference Other (DK/NS) | 41% 16% 6% 11% 11% 4% 13% 36% | 36% 17% 6% 1% 10% 5% 12% 35% 16% | 33% 11% 3% - 6% 7% 13% 47% 10% | 45% 12% 3% 1% 13% 5% 11% 36% 15% | 41% 17% 6% 1% 10% 5% 14% 33% 9% | 49% 18% 7% * 14% 2% 14% 39% 9% | 36% 10% 3% 2% 11% 3% 13% 13% | 37% 13% 5% 1% 11% 2% 14% 39% | 45% 17% 3% 1% 11% 6% 15% 37% 9% | 43% 17% 9% 1% 11% 5% 10% 32% 11% | 39% 15% 4% 1% 10% 4% 13% 40% 9% | 44% 16% 7% 1% 13% 4% 14% 32% 13% | 37% 12% 5% 2% 7% 3% 12% 28% 22% | 34% 15% 7% 1% 11% 4% 13% 35% 13% | 44% 16% 6% 1% 13% 4% 14% 35% 9% | 48% 17% 4% * 12% 6% 14% 44% 4% | 39% 13% 5% 1% 9% 4% 10% 34% | 17% 6% 1% 14% 5% 15% 34% 9% | 39% 16% 4% * 12% 3% 16% 45% 7% |

i8. Should the Canadian government ...?

| | | | | PRO\ | /INCE | | | | AGE | | GEN | DER | | EDUC | ATION | | II | NCOME | |
|--|--------------|------------|------------|------------|------------|------------|------------|------------|------------|------------|------------|------------|------------|------------|---------------|------------|------------|------------|------------|
| | Total | ВС | AB | SK/MB | ON | PQ - | ATL. | 18-34 | 35-54 | 55+ | Male F | emale | <нѕ н | _ | ome t Sec. | Univ | <\$30K \$3 | 30-59K | \$60K+ |
| Base: All respondents | | | | | | , | | | • | | | | | | | | · | | |
| Unweighted Weighted | 1500 1500 | 200 183 | 135 135 | 120 111 | 525 559 | 400 385 | 120 126 | 499 553 | 704 537 | 296 409 | 749 730 | 751 770 | 214 219 | 399 397 | 505 514 | 379 367 | 371 395 | 532 527 | 453 423 |
| Impose its own code of conduct on Canadian businesses operating abroad to prohibit child labour | 41% | 38% | 38% | 35% | 38% | 46% | 48% | 45% | 38% | 38% | 42% | 39% | 35% | 42% | 42% | 40% | 38% | 38% | 43% |
| Work with charitable organizations in developing countries to combat the problems of poor families who have put their children to work | 54% | 57% | . 52% | 61% | 56% | 51% | 49% | 52% | 57% | 54% | 52% | 56% | 57% | 54% | 52% | 55% | 56% | 59% | 52% |
| (DK/NS) | 5% | 5% | 10% | 4% | 6% | 3% | 3% | 3% | 5% | 9% | 6% | 5% | 8% | 4% | 6% | 4% | 7% | 4% | 5% |

i9. Thinking about exports and trade, what are the benefits of exports to Canadians?

| | | | | PRO\ | INCE | | | _ | AGE | - | GEN | DER | | EDUC | ATION | : | 11 | NCOME | |
|---|----------|------------|----------|-------|------|-----|------|-------|-------|-----|--------|-------------|---|-----------|---------------|----------|-----------|--------|----------|
| | Total | BC | AB S | SK/MB | ON | PQ | ATL. | 18-34 | 35-54 | 55+ | Male F | emale | <hs h<="" th=""><th></th><th>ome t Sec.</th><th>Univ</th><th><\$30K \$</th><th>30-59K</th><th>\$60K+</th></hs> | | ome t Sec. | Univ | <\$30K \$ | 30-59K | \$60K+ |
| Base: All respondents | <u> </u> | | | | | | | | | | | | <u></u> | | | | | | |
| Unweighted | 1500 | 200 | 135 | 120 | 525 | 400 | 120 | 499 | 704 | 296 | 749 | 751 | 214 | 399 | 505 | 379 | 371 | 532 | 453 |
| Weighted | 1500 | 183 | 135 | 111 | 559 | 385 | 126 | 553 | 537 | 409 | 730 | 770 | 219 | 397 | 514 | 367 | 395 | 527 | 423 |
| Jobs | 36% | 40% | 30% | 31% | 39% | 36% | 31% | 31% | 38% | 41% | 44% | 29% | 27% | 32% | 37% | 46% | 31% | 35% | 44% |
| Lower prices | 4% | 2% | 3% | 1% | 3% | 8% | 1% | 3% | 4% | 5% | 3% | 5% | 5% | 4% | 4% | 4% | 5% | 3% | 3% |
| Reduce deficit/Debt | 3% | 1% | 3% | 2% | 4% | 2% | 3% | 3% | 3% | 3% | 3% | 3% | 3% | 2% | 3% | 4% | 5% | 2% | 4% |
| Improved economy (general) | 42% | 53% | 42% | 42% | 44% | 34% | 46% | 42% | 45% | 38% | 43% | 41% | 31% | 38% | 44% | 51% | 34% | 44% | 48% |
| Sales for Canadian companies | 11% | 9% | 8% | 16% | 12% | 11% | 10% | 10% | 10% | 14% | 10% | 12% | 10% | 12% | 10% | 11% | 10% | 11% | 13% |
| Relations with other countries | 12% | 12% | 8% | 15% | 13% | 15% | 6% | 14% | 13% | 10% | 11% | 14% | 10% | 11% | 14% | 13% | 13% | 14% | 10% |
| Increased revenue/ income/ foreign | 6% | 7% | 9% | 5% | 5% | 6% | 9% | 7% | 6% | 6% | 6% | 6% | 2% | 6% | 8% | 7% | 7% | 6% | 6% |
| currency | | | | | | | | | | | | | ļ | | | | | | |
| Greater variety of goods available | 2% | 2% | 5% | 2% | 1% | 3% | 3% | 4% | 2% | 1% | 1% | 3% | 1% | 1% | 3% | 3% | 2% | 3% | 2% |
| Maintains balance of trade/ trade | 2% | 1% | 5% | 2% | 1% | 1% | 3% | 1% | 2% | 3% | 2% | 2% | 3% | 1% | 1% | 3% | 1% | 1% | . 2% |
| surplus | | | | | | | | | | | | | | | | | | | |
| Improves standard of living | 1% | 3% | 2% | - | 1% | * | | 1% | 1% | 1% | 2% | * | - | 1% | 1% | 2% | 1% | * | 2% |
| We have plenty of resources | 1% | 1% | - ' | - | * | 1% | 2% | 1% | * | 1% | 1% | * | - | 1% | 1% | * | 1% | - 1% | - |
| Greater quality goods available | 1% | * | - | - | 1% | 1% | - | * | 1% | 1% | 1% | * | * | * | 1% | 1% | - | . 1% | 1% |
| Chance for Canadian companies to | 4% | 4% | 3% | 3% | 3% | 8% | 2% | 4% | 5% | 3% | 4% | 4% | 2% | 4% | 4% | 6% | 3% | 4% | 6% |
| compete internationally | ı | | | | | | | Ì | | 1 | | | | | | | | | |
| Increase in technology | 1% | 1% | 2% 1% | - | * | 3% | - | 1% | 1% | 1% | 2% | 1% | - | * | 1% | 3% | * | 2% | 1% |
| Good idea to export/ major benefit | * | · • | 1% | 2% | * | - | - | * | * | * | * | * | * | * | * | - | 1% | - | * |
| (unspecified) | | | | | | | | ļ | | | | | | | | | 1 | | |
| More profit | * | * | 1% | | - | * | 1% | * | * | - 1 | * | * | * | - | * | 1% | | * | 12 |
| Promotes trade/ expand our market | 1% | 1% | 1% | 2% | 1% | 1% | 1% | 1% | 1% | * | 1% | 1% | * | 1% | 1% | 1% | 1% | 1% | 1% |
| Avoid isolation | * | * | - | - | * | - | - | l - | * | - 1 | * | * | * | - | | * | - | * | * |
| Increased competitiveness | * | . - | 1% | 1% | * | - | - | * | * | - | * | * | * | * | * | - | <u> </u> | 1% | - |
| Financial stability/ stability/ strong | 1% | - | 1% | 1% | * | 1% | 1% | 1% | * | 1% | 1% | * | 1% | * | * | 1% | * | * ` | 1% |
| dollar | İ | | | | | | | | | | | | ļ · | | | | l . | | |
| Self sufficient | * ' | - | - | - | * | - | 1% | * | * | - [| | * | - | * | - | 1% | * | - | 1% |
| Increased productivity | * | 1% | - | - | * | - | - | * | - | - 1 | * | | - | _ | . = | * | 1 : | - | * |
| Improved education | * | - | 2% | - | * | - | - | - | ** | * | * | * | - | π | * | * | * | * | * |
| Improved social fabric/ social programs | * | 1% | 1% | - | - | - | - | * | 264 | | | | ر آء | - | | | 1 1 | | |
| Other | 2% | 1% | 5% | 3% | 2% | 1% | - | 1% | 2% | 2% | 2% | 2% | 1% | 2% 5% | 2% | 2% | 1% | 2% | 2% |
| Nothing - No benefits | 4% | 4% | 3% | | 4% | 3% | 1% | 4% | 4% | 3% | 3% | 4% 15% | 9% 24% | 5% 15% | 2% 9% | 1% 4% | 5% | 4% | 1% 4% |
| (DK/NS) | 12% | 5% | 11% | 15% | 9% | 15% | 18% | 13% | 11% | 11% | 8% | 10% | 24% | 15% | У% | 4% | 19% | 12% | 476 |

i10. How effective each one would be in creating new jobs?

| | | | | PRO\ | /INCE | | | | AGE | | GEN | DER | | EDU | CATION | | 11 | NCOME | |
|---|-------------------------------|-------------------------------|-------------------------------|------------------|------------------------------|-------------------|-------------------------|-------------------------------|------------------------------|-------------------------------|---------------------------------------|-------------------------------|--|-------------------------------|-------------------------------|-------------------------------|-------------------------------|------------------------------|------------------------------|
| | Total | ВС | AB S | SK/MB | ON | PQ | ATL. | 18-34 | 35-54 | 55+ | Male F | emale | <hs th="" }<=""><th></th><th>Some st Sec.</th><th>. Univ</th><th><\$30K \$3</th><th>30-59K</th><th>\$60K+</th></hs> | | Some st Sec. | . Univ | <\$30K \$3 | 30-59K | \$60K+ |
| Encouraging foreign companies to bu | uild new plants | in Car | nada | | ·········· | ··· | | | | | · · · · · · · · · · · · · · · · · · · | | | | · | | | | |
| Base: All respondents | | | | | | | | | | | <u> </u> | | | | | | | | |
| Unweighted Weighted | 1500 1500 | 200 183 | 135 135 | 120 111 | 525 559 | 400 385 | 120 126 | 499 55 3 | 704 537 | 296 409 | 749 730 | 751 770 | 214 219 | 399 397 | 505 514 | 379 367 | 371 395 | 532 527 | 453 423 |
| Not at all effective Not very effective Moderately effective Very effective (DK/NS) | 5% 10% 43% 41% 1% | 5% 11% 47% 37% 1% | 3% 12% 51% 30% 4% | 9% 51% 36% | 5% 8% 38% 47% 1% | 13% 43% 39% | 5% 12% 45% 37% | 5% 11% 42% 42% 1% | 5% 8% 41% 45% 2% | 6% 12% 48% 33% 1% | 5% 11% 41% 42% 1% | 5% 10% 45% 39% 1% | 8% 9% 43% 39% 1% | 4% 11% 41% 43% 1% | 5% 10% 44% 40% 1% | 3% 11% 44% 39% 2% | 7% 12% 41% 40% 1% | 4% 9% 46% 39% 1% | 3% 9% 44% 44% 1% |

i10. How effective each one would be in creating new jobs?

| | | | | PROV | INCE | | | | AGE | | GEN | DER | | EDUC | CATION | | II | NCOME | |
|---|------------------------------|------------------------------|-------------------------------|-------------------------------|------------------------------|------------------------------|-------------------------------|-------------------------------|------------------------------|------------------------------|------------------------------|------------------------------|---|-------------------------------|------------------------------|------------------------------|------------------------------|-------------------------------|------------------------------|
| | Total | вс | AB S | SK/MB | ON | PQ | ATL. | 18-34 | 35-54 | 55+ | Male F | emale | <hs h<="" th=""><th>_</th><th>Some st Sec.</th><th>Univ</th><th><\$30K \$3</th><th>30-59K</th><th>\$60K+</th></hs> | _ | Some st Sec. | Univ | <\$30K \$3 | 30-59K | \$60K+ |
| Encouraging small and medium-sized comp | anies to | export m | ore | | ~= | | | | | | | | | | | | | | |
| Base: All respondents | | | | | | | | | | | | | | | | | | | |
| Unweighted Weighted | 1500 1500 | 200 183 | 135 135 | 120 111 | 525 559 | 400 385 | 120 126 | 499 553 | 704 537 | 296 409 | 749 730 | 751 770 | 214 219 | 399 397 | 505 514 | 379 367 | 371 395 | 532 527 | 453 423 |
| Not at all effective Not very effective Moderately effective Very effective (DK/NS) | 3% 9% 46% 41% 2% | 4% 9% 52% 34% 1% | 1% 13% 56% 29% 2% | 1% 12% 48% 38% 1% | 4% 8% 45% 41% 2% | 2% 6% 39% 53% 1% | 1% 11% 49% 37% 2% | 3% 10% 46% 39% 2% | 3% 8% 45% 43% 1% | 2% 8% 47% 42% 2% | 3% 8% 44% 43% 2% | 3% 9% 47% 39% 2% | 4% 6% 50% 38% 1% | 3% 10% 44% 42% 1% | 2% 9% 46% 41% 2% | 2% 8% 45% 43% 2% | 4% 9% 48% 39% 1% | 2% 10% 46% 41% 1% | 2% 6% 45% 46% 1% |

ilo. How effective each one would be in creating new jobs?

| | | | | PRO\ | INCE | | | | AGE | | GEN | DER | 1 | EDUC | CATION | | I | NCOME | |
|---|-------------------------------|--------------------------------|--------------------------------|-------------------------------|--------------------------------|-------------------------------|-------------------------------|-------------------------------|--------------------------------|--------------------------------|-------------------------------|-------------------------------|---|-------------------------------|--------------------------------|-------------------------------|--------------------------------|-------------------------------|-------------------|
| | Total | BC | AB S | K/MB | DN | PQ | ATL. | 18-34 | 35-54 | 55+ | Male F | emale | <hs i<="" th=""><th></th><th>Some st Sec.</th><th>. Univ</th><th><\$30K \$</th><th>30-59K</th><th>\$60K+</th></hs> | | Some st Sec. | . Univ | <\$30K \$ | 30-59K | \$60K+ |
| Provide more services to Canadian busin | esses abro | oad at C | anadia | an emba | ssies | around | the w | orld | | | | | | | | | | | |
| Base: All respondents | | | | | | | | | | | | | | | | | | | - |
| Unweighted Weighted | 1500 1500 | 200 183 | 135 135 | 120 111 | 525 559 | 400 385 | 120 126 | 499 55 3 | 704 537 | 296 409 | 749 730 | 751 770 | 214 219 | 399 397 | 505 514 | 379 367 | 371 395 | 532 527 | 453 423 |
| Not at all effective Not very effective Moderately effective Very effective (DK/NS) | 9% 23% 47% 16% 5% | 11% 23% 50% 10% 6% | 7% 30% 42% 10% 11% | 8% 31% 38% 16% 7% | 10% 20% 49% 17% 4% | 9% 22% 45% 20% 4% | 5% 27% 52% 14% 3% | 6% 23% 51% 16% 4% | 11% 23% 46% 16% 4% | 10% 23% 42% 16% 9% | 9% 22% 48% 16% 4% | 9% 23% 45% 16% 7% | 10% 21% 39% 22% 8% | 8% 21% 51% 15% 4% | 10% 22% 47% 15% 5% | 8% 27% 46% 15% 5% | 11% 24% 42% 17% 6% | 7% 24% 50% 14% 4% | 22% 50% 18% |

| | | | | PRO\ | /I NCE | | | | AGE | | GEN | DER | | EDUC | CATION | • | [1] | NCOME | |
|---|-------------------------------|-------------------------------|-------------------------------|-------------------------------|-------------------------------|-------------------------------|-------------------------------|-------------------------------|-------------------------------|-------------------------------|-------------------------------|-------------------------------|---|-------------------|-------------------------------|-------------------------------|-------------------------------|-------------------------------|-------------------------------|
| | Total | BC | AB S | SK/MB | ON | PQ | ATL. | 18-34 | 35-54 | 55+ | Male F | emale | <hs< th=""><th></th><th>Some st Sec</th><th>. Univ</th><th><\$30K \$3</th><th>30-59K</th><th>\$60K+</th></hs<> | | Some st Sec | . Univ | <\$30K \$3 | 30-59K | \$60K+ |
| Trade Missions by Prime Minister C | hretien and oth | ner gove | rnment | t and b | ous i nes | s lead | lers to | other o | ountri | es to | promote | new bus | siness | | | | | | |
| Base: All respondents | | | | | | | | | | | | | | | | · | | ; | |
| Unweighted Weighted | 1500 1500 | 200 183 | 135 135 | 120 111 | 525 559 | 400 385 | 120 126 | 499 553 | 704 537 | 296 409 | 749 730 | 751 770 | 214 219 | 399 397 | 505 514 | 379 367 | 371 395 | 532 527 | 453 423 |
| Not at all effective Not very effective Moderately effective Very effective (DK/NS) | 7% 16% 52% 23% 2% | 8% 16% 46% 26% 4% | 8% 17% 53% 20% 2% | 4% 19% 52% 24% 1% | 8% 12% 53% 24% 3% | 6% 19% 52% 20% 2% | 7% 15% 55% 23% 1% | 6% 20% 52% 20% 2% | 8% 14% 51% 25% 2% | 8% 12% 53% 23% 4% | 7% 15% 51% 26% 1% | 7% 16% 53% 20% 3% | 7% 17% 45% 27% 4% | 18% 48% 22% | 6% 13% 57% 22% 2% | 5% 16% 53% 23% 3% | 9% 18% 49% 22% 2% | 6% 14% 54% 23% 3% | 5% 16% 52% 25% 1% |



DOCS
CA1 EA 77I51 ENG
International affairs : final report
16771576

ACCOPRESS 2507

BF - RED BY - YELLOW
BG - BLACK BA - TANGERINE
BD - GREY BB - ROYAL BLUE
BU - BLUE BX - EXECUTIVE RED
BP - GREEN

SPECIFY NO. & COLOR CODE

ACCO CANADIAN COMPANY LTD. TORONTO CANADA