CIHM Microfiche Series (Monographs)

ICMH Collection de microfiches (monographies)



Canadian Institute for Historical Microreproductions / Institut canadien de microreproductions historiques



## Technical and Bibliographic Notes / Notes techniques et bibliographiques

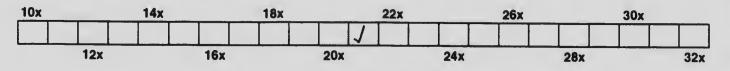
The Institute has attempted to obtain the best original copy available for filming. Features of this copy which may be bibliographically unique, which may alter any of the images in the reproduction, or which may significantly change the usual method of filming are checked below. L'Institut a microfilmé le meilleur exemplaire qu'il lui a été possible de se procurer. Les détails de cet exemplaire qui sont peut-être uniques du point de vue bibliographique, qui peuvent modifier une image reproduite, ou qui peuvent exiger une modification dans la méthode normale de filmage sont indiqués ci-dessous.

Coloured covers / Couverture de couleur		Coloured pages / Pages de couleur
Covers damaged /		Pages damaged / Pages endommagées
Couverture endommagée		Pages restored and/or laminated / Pages restaurées et/ou pelliculées
Covers restored and/or laminated /		
Couverture restaurée et/ou pelliculée	$\checkmark$	Pages discoloured, stained or foxed / Pages décolorées, tachetées ou piquées
Cover title missing / Le titre de couverture manque		Pages detached / Pages détachées
Coloured maps / Cartes géographiques en couleur		Showthrough / Transparence
Coloured ink (i.e. other than blue or black) /		Chewinough / Hanspalence
Encre de couleur (i.e. autre que bleue ou noire)		Quality of print varies / Qualité inégale de l'impression
Coloured plates and/or illustrations /		adame mogule de impression
Planches et/ou illustrations en couleur		Includes supplementary material / Comprend du matériel supplémentaire
Bound with other material /		
Relié avec d'autres documents		Pages wholly or partially obscured by errata slips, tissues, etc., have been refilmed to ensure the best
Only edition available /		possible image / Les pages totalement ou
Seule édition disponible		partiellement obscurcies par un feuillet d'errata, une pelure, etc., ont été filmées à nouveau de façon à
Tight binding may cause shadows or distortion along interior margin / La reliure serrée peut causer de		obtenir la meilleure image possible.
l'ombre ou de la distorsion le long de la marge		Opposing pages with varying colouration or
intérieure.		discolourations are filmed twice to ensure the best
Blank leaves added during restorations may appear within the text. Whenever possible, these have been omitted from filming / II se peut que certaines pages blanches ajoutées lors d'une restauration apparaissent dans le texte, mais, lorsque cela était possible, ces pages n'ont pas été filmées.		possible image / Les pages s'opposant ayant des colorations variables ou des décolorations sont filmées deux fois afin d'cotenir la meilleure image possible.

This item is filmed at the reduction ratio checked below / Ce document est filmé au taux de réduction indiqué ci-dessous.

Additional comments /

Commentaires supplémentaires:



The copy filmed here has been reproduced thenks to the generosity of:

National Library of Canada

The images appearing here are the best quality possible considering the condition and legibility of the original copy and in keeping with the filming contract specifications.

Originel copies in printed peper covers ere filmed beginning with the front cover end ending on the lest pege with a printed or illustreted impression, or the beck cover when eppropriete. All other originel copies ere filmed beginning on the first pege with e printed or illustreted impression, end ending on the last pege with e printed or illustreted impression.

The lest recorded freme on each microfiche shall contain the symbol  $\longrightarrow$  (meaning "CON-TINUED"), or the symbol  $\nabla$  (meaning "END"), whichever epplies.

Meps, pletes, cherts, etc., mey be filmed at different reduction retios. Those too lerge to be entirely included in one exposure are filmed beginning in the upper left hend corner, left to right end top to bottom, es many fremes es required. The following diegrams illustrete the method: L'exemplaire filmé fut reproduit grâce à la générosité de:


Bibliothèque nationale du Canada


Les images suiventss ont été reproduites avsc le plus grand soin, compte tenu de la condition st de la netteté de l'exemplaire filmé, et en conformité evec les conditions du contret de filmege.

Les exempleires origineux dont la couverture en pepier est imprimée sont filmés en commençent per le premier plet et en terminent soit per le dernière pege qui comporte une empreinte d'Impression ou d'Illustretion, soit per le second plet, selon le ces. Tous les eutres exempleires origineux sont filmés en commençent par le première pege qui comporte une emprainte d'impression ou d'Illustretion et en terminent per le dernière page qui comporte une telle empreinte.


Un des symboles suivants appareitra sur la dernière imege de chaque microfiche, selon le cas: le symbole → signifie "A SUIVRE", le symbole ♥ signifie "FIN".

Les certes, planches, tableeux, etc., peuvent être filmés à des teux de réduction différents. Lorsque le document est trop grend pour être reproduit en un seul cliché, il est filmé à pertir de l'engle supérieur geuche, de geuche à droite, et de heut en bes, en prenent le nombre d'imeges nécesseire. Les diegremmes suivants illustrent le méthode.

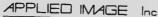




1	2	3
4	5	6



I



1653 East Main Street Rochester, New York 14609 USA (716) 482 - 0300 - Phone (716) 288 - 5989 - Fox

# ONTARIO'S SUCCESSFUL FINANCING

Revenues Applied For Enlarged Public Services.

6 -17 **b** 3

.

•

١

- ,4

**\$**71

W. S. Johnston & Co'y, Limited, Printers 106-108 Adelaide Street West, Toronto

.

891041

# Ontario's Successful Financing

# Revenues Applied for Enlarged Public Services

#### INCOME.

1904,	Under	the	Old Regime	\$4,464,100
1913,	Under	Sir	James Whitney	11,188,302
1918,	Under	$\mathbf{Sir}$	William Hearst	19,270,123

Ontario's Finances are so well managed that there is no controversy with regard to them. This was not always the situation. Under the Old Regime—that which was supplanted when Sir James Whitney eame to office—there was a very small revenue, and there were constr<sup>41</sup>v recurring deficits, laying the foundation for burdensome t\_sation and heavy debt.

#### THE NEV POLICY.

The new Government set above the development of the revenue, with the result that by 1913 — income had been raised from \$4,464,100 to \$11,188,302. The present Administration has pursued a like policy of reform, and it now has a revenue—not derived from burdensome taxation, but from earefully-considered sources —of \$19,270,123.

#### HOW THE REVENUE IS RAISED.

It is important to note the care with which the revenue has been increased and maintained. In the first place the insufficient grant from the Dominion was dealt with. The Government  $r \sim$ draws from the Federal Treasury, as a result of its representations on behalf of Ontario, practically one million more per annum than the Province received in 1904. The Dominion grant has gone up thus since 1904:

1904	\$1,339,287
1907	
1908	> 100 880
1911	0.000.050
	· · ·

3

This has been accomplition, which was threathad been inaugurated. <sup>3</sup> without the resort to provincial taxaome years ago before the new policy

## MORE FROM CORPORATIONS.

The taxes upon corporations, which derive their profits from direct dealings with the people, 1. we been amplified, under legislation passed in 1906, 1911 and 1914. A comparison of the corporation taxes for the following four years will make clear the policy that has been pursued. The taxes collected have been as follows:

1904	\$420,627
1913	937,599
1917	1,795,188
1918	1,803,805
	1,000,000

The individual eitizen is to this extent relieved of the danger of direct provincial taxation.

#### MORE FROM SUCCESSION DUTIES.

The duties collected from estates passing from owner to owner under Wills or Administrations have been made more equitable, and as a consequence they yield more largely to the Province without being burdenson e. Estates willed to a father, mother, husband, wife, child, son-in-law or daughter-in-law pay no tax if the property does not exceed \$25,000 in value, and estates going to others are exempt if they are not valued at more than \$5,000. Yet the revenue collected from these duties has increased in the following manner:

1904	\$i58,699
1913	1,146,144
1917	3,229,226
1918	3,157,566

This source of income protects the eitizen against the direct tax.

#### MOTOR AND AMUSEMENT TAXES.

The taxes on Motor Vehicles have been largely increased by the Government since 1914. The collections have been as follows:

1914	\$149.210
1915	334,759
1916	639,987
1917	930,753
1918	1,214,903

Legislation introduced during the session of 1916 increased the taxes on Race Meetings, which had been taxed in 1914 at \$500 per day, to \$1,250 per day. The revenues from this source have been:

1914	\$42.250
1915	42,350
19 <sup>1</sup> J	136,265
1917	100,723

For only a portion of the year, as the meetings were closed as a war measure.

New revenues were produced by the Government in 1916 by the imposition of a tax on amusements. The revenue, which is increasing, has been:

**}**.

1916	\$243.918
1917	587,721
1918	<b>531,00</b> 0

During 1919 the revenue from this source will reach \$800,000, and will offset the loss of revenue consequent upon the passage of the Ontario Temperance Act.

#### THE GREATER REVENUE.

The new policy has made the following changes in the principal revenue items:

	1904	1918
Dominion Subsidy	\$1,339,287	\$2,396,378
Lands, Forests and Mines		2,964,161
Succession Duty		$3,\!157,\!566$
Corporation Tax	420,627	1,803,805
Provincial Secretary	100,661	246,066
Public Institutions	110.002	863,090
Game and Fisherics	47.383	493,699
Motor Licenses	1.282	1,214,093
Amusement Tax	nii	5 1 000

#### LARGER GRANTS TO THE PEOPLE

With an increased revenue the Government has been able to add to the grants for useful services. Thus the outback pon education has been enlarged in the following manner:

<b>191</b> 0	*_
1911	] ,
1912	
1913	
1914	
1915	2,067
1916	
1917	
1918	2,799,64
1919 (Voted)	, ,

õ

It will be observed that the educational outlay for 1919 is more than double that of 1910.

Again, the grants for Hospitals and Charities have been made larger. They were.

In	1904	\$236.592
In	1913	416,812
In	1917	543,536
In	1918	574,757
		013,101

It will be seen that the Government is granting \$126,724 more per year than in 1913 and nearly two and a half times the amount expended on Hospitals and Charities in 1904.

On Agriculture the increased expenditure is over a million per annum. In 1904 the agricultural outlays by the Government were \$475,000. Since 1914 the appropriations for agriculture have been:

1914		\$1,483,001
1915		1.195.000
1917		1,363,038
1918	,	1,506,546
1919		1,676,235

Then no less than a sum than \$4,013,000 has been expended under the anthority of a special Act of the Legislature for the development of Northern Ontario. The annual outlays on this important service have been:

191?	\$236,833,57
191	1,063,655.55
1914	816,225.25
1915	665,425.17
1916	668,318.17
1917	517,145.15
1918	654,446.00

#### \$4,613,048.86

In addition there has been spent \$2,338,000 on colonization roads during the period in question. These two sums make an expenditure of \$6,649,000 in six years, or \$1,108,000 per annum.

Along with these increased expenditures has come a division of the tax laid upon railways among the municipalities. This grant to the people direct averages \$68,000 per annum, and in 1918 amounted to \$928,652.

## THE BALANCE SHEET.

Despite the larger outlays upon ment and necessary enter prises the Government has been able to make a favorable balance. From 1905 to 1914 the income and outgo were:

Ordinary Ordinary	Expenditure	- ;	$\frac{\$ 8.170,416}{87,415,315}$
Surp	lus		\$755.101

The four years under Sir William Hearst give the following results:

19`.5 15`16 1917	$\frac{13,841,339.64}{18,269,697.23}$	Expenditure. \$12,704,362,16 12,706,332,90 16,518,222,64	Surplus, \$271,370,03 1,135,006,74 1,751,374,59
1918	19,270 173.71	17,460,404,05	1 809 719 66

The total ordina or venue for the years 1915-1918 was \$64,356,792.77, and the dinary expenditure \$59,389,321.75, and the total surplus \$4,967,471.02, or an average annual surplus for the four years of \$1,241,867.75.

Thus the era of deficits and of increasing debt has been passed.

## WAR EXPENDITURE.

No discussion of the finances would be comple. If the facts relative to the special war expenditures were not given.

At the Session of 1915, the Hon. Mr. McGarry, the Provincial Treasurer, introduced the Provincial War Tax Act providing for a tax for war purposes of one mill on the dollar on all rateable proper  $\pm$  in the Province. At that time the Treasurer announced that every dollar collected would be spent for war purposes alone. The su-of \$8,118,275.24 has been received from the war tax, and represents within a few thousand dollars the total amount the Province will collect, as the tax was repealed at the last Session. The expenditure is \$1,709,569.98. So up to the present time there has been expended by the Province for war purposes \$1,591,294.74 more than received. By the time the Province has paid the obligations for war purposes, relief, repatriation and reconstruction measures, the amount expended for the war will far exceed the amount received from the mill on the dollar tax.

Among the expenditure for war purposes is notably the sum of \$1,359,056 for the construction, equipment, maintenance and extension of the Ontario Military Hospital at Orpington.

Practically every relief organization associated with allied countries received grants from the Ontario Government. Relief measures are represented by an expenditure to date of \$3,033,538, including:

Gift of flour to Mother Country.	\$780,000
Giits to British Navy and Belgian Relief.	526,000
Grant for purchase of machine guns	500,000
Grants for soldiers' comforts	363,000
Grants for relief of Halifax sufferers.	200,000
Grants for Maple Leaf Clubs	97,000
Grants for athletic goods for soldiers	27,000
Grants for Great War Veterans	50.000
For the expenses of Patriotic, Red Cross, and food pro-	00.000
duction eampaigns through the Organization of	
Resources Commission	760,000
Soldiers' Aid Commission, including home for children	172,000
Recruiting grants	166,000
Returned Soldiers and Sailors Land Settlement Act	780,000
Grants to Patriotic Funds	2,101,000
Farm tractors, greater production, food, fuel. seed and	2,101,000
grain	983,000
_	000,000

Э

#### A BIRD'S EYE VIEW.

The record of the Government in the handling of the finances is one of which it may be proud.

It eams to power when the Province was threatened with deficits and a heavy debt.

It re-arranged the revenue in such a way as to make it produce more than ever before—and this without laying taxes upon the people, other than those of a corporation nature.

It has increased the outlays upon the great services.

Education receives \$2,000,000 more than it did under the old regime.

Agriculture enjoys added grants aggregating a million a year.

The work of developing the North country has been forwarded by greatly increased expenditures.

To the service of the Empire in the great war the Government has devoted nearly \$10,000,000.

And the finances are in a healthy condition—so healthy, indeed, that whereas there was a deficit under the old conditions, the Province has enjoyed during the past four years a surplus averaging \$1,200,000 annually.

8

