
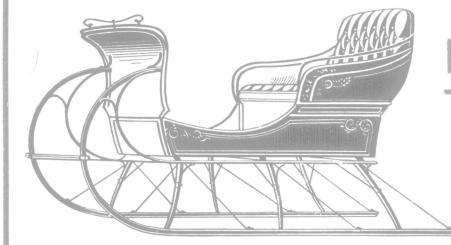
No Load Too Heavy FOR Adams' Farm Sleighs

SYRMERS ADVOCAPE AND DOME SOURNAL WINNIPE

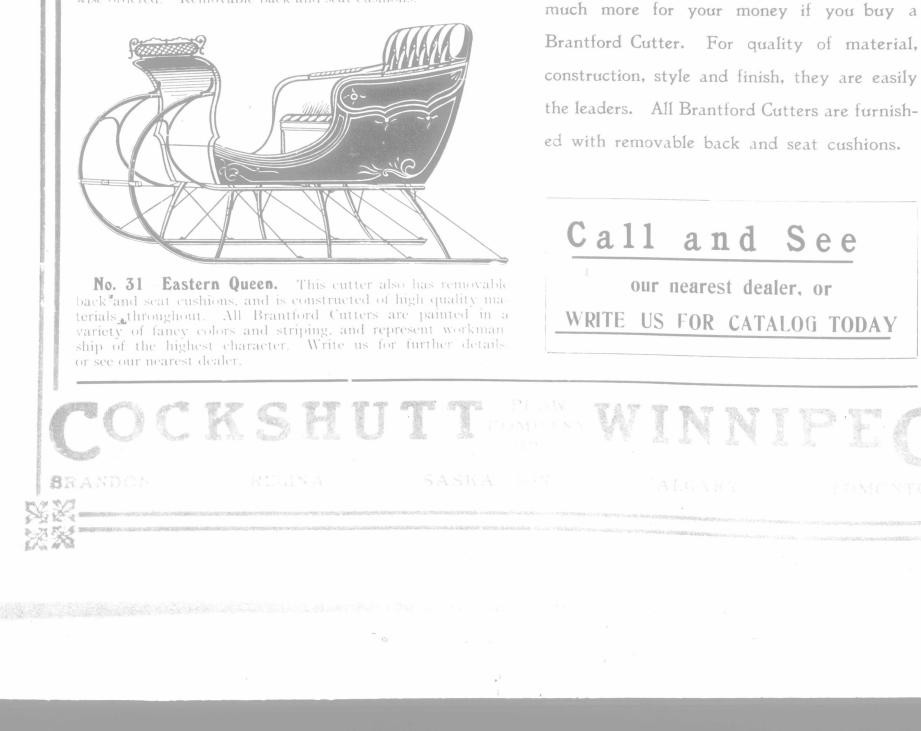


ADAMS' FARM SLEIGH

These sleighs have Camel Backed White Oak Runners. 6 inches deep and 6 feet long. The front bench is well reinforced and there is a block on the pole to raise the doubletree from the horses' heels. The runners are protected by long, wide steel nose plates, and there are also heavy stark pins. The 2-inch runners have $2\frac{1}{4} \ge \frac{1}{4}$ inch spring steel shoes, or 2 inch cast shoes; and the $2\frac{1}{2}$ inch runners have $2\frac{1}{2} \ge \frac{3}{8}$ inch spring steel shoes, or $2\frac{1}{2}$ inch cast shoes.



No. 27—Brant Special. This cutter has second growth Hickory Beams and Knees, Rock Elm Runners and XXX Shafts. There are steel braces throughout: $1\frac{1}{2}$ inch channel steel shoeing on $\frac{2}{5}$ inch runner; shifting bar shafts, unless otherwise ordered. Removable back and seat cushions.



Adams' Farm Sleighs are made extra strong and 'are well re-inforced throughout. They are specially suitable to the West, where rough and uneven roads are often encountered with. The job illustrated here is very solid and substantial. It represents the biggest sleigh value in Canada today. See it at our nearest dealer.

Brantford Cutters

> Here is another line that does credit to Canadian manufactures. No matter what price you are prepared to pay you will get much more for your money if you buy a