
PLOWS! PLOWS!




No. 4 A Plow.

This is in every sense a General Pu pose Plow, and for general use has n equal. Easy to hold, of easy draft, an suited to all kinds of land. Will clean i any kind of soil. Steel Beam, Steel Cou ter, and best quality Soft Centre Stee Mouldboard.

No. 7 Plow.

This is a wide Plow for summer fallow and fall ploughing. The Soft Centre Steel
Mouldboard is so shaped as to make a grand Jointer Plow, and will cover stubble and manure thoroughly. Wheel and Skim-mer furnished when specially ordered.



Verity's "Climax" Sulky PLOW RIDING ATTACHMENT.

Combines Lightness, Strength, Convenience and Utility, and can be attached to any ordinary walking plow in the field in a few minutes.

Saves expense. Saves the team. Saves the driver Can be set to plough any width of furrow from to to sixteen inches;

Very successful. Well recommended. Sales rapidly increasing.



Also the following well-known Styles:

No. 1—Sod Plow.

No. 2-Light, Wide, General Purpose Plow.

No. 3-Verity IXL.

No. 5—Light General Purpose Plow.

No. 6—Very Light Plow; heavier than One-Horse.


No. 11—General Purpose and Sod Plow.

No. 13—Stubble Plow, with or without Skimmer.

No. 14—Sod Plow.

No. 15—Light One-Horse Plow.
No. 17—Short-handled Stubble Plow.
No. 30—Sod or Stubble Plow, with Skimmer and Wheel, if desired.

ALL PLOWS ARE FURNISHED WITH SOFT-CENTRE STEEL MOULDBOARDS.



MASSEY-HARRIS CO., LIMITED, TORONTO, CANADA.