

Vol. XXVII.—No. 7.

JULY 31st, 1899.

Price free by post in Canada and the United States, \$2.00. (SINGLE NUMBERS, - - - 20 Cts.


## NOTICE.

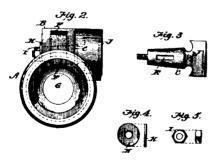
All solicitors, agents or attorneys who, in circulars or advertisenents, or otherwise, refer to the Commissioner or Deputy Commissioner of Patents, or to any other official of the Patent Office, for Evidence of their professional standing, do so without authority.

## INVENTIONS PATENTED.

NOTE.—Patents are granted for 18 years. The term of years for thich the fee has been paid, is given after the date of the patent.

No. 63,392. Nozzle. (Lance de boyaux.)





63392

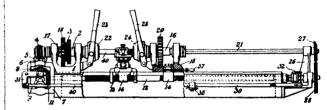
James Kitchen, assignee of James Wright, both of Roslyn, Washington, U.S.A., 7th July, 1899; 6 years. (Filed 9th March, 1899.)

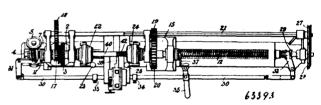
Claim.—1st. A hose nozzle, having at one side a valve casing having a port communicating with the bore of the nozzle and its outer end arranged to discharge a protecting stream upon the hoseman and the valve operating in said casing, substantially as set forth. 2nd. A nozzle, having at one side a valve casing provided with a port communicating with the bore of the nozzle, such casing being provided at one end with a recess, and the valve turning in the casing and controlling the port thereof and provided with a handle lying in the end recess of the casing, substantially as set forth. 3rd. A nozzle, having a valve casing provided with a port by

which to deliver a protecting stream, such port being widened laterally, and a valve for controlling such port, substantially as set forth. 4th. A nozzle, provided at one side with a casing having a port arranged to discharge rearwardly, and a valve controlling such port, substantially as set forth.

No. 63,393. Machine for Making Metallic Ribbon.

(Machine pour la fabrication de ruban métallique.)





The Porous Accumulator Company, assignee of John Charles Howell, all of 24 Queen Victoria Street, London, England, 7th July, 1899; 6 years. (Filed 3rd January, 1899.)

Claim.—1st. In a machine for the manufacture of metallic ribbon, the combination with mechanism adapted to cut a metal tube, of a mandrel having both a rotating and a receding motion with relation to the tube, and adapted to collect and spirally wind the ribbon so produced, substantially as described. 2nd. In a machine for the manufacture of metallic ribbon, the combination with mechanism adapted to cut a metal tube, of mechanism adapted to collect, crinkle and spirally wind the ribbon so produced, substantially as described. 3rd. In a machine for the manufacture of metallic ribbon, the combination with the slide rest and cutting tool of a leading screw and a tail stock operated by such leading screw in a reverse direction to the motion of the slide rest, substantially as described. 4th. In a machine for the manufacture of metallic ribbon, the combination with the slide rest and cutting tool of a leading screw, a tail stock operated in a reverse direction to the slide rest by such leading screw, and means whereby a slight independent movement may be imparted to the tail stock, substantially as described. 5th. In a machine for the manufacture of metallic ribbon, the combination with a chuck carrying the material to be operated upon, of a slide rest, a mandrel carried by the tail stock, genring operating the chuck and mandrel at the same or different speeds, and a leading screw operating the slide rest and tail stock in opposite directions at the same or different speeds, substantially as set forth. 6th. In a machine for the manufacture of metallic ribbon, the combination with a chuck carrying the material to be operated upon, and a mandrel upon which the ribbon is to be