

surfaces with sinks, including flexible plumbing to accommodate changes in working height, adaptations for instrumentation, and support systems for elaborate custom test apparatus. If a standard component is not available, at least the bracket attachments can be purchased for custom fabrication by the user to suit his own particular needs.

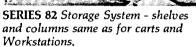
Between the traditional Series 77 and the flexible Series 82, the ARLINK workstation systems can accommodate the widest possible range of laboratory and industrial facility requirements.


SERIES 77 Workbench with typical accessory features.



The SERIES 82 System provides maximum flexibility in lighting configurations and can be used as a single-sided or back-to-back unit.








n of a start of the start of the

SERIES 82 Transfer Cart with both Open Wire and Flat Steel Shelves.



SERIES 82 Workstation System with variety of work surfaces, shelves and options. Note choice of heights and inclinations.